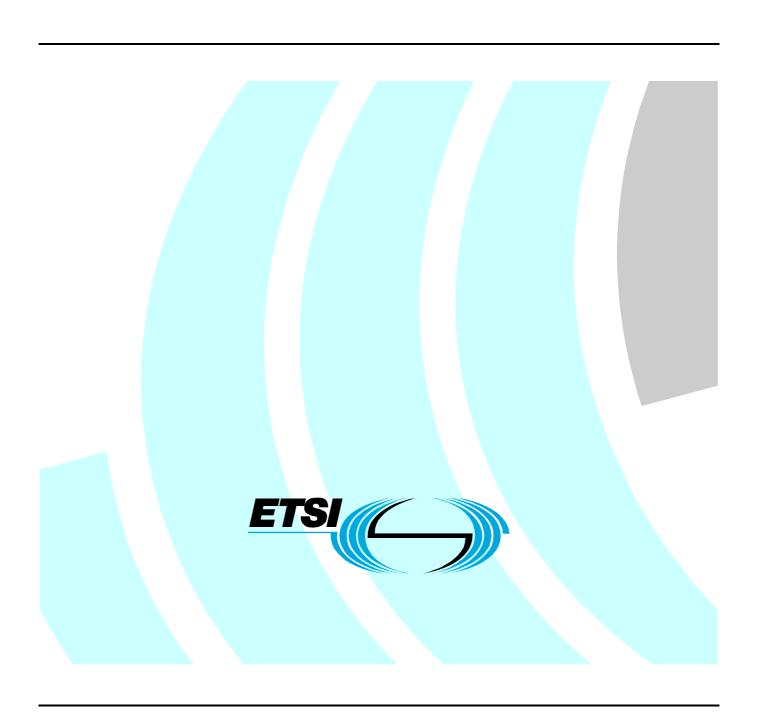
ETSITS 183 002 V3.3.1 (2009-08)

Technical Specification

Telecommunications and Internet converged Services and Protocols for Advanced Networking (TISPAN);
H.248 Profile Version 3 for controlling
Access and Residential Gateways



Reference DTS/TISPAN-03187-NGN-R3

Keywords
H.248, ISDN, PSTN, signalling

ETSI

650 Route des Lucioles F-06921 Sophia Antipolis Cedex - FRANCE

Tel.: +33 4 92 94 42 00 Fax: +33 4 93 65 47 16

Siret N° 348 623 562 00017 - NAF 742 C Association à but non lucratif enregistrée à la Sous-Préfecture de Grasse (06) N° 7803/88

Important notice

Individual copies of the present document can be downloaded from: <u>http://www.etsi.org</u>

The present document may be made available in more than one electronic version or in print. In any case of existing or perceived difference in contents between such versions, the reference version is the Portable Document Format (PDF). In case of dispute, the reference shall be the printing on ETSI printers of the PDF version kept on a specific network drive within ETSI Secretariat.

Users of the present document should be aware that the document may be subject to revision or change of status.

Information on the current status of this and other ETSI documents is available at

http://portal.etsi.org/tb/status/status.asp

If you find errors in the present document, please send your comment to one of the following services: <u>http://portal.etsi.org/chaircor/ETSI_support.asp</u>

Copyright Notification

No part may be reproduced except as authorized by written permission. The copyright and the foregoing restriction extend to reproduction in all media.

© European Telecommunications Standards Institute 2009. All rights reserved.

DECTTM, **PLUGTESTS**TM, **UMTS**TM, **TIPHON**TM, the TIPHON logo and the ETSI logo are Trade Marks of ETSI registered for the benefit of its Members.

3GPP[™] is a Trade Mark of ETSI registered for the benefit of its Members and of the 3GPP Organizational Partners. **LTE**[™] is a Trade Mark of ETSI currently being registered

for the benefit of its Members and of the 3GPP Organizational Partners. **GSM**® and the GSM logo are Trade Marks registered and owned by the GSM Association.

Contents

Intell	ectual Property Rights	6
Forev	word	6
1 1.1	Scope	
1.1	Differences between H.248 ARGW Profiles Version 2 and Version 3	
1.2		
2	References	
2.1	Normative references	
2.2	Informative references	10
3	Definitions and abbreviations	11
3.1	Definitions	
3.2	Abbreviations	
4	A 11 1 11.	1.2
4	Applicability	
4.1	Architecture	
4.2	Functional requirements	14
5	Profile description	14
5.1	Profile identification	14
5.2	Summary	14
5.3	Gateway control protocol version	
5.4	Connection model	
5.5	Context attributes	
5.6	Terminations	
5.6.1	Termination names	
5.6.1.	3 · · · · · · · · · · · · · · · · · · ·	
5.6.1.	I	
5.6.2	Multiplexed terminations	
5.7 5.7.1	Descriptors	
5.7.1 5.7.1.	Stream descriptor	
5.7.1. 5.7.2	Events descriptor	
5.7.2	EventBuffer descriptor.	
5.7.4	Signals descriptor	
5.7.5	DigitMap descriptor	
5.7.6	Statistics descriptor	
5.7.7	ObservedEvents descriptor	
5.7.8	Topology descriptor	
5.7.9	Error descriptor	
5.8	Command API	21
5.8.1	Add	21
5.8.2	Modify	21
5.8.3	Subtract	22
5.8.4	Move	
5.8.5	AuditValue	
5.8.6	AuditCapabilities	
5.8.7	ServiceChange	
5.8.8	Manipulating and auditing context attributes	
5.9	Generic command syntax and encoding	
5.10	Transactions	
5.11 5.12	Messages Transport	
5.12	Security	
5.13 5.14	Packages	
5.14 5.14.1	6	
5.14.2		

5.14.2.1	Generic (g)	29
5.14.2.2	Base root (root)	31
5.14.2.3	Call progress tones generator (cg)	32
5.14.2.4		
5.14.2.5		
5.14.2.6		
5.14.2.7		
5.14.2.8	\ 1'	
5.14.2.9		
5.14.2.1		
5.14.2.1		
5.14.2.1		
5.14.2.1		
5.14.2.1		
5.14.2.1		
5.14.2.1 ^o 5.14.2.1 ^o		
5.14.2.1		
5.14.2.19		
5.14.2.20		
5.14.2.2	· · · · · · · · · · · · · · · · · · ·	
5.14.2.2	71	
5.14.2.2		
5.14.2.2	,	
5.14.2.2	1 0 1	
5.14.2.2	E \ _ /	
5.14.2.2		
5.14.2.2		
5.14.2.2		56
5.15	Mandatory support of SDP and annex C information elements	
5.16	Procedures	59
6 P	Procedures at the IP side	59
6.1	General procedures	59
6.2	Voiceband Data (VBD)	59
6.2.1	General	59
6.2.2	Interworking between V.152-compliant GWs	
6.2.3	Interworking between V.152-compliant and non-V.152 GWs	
6.2.3.1	Call/Session Originating on non-V.152 Compliant ARGW and Terminating on a V.152	
	Compliant ARGW	62
6.2.3.2	Call/Session Originating on V.152 Compliant ARGW and Terminating on a non-V.152	
	Compliant ARGW	65
6.2.4	VBD Transition - Change to G.711 Codec under MGC Control	
6.3	Support of ISDN unrestricted 64 kbit/s	
6.4	Comfort noise insertion and silence suppression	
6.5	DTMF transmission	
6.6	Call progress tones	
6.7	Support of G.711 variants	
6.7.1	G.711 encoding law	
6.7.2	G.711 checoding law G.711 silence suppression mode	
6.7.3	G.711 shelice suppression mode	
6.8	MG-Internal redirection of RTP traffic	
6.9	Residential Media Gateway (RMG) - Keep pinhole open mechanisms for signalling and media traffic in	1 2
0.7		7
601	IP domain due to NAT Traversal support	
6.9.1	Problem statement in general	
6.9.2	Problem statement for multiple IP realm network configurations	
6.9.3	Possible NAT Traversal support functions when MG and MGC located in different IP realms	
6.9.4	Customer access via a Network Address Translation (NAT) using H.248.50	/5
7 P	Procedures for Physical H.248 terminations	76
7.1	General procedures	
7.1.1	Initial configuration	

7.2.4.2 7.3	Off hook data transmission:	
7.3	Specific procedures for ISDN interfaces	
7.3.1 7.3.2	GeneralISDN-BA signalling	
7.3.2.1	Discrimination of s-type frames (layer 2 call control signalling)	
7.3.2.2	Discrimination of p-type frames	
7.3.2.3	Discrimination of f-type frames	
7.3.2.4	SCTP Association establishment	
7.3.2.4.1	IUA/SCTP for Q.931 call control signalling traffic	
7.3.2.4.2	IUA/SCTP for X.25 or frame relay traffic	
7.3.3	ISDN-PRA signalling NMDS	
7.3.4 7.3.5	ISDN management	
7.3.3 7.4	Specific procedures for V5 interfaces	
7.4.1	General	
7.4.2	V5 signalling	
7.4.3	Handling of p- and f-type frames	82
8 M	G and MGC management and call-independent procedures	82
8.1	Overload control	
8.1.1	Notification Behaviour	83
8.1.2	Adaptive Rate Based	
8.2	IP QoS control and monitoring	
8.3	Testing of analog and digital lines	
8.4	Real-Time Statistics Reporting.	84
Q / 1		
8.4.1 8.4.2	Overview of conditional reporting	84
8.4.2	Basic conditional reporting	84 84
8.4.2 8.4.3	Basic conditional reporting	84 84 84
8.4.2	Basic conditional reporting	84 84 84
8.4.2 8.4.3 8.5 8.5.1 8.5.1.1	Basic conditional reporting	84 84 84 84
8.4.2 8.4.3 8.5 8.5.1 8.5.1.1	Basic conditional reporting Extended conditional reporting Measurement of Resource Usage and Performance Metrics - Supported H.248 Statistics Usage metering Traffic Volume related Statistics RTP Case (general)	
8.4.2 8.4.3 8.5 8.5.1 8.5.1.1 8.5.1.1.1	Basic conditional reporting Extended conditional reporting Measurement of Resource Usage and Performance Metrics - Supported H.248 Statistics Usage metering Traffic Volume related Statistics RTP Case (general) RTP Case: application data	
8.4.2 8.4.3 8.5 8.5.1.1 8.5.1.1.1 8.5.1.1.2 8.5.1.1.3	Basic conditional reporting Extended conditional reporting Measurement of Resource Usage and Performance Metrics - Supported H.248 Statistics Usage metering Traffic Volume related Statistics RTP Case (general) RTP Case: application data IP Case: network layer data	
8.4.2 8.4.3 8.5 8.5.1 8.5.1.1 8.5.1.1.1	Basic conditional reporting Extended conditional reporting Measurement of Resource Usage and Performance Metrics - Supported H.248 Statistics Usage metering Traffic Volume related Statistics RTP Case (general) RTP Case: application data	
8.4.2 8.4.3 8.5 8.5.1 8.5.1.1 8.5.1.1.1 8.5.1.1.2 8.5.1.1.3	Basic conditional reporting Extended conditional reporting Measurement of Resource Usage and Performance Metrics - Supported H.248 Statistics Usage metering Traffic Volume related Statistics RTP Case (general) RTP Case: application data IP Case: network layer data Statistics for reported metering pulses at analog lines	
8.4.2 8.4.3 8.5 8.5.1 8.5.1.1 8.5.1.1.2 8.5.1.1.3 8.5.2	Basic conditional reporting Extended conditional reporting Measurement of Resource Usage and Performance Metrics - Supported H.248 Statistics Usage metering Traffic Volume related Statistics RTP Case (general) RTP Case: application data IP Case: network layer data Statistics for reported metering pulses at analog lines (informative): Comparison with H.248 ARGW Profile Versions 1 and 2	
8.4.2 8.4.3 8.5 8.5.1 8.5.1.1 8.5.1.1.2 8.5.1.1.3 8.5.2 Annex A	Basic conditional reporting Extended conditional reporting Measurement of Resource Usage and Performance Metrics - Supported H.248 Statistics Usage metering Traffic Volume related Statistics RTP Case (general) RTP Case: application data IP Case: network layer data Statistics for reported metering pulses at analog lines A (informative): Comparison with H.248 ARGW Profile Versions 1 and 2 eneral	
8.4.2 8.4.3 8.5 8.5.1 8.5.1.1 8.5.1.1.2 8.5.1.1.3 8.5.2 Annex A	Basic conditional reporting Extended conditional reporting Measurement of Resource Usage and Performance Metrics - Supported H.248 Statistics Usage metering Traffic Volume related Statistics RTP Case (general) RTP Case: application data IP Case: network layer data Statistics for reported metering pulses at analog lines A (informative): Comparison with H.248 ARGW Profile Versions 1 and 2	
8.4.2 8.4.3 8.5 8.5.1 8.5.1.1 8.5.1.1.2 8.5.1.1.3 8.5.2 Annex A A.1 Go A.1.1	Basic conditional reporting Extended conditional reporting Measurement of Resource Usage and Performance Metrics - Supported H.248 Statistics Usage metering Traffic Volume related Statistics RTP Case (general) RTP Case: application data IP Case: network layer data Statistics for reported metering pulses at analog lines (informative): Comparison with H.248 ARGW Profile Versions 1 and 2 Peneral Version 2 Version 3	
8.4.2 8.4.3 8.5 8.5.1 8.5.1.1 8.5.1.1.2 8.5.1.1.3 8.5.2 Annex A A.1 Go A.1.1 A.1.2	Basic conditional reporting Extended conditional reporting Measurement of Resource Usage and Performance Metrics - Supported H.248 Statistics Usage metering Traffic Volume related Statistics RTP Case (general) RTP Case: application data IP Case: network layer data. Statistics for reported metering pulses at analog lines (informative): Comparison with H.248 ARGW Profile Versions 1 and 2 Peneral Version 2 Version 3 fferences between H.248 ARGW Profiles Version 1 and Version 2	
8.4.2 8.4.3 8.5 8.5.1 8.5.1.1 8.5.1.1.2 8.5.1.1.3 8.5.2 Annex A A.1 Go A.1.1 A.1.2 A.2 Di	Basic conditional reporting Extended conditional reporting Measurement of Resource Usage and Performance Metrics - Supported H.248 Statistics Usage metering Traffic Volume related Statistics. RTP Case (general). RTP Case: application data. IP Case: network layer data Statistics for reported metering pulses at analog lines (informative): Comparison with H.248 ARGW Profile Versions 1 and 2 Peneral Version 2 Version 3 fferences between H.248 ARGW Profiles Version 1 and Version 2. fferences between H.248 ARGW Profiles Version 2 and Version 3.	
8.4.2 8.4.3 8.5 8.5.1 8.5.1.1 8.5.1.1.2 8.5.1.1.3 8.5.2 Annex A A.1 Go A.1.1 A.1.2 A.2 Di	Basic conditional reporting Extended conditional reporting Measurement of Resource Usage and Performance Metrics - Supported H.248 Statistics Usage metering Traffic Volume related Statistics RTP Case (general) RTP Case: application data IP Case: network layer data. Statistics for reported metering pulses at analog lines (informative): Comparison with H.248 ARGW Profile Versions 1 and 2 Peneral Version 2 Version 3 fferences between H.248 ARGW Profiles Version 1 and Version 2	
8.4.2 8.4.3 8.5 8.5.1 8.5.1.1 8.5.1.1.2 8.5.1.1.3 8.5.2 Annex A A.1 Go A.1.1 A.1.2 A.2 Di Annex F	Basic conditional reporting Extended conditional reporting Measurement of Resource Usage and Performance Metrics - Supported H.248 Statistics Usage metering Traffic Volume related Statistics. RTP Case (general). RTP Case: application data. IP Case: network layer data Statistics for reported metering pulses at analog lines (informative): Comparison with H.248 ARGW Profile Versions 1 and 2 Peneral Version 2 Version 3 fferences between H.248 ARGW Profiles Version 1 and Version 2. fferences between H.248 ARGW Profiles Version 2 and Version 3.	

Intellectual Property Rights

IPRs essential or potentially essential to the present document may have been declared to ETSI. The information pertaining to these essential IPRs, if any, is publicly available for **ETSI members and non-members**, and can be found in ETSI SR 000 314: "Intellectual Property Rights (IPRs); Essential, or potentially Essential, IPRs notified to ETSI in respect of ETSI standards", which is available from the ETSI Secretariat. Latest updates are available on the ETSI Web server (http://webapp.etsi.org/IPR/home.asp).

Pursuant to the ETSI IPR Policy, no investigation, including IPR searches, has been carried out by ETSI. No guarantee can be given as to the existence of other IPRs not referenced in ETSI SR 000 314 (or the updates on the ETSI Web server) which are, or may be, or may become, essential to the present document.

Foreword

This Technical Specification (TS) has been produced by ETSI Technical Committee Telecommunications and Internet converged Services and Protocols for Advanced Networking (TISPAN).

1 Scope

The present document defines a profile of the Gateway Control Protocol (H.248.1 [15]), for controlling access and residential gateways connecting analog lines and ISDN primary and basic accesses, in order to emulate PSTN/ISDN services over IP.

1.1 Differences between H.248 ARGW Profiles Version 1 and Version 2

The differences between both H.248 profile versions are detailed in annex A.

Summary list of differences:

- 1) Package usage details (see clause 5.14.2).
- 2) IUA/SCTP encapsulation for Q.921 p-/f-type frames in IP domain (see clause 7.3.2).
- 3) Additional V5 support (see clause 7.4).
- 4) Adaptive-rate based MGC overload control (see clause 8.1.2).
- 5) Real time statistics reporting (see clause 8.4).

1.2 Differences between H.248 ARGW Profiles Version 2 and Version 3

The differences between both H.248 profile versions are detailed in annex A.

Summary list of differences:

- 1) traffic volume related statistics on application data level (see clause 8.5);
- 2) V.152 compliant VBDoIP service (see clause 6.2);
- 3) addition of Digit Dialling Method Information for Extended Digit Maps Package; and
- 4) a keep pinhole open method for NAT traversal support (see clause 6.9).

2 References

References are either specific (identified by date of publication and/or edition number or version number) or non-specific.

- For a specific reference, subsequent revisions do not apply.
- Non-specific reference may be made only to a complete document or a part thereof and only in the following cases:
 - if it is accepted that it will be possible to use all future changes of the referenced document for the purposes of the referring document;
 - for informative references.

Referenced documents which are not found to be publicly available in the expected location might be found at http://docbox.etsi.org/Reference.

NOTE: While any hyperlinks included in this clause were valid at the time of publication ETSI cannot guarantee their long term validity.

2.1 Normative references

The following referenced documents are indispensable for the application of the present document. For dated references, only the edition cited applies. For non-specific references, the latest edition of the referenced document (including any amendments) applies.

ETSI ES 282 001: "Telecommunications and Internet converged Services and Protocols for [1] Advanced Networking (TISPAN); NGN Functional Architecture Release 1". [2] ETSI ES 282 002: "Telecommunications and Internet converged Services and Protocols for Advanced Networking (TISPAN); PSTN/ISDN Emulation Sub-system (PES); Functional architecture". [3] ETSI ES 201 970: "Access and Terminals (AT); Public Switched Telephone Network (PSTN); Harmonized specification of physical and electrical characteristics at a 2-wire analogue presented Network Termination Point (NTP)". [4] ETSI EN 300 659-1: "Access and Terminals (AT); Analogue access to the Public Switched Telephone Network (PSTN); Subscriber line protocol over the local loop for display (and related) services; Part 1: On-hook data transmission". ETSI EN 300 659-2: "Access and Terminals (AT); Analogue access to the Public Switched [5] Telephone Network (PSTN); Subscriber line protocol over the local loop for display (and related) services; Part 2: Off-hook data transmission". [6] ETSI ETS 300 099: "Integrated Services Digital Network (ISDN); Specification of the Packet Handler access point Interface (PHI)". [7] ETSI EN 301 141-1: "Integrated Services Digital Network (ISDN); Narrowband Multi-service Delivery System (NMDS); Part 1: NMDS interface specification". ETSI ETS 300 402-2: "Integrated Services Digital Network (ISDN); Digital Subscriber Signalling [8] System No. one (DSS1) protocol; Data link layer; Part 2: General protocol specification [ITU-T Recommendation Q.921 (1993), modified]". [9] ETSI EN 300 367: "Integrated Services Digital Network (ISDN); Explicit Call Transfer (ECT) supplementary service; Service description". ETSI TS 102 333: "Telecommunications and Internet converged Services and Protocols for [10] Advanced Networking (TISPAN); Gate control protocol". ITU-T Recommendation H.248.45: "Gateway control protocol: MGC information package". [11] IETF RFC 4233 (2006-01): "Integrated Services Digital Network (ISDN) Q.921-User Adaptation [12] Layer". ETSI TBR 003: "Integrated Services Digital Network (ISDN); Attachment requirements for [13] terminal equipment to connect to an ISDN using ISDN basic access". ETSI TBR 004: "Integrated Services Digital Network (ISDN); Attachment requirements for [14] terminal equipment to connect to an ISDN using ISDN primary rate access". [15] ITU-T Recommendation H.248.1 + Corrigendum 1: "Gateway control protocol: Version 2". ITU-T Recommendation H.248.2: "Gateway control protocol: Facsimile, text conversation and [16] call discrimination packages". [17] ITU-T Recommendation H.248.4 + Corrigendum 1: "Gateway control protocol: Transport over Stream Control Transmission Protocol (SCTP)". [18] ITU-T Recommendation H.248.7: "Gateway control protocol: Generic Announcement package". ITU-T Recommendation H.248.11: "Gateway control protocol: Media gateway overload control [19] package". [20] ITU-T Recommendation H.248.13: "Gateway control protocol: Quality Alert Ceasing package".

- [21] ITU-T Recommendation H.248.14: "Gateway control protocol: Inactivity timer package".
- [22] ITU-T Recommendation H.248.16 + Corrigendum 1: "Gateway control protocol: Enhanced digit collection packages and procedures".
- [23] ITU-T Recommendation H.248.23: "Gateway control protocol: Enhanced Alerting packages".
- [24] ITU-T Recommendation H.248.26 + Amendment 1: "Gateway control protocol: Enhanced analog lines packages".
- [25] ITU-T Recommendation H.248.34: "Gateway control protocol: Stimulus analogue lines package".
- [26] ITU-T Recommendation Q.1950: "Bearer independent call bearer control protocol".
- [27] ITU-T Recommendation G.711: "Pulse code modulation (PCM) of voice frequencies".
- [28] ITU-T Recommendation G.711 Appendix I: "A high quality low-complexity algorithm for packet loss concealment with G.711".
- [29] ITU-T Recommendation G.711 Appendix II: "A comfort noise payload definition for ITU-T G.711 use in packet-based multimedia communication systems".
- [30] ITU-T Recommendation T.38: "Procedures for real-time Group 3 facsimile communication over IP networks".
- [31] ITU-T Recommendation V.150.1: "Modem-over-IP networks: Procedures for the end-to-end connection of V-series DCEs".
- [32] ITU-T Recommendation V.152 + Corrigendum 1 + Corrigendum 2: "Procedures for supporting voice-band data over IP networks".
- [33] ITU-T Recommendation E.180: "Technical characteristics of tones for the telephone service".
- [34] IETF RFC 2327: "SDP: Session Description Protocol".
- [35] IETF RFC 3551: "RTP Profile for Audio and Video Conferences with Minimal Control".
- [36] IETF RFC 4301: "Security Architecture for the Internet Protocol".
- [37] IETF RFC 4733: "RTP Payload for DTMF Digits, Telephony Tones and Telephony Signals".
- [38] IETF RFC 2784: "Generic Routing Encapsulation (GRE)".
- [39] IETF RFC 4040: "RTP Payload Format for a 64 kbit/s Transparent Call".
- [40] IETF RFC 4855: "Media Type Registration of RTP Payload Formats".
- [41] ITU-T Recommendation G.168: "Digital network echo cancellers".
- [42] IETF RFC 2733: "An RTP Payload Format for Generic Forward Error Correction".
- [43] IETF RFC 2198: "RTP Payload for Redundant Audio Data".
- [44] ITU-T Recommendation Q.115.0: "Protocols for the control of signal processing network elements and functions".
- [45] ITU-T Recommendation Q.115.1: "Logic for the control of echo control devices and functions".
- [46] ITU-T Recommendation Q.921: "ISDN user-network interface Data link layer specification".
- [47] ETSI ETS 300 297: "Integrated Services Digital Network (ISDN); Access digital section for ISDN basic access".
- [48] ETSI ETS 300 233: "Integrated Services Digital Network (ISDN); Access digital section for ISDN primary rate".
- [49] ITU-T Recommendation H.248.17: "Gateway control protocol: Line test packages".

[50] ETSI ES 201 235-3: "Access and Terminals (AT); Specification of Dual-Tone Multi-Frequency (DTMF) Transmitters and Receivers; Part 3: Receivers". [51] IETF RFC 3389: "Real-time Transport Protocol (RTP) Payload for Comfort Noise (CN)". [52] ETSI ES 283 002 (V1.1.3): "Telecommunications and Internet converged Services and Protocols for Advanced Networking (TISPAN); NGN Release 1 H.248 Profile for controlling Access and Residential Gateways". IETF RFC 3807 (2004): "V5.2-User Adaptation Layer (V5UA)". [53] ETSI EN 300 324-1: "V interfaces at the digital Local Exchange (LE); V5.1 interface for the [54] support of Access Network (AN); Part 1: V5.1 interface specification". [55] ETSI EN 300 347-1: "V interfaces at the digital Local Exchange (LE); V5.2 interface for the support of Access Network (AN); Part 1: V5.2 interface specification". ITU-T Recommendation H.248.47+Revision 1 (2008-07): "Gateway control protocol: Statistic [56] conditional reporting package". [57] ETSI ES 283 039-4 (V2.1.1): "Telecommunications and Internet converged Services and Protocols for Advanced Networking (TISPAN); NGN Overload Control Architecture; Part 4: Adaptative Control for the MGC". IETF RFC 2960: "Stream Control Transmission Protocol". [58] [59] ETSI TS 102 144: "Services and Protocols for Advanced Networks (SPAN); MTP/SCCP/SSCOP and SIGTRAN (Transport of SS7 over IP); Stream Control Transmission Protocol (SCTP) [Endorsement of RFC 2960 and RFC 3309, modified]". [60] ITU-T Recommendation H.248.58 (06/2008): "Gateway Control Protocol: Packages for application level H.248 Statistics". ITU-T Recommendation H.248.52 (2008): "Gateway control protocol: QoS Support Packages". [61] [62] ETSI ES 283 002 (V2.1.0): "Telecommunications and Internet converged Services and Protocols for Advanced Networking (TISPAN); H.248 Profile for controlling Access and Residential Gateways". Void. [63] [64] ITU-T Recommendation H.248.70 (2009): "Gateway control protocol: Dialling method information packages". IETF RFC 5109: "RTP Payload Format for Generic Forward Error Correction". [65]

2.2 Informative references

[66]

- [i.1] ETSI TR 183 025 (Release 2): "Telecommunications and Internet converged Services and Protocols for Advanced Networking (TISPAN); H.248 Non-call related procedures and management system interaction".
- [i.2] ETSI TR 183 040 (V1.1.1): "Telecommunications and Internet converged Services and Protocols for Advanced Networking (TISPAN); H.248 POTS Message Flows based on the H.248 Profile for controlling Access and Residential Gateways".

IETF RFC 4734: "Definition of Events for Modem, Fax, and Text Telephony Signals".

- [i.3] ITU-T Recommendation H.248.1 (Version 3) Amendment 1: "Gateway control protocol".
- [i.4] Draft ITU-T Recommendation H.248.50: "Gateway control protocol: NAT Traversal Toolkit Packages".

3 Definitions and abbreviations

3.1 Definitions

For the purposes of the present document the terms and definitions given in ITU-T Recommendation H.248.1 [15] and the following apply:

Access GateWay (AGW): Media GateWay (MGW) that interworks a significant number of analogue lines to a packet network and is located at the operator's premises

NOTE: See also clause 3.1of ITU-T Recommendation H.248.1 [15].

IP Port: source and destination port numbers for UDP, SCTP and TCP traffic

Media GateWay (MGW): refers both to Access Media GateWays (AMGs) and to Residential Media Gateways (RMGs)

NOTE: See ITU-T Recommendation H.248.1 [15].

MG Port: single physical access interface at a Media GateWay. This is always a circuit oriented interface in the scope of this H.248 Profile

NOTE: There are therefore three port types: analog port, ISDN Basic Rate Access port and Primary Rate Access Port

originating Media GateWay (MGW): Media GateWay (MGW) to which the calling party's physical termination is connected

Residential GateWay (RGW): Media GateWay MGW) that interworks a small number of analogue lines

NOTE: A Residential Media Gateway (RMG) typically contains one or two analogue lines and is located at the customer premises. See also clause 3.6 of ITU-T Recommendation H.248.1 [15].

terminating Media GateWay (MGW): Media GateWay (MGW) to which the called party's physical termination is connected

3.2 Abbreviations

For the purposes of the present document, the following abbreviations apply:

ACO Address COmplete message
AGCF Access Gateway Control Function

AGW Access GateWay ALN Analog Line

AMG Access Media Gateway

A-MGF Access-MGF AN Access Network AOC Advice of Charge

ARGW Access Residential media GateWay

BA Basic Access

BGF Border Gatweay Function
CDR Call Detail Record
CN Comfort Noise

CRC Cyclic Redundancy Check

DLCI Data Link Connection endpoint Identifier

DNS Domain Name System
DTMF Dual Tone Multi Frequency
ECD Echo Control Device
FEC Forward Error Correction

FECD Full ECD Frame Handler

GRE Generic Routing Encapsulation

HECD Half-way ECD IECD Incoming ECD

IID IUA Interface Identifier IP Internet Protocol

IPsec IP security
ISDN Integrated Services Digital Network

ISUP ISDN User Part

IUA ISDN Q.921-User Adaptation

LD Local Descriptor

MGC Media Gateway Controller MGF Media Gateway Function

MGW Media GateWay MID Message Identifier

MRFP Media Resource Function Processor NAT Network Address Translation

NMDS Narrowband Multi-service Delivery System

NT1 Network Termination (type 1)
NTN Network Terminating Node
NTP Network Termination Point

OAM Operation, Administration and Maintenance

OECD Outgoing ECD

PBX Private Branch eXchange

PES PSTN/ISDN Emulation Subsystem

PH Packet Handler

PLC Packet Loss Concealment
PLP Packet Layer Procedures
PRA Primary Rate Access
PT Payload Type
QoS Quality of Service
RD Remote Descriptor

RFC Request For Comments (IETF)

RGW Residential GateWay
RMG Residential Media Gateway

RMGC Resdiential Media Gateway Controller

R-MGF Residential-MGF

RTP Real-time Transport Protocol
SAPI Service Access Point Identifier
SCTP Stream Control Transmission Protocol

SDP Session Description Protocol

SPNE Signal Processing Network Equipment

SRV SeRVer

SSRC Synchronization SouRCe
TAS Terminal Alerting Signal
TCP Transmission Control Protocol
TDW Time Division Multiplexing

TE Terminal Equipment

TEI TE Identifier

TLS Transport Layer Security
TMGW Trunking Media GateWay

TTL Time To Live

UDP User Datagram Protocol V5UA V5.2 - User Adaptation Layer

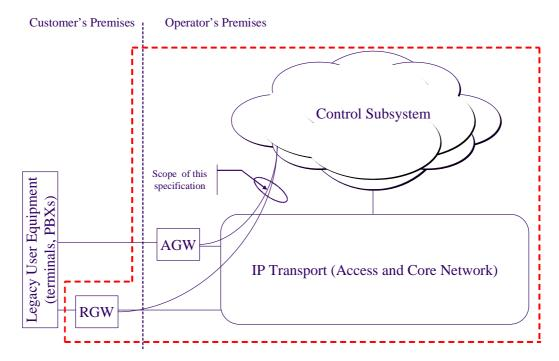
VBD VoiceBand Data VoIP Voice over IP

4 Applicability

4.1 Architecture

Figure 1 illustrates the architecture assumed in the present document. The Media Gateway Controller (MGC) resides in a control subsystem and may be implemented as a stand-alone piece of equipment or as a component of a call server. Access to the IP network is provided to analog terminals, ISDN terminals, analog and ISDN Private Branch Exchanges (PBX), V5.1 and V5.2 Access Networks (AN) through Residential GateWays (RGWs) or Access GateWays (AGWs), which support one or more of the following reference points:

- The Z reference point for analogue terminations.
- The T reference point for Primary Rate Access.
- The S/T reference point for Basic Rate Access.
- The T* reference point for NMDS Access, as defined in EN 301 141-1 [7].
- The V5.1 reference point for V5.1 Access, as defined in EN 300 324-1 [54].
- The V5.2 reference point for V5.2 Access, as defined in EN 300 347-1 [55].



NOTE: V5 interfaces are supported by this profile, but not indicated in this drawing. The V5 access networks would be located in the operator's premises, in front of the AGW.

Figure 1: Reference architecture

The present document does not make any assumption on the structure of the control subsystem hosting the MGC functionality. In the context of the TISPAN NGN Architecture (see ES 282 001 [1]), the control subsystem is the PSTN/ISDN Emulation Subsystem (PES) (see ES 282 002 [2]). Within this subsystem, the AGCF plays the MGC role. The RGW and the AGW implement the R-MGF and A-MGF functional entities (respectively).

The area shown within the dashed lines, including part of the equipment placed on customer premises as a RGW, is considered to be under the control of a single operator. The use of IPSec (see RFC 4301 [36] or other security measures to create such a control area is outside the scope of the present document.

4.2 Functional requirements

Support of the packages identified in the profile definition implies support of the underlying functionalities. This clause identifies additional functional requirements that Media GateWays (MGWs) conforming to the present document shall comply with:

- Media GateWays (MGWs) shall support IPv4 and may support IPv6.
- Media GateWays (MGWs) shall support for ITU-T Recommendation G.711 [27] A-law voice codec and may support other codecs.

NOTE: Other mandatory codecs may also be required depending on the architecture in which Media GateWays (MGWs) are used.

- Media GateWays (MGWs) shall support autonomous transition from Audio Mode to ITU-T Recommendation G.711 [27]-based VBD Mode (according to ITU-T Recommendation V.152 [32]) upon detection of fax modem, text modem or data modem traffic.
- Media GateWays (MGWs) supporting other codecs than ITU-T Recommendation G.711 [27] shall also support the procedures defined in RFC 4733 [37] to generate, detect and forward DTMF digits. DTMF shall be identified by name (see mode "Named Telephone Events" in clause 3/RFC 4733 [37]), as opposed to their waveform properties.
- All properties of tones requested by the MGC shall be provisioned in the Media GateWay (MG). The MGC is not required to send the physical characteristics of tones to Media GateWays (MGWs).
- Where a RGW also provides customer access via a Network Address Translation (NAT) device, the design of
 the NAT function shall be such that it does not interfere with, and explicitly takes account of, the operation of
 the H.248 gateway function in the RGW.

5 Profile description

5.1 Profile identification

Table 1 provides the name and version of the profile that is sent in the service change command.

Table 1

Profile name:	ETSI_ARGW
Version:	3

5.2 Summary

The profile defined in the present document enables the control of residential and access media gateways connecting analog and ISDN lines to an IP transport domain, in order to emulate PSTN/ISDN services.

5.3 Gateway control protocol version

Version 2 shall be the minimum version supported. Support of this version implies conformance to ITU-T Recommendation H.248.1 Version 2 and Corrigendum 1 [15] to this Recommendation, and implementation of the corrections available in the latest version of the H.248 Implementors' Guide.

Version 3 may be required if automatic metering requires iteration notification and/or if the "one way external" topology configuration is supported. Support of this version implies conformance to ITU-T Recommendation H.248.1 Version 3 [i.3]. However, only "onIteration" in the NotifyComplete flag, "oneWayExternal" in the Topology Descriptor and "neverNotify" of the NotifyBehaviour parameter are required from this Recommendation.

5.4 Connection model

EN 300 367 [9]).

Media GateWays (MGWs) shall support ephemeral terminations that sink and source RTP traffic. This type of H.248 termination is denoted RTP in the following clauses.

Media GateWays (MGWs) shall also support at least one of the following types of physical terminations:

- ANALOG: H.248 terminations representing analogue lines where the Network Termination Point (NTP) at the customer premises conform to ES 201 970 [3].
- ISDN: H.248 terminations representing ISDN B-Channels of ISDN Primary and Basic Access (BA) that conform to TBR 003 [13] and TBR 004 [14].
- V5: Support of V5.1 and V5.2 is according to EN 300 324-1 [54] and EN 300 347-1 [55].

Support of NMDS is achieved using ISDN terminations, according to EN 301 141-1 [7].

Table 2

	Т	able 2
Maximun	n number of contexts:	Provisioned
		(see note 1)
Maximum number of terminations per context:		2 (see note 2), 3 (see note 3), (see note 4), more than
		3 (see note 4)
		(see note 5)
Allowed	terminations type combinations in a	Media GateWays (MGWs) shall provide support for
context:		creating contexts containing two terminations of the
		same or different types, i.e.
		Context[a](ANALOG, ANALOG),
		Context[b](ANALOG, ISDN),
		Context[c](ISDN, ISDN),
		Context[d](ANALOG, RTP),
		Context[e](ISDN, RTP),
		Context[f](RTP, RTP). (See note 6)
		Support for more than two terminations of the same or
		different types may also be provided for 3-party calls,
		lawful intercept or both.
NOTE 1:	The actual number of supported contexts c	an be audited by the MGC using the MaxNrOfContexts
	property defined in the Base Root Package	
NOTE 2:		basic requirement in the MG. There are two levels of
		sic support" and an "advanced support" of the
	connection model.	
	Basic Support: This combination only allo	ws Context [d] and Context [e]. It should be noted that in
		r added to a context without the presence of a physical
	termination within this context.	
	Advanced Support: Any combination of tv	vo termination types in contexts is allowed. There is no
	restriction as to whether an ephemeral tern	nination can be added to a context other than NULL prior
	a physical termination also being present ir	
		d support is configurable in the MGC on a per MG basis.
NOTE 3:	Support of 3 terminations in a context is red	quired if the MG supports 3-party conference calls. The
	combination of terminations types may diffe	er for a basic or advanced support of the connection
İ	model.	• • • • • • • • • • • • • • • • • • • •
	Basic Support: This level of support allow	s for one physical termination of type ANALOG or ISDN
	and two ephemeral terminations.	, ,
		rminations is allowed of type ANALOG, ISDN and RTP.
NOTE 4:	NOTE 4: Support of more than 2 terminations in a context is required if the MG supports lawful intercept.	
NOTE 5:	The actual number of supported termination	
	maxTerminationsPerContext property defin	
NOTE 6:		result in a context having one or more ephemeral
- - -		al termination. This occurs for example while an ISDN
İ		ch associated with two different contexts in the media
		the MGC may subtract the physical terminations from
	the in the second of a dubodilboi o addibiti	and may district the physical terminations from

their respective contexts and reconnect the ephemeral terminations into a single context, thereby creating a context with two ephemeral terminations (RTP-to-RTP interworking). There are several services that can invoke a similar procedure, one of which is the Explicit Call Transfer service (see

5.5 Context attributes

Table 3

Context attribute	Supported	Values supported
Topology	Yes	See clause 5.7.8
Priority Indicator	Yes	1 to 15
Emergency Indicator	Yes	Not Applicable

5.6 Terminations

5.6.1 Termination names

The termination ID structure is provisioned in the MGC and MG and is known by the MG and the MGC at or before start up. A hierarchical naming structure is recommended for physical and ephemeral terminations.

5.6.1.1 Physical terminations

For example, the naming convention for physical terminations representing analog lines could be defined as follows:

al/<subrack>/<card>/<port>

Where, "al/" is a fixed prefix, <subrack>, <card> and <port> are non-zero integer values.

According to this naming scheme, an analog line connected on port 2 of card 1 in subrack 22 would be referred to as al/22/1/2.

A similar structure may also be used for ISDN Basic Access (BA)and Primary Rate Access (PRA), using different prefixes: "ba/" for Basic Access and "pra/" for Primary Rate Access. In such cases, the naming structure shall end with a component identifying a B channel.

For example the naming convention for physical terminations representing ISDN Basic Accesses may be defined as follows:

ba/<subrack>/<card>/<port>/<channel>

Where, "ba/" is a fixed prefix, <subrack>, <card> and <port> are non-zero integer values and <channel> shall uniquely identify each of the 2 B channels.

According to this naming scheme, an ISDN Basic Access B channel number 1 connected on port 7 of card 3 in subrack 15 would be referred to as **ba/15/3/7/1**.

Similarly the naming convention for physical terminations representing ISDN Primary Rate Accesses and V5 access may be defined as follows:

pra/<subrack>/<card>/<port>/<channel>

Where, "pra/" is a fixed prefix, <subrack>, <card> and <port> are non-zero integer values and <channel> shall uniquely identify each of the ISDN-PRA B channels. The channel number shall be in the range 1 to 15 or 17 to 31 which identifies the time slot on the E1 used for transporting the "B" channel.

According to this naming scheme, an ISDN Primary Rate Access B channel carried in Time Slot 20 connected on port 3 of card 9 in subrack 5 would be referred to as **pra/5/9/3/20**.

5.6.1.2 Ephemeral terminations

For example the naming convention for ephemeral terminations may be defined as follows:

ephemeral/<string of alphanumeric characters or "/">

e.g. Ephemeral/1/0/40000.

5.6.2 Multiplexed terminations

Table 4

Multiplex terminations supported?	NO

NOTE:

The MG is not required to support bonding of multiple ISDN B-channels, e.g. for support of ISDN multimedia conferencing. If there are such applications and ISDN teleservices, the MG will handle each B-channel individually. Therefore, this profile is not required to support the multiplex descriptor.

5.7 Descriptors

5.7.1 Stream descriptor

Table 5

Maximum number of streams per termination type	RTP, ANALOG, ISDN	1

5.7.1.1 LocalControl Descriptor

The following tables specify the level of support required with regard to the properties in the local control descriptor.

Table 6

		Termination type	Stream type
Reserve group used:	Yes	RTP	Not Applicable
Reserve value used:	Yes	RTP	Not Applicable

ReserveGroup:

The MGC shall set the "ReserveGroup" property to "true" in the case multiple session descriptor blocks are used for specifying multiple "m=" lines and resources are required to be reserved in the MG for the multiple session descriptor blocks. This situation can occur for example where the first session block descriptor contains a "m=" line indicating audio, while the second session descriptor contains a "m=" line indicating T.38 (fax/modem relay). Alternatively, if the MGC when it specifies multiple session descriptor blocks requires the MG to select one of the session descriptor blocks, then it shall set the "ReserveGroup" property to "false".

Another example of where multiple "m=" lines may be specified is where different packetization periods are required for the different audio codecs.

In the situation where the MGC specifies a single session descriptor block, then the "ReserveGroup" property may be omitted or set to "false".

ReserveValue:

The MGC shall set the "ReserveValue" property to "true" when multiple codecs are specified within a single "m=" line of a session descriptor block and resources are required to be reserved in the MG for the multiple codecs. This situation occurs for example for audio calls where a low bit rate codec is specified for transporting voice and a G.711 codec (see ITU-T Recommendation G.711 [27]) is used for fallback (see ITU-T Recommendation V.152 [32]) in case a fax/modem is detected. Alternatively, if the MGC when it specifies multiple codecs requires the MG to select one of the codecs, then it shall set the "ReserveValue" property to "false".

In the situation where the MGC species a single codec within a "m line", then the ReserveValue property shall be omitted or set to "false".

StreamMode:

Table 7

Termination type	Stream type	Allowed StreamMode values
ALL except ROOT	Not Applicable	Send, Receive, Send and Receive,
		Loopback, Inactive

Table 8

Properties associated with Local Control Descriptor supported:		Yes	
If yes Property IDs reported		Termination type	Stream type
-	nt/jit	RTP	Not Applicable
	tdmc/ec	ANALOG, ISDN	Not Applicable
	tdmc/gain	ANALOG	
	mgcinfo/db	ALL	Not Applicable
	dscp/*	RTP	Not Applicable

5.7.2 Events descriptor

Table 9

Events settable on termination types and	Yes		
stream types: If yes	Event ID	Termination type	Stream type
n you	g/*	ALL	Not Applicable
	ocp/*	ROOT	Not Applicable
	nt/netfail nt/qualert	ALL except ROOT RTP	Not Applicable
	rtp/*	RTP	Not Applicable
	xdd/xce, dd/[d0-d9], dd/da, dd/db, dd/dc, dd/dd, dd/do, dd/ds	ANALOG, ISDN (see note)	Not Applicable
	xal/*	ANALOG	Not Applicable
	stimal/*	ANALOG	Not Applicable
	qac/*	RTP	Not Applicable
	it/*	ROOT	Not Applicable
	ctyp/*	ANALOG, ISDN	Not Applicable
	amet/*	ANALOG	Not Applicable
	xdd package on ISDN termi rt DTMF signals in ISDN sig		s of ISDN-to-analog adaptors that

Table 10

Event buffer control used:	No	
	Table 11	
Keepactive used on events: Yes		

Embedded events in an event descriptor:	Yes
Embedded signals in an event descriptor:	Yes

Table 13

NotifyBehaviour used on events:		Yes
If yes	Supported values	NeverNotify

5.7.3 EventBuffer descriptor

Table 14

Event buffer descriptor used:	No	
If yes	Event IDs	Not Applicable

5.7.4 Signals descriptor

Table 15

Signals settable de on termination or s types:			
If yes	Signal ID	Termination type	Stream type/ID
	cg/*	ALL except ROOT	Not Applicable
	srvtn/*	ALL except ROOT	Not Applicable
	xcg/*	ALL except ROOT	Not Applicable
	andisp/*	ANALOG	Not Applicable
	an/*	ALL except ROOT	Not Applicable
	xal/*	ANALOG	Not Applicable
	int/*	ALL except ROOT	Not Applicable
	biztn/*	ALL except ROOT	Not Applicable
	stimal/*	ANALOG	Not Applicable
	alert/*	ANALOG	Not Applicable
	amet/*	ANALOG	Not Applicable
	ctyp/*	ANALOG or ISDN	Not Applicable

Table 16

Signals lists supported:	Yes	
If yes	Termination type supporting lists	ALL
	Stream type supporting lists	ALL
	Maximum number of signals per signal	5
	list	

Table 17

Signal type and duration	Yes	
supported:		
If yes	Signal ID	Type or duration override
	ALL	Both

Table 18

Signal direction supported:	No

Notify completion supported:	Yes	
If yes	Signal ID Type of completion supported	
	ALL	ALL

Table 20

RequestID parameter	Yes
supported:	

Table 21

Signals played	Yes	
simultaneously:		
If yes	Signal Ids that can be played	ALL
	simultaneously:	

Table 22

Keepactive used on signals:	Yes

5.7.5 DigitMap descriptor

Media GateWays (MGWs) conforming to this profile shall support at least one DigitMap.

Table 23

DigitMaps supported:	Yes		
If yes	DigitMap name	Structure	Timers
	It is recommended that the	Network operator dependent.	Network operator dependent.
	default initial digit map		
	(i.e. first digit map used for		
	collecting dialled numbers		
	from ordinary subscriber		
	lines) be named InitDM0.		

5.7.6 Statistics descriptor

Table 24

Statistics supported on:	Termination

Table 25

Statistics supported on subtract:		Yes	
If yes	Statistic IDs reported	Termination type	Stream type
	nt/dur	ALL	Not Applicable
	nt/os	RTP	
	nt/or	RTP	
	rtp/*	RTP	
	amet/*	ANALOG	

5.7.7 ObservedEvents descriptor

When the event is provisioned in the media gateway, the Request Id is set to FFFFFFF'H.

Event detection time supported:	Yes
•	•

5.7.8 Topology descriptor

Support of the topology descriptor is optional.

Table 27

Allowed triples:	ALL values defined in ITU-T Recommendation H.248.1 [15]
	Version 3 [i.3] shall be supported.

5.7.9 Error descriptor

MGC supported:

Table 28

Supported H.248.8 error codes:	ALL
Supported error codes defined in packages:	All error codes defined in supported packages need to be
	supported.

MG supported:

Table 29

Supported H.248.8 error codes:	ALL
Supported error codes defined in packages:	All error codes defined in supported packages need to be
	supported.

5.8 Command API

5.8.1 Add

Table 30

Descriptors used by Add request:	ALL except Mux

Table 31

ALL except Mux	Descriptors used by Add reply:	ALL except Mux
----------------	--------------------------------	----------------

5.8.2 Modify

Table 32

Descriptors used by Modify request:	ALL except Mux

Descriptors used by Modify reply:	ALL except Mux
-----------------------------------	----------------

5.8.3 Subtract

Table 34

Descriptors used by subtract:	Audit

Table 35

Descriptors used by subtract:	Statistics

5.8.4 Move

Table 36

Move command used:	Yes

Table 37

Descriptors used by Move Request:	ALL except Mux
Descriptors used by Move Reply:	ALL except Mux

5.8.5 AuditValue

Table 38

Audited properties:	ALL properties	in ALL descriptors
Audited statistics:	ALL	
Audited signals:	ALL	
Audited events:	ALL	

Package audit possible?	YES
. actage analy procince	1,50

5.8.6 AuditCapabilities

Table 39

Audited properties:	ALL properties	in ALL descriptors
Audited statistics:	ALL	
Audited signals:	ALL	
Audited events:	ALL	

5.8.7 ServiceChange

Table 40

MGC supported:

ServiceChange methods supported:	ServiceChange reasons supported:
ALL	900 to 920

Table 41

MG supported:

ServiceChange methods supported:	ServiceChange reasons supported:
ALL	900 to 920

Table 42

ServiceChangeAddress used:	No

Table 43

ServiceChangeDelay used:	Yes	
If yes	Valid time period:	Provisioned

Table 44

ServiceChange incomplete flag used:	No

Table 45

Version used in ServiceChangeVersion:	ITU-T Recommendation H.248.1 Version 2 [15] shall be the minimum version used in ServiceChangeVersion.
	ITU-T Recommendation H.248.1 Version 3 [i.3] may also be reported by media gateway that support automatic metering with iteration notification and/or the "oneWayExternal" configuration of the topology descriptor and/or setting of notifyBehaviour.

Table 46

Profile negotiation as per H.248.18:	No

5.8.8 Manipulating and auditing context attributes

Table 47

Context attributes manipulated:	ALL supported attributes (see table 3)
Context attributes audited:	ALL supported attributes (see table 3)

5.9 Generic command syntax and encoding

Supported encodings:	Text encoding shall be supported by both the MG and the
	MGC. Both the long and short form of text encoding shall be supported at the receiving side.

5.10 Transactions

Table 49

Maximum number of transaction requests/replies/TransResponseAcks/segment replies per message:		2
NOTE:	OTE: When two elements are conveyed in one message, it is recommended that this message comprises a transaction request/transaction reply/transaction pending plus a transaction response ACK.	

Table 50

Segmentation supported: UDP: No		UDP: No
		SCTP: Inherent in transport
NOTE:		

Table 51

Maximum number of commands per transaction	3
request:	

Table 52

Maximum number of commands per transaction reply:	3

Table 53

	Commands able to be marked "Optional":	AUDITVALUE, AUDITCAPABILITY
--	--	-----------------------------

Table 54

Transaction timer:	Value
normalMGExecutionTime	Provisioned in the MG
normalMGCExecutionTime	Provisioned in the MG
MGOriginatedPendingLimit	Provisioned in the MG
MGCOriginatedPendingLimit	Provisioned in the MG
MGProvisionalResponseTimerValue	Provisioned in the MG
MGCProvisionalResponseTimerValue	Provisioned in the MG

Transaction timers (as defined in the properties of the Base Root package) shall be in a range between 100 ms and 5 s. The MGC may overwrite the provisioned values.

5.11 Messages

It is recommended that MG and MGC names are in the form of fully qualified domain name. For example the domain name of the MGC may be of the form mgc1.whatever.net and the name of the MG may be of the form mg1.whatever.net.

The fully qualified domain name will be used by the MG and MGC as part of the "Message Identifier" (MID) in the H.248 messages which identifies the originator of the message.

The MGC domain name is provisioned in the MG or retrieved from the DNS using SRV records.

The use of a domain name provides the following benefits:

- MGs and MGCs are identified by their domain name, not their network addresses. Several addresses can be associated with a domain name. If a command cannot be forwarded to one of the network addresses, implementations shall retry the transmission using another address.
- MGs and MGCs may move to another platform. The association between a logical name (domain name) and
 the actual platform are kept in the Domain Name Service (DNS). MG and MGC shall keep track of the
 record's time-to-live read from the DNS. They shall query the DNS to refresh the information if the
 time-to-live has expired.
- The domain name may be used by MGC/MG for authentication purposes.
- Can assist in trouble shooting.

5.12 Transport

Table 55

Supported transports:	Transport over UDP shall be supported. Support of SCTP is optional and shall
	conform to ITU-T Rec. H.248.4 [17]. Choosing one option or the other is a
	network operator's decision, based on the network configuration.

For UDP transport the destination IP addresses to be used for delivering the H.248 messages are retrieved through the following means:

- The MGC will store the source IP address retrieved from the message carrying first ServiceChange command. All subsequent messages delivered to the MG will use this IP address.
- The MG will store the source IP address retrieved from the message carrying the reply to the ServiceChange command. All subsequent messages delivered to the MGC will use this IP address.

NOTE: The MG will use the DNS lookup in order to retrieve the initial IP address to send the first ServiceChange command. This IP address may be different than the IP address returned in the reply to ServiceChange command.

Table 56

Control association monitoring supported:	UDP: AuditValue on Root and ITU-T Rec.H.248.14 [21]
	SCTP: Inherent in Transport,

5.13 Security

Supported security:	For the purpose of the present document the control protocols are considered to be inside the secured zone of a single operator as shown in figure 1. The specified H.248 security
	options should not be used, as these interfaces are considered to be within a secured zone.
	In clause 7 of the present document protocols other than H.248 are specified and the security issues are dealt with here. No security measures, either IPsec or TLS, shall be used on the IUA and V5UA interfaces since they too are considered to be within a secured zone. Finally no countermeasures shall be applied to the GRE interface carrying packet data.
	It is important to note that the context of this clause, and the recommendations in it, only apply to the case where the interfaces, H.248, IUA, V5UA and GRE specified by the present document all fall within the secure zone shown in figure 1. In any other case a different risk may apply and appropriate countermeasures may be needed.

5.14 Packages

5.14.1 Overview

Table 58

Mandatory packages					
Package name/reference	PackageID	Version			
Generic (ITU-T Rec. H.248.1 [15])	g	1 or 2 -			
Base Root (ITU-T Rec. H.248.1 [15])	root	2			
Call Progress Tones Generator (ITU-T Rec. H.248.1 [15])	cg	1or 2 -			
Overload Control Package (ITU-T Rec. H.248.11 [19])	оср	1			
Network (ITU-T Rec. H.248.1 [15])	nt	1			
TDM Circuit (ITU-T Rec. H.248.1 [15])	tdmc	1			
RTP (ITU-T Rec. H.248.1 [15])	rtp	1			
Extended DTMF Detection (ITU-T Rec. H.248.16 [22])	xdd	1			

Table 59

Optional packages (see note 1)				
Package name/reference	PackageID	Version	Support dependent on:	
Basic Services Tones Generator	srvtn	1	This package shall be supported if terminations	
(IITU-T Rec. Q.1950 [26])			representing analog lines are supported by the MG.	
Expanded Call Progress Tones	xcg	1	This package shall be supported if terminations	
Generator			representing analog lines are supported by the MG.	
(ITU-T Rec. Q.1950 [26])				
Enhanced Alerting	alert	2	This package shall be supported if terminations	
(ITU-T Rec. H.248.23 [23])			representing analog lines are supported by the MG.	
(see note 2)				
Analog Display Signalling	andisp	2	This package shall be supported if terminations	
(ITU-T Rec. H.248.23 [23])			representing analog lines are supported by the MG.	
Generic Announcement	an	1	Support becomes mandatory if local announcements	
(ITU-T Rec. H.248.7 [18])			are available.	
Analog Line Supervision	al	1	This package shall be supported by the MG if	
(ITU-T Recommendation H.248.1 [15])			terminations representing analog lines are supported	
(see note 3)			and the Stimal package is not supported.	
Extended Analog Line Supervision	xal	2	This package shall be supported by the MG if	
(ITU-T Rec. H.248.26 [24])			terminations representing analog lines are supported	
(see note 3)			AND control of polarity reversal is required by the	
			operator AND the Stimal package is not supported.	
Automatic Metering	amet	2	Support of Advice of Charge using pulse metering	
(ITU-T Rec. H.248.26 [24])			on analog lines.	
Intrusion Tones Generation	Int	1	Special types of access gateways (e.g. connecting	
(ITU-T Rec. Q.1950 [26])			private networks) or network operator option.	
Business Tones Generation	biztn	1	Special types of access gateways (e.g. connecting	
(ITU-T Rec. Q.1950 [26])			private networks) or network operator option.	
DiffServ	ds	1	Operator option.	
(ITU-T Rec. H.248.52 [61])			The Differentiated Services package may be used	
			for QoS marking of IPv4 or IPv6 packets of the	
			H.248 RTP stream/termination.	
Quality Alert Ceasing	qac	1	Quality of Service Monitoring is enabled.	
(ITU-T Rec. H.248.13 [20])				
Inactivity Timer	it	1	UDP transport is enabled.	
(ITU-T Rec. H.248.14 [21])				
Call Type Discrimination	ctyp	1	Used by the MG in situations where it is necessary	
(ITU-T Rec. H.248.2 [16])			to inform the MGC of the detected voice-band tone	
			so that the MGC for example can inform non	
			ITU-T Rec. G.168 [41] compliant MGs to remove any	
			echo cancellers (see note 4).	
Stimulus Analog Line	stimal	1	This package shall be supported by terminations	
(ITU-T Rec. H.248.34 [25])			representing analog lines are supported AND the	
(see note 3)			Analog Line Supervision package is not supported.	

Optional packages (see note 1)					
Package name/reference	PackageID	Version	Support dependent on:		
MGC Information (ITU-T Rec. H.248.45 [11])	MGCInfo	1	This package may be supported as an operator option. For this profile the information string shall be limited to 32 octets in length.		
Statistic Conditional Reporting (ITU-T Rec. H.248.47 [56])	scr	2	Support of real-time reporting of specific statistics based on a particular condition. This package may be supported as an operator option.		
ETSI Notification Rate (ES 283 039-4 [57])	etsi_nr	1	This package may be supported as a network operator option in order to protect the MGC under overload conditions.		
RTP Application Data (ITU-T Rec.H.248.58 [60])	rtpad	1	Support of usage metering and statistics reporting. Scope on traffic-volume based measurement of RTP application data (i.e. the media stream).		
Keepalive Request (ITU-T Rec. H.248.50 [i.4])	kar	1	This package may be supported by RGW to send keep-alive packets for the purposes of NAT traversal and to keep alive a NAT binding. This package is not necessary for AGW.		
Digit Dialling Method Information for Extended Digitmap Detection (ITU-T Rec. H.248.70 [64])	xdmi	1	If digit detection method is required to be conveyed to the MGC.		

NOTE 1: Unless stated otherwise, version 1 of each package shall be supported.

NOTE 2: This package overlaps with the Stimulus Analog Line package (see table 60). If the Stimulus Analog Line package is implemented, support of the ringsplash signal of the Enhanced Alerting package is optional.

NOTE 3: Table 60 provides an overview of the overlap between the Stimulus Analog Line package and other packages.

NOTE 4: The Media GateWays (MGWs) using this profile are required to support ITU-T Rec. G.168 [41]

Table 60 reflects the overlap between al, alert, xal and amet packages against stimal package. If the stimal package is supported by the Media GateWay (MGW) then only the alert package (ring and call waiting signals) and automatic metering package (enable metering signal) are to be supported while the al and xal packages are not used.

Table 60: Overlap between the stimal package and other packages

Package name	Package ID	Comment on overlapping
Analog Line Supervision	al	offhook = steady-signal, Off hook (loop closed)
		onhook = steady-signal, On hook
		flashhook = pulsed signal, Register recall
Enhanced Alerting package	alert	ring = (no overlap)
		ringsplash = pulsed signal, Initial Ring
		call waiting = (no overlap)
Extended analog line	xal	Line-side answer supervision (las) = steady signal, Reversed
supervision package		Polarity
		Network Disconnect (nd) = pulsed signal, Pulsed No Battery
Automatic Metering package	amet	Enable metering = (no overlap)
		Metering pulse burst = pulsed signal, Meter Pulse

5.14.2 Package usage information

Table 61

Package usage information					
Package name	Support of properties, parameters, signals, events, statistics, error codes	Package usage/provisioned value			
Generic	ALL				
Base Root	ALL				
Call Progress Tones Generator	ALL	If used, the release tone shall be identical to the congestion tone. Levels, cadences and frequencies of signals shall conform to national specifications. In the absence of such specification, the following rules shall be used. Levels, cadences and frequencies of the following signals shall conform to ES 201 970 [3]: - Dial Tone - Ringing Tone (also known as ringback tone) - Busy Tone - Call Waiting Tone The characteristics of other signals shall conform to ITU-T Rec. E.180 [33].			
Basic Services Tones Generator	ALL	Unless specified otherwise in national specifications, the characteristics of the Message Waiting Tone signal shall be those defined in ES 201 970 [3] for the Special Dial Tone.			
Expanded Call Progress Tones Generator	ALL	Unless specified otherwise in national specifications, the characteristics of the Special Condition Dial Tone (spec) shall be those of the Special Dial Tone defined in ES 201 970 [3].			
Analog Line Supervision	The ring signal shall not be used. Ringing shall be controlled using the ring signal of the Enhanced Alerting package.	The on-hook and off-hook signals shall respectively conform to the Clear and Seize signals defined in ES 201 970 [3]. The hook-flash signal shall conform to the Register Recall signal defined in ES 201 970 [3].			
Enhanced Alerting	ALL	Unless specified otherwise in national specifications, the default ring signal shall conform to ES 201 970 [3]. A minimum of 5 different ring patterns shall be provisioned in the MG. The pattern number 1 shall be the default pattern, used for normal ringing.			
Analog Display Signalling	ALL	See clause 7.2.4.			
Automatic Metering	ALL	12 kHz or 16 kHz signals shall be supported by the MG. The frequency shall be provisioned on a per MG basis. If acknowledgement of individual pulses is required, this profile shall use H.248 Version 3 rather than H.248 version 2.			
Extended DTMF Detection	ALL	DTMF detection shall conform to ES 201 235-3 [50]. Recommended default values of the timers defined in ITU-T Rec. H.248.1 [15] for an initial digit map are: - T = 20 seconds - S = 5 seconds - L = 10 seconds.			

Package usage information					
Package name	Support of properties, parameters, signals, events, statistics, error codes	Package usage/provisioned value			
Extended Analog Line Supervision	ALL	The Line-side answer supervision (xal/las) shall result in the MG applying a reverse polarity. The Network Disconnect (xal/nd) signals shall, as a network option, result in either the MG applying normal polarity or disconnecting the power feed for a short duration.			
Overload Control	ALL				
Network	ALL	The MGC should not set the Maximum Jitter Buffer property. Media GateWays (MGWs) shall ignore this property if received from a MGC.			
TDM Circuit	ALL	Default value for the Echo Control property is "on".			
RTP	ALL				
Generic Announcement	ALL				
Intrusion Tones Generator	ALL				
Business Tones Generator	ALL				
DiffServ	ALL				
Quality Alert Ceasing	ALL				
Inactivity Timer	ALL				
Call Type Discrimination	ALL				
Stimulus Analog Line	ALL				
MGC Information	ALL				
Keepalive Request	ALL	See clause 5.14.2.28			
RTP Application Data	ALL	See clause 5.14.2.27			
Digit Dialling Method Information for Extended Digit Maps Package	ALL	See clause 5.14.2.29			

5.14.2.1 Generic (g)

Table 62: Generic package

Properties	Mandatory/ Optional	Used in command:	Supported Values:	Provisioned Value:
None	-	-	-	-
Signals	Mandatory/ Optional	Used in command:		Duration Provisioned Value:
None	- Signal Parameters	- Mandatory/ Optional	Supported Values:	- Duration Provisioned Value:
	-			-

Events	Mandatory/ Optional	Used in command:			
Cause	M	NOTIFY			
(g/cause)	Event Parameters	Mandatory/ Optional		ported lues:	Provisioned Value:
	None				
	ObservedEvent Parameters	Mandatory/ Optional		ported lues:	Provisioned Value:
	General cause (Generalcause)	M	ALL		Not Applicable
	Failure cause (Failurecause)	M	ALL		Not Applicable
Signal Completion	M	NOTIFY			
(g/sc)	Event Parameters	Mandatory/ Optional		ported lues:	Provisioned Value:
	None	-	-		-
	ObservedEvent Parameters	Mandatory/ Optional		ported lues:	Provisioned Value:
	Signal Identity (SigID)	M	ALL		Not Applicable
	Termination Method (Meth)	M	ALL		Not Applicable
	Signal List ID (SLID)	0	ALL		Not Applicable
	Request ID (RID)	0	ALL		Not Applicable
Statistics	Mandatory/ Optional	Used in comm	and:	Supp	orted Values:
None	-	-	-		
Error Codes		Mandatory/Optional			
None	-				

5.14.2.2 Base root (root)

Table 63: Base root package

Properties	Mandatory/ Optional	Used in command:	Supported Values:	Provisioned Value:
Maximum Number of Contexts (root/maxNumberOfContexts)	0	AUDITVALUE ALL		YES
Maximum Terminations Per Context (root/maxTerminationsPerContext)	0	AUDITVALUE	ALL	YES
Normal MG Execution Time (root/normalMGExecutionTime)	0	MODIFY, AUDITVALUE	ALL	YES
Normal MGC Execution Time (root/normalMGCExecutionTime)	0	MODIFY, AUDITVALUE	ALL	YES
MG Provisional Response Timer Value (root/MGProvisionalResponseTimerValue)	0	MODIFY, AUDITVALUE	ALL	YES
MGC Provisional Response Timer Value (root/MGCProvisionalResponseTimerValue)	0	MODIFY, AUDITVALUE	ALL	YES
MGC Originated Pending Limit (root/MGCOriginatedPendingLimit)	0	MODIFY, AUDITVALUE	ALL	YES
MG Originated Pending Limit (root/MGOriginatedPendingLimit)	0	MODIFY, AUDITVALUE	ALL	YES
Signals	Mandatory/ Optional	Used in command: Duratio Provision Value:		
None	Signal Parameters	Mandatory/ Optional	Supported Values:	Duration Provisioned Value:
Events	Mandatory/ Optional	Use	d in command:	-
None	Event Parameters	Mandatory/ Optional	Supported Values:	Provisioned Value:
	ObservedEvent Parameters	Mandatory/ Optional	Supported Values:	Provisioned Value:
Statistics	Mandatory/ Optional	Used in command	: Suppor	rted Values:
None Error Codes	- - - - - - - - - - - - - -			
None	-			

5.14.2.3 Call progress tones generator (cg)

Table 64: Call progress tones package

Properties	Mandatory/ Optional	Used in command: Supported Values:		Provisioned Value:
None	-	-	-	-
Signals	Mandatory/ Optional	Used in co	ommand:	Duration Provisioned Value:
Dial Tone	M	ADD, MODIFY		Yes
(cg/dt)	Signal Parameters	Mandatory/ Optional	Supported Values:	Duration Provisioned Value:
Ringing Tone	M	ADD, MODIFY		Yes
(cg/rt)	Signal Parameters	Mandatory/ Optional	Supported Values:	Duration Provisioned Value:
	-			-
Busy Tone	M	ADD, MODIFY		Yes
(cg/bt)	Signal Parameters	Mandatory/ Optional	Supported Values:	Duration Provisioned Value:
Congestion Tone	M	ADD, MODIFY		Yes
(cg/ct)	Signal Parameters	Mandatory/ Optional	Supported Values:	Duration Provisioned Value:
	-			-
Special Information Tone	M	ADD, MODIFY		Yes
(cg/sit)	Signal Parameters	Mandatory/ Optional	Supported Values:	Duration Provisioned Value:
(D) \ \ \ \ \ \ \ \	-			- V
(Recording) Warning Tone	M	ADD, MODIFY	0	Yes
(cg/wt)	Signal Parameters	Mandatory/ Optional	Supported Values:	Duration Provisioned Value:
	-	-		-
Payphone Recognition Tone	M	ADD, MODIFY		Yes
(cg/prt)	Signal Parameters	Mandatory/ Optional	Supported Values:	Duration Provisioned Value:
	-	-		-
Call Waiting Tone	M	ADD, MODIFY		Yes
(cg/cw)	Signal Parameters	Mandatory/ Optional	Supported Values:	Duration Provisioned Value:
Callor Waiting Tana	- NA			- Voc
Caller Waiting Tone	M Signal Parameters	ADD, MODIFY Mandatory/	Supported	Yes Duration
(cg/cr)	Signal Parameters	Optional	Supported Values:	Provisioned Value:
	-	-		-

Events	Mandatory/ Optional	Used in command:			
None	-	-			
	Event	Mandatory/			Event
	Parameters	Optional			Parameters
	-	-			-
	ObservedEvent	Mandatory/			ObservedEvent
	Parameters	Optional			Parameters
	-	-			-
Statistics	Mandatory/ Optional	Used in comman	id:	Support	ted Values:
None	-	-	-		
Error Codes		Mandatory/Optional			
None	-				

5.14.2.4 Media GateWay (MGW) overload control (ocp)

Table 65: Media GateWay (MGW) Overload Control Package

Properties	Mandatory/ Optional	Used in command:	Supporte	d Values:	Provisioned Value:
None	-	-	-		-
Signals	Mandatory/ Optional	Used in c	ommand:		Duration Provisioned Value:
None	-	-			-
	Signal Parameters	Mandatory/ Optional	Supporte	ed Values:	Duration Provisioned Value:
	-	-	-		-
Events	Mandatory/ Optional		Used i	n command	:
MG_Overload	M	MOD, NOTIFY			
ocp/mg_overload	Event Parameters	Mandatory/ Optional		orted ues:	Provisioned Value:
	None	Ī-	-		-
	ObservedEvent Parameters	Mandatory/ Optional	Supported Values:		Provisioned Value:
	None	-	-		-
Statistics	Mandatory/ Optional	Used in comma	nd:	S	upported Values:
None	-	-		-	
Error Codes		Manda	tory/Option	al	
None	-		•		

Network (nt) 5.14.2.5

Table 66: Network Package

Properties	Mandatory/ Optional	Used in command:	Supported Values:		Provisioned Value:	
Maximum Jitter Buffer (nt/jit)	-	-	-		-	
Signals	Mandatory/ Optional	Used in c	ommand:		Duration Provisioned Value:	
None	- Signal Parameters	- Mandatory/ Optional	Supported Values:		Duration Provisioned Value:	
Events	Mandatory/ Optional		Used in command:			
Network Failure	M	MOD, NOTIFY				
(nt/netfail) (see note 1)	Event Parameters	Mandatory/ Optional	Supported Values:		Provisioned Value:	
,	None	-	-		-	
	ObservedEvent Parameters	Mandatory/ Optional	Supported Values:		Provisioned Value:	
	Cause	-	-		-	
Quality Alert	0	ADD, MODIFY, NOTIFY	Ý			
(nt/qualert)	Event Parameters	Mandatory/ Optional	Supported Values:		Provisioned Value:	
	Threshold (th)	0	ALL		Yes	
	ObservedEvent Parameters	Mandatory/ Optional	Supported Values:		Provisioned Value:	
	Threshold (th)	0	ALL		Yes	
Statistics	Mandatory/ Optional	Used in command: S		Supported Values:		
Duration	M	AUDITVALUE,		ALL		
(nt/dur)		SUBTRACT				
Octets Sent (nt/os)	M	AUDITVALUE, SUBTRACT		ALL		
(see note 2) Octets Received (nt/or) (see note 2)	M	AUDITVALUE, A SUBTRACT		ALL		
Error Codes	Mandatory/Optional					
None	-					

None |NOTE 1: This event may be semantically overloaded if there are multiple failure causes (see ITU-T Rec. H.248.1
Version 3 [i.3], clause E.11.5.1.2). An unambiguous distinction between the MGC and MG sides implies
mutually agreed cause code points. This is a provisioning activity.

NOTE 2: The semantic of these statistics was clarified in ITU-T Rec. H.248.1 Version 3 Amendment 1 [i.3].

TDM circuit (tdmc) 5.14.2.6

Table 67: TDM Circuit package

Properties	Mandatory/ Optional	Used in command:	Supported Values:	Provisioned Value:	
Echo Cancellation	M	ADD, MODIFY	ALL	"True"	
(tdmc/ec)				(note)	
Gain Control	0	ADD, MODIFY	ALL	-	
(tdmc/gain)					
Signals	Mandatory/	Used in co	Duration		
	Optional			Provisioned Value:	
None	-	-		-	
	Signal	Mandatory/	Supported	Duration	
	Parameters	Optional	Values:	Provisioned Value:	
	-	- -		-	
Events	Mandatory/ Optional	Used in command:			
None	-	-			
	Event	Mandatory/ Supported		Provisioned	
	Parameters	Optional	Values:	Value:	
	-			-	
	ObservedEvent Parameters	Mandatory/ Optional	Supported Values:	Provisioned Value:	
	-				
Statistics	Mandatory/ Optional	Used in command: Suppo		rted Values:	
None	-	-	-		
Error Codes	Mandatory/Optional				
None	-				
NOTE: This value would be justified in care end-to-end delay of more than 25. It has to be noted that the physical	ms (which could be a	already the case for I	RTP packetization	n times of 20 ms).	

It has to be noted that the physical termination represents the "cancelled end" from perspective of a half-way echo canceller.

5.14.2.7 RTP (rtp)

Table 68: RTP Package

Properties	Mandatory/ Optional	Used in command:	Supported Values:		Provisioned Value:		
None	-	-	-		-		
Events	Mandatory/ Optional	Used in command:					
Payload Transition	0	MODIFY, NOTIFY					
(rtp/pltrans)	Event Parameters	Mandatory/ Optional	Supported Values:		Provisioned Value:		
	None	-	-		-		
	ObservedEvent Parameters	Mandatory/ Optional	Supported Values:		Provisioned Value:		
	RTP Payload Type (=rtppltype	М	-		-		
Statistics	Mandatory/ Optional	Used in comma	nd: S		supported Values:		
Packets Sent (rtp/ps)	М	AUDITVALUE, SUBTRACT		ALL			
Packets Received (rtp/pr)	M	AUDITVALUE, SUBTRACT		ALL			
Packet Loss (rtp/pl)	М	AUDITVALUE, SUBTRACT		ALL			
Packets Jitter (rtp/jit)	М	AUDITVALUE, SUBTRACT		ALL			
Packet Delay (rtp/delay)	М	AUDITVALUE, SUBTRACT		ALL			
Octets Sent (rtp/os) note	M	AUDITVALUE, SUBTRACT		ALL			
Octets Received (rtp/or) note	М	AUDITVALUE, SUBTRACT		ALL			
Error Codes	Mandatory/Optional						
None	-						
NOTE: The value:	s of these statistics mus	st be identical with the nt	package.		·		

5.14.2.8 Extended DTMF detection (xdd)

Table 69: Extended DTMF Detection package

Properties	Mandatory/ Optional	Used in command	: Su	pported Values:	Provisioned Value:
None	-	-	-		-
Signals	Mandatory/ Optional	Used in	comma	ınd:	Provisioned Value:
None	-	-			-
	Signal Parameters	Mandatory/ Optional		Supported Values:	Provisioned Value:
	-	-	-		-
Events	Mandatory/ Optional		Used	I in command:	
Extended DigitMap	M	ADD, MOD, NOTIFY			
Completion, xdd/xce	Event Parameters	Mandatory/ Optional		Supported Values:	Provisioned Value:
	Buffer control, bc	M	Integer		-
	Extra digit disposition, xdd	0	ON, OFF		-
	Match procedure, mp	М	base, enhanced		-
	ObservedEvent Parameters	Mandatory/ Optional	Supported Values:		Provisioned Value:
	Digit string, ds	M	ALL		-
	Termination method, meth	М	"UM", "PM", "FM"		-
	Unmatched event, extra	М	String		-
Events	Mandatory/ Optional		Used	I in command:	
DTMF digits,	M	ADD, MOD, NOTIFY			
xdd/*	Event Parameters	Mandatory/ Optional		Supported Values:	Provisioned Value:
	-	-	-		-
	ObservedEvent Parameters	Mandatory/ Optional		Supported Values:	Provisioned Value:
	-	-	<u> </u>	_	-
Statistics	Mandatory/ Optional	Used in commar	Used in command: Supported Values:		
None	-	-		-	
Error Codes		Mandato	ry/Optio	onal	
None	-				

5.14.2.9 Basic services tones generator (srvtn)

Table 70: Basic Service Tones Generator package

Properties	Mandatory/ Optional	Used in command:	Supported Values	: Provisioned Value:
None	-	-	-	-
Signals	Mandatory/ Optional		command:	Duration Provisioned Value:
Recall Dial Tone,	M	ADD, MOD, AUDIT VA	LUE	Timeout
srvtn/rdt	Signal Parameters	Mandatory/ Optional	Supported Values:	Provisioned Value:
	Tone direction, btd	0 1	External	External
Signals	Mandatory/ Optional	Used in o	command:	Duration Provisioned Value:
Confirmation Tone,	M	ADD, MOD, AUDIT VA	LUE	Brief
srvtn/conf	Signal Parameters	Mandatory/ Optional	Supported Values:	Provisioned Value:
	Tone direction, btd	0 1	External	External
Signals	Mandatory/ Optional	Used in o	command:	Duration Provisioned Value:
Held Tone,	M	ADD, MOD, AUDIT VA	LUE	Timeout
srvtn/ht	Signal Parameters	Mandatory/ Optional	Supported Values:	Provisioned Value:
	Tone direction, btd	_	External	External
Signals	Mandatory/ Optional	Used in o	command:	Duration Provisioned Value:
Message Waiting	M	ADD, MOD, AUDIT VA	LUE	Timeout
Tone, srvtn/mwt	Signal Parameters	Mandatory/ Optional	Supported Values:	Provisioned Value:
	Tone direction, btd	0 1	External	External
Events	Mandatory/ Optional		Used in command:	
None	-	-		
	Event Parameters	Mandatory/ Optional	Supported Values:	Provisioned Value:
	-	-	-	-
	ObservedEvent Parameters	Mandatory/ Optional	Supported Values:	Provisioned Value:
Statistics	- Mandatory/ Optional	Used in command	d: Supp	orted Values:
None	-	-	-	
Error Codes		Mandator	y/Optional	
None	-			

5.14.2.10 Expanded call progress tones generator (xcg)

Table 71: Expanded Call Progress Tones Generator package

Properties	Mandatory/ Optional	Used in command	Supported Values	: Provisioned Value:
None	-	-	-	-
Signals	Mandatory/ Optional		command:	Duration Provisioned Value:
Comfort Tone,	0	ADD, MOD, AUDIT VA		Timeout
xcg/cmft	Signal Parameters	Mandatory/ Optional	Supported Values:	Provisioned Value:
	Tone direction, btd	0	External	External
Signals	Mandatory/ Optional		command:	Duration Provisioned Value:
Off-hook Warning	M	ADD, MOD, AUDIT VA		Brief
Tone, xcg/roh	Signal Parameters	Mandatory/ Optional	Supported Values:	Provisioned Value:
	Tone direction, btd	0	External	External
Signals	Mandatory/ Optional	Used in	command:	Duration Provisioned Value:
Vacant Number	M	ADD, MOD, AUDIT VA	ALUE	Timeout
Tone, xcg/vac	Signal Parameters	Mandatory/ Optional	Supported Values:	Provisioned Value:
	Tone direction, btd	0	External	External
Signals	Mandatory/ Optional	Used in	command:	Duration Provisioned Value:
Special Conditions	M	ADD, MOD, AUDIT VA	DD, MOD, AUDIT VALUE	
Dial Tone, xcg/spec	Signal Parameters	Mandatory/ Optional	Supported Values:	Provisioned Value:
	Tone direction, btd	0	External	External
Signals	Mandatory/ Optional		command:	Duration Provisioned Value:
Negative	0	ADD, MOD, AUDIT VA		Timeout
Acknowledgement Tone,	Signal Parameters	Mandatory/ Optional	Supported Values:	Provisioned Value:
xcg/nack	Tone direction, btd	0	External	External
Events	Mandatory/ Optional		Used in command:	
None		-		
	Event Parameters	Mandatory/ Optional	Supported Values:	Provisioned Value:
	-	-	-	-
	ObservedEvent Parameters	Mandatory/ Optional	Supported Values:	Provisioned Value:
Statistics	- Mandatory/ Optional	Used in command: Suppor		- - orted Values:
None	-	- 	-	
Error Codes		Mandato	ry/Optional	
None	-			

5.14.2.11 Enhanced alerting (alert)

Table 72: Enhanced Alerting package

Properties	Mandatory/ Optional	Used in command	: Su	pported Values:	Provisioned Value:
None	-	-	-		-
Signals	Mandatory/ Optional	Used in		and:	Duration Provisioned Value:
	M	ADD, MOD, AUDIT VA	ALUE		Timeout
Power Ring,	Signal Parameters	Mandatory/ Optional	;	Supported Values:	Provisioned Value:
aleit/ii	Pattern, pattern	M	ALL		1
	Tone direction, btd	0	Externa	al	External
Signals	Mandatory/ Optional	Used in	comma	and:	Duration Provisioned Value:
	M	ADD, MOD, AUDIT VA	ALUE		Timeout
Call Waiting,	Signal Parameters	Mandatory/ Optional	,	Supported Values:	Provisioned Value:
aleri/cw	Pattern, pattern	M	ALL		1
	Tone direction, btd	0	Externa	al	External
Signals	Mandatory/ Optional	Used in command:			Duration Provisioned Value:
Ring Splash	0	ADD, MOD, AUDIT VA	ALUE	Brief	
alert/ri	Signal Parameters	Mandatory/ Optional	,	Supported Values:	Duration Provisioned Value:
	Tone direction, btd	0	External		External
Events	Mandatory/ Optional		Used	d in command:	1
None	-	-			
	Event Parameters	Mandatory/ Optional	,	Supported Values:	Provisioned Value:
	-	-	-		-
	ObservedEvent Parameters	Mandatory/ Optional	Supported Values:		Provisioned Value:
	-	-	-		-
Statistics	Mandatory/ Optional	Used in command: Supported			rted Values:
None	-	-		-	
Error Codes		Mandato	ry/Opti	onal	
None	-				

5.14.2.12 Analog display signalling (andisp)

Table 73: Analogue Display package

Properties	Mandatory/ Optional	Used in command	: {	Supported Values:	Provisioned Value:
None	-	-	-		-
Signals	Mandatory/ Optional	Used in	com	mand:	Duration Provisioned Value:
	M	ADD, MOD, AUDIT V	ALUE		Brief
Display with	Signal Parameters	Mandatory/ Optional		Supported Values:	Provisioned Value:
Alerting, andisp/dwa	Display Data Block, ddb	М	ALL		Default: ""
	Pattern, pattern	M	ALL		1
	Tone direction, btd	0	Exte		External
Signals	Mandatory/ Optional	Used in	com	mand:	Duration Provisioned Value:
	M	ADD, MOD, AUDIT V	ALUE		Brief
Generic Data	Signal Parameters	Mandatory/ Optional	Supported Values:		Provisioned Value:
signalling,	Data Block, db	YES	ALL		Default: ""
andisp/data	Terminal Alert Signal, tas	YES	ALL		Yes
	Tone direction, btd	YES	External		External
Signals	Mandatory/ Optional	Used in	com	mand:	Duration Provisioned Value:
	0	ADD, MOD, AUDIT V	ALUE		Brief
Error Tone, andisp/err	Signal Parameters	Mandatory/ Optional	Supported Values:		Duration Provisioned Value:
	Tone direction, btd	0	Exte	rnal	External
Events	Mandatory/ Optional		Us	sed in command:	
None	-	-			
	Event Parameters	Mandatory/ Optional		Supported Values:	Provisioned Value:
	-	-	-		-
	ObservedEvent Parameters	Mandatory/ Optional		Supported Values:	Provisioned Value:
	-	-	-		-
Statistics	Mandatory/ Optional	Used in command: Suppo		ted Values:	
None	-	=		-	
Error Codes		Mandatory/Optional			
None	-				

5.14.2.13 Generic announcement (an)

Table 74: Generic Announcement package

Properties	Mandatory/ Optional	Used in comm	nand:	Supported Values	: Provisioned Value:	
None	-	-		-	-	
Signals	Mandatory/ Optional		ed in com		Duration Provisioned Value:	
Fixed	M	ADD, MOD, AUD			Timeout	
Announcement Play, an/apf	Signal Parameters	Mandatory/ Optional		Supported Values:	Provisioned Value:	
	Announcement Name, an	М	ALL		Yes	
	Announcement Cycles, noc	0	-		1	
	Announcement Variant, av	0	-		Yes	
	Announcement direction, di	0		ernal	External	
Signals	Mandatory/ Optional		ed in com		Duration Provisioned Value:	
Variable	0	ADD, MOD, AUD			Timeout	
Announcement Play, an/apv	Signal Parameters	Mandatory/ Optional		Supported Values:	Provisioned Value:	
	Announcement Name, an	М	ALL		Yes	
	Announcement Cycles, noc	0	-		1	
	Announcement Variant, av	0	-		Yes	
	Announcement direction, di	0	Exte	ernal	External	
	Specific Parameter Interpretation, spi	0	-		Yes	
	Specific Parameters, sp	0	-		Yes	
Events	Mandatory/ Optional		U	sed in command:		
None	- -	- Macadata /		Cummont - d	Dunyinian I V-I	
	Event Parameters	Mandatory/ Optional		Supported Values:	Provisioned Value:	
	ObservedEvent Parameters	Mandatory/ Optional	-	Supported Values:	Provisioned Value:	
Statistics	- Mandatory/ Optional	Used in command: Suppo			orted Values:	
None	-	-		-		
Error Codes		Mandatory/Optional				
None	-			•		

5.14.2.14 Analog line supervision (al)

Table 75: Analogue Line Supervision package

Properties	Mandatory/ Optional	Used in command: Supported Values:		Provisioned Value:
None	-	-	-	-
Signals	Mandatory/ Optional	Used in	command:	Duration Provisioned Value:
Ring,	M	ADD, MOD. AUDIT V	'ALUE	Timepout
al/ri	Signal Parameters	Mandatory/ Optional	Supported Values:	Provisioned Value:
	Cadence, Cad	0	-	Yes
	Frequency, Freq	0	-	Yes
Events	Mandatory/ Optional		Used in command:	
On-Hook,	M	ADD, MODIFY, NOTI	IFY	
al/on	Event Parameters	Mandatory/ Optional	Supported Values:	Provisioned Value:
	strict	М	ALL	-
	ObservedEvent Parameters	Mandatory/ Optional	Supported Values:	Provisioned Value:
	init	M	ALL	-
Off-Hook,	M	ADD, MODIFY, NOTI	IFY	
al/of	Event	Mandatory/	Supported	Provisioned
	Parameters	Optional	Values:	Value:
	strict	М	ALL	-
	ObservedEvent	Mandatory/	Supported	Provisioned
	Parameters	Optional	Values:	Value:
	init	M	ALL	-
Hook-Flash,	M	MODIFY, NOTIFY	•	1
al/fl	Event	Mandatory/	Supported	Provisioned
	Parameters	Optional	Values:	Value:
	mindur	0	-	Yes
	maxdur	0	-	Yes
	ObservedEvent Parameters	Mandatory/ Optional	Supported Values:	Provisioned Value:
	None	-	-	-
Statistics	Mandatory/ Optional	Used in command: Suppor		ted Values:
None	-	-	-	
Error Codes		Mandato	ry/Optional	
540	M			

5.14.2.15 Extended analog line supervision (xal)

This package extends al. The additional parts are shown below.

Table 76: Analogue Line Supervision package

Properties	Mandatory/ Optional	Used in command:	Sup	pported Values:	Provisioned Value:	
None	-	-	-		-	
Signals	Mandatory/ Optional	Used in c	omma	and:	Duration Provisioned Value:	
Line Side Answer,	M	MOD. AUDIT VALUE			On/Off	
xal/las	Signal Parameters	Mandatory/ Optional	5	Supported Values:	Provisioned Value:	
	None	-			-	
Signals	Mandatory/ Optional	Used in c	omma	and:	Duration Provisioned Value:	
Network Disconnect,	M	MOD. AUDIT VALUE			Brief	
xal/nd	Signal Parameters	Mandatory/ Optional	5	Supported Values:	Provisioned Value:	
	None				-	
Events	Mandatory/ Optional		Used	l in command:		
None	-	-				
	Event Parameters	Mandatory/ Optional	\$	Supported Values:	Provisioned Value:	
	-	-			-	
	ObservedEvent Parameters	Mandatory/ Optional	8	Supported Values:	Provisioned Value:	
	-		•		-	
Statistics	Mandatory/ Optional	Used in command: Support		ted Values:		
None		-		-		
Error Codes		Mandatory/Optional				
None	-					

5.14.2.16 Automatic metering (amet)

Table 77: Automatic Metering package

Properties	Mandatory/ Optional	Used in command	: Sup	ported Values:	Provisioned Value:
None	-	-	-		-
Signals	Mandatory/ Optional	Used in		nd:	Duration Provisioned Value:
Enable Metering,	M	ADD, MOD. AUDIT V			On/Off
amet/em	Signal Parameters	Mandatory/ Optional		upported Values:	Provisioned Value:
	Pulse Count, pc	0	ALL		-
	Pulse Repetition Interval, pri	М	ALL		-
Signals	Mandatory/ Optional	Used in		nd:	Duration Provisioned Value:
Metering Pulse Burst,	M	ADD, MOD. AUDIT V			Brief
amet/mpb	Signal Parameters	Mandatory/ Optional		upported Values:	Provisioned Value:
	Burst Pulse Count, bpc	0	ALL		-
	Pulse Repetition Interval, pri	0	ALL		-
Signals	Mandatory/ Optional	Used in	comma	nd:	Duration Provisioned Value:
Phased Metering,	0	ADD, MOD. AUDIT V	ALUE		Brief
amet/phsm	Signal Parameters	Mandatory/ Supported Values:		Provisioned Value:	
	Pulse Repetition Interval, pri	М	ALL		-
	Max PCCI, pcx	M	ALL		-
	Repetitions of Max PCCI, repx	М	ALL		-
	Min PCCI, pcn	M	ALL		-
	Repetitions of Min PCCI, repn	М	ALL		-
	Charge Interval, ci	M	ALL		-
	Phase Duration, pd	M	ALL		-
Events	Mandatory/ Optional			in command:	
Periodic Report,	M	ADD, MODIFY, NOTI			
amet/pr	Event	Mandatory/		upported	Provisioned
	Parameters	Optional		Values:	Value:
	Report Period, rp ObservedEvent	Mandatory/	ALL	upported	- Provisioned
	Parameters	Optional		upported Values:	Value:
	None	-	-	. 414001	-
Statistics	Mandatory/ Optional	Used in command: Suppor		ted Values:	
Current Pulse Count, amet/cpc	M	AUDIT VALUE, SUBTRACT, MODIFY			
Pulse Count Since Last Report, amet/pcslr	M	AUDIT VALUE, SUBTRACT, MODIFY ALL			
Error Codes		Mandato	ry/Optio	nal	
None	-				

5.14.2.17 Intrusion tones generation (int)

Table 78: Intrusion Tones Generation package

Properties	Mandatory/ Optional	Used in command	: Supported Values	Provisioned Value:		
None	-	-	-	-		
Signals	Mandatory/ Optional	Used in	command:	Duration Provisioned Value:		
Intrusion Pending	M	ADD, MOD, AUDIT V	ALUE	Brief		
Tone, int/pend	Signal Parameters	Mandatory/ Optional	Supported Values:	Provisioned Value:		
	Tone direction, btd	0	External	External		
Signals	Mandatory/ Optional		command:	Duration Provisioned Value:		
	M	ADD, MOD, AUDIT V		Brief		
Intrusion Tone, int/int	Signal Parameters	Mandatory/ Optional	Supported Values:	Provisioned Value:		
	Tone direction, btd	0	External	External		
Signals	Mandatory/ Optional	Used in	command:	Duration Provisioned Value:		
Intrusion Reminder	M	ADD, MOD, AUDIT V	ALUE	Brief		
Tone, int/rem	Signal Parameters	Mandatory/ Optional	Supported Values:	Provisioned Value:		
	Tone direction, btd	0	External	External		
Signals	Mandatory/ Optional	Used in	command:	Duration Provisioned Value:		
Toll Break In Tone,	M	ADD, MOD, AUDIT V	ALUE	Brief		
int/tbi	Signal Parameters	Mandatory/ Optional	Supported Values:	Provisioned Value:		
	Tone direction, btd	0	External	External		
Signals	Mandatory/ Optional	Used in	command:	Duration Provisioned Value:		
Intrusion Queue	M	ADD, MOD, AUDIT V	ALUE	Brief		
Tone, int/que	Signal Parameters	Mandatory/ Optional	Supported Values:	Provisioned Value:		
	Tone direction, btd	0	External	External		
Signals	Mandatory/ Optional	Used in	command:	Duration Provisioned Value:		
Busy Verification	M	ADD, MOD, AUDIT V		Brief		
Tone, int/bv	Signal Parameters	Mandatory/ Optional	Supported Values:	Provisioned Value:		
	Tone direction, btd	0	External	External		
Events	Mandatory/ Optional		Used in command:			
None	-	-				
	Event Parameters	Mandatory/ Optional	Supported Values:	Provisioned Value:		
	-	-	-	-		
	ObservedEvent Parameters	Mandatory/ Optional	Supported Values:	Provisioned Value:		
Statistics	- Mandatory/	- Used in commar	- nd: Supp	rted Values:		
	Optional					
None	-	-	-			
Error Codes		Mandato	ry/Optional			
None	-					

5.14.2.18 Business tones generation (biztn)

Table 79: Business Tones Generation package

Properties	Mandatory/ Optional	Used in command:	Supported Values	Provisioned Value:
None	-	-	-	-
Signals	Mandatory/ Optional	Used in c	ommand:	Duration Provisioned Value:
Off-Hook Queuing	M	ADD, MOD, AUDIT VAI	LUE	Brief
Tone, biztn/ofque	Signal Parameters	Mandatory/ Optional	Supported Values:	Provisioned Value:
	Tone direction, btd		External	External
Signals	Mandatory/ Optional		ommand:	Duration Provisioned Value:
Expensive Route	M	ADD, MOD, AUDIT VAI	LUE	Brief
Warning Tone, biztn/erwt	Signal Parameters	Mandatory/ Optional	Supported Values:	Provisioned Value:
	Tone direction, btd	O E	External	External
Signals	Mandatory/ Optional	Used in c	ommand:	Duration Provisioned Value:
	M	ADD, MOD, AUDIT VAI	LUE	Timeout
Distinctive Dial Tone, biztn/ddt	Signal Parameters	Mandatory/ Optional	Supported Values:	Provisioned Value:
	Tone direction, btd	O E	External	External
Signals	Mandatory/ Optional	Used in c	ommand:	Duration Provisioned Value:
Internal Dial Tone,	M	ADD, MOD, AUDIT VAI	LUE	Timeout
biztn/idt	Signal Parameters	Mandatory/ Optional	Supported Values:	Provisioned Value:
	Tone direction, btd	O E	xternal	External
Events	Mandatory/ Optional		Used in command:	
None	-	-		
	Event Parameters	Mandatory/ Optional	Supported Values:	Provisioned Value:
	-	-		-
	ObservedEvent Parameters	Mandatory/ Optional	Supported Values:	Provisioned Value:
Statistics	- Mandatory/ Optional	Used in command	l: Supp	- orted Values:
None	-	-	-	
Error Codes		Mandatory	y/Optional	
None	-			

5.14.2.19 Differentiated Services (ds)

Table 80: Differentiated Services package

Properties	Mandatory/ Optional	Used in command:	Supported Values:	Provisioned Value:		
ds/dscp	M	ADD, MODIFY	ALL	Not Applicable		
Signals	Mandatory/ Optional	Used in co	ommand:	Duration Provisioned Value:		
None	-	-		-		
	Signal Parameters	Mandatory/ Optional	Supported Values:	Duration Provisioned Value:		
	-			-		
Events	Mandatory/ Optional	Used in command:				
None	-	-				
	Event Parameters	Mandatory/ Optional	Supported Values:	Provisioned Value:		
	ObservedEvent Parameters	- Mandatory/ Optional	Supported Values:	Provisioned Value:		
Statistics	- Mandatory/ Optional	Used in command: Support		rted Values:		
None	-	-	-			
Error Codes		Mandatory/Optional				
None	-					

5.14.2.20 Quality alert ceasing (qac)

Table 81: Quality Alert Ceasing package

Properties	Mandatory/ Optional	Used in command:	Supported Valu	les: Provisioned Value:	
None	-	-	-	-	
Signals	Mandatory/ Optional	Used in command:		Duration Provisioned Value:	
None	-	-		-	
	Signal Parameters	Mandatory/ Optional	Supported Values:	Provisioned Value:	
	-	-		-	
Events	Mandatory/ Optional	Used in command:			
Quality Alert Ceasing,	M	ADD, MODIFY, NOTIF	Υ		
qac/qualertcease	Event Parameters	Mandatory/ Optional	Supported Values:	Provisioned Value:	
	Threshold, th	O .	\LL	Yes	
	ObservedEvent Parameters	Mandatory/ Optional	Supported Values:	Provisioned Value:	
	None			-	
Statistics	Mandatory/ Optional	Used in command: Supported Values:			
None	-	-	-		
Error Codes		Mandatory/Optional			
None	-				

5.14.2.21 Inactivity timer (it)

Table 82: Inactivity Timer Package

Properties	Mandatory/ Optional	Used in command:	Supported	Values:	Provisioned Value:		
None	-	-	-		-		
Signals	Mandatory/ Optional	Used in c	ommand:		Duration Provisioned Value:		
None	=	-			-		
	Signal Parameters	Mandatory/ Optional	Suppo Value		Duration Provisioned Value:		
	-	-	-		-		
Events	Mandatory/ Optional		Used in	command	d:		
Inactivity Timeout,	M	MOD, NOTIFY	NOTIFY				
it/ito	Event Parameters	Mandatory/ Optional	Supported Values:		Provisioned Value:		
	Maximum Inactivity Time, mit	0	Any integer		Unspecified		
	ObservedEvent Parameters	Mandatory/ Optional	Supported Values:		Provisioned Value:		
	None	-	-		-		
Statistics	Mandatory/ Optional	Used in command: Si		Supported Values:			
None	-	-	-				
Error Codes		Mandatory/Optional					
None	-						

5.14.2.22 Call type discrimination (ctyp)

Table 83: Call Type Discrimination package

Properties	Mandatory/ Optional	Used in command:	Supported Values:	Provisioned Value:
Call Types, ctyp/calltyp	0	MOD, AUDIT VALUE	-	-
Text Call Types, ctyp/ttyp	0	MOD, AUDIT VALUE	-	-
Phase Reversal Detect, ctyp/V8bsup	0	MOD, AUDIT VALUE	-	-
Probe Message, ctyp/probemsg	0	MOD, AUDIT VALUE	-	-
Probe Order, ctyp/probeorder	0	MOD, AUDIT VALUE	-	-
Signals	Mandatory/ Optional	Used in command:		Duration Provisioned Value:
V8 Signal,	0	ADD, MOD. AUDIT V	ALUE	Timeout
ctyp/v8sig	Signal Parameters	Mandatory/ Optional	Supported Values:	Provisioned Value:
	V8 Signal Type, v8styp	0	ALL	Yes
	V8 Signal Content, v8scont	0	ALL	Empty String
	V18 XCI Enable, v18xcien	0	ALL	True

Signals	Mandatory/ Optional	Used in		nd:	Duration Provisioned Value:
Answer Signal,	0	ADD, MOD. AUDIT V	ALUE		Timeout
ctyp/ans	Signal Parameters	Mandatory/ Optional	S	Supported Values:	Provisioned Value:
	Answer Type, AnsType	0	ALL		Yes
Signals	Mandatory/ Optional	Used in		nd:	Duration Provisioned Value:
Calling Signal,	0	ADD, MOD. AUDIT V			Timeout
ctyp/callsig	Signal Parameters	Mandatory/ Optional	S	Supported Values:	Provisioned Value:
	Calling Signal Name, cSn	0	ALL		Yes
Signals	Mandatory/ Optional	Used in		nd:	Duration Provisioned Value:
V8bis Signal	0	ADD, MOD. AUDIT V			Brief
ctyp/v8bis	Signal Parameters	Mandatory/ Optional	8	Supported Values:	Provisioned Value:
	Signal Name, v8bsn	0	ALL		Yes
	Signal Contents, v8bcont	0	ALL		Empty String
Signals	Mandatory/ Optional	Used in command:			Duration Provisioned Value:
V18 Probe,	0	ADD, MOD. AUDIT V			Brief
ctyp/v18prob	Signal Parameters	Mandatory/ Optional	S	Supported Values:	Provisioned Value:
	None	-	-		-
Events	Mandatory/ Optional			in command:	
Detected Discrimination	M	ADD, MODIFY, NOTI		_	
Tone, ctyp/dtone	Event Parameters	Mandatory/ Optional	S	Supported Values:	Provisioned Value:
	None	-	-		-
	ObservedEvent Parameters	Mandatory/ Optional	S	Supported Values:	Provisioned Value:
	Tone Type, dtt	M	ALL		-
	Tone Value, dtvalue	0	ALL		-
	V8bis Type, v8bist	0	ALL		-
Events	Mandatory/ Optional			in command:	
Call Type Discrimination	0	ADD, MODIFY, NOTI			
Result, ctyp/calldisres	Event Parameters	Mandatory/ Optional	S	Supported Values:	Provisioned Value:
	None	-	-		-
	ObservedEvent Parameters	Mandatory/ Optional	S	Supported Values:	Provisioned Value:
	Discriminated call Type, dct	М	ALL		-
Statistics	Mandatory/ Optional	Used in commar	nd:	Suppo	rted Values:
None	-	-		<u> </u>	
Error Codes		Mandato	ry/Optic	nal	
None	-				

5.14.2.23 Stimulus analog line (stimal)

Table 84: Stimulus analog line package

Properties	Mandatory/ Optional	Used in command	Supported Values:	Provisioned Value:
None Signals	- Mandatory/ Optional	Used in command:		Duration Provisioned Value:
Pulsed Signal	M	ADD, MODIFY, AUDI		Brief
(stimal/pulsedsig)	Signal Parameters	Mandatory/ Optional	Supported Values:	Provisioned Value:
	Signal (sig)	M	ALL	Duration provisioned in the AGW.
	Number of Pulses (numofpulses)	0	-	1
Steady Signal	M	ADD, MODIFY, AUDI		On/Off
(stimal/stedsig)	Signal Parameters	Mandatory/ Optional	Supported Values:	Provisioned Value:
	Signal (sig)	М	ALL	-
Digits	0	MODIFY, AUDIT VAL		Brief
(stimal/digits)	Signal Parameters	Mandatory/ Optional	Supported Values:	Provisioned Value:
	Digits (digit)	М	ALL	Not applicable.
Autonomous Signalling	0	MODIFY, AUDIT VAL		Brief
Sequence (stimal/autosigseq)	Signal Parameters	Mandatory/ Optional	Supported Values:	Duration Provisioned Value:
	Sequence Type (seqtype)	М	ALL	Not applicable.
Call Finished	0	MODIFY, AUDIT VAL		Brief
(stimal/cfin)	Signal Parameters	Mandatory/ Optional	Supported Values:	Duration Provisioned Value:
	None.	-	-	-
Events	Mandatory/ Optional		Used in command:	
Steady Signal	M	ADD, MODIFY, NOTI	FY	
(stimal/stedsig)	Event Parameters	Mandatory/ Optional	Supported Values:	Provisioned Value:
	Signal to Detect (detectsig)	M	ALL	
	Recognition Time (rectime)	0		provisioned default for each steady signal
	ObservedEvent Parameters	Mandatory/ Optional	Supported Values:	Provisioned Value:
	Detected Signal (sig)	M	ALL	
Line Information	М	ADD, MODIFY, NOTI		
(lineinfo)	Event Parameters	Mandatory/ Optional	Supported Values:	Provisioned Value:
	None	-	-	-
	ObservedEvent Parameters	Mandatory/ Optional	Supported Values:	Provisioned Value:
	Line Information (info)	M	ALL	

Pulsed Signal	M	M ADD. MODIFY, NOTIFY				
(pulsedsig)	Event Parameters	Mandatory/ Optional	5	Supported Values:	Provisioned Value:	
	Signal to Detect (detectsig)	M	ALL			
	Recognition Time (rectime)	0	-		provisioned per pulsed signal	
	ObservedEvent Parameters	Mandatory/ Optional	8	Supported Values:	Provisioned Value:	
	Detected Signal (sig)	M	ALL			
Autonomous Signalling	M	ADD, MODIFY, NOT	ΊFΥ			
Sequence Response (autosigseqresp)	Event Parameters	Mandatory/ Optional	Supported Values:		Provisioned Value:	
	None					
	ObservedEvent Parameters	Mandatory/ Optional	Supported Values:		Provisioned Value:	
	Sequence Response Type (segresptype)	M	ALL			
Statistics	Mandatory/ Optional	Used in comma	Used in command: Support		rted Values:	
None	-	-		-	·	
Error Codes		Mandatory/Optional				
None	-					

5.14.2.24 MGC information (MGCInfo)

Table 85: MGC Information Package

Properties	ties Mandatory/ Used in command: Supported Values Optional		Supported Values:	Provisioned Value:			
Data Block (MGCInfo/db)	М	ADD, MODIFY, AUDITVALUE	A range of 0 to 32 octets	An empty string			
Signals	Mandatory/ Optional	Used in c	ommand:	Duration Provisioned Value:			
None	-	-	_	-			
	Signal Parameters	Mandatory/ Optional	Supported Values:	Duration Provisioned Value:			
	-	-	-	-			
Events	Mandatory/ Optional	Used in command:					
None	-	-					
	Event Parameters	Mandatory/ Optional	Supported Values:	Provisioned Value:			
I	-	-	-	-			
	ObservedEvent Parameters	Mandatory/ Optional	Supported Values:	Provisioned Value:			
	-	-	-	-			
Statistics	Mandatory/ Optional	Used in command:		Supported Values:			
None	-	-	-				
Error Codes		Mandatory/Optional					
None	-						

5.14.2.25 Statistic Conditional Reporting (scr)

Table 86: Statistic Conditional Reporting Package

Properties	Mandatory/ Optional	Used in command:	Supported Values:	Provisioned Value:
None	-	-	-	-
Signals	Mandatory/ Optional	Used in c	command:	Duration Provisioned Value:
None	-	-		-
	Signal Parameters	Mandatory/ Optional	Supported Values:	Duration Provisioned Value:
	-	-	-	<u> -</u>
Events	Mandatory/ Optional		Used in command	3 :
Conditional	M	ADD, MODIFY, MOVE,	NOTIFY	
Reporting, scr/cr	Event Parameters	Mandatory/ Optional	Supported Values:	Provisioned Value:
	Statistic Identifier, si	M	ALL	YES
	Duration, dur	0	ALL	YES
	Period, per	0	ALL	YES
	Maximum, max	0	ALL	YES
	Minimum, min	0	ALL	YES
	Normal, nor	0	On, Off	YES
	Request timestamp, rt	0	ALL	YES
	Value type, typ	0	ALL	YES
	Target value, val	0	ALL	YES
	Deviation, dev	0	ALL	None
	Compliance, com	0	ALL	None
	Direction, dir	0	ALL	YES
	ObservedEvent Parameters	Mandatory/ Optional	Supported Values:	Provisioned Value:
	Statistic Identifier, si	M	ALL	-
	Value, val	M	ALL	-
Statistics	Mandatory/ Optional	Used in comma	Supported Values:	
None	-	-		
Error Codes		Manda	tory/Optional	
None	-			

5.14.2.26 ETSI Notification Rate Package (etsi_nr)

Table 87: ETSI Notification Rate Package

Properties	Mandatory/ Optional	Used in command:	Supporte	d Values:	Provisioned Value:	
Notification Rate (etsi_nr/notrat)	М	ADD, MODIFY, AUDITVALUE	A range of octets	1 to 8	-	
Off-hook Notification (etsi_nr/offHookNot)	М	ADD, MODIFY, AUDITVALUE	All		YES	
Signals	Mandatory/ Optional	Used in c	ommand:		Duration Provisioned Value:	
None	Signal Parameters	- Mandatory/ Optional	Supp Valu		- Duration Provisioned Value:	
Events	Mandatory/ Optional		Used in	n command	:	
None	Event Parameters	- Mandatory/ Optional	Supported Values: - Supported Values:		Provisioned Value:	
	ObservedEvent Parameters	Mandatory/ Optional			Provisioned Value:	
Statistics	Mandatory/ Optional	Used in command: Supported Values:			upported Values:	
None Error Codes	-	- - - - - - - - - - - - -				
None	-					

5.14.2.27 RTP Application Data Package (rtpad)

Table 88: RTP Application Data Package

Properties	Mandatory/ Optional	Used in command:	Supporte	d Values:	Provisioned Value:	
None	-	-	-	-	-	
Signals	Mandatory/ Optional	Used in co	ommand:		Duration Provisioned Value:	
None	-	1-			-	
	Signal Parameters	Mandatory/ Optional	Supported Values:		Duration Provisioned Value:	
	-	-	-		-	
Events	Mandatory/ Optional	Used in command:				
None	_					
Statistics	Mandatory/ Optional	Used in comma	nd:	Sı	upported Values:	
RTP payload octets	M	ADD, AUDITVALUE, SI	JBTRACT		ALL	
sent, (rtpad/payloados)	0	MODIFY				
RTP payload octets	M	ADD, AUDITVALUE, SI	JBTRACT		ALL	
received, (rtpad/payloador)	0	MODIFY				
Error Codes		Manda	tory/Option	al		
None			-			

5.14.2.28 Keepalive Request (kar)

Table 89: Keepalive Request Package

Properties	Mandatory/ Optional	Used in command:	Supported Values:	Provisioned Value:		
None	-	-	-	-		
Signals	Mandatory/ Optional	Used in co	ommand:	Duration Provisioned Value:		
Send Keepalive	M	ADD, M	ODIFY	NA		
Packet (kar/skap)	Signal Parameters	Mandatory/ Optional	Supported Values:	Provisioned Value:		
	fa	M	ALL	-		
	rti	0	ALL	1500		
	kast	0	ALL	no (0x0004) RTP Packet with No-Op Payload		
Events	Mandatory/ Optional		Used in command	d:		
None	-		-			
	Event Parameters	Mandatory/ Optional	Supported Values:	Provisioned Value:		
	-	-	-	-		
	ObservedEvent Parameters	Mandatory/ Optional	Supported Values:	Provisioned Value:		
	-	-	-	-		
Statistics	Mandatory/ Optional	Used in command: Supported Values:				
None	-	-		-		
Error Codes		Mandatory/Optional				
None			-			

5.14.2.29 Digit Dialling Method Information for Extended Digit Map Detection (xdmi)

Table 90: Digit Dialling Method Information for Extended Digit Map Detection package

Properties	Mandatory/ Optional	Used in command	: Su	pported Values:	Provisioned Value:
None	-	-	-		-
Signals	Mandatory/ Optional	Used in	comma	and:	Provisioned Value:
None	-	-			-
	Signal Parameters	Mandatory/ Optional	,	Supported Values:	Provisioned Value:
		-	<u> </u>		-
Events	Mandatory/ Optional		Used	d in command:	
Extended DigitMap	M	ADD, MOD, NOTIFY			
Completion, xdmi/xce	Event Parameters	Mandatory/ Optional	;	Supported Values:	Provisioned Value:
	Buffer control, bc	M	Integer	r	-
	Extra digit disposition, xdd	0	ON, OI	FF	-
	Match procedure, mp	M	base, e	enhanced	-
	Dial Method Required, dmr	0	ON, OFF Supported Values:		OFF
	ObservedEvent Parameters	Mandatory/ Optional			Provisioned Value:
	Digit string, ds	M	ALL		-
	Termination method, meth	М	"UM", '	'PM", "FM"	-
	Unmatched event, extra	М	String		-
	Dialling Method, dm	0		DTMF"	-
Events	Mandatory/ Optional		Used	d in command:	
DTMF digits,	M	ADD, MOD, NOTIFY			
xdmi/*	Event Parameters	Mandatory/ Optional	;	Supported Values:	Provisioned Value:
	Dial Method Required, dmr	0	ON, OI		OFF
	ObservedEvent Parameters	Mandatory/ Optional	,	Supported Values:	Provisioned Value:
	Dialling Method, dm	0	"LD", "DTMF"		-
Statistics	Mandatory/ Optional	Used in command: Supported Values:			ted Values:
None	-	-		-	
Error Codes		Mandato	ry/Opti	onal	
None	•				

5.15 Mandatory support of SDP and annex C information elements

The v=, o=, s=, m=, c=, t=, a= and b= lines of the SDP (see RFC 2327 [34]) syntax shall be supported. All other lines should be ignored if received.

NOTE: "Annex C" relates to H.248.1 Annex C "Tags for Media Stream Properties".

Table 91: Supported SDP Information Elements

Supported annex C and SDP information elements				
Information element	Annex C support	SDP support		
Protocol version (v=)	Not Supported	The protocol version (v=) line contains a single field: v= <version></version>		
		and shall be used in accordance with RFC 2327 [34] (i.e. v=0).		
Origin (o=)	Not Supported	The origin line consists of 6 fields:		
		o= <user name=""> <session id=""> <version> <network type=""> <address type=""> <address>.</address></address></network></version></session></user>		
		The MGC is not required to supply this line but shall accept it.		
		The MG should populate this line as follows or use the value received from the MGC:		
		 - <user name=""> should contain a hyphen.</user> - <session id=""> and <version> should contain one or more digits as described in RFC 2327 [34].</version></session> - <network type=""> shall be set to IN.</network> 		
		 - <address type=""> shall be set to IP4 or IP6 The Address Type shall be set to "IP4" or "IP6" depending on the addressing scheme used by the network to which the MG is connected.</address> - <address> should contain the fully qualified domain name of the gateway.</address> 		
Session Name (s=)	Not Supported	The session name (s=) line contains a single field: s= <session-name>.</session-name>		
		The MGC is not required to supply a session name but shall accept one. This line may be used to convey correlation information for use in CDRs.		
		The MG shall use a hyphen "-" as a session name or the value received from the MGC.		
Connection data (c=)	Not Supported	The connection data line consists of 3 fields: c= <network-type> <address-type> <connection-address></connection-address></address-type></network-type>		
		 The <network-type> shall be set to "IN".</network-type> The <address-type> shall be set to "IP4" or "IP6" depending on the addressing scheme used by the network to which the MG is connected.</address-type> The <connection-address> sent by the MGC in the remote descriptor is the address to which the MG shall send the media flows.</connection-address> 		
		 The <connection-address> sent by the MGC in local descriptors may be a unicast IPv4 or IPv6 address or it may be wildcarded to allow the MG to choose an address. In the second case, MGs shall fill this field with a unicast IP address at which they will receive the media stream. Thus a TTL value shall not be present and a "number of addresses" value shall not be present. The field shall not be filled with a fully-qualified domain name instead of an IP address.</connection-address> 		
		When the <connection address=""> is wildcarded (i.e. choose wildcard) by the MGC, the MG allocates an IP address based on the address type. The addressing space for which this address is taken may depend on the termination ID supplied by the MGC.</connection>		

	Supported annex C and SDP information elements		
Information element	Annex C support	SDP support	
Media announcements (m=)	Not Supported	Media Announcements (m=) lines consist of 3 fields: m= <media> <port> <transport> <format></format></transport></port></media>	
		 The <media> field shall be set to "audio", except in case of T.38 fax transmission where it shall be set to "image".</media> The <port> field in remote descriptors is provided by the MGC and represents the port to which the MG shall send the media flows.</port> 	
		 The <port> field in local descriptors may be provided by the MGC or wildcarded (i.e. choose wildcard) to allow the MG to choose a value for the port on which it wishes to receive the media stream.</port> 	
		 The <transport> field shall be set to "RTP/AVP" except in case of T.38 Fax relay and V.150.1 Modem relay, where it shall be set to "udptl" or "udpsprt" (respectively).</transport> The <format> field may be explicitly supplied by the MGC, wildcarded or overspecified. If the MGC wishes to request the MG to choose which media formats it wishes to use for the</format> 	
		call then the MGC shall provide a "\$" wildcard. If the MGC wishes to suggest that the MG selects a media format from a list of possible media formats then it shall provide a list of appropriate media types in accordance with SDP. All conforming gateways shall support at least format "8" for RTP/AVP (i.e. ITU-T Recommendation G.711 [27] A-Law).	
		Dynamic payloads shall not be used when a static RTP/AVP payload value is defined in RFC 3551 [35].	
Bandwidth (b=)	Not Supported	The Bandwidth (b=) line consists of 2 fields: b= <modifier>: <bandwidth-value></bandwidth-value></modifier>	
		Bandwidth information shall be supplied by the MGC if the required bandwidth cannot be immediately derived from the information contained in the m= line. If absent, the MG shall assume a reasonable default bandwidth value for well-known codecs and shall provide this value in the response sent to the MGC. The Modifier field shall be set to "AS".	
		The Bandwidth Value field shall be set to the maximum bandwidth requirement of the media stream in kbit/s. The bandwidth value shall take into account all headers down to the IP layer, including a 5 % bandwidth for RTCP packets.	
Time (t=)	Not Supported	The time (t=) line consists of two fields: t= <start-time> <stop-time>.</stop-time></start-time>	
		This line is ignored by both the MGC and the MG if received in local and remote descriptors.	
		The MGC is not required to supply a time description but shall accept one.	
		When supplied, this line shall be set to 0 0.	
Attributes (a=)	Not Supported	Attributes (a=) lines consist of two fields: a= <attribute>: <value></value></attribute>	
		One or more of the "a" attribute lines specified below may be included, depending on the payload type. An attribute line not specified below should not be used. Only the following attributes are understood by the MG. Other attributes are ignored.	
		a= rtpmap: <payload type=""> <encoding name="">/<clock rate=""> [/<encoding parameters="">] a= fmtp:<format> <format parameters="" specific=""> a= ptime: <time></time></format></format></encoding></clock></encoding></payload>	

5.16 Procedures

Procedures for ephemeral H.248 terminations (here IP only) are described in clause 6.

Procedures for physical H.248 terminations are described in clauses 7.2 and 7.3 providing the specifics of ANALOG and ISDN H.248 terminations respectively.

6 Procedures at the IP side

6.1 General procedures

Media GateWays (MGWs) shall discard packets with RTP Payload Types (PT) that do not match the Local Descriptor contents.

NOTE 1: Besides an incorrect RTP PT field might be also other reasons for discarding packets (invalid SSRC field, invalid CRC, etc.).

NOTE 2: The MG has the option to collate statistics on discarded packets.

When sending packets from a termination, Media GateWays (MGWs) shall use the address and port in the Local Descriptor as a source address and port.

6.2 Voiceband Data (VBD)

6.2.1 General

Voiceband data refers to traffic from facsimile/modem, data/modem or text/modem telephony applications.

NOTE 1: The term "fax/modem" denotes traffic from so called *Group 3 Fax Equipment* (G3FE), which uses a suite of modem protocols for transport of image data and T.30/T.4 control data. There are also modem-less fax terminals like G4FE types ("ISDN fax"), using ITU-T I.231.1 as bearer service in the ISDN domain and RFC 4040 as bearer service emulation in the IP domain.

Upon detection of voiceband data traffic, the Media GateWay (MGW) shall autonomously switch from Audio mode to VBD mode with G.711 codec (as V.152 VBD codec) if the H.248 Remote Descriptor indicates that ITU-T Recommendation G.711 [27] is supported by the peer entity. The VBD codec can be derived at start of the audio call by one of the following methods:

- the corresponding signalled ITU-T Recommendation V.152 [32] SDP elements; or
- if V.152 SDP elements are not signalled (in case of v1/v2 ARGWs), derived from the Remote Descriptor carrying G.711 codec (with RTP payload type 0 or 8); or
- if V.152 SDP elements are not used and the Remote Descriptor does not carry G.711 codec, known because this profile defines G.711 with RTP payload type '8' as default VBD codec. The default VBD codec can be overwritten through management plane (e.g. changing from G.711 PT = 8 to G.711 PT = 0):
 - This behaviour shall be only applied for PES scenarios, i.e. PSTN-to-PES-to-PSTN (which includes PSTN-to-IMS-to-PSTN) network configurations.

- This behaviour shall be not applied if any of the following scenarios are true:
 - When the ARGW is directly peering an IMS user equipment, i.e. a PSTN-to-IMS or IMS-to-PSTN scenario (because an IMS end point may have no use for VBD at all and may not demand G.711 as a voice codec).
 - The MGC is not able to discriminate whether the incoming call is from an IMS UE or going via a remote PSTN gateway, e.g. due to number portability;
 - Multiple network domains are interconnected via border gateways.

For scenarios where the VBD codec cannot be derived as described above at the start of an audio call, the MGC should apply MGC controlled VBD transitioning by means of:

- subscribe for VBD event detection via H.248.2 event subscription as described in clause 6.2.4;
- upon receiving notification of a VBD stimuli event, the MGC should modify the MG connection to swap over to G.711 codec as described in clause 6.2.4.

MGC controlled VBD transitioning shall not be applied for PES scenarios, i.e. PSTN to PES to PSTN. When the PES domain shall support T.38 FoIP in addition to V.152, then the MGC may request T.38 support by subscription to a facsimile specific VBD event (like e.g. CNG, V.21 flags).

- NOTE 2: This means that ITU-T Recommendation G.711 [27] may be used for audio mode and is used for the VBD mode. Using PCMA (or PCMU) for VBD mode but *not* for audio (e.g. because G.729 is used for voice) allows the usage of the *static* RTP PT value for the VBD codec. Using PCMA (or PCMU) for audio *and* VBD mode implies a *dynamic* RTP PT value for the VBD codec in order to be able in discriminating RTP packets for each mode.
- NOTE 3: If G.711 is not present in the H.248 Remote Descriptor and the ARGW does not support a default VBD codec via the management plane, the connection is modified under MGC control to include the G.711 codec see clause 6.2.4.

Transitioning between Audio mode and VBD mode is possible in both directions. The procedures for transitioning between these two operation modes are described in clause 10 of ITU-T Recommendation V.152 [32]. Any state transition requires the detection of a "VBD stimuli" (see clause 9 of ITU-T Recommendation V.152 [32]). The relevant stimuli for this H.248 Profile are summarized in table 92.

Autonomous state transitioning means that the MGC is not controlling the operation mode changes in the MG. The MG is detecting potential trigger events and deciding itself state transitioning according to ITU-T Recommendation V.152 [32] rules. The MG autonomous mode does not preclude a notification of the MGC by the MG.

The VBD mode of operation shall be implemented as defined in ITU- T Recommendation V.152 [32], which involves:

- disabling Voice Activity Detection and Comfort Noise Generation if any of these had been activated;
- ensuring end-to-end constant latency;
- ensuring that voice packet loss concealment techniques and algorithms that may be employed are suitable for modem and facsimile modulations; and
- disabling any DC removal filters that may be integral with the speech encoder used.

The use of echo cancellers shall be as per ITU-T Recommendation G.168 [41].

No explicit negotiation of the VBD mode is required, beyond the support of ITU-T Recommendation G.711 [27], in case of provisioned RTP PT values, in all V.152 gateways of the IP network, for the VBD codec.

ITU-T Recommendation V.152 [32] procedures are applied when provisioning is not supported or done.

Voiceband data traffic shall be detected by monitoring the VBD stimuli according clause 9 of ITU-T Recommendation V.152 [32] and the tones described in table 92.

NOTE 4: There is some overlapping between both event lists.

Table 92: VBD mode triggering events

"Tone"	Description	
CNG	a T.30 fax calling	
V.21flag	a V.21 tone and flags	
CIV18	a V.8 CI with V.18 call function	
XCI	a V.18 XCI	
V18txp	a V.18 "txp"	
Belltone	a Bell 103 carrier, either the high or the low frequency channel	
	(as defined in V.18)	
Baudot	a Baudot initial tone and character (as defined in V.18)	
Edt	an EDT initial tone and character (as defined in V.18)	
Cldata	a V.8 CI with any data call function	
CT	a V.25 calling tone	
Clfax	a V.8 CI with facsimile call function	
V21tone	a V.21 carrier, either the high or the low frequency channel	
V23tone	a V.23 carrier, either the high or the low frequency channel	
V8bis	a V.8bis modem handshaking signal	
ANS (see note)	V.25 ANS, equivalent to T.30 CED from answering terminal	
ANSAM (see note) V.8 ANSam		
NOTE: Including both the absence and the presence of phase reversal.		

Payload transitions may be notified to the MGC using the Payload Transition event defined in the RTP package (*rtp/pltrans*, see clause E.12.2.1/H.248.1). The Media GateWays (MGWs) may also report the above to the MGC using the Discrimination tone event in the Call Type Discrimination package.

Automatic switch over to VBD mode does not preclude the gateways from negotiating support of other mechanisms such as Forward Error Correction (FEC) (e.g. RFC 2733 [42]) or other forms of Redundancy (e.g. RFC 2198 [43]).

Media GateWays (MGWs) may also support relay mode for fax and modem, based on the procedures described in ITU-T Recommendations T.38 [30] and V.150.1 [31]. Autonomous switch over to such payload types shall only occur if successfully negotiated with the remote side.

6.2.2 Interworking between V.152-compliant GWs

A ARGW implementation according to this profile version provides a V.152-compliant GW function (see clause 6.2.1). For a connection between two such GWs, the media capability and bearer capability negotiation procedures are defined by ITU-T Recommendation V.152 [32]. As stated in ITU-T Recommendation V.152 [32], VBD may be handled in either assured or non-assured mode. The distinction between these modes is defined by the mandatory capabilities of V.152, i.e. with/without RTP transport *redundancy* (according RFC 2198 [43]) and *forward error correction* of RTP packets (according to RFC 5109 [65]) for assured/non-assured mode. In TISPAN networks, it is expected that the non-assured VBD mode should be sufficient.

In either mode, modem signals may either be transported with/without RTP payload format for telephony events (according to RFC 4733 [37] and RFC 4734 [66]).

6.2.3 Interworking between V.152-compliant and non-V.152 GWs

This clause describes the inter-working between V.152 compliant and non-V152 compliant ARGWs. The essential difference between these ARGWs is in their support of a separate dynamic RTP payload for VBD handling (as described in ITU-T Recommendation V.152 [32]). All other aspects of VBD handling (e.g. silence suppression, echo control, jitter buffer freezing etc.) are common between V.152 compliant and non-V152 compliant ARGWs.

The following clauses deal with inter-working between a V.152 compliant and non-V152 compliant ARGW and vice-versa.

6.2.3.1 Call/Session Originating on non-V.152 Compliant ARGW and Terminating on a V.152 Compliant ARGW

The following steps are carried out on the H.248 interface:

1) The MGC requests a LD from the originating non-V.152 compliant ARGW. The LD passed to the ARGW in the H.248 Command contains payload type 8 (A-law) and MAY also contain a dynamic payload type for VBD, as described in ITU-T Recommendation V.152 [32].

The ARGW returns a LD to the MGC containing payload 8.

2) The MGC requests the terminating V.152 compliant ARGW to create an ephemeral termination and passes down a LD containing payload 8 and optionally a dynamic payload for VBD (in line with V.152). Note that the dynamic payload may be omitted based on the fact that it is absent from the in-hand RD (which is also passed down to the terminating ARGW).

In either case, the terminating ARGW shall return only payload 8 (i.e. even if the MGC requests a separate dynamic payload for VBD, there is no point in allocating the additional payload due to its absence in the in-hand RD).

3) The MGC passes the RD down to the originating ARGW.

The result of this negotiation is that payload 8 has been agreed for the connection between the ARGWs. On detection of VBD stimuli, both ARGWs will transition into VBD mode but the same payload number (8) shall be used for both VBD and audio. This is illustrated in the example below:

Table 92a: Example H.248 Stream Descriptor - Originating ARGW (non V.152-compliant) side: step 1

```
H.248 encoding (shortened command)
                                                              Comments
1) Request (MGC to MG):
MEGACO/2 [11.9.19.65]
                                                              Physical termination:
                                                              The MGC enforces gain control and
                                                              enables EC on the physical termination.
 Add = a1/3/2/78 {
                            ; Analog Line Termination
  Media {
   Stream = 1 {
                                                              In this example, the MGC requests (from
    LocalControl{
                                                              the local MG) an PCMA audio codec with
     tdmc/gain=7, ; in dB
     tdmc/ec=on
                     ; in dB
                                                              telephone-events and a PCMA VBD codec.
                                                              The Reserve property values are false due
                                                              to single group and single "media format"
                                                              for Stream 1 (see note).
 Add = ephemeral/2/3/$ { ; Ephemeral Termination
  Media {
                                                              Local Descriptor:
   Stream = 1 {
                                                              The MGC selects RTP PT equals to 111 for
    LocalControl {
                                                              the VBD codec due to MGC provisioning.
     Mode=SendReceive,
                                                              Ditto for RFC 4733 [37] and RFC 4734 [66]
     ReservedGroup = OFF,
     ReservedValue = OFF ; because just a single
                            ; audio codec
                                                              The maxptime attribute is used in this
    Local {
                                                              example due to different packetization
     v=0
                                                              times in each state.
     c=IN IP4 $
     m=audio $ RTP/AVP 8 101 111
                                                              Remote Descriptor:
     a=maxmptime:20 - 30
                                                              Not present.
     a=rtpmap:101 telephone-event/8000; RFC 4733/4
     a=rtpmap:111 PCMA/8000
                                       ; ITU-T V.152
     a=gpmd:111 vbd=yes
2) Reply (MG to MGC):
                                                              IP termination:
MEGACO/2 [11.9.19.65]
                                                              The audio codec is accepted and allocated.
                                                              The V.152 and RFC 4733 [37] and RFC
 Add = a1/3/2/78 \{ ... \}
                                                              4734 [66] SDP elements are removed
 Add = ephemeral/2/3/99 { ; Ephemeral Termination
                                                              because neither understood nor supported
  Media {
                                                              by the originating MG..
   Stream = 1 {
    LocalControl {...},
    Local {
                                                              The MG must emulate a VBD behaviour
     \nabla = 0
     o=- 0 0 IN IP4 blabla.domain
                                                              according clause 6/V.152, i.e. shall disable
     s=H.248 Context
                                                              (if required) the adaptive jitter buffer
     t=0 0
                                                              behaviour, disable voice activity detection,
     c=IN IP4 11.9.20.01
                                                              disable CNG and disable DC removal
     m=audio 33906 RTP/AVP 8
                                                              filters.
}}}
          RFC 4733 [37] and RFC 4734 [66] and V.152 are supplementary media formats with regards to the
NOTE:
          audio format, see clause 7.1.7.1.3/H.248.1.
```

Table 92b: Example H.248 Stream Descriptor - Terminating ARGW (V.152-compliant) side: step 2

```
H.248 encoding (shortened command)
                                                               Comments
1) Request (MGC to MG):
MEGACO/2 [11.9.19.65]
                                                               Physical termination:
                                                               The MGC enforces gain control and
                                                               enables EC on the physical termination.
 Add = a1/3/2/77 {
                             ; Analog Line Termination
  Media {
                                                               Ephemeral termination:
   Stream = 1 {
                                                               In this example, the MGC requests an
    LocalControl{
                                                               PCMA audio codec with telephone-events
     tdmc/gain=7, ; in dB
      tdmc/ec=on
                     ; in dB
                                                               and (optionally) a PCMA VBD codec.
                                                               The Reserve property values are false due
                                                               to single group and single "media format"
                                                               for Stream 1 (see note).
 Add = ephemeral/2/3/$ { ; Ephemeral Termination
  Media {
                                                               Local Descriptor:
   Stream = 1 {
                                                               The MGC selects RTP PT equals to 111 for
    LocalControl {
                                                               the VBD codec due to MGC provisioning.
      Mode=SendReceive,
                                                               Ditto for RFC 4733 [37] and RFC 4734 [66]
      ReservedGroup = OFF,
     ReservedValue = OFF ; because just a single
                            ; audio codec
                                                               The maxptime attribute is used in this
    Local {
                                                               example due to different packetization
     v=0
                                                               times in each state.
      c=IN IP4 $
     m=audio $ RTP/AVP 8 101 111
                                                               Remote Descriptor:
      a=maxmptime:20 - 30
                                                               The MGC is just forwarding the remote
      a=rtpmap:101 telephone-event/8000; RFC 4733/4
      a=rtpmap:111 PCMA/8000
                                       ; ITU-T V.152
                                                               media description, without checking the
      a=gpmd:111 vbd=yes
                                                               media capabilities.
    Remote {
     v=0
      c=IN IP4 19.70.3.2
     m=audio 44038 RTP/AVP 8
2) Reply (MG to MGC):
                                                               Ephemeral termination:
MEGACO/2 [11.9.19.65]
                                                               The MG must compare and correlate LD
                                                               and RD information. As the originating MG
 Add = a1/3/2/77 { ...
                                                               is not supporting V.152, it removes all
                                                               related V.152 SDP from the local
 Add = ephemeral/2/3/99 { ; Ephemeral Termination
  Media {
                                                               descriptor. Furthermore as the originating
   Stream = 1 {
                                                               MG doesn't support RFC 4733 [37] and
    LocalControl {...},
                                                               RFC 4734 [66] the corresponding lines are
    Local {
                                                               removed from the replied LD as well.
      v=0
                                                               Physical termination:
      o=- 0 0 IN IP4 blabla.domain
      s=H.248 Context
                                                               When being in the VBD state, the MG is
      t = 0 0
                                                               thus "ignoring" the requested gain control
      c=IN IP4 11.9.20.01
                                                               and echo control settings. E.g. the MG
      m=audio 33906 RTP/AVP 8
                                                               must autonomously enable/disable EC
                                                               according G.168/V.152 concerning modem
    \ensuremath{\mathtt{Remote}}\xspace\{ ; returning the RD is optional
                                                               protocol handling.
      c=IN IP4 19.70.3.2
      m=audio 44038 RTP/AVP 8
                                                               VBD:
}}}
                                                               The MG must emulate a VBD behaviour
                                                               according clause 6/V.152, i.e. shall disable
                                                               (if required) the adaptive jitter buffer
                                                               behaviour, disable voice activity detection,
                                                               disable CNG and disable DC removal
                                                               filters.
NOTE:
          RFC 4733 [37] and RFC 4734 [66] and V.152 are supplementary media formats with regards to the
```

audio format, see clause 7.1.7.1.3/H.248.1.

Table 92c: Example H.248 Stream Descriptor - Originating ARGW (non V.152-compliant) side: step 3

H.248 encoding (shortened command)	Comments
1) Request (MGC to MG):	Ephemeral termination:
<pre>MEGACO/2 [11.9.19.65] Modify = ephemeral/2/3/99 { ; Ephemeral Termination Media { Stream = 1 { Remote{ v=0 c=IN IP4 19.70.3.2 m=audio 44038 RTP/AVP 8 } }}</pre>	The MGC forwards the received LD from the terminating MG as RD to the originating MG.
2) Reply (MG to MGC):	IP termination:
<pre>MEGACO/2 [11.9.19.65] Modify = ephemeral/2/3/99 { ; Ephemeral Termination Media { Stream = 1 { LocalControl{}, Remote{ ; returning the RD is optional v=0 c=IN IP4 19.70.3.2 m=audio 44038 RTP/AVP 8 } }</pre>	The MG must compare and correlate LD and RD information. Conclusion by MG: peer node is neither supporting RFC 4733 [37] and RFC 4734 [66] nor V.152. LD doesn't need to be updated.

6.2.3.2 Call/Session Originating on V.152 Compliant ARGW and Terminating on a non-V.152 Compliant ARGW

The following steps are carried out on the H.248 interface:

- 1) The MGC requests a LD from the originating V.152 compliant ARGW. The LD passed to the ARGW in the H.248 Command contains both payload type 8 (A-law) and also a dynamic payload type for VBD, as described in ITU-T Recommendation V.152 [32].
 - The V3 ARGW returns a LD to the MGC containing both payload 8 and the dynamic VBD payload.
- 2) The MGC requests the terminating non-V.152 complaint ARGW to create an ephemeral termination and passes down a LD containing payload 8 and a dynamic payload for VBD (in line with V.152). The RD (containing the originating ARGW SDP) is also passed down to the terminating ARGW.
 - The terminating ARGW returns only payload 8 in the returned LD to the MGC since it did not understand the V.152 related SDP.
- 3) The MGC passes the terminating ARGW SDP as the RD to the originating ARGW. The originating ARGW notes that there is no dynamic VBD codec in the RD.
 - The originating ARGW may return a modified LD in the command response to the MGC (i.e. having removed the dynamic V.152 payload).

The result of this negotiation is that only payload 8 has been agreed for the connection between the ARGWs. On detection of VBD stimuli, both ARGWs will transition into VBD mode but the same payload number (8) shall be used for both VBD and audio. This is illustrated in the example below:

Table 92d: Example H.248 Stream Descriptor - Originating ARGW (V.152-compliant) side: step 1

```
H.248 encoding (shortened command)
                                                            Comments
1) Request (MGC to MG):
                                                            Physical termination:
MEGACO/2 [11.9.19.65]
                                                            The MGC enforces gain control and
                                                            enables EC on the physical termination.
 Add = a1/3/2/78 {
                           ; Analog Line Termination
  Media {
                                                            IP termination:
   Stream = 1 {
                                                            In this example, the MGC requests (from
    LocalControl{
                                                            the local MG) an PCMA audio codec with
     tdmc/gain=7, ; in dB
                                                            telephone-events and a PCMA VBD codec.
     tdmc/ec=on
                    ; in dB
                                                            The Reserve property values are false due
                                                            to single group and single "media format"
                                                            for Stream 1 (see note).
 Add = ephemeral/2/3/$ { ; Ephemeral Termination
  Media {
                                                            Local Descriptor:
   Stream = 1 {
                                                            The MGC selects RTP PT equals to 111 for
    LocalControl {
                                                            the VBD codec due to MGC provisioning.
     Mode=SendReceive,
                                                            Ditto for RFC 4733 [37] and RFC 4734
     ReservedGroup = OFF,
     ReservedValue = OFF ; because just a single
                                                            [66]4 codec.
                          ; audio codec
                                                            The maxptime attribute is used in this
    Local {
                                                            example due to different packetization
     v=0
                                                            times in each state.
     c=IN IP4 $
     m=audio $ RTP/AVP 8 101 111
                                                            Remote Descriptor:
     a=maxmptime:20 - 30
                                                            Not present.
     a=rtpmap:101 telephone-event/8000 ; RFC 4733/4
     a=rtpmap:111 PCMA/8000
                                         ; ITU-T V.152
     a=gpmd:111 vbd=yes
2) Reply (MG to MGC):
                                                            IP termination:
MEGACO/2 [11.9.19.65]
                                                            The audio codec is accepted and allocated
                                                            and the V.152 and RFC 4733 [37] and
 Add = a1/3/2/78 { ...
                                                            RFC 4734 [66] SDP elements are kept.
 Add = ephemeral/2/3/99 { ; Ephemeral Termination
  Media {
   Stream = 1
                                                            The MG support V.152 compliant VBD
    LocalControl {...},
                                                            behaviour
    Local {
     v=0
     o=- 0 0 IN IP4 blabla.domain
     s=H.248 Context
     t=0 0
     c=IN IP4 11.9.20.01
     m=audio 33906 RTP/AVP 8 101 111
     a=maxmptime:20 - 30
     a=rtpmap:101 telephone-event/8000 ; RFC 4733/4
     a=rtpmap:111 PCMA/8000
                                  ; ITU-T V.152
     a=gpmd:111 vbd=yes
} } }
NOTE:
         RFC 4733 [37] and RFC 4734 [66] and V.152 are supplementary media formats with regards to the
          audio format, see clause 7.1.7.1.3/H.248.1.
```

Table 92e: Example H.248 Stream Descriptor -Terminating ARGW (non-V.152-compliant) side: step 2

Comments

```
H.248 encoding (shortened command)
1) Request (MGC to MG):
                                                             Physical termination:
MEGACO/2 [11.9.19.65]
                                                             The MGC enforces gain control and
                                                             enables EC on the physical termination.
 Add = a1/3/2/77 {
                           ; Analog Line Termination
  Media {
                                                             Ephemeral termination:
   Stream = 1 {
                                                             In this example, the MGC requests an
    LocalControl {
                                                             PCMA audio codec with telephone-events
     tdmc/gain=7, ; in dB
     tdmc/ec=on
                   ; in dB
                                                             and (optionally) a PCMA VBD codec.
                                                             The Reserve property values are false due
                                                             to single group and single "media format"
                                                             for Stream 1 (see note).
 Add = ephemeral/2/3/$ { ; Ephemeral Termination
  Media {
                                                             Local Descriptor:
   Stream = 1 {
                                                             The MGC selects RTP PT equals to 111 for
    LocalControl {
                                                             the VBD codec due to MGC provisioning.
     Mode=SendReceive,
                                                             Ditto for RFC 4733 [37] and RFC 4734 [66]
     ReservedGroup = OFF,
     ReservedValue = OFF ; because just a single
                           ; audio codec
                                                             The maxptime attribute is used in this
    Local {
                                                             example due to different packetization
     v=0
                                                             times in each state.
     c=IN IP4 $
     m=audio $ RTP/AVP 8 101 111
                                                             Remote Descriptor:
     a=maxmptime:20 - 30
                                                             The MGC is just forwarding the remote
     a=rtpmap:101 telephone-event/8000; RFC 4733/4
     a=rtpmap:111 PCMA/8000
                                     ; ITU-T V.152
                                                             media description, without checking the
     a=gpmd:111 vbd=yes
                                                             media capabilities.
    Remote {
     v=0
     c=IN IP4 19.70.3.2
     m=audio 44038 RTP/AVP 8 101 111
     a=maxmptime:20 - 30
     a=rtpmap:101 telephone-event/8000; RFC 4733/4
     a=rtpmap:111 PCMA/8000
                                          ; ITU-T V.152
     a=gpmd:111 vbd=yes
2) Reply (MG to MGC):
MEGACO/2 [11.9.19.65]
                                                             Ephemeral termination:
                                                             The MG must compare and correlate LD
                                                             and RD information. As the terminating MG
 Add = a1/3/2/77 { ...
                                                             is not supporting V.152, it removes all
                                                             related V.152 SDP from the local
 Add = ephemeral/2/3/99 { ; Ephemeral Termination
  Media {
                                                             descriptor. However, as the terminating MG
   Stream = 1 {
                                                             does support RFC 4733 [37] and RFC 4734
    LocalControl {...},
                                                             [66] the corresponding lines are kept within
    Local {
                                                             the LD.
     v=0
     o=- 0 0 IN IP4 blabla.domain
                                                             Physical termination:
     s=H.248 Context
     t = 0 0
                                                             When being in the VBD state, the MG is
     c=IN IP4 11.9.20.01
                                                             thus "ignoring" the requested gain control
     m=audio 33906 RTP/AVP 8 101
                                                             and echo control settings. E.g. the MG
     a=rtpmap:101 telephone-event/8000; RFC 4733/4
                                                             must autonomously enable/disable EC
                                                             according G.168/V.152 concerning modem
    Remote{ ; returning the RD is optional
                                                             protocol handling.
     c=IN IP4 19.70.3.2
     m=audio 44038 RTP/AVP 8 101 111
     a=maxmptime:20 - 30
     a=rtpmap:101 telephone-event/8000 ; RFC 4733/4
                                                             The MG must emulate a VBD behaviour
     a=rtpmap:111 PCMA/8000
                                     ; ITU-T V.152
                                                             according clause 6/V.152, i.e. shall disable
     a=gpmd:111 vbd=yes
                                                             (if required) the adaptive jitter buffer
}}}
                                                             behaviour, disable voice activity detection,
                                                             disable CNG and disable DC removal
                                                             filters.
NOTE:
          RFC 4733 [37] and RFC 4734 [66] and V.152 are supplementary media formats with regards to the
```

audio format, see clause 7.1.7.1.3/H.248.1.

Table 92f Example H.248 Stream Descriptor - Originating ARGW (V.152-compliant) side: step 3

Comments
Ephemeral termination:
The MGC forwards the received LD from the terminating MG as a RD to the originating MG.
IP termination:
The MG must compare and correlate LD and RD information. Conclusion by MG: peer node is not supporting V.152, but supports RFC 4733 [37] and RFC 4734 [66]. Thus, just the LD is updated accordingly and returned to the MGC. VBD: The MG must emulate a VBD behaviour according clause 6/V.152, i.e. shall disable (if required) the adaptive jitter buffer behaviour, disable voice activity detection, disable CNG and disable DC removal filters.

6.2.4 VBD Transition - Change to G.711 Codec under MGC Control

This clause describes the transition from audio to VBD mode at a ARGW when the G.711 codec is not present n the H.248 Remote Descriptor and the current call scenario does not allow the use of a default VBD codec defined via the management plane (see clause 6.2.1). It is expected that this situation would occur for calls/sessions originating in a non-TISPAN network and terminating on a ARGW.

NOTE: It is strongly recommended that, for calls/sessions originating on a TISPAN compliant ARGW, the G.711 codec always be initially present in the Local Descriptor of the originating ARGW and conveyed to the far end media end point. Note that this behaviour implies that property ReserveValue is equal to ON.

Upon detection of VBD triggering event, the Media GateWay (MGW) shall report the detected event to the MGC (i.e. it is assumed that that the MGC had previously armed the <code>ctyp/dtone</code> event (see clause 5.14.2.22). In addition, the Media GateWay (MGW) may optionally freeze its jitter buffer, disable silence suppression and comfort noise generation and modify its echo canceller as per ITU-T Recommendation G.168 [41] prior to the VBD codec negotiation. On being informed of the <code>ctyp/dtone</code> event, the MGC shall modify the MG connection to swap over to the G.711 codec via the following steps on the H.248 interface:

The MGC requests the ARGW to modify its LD to include the G.711 codec. The LD passed to the ARGW in the H.248 Command shall contain RTP payload type 8 (A-law), may contain payload type 0 (Mu-law) and shall also contain the current/existing compressing audio codec. For a V3 ARGW, the MGC shall also include the V.152 media attribute line to indicate that the G.711 codec is a VBD codec. For a V2 ARGW, the MGC may include the V.152 media attribute line to indicate that the G.711 codec is a VBD codec. The inclusion of payload type 0 shall be a network option (optionally inclusive of the VBD media attribute line as in the case of payload type 8).

The ARGW returns a LD to the MGC containing RTP payload type '8', the existing compressing codec and optionally payload type '0' (if requested by MGC). The VBD media attribute shall be returned from a V3 ARGW and may be returned from a V2 ARGW.

- 2) The MGC passes the modified LD to the far end media endpoint (e.g. via a new SDP OFFER/ANSWER exchange via a SIP RE-INVITE / UDPDATE). The MGC may choose to omit the previously negotiated audio codec at this point.
- 3) The MGC receives modified SDP (containing the G.711 codec (optionally with the VBD media attribute) and optionally the previously negotiated audio codec from the far end media end point (e.g. in a SDP ANSWER) and passes the required SDP media description to the ARGW as a new Remote Descriptor. If the SDP ANSWER does not contain the previously negotiated audio codec, then the LD is also changed to include only G.711.

The result of this negotiation is that the media connection has been modified to use the G.711 codec as VBD codec. At this point, the MG has transitioned into VBD mode (as described in clause 6 of ITU-T Recommendation V.152 [32]). This sequence is illustrated in table 92g.

Note that if G.711 is not contained in the SDP ANSWER, then the MGC shall initiate appropriate exception handling (e.g. apply an announcement and/or release the call). Such exception handling is out of scope of this profile.

Table 92g: Example H.248 Stream Descriptor - Terminating ARGW

H.248 encoding (shortened command)	Comments			
Initial Conditions: Assume that the ARGW has in in-hand LD & RE	containing a common compressing codec			
(e.g. G.729), and that the physical termination has been armed to notify the MGC of detection of fax / modem				
tones.	,			
1) Notification (MG to MGC):	The MG detects a modem answer tone on			
MEGACO/2 [11.9.19.65]	its physical termination and notifies the			
Notify = al/3/2/78 { ; Analog Line	MGC via the ctyp/dtone event.			
Events=1234{ctype/dtone{dtt=ANS}				
}				
]}				
2) Reply (MGC to MG):	The MCC selve and advect the motification			
MEGACO/2 [11.9.19.65]	The MGC acknowledges the notification.			
	The MGC determines that the G.711 codec			
Notify = a1/3/2/78	must be used on this connection to support			
}	the modem call.			
,				
3) Request (MGC to MG):	The MGC requests the MG to modify the			
MEGACO/2 [11.9.19.65]	ephemeral termination to use the G.711			
	codec. The VBD media attribute line is			
<pre>Modify = ephemeral/2/3/1 { ; Ephemeral Termination</pre>	included in the LD.			
Media {	moladod in the EB.			
Stream = 1 {				
LocalControl {				
Mode= Sendrecv,				
ReservedGroup = OFF, ReservedValue = ON ; because > 1				
}, ; audio codec				
Local {				
v=0				
c=IN IP4 11.9.20.01				
m=audio 33906 RTP/AVP 8 18				
a=gpmd:vbd=yes				
[}				
<u>}}</u> }				
4) Reply (MG to MGC):	The MG modifies its LD (containing the			
MEGACO/2 [11.9.19.65]	VBD media attribute line) and replies to the			
The ambanana 1/2/2/1 [The amaza] Harmination	MGC. The RD is optional in this message.			
Add = ephemeral/2/3/1 { ; Ephemeral Termination Media {				
Stream = 1 {	In this flow, it is assumed that the MGC			
LocalControl {},	sends a SDP OFFER containing only the			
Local {	G.711 codec.			
v=0				
o=- 0 0 IN IP4 blabla.domain				
s=H.248 Context				
t=0 0				
c=IN IP4 11.9.20.01				

```
H.248 encoding (shortened command)
                                                           Comments
     m=audio 33906 RTP/AVP 8 18
     a=qpmd:vbd=yes
    Remote{ ; returning the RD is optional
     o=- 0 0 IN IP4 another.domain
     s=H.248 Context
     t = 0 0
     c=IN IP4 19.70.3.2
     m=audio 44038 RTP/AVP 18
5) Request (MGC to MG):
                                                           The SDP ANSWER confirms that SDP of
MEGACO/2 [11.9.19.65]
                                                           the far end point is changed to contain the
                                                           G.711 codec (without the VBD media
Modify = ephemeral/2/3/1 { ; Ephemeral Termination
                                                           attribute line). The MGC requests the MG
  Media {
                                                           to modify the ephemeral termination with a
   Stream = 1 {
                                                           new RD. The LD is also modified to
    LocalControl {
                                                           dispense with the compressing audio
     Mode=Sendrecv
     ReservedGroup = OFF,
                                                           codec.
     ReservedValue = OFF ; because just a single
                          ; audio codec
    Local {
     v=0
     o=- 0 0 IN IP4 blabla.domain
     s=H.248 Context
     C=IN IP4 11.9.20.01
     m=audio 33906 RTP/AVP 8
     a=gpmd:vbd=yes
   Remote {
     v=0
     o=- 0 0 IN IP4 another.domain
     s=H.248 Context
     t=0 0
     c=IN IP4 19.70.3.2
     m=audio 44038 RTP/AVP 8
5) Reply (MG to MGC):
MEGACO/2 [11.9.19.65]
                                                           The MG modifies its LD and RD and replies
                                                           to the MGC. The connection is now using
                                                           the G.711 codec (Tx direction),
 Modify = ephemeral/2/3/1 { ; Ephemeral Termination
  Media {
   Stream = 1 {
    LocalControl {...},
    Local {
     v=0
     o=- 0 0 IN IP4 blabla.domain
     s=H.248 Context
     t=0 0
     c=IN IP4 11.9.20.01
     m=audio 33906 RTP/AVP 8
     a=gpmd:vbd=yes
    Remote{ ; returning the RD is optional
     v=0
     o=- 0 0 IN IP4 another.domain
     s=H.248 Context
     c=IN IP4 19.70.3.2
     m=audio 44038 RTP/AVP 8
```

6.3 Support of ISDN unrestricted 64 kbit/s

When the MGC determines that a 64 kbit/s unrestricted bearer service is requested, the clearmode codec shall be used. A Dynamic Payload type with CLEARMODE as encoding name shall be included in both the local and remote descriptor.

EXAMPLE:

```
v= 0
c= IN <address type> <connection address>
m= audio <port number> RTP/AVP 99
a= rtpmap: 99 CLEARMODE/80000
a= ptime: 10
```

The behaviour of the MG shall then conform to RFC 4040 [39]. All voice and signal processing functions such as echo cancellation, silence suppression, comfort noise insertion and gain adjustment shall be automatically turned off. The MG shall inherit the same QoS objectives than the ISDN bearer service.

6.4 Comfort noise insertion and silence suppression

If a codec has built-in support for silence suppression and comfort noise insertion, the activation or deactivation of these features shall be indicated using the a= line according to RFC 3551 [35] and RFC 4855 [40].

If the selected codec does not have built in support for silence suppression and comfort noise (CN) insertion, the CN payload code (see RFC 3389 [51]) may be included in the media description.

EXAMPLE: (for ITU-T Recommendation G.711 [27]):

```
v= 0
c= IN <address type> <connection address>
m= audio <port number> RTP/AVP 0 13
a= ptime: 10
```

If the CN payload is included in the Local Descriptor, the MG shall be prepared to receive CN packets during silence periods.

If the CN payload is included in the Remote Descriptor, the MG shall send CN packets during silence periods.

Comfort noise analysis, voice activity detection and discontinuous transmission algorithms are outside the scope of the present document.

6.5 DTMF transmission

When a G.711 codec is used (see ITU-T Recommendation G.711 [27]), Media GateWays (MGWs) shall be able to generate, detect and forward DTMF tones inband.

When other codecs are used, the MGC should request the use of the procedures defined in RFC 4733 [37] to send and receive DTMF tones:

- If the Local Descriptor sent by the MGC includes the support for RFC 4733 [37], Media GateWays (MGWs) shall be prepared to receive DTMF tones in the form of named events and relay the appropriate audio signal to the physical terminations.
- If the Remote Descriptor indicates that RFC 4733 [37] is supported, Media GateWays (MGWs) shall be prepared to relay in the form of named events, any DTMF tone received from the physical terminations.

A Dynamic Payload type shall be used to indicate support of RFC 4733 [37] for DTMF relay.

EXAMPLE:

```
v= 0
c= IN <address type> <connection address>
m= audio <port number> RTP/AVP 18 110
a= ptime: 10
a= rtpmap: 110 telephone-event/8000
a= fmtp: 110 0-15
```

6.6 Call progress tones

Call progress tones shall be sent in-band using a voice codec.

6.7 Support of G.711 variants

6.7.1 G.711 encoding law

Media GateWays (MGWs) conforming to the present document are required to support ITU-T Recommendation G.711 [27] A-Law and may also support μ -Law in order to avoid call failure or transcoding in case the remote entity supports μ -Law only. How and where to perform transcoding in IP networks in case both terminals/gateways do not support the same variant is outside the scope of this profile.

6.7.2 G.711 silence suppression mode

ITU-T Recommendation G.711 [27] -over-IP may be operated with or without silence suppression. In case of silence suppression, comfort noise generation shall be based on ITU-T Recommendation G.711 Appendix II [29]. These features may be enabled/disabled on a per session basis, using the procedure described in clause 6.4.

6.7.3 G.711 packet loss concealment

ITU-T Recommendation G.711 [27] -over-IP may be operated with or without error loss concealment. Typically is that decision dependent on the IP packet loss rate conditions. ITU-T Recommendation G.711 [27] error loss concealment is based on RTP packet granularity, therefore called as packet loss concealment (PLC). ITU-T Recommendation G.711, Appendix I [28] provides a framework for ITU-T Recommendation G.711 [27] PLC mode.

6.8 MG-Internal redirection of RTP traffic

There might be situations where both RTP session endpoints will be located in the same media gateway (e.g. for a local call). This is related to the case where the two corresponding H.248 RTP terminations, of a single RTP session, belong to two different H.248 Contexts. If RTP traffic turnaround is not supported by the edge routers, it is recommended that the MG try to redirect internally the corresponding RTP/RTCP bearer traffic. This function is related to routing and forwarding of IP packet traffic. The function is therefore also known as MG-embedded IP Router function (figure 2).

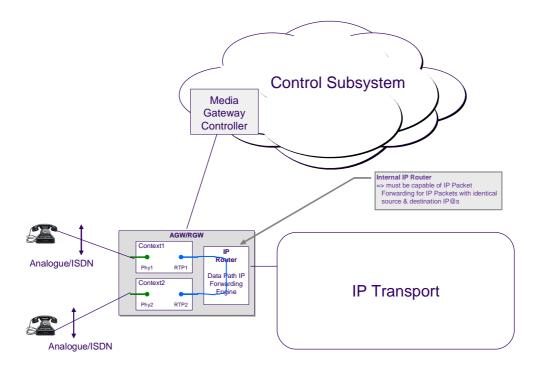


Figure 2: Single RTP session - internal bearer redirection via embedded IP router

The MGC may resolve such a two-Context configuration by appropriate H.248 Commands. This may be done in a very early stage, i.e. already during call/bearer establishment phase, or in a later stage during active call phase.

6.9 Residential Media Gateway (RMG) - Keep pinhole open mechanisms for signalling and media traffic in IP domain due to NAT Traversal support

6.9.1 Problem statement in general

This profile supports *residential* and *access* gateways (clause 4.1). The physical MG would be located as Residential Media Gateway (RMG) on customer premises, or as an Access Media Gateway (AMG) on public network side (see figure 1). The media traffic (e.g. RTP-over-IP) and signalling traffic (H.248-over-IP) is transported by the IP network and may face *network address translators* ("NAT devices"). Any NAT device is separating an IP network in two or more *IP address realms* (briefly "*realm*"). There are following network configurations (from H.248 perspective):

- 1) MG and MGC located in the *same* IP realm; and
 - MG and peer IP bearer node located in the *same* IP realm; or
 - MG and peer IP bearer node located in the different IP realms; or
- 2) MG and MGC located in different IP realms; and
 - MG and peer IP bearer node located in the same IP realm; or
 - MG and peer IP bearer node located in the *different* IP realms.

Traversal of a NAT device, - so called NAT Traversal support function -, may be thus needed in the IP-based bearer plane and/or IP-based control plane. This clause focuses on the different realms scenarios.

6.9.2 Problem statement for multiple IP realm network configurations

The different realm configuration is the general case for RGW deployments. Figure 3 illustrates a more detailed network model with a NAT/FW device located at the border between customer network and public network. The RMG is on customer side located, the controlling RMGC is located in the public network. The NAT function is leading to two IP realms (internal and external; or private and public). H.248 signalling is consequently going through the same NAT/FW device as the media traffic.

The peering node of the RMG in the transport stratum might be likely a Border Gateway Function (BGF) or possibly other H.248 MG types (like e.g. a RMG, an AMG, TMGW, MRFP), a SIP UA, H.323 terminal, etc.

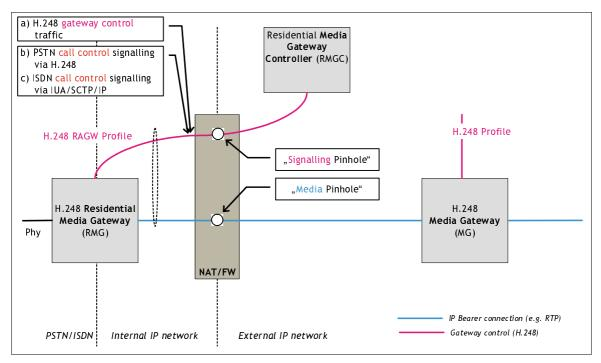


Figure 3: Network model - H.248 RMG and RMGC located in different IP realms (The peer IP bearer node might be an H.248 MG as indicated in this example.)

There will be two pinholes, which may require keep pinhole open mechanisms (see clause 6.9.3) as NAT Traversal support function.

6.9.3 Possible NAT Traversal support functions when MG and MGC located in different IP realms

Figure 4 indicates possible solutions for each pinhole. The signalling pinhole related keep open mechanism is particularly required during the active call phase (i.e. between context creation and release phases). The media pinhole related keep open mechanism may be required in the call/bearer establishment phase, or e.g. in case of suppressed media traffic (e.g. muted microphone).

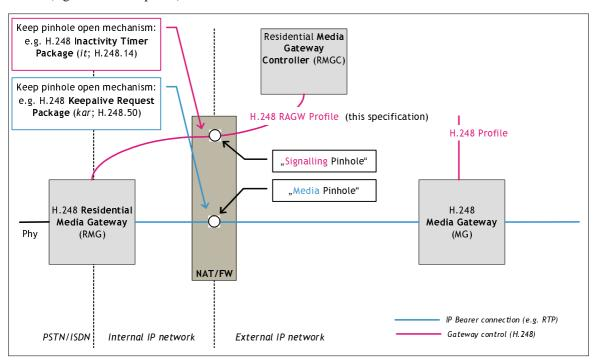


Figure 4: Network model - Possible NAT Traversal support functions

6.9.4 Customer access via a Network Address Translation (NAT) using H.248.50

Clause 4.2 provides a functional requirement that where a RGW also provides customer access via a NAT device that "it does not interfere with, and explicitly takes account of, the operation of the H.248 gateway function in the RGW". However in some network architectures there may be an intermediate NAT/s placed between the RGW and the BGF.

The address latching function supported by BGF for hosted NAT traversal requires that a BGF receives a RTP packet from the RGW to set the NAT binding. A RGW cannot receive media RTP packets as long as it has not sent at least one RTP packet to create a pinhole through any intermediate NATs. In order to create a pinhole and maintain a NAT binding, the MGC should request the RGW to transmit an RTP keep-alive packet. This is achieved via the H.248.50 "kar" package. If requested to send a keep alive the RGW shall follow the procedures of H.248.50 [i.4], section 9.2.6.

The kar package is required for RGW but not necessary for AGW.

7 Procedures for Physical H.248 terminations

7.1 General procedures

7.1.1 Initial configuration

A default digit map shall be provisioned in the MG, so that it can be referred to by name rather than by value.

7.1.2 DTMF detection

When a series of digit maps is used during called party's number dialling, it is recommended that the values of the timers defined in ITU-T Recommendation H.248.1 [15] be set in such a way that the T timer of the subsequent digit maps be set the same value than the L timer.

7.1.3 Sending of tones

Signals shall be sent to the exterior of the gateway, according to the following principles:

- When sending a tone to the calling party from the originating MG, the signal shall be applied to the physical termination.
- When sending a tone to the calling party from the terminating MG, the signal shall be applied to the ephemeral termination.
- When sending a tone to the called party from the terminating MG, the signal shall be applied to the physical termination.
- When sending a tone to the called party from the originating MG, the signal shall be applied to the ephemeral termination.

Table 93 summarizes where usual tones are generated.

Table 93: Sending of tones

Tone	Generation side	Perceived by	Signal	
Dial tone	Local	Calling Party	cg/dt	
Ring tone	Local or Remote	Calling Party	cg/rt	
Busy tone	Local	Calling Party	cg/bt	
Release tone	Local	Calling Party	cg/ct	
Special Dial Tone	Local	Calling Party	xcg/spec	
Special Information Tone	Local or Remote	Calling Party	cg/sit	
Call Waiting tone	Local	Called Party	cg/cw or alert/cw (see note)	
Congestion tone	Local or Remote	Calling Party	cg/ct	
Caller Waiting Tone	Remote	Calling Party	cg/cr	
Message Waiting Tone	Local	Calling Party	srvtn/mwt	
Confirmation Tone	Local	Calling Party	srvtn/conf	
Negative Acknowledgment	Local	Calling Party	xcg/nack	
Off-Hook warning tone	Local	Both	xcg/roh	
Vacant Tone (Number Unobtainable)	Local	Calling Party	xcg/vac	
NOTE: The call waiting tone may also be embedded in the andisp/dwa signal if associated with display information.				

In an originating MG, the context topology and the termination modes shall be configured in such a way that in-band information can be received from the remote side before the called party's answer. This setting shall occur not later than the receipt of the ACO message (or an equivalent message from another signalling protocol that ISUP).

7.1.4 Sending of announcements

Residential Gateways are not required to store recorded announcements nor to support the generic announcement package.

Access Gateways may be able to store recorded announcements and shall support the generic announcement package. However, Access Gateways are not required to support variable announcements.

When the announcement to be delivered is not available in the gateway and cannot be autonomously retrieved by the gateway from a remote repository, the MGC shall initiate a connection to an external announcement machine, by temporarily adding a termination into the context. Instructions to play announcements are sent directly from the MGC to the server. The announcement server may itself be implemented as an MG, controlled using the H.248 protocol. However, this interface is outside the scope of the present document. In an originating MG, the context topology and the termination modes shall be configured in such a way that in-band information can be received from the remote side before the called party's answer. This setting shall occur not later than the receipt of the ACO message (or an equivalent message from another signalling protocol that ISUP).

7.1.5 Support of emergency calls

The MGC is responsible for detecting emergency calls and setting the Emergency Call context property when creating the associated context. Prior to the context being created the MG makes no assumption on the priority of the events that take place.

The priority context property shall not be used for emergency calls.

7.1.6 Echo control

Physical terminations are required to support echo cancellation. Echo cancellation is automatically activated on physical terminations by the MG and may be deactivated using the TDM Circuit package (see note 1).

NOTE 1: H.248 TDM Circuit Package Version 1 (see ITU-T Recommendation H.248.1 [15], annex E.13) is providing the basic control capabilities for ECDs in H.248 MGs. The SPNE Control Package (see ITU-T Recommendation Q.115.0 [44], clause 7.2) is extending the tdmc Version 1 package by further ECD control possibilities. The SPNE Control Package is not required and is beyond the scope of this version of the profile.

Deactivation by the MGC occurs on ISDN physical terminations in case of Unrestricted 64 kbit/s calls and on ANALOG terminations in case the PSTN subscriber line is marked as supporting data calls only. Echo cancellation may also be deactivated by the MG when entering the VBD mode.

An Echo Control Device/Function (ECD; see ITU-T Recommendation Q.115.1 [45], clause 3.1) is therefore always associated with a physical H.248 termination (see notes 2 and 3).

- NOTE 2: A VoIP Media GateWay (MGW) defined by this H.248 Profile is a so-called "type 1 exchange/node" from ECD point of view (see ITU-T Recommendation Q.115.1 [45], clause A.2.4.3.1).
- NOTE 3: The configuration of the HECD (or ECD) in a media gateway is the "reverse associated" mode (see ITU-T Recommendation Q.115.1 [45], clause A.1.1, note 1 and figures A.2a, A.2b and A.3).

An ECD is responsible for a single echo path, therefore also known as half-way ECD (HECD) (see notes 4 and 5). The ITU-T Recommendation G.168 [41] Digital Network ECD is required for the echo generated at "legacy terminal" side of the MG. This is the echo path on which the HECD is intended to operate, called as G.168 Cancelled End (or formerly as Near End). The required ECD tail length capacity is given by the echo path at the cancelled end.

NOTE 4: A local call, resulting in a single H.248 Context with two physical H.248 terminations (Phy-to-Phy bearer interworking) may result in the allocation of two HECDs, one per direction. Such two complementary HECDs representing a full-way ECD (called full ECD (FECD), see ITU-T Recommendation Q.115.1 [45], clause 3.7). A FECD configuration for Phy-to-Phy H.248 Context types is not required and supported in this Profile version. It is rather anticipated from MG side, that the MGC is disabling the ECD resources for such a Context type, due to the small end-to-end propagation delay here.

NOTE 5: More detailed ECD notation: In case of an outgoing call the ECD in the originating media gateway, responsible for the hybrid echo generated by the calling party, is playing the role of the outgoing ECD (OECD, see ITU-T Recommendation Q.115.1 [45], clause 3.12). In case of an incoming call the ECD in the terminating media gateway, responsible for the hybrid echo generated by the called party, is playing the role of the incoming ECD (IECD, see ITU-T Recommendation Q.115.1 [45], clause 3.11).

7.2 Specific procedures for analog lines

Example signalling flows for call-dependent procedures for analog line access are provided by TR 183 040 [i.2].

7.2.1 Autonomous actions

Normally the MG detects and applies analogue signals to the analogue line under the instructions of the MGC. However, a MG may be provisioned to perform the following time critical autonomous actions:

- Apply normal power feed when the analogue line state changes from On-Hook to Off-Hook.
- Apply idle voltage/current feed when the analogue line state changes from Off-Hook to On-Hook.
- Apply reduced power feed when the analogue line continues to remain Off-Hook after a certain period of time without being associated to any connection.
- Remove the ringing when the line goes Off-Hook. This action is performed irrespective of the setting of the keep active flag associated with the "off-hook" event. This action is intended to avoid causing an acoustic shock to the end user.
- If a new outgoing call attempt is rejected by the MGC (e.g. due to congestion in MGC) by the return of an error code in response to a Notify command containing an "Off-Hook" observed event, then the RGW/AGW may as an option autonomously apply an appropriate tone or announcement. This will ensure that the end user is not subject to hearing prolonged silence and not knowing the progression of his call attempt. If a tone or announcement is autonomously applied, then the RGW/AGW will then be responsible for performing the subsequent autonomous call cleardown and without any interaction with the MGC. The detailed autonomous call treatment procedures are the same as those defined in ES 283 039-4 [57], for the case where a non emergency call is filtered by the AGW and not admitted to the MGC.

7.2.2 Alerting

The signal to be used (**andisp/dwa** or **alert/ri**) depends on whether or not information need to be displayed to the terminal. See also clause 7.2.4.

7.2.3 Automatic metering

The pulses in the automatic metering package have to be accurately reflected between the MGC and the MG. In order to achieve that accuracy the following procedures have to be followed.

The MG stops the enable metering signal from the automatic metering package in the event of an H.248 control link failure. The MGC is aware that the enable metering signal was stopped if it determines that the H.248 control link is down or if ServiceChange on Root is received indicating disconnected method. The enable metering signals is not reinitiated if the H.248 control link is re-established. The MGC has then the option to reinitialize the enable metering signal and continue charging or not charge for the call anymore.

7.2.4 Display service

7.2.4.1 On hook data transmission

If "data transmission during ringing or prior to ringing" as described in EN 300 659-1 [4] is required (e.g. for the calling number display service), then the MGC shall use the **andisp/dwa** signal without or with the "TAS" parameter. The **andisp/dwa** signal without "TAS" parameter is used when the default method (i.e. "during ringing" or "prior to ringing" and the corresponding TAS) provisioned (e.g. globally or on a termination-basis) within the MG is to be used. The **andisp/dwa** signal with a "TAS" parameter is used when the default method provisioned in the MG is to be overridden by the MGC. The indication of "nt" (no TAS) in the TAS parameter informs the MG to apply data transmission during ringing.

If "data transmission not associated with ringing" (e.g. for visual message waiting indicator service) as described in EN 300 659-1 [4] is required, then the MGC shall use the **andisp/data** signal without or with the "TAS" parameter. The former mechanism is used when the default TAS provisioned within the MG is to be used. The latter mechanism is used when the default TAS signal provisioned in the MG is to be overridden by the MGC.

7.2.4.2 Off hook data transmission:

For Off-Hook display the procedures for shall conform to EN 300 659-2 [5].

If data transmission is invoked after the initial Call Waiting Tone "Subscriber Alert Signal" (e.g. for the calling number display service), then the MGC shall use the **andisp/dwa** signal without or with the "TAS" parameter. The former mechanism is used when the default TAS provisioned within the MG is to be used. The latter mechanism is used when the default TAS signal provisioned in the MG is to be overridden by the MGC.

If data transmission is invoked without the presence of a "Subscriber Alert Signal" (e.g. for the advice of charge service), then the MGC shall use the **andisp/data** signal without or with the "TAS" parameter. The former mechanism is used when the default TAS provisioned within the MG is to be used. The latter mechanism is used when the default TAS signal provisioned in the MG is to be overridden by the MGC.

7.3 Specific procedures for ISDN interfaces

7.3.1 General

Support of ISDN Basic Access, Primary Rate Access and NMDS requires the use of a backhaul mechanism in conjunction with H.248. In particular H.248 shall be used for handling the adaptation of the B channels to RTP media streams, for applying tones and announcements, and for inband DTMF digit collection.

7.3.2 ISDN-BA signalling

An AGW or RGW shall support ISDN Q.921 (see ITU-T Recommendation Q.921 [46] User Adaptation (IUA) over SCTP as a backhaul mechanism for transporting D-channel (s-type frames) information to the MGC. It is recommended that the IUA interface identifier (IID) is mapped from the H.248 termination ID.

An AGW or RGW shall support either SCTP and IUA (see RFC 2960 [58] and RFC 4233 [12]) or Raw Frame Relay over Generic Routing Encapsulation (see RFC 2784 [38]) as a backhaul mechanism for D-channel p-type frames to the required destination as defined in ETS 300 099 [6].

The Media GateWay (MGW) shall evaluate the DLCI field in the Q.921 message header. For SAPI=16, the Media GateWays (MGWs) shall send the SCTP/IUA messages to the required destination.

NOTE 1: For SAPI=0, the Media GateWay (MGW) performs the procedure as described in the first paragraph of this clause.

Media GateWays (MGWs) shall support either SCTP and IUA (see RFC 2960 [58] and RFC 4233 [12]) or Raw Frame Relay over Generic Routing Encapsulation (see RFC 2784 [38]) as a backhaul mechanism for D-channel f-type frames to a Frame Relay Gateway to the required destination as defined in ETS 300 099 [6].

The Media GateWay (MGW) shall evaluate the DLCI field and the Interface Id in the Q.921 message header. For SAPI=16, the Media GateWays (MGWs) shall send the SCTP/IUA messages to the destination, which is pre-provisioned in the MG.

NOTE 2: For SAPI=0, the Media GateWay (MGW) performs the procedure as described in the first paragraph of this clause.

The LAP-D state machine (including TEI assignment and management procedures) shall reside within the AGW or RGW and shall conform to ETS 300 402-2 [8]. Automatic TEI may only be requested by the terminal equipment (TE). Non-automatic TEI shall be autonomously assigned by the AGW or RGW upon activation of the layer 1 and these values can then be used by either the TE or the MGC. The range of automatic and non-automatic TEI is defined in ETS 300 402-2 [8].

The "point to point" or "point to multi-point" procedures are solely under the control of the MGC and have no impact on the AGW or RGW.

The AGW or RGW shall support either permanent activation of the layer 1 or activation of layer 1 on a per call basis and this mode shall be configurable via a management interface.

Activation of loop backs within the access digital section (e.g. loopback at the NT1) shall be under the control of the AGW or RGW. When a loopback is applied it will also be necessary for the AGW or RGW to inform the MGC that the ISDN access is unavailable for the presentation of incoming calls. This can be achieved by using the H.248 ServiceChange procedures.

7.3.2.1 Discrimination of s-type frames (layer 2 call control signalling)

The discrimination of s-type frames is based on a SAPI value equals to zero.

7.3.2.2 Discrimination of p-type frames

The Media GateWays (MGWs) shall evaluate the DLCI field. For the SAPI value equals to 16, the media gateway shall send the X.25 PLP messages over SCTP and IUA to the destination address, which is pre-provisioned for this SAPI value in the media gateway.

7.3.2.3 Discrimination of f-type frames

The Media GateWay (MGW) shall evaluate the DLCI field. For the SAPI value range for 32 to 62 inclusive, the Media Gateway (MG) shall send the X.35/X.31 messages over SCTP and IUA to the destination address, which is pre-provisioned for this SAPI-values in the media gateway.

7.3.2.4 SCTP Association establishment

The NGN-Packet Handler (NGN-PH) or Frame Handler (FH) plays the role of the Softswitch in a packet mode or frame mode configuration. Therefore, the SCTP association shall be established/re-established by the NGN PH or FH.

For signalling (s-type frames) and packet/frame relay (f and p-type frames) two separate SCTP associations shall be used:

- for s-type frames, the SCTP association is established between the MG and the Softswitch;
- for p-type frames, the SCTP association is established between the MG and the NGN-PH;
- for f-type frames, the SCTP association is established between the MG and the NGN-FH.

Signalling traffic from one D-channel is transported over one bidirectional SCTP stream within one SCTP association.

Signalling traffic from more than one D-channel may be transported over one bidirectional SCTP stream, within an SCTP association.

The same may also apply for f- and p-type traffic.

NOTE: If, for redundancy, the MG is connected to a secondary Softswitch, there may be also a secondary SCTP association established from the MG to the secondary Softswitch.

7.3.2.4.1 IUA/SCTP for Q.931 call control signalling traffic

The H.248 registration/re-registration between the Media GateWay (MGW) and the Media Gateway Controller (MGC) shall trigger the initiation of the SCTP association between the Media GateWay (MGW) and the Media Gateway Controller (MGC) according to TISPAN TS 102 144 [59].

The H.248 de-registration between the Media GateWay (MGW) and the Media Gateway Controller (MGC) shall trigger the shutdown of the SCTP association between the Media GateWay (MGW) and the Media Gateway Controller (MGC) according to TISPAN TS 102 144 [59].

7.3.2.4.2 IUA/SCTP for X.25 or frame relay traffic

IUA shall be used asymmetrical as specified in RFC 4233 [12]. The X.25 endpoint, i.e. the NGN-PH shall be a standalone node. It is not the aim of the present document to have two X.25 terminals interconnected via two Access Gateways and an IP domain, but a X.25 terminal connected via an Access Gateway to the NGN-PH.

7.3.3 ISDN-PRA signalling

The RGW and AGW requirements for ISDN-PRA are the same as for an ISDN-BA line as detailed above, with the following exceptions:

- "Point to point" procedures are only applicable.
- Relaying of p-type and f-type frames is not applicable.

Unlike ISDN-BA, any OAM procedures related to the access digital section (e.g. Loopback at the NT1) are handled entirely within the AGW or RGW, where time slot "0" is terminated.

7.3.4 NMDS

Where the AGW or RGW supports NMDS, there are specific behaviours for the ISDN Basic Access (BA) at both Layer 1 and Layer 2. At Layer 1 permanent activation shall be supported. At layer 2 the range of Automatic TEI values available to be requested by the Terminal Equipment (TE) and TEIs used for the signalling for PSTN ports shall be as defined in EN 301 141-1 [7]. TEIs used for the signalling for the PSTN ports associated with the Network Terminating Node (NTN) shall be operated using "point-to-point" procedures under the control of the MGC. Further details of these Layer 1 and Layer 2 procedures are defined in EN 301 141-1 [7].

7.3.5 ISDN management

The operation and maintenance of an ISDN-BA access digital section (as defined in ETS 300 297 [47]) and an ISDN-PRA access digital section (as defined in ETS 300 233 [48]) is performed by the MG. The MG controls the access digital section for the whole ISDN access and not individual "B" channels. Therefore the MG shall indicate failure or return to service of the ISDN access digital section to the MGC, via a H.248 ServiceChange. The ServiceChange shall have a TerminationID that specifies the affected ISDN port, but with a wildcarded identifier to indicate that the command applies to the entire ISDN Access. Upon receipt of this ServiceChange the MGC shall assume that the command applies to all the configured "B-channels", as well as the "D-channel", whose signalling is transported via IUA/SCTP.

It should be noted that all other H.248 commands (e.g. Add, Modify, Move, Notify, Subtract) sent by the MG/MGC which are associated with the establishment of a bearer shall apply to an individual "B-channel". In addition it is possible to send a ServiceChange identifying a specific B-channel when for example a B-channel is taken in and out-of-service via the MG/MGC Element Management Systems.

7.4 Specific procedures for V5 interfaces

V5 support is out of scope of an RGW, but may be an optional interface at an AGW.

7.4.1 General

Support of V5 interfaces (V5.1, V5.2) requires (see note) the use of a backhaul mechanism in conjunction with H.248. In particular H.248 shall be used for handling the adaptation of the 64-kbit/s bearer channels to RTP media streams, for applying tones and announcements, and for inband DTMF digit collection.

NOTE: It is recognized that the AGW may also itself terminate the V5 signalling and then map it to IUA (for ISDN) and H.248 (for PSTN).

7.4.2 V5 signalling

An AGW shall support a signalling gateway according RFC 3807 [53] as a backhaul mechanism for transporting LAPV5 information to the MGC.

7.4.3 Handling of p- and f-type frames

Handling of p- and f-type frames is according clauses 7.3.2.2 and 7.3.2.3.

8 MG and MGC management and call-independent procedures

Generic TISPAN Call-independent procedures are defined in a separate document (TR 183 025 [i.1]), which is an overall description for all ETSI defined H.248 profile specifications, i.e. TR 183 025 [i.1] provides a set of procedures that are available to each profile specification.

For this profile, the set of applicable call-independent procedures is primarily given by the supported H.248 Command API capabilities for AuditValue (see clause 5.8.5), AuditCapabilities (see clause 5.8.6) and ServiceChange (see clause 5.8.8), and supported packages (e.g. for overload control), by each profile.

In general, all call-independent procedures by TR 183 025 [i.1], as described in of clauses 5.8.5, 5.8.6, 5.8.8 and 5.14, shall be supported.

The following clauses providing additional details for some selected call-independent procedures:

- MG overload protection by MGC (clause 8.1);
- MGC overload protection by MG (clause 8.1);
- Monitoring of "quality metrics" for non-Root terminations (clause 8.2);
- OAM-driven line tests (clause 8.3);
- Measurements and supported H.248 statistics (clause 8.5); and
- Conditional reporting capability of H.248 statistics (clause 8.4).

8.1 Overload control

MG overload control procedures are supported using the Overload Control package (ITU-T Recommendation H.248.11 [19]).

In the case of MGC overload there are two mechanisms, the "notification behaviour" and "adaptive rate based" that are available to the MGC in order to regulate the traffic presented to it.

8.1.1 Notification Behaviour

MGC will give preference to emergency calls and priority lines. Priority lines do not need any special H.248 handling since the MGC has the information and can use regular call setup procedures for those subscribers. Detection of emergency calls requires special handling whilst minimizing the MGC load. The special handling requires support of version 3.

At detection of off-hook in the MG a Notify message is delivered to the MGC. The MGC checks its own congestion state in order to determine how to process the call. If the MGC is overloaded then the following procedures may be taken into effect. A Modify command is sent to the applicable termination in NULL context to start dialtone and monitor events which allow detection of emergency calls or non-emergency calls. The MGC uses two digit maps. The first digit map includes only the allowed emergency numbers (i.e. EmergencyDialPlan). The second digit map is used to identify if any non emergency number (i.e. NotEmergencyDialPlan) is dialled and automatically issue congestion tone. The NotifyBehaviour event parameter is set to "NeverNotify" for the second digit map. This ensures that the Notify messages reporting non emergency numbers are suppressed, while Notify messages reporting emergency numbers can progress as in normal conditions.

An example of the Modify command is indicated below:

8.1.2 Adaptive Rate Based

The adaptive rate based mechanism is defined in ES 283 039-4 [57] and allows the MGC to offset the load onto the AGWs during periods of MGC load. This is achieved using the "etsi_nr" package that enables the MGC to specify the "off-hook" rate that it can handle. When the MGC is no longer in overload, then the "Off-Hook" regulation in the AGW can be disabled using the "etsi_nr" package. Further procedural details can be found in ES 283 039-4 [57].

8.2 IP QoS control and monitoring

The Quality of Service (QoS) of network connections can be monitored using the quality alert event of the network package. It is up to the MGC to set the threshold value that will trigger the notification of this event. The threshold value is expressed as a percentage of measured quality loss. The Media GateWay (MGW) does this by taking into account packet loss, jitter and delay, according to a provisioned algorithm. The Quality Alert Ceasing event of the Quality Alert Ceasing package enables the Media GateWay (MGW) to notify the MGC when the network connections return to an acceptable quality.

8.3 Testing of analog and digital lines

It shall be possible to trigger "metallic" line testing on physical terminations via the MG OAM interface. This profile does not support H.248-controlled line tests (e.g. line tests defined in ITU-T Recommendation H.248.17 [49]).

A service change procedure shall be initiated by the MG, when a termination is placed in test. If the line test is required to be performed immediately, then the MG shall issue a ServiceChange with a method of "forced". The MGC shall not attempt to make any calls on the termination and release any existing context on the termination. If the line test is to be performed after release of any current connections, then the MG shall issue a ServiceChange with a method of "graceful".

8.4 Real-Time Statistics Reporting

8.4.1 Overview of conditional reporting

Normally a MGC obtains bearer related statistics through periodic auditing of the H.248 statistic descriptor or at the time of deletion of a stream or subtraction of a termination. However, in both cases, there is a time delay from when a reporting condition occurs on a MG (e.g. a statistic threshold being passed) and the MGC learning of the statistic. In many cases, such a delay is of no consequence. However, in some cases, the MGC may require to be immediately informed of a given statistical threshold condition occurring. In this case, the MGC must use the H.248.47 Statistic Conditional Reporting package [56]. This package may be applied to multiple statistics. The MGC should set the reporting thresholds and ranges as appropriate and must specify at least one "condition" for conditional reporting (i.e. the MGC must signal at least one condition per requested packageID/statisticID item).

The exact statistics and reporting conditions are determined by operator configuration based on the application/service required.

8.4.2 Basic conditional reporting

Basic conditional reporting uses the protocol elements of the *Statistic Conditional Reporting* package version 1. This allows the definition of many, but limited reporting conditions.

8.4.3 Extended conditional reporting

Extended conditional reporting uses the protocol elements of the *Statistic Conditional Reporting* package version 2. This package allows in addition

- to control whether a timestamp is reported with the detection of the (conditional reporting) events; and
- extends the reporting conditions with value-based metric conditions.

8.5 Measurement of Resource Usage and Performance MetricsSupported H.248 Statistics

8.5.1 Usage metering

Usage metering is supported by the statistics defined in the *Network (nt)*, *RTP (rtp)* and *RTP Application Data (rtpad)* packages. Such statistics are notified to MGC when a termination is *subtracted* from a context (e.g. at the end of a session) or due to *conditional reporting* (see clause 8.4). They provide information about:

- 1) information about resource usage, e.g.:
 - the duration of the time a termination has been in a context,
 - the traffic volume, e.g. number of octets sent and received;
- 2) information about Grade of Service (GoS)/Quality of Service (GoS), e.g.:
 - the packet delay variation or packet transfer delay.

The "number of octets" excludes all transport overhead (see clause E.11.4/H.248.1 Version 3), i.e. IP header is excluded in case of an IP-based H.248 Termination (see clause E.11.5/H.248.1).

8.5.1.1 Traffic Volume related Statistics

Figure 5 provides an overview of different traffic volume related statistics. Traffic volume related statistics are only accessible by the *nt* and *rtp* packages in profile versions 1 and 2. Profile version 3 provides additional metrics.

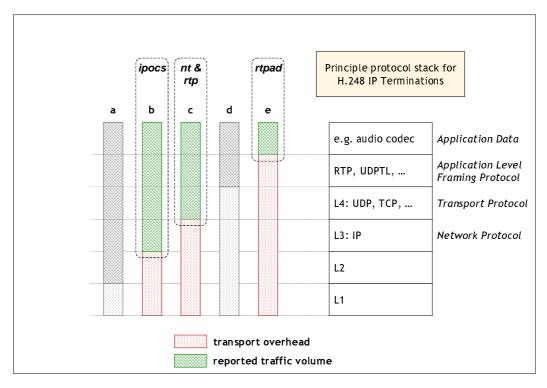


Figure 5: Overview of supported statistics
- Traffic volume related statistics on different protocol layers

8.5.1.1.1 RTP Case (general)

Ephemeral terminations in this profile using RTP as application level framing protocol. Traffic volume based statistics may be accessed via the *rtp* package:

packet granularity:
 RTP packets sent and/or received;

NOTE: Packet level statistics could already provide useful volume measurements in case of RTP packets with constant length).

• octet granularity:

RTP octets send/received statistics are coupled with *nt* package statistics, i.e. these statistics are also including RTP padding, RTP header information and UDP transport overheads.

Such overhead is excluded in the RTP application data specific statistics (see clause 8.5.1.1.2).

8.5.1.1.2 RTP Case: application data

The RTP Application Data package provides support for explicit octet count statistics concerning media traffic, i.e. the RTP payload based traffic volume.

8.5.1.1.3 IP Case: network layer data

The IP layer octets count statistics package provides traffic volume statistics on IP layer for IP version 4 or 6. The H.248 *ipocs* package (see indication in figure 3) is *not* supported by this profile and previous versions.

8.5.2 Statistics for reported metering pulses at analog lines

There is a PSTN supplementary service ("Advice of Charge" (AOC)) for reporting metering pulses towards PSTN terminals from network side. The PSTN AOC service is only applicable for H.248 analog line (ALN) terminations and provided by the *amet* package. The MG records reported metering pulses by:

- 1) a cumulative statistic (amet/cpc); and
- 2) an interval statistic (amet/pcslr).

Annex A (informative): Comparison with H.248 ARGW Profile Versions 1 and 2

A.1 General

A.1.1 Version 2

Version 2 provides now all the *package usage details*, which were missing in profile version 1. A few number of further capabilities were added, see table A.1.

The profile was also explicitly linked with TR 183 025 [i.1] with regards to the specification of relevant call-independent procedures.

A.1.2 Version 3

Version 3 adds a number of new optional packages concerned with statistics and dial digit method detection plus an enhanced VBD capability. See annex A.3 for further details.

A.2 Differences between H.248 ARGW Profiles Version 1 and Version 2

Table A.1 provides an overview of the differences between the H.248 ARGW Profiles Version 1 and Version 2.

Table A.1: Difference between H.248 ARGW Profile Versions 1 and 2

Topic	ES 283 002 (V1.1.3) [52] H.248 ARGW Profile Version 1	ES 283 002 (V2.1.0) [52] H.248 ARGW Profile Version 2		
Required H.248 Version	H.248 Version 2			
IUA/SCTP encapsulation for	Raw Frame Relay over Generic Routing	IUA/SCTP based transport option in		
Q.921 p-/f-type frames in IP	Encapsulation for p-/f-type frames transport only	addition		
domain				
Support of V5 access	Yes, via IUA (for ISDN) and H.248 (for PSTN)	Yes, additionally via V5UA		
networks				
Support of MGC overload	Yes, notification behaviour based	Yes, additionally adaptive rate based		
control				
Packages				
ETSI Notification Rate	No	Yes		
Package				
Statistic Conditional	No	Yes		
Reporting Package				

A.3 Differences between H.248 ARGW Profiles Version 2 and Version 3

Table A.2 provides an overview of the differences between the H.248 ARGW Profiles Version 2 and Version 3.

Table A.2: Difference between H.248 ARGW Profile Version 2 and the present document

Topic	ES 283 002 (V2.1.0) [62] H.248 ARGW Profile Version 2	The present document H.248 ARGW Profile Version 3			
Clarifications for Automatic	_	New clause 8.5.2 on "statistics for			
Metering Statistics		reported metering pulses at analog lines"			
Voiceband Data service	partial support of V.152	V.152 compliant service			
	(see note)				
Packages	Packages				
Keepalive Request Package	No	Yes			
RTP Application Data	No	Yes			
Package					
Statistic Conditional	V1 only.	V2			
Reporting Package		New clauses 8.4.2 and 8.4.3.			
Digit Dialling Method	No	Yes			
Information for Extended					
Digit Maps Package					
NOTE: Two exceptions are allowed.					

Annex B (informative): Bibliography

- ETSI TR 101 183: "Public Switched Telephone Network (PSTN); Analogue ringing signals".
- ETSI EN 300 403-1: "Integrated Services Digital Network (ISDN); Digital Subscriber Signalling System No. one (DSS1) protocol; Signalling network layer for circuit-mode basic call control; Part 1: Protocol specification [ITU-T Recommendation Q.931 (1993), modified]".
- IETF RFC 2402: "IP Authentication Header".
- IETF RFC 3550: "RTP: A Transport Protocol for Real-Time Applications".
- IETF RFC 768: "User Datagram Protocol".

Annex C (informative): Change history

Date	WG Doc.	CR	Rev	CAT	Title / Comment	Current	New
						Version	Version
26-05-08					Input draft from rapporteur with identical technical		
	17bTD101r1				content with v2.1.0		3.0.0
30-05-08	17bTD102r1	001		В	Optional Support of Application-level Statistics	3.0.0	3.0.1
30-05-08	17bTD103r1	002		D	Clarifications for Automatic Metering Statistics	3.0.0	3.0.1
30-05-08				В	Clarifications for Conditional Reporting of Statistics and		
	17bTD104r1	003			support of Package Version 2	3.0.0	3.0.1
30-05-08	17bTD105r1	004		В	Update reference for DiffServ Package	3.0.0	3.0.1
30-05-08	17bTD106r1	005		С	Support of VBD service	3.0.0	3.0.1
30-05-08	17bTD107r1	006		В	NAT Traversal support	3.0.0	3.0.1
30-05-08	17bTD108r1	007		F	Comparison between Profile Versions	3.0.0	3.0.1
30-05-08	17bTD146r3	800		В	H.248 ARG profile v3 RTP keep-alive packet	3.0.0	3.0.1
June 08					Creation of change history annex and editorial updates		
					by ETSI Secretariat	3.0.1	3.0.2
July 08					Approval by plenary of CRs 001 to 008	3.0.2	3.1.0
26-11-08			r1	F	Interworking between V.152-compliant and non-V.152		
	19bTD19	009			GWs	3.1.0	3.1.1
25-02-09	20WTD116	010	r2	F	Addition of Dialling Method Discrimination Package	3.1.1	3.1.2
25-02-09	20WTD139	011	r1	F	Clean-up of Annex A	3.1.1	3.1.2
25-02-09	20WTD140	012	r2	F	Clean-up of References and kar package	3.1.1	3.1.2
25-02-09	20WTD141	013	r1	F	Package usage overview for rtpad package	3.1.1	3.1.2
25-02-09	20WTD142	014	r1	F	Check of package usage details for scr package	3.1.1	3.1.2
25-02-09	20WTD115	015	r2	F	Further clarification of VBD handling	3.1.1	3.1.2
25-02-09	20WTD143	016	r2	F	Autonomous VBD transitions (con't)	3.1.1	3.1.2
10-03-09					CRs 009 to 016 TB approved at TISPAN#20	3.1.2	3.2.0
18-03-09	20bTD117	017	r1	D	Editorials in clause 6	3.2.0	3.2.1
18-03-09	20bTD250	018	r2	F	Further clarifications to VBD text (VBD clause 6.2.4)	3.2.0	3.2.1
18-03-09	20bTD247	019	r2	F	Further clarifications to VBD text (VBD clause 6.2.1)	3.2.0	3.2.1
					Publication	3.2.1	3.3.1

History

Document history			
V1.1.1	August 2005	Publication as ES 283 002	
V1.1.3	July 2007	Publication as ES 283 002	
V2.1.0	March 2008	Publication as ES 283 002	
V3.3.1	August 2009	Publication	