# ETSI TS 144 065 V6.6.0 (2006-06)

Technical Specification

Digital cellular telecommunications system (Phase 2+); Mobile Station (MS) - Serving GPRS Support Node (SGSN); Subnetwork Dependent Convergence Protocol (SNDCP) (3GPP TS 44.065 version 6.6.0 Release 6)



Reference
RTS/TSGC-0144065v660

Keywords
GSM

#### **ETSI**

650 Route des Lucioles F-06921 Sophia Antipolis Cedex - FRANCE

Tel.: +33 4 92 94 42 00 Fax: +33 4 93 65 47 16

Siret N° 348 623 562 00017 - NAF 742 C Association à but non lucratif enregistrée à la Sous-Préfecture de Grasse (06) N° 7803/88

### Important notice

Individual copies of the present document can be downloaded from: <u>http://www.etsi.org</u>

The present document may be made available in more than one electronic version or in print. In any case of existing or perceived difference in contents between such versions, the reference version is the Portable Document Format (PDF). In case of dispute, the reference shall be the printing on ETSI printers of the PDF version kept on a specific network drive within ETSI Secretariat.

Users of the present document should be aware that the document may be subject to revision or change of status.

Information on the current status of this and other ETSI documents is available at

<a href="http://portal.etsi.org/tb/status/status.asp">http://portal.etsi.org/tb/status/status.asp</a></a>

If you find errors in the present document, please send your comment to one of the following services: http://portal.etsi.org/chaircor/ETSI\_support.asp

### **Copyright Notification**

No part may be reproduced except as authorized by written permission. The copyright and the foregoing restriction extend to reproduction in all media.

© European Telecommunications Standards Institute 2006.
All rights reserved.

**DECT**<sup>TM</sup>, **PLUGTESTS**<sup>TM</sup> and **UMTS**<sup>TM</sup> are Trade Marks of ETSI registered for the benefit of its Members. **TIPHON**<sup>TM</sup> and the **TIPHON logo** are Trade Marks currently being registered by ETSI for the benefit of its Members. **3GPP**<sup>TM</sup> is a Trade Mark of ETSI registered for the benefit of its Members and of the 3GPP Organizational Partners.

## Intellectual Property Rights

IPRs essential or potentially essential to the present document may have been declared to ETSI. The information pertaining to these essential IPRs, if any, is publicly available for **ETSI members and non-members**, and can be found in ETSI SR 000 314: "Intellectual Property Rights (IPRs); Essential, or potentially Essential, IPRs notified to ETSI in respect of ETSI standards", which is available from the ETSI Secretariat. Latest updates are available on the ETSI Web server (http://webapp.etsi.org/IPR/home.asp).

Pursuant to the ETSI IPR Policy, no investigation, including IPR searches, has been carried out by ETSI. No guarantee can be given as to the existence of other IPRs not referenced in ETSI SR 000 314 (or the updates on the ETSI Web server) which are, or may be, or may become, essential to the present document.

### **Foreword**

This Technical Specification (TS) has been produced by ETSI 3rd Generation Partnership Project (3GPP).

The present document may refer to technical specifications or reports using their 3GPP identities, UMTS identities or GSM identities. These should be interpreted as being references to the corresponding ETSI deliverables.

The cross reference between GSM, UMTS, 3GPP and ETSI identities can be found under <a href="http://webapp.etsi.org/key/queryform.asp">http://webapp.etsi.org/key/queryform.asp</a>.

# Contents

Intelle	ectual Property Rights	2
Forew	ord	2
Forew	ord	6
1	Scope	7
2	References	7
	Definitions and abbreviations.	
3.1	Definitions	
3.2	Abbreviations	9
4	General	9
5	Service primitives and functions	11
5.1	Service primitives	
5.1.1	SNDCP service primitives	11
5.1.1.1	SN-DATA.request	12
5.1.1.2	•	
5.1.1.3	SN-UNITDATA.request	12
5.1.1.4		
5.1.1.5		
5.1.1.6	<u>•</u>	
5.1.1.7	SN-XID.response	12
5.1.1.8	SN-XID.confirm	12
5.1.2	Service primitives used by SNDCP layer	12
5.1.2.1		
5.1.2.2	LL-ESTABLISH.request	14
5.1.2.3		
5.1.2.4	LL-ESTABLISH.response	14
5.1.2.5		
5.1.2.6	LL-RELEASE.request	14
5.1.2.7	•	
5.1.2.8	LL-RELEASE.confirm	15
5.1.2.9	LL-XID.request	15
5.1.2.1	0 LL-XID.indication	15
5.1.2.1	1 LL-XID.response	15
5.1.2.1	2 LL-XID.confirm	15
5.1.2.1	3 LL-DATA.request	15
5.1.2.1	4 LL-DATA.indication	15
5.1.2.1	5 LL-DATA.confirm	15
5.1.2.1	6 LL-UNITDATA.request	15
5.1.2.1	7 LL-UNITDATA.indication	16
5.1.2.1		
5.1.2.1	,	
5.1.2.2	1	16
5.1.2.2		
5.1.2.2	±	16
5.1.2.2		
5.1.2.2	I .	
5.1.2.2	1	
5.1.2.2	· ·	
5.1.2.2		
5.1.2.2		
5.2	Service functions	18
6	Protocol functions	20
6.1	Multiplexing of N-PDUs	
U. I	MINIMPLATING OF TAIL DOS	,∠U

6.2	Establishment and release of acknowledged peer-to-peer LLC operation	
6.2.1	Establishment of acknowledged peer-to-peer LLC operation	
6.2.1.1	Establishment criteria	
6.2.1.2	Re-establishment of the acknowledged peer-to-peer LLC operation	
6.2.1.3	Establishment procedure	
6.2.1.4	Exceptional situations	
6.2.2	Release of acknowledged peer-to-peer LLC operation	
6.2.2.1	Release criteria	
6.2.2.2	Release procedure	
6.2.2.3	Release initiated by the LLC layer	
6.3	N-PDU buffering	
6.4	Management of delivery sequence	
6.5	Protocol control information compression	
6.5.1	Negotiation of multiple protocol control information compression types	
6.5.1.1	Format of the protocol control information compression field	
6.5.1.1.1	Spare bit (X)	
6.5.1.1.2	Propose bit (P)	
6.5.1.1.3	Entity number	
6.5.1.1.4	Algorithm identifier	
6.5.1.1.5	PCOMP	
6.5.1.2	Resetting compression entities following SNDCP XID negotiation	
6.5.1.3	Parameters for compression entities	
6.5.2	TCP/IP header compression (RFC1144)	
6.5.2.1	Parameters	
6.5.2.1.1	Applicable NSAPIs	
6.5.2.1.2	$S_0$	
6.5.2.2	Assignment of PCOMP values	
6.5.2.3	Error Recovery	
6.5.3	TCP/IP and UDP/IP header compression (RFC 2507)	
6.5.3.1	Parameters	
6.5.3.1.1	Applicable NSAPIs	
6.5.3.2	Assignment of PCOMP values for RFC2507	
6.5.3.3	Error Recovery	
6.5.4	Robust Header Compression (ROHC)	
6.5.4.1	Parameters	
6.5.4.1.1	Applicable NSAPIs	
6.5.4.1.2	MAX_CID	
6.5.4.1.3	MAX_HEADER	
6.5.4.1.4 6.5.4.1.5	(Void)	
6.5.4.1.5	PROFILE	
	Assignment of PCOMP values for ROHC	
6.5.4.3 6.5.5	Error Recovery and other feedback  Pre-defined Protocol control information ROHC compression types for MBMS	
6.6	Data compression	
6.6.1	Negotiation of multiple data compression types	
6.6.1.1	Format of the data compression field	
6.6.1.1.1	Spare bit (X)	
6.6.1.1.2	Propose bit (P)	
6.6.1.1.3	Entity number	
6.6.1.1.4	Algorithm identifier	
6.6.1.1.5	DCOMP	
6.6.1.2	Resetting compression entities following SNDCP XID negotiation	
6.6.1.3	Parameters for compression entities	
6.6.2	Management of V.42 bis data compression	
6.6.2.1	Parameters	
6.6.2.1.1	Applicable NSAPIs	
6.6.2.1.2	P <sub>0</sub>	
6.6.2.1.3	P <sub>1</sub>	
	•	
6.6.2.1.4	P2	
6.6.2.2	Assignment of DCOMP values	
6.6.2.3	Operation of V.42 bis data compression	34

6.6.3.1.1       Parameters       3.         6.6.3.1.2       C0       3.         6.6.3.1.3       P0       3.         6.6.3.1.4       P1T       3.         6.6.3.1.5       P1R       3.         6.6.3.1.6       P3T       3.         6.6.3.1.7       P3R       3.         6.6.3.2       Assignment of DCOMP values       3.         6.6.3.3.1       Packet Method       3.         6.6.3.3.2       Multi-Packet Method       3.         6.6.3.3.3       Packet Method       3.         6.7       Segmentation and reassembly       3.         6.7.1       General.       3.         6.7.1.1       Segmentation and reassembly in acknowledged mode       3.         6.7.1.2       Reassembly       3.         6.7.2.1       Segmentation and reassembly in acknowledged mode       3.         6.7.2.2       Segmentation subtaitons       3.         6.7.4.1       Receive First Segment state       3.         6.7.4.2       Receive Subsequent Segment state       3.         6.7.4.2       Receive Subsequent Segment state       3.         6.8.1       Negotiation of SNDCP protocol functions and their connection to service access points       4.	6.6.3	Management of V.44 data compression	34
6.6.3.1.2       C0       3.         6.6.3.1.3       P0       3.         6.6.3.1.5       P1R       3.         6.6.3.1.6       P3T       3.         6.6.3.1.7       P3R       3.         6.6.3.1.8       Assignment of DCOMP values       3.         6.6.3.3       Operation of V.44 data compression       3.         6.6.3.3.1       Packet Method       3.         6.6.3.3.2       Multi-Packet Method       3.         6.7.3       Segmentation and reassembly       3.         6.7.1       General       3.         6.7.1.1       Segmentation       3.         6.7.1.2       Reassembly       3.         6.7.3       Segmentation and reassembly in unacknowledged mode       3.         6.7.3       Segmentation and reassembly in unacknowledged mode       3.         6.7.4       Exception situations       3.         6.7.4.1       Receive Subsequent Segment state       3.         6.7.4.2       Receive Subsequent Segment state       3.         6.7.4.3       Discard state       3.         6.8.1       Negotiation of SNDCP yersion       4.         6.8.1       Negotiation of SNDCP yersion       4.         6.8	6.6.3.1		
6.6.3.1.3       P0       33         6.6.3.1.4       P1T       31         6.6.3.1.5       P1R       36         6.6.3.1.6       P3T       36         6.6.3.1.7       P3R       36         6.6.3.2       Assignment of DCOMP values       36         6.6.3.3       Operation of V.44 data compression       36         6.6.3.3.1       Packet Method       36         6.6.3.3.2       Multi-Packet Method       37         6.7.1       Segmentation and reassembly       37         6.7.1       General       37         6.7.1.1       Segmentation       37         6.7.1.2       Reassembly       3         6.7.2       Reassembly       3         6.7.2       Segmentation and reassembly in acknowledged mode       3         6.7.4       Exception situations       3         6.7.4.1       Receive First Segment state       3         6.7.4.2       Receive Subsequent Segment state       3         6.8.4       XID parameter negotiation       3         6.8.1.1       Negotiation of SMDCP version       4         6.8.2       Values of SNDCP XID parameters       4         6.8.3       Definition of SNPDU	6.6.3.1.	1 Applicable NSAPIs	35
6.6.3.1.4       P1T       3.         6.6.3.1.5       P1R       3.         6.6.3.1.6       P3T       3.         6.6.3.1.7       P3R       3.         6.6.3.2       Assignment of DCOMP values       3.         6.6.3.3.3       Operation of V.44 data compression       3.         6.6.3.3.1       Packet Method       3.         6.6.3.3.2       Multi-Packet Method       3.         6.7.1       General       3.         6.7.1       General       3.         6.7.1.1       Segmentation and reassembly       3.         6.7.1.2       Reassembly       3.         6.7.2       Segmentation and reassembly in unacknowledged mode       3.         6.7.2       Segmentation and reassembly in unacknowledged mode       3.         6.7.4       Exception situations       3.         6.7.4.1       Receive First Segment state       3.         6.7.4.2       Receive First Segment state       3.         6.7.4.1       Receive Subsequent Segment state       3.         6.8.2       All parameter negotiation       3.         6.8.1       Negotiation of Compression entities.       4.         6.8.1.2       Negotiation of SNDCP VID parameters <td< th=""><td>6.6.3.1.</td><td>2 C<sub>0</sub></td><td>35</td></td<>	6.6.3.1.	2 C <sub>0</sub>	35
6.6.3.1.5       P1R       36         6.6.3.1.6       P3T       3         6.6.3.1.7       P3R       36         6.6.3.2       Assignment of DCOMP values       3         6.6.3.3       Operation of V.44 data compression       36         6.6.3.3.1       Packet Method       3         6.6.3.2.2       Multi-Packet Method       3         6.7.7       Segmentation and reassembly       3         6.7.1       General       3         6.7.1.1       Segmentation       3         6.7.1.2       Reassembly       3         6.7.1.2       Reassembly in acknowledged mode       3         6.7.3       Segmentation and reassembly in unacknowledged mode       3         6.7.4       Exception situations       3         6.7.4.1       Receive First Segment state       3         6.7.4.2       Receive Subsequent Segment state       3         6.7.4.3       Discard state       3         6.8.1       Negotiation of compression entities       4         6.8.1       Negotiation of SNDCP version       4         6.8.1       Negotiation of SNDCP protocol functions and their connection to service access points       4         6.9.1       Acknowledged mode	6.6.3.1.	3 P <sub>0</sub>	35
6.6.3.1.6       P3T       36         6.6.3.1.7       P3R       36         6.6.3.2       Assignment of DCOMP values       3         6.6.3.3       Operation of V.44 data compression       3         6.6.3.3.1       Packet Method       3         6.6.3.3.2       Multi-Packet Method       3         6.7       Segmentation and reassembly       3         6.7.1       General       3         6.7.1.1       Segmentation       3         6.7.1.2       Reassembly       3         6.7.1.2       Reassembly in acknowledged mode       3         6.7.2       Segmentation and reassembly in unacknowledged mode       3         6.7.4       Exception situations       3         6.7.4.1       Receive First Segment state       3         6.7.4.2       Receive Subsequent Segment state       3         6.8.1       Negotiation of compression entities       4         6.8.1       Negotiation of SNDCP version       4         6.8.1.1       Negotiation of SNDCP wersion       4         6.8.2       Values of SNDCP XID parameters       4         6.8.3       Exception handling       4         6.9.1       Acknowledged mode       4	6.6.3.1.	4 P <sub>1T</sub>	35
6.6.3.1.7       P3R       36         6.6.3.2       Assignment of DCOMP values       3         6.6.3.3       Operation of V.44 data compression       36         6.6.3.3.1       Packet Method       3         6.6.3.3.2       Multi-Packet Method       3         6.7.1       General       3         6.7.1.1       Segmentation and reassembly       3         6.7.1.2       Reassembly       3         6.7.2.2       Segmentation and reassembly in acknowledged mode       3         6.7.3       Segmentation and reassembly in unacknowledged mode       3         6.7.4       Exception situations       3         6.7.4.1       Receive First Segment state       3         6.7.4.2       Receive Subsequent Segment state       3         6.8.4       XID parameter negotiation       3         6.8.1       Negotiation of compression entities       4         6.8.1       Negotiation of SNDCP version       4         6.8.1.2       Values of SNDCP XID parameters       4         6.8.2       Values of SNDCP XID parameters       4         6.9.1       Acknowledged mode       4         6.9.2       Unacknowledged mode       4         6.9.1       Ackn	6.6.3.1.	5 P <sub>1R</sub>	36
6.6.3.2       Assignment of DCOMP values       36         6.6.3.3       Operation of V.44 data compression       3         6.6.3.3.1       Packet Method       3         6.6.3.3.2       Multi-Packet Method       3         6.7       Segmentation and reassembly       3         6.7.1       General.       3         6.7.1.1       Segmentation       3         6.7.1.2       Reassembly       3         6.7.2       Segmentation and reassembly in acknowledged mode       3         6.7.3       Segmentation and reassembly in unacknowledged mode       3         6.7.4       Exception situations       3         6.7.4.1       Receive First Segment state       3         6.7.4.2       Receive Subsequent Segment state       3         6.7.4.3       Discard state       3         6.8       XID parameter negotiation       3         6.8.1       Negotiation of SNDCP version       4         6.8.1a       Negotiation of SNDCP version       4         6.8.2       Values of SNDCP XID parameters       4         6.8.2       Values of SNDCP XID parameters       4         6.9       Data transfer       4         6.9.1       Acknowledged mode	6.6.3.1.	6 P <sub>3T</sub>	36
6.6.3.3       Operation of V.44 data compression       36         6.6.3.3.1       Packet Method       37         6.6.3.3.2       Multi-Packet Method       37         6.7.1       General       37         6.7.1.1       Segmentation and reassembly       36         6.7.1.2       Reassembly       37         6.7.2.1       Segmentation and reassembly in acknowledged mode       33         6.7.2.3       Segmentation and reassembly in unacknowledged mode       33         6.7.4.1       Receive First Segment state       36         6.7.4.2       Receive Subsequent Segment state       36         6.7.4.3       Discard state       36         6.8.4       XID parameter negotiation       33         6.8.1       Negotiation of Compression entities       4         6.8.1       Negotiation of SNDCP version.       4         6.8.2       Values of SNDCP XID parameters.       4         6.8.3       Exception handling       4         6.9.1       Acknowledged mode       4         6.9.2       Unacknowledged mode       4         6.10       Possible combinations of SNDCP protocol functions and their connection to service access points       4         7.1       Format convention	6.6.3.1.	7 P <sub>3R</sub>	36
6.6.3.3.1       Packet Method       36         6.6.3.3.2       Multi-Packet Method       37         6.7       Segmentation and reassembly       33         6.7.1.1       General       33         6.7.1.2       Reassembly       33         6.7.1.2       Reassembly       33         6.7.2       Segmentation and reassembly in acknowledged mode       33         6.7.3       Segmentation and reassembly in unacknowledged mode       33         6.7.4       Exception situations       34         6.7.4.1       Receive First Segment state       35         6.7.4.2       Receive Subsequent Segment state       36         6.7.4.3       Discard state       33         6.8.4       XID parameter negotiation       36         6.8.1       Negotiation of Compression entities       4         6.8.1       Negotiation of SNDCP version       4         6.8.2       Values of SNDCP XID parameters       4         6.8.3       Exception handling       4         6.9       Data transfer       4         6.9.1       Acknowledged mode       4         6.9.2       Unacknowledged mode       4         6.10       Possible combinations of SNDCP protocol funct	6.6.3.2	Assignment of DCOMP values	36
6.6.3.3.2       Multi-Packet Method       3'         6.7       Segmentation and reassembly       3'         6.7.1.1       General       3'         6.7.1.2       Reassembly       3'         6.7.1.2       Reassembly       3'         6.7.2       Segmentation and reassembly in acknowledged mode       3'         6.7.3       Segmentation and reassembly in unacknowledged mode       3'         6.7.4       Exception situations       3'         6.7.4.1       Receive First Segment state       3'         6.7.4.2       Receive Subsequent Segment state       3'         6.7.4.3       Discard state       3'         6.8.1       Negotiation of compression entities       4'         6.8.1       Negotiation of SNDCP version       4'         6.8.1a       Negotiation of SNDCP version       4'         6.8.2       Values of SNDCP XID parameters       4'         6.8.3       Exception handling       4'         6.9       Data transfer       4'         6.9.1       Acknowledged mode       4'         6.9.2       Unacknowledged mode       4'         6.9.1       Possible combinations of SNDCP protocol functions and their connection to service access points       4'     <	6.6.3.3	Operation of V.44 data compression	36
6.7       Segmentation and reassembly       3'         6.7.1       General       3'         6.7.1.1       Segmentation       3'         6.7.1.2       Reassembly       3'         6.7.2       Segmentation and reassembly in acknowledged mode       3'         6.7.3       Segmentation situations       3'         6.7.4.1       Receive First Segment state       3'         6.7.4.2       Receive Subsequent Segment state       3'         6.8.4       XID parameter negotiation       3'         6.8.1       Negotiation of compression entities       4'         6.8.1       Negotiation of SNDCP version       4'         6.8.2       Values of SNDCP XID parameters       4'         6.8.2       Values of SNDCP XID parameters       4'         6.9.1       Acknowledged mode       4-         6.9.2       Unacknowledged mode       4-         6.9.1       Acknowledged mode       4-         6.9.2       Unacknowledged mode       4-         6.10       Possible combinations of SNDCP protocol functions and their connection to service access points       4-         7.1       Format convention       4'         7.1.1       Numbering convention       4'	6.6.3.3.	Packet Method	36
6.7.1       General       3         6.7.1.1       Segmentation       3         6.7.1.2       Reassembly       3         6.7.2       Segmentation and reassembly in acknowledged mode       3         6.7.3       Segmentation and reassembly in unacknowledged mode       3         6.7.4       Exception situations       3         6.7.4.1       Receive First Segment state       3         6.7.4.2       Receive Subsequent Segment state       3         6.7.4.3       Discard state       3         6.8       XID parameter negotiation       3         6.8.1       Negotiation of Compression entities       4         6.8.1a       Negotiation of SNDCP version       4         6.8.1a       Negotiation of SNDCP version       4         6.8.2       Values of SNDCP XID parameters       4         6.8.3       Exception handling       4         6.9       Data transfer       4         6.9.1       Acknowledged mode       4         6.9.2       Unacknowledged mode       4         6.10       Possible combinations of SNDCP protocol functions and their connection to service access points       4         7       Definition of SN-PDU       4         7.1.1	6.6.3.3.	2 Multi-Packet Method	37
6.7.1.1       Segmentation       3         6.7.1.2       Reassembly       3         6.7.2       Segmentation and reassembly in acknowledged mode       3         6.7.3       Segmentation and reassembly in unacknowledged mode       3         6.7.4       Exception situations       3         6.7.4.1       Receive First Segment state       3         6.7.4.2       Receive Subsequent Segment state       3         6.8       XID parameter negotiation       3         6.8.1       Negotiation of compression entities       4         6.8.1       Negotiation of SNDCP version       4         6.8.1a       Negotiation of SNDCP XID parameters       4         6.8.2       Values of SNDCP XID parameters       4         6.9       Data transfer       4         6.9.1       Acknowledged mode       4         6.9.2       Unacknowledged mode       4         6.10       Possible combinations of SNDCP protocol functions and their connection to service access points       4         7       Definition of SN-PDU       4         7.1.1       Numbering convention       4         7.1.2       Order of transmission       4         7.1.3       Field mapping convention       4	6.7	Segmentation and reassembly	37
6.7.1.2       Reassembly       33         6.7.2       Segmentation and reassembly in acknowledged mode       33         6.7.3       Segmentation situations       33         6.7.4.1       Receive First Segment state       33         6.7.4.2       Receive Subsequent Segment state       35         6.7.4.3       Discard state       36         6.8       XID parameter negotiation       33         6.8.1       Negotiation of compression entities       44         6.8.1a       Negotiation of SNDCP version       4         6.8.2       Values of SNDCP XID parameters       4         6.8.3       Exception handling       4         6.9       Data transfer       4         6.9.1       Acknowledged mode       4         6.9.2       Unacknowledged mode       4         6.9.1       Acknowledged mode       4         6.10       Possible combinations of SNDCP protocol functions and their connection to service access points       4         7       Definition of SN-PDU       4         7.1.1       Numbering convention       4         7.1.2       Order of transmission       4         7.1.3       Field mapping convention       4         7.2	6.7.1	General	37
6.7.2       Segmentation and reassembly in acknowledged mode       33         6.7.3       Segmentation situations       33         6.7.4       Exception situations       33         6.7.4.1       Receive First Segment state       33         6.7.4.2       Receive Subsequent Segment state       36         6.7.4.3       Discard state       36         6.8       XID parameter negotiation       36         6.8.1       Negotiation of compression entities       4         6.8.1a       Negotiation of SNDCP version       4         6.8.2       Values of SNDCP XID parameters       4         6.8.3       Exception handling       4         6.9       Data transfer       4         6.9.1       Acknowledged mode       4         6.9.2       Unacknowledged mode       4         6.10       Possible combinations of SNDCP protocol functions and their connection to service access points       4         7       Definition of SN-PDU       4         7.1.1       Format convention       4         7.1.2       Order of transmission       4         7.1.3       Field mapping convention       4         7.2       SN-PDU Formats       4         8	6.7.1.1	Segmentation	37
6.7.3       Segmentation and reassembly in unacknowledged mode       33         6.7.4       Exception situations       34         6.7.4.1       Receive First Segment state       35         6.7.4.2       Receive Subsequent Segment state       35         6.7.4.3       Discard state       35         6.8       XID parameter negotiation       32         6.8.1       Negotiation of compression entities       4         6.8.1a       Negotiation of SNDCP version       4         6.8.2       Values of SNDCP XID parameters       4         6.8.3       Exception handling       4         6.9       Data transfer       4         6.9.1       Acknowledged mode       4         6.9.2       Unacknowledged mode       4         6.9.1       Possible combinations of SNDCP protocol functions and their connection to service access points       4         7       Definition of SN-PDU       4         7.1       Format convention       4         7.1.1       Numbering convention       4         7.1.2       Order of transmission       4         7.1.3       Field mapping convention       4         7.2       SN-PDU Formats       4         8 <td< th=""><td>6.7.1.2</td><td>Reassembly</td><td>38</td></td<>	6.7.1.2	Reassembly	38
6.7.4       Exception situations       39         6.7.4.1       Receive First Segment state       39         6.7.4.2       Receive Subsequent Segment state       39         6.7.4.3       Discard state       39         6.8       XID parameter negotiation       39         6.8.1       Negotiation of compression entities       4         6.8.1a       Negotiation of SNDCP version       4         6.8.2       Values of SNDCP XID parameters       4         6.8.3       Exception handling       4         6.9       Data transfer       4         6.9.1       Acknowledged mode       4         6.9.2       Unacknowledged mode       4         6.10       Possible combinations of SNDCP protocol functions and their connection to service access points       4         7       Definition of SN-PDU       4         7.1       Format convention       4         7.1.1       Numbering convention       4         7.1.2       Order of transmission       4         7.1.3       Field mapping convention       4         7.2       SN-PDU Formats       4         8       SNDCP XID parameters       4         Annex A (informative):       Change Request	6.7.2	Segmentation and reassembly in acknowledged mode	38
6.7.4.1       Receive First Segment state       39         6.7.4.2       Receive Subsequent Segment state       39         6.7.4.3       Discard state       30         6.8       XID parameter negotiation       33         6.8.1       Negotiation of compression entities       4         6.8.1a       Negotiation of SNDCP version       4         6.8.2       Values of SNDCP XID parameters       4         6.8.3       Exception handling       4         6.9       Data transfer       4         6.9.1       Acknowledged mode       4         6.9.2       Unacknowledged mode       4         6.10       Possible combinations of SNDCP protocol functions and their connection to service access points       4         7       Definition of SN-PDU       4         7.1.1       Format convention       4         7.1.2       Order of transmission       4         7.1.2       Order of transmission       4         7.1.3       Field mapping convention       4         7.2       SN-PDU Formats       4         8       SNDCP XID parameters       4         Annex A (informative):       Change Request History       50	6.7.3	Segmentation and reassembly in unacknowledged mode	38
6.7.4.2       Receive Subsequent Segment state       39         6.7.4.3       Discard state       39         6.8       XID parameter negotiation       30         6.8.1       Negotiation of compression entities       42         6.8.1a       Negotiation of SNDCP version       44         6.8.2       Values of SNDCP XID parameters       44         6.8.3       Exception handling       44         6.9       Data transfer       44         6.9.1       Acknowledged mode       44         6.9.2       Unacknowledged mode       44         6.9.1       Possible combinations of SNDCP protocol functions and their connection to service access points       44         7       Definition of SN-PDU       47         7.1       Format convention       47         7.1.1       Numbering convention       47         7.1.2       Order of transmission       47         7.1.3       Field mapping convention       47         7.2       SN-PDU Formats       48         8       SNDCP XID parameters       49         Annex A (informative):       Change Request History       50	6.7.4	Exception situations	39
6.7.4.3       Discard state       39         6.8       XID parameter negotiation       39         6.8.1       Negotiation of compression entities       42         6.8.1a       Negotiation of SNDCP version       44         6.8.2       Values of SNDCP XID parameters       4         6.8.3       Exception handling       4         6.9       Data transfer       4         6.9.1       Acknowledged mode       4         6.9.2       Unacknowledged mode       4         6.10       Possible combinations of SNDCP protocol functions and their connection to service access points       4         7       Definition of SN-PDU       4         7.1       Format convention       4         7.1.1       Numbering convention       4         7.1.2       Order of transmission       4         7.1.3       Field mapping convention       4         7.2       SN-PDU Formats       4         8       SNDCP XID parameters       4         Annex A (informative):       Change Request History       50	6.7.4.1	Receive First Segment state	39
6.8       XID parameter negotiation       39         6.8.1       Negotiation of compression entities       42         6.8.1a       Negotiation of SNDCP version       4         6.8.2       Values of SNDCP XID parameters       4         6.8.3       Exception handling       4         6.9       Data transfer       4         6.9.1       Acknowledged mode       4         6.9.2       Unacknowledged mode       4         6.10       Possible combinations of SNDCP protocol functions and their connection to service access points       4         7       Definition of SN-PDU       4         7.1       Format convention       4         7.1.1       Numbering convention       4         7.1.2       Order of transmission       4         7.1.3       Field mapping convention       4         7.2       SN-PDU Formats       4         8       SNDCP XID parameters       4         Annex A (informative):       Change Request History       50	6.7.4.2	Receive Subsequent Segment state	39
6.8.1       Negotiation of compression entities	6.7.4.3	Discard state	39
6.8.1       Negotiation of compression entities	6.8	XID parameter negotiation	39
6.8.2       Values of SNDCP XID parameters       4         6.8.3       Exception handling       4         6.9       Data transfer       4         6.9.1       Acknowledged mode       4         6.9.2       Unacknowledged mode       4         6.10       Possible combinations of SNDCP protocol functions and their connection to service access points       4         7       Definition of SN-PDU       4         7.1       Format convention       4         7.1.1       Numbering convention       4         7.1.2       Order of transmission       4         7.1.3       Field mapping convention       4         7.2       SN-PDU Formats       4         8       SNDCP XID parameters       4         Annex A (informative):       Change Request History       50	6.8.1		
6.8.3       Exception handling       4         6.9       Data transfer       4         6.9.1       Acknowledged mode       4         6.9.2       Unacknowledged mode       4         6.10       Possible combinations of SNDCP protocol functions and their connection to service access points       4         7       Definition of SN-PDU       4         7.1       Format convention       4'         7.1.1       Numbering convention       4'         7.1.2       Order of transmission       4'         7.1.3       Field mapping convention       4'         7.2       SN-PDU Formats       4'         8       SNDCP XID parameters       4'         Annex A (informative):       Change Request History       50	6.8.1a	Negotiation of SNDCP version	43
6.9       Data transfer       44         6.9.1       Acknowledged mode       44         6.9.2       Unacknowledged mode       45         6.10       Possible combinations of SNDCP protocol functions and their connection to service access points       46         7       Definition of SN-PDU       47         7.1       Format convention       47         7.1.1       Numbering convention       47         7.1.2       Order of transmission       47         7.1.3       Field mapping convention       47         7.2       SN-PDU Formats       48         8       SNDCP XID parameters       49         Annex A (informative):       Change Request History       50	6.8.2	Values of SNDCP XID parameters	43
6.9       Data transfer       44         6.9.1       Acknowledged mode       44         6.9.2       Unacknowledged mode       45         6.10       Possible combinations of SNDCP protocol functions and their connection to service access points       46         7       Definition of SN-PDU       47         7.1       Format convention       47         7.1.1       Numbering convention       47         7.1.2       Order of transmission       47         7.1.3       Field mapping convention       47         7.2       SN-PDU Formats       48         8       SNDCP XID parameters       49         Annex A (informative):       Change Request History       50	6.8.3	Exception handling	43
6.9.2 Unacknowledged mode	6.9	Data transfer	4
6.9.2 Unacknowledged mode	6.9.1	Acknowledged mode	4
7       Definition of SN-PDU       .4         7.1       Format convention       .4         7.1.1       Numbering convention       .4         7.1.2       Order of transmission       .4         7.1.3       Field mapping convention       .4         7.2       SN-PDU Formats       .4         8       SNDCP XID parameters       .4         Annex A (informative):       Change Request History       .50	6.9.2		
7.1       Format convention       .4'         7.1.1       Numbering convention       .4'         7.1.2       Order of transmission       .4'         7.1.3       Field mapping convention       .4'         7.2       SN-PDU Formats       .4'         8       SNDCP XID parameters       .49         Annex A (informative):       Change Request History       .50	6.10	Possible combinations of SNDCP protocol functions and their connection to service access points	46
7.1       Format convention       .4'         7.1.1       Numbering convention       .4'         7.1.2       Order of transmission       .4'         7.1.3       Field mapping convention       .4'         7.2       SN-PDU Formats       .4'         8       SNDCP XID parameters       .49         Annex A (informative):       Change Request History       .50	7 ]	Definition of SN-PDU	47
7.1.1       Numbering convention       .4'         7.1.2       Order of transmission       .4'         7.1.3       Field mapping convention       .4'         7.2       SN-PDU Formats       .4'         8       SNDCP XID parameters       .4'         Annex A (informative):       Change Request History       .50			
7.1.2       Order of transmission	7.1.1		
7.1.3       Field mapping convention       .4         7.2       SN-PDU Formats       .4         8       SNDCP XID parameters       .4         Annex A (informative):       Change Request History       .50	7.1.2		
7.2 SN-PDU Formats			
Annex A (informative): Change Request History50	7.2		
Annex A (informative): Change Request History50	8 5	SNDCP XID parameters	49
•			
		, , , , , , , , , , , , , , , , , , ,	50 50

### **Foreword**

This Technical Specification has been produced by the 3<sup>rd</sup> Generation Partnership Project (3GPP).

The contents of the present document are subject to continuing work within the TSG and may change following formal TSG approval. Should the TSG modify the contents of the present document, it will be re-released by the TSG with an identifying change of release date and an increase in version number as follows:

Version x.y.z

#### where:

- x the first digit:
  - 1 presented to TSG for information;
  - 2 presented to TSG for approval;
  - 3 or greater indicates TSG approved document under change control.
- y the second digit is incremented for all changes of substance, i.e. technical enhancements, corrections, updates, etc.
- z the third digit is incremented when editorial only changes have been incorporated in the document.

### 1 Scope

The present document provides the description of the Subnetwork Dependent Convergence Protocol (SNDCP) for the General Packet Radio Service (GPRS).

The user of the services provided by SNDCP is a packet data protocol (PDP) at the mobile Station (MS) or the Relay at the Serving GPRS Support Node (SGSN). Additionally, a control entity, e.g. AT command interpreter, may be an SNDCP user. SNDCP uses the services provided by the Logical Link Control (LLC) layer [4] and the Session Management (SM) sub-layer [2].

The main functions of SNDCP are:

- Multiplexing of several PDPs.
- Compression / decompression of user data.
- Compression / decompression of protocol control information.
- Segmentation of a network protocol data unit (N-PDU) into Logical Link Control Protocol Data Units (LL-PDUs) and re-assembly of LL-PDUs into an N-PDU.

3GPP TS 44.065 is applicable to GPRS MS and SGSN.

### 2 References

[9]

The following documents contain provisions which, through reference in this text, constitute provisions of the present document.

- References are either specific (identified by date of publication, edition number, version number, etc.) or non-specific.
- For a specific reference, subsequent revisions do not apply.
- For a non-specific reference, the latest version applies. In the case of a reference to a 3GPP document (including a GSM document), a non-specific reference implicitly refers to the latest version of that document *in the same Release as the present document*.

Keieuse us in	e present document.
[1]	3GPP TR 21.905: "Vocabulary for 3GPP Specifications".
[2]	3GPP TS 22.060: "General Packet Radio Service (GPRS); Service Description; Stage 1".
[3]	3GPP TS 23.060: "General Packet Radio Service (GPRS); Service Description; Stage 2".
[4]	3GPP TS 24.007: "Mobile radio interface signalling layer 3; General aspects".
[5]	3GPP TS 44.018: "Mobile radio interface; Layer 3 specification; Radio Resource Control Protocol".
[5a]	3GPP TS 24.008: "Mobile radio interface; Layer 3 specification; Core Network Protocols; Stage 3".
[6]	3GPP TS 44.064: "General Packet Radio Service (GPRS); Mobile Station - Serving GPRS Support Node (MS-SGSN) Logical Link Control (LLC) layer specification".
[7]	3GPP TS 29.060: "General Packet Radio Service (GPRS); GPRS Tunnelling Protocol (GTP) across the Gn and Gp Interface".
[8]	ITU-T Recommendation V.42 bis: "Data compression procedures for data circuit-terminating equipment (DCE) using error correcting procedures".

IETF RFC 1144: "Compressing TCP/IP headers for low-speed serial links", V. Jacobson.

[10]	IETF RFC 2507: "IP Header Compression", M. Degermark, B. Nordgren, S. Pink.
[11]	ITU-T Recommendation V.44: "Data compression procedures".
[12]	IETF RFC 3095: "RObust Header Compression (ROHC): Framework and four profiles: RTP, UDP, ESP, and uncompressed". C. Bormann et al.
[13]	IETF RFC 3241: "Robust Header Compression (ROHC) over PPP". C. Bormann.
[14]	"RObust Header Compression (ROHC) Profile Identifiers". IANA registry at: http://www.iana.org/assignments/rohc-pro-ids

### 3 Definitions and abbreviations

### 3.1 Definitions

For the purposes of the present document, the terms and definitions given in 3GPP TS 21.905 [1] and 3GPP TS 22.060 [2] and the following apply:

**Feedback N-PDU:** an N-PDU which is generated by an SNDCP protocol control information compression entity or data compression entity and contains only control information for its peer compression entity, but no payload from any SNDCP user.

N201: LLC layer parameter (see 3GPP TS 44.064 [6] for clarity).

Defines maximum number of octets in the information field of LL-PDU. Separate values are applicable for I (see N201-I), U and UI (see N201-U) LL-PDUs.

N201-I: LLC layer parameter (see 3GPP TS 44.064 [6] for clarity).

Defines maximum number of octets available to a SN-DATA PDU for a specific SAPI.

**N201-U:** LLC layer parameter (see 3GPP TS 44.064 [6] for clarity).

Defines maximum number of octets available to a SN-UNITDATA PDU for a specific SAPI.

**N-PDU number:** a sequence number assigned to N-PDUs per NSAPI.

**NSAPI:** for each SN-PDU the NSAPI is an index to the PDP context of the PDP that is using the services provided by the SNDCP layer.

**Receive N-PDU number:** the value of the N-PDU number expected in the next N-PDU received by an NSAPI using acknowledged peer-to-peer LLC operation.

**Recovery state:** a state for an NSAPI in which duplicated received N-PDUs shall be detected and discarded. The recovery state only applies to NSAPIs using acknowledged peer-to-peer LLC operation.

**SAPI:** identifies the Service Access Point that the SN-PDU is using at the LLC layer.

Segment number: a sequence number assigned to SN-UNITDATA PDUs carrying segments of an N-PDU.

**Send N-PDU number:** the value to be assigned as the N-PDU number to the next N-PDU received from the SNDCP user by an NSAPI using acknowledged peer-to-peer LLC operation.

**Send N-PDU number** (unacknowledged): the value to be assigned as the N-PDU number to the next N-PDU received from the SNDCP user by an NSAPI using unacknowledged peer-to-peer LLC operation.

**SNDCP entity:** handles the service functions provided by the SNDCP layer. The SNDCP entity is temporary logical link identity specific.

**SNDCP management entity:** handles communication with SM sub-layer and controls the operation of the SNDCP entity.

**SNDCP user:** protocol entity that is using the services provided by the SNDCP layer. PDP entities and control entities, e.g. AT command interpreter, are the SNDCP users at the MS. Relay entity is the SNDCP user at the SGSN.

**SNDCP XID block:** the collection of SNDCP XID parameters being negotiated. It is transferred by the LL-XID and LL-ESTABLISH primitives between SNDCP and LLC.

### 3.2 Abbreviations

For the purposes of the present document, the abbreviations given in 3GPP TS 21.905 [1], 3GPP TS 22.060 [2], and 3GPP TS 23.060 [3], and the following apply:

CID Context Identifier

DCOMP Identifier of the user data compression algorithm used for the N-PDU

ESP Encapsulating Security Payload F First segment indicator bit GMM GPRS Mobility Management

IP Internet Protocol
LLC Logical Link Control
LSB Least Significant Bits

M More bit used to indicate the last segment of N-PDU

N-PDU Network Protocol Data Unit

MRRU Maximum Reconstructed Reception Unit

MSB Most Significant Bits

NSAPI Network Layer Service Access Point Identifier

P Propose bit

PCOMP Identifier of the protocol control information compression algorithm used for the N-PDU

PDP Packet Data Protocol (e.g. IPv4 or IPv6)

PDU Protocol Data Unit
PID Protocol Identifier
PTP Point to Point
QoS Quality of Service

ROHC RObust Header Compression

RTP Real Time Protocol

SAPI Service Access Point Identifier

SDU Service Data Unit

SGSN Serving GPRS Support Node SM Session Management

SNDCP Subnetwork Dependent Convergence Protocol

SNSM SNDCP-SM

TCP Transmission Control Protocol
TLLI Temporary Logical Link Identifier

X Spare bit

### 4 General

The present document describes the functionality of the GPRS SNDCP. The overall GPRS logical architecture is defined in 3GPP TS 23.060 [3]. Location of the SNDCP in GPRS protocol stack can be seen in figure 1.

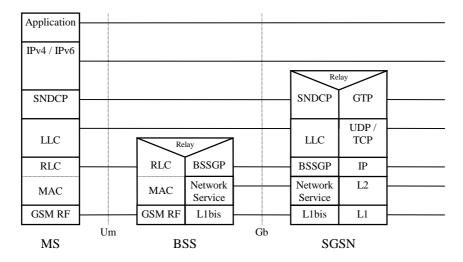


Figure 1: GPRS protocol stack

Network layer protocols are intended to be capable of operating over services derived from a wide variety of subnetworks and data links. GPRS supports several network layer protocols providing protocol transparency for the users of the service. Introduction of new network layer protocols to be transferred over GPRS shall be possible without any changes to GPRS. Therefore, all functions related to transfer of Network layer Protocol Data Units (N-PDUs) shall be carried out in a transparent way by the GPRS network entities. This is one of the requirements for GPRS SNDCP.

Another requirement for the SNDCP is to provide functions that help to improve channel efficiency. This requirement is fulfilled by means of compression techniques.

The set of protocol entities above SNDCP consists of commonly used network protocols. They all use the same SNDCP entity, which then performs multiplexing of data coming from different sources to be sent using the service provided by the LLC layer (figure 2). The Network Service Access Point Identifier (NSAPI) is an index to the PDP context (see 3GPP TS 23.060 [3]) of the PDP that is using the services provided by SNDCP. One PDP may have several PDP contexts and NSAPIs. However, it is possible that each allocated NSAPI is used by separate PDP. Each active NSAPI shall use the services provided by the Service Access Point Identifier (SAPI) in the LLC layer. Several NSAPIs may be associated with the same SAPI.

Since the adaptation of different network layer protocols to SNDCP is implementation dependent, it is not defined in the present document.

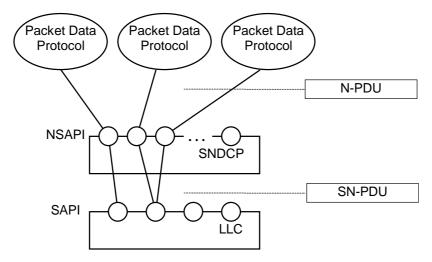


Figure 2: Example for multiplexing of different protocols

## 5 Service primitives and functions

## 5.1 Service primitives

This subclause explains the service primitives used for communication between the SNDCP layer and other layers. See also 3GPP TS 24.007 [4] to get an overall picture of the service primitives. Figure 3 illustrates the service access points through which the primitives are carried out.

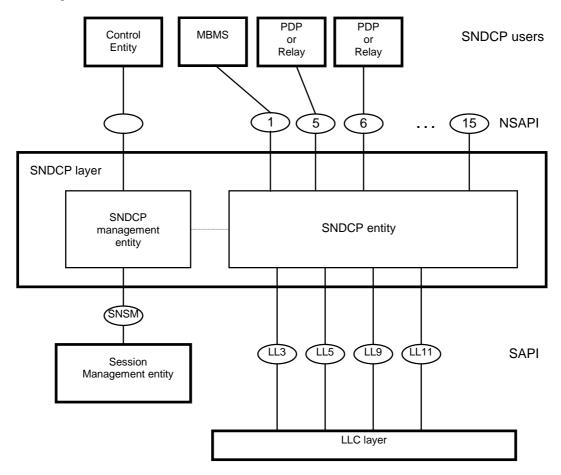


Figure 3: Service Access Points provided and used by SNDCP

### 5.1.1 SNDCP service primitives

The primitives provided by the SNDCP layer are listed in table 1.

Table 1: SNDCP layer service primitives

Generic Name		Ty	Parameters		
	Request	Indication	Response	Confirm	
SNDCP User (PDP or the	e SGSN Relay	→ SNDCP			
SN-DATA	X	-	-	-	N-PDU, NSAPI, N-PDU
					Number
SN-DATA	-	X	-	-	N-PDU, NSAPI
SN-UNITDATA	X	X	-	-	N-PDU, NSAPI
SN-XID	X	Х	-	-	Requested SNDCP XID
					Parameters
SN-XID	-	-	Х	Х	Negotiated SNDCP XID
					Parameters

### 5.1.1.1 SN-DATA.request

Request used by the SNDCP user for acknowledged transmission of N-PDU. The successful transmission of SN-PDU shall be confirmed by the LLC layer. The SN-DATA.request primitive conveys NSAPI to identify the PDP using the service. N-PDU Number, if present, indicates the N-PDU number previously assigned to this N-PDU.

NOTE: An N-PDU number may have been assigned to an N-PDU by the old SGSN before an inter-SGSN routeing area update.

### 5.1.1.2 SN-DATA indication

Indication used by the SNDCP entity to deliver the received N-PDU to the SNDCP user. Successful reception has been acknowledged by the LLC layer.

### 5.1.1.3 SN-UNITDATA.request

Request used by the SNDCP user for unacknowledged transmission of N-PDU. The SN-UNITDATA.request primitive conveys NSAPI to identify the PDP using the service.

#### 5.1.1.4 SN-UNITDATA indication

Indication used by the SNDCP entity to deliver the received N-PDU to the SNDCP user.

### 5.1.1.5 SN-XID.request

Request used by the SNDCP user at the initiating entity to deliver the list of requested XID parameters to the peer entity.

### 5.1.1.6 SN-XID.indication

Indication used by the SNDCP entity to deliver the list of requested XID parameters to the SNDCP user.

### 5.1.1.7 SN-XID.response

Response used by the SNDCP user to deliver the list of negotiated XID parameters to the peer entity.

### 5.1.1.8 SN-XID.confirm

Confirm used by the SNDCP entity to deliver the list of negotiated XID parameters to the SNDCP user.

### 5.1.2 Service primitives used by SNDCP layer

The SNDCP layer uses the service primitives provided by the SM sublayer and the LLC layer (see table 2). SM is specified in 3GPP TS 24.008 [5a] and LLC in 3GPP TS 44.064 [6].

Table 2: Service primitives used by the SNDCP entity

Generic Name Type					Parameters
	Request	Indication	Response	Confirm	
SNDCP ↔ LLC	•		•	•	
LL-RESET	-	Х	-	_	TLLI, old XID indicator
LL-ESTABLISH	X	-	_	-	TLLI, XID Requested
LL-ESTABLISH	-	Х	_	_	TLLI, XID Requested,
		,			N201-I, N201-U
LL-ESTABLISH	-	-	Х	-	TLLI, XID Negotiated
LL-ESTABLISH	-	-	-	Х	TLLI, XID Negotiated,
					N201-I, N201-U
LL-RELEASE	X	-	-	-	TLLI, Local
LL-RELEASE	-	Х	-	-	TLLI, Cause
LL-RELEASE			-	Х	TLLI
LL-XID	Х	-	-	-	TLLI, XID Requested
LL-XID	-	X	-	-	TLLI, XID Requested,
					N201-I, N201-U
LL-XID	1	-	X	-	TLLI, XID Negotiated
LL-XID	-	-	-	X	TLLI, XID Negotiated,
					N201-I, N201-U
LL-DATA	X	-	-	-	TLLI, SN-PDU, Reference,
					QoS Parameters, Radio
					Priority
LL-DATA	-	X	-	-	TLLI, SN-PDU
LL-DATA	-	-	-	Χ	TLLI, Reference
LL-UNITDATA	X	-	-	-	TLLI, SN-PDU, QoS
					Parameters, Radio Priority,
					Cipher
LL-UNITDATA	-	X	-	-	TLLI, SN-PDU
LL-STATUS	-	X	-	-	TLLI, Cause
SNDCP ↔ SM		T	ı	,	
SNSM-ACTIVATE		Х	-	-	TLLI, NSAPI, QoS profile,
					SAPI, Radio Priority
SNSM-ACTIVATE	-	-	X		TLLI, NSAPI
SNSM-DEACTIVATE	-	Х	-	-	TLLI, NSAPI(s), LLC
					Release Indicator, XID
01014 DE 4 0711/4 TE					Negotiation Indicator
SNSM-DEACTIVATE	-	-	X	-	TLLI, NSAPI
SNSM-MODIFY	-	Х	-	-	TLLI, NSAPI, QoS Profile,
					SAPI, Radio Priority, Send N-PDU Number, Receive
					N-PDU Number
SNSM-MODIFY					TLLI, NSAPI
SNSM-STATUS	- X	-	Х	-	TLLI, NSAPI TLLI, SAPI, Cause
SNSM-SEQUENCE		- X	- X	-	TLLI, SAPI, Gause TLLI, NSAPI, Receive
SINSIVI-SEQUEINCE	_	^	_ ^	1 -	N-PDU Number
SNSM-STOP-ASSIGN	_	Х	_	_	TLLI, NSAPI
SINSINI-STOP-ASSIGN	_	_ ^	_	-	I LLI, NOAFI

### 5.1.2.1 LL-RESET.indication

Indication used by the LLC layer in the SGSN to indicate to the SNDCP layer that the Reset XID parameter has been transmitted, and by the LLC layer in the MS to indicate to the SNDCP layer that the Reset XID parameter has been received.

Upon receipt of the LL-RESET.indication, the SNDCP layer shall:

- treat all outstanding SNDCP  $\leftrightarrow$  LLC request type primitives as not sent;
- if the old XID indicator is set, keep the SNDCP XID parameters that were applicable before the receipt of the LL-RESET.indication and re-initialize any negotiated compression entities. Otherwise, if the old XID indicator is not set, reset all SNDCP XID parameters to their default values (for the definition of default values see subclause 6.8.2 and clause 8, table 8);

- in the MS, for every NSAPI using unacknowledged peer-to-peer LLC operation, set the Send N-PDU number (unacknowledged) to 0; and
- for every NSAPI using acknowledged peer-to-peer LLC operation, enter the recovery state and suspend the transmission of SN-PDUs until an SNSM-SEQUENCE.indication primitive is received for the NSAPI. In the SGSN the SNDCP layer shall re-establish acknowledged peer-to-peer operation for the affected SAPIs in the LLC layer.

### 5.1.2.2 LL-ESTABLISH.request

Request used by the SNDCP layer to establish or re-establish acknowledged peer-to-peer operation for a SAPI in the LLC layer. XID Requested is used to deliver the requested SNDCP XID parameters to the LLC layer.

### 5.1.2.3 LL-ESTABLISH.indication

Indication used by the LLC layer to inform the SNDCP layer about establishment or re-establishment of acknowledged peer-to-peer operation for a SAPI in the LLC layer. XID Requested is used to deliver the requested SNDCP XID parameters to the SNDCP layer. In case of a re-establishment, all NSAPIs mapped to the affected SAPI shall enter the recovery state, and all buffered N-PDUs (i.e. the ones whose complete reception has not been acknowledged and the ones that have not been transmitted yet), except the feedback N-PDUs, shall be transmitted starting with the oldest N-PDU when the link is re-established. Also all compression entities using acknowledged peer-to-peer LLC operation on this SAPI are reset.

Before the transmission of N-PDUs is resumed, any feedback N-PDUs shall be removed from the buffered N-PDUs. If feedback N-PDUs are removed, the SNDCP layer shall reassign the N-PDU numbers of the remaining N-PDUs, so that consecutive numbering is restored and transmission is started with the N-PDU number expected by the peer SNDCP entity. If the LL-ESTABLISH.indication primitive is used to re-establish acknowledged peer-to-peer LLC operation during an inter-SGSN routeing area update, the N-PDU numbers shall be reassigned only after receipt of the SNSM-SEQUENCE.indication.

### 5.1.2.4 LL-ESTABLISH.response

Response used by the SNDCP layer after reception of the LL-ESTABLISH.indication. XID Negotiated is used to deliver the negotiated SNDCP XID parameters to the LLC layer.

#### 5.1.2.5 LL-ESTABLISH.confirm

Confirmation used by the LLC layer to inform the SNDCP layer about successful initiation of acknowledged peer-to-peer operation for a SAPI in the LLC layer. XID Negotiated is used to deliver the negotiated SNDCP XID parameters to the SNDCP layer. In case of a re-establishment, all NSAPIs mapped to the affected SAPI shall enter the recovery state, and all buffered N-PDUs (i.e. the ones whose complete reception has not been acknowledged and the ones that have not been transmitted yet), except the feedback N-PDUs, shall be transmitted starting with the oldest N-PDU when the link is re-established. Also all compression entities using acknowledged peer-to-peer LLC operation on this SAPI are reset.

Before the transmission of N-PDUs is resumed, any feedback N-PDUs shall be removed from the buffered N-PDUs. If feedback N-PDUs are removed, the SNDCP layer shall reassign the N-PDU numbers of the remaining N-PDUs, so that consecutive numbering is restored and transmission is started with the N-PDU number expected by the peer SNDCP entity. If the LL-ESTABLISH.confirm primitive is used to re-establish acknowledged peer-to-peer LLC operation during an inter-SGSN routeing area update, the N-PDU numbers shall be reassigned only after receipt of the SNSM-SEQUENCE.indication.

### 5.1.2.6 LL-RELEASE.request

Request used by the SNDCP layer to release acknowledged peer-to-peer operation for a SAPI in the LLC layer. The Local parameter indicates whether the termination shall be local (see 3GPP TS 44.064 [6] for details).

#### 5.1.2.7 LL-RELEASE indication

Indication used by the LLC layer to inform the SNDCP layer about termination of acknowledged peer-to-peer operation for a SAPI in the LLC layer. The Cause parameter indicates the cause for the termination.

On receipt of LL-RELEASE.indication, compressed N-PDUs queuing to be forwarded to the affected SAPI are deleted from the SNDCP layer. Also all compression entities using acknowledged peer-to-peer LLC operation on this SAPI are reset.

### 5.1.2.8 LL-RELEASE.confirm

Confirmation used by the LLC layer to inform the SNDCP layer about termination of acknowledged peer-to-peer operation for a SAPI in the LLC layer. On receipt of LL-RELEASE.confirm, compressed N-PDUs queuing to be forwarded to the affected SAPI are deleted from the SNDCP layer. Also all compression entities using acknowledged peer-to-peer LLC operation on this SAPI are reset.

### 5.1.2.9 LL-XID.request

Request used by the SNDCP layer to deliver the requested SNDCP XID parameters to the LLC layer.

### 5.1.2.10 LL-XID.indication

Indication used by the LLC layer to deliver the requested SNDCP XID parameters to the SNDCP layer.

### 5.1.2.11 LL-XID.response

Response used by the SNDCP layer to deliver the negotiated SNDCP XID parameters to the LLC layer.

#### 5.1.2.12 LL-XID.confirm

Confirm used by the LLC layer to deliver the negotiated SNDCP XID parameters to the SNDCP layer.

### 5.1.2.13 LL-DATA.request

Request used by the SNDCP layer for acknowledged transmission of an SN-PDU. The SNDCP entity shall associate a reference parameter for each LL-DATA.request. QoS Parameters in the SGSN includes precedence class, delay class, and peak throughput. QoS Parameters in the MS includes peak throughput. QoS Parameters is defined as part of the Quality of Service information element in 3GPP TS 24.008 [5a]. Radio Priority is included only in the MS, and indicates the radio priority level to be used by RLC/MAC.

Acknowledged peer-to-peer LLC operation for the SAPI used shall be established using the LL-ESTABLISH primitives, before the LL-DATA.request may be used.

### 5.1.2.14 LL-DATA.indication

Indication used by the LLC layer to deliver the successfully received SN-PDU to the SNDCP layer.

### 5.1.2.15 LL-DATA.confirm

Confirm used by the LLC layer to inform SNDCP layer about successful transmission of SN-PDU. The primitive includes a reference parameter from which the SNDCP entity shall identify the LL-DATA.request this confirmation was associated with. All buffered N-PDUs whose complete reception is confirmed are deleted.

### 5.1.2.16 LL-UNITDATA.request

Request used by the SNDCP layer for unacknowledged transmission of a SN-PDU. Unconfirmed transmission shall be used by the LLC layer.

Acknowledged peer-to-peer LLC operation does not need to be established before unacknowledged transmission is allowed.

QoS Parameters in the SGSN includes precedence class, delay class, reliability class, and peak throughput. QoS Parameters in the MS includes peak throughput and reliability class. Reliability class indicates whether the LLC frame carrying the SN-PDU shall be transmitted in protected or unprotected mode, and whether RLC/MAC acknowledged or

unacknowledged mode shall be used. Radio Priority is included only in the MS, and indicates the radio priority level to be used by RLC/MAC.

### 5.1.2.17 LL-UNITDATA, indication

Indication used by the LLC layer to deliver the received SN-PDU to the SNDCP layer. There is no need for acknowledged peer-to-peer LLC operation for unacknowledged transmission of SN-PDU.

### 5.1.2.18 LL-STATUS.indication

Indication used by the LLC layer to inform SNDCP when an LLC error that cannot be corrected by the LLC layer has occurred. The Cause parameter indicates the cause of the failure.

On receipt of LL-STATUS.indication, SNDCP shall inform the SM sub-layer by means of the SNSM-STATUS.request primitive.

#### 5.1.2.19 SNSM-ACTIVATE indication

Indication used by the SM entity to inform the SNDCP entity that an NSAPI has been activated for data transfer. It also informs the SNDCP entity about the negotiated QoS profile (see 3GPP TS 24.008 [5a]), the SAPI assigned for this NSAPI, and, in the MS, the radio priority level to be used by RLC/MAC.

If the NSAPI activated uses the acknowledged peer-to-peer LLC operation, the NSAPI shall enter the recovery state.

Upon reception of the SNSM-ACTIVATE.indication from the SM sublayer, the SNDCP entity shall, if necessary, establish the acknowledged peer-to-peer LLC operation for the indicated SAPI. The establishment criteria and procedure are described in subclause 6.2.1.

### 5.1.2.20 SNSM-ACTIVATE.response

Response used by the SNDCP layer to inform SM entity that the indicated NSAPI is now in use and that the acknowledged peer-to-peer LLC operation for the indicated SAPI is established, if necessary.

### 5.1.2.21 SNSM-DEACTIVATE.indication

Indication used by the SM entity to inform the SNDCP entity that an NSAPI has been deallocated and cannot be used by the SNDCP entity anymore. All buffered N-PDUs corresponding to this NSAPI are deleted.

Upon reception of the SNSM-DEACTIVATE.indication, the SNDCP entity shall, if necessary, release the acknowledged peer-to-peer LLC operation for the associated SAPI. The release criteria and procedure are described in subclause 6.2.2. If the XID Negotiation Indicator is included in the the SNSM-DEACTIVATE.indication and compression entities have been negotiated for the NSAPI, the NSAPI shall be removed from the Applicable NSAPI sof these compression entities by explicit XID negotiation. If no XID Negotiation Indicator is included, the NSAPI shall be removed locally, without XID negotiation (see subclause 6.8).

### 5.1.2.22 SNSM-DEACTIVATE.response

Response used by the SNDCP layer to inform SM entity that the NSAPI indicated is no longer in use and that the acknowledged peer-to-peer LLC operation for the associated SAPI is released, if necessary.

### 5.1.2.23 SNSM-MODIFY.indication

Indication used by the SM entity to trigger change of the QoS profile (see 3GPP TS 24.008 [5a]) for an NSAPI and indication of the SAPI to be used. It is also used by the SM entity in the SGSN to inform the SNDCP entity that an NSAPI shall be created, together with the (re-)negotiated QoS profile, the SAPI assigned, and, in the MS, the radio priority level to be used by RLC/MAC.

NOTE: The latter is performed in the new SGSN during an Inter-SGSN Routeing Area Update.

Upon reception of the SNSM-MODIFY.indication from the SM sublayer:

- the SNDCP entity shall, if necessary, establish the acknowledged peer-to-peer LLC operation for the indicated SAPI (the establishment criteria and procedure are described in subclause 6.2.1); and
- the SNDCP entity shall also, if necessary, release the acknowledged peer-to-peer LLC operation for the originally-assigned SAPI (the release criteria and procedure are described in subclause 6.2.2).

If the SNSM-MODIFY indication applies to an existing NSAPI, and:

- if the peer-to-peer LLC operation mode is changed from acknowledged to unacknowledged, then all buffered N-PDUs shall be deleted, and the Send N-PDU number (unacknowledged) shall be set to 0; and
- if the peer-to-peer LLC operation mode is changed from unacknowledged to acknowledged, then the Send N-PDU number and Receive N-PDU number shall be set to 0.

In addition, if the newly-assigned SAPI is different from the original SAPI:

- LL-DATA.indication, LL-DATA.confirm and LL-UNITDATA.indication received on the old SAPI shall be ignored;
- LL-DATA.request and LL-UNITDATA.request shall be sent on the new SAPI; and
- if acknowledged peer-to-peer LLC operation is used both before and after the receipt of the SNSM-MODIFY.indication, then the NSAPI shall enter the recovery state, and all buffered N-PDUs (i.e. the ones whose complete reception has not been acknowledged and the ones that have not been transmitted yet) shall be transmitted starting from the oldest N-PDU.

If the SNSM-MODIFY indication signifies the creation of an NSAPI (i.e. the specified NSAPI does not exist), and:

- if unacknowledged peer-to-peer LLC operation is specified in the QoS profile, then the Send N-PDU number (unacknowledged) shall be set to 0; and
- if acknowledged peer-to-peer LLC operation is specified in the QoS profile, then the Send N-PDU number and the Receive N-PDU number variables shall be set to the values stated in the primitive.

### 5.1.2.24 SNSM-MODIFY.response

Response used by the SNDCP entity to inform the SM entity that the indicated NSAPI and QoS profile are now in use and the acknowledged peer-to-peer LLC operations for the appropriate SAPIs are established and/or released, if necessary.

### 5.1.2.25 SNSM-STATUS.request

This primitive is used by the SNDCP layer to inform the SM sub-layer that SNDCP cannot continue its operation due to errors at the LLC layer (as indicated with LL-RELEASE.indication) or at the SNDCP layer. The Cause parameter indicates the cause of the error.

### 5.1.2.26 SNSM-SEQUENCE indication

This primitive is used during an inter-SGSN routeing area update and applies only to NSAPIs using acknowledged peer-to-peer LLC operation. When the primitive is used in the MS, the Receive N-PDU number parameter indicates the Receive N-PDU number in the SGSN. When the primitive is used in the SGSN, the Receive N-PDU number parameter indicates the Receive N-PDU number in the MS. If a buffered N-PDU is confirmed by the Receive N-PDU number parameter to have been received by the peer SNDCP entity, the N-PDU shall be deleted from the buffer. In addition, the receipt of this primitive by the SNDCP entity resumes the transmission of SN-PDUs for the NSAPI, and all buffered N-PDUs (i.e. the ones whose complete reception has not been acknowledged and the ones that have not been transmitted yet), except the feedback N-PDUs, shall be transmitted starting from the oldest N-PDU. Before the transmission is resumed, any feedback N-PDUs shall be removed from the buffered N-PDUs. If feedback N-PDUs are removed, the SNDCP layer shall reassign the N-PDU numbers of the remaining N-PDUs, so that consecutive numbering is restored and transmission is started with the N-PDU number expected by the peer SNDCP entity. If acknowledged peer-to-peer LLC operation has not yet been established for the SAPI used by this NSAPI, the

transmission of the buffered N-PDUs shall begin only after the receipt of the LL-ESTABLISH.indication or LL-ESTABLISH.confirm primitive.

### 5.1.2.27 SNSM-SEQUENCE.response

This primitive is used during an inter-SGSN routeing area update and applies only to NSAPIs using acknowledged peer-to-peer LLC operation. The primitive is used by the SNDCP layer in the MS following receipt of an SNSM-SEQUENCE.indication, in order to return the Receive N-PDU number to the SGSN during an ongoing inter-SGSN routeing area update.

#### 5.1.2.28 SNSM-STOP-ASSIGN.indication

This primitive is used during an inter-SGSN routeing area update in the old SGSN by the SM entity to inform the SNDCP entity to stop assigning N-PDU numbers to N-PDUs received through the SN-DATA.request primitive. The primitive is sent before the Send N-PDU number and the Receive N-PDU number are transferred to the new SGSN.

### 5.2 Service functions

SNDCP shall perform the following functions (see figure 4):

- Mapping of SN-DATA primitives onto LL-DATA primitives.
- Mapping of SN-UNITDATA primitives onto LL-UNITDATA primitives.
- Multiplexing of N-PDUs from one or several network layer entities onto the appropriate LLC connection.
- Establishment, re-establishment and release of acknowledged peer-to-peer LLC operation.
- Supplementing the LLC layer in maintaining data integrity for acknowledged peer-to-peer LLC operation by buffering and retransmission of N-PDUs.
- Management of delivery sequence for each NSAPI, independently.
- Compression of redundant protocol control information (e.g. TCP/IP header) at the transmitting entity and decompression at the receiving entity. The compression method is specific to the particular network layer or transport layer protocols in use.
- Compression of redundant user data at the transmitting entity and decompression at the receiving entity. Data compression is performed independently for each SAPI, and may be performed independently for each PDP context. Compression parameters are negotiated between the MS and the SGSN.
- Segmentation and reassembly. The output of the compressor functions is segmented to the maximum length of LL-PDU. These procedures are independent of the particular network layer protocol in use.
- Negotiation of the XID parameters between peer SNDCP entities using XID exchange.

Figure 4 shows the transmission flow through SNDCP layer. The order of functions is the following:

- Protocol control information compression.
- User data compression.
- Segmentation of compressed information into SN-DATA or SN-UNITDATA PDUs.

The order of functions is vice versa in the reception flow:

- Reassembly of SN-PDUs to N-PDUs.
- User data decompression.
- Protocol control information decompression.

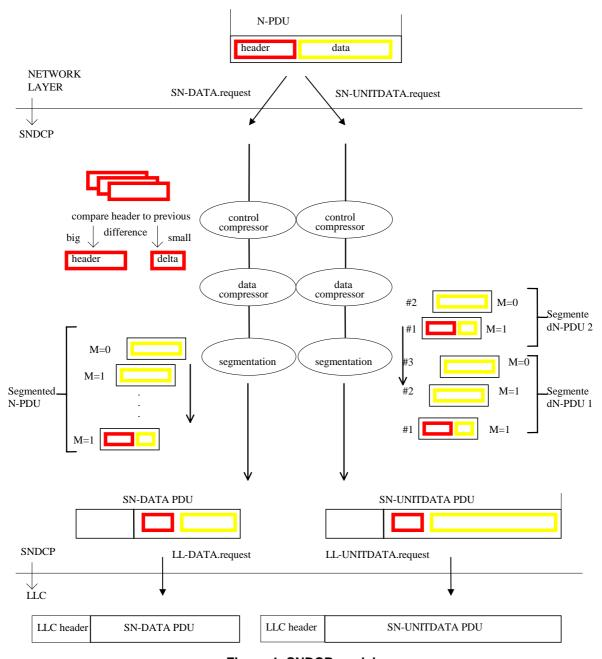


Figure 4: SNDCP model

The SNDCP layer expects the following services to be provided by the LLC layer. LLC layer functionality is defined in 3GPP TS 44.064 [6]:

- Acknowledged and unacknowledged data transfer.
- Point-to-point and point-to-multipoint data transfer.
- In-order delivery of SN-PDUs per SAPI (i.e. SN-PDUs using the same SAPI shall appear at the receiving end in the same order as transmitted). This is required only for acknowledged service.
- QoS profile-based transfer of SN-PDUs.
- Support for variable length SN-PDUs.
- Transfer of SNDCP XID parameters.

The SNDCP layer expects the following services to be provided by the SM sublayer. SM sublayer functionality is defined in 3GPP TS 24.008 [5a]:

- Activation and deactivation of PDP Contexts and informing the SNDCP layer when change in PDP context has happened.
- Carrying out Inter SGSN Routing Area Update and informing the SNDCP layer in the SGSN when the N-PDUs shall be tunnelled to the new SGSN.
- Notifying the SNDCP layer when there is need to change the QoS profile parameters of the PDP contexts.

### 6 Protocol functions

### 6.1 Multiplexing of N-PDUs

The NSAPI field shall be used for the identification of the specific PDP type and PDP address pair that is using the services provided by the SNDCP layer. The MS allocates NSAPIs dynamically at the PDP Context Activation. The NSAPI is delivered by the SM sub-layer to the SNDCP layer with the SNSM-ACTIVATE.indication primitive. The transmitting SNDCP entity shall insert the NSAPI value for each N-PDU. The peer SNDCP entity uses the NSAPI to identify the SNDCP user the N-PDU is targeted. Table 3 shows an example for the allocation of the NSAPIs.

Table 3: Example of the NSAPI allocation

PDP type	Allocated NSAPI	PDP address
IPv4	12	133.12.75.111 (4 octets)
IPv6	13	133.1211.123 (16 octets)

# 6.2 Establishment and release of acknowledged peer-to-peer LLC operation

The SNDCP layer shall be responsible for establishing, re-establishing and releasing the acknowledged peer-to-peer LLC operation.

Re-establishment and release of the acknowledged peer-to-peer LLC operation may also be initiated by the LLC layer. The conditions under which this may happen are described in 3GPP TS 44.064 [6].

Negotiation of SNDCP XID parameters may be carried out in conjunction with the establishment or re-establishment procedure. It is also possible to negotiate SNDCP XID parameters independently from the establishment or re-establishment procedure, by using the LL-XID primitives.

### 6.2.1 Establishment of acknowledged peer-to-peer LLC operation

#### 6.2.1.1 Establishment criteria

If acknowledged peer-to-peer LLC operation is required by an NSAPI (as indicated by the QoS profile) but is not yet established for the SAPI used by the NSAPI, then the SNDCP layer shall initiate the establishment procedure.

The SNDCP layer at the MS shall initiate the establishment, using the procedure in subclause 6.2.1.3, upon receipt of the SNSM-ACTIVATE.indication primitive.

The SNDCP layer at the SGSN shall initiate the establishment upon receipt of the SNSM-MODIFY.indication primitive.

### 6.2.1.2 Re-establishment of the acknowledged peer-to-peer LLC operation

The SNDCP layer may initiate re-establishment of the acknowledged peer-to-peer LLC operation for a SAPI under certain situations, for example when an error is detected by a V.42 bis data compression entity used for acknowledged data transfer.

The LLC layer may also initiate re-establishment of the acknowledged peer-to-peer LLC operation for a SAPI under situations described in 3GPP TS 44.064 [6]. The LLC layer informs the SNDCP layers of link re-establishment using the LL-ESTABLISH.indication primitive. This is shown in figure 5.

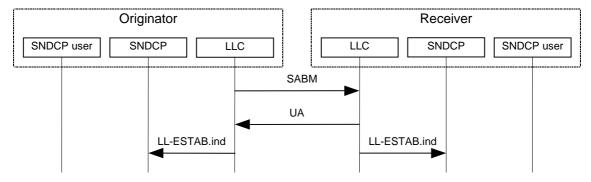


Figure 5: LLC-initiated re-establishment

### 6.2.1.3 Establishment procedure

The SNDCP layer shall initiate the establishment or re-establishment by sending an LL-ESTABLISH.request primitive to the relevant LLC SAP. SNDCP XID parameters may be included in an SNDCP XID block in the LL-ESTABLISH.request primitive. If no SNDCP XID parameter is to be included, an empty SNDCP XID block shall be included.

Following the sending of the LL-ESTABLISH.request primitive, the SNDCP layer shall suspend the transfer of LL-DATA and may continue the transfer of LL-UNITDATA primitives to the LLC SAP to which the LL-ESTABLISH.request is sent. Transfer of LL-DATA primitives shall be resumed when the establishment procedure has been successfully completed.

The establishment procedure ends through one of the following means:

- successful (receiving LL-ESTABLISH.confirm);
- failure (receiving LL-RELEASE.indication); or
- successful following collision resolution (receiving LL-ESTABLISH.indication and sending LL-ESTABLISH.response, see subclause 6.2.1.4).

Upon receipt of an LL-ESTABLISH.indication primitive, if an SNDCP XID block is present, the peer SNDCP entity shall respond with an LL-ESTABLISH.response primitive. SNDCP XID parameters may be included in an SNDCP XID block in the LL-ESTABLISH.response primitive. If no SNDCP XID parameter is to be included, an empty SNDCP XID block shall be included. If there is no SNDCP XID block in the LL-ESTABLISH.indication primitive, the peer SNDCP entity shall not respond with an LL-ESTABLISH.response primitive.

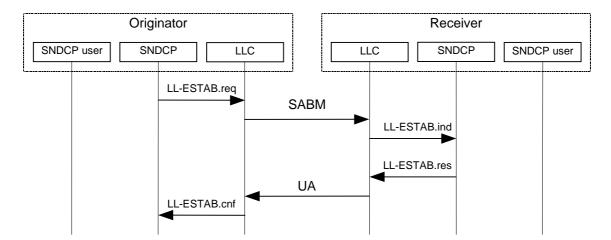


Figure 6: SNDCP-initiated establishment / re-establishment

### 6.2.1.4 Exceptional situations

If the originator of the establishment procedure receives an LL-RELEASE.indication with Cause "DM received", it shall inform the SM sub-layer using the SNSM-STATUS.request primitive with Cause "DM received". SM shall then deactivate all PDP contexts for that SAPI requiring acknowledged peer-to-peer LLC operation.

If the originator of the establishment procedure receives an LL-RELEASE.indication with Cause "invalid XID response" or an LL-STATUS.indication with Cause "invalid XID response", then it shall inform the SM sub-layer using the SNSM-STATUS.request primitive with Cause "invalid XID response". SM shall then deactivate all PDP contexts for that SAPI.

If the originator of the establishment procedure receives an LL-RELEASE.indication with Cause "no peer response" or an LL-STATUS.indication with Cause "no peer response", then it shall inform the SM sub-layer using the SNSM-STATUS.request primitive with Cause "no peer response", wait for an implementation-specific amount of time, and reinvoke the establishment procedure. Before the establishment procedure is re-invoked, N-PDUs arriving at the SNDCP layer for delivery to the LLC layer shall be buffered, if possible.

If the SNDCP layer receives an LL-RELEASE.indication with Cause "normal release", it shall buffer, if possible, all downlink N-PDUs for NSAPIs using the affected SAPI that requires acknowledged peer-to-peer LLC operation. Transfer of N-PDUs for NSAPIs that do not require acknowledged peer-to-peer LLC operation shall not be affected.

If the originator of the establishment procedure detects a collision (receiving an LL-ESTABLISH.indication primitive after sending an LL-ESTABLISH.request or LL-XID.request primitive, or receiving an LL-XID.indication primitive after sending an LL-XID.request primitive), it shall treat the LL-ESTABLISH.request or LL-XID.request primitive sent as not transmitted, and process the LL-ESTABLISH.indication or LL-XID.indication primitive received. If the LL-ESTABLISH.request or LL-XID.request contains one or more XID parameters, or one or more compression fields in an XID parameter, or one or more parameters in a compression field, that are not negotiated as part of the collision resolution, then negotiation of these XID parameters shall be performed at the earliest opportunity after conclusion of the collision resolution.

### 6.2.2 Release of acknowledged peer-to-peer LLC operation

### 6.2.2.1 Release criteria

If acknowledged peer-to-peer LLC operation is established for the SAPI used by a PDP context that is going to be deactivated or mapped to another SAPI, and if there is no other NSAPIs that require acknowledged peer-to-peer LLC operation using the original SAPI, then the SNDCP layer shall initiate the release procedure.

The SNDCP layer shall initiate the release, using the procedure described in subclause 6.2.2.2, upon receipt of the SNSM-DEACTIVATE.indication primitive.

The SNDCP layer at the SGSN shall also initiate the release upon receipt of the SNSM-MODIFY.indication primitive if an existing NSAPI is specified.

### 6.2.2.2 Release procedure

The SNDCP layer shall initiate the release by sending a LL-RELEASE.request primitive to the relevant LLC SAP. The Local parameter shall be set if the release is the result of receipt of the SNSM-DEACTIVATE.indication primitive, otherwise it shall not be set.

### 6.2.2.3 Release initiated by the LLC layer

The LLC layer may initiate release of the acknowledged peer-to-peer LLC operation for a SAPI under situations described in 3GPP TS 44.064 [6]. The LLC layer shall inform the SNDCP layers of the release of acknowledged peer-to-peer LLC operation using the LL-RELEASE.indication primitive. SNDCP shall process the LL-RELEASE.indication primitive as described in subclause 6.2.1.4.

### 6.3 N-PDU buffering

The N-PDUs shall be buffered in the SNDCP layer before they are compressed segmented and transmitted to the LLC layer. The reception of an SNSM-DEACTIVATE.indication shall trigger the deletion of the buffer for the related NSAPI.

For acknowledged data transfer, the SNDCP entity shall buffer an N-PDU until successful reception of all SN-PDUs carrying segments of the N-PDU have been confirmed. The confirmation is carried out using the LL-DATA.confirm primitive from the LLC layer or the SNSM-SEQUENCE.indication primitive from the SM layer. Buffered N-PDUs which have been completely received as indicated by the acknowledgements in an LL-DATA.confirm primitive shall be discarded. During the Inter-SGSN RA Update, buffered N-PDUs whose complete reception by the MS has been confirmed in the SNSM-SEQUENCE.indication primitive shall be discarded, as defined in 3GPP TS 29.060 [7] and 3GPP TS 23.060 [3].

For unacknowledged data transfer, the SNDCP shall delete an N-PDU immediately after it has been delivered to the LLC layer.

### 6.4 Management of delivery sequence

The SNDCP layer shall retain the delivery sequence of N-PDUs of each NSAPI between the peer entities. The delivery sequence of N-PDUs from different NSAPIs may be changed according to the QoS profiles.

## 6.5 Protocol control information compression

Protocol control information compression is an optional SNDCP feature except for Multimedia Broadcast/Multicast Service (MBMS) where the support of ROHC decompression is mandatory in the MS.

Negotiation of the supported algorithms and their parameters is carried out between MS and SGSN using the SNDCP XID parameters (see clause 8).

For MBMS, where no negotiation is possible, subclause 6.5.1does not apply. Compression parameters are preconfigured as defined in subclause 6.5.5.

# 6.5.1 Negotiation of multiple protocol control information compression types

Each SNDCP entity that supports protocol control information compression shall be able to negotiate one or several protocol control information compression entities with the compression field format shown in figure 7. The negotiation shall be carried out using the XID parameter negotiation specified in subclause 6.8. The initiating entity defines a set of requested compression entities, together with the algorithm and parameters for each compression entity. The set of entities and their algorithms and parameters shall be transmitted to the peer entity. The peer entity responds with the set of negotiated entities and their algorithms and parameters. The peer entity shall select the proposed parameter values or other appropriate values for the negotiated entities. If more than one protocol control information compression algorithm for a specific NSAPI is proposed during the XID negotiation then the receiving peer entity shall only choose one algorithm for that NSAPI.

### 6.5.1.1 Format of the protocol control information compression field

Bit	8	7	6	5	4	3	2	1
Octet 1	Р	Χ	Χ		Enti	ty nun	nber	
Octet 2	Х	Χ	Χ	P	Algorit	hm id	entifie	r
Octet 3	Length=n-3							
Octet 4	PCOMP1 PCC				PCO	MP2		
Octet x	High-order octet							
Octet n			Lo	w-orc	der oc	tet		

NOTE: The two octets x and x+1, if included, contain the "Applicable NAPIs" parameter (see subclause 7.1.3).

Figure 7: Protocol control information compression field format for SNDCP XID negotiation

### 6.5.1.1.1 Spare bit (X)

The X bit shall be set to 0 by the transmitting SNDCP entity and shall be ignored by the receiving SNDCP entity.

### 6.5.1.1.2 Propose bit (P)

The P bit shall be set to 1 if a new compression entity is being proposed, otherwise it shall be set to 0. If the P bit is set to 1, then all octets shall be included, otherwise octet 2 and octets 4 to x-1 shall not be included. If the P bit is set to 1, then only enough number of octets shall be included to contain the number of PCOMP values needed by the corresponding compression algorithm (e.g. PCOMP3 and PCOMP4 shall not be included if the number of PCOMP values needed by a compression algorithm is one or two). If an odd number of PCOMP values are used by a compression algorithm, then the last PCOMP value shall be set to 0 in the compression field by the transmitting SNDCP entity, and it shall be ignored by the receiving SNDCP entity.

### 6.5.1.1.3 Entity number

The entity number shall be used to identify a protocol control information compression entity on a SAPI. The entity number shall be assigned using the following rules:

- The entity number shall be an integer from 0 to 31.
- The entity number shall be assigned independently on each of the SAPIs.
- An entity number shall be in one of the three states: unassigned, selected, or assigned.
- When a new compression entity is to be proposed, an unassigned entity number shall become selected. If there is no unassigned entity number left, the compression entity shall not be proposed.
- A selected entity number shall become assigned if the corresponding proposed compression entity is created as a result of the XID negotiation, otherwise it shall become unassigned.
- An assigned entity number shall become unassigned when the corresponding compression entity is deleted as a result of an XID negotiation, or upon the receipt of the LL-RESET.indication primitive.
- In the case of a collision (see subclause 6.2.1.4) in which an entity number is currently selected:
  - If the selected entity number is included with the P bit set to 0 in the incoming SNDCP XID block, then it shall be assumed that the peer SNDCP entity agreed to the creation of the proposed entity but the response was lost. Therefore the selected entity number shall become assigned, any selected PCOMP and DCOMP values for the algorithm of the entity shall become assigned, and the compression entity shall be created, before the incoming SNDCP XID block is processed. After the incoming SNDCP XID block is processed, the compression entity shall be negotiated again if necessary, as defined in subclause 6.2.1.4.

- Otherwise (i.e. if the selected entity number is not included, or is included with the P bit set to 1 in the incoming SNDCP XID block), the selected entity number shall become unassigned, and any selected PCOMP and DCOMP values for the algorithm of the entity shall become unassigned, before the incoming SNDCP XID block, if any, is processed. Following the collision resolution procedure, the originally-proposed compression entity shall be proposed again (i.e. the originally-proposed compression entity shall not be considered created even if the originally-selected entity number is proposed in the incoming SNDCP XID block) by sending the appropriate primitive (LL-ESTABLISH.request or LL-XID.request). The originally-selected entity number, PCOMP and DCOMP values shall be used for the compression entity being re-proposed if they are unassigned, otherwise a new entity number, PCOMP or DCOMP value shall be selected.
- In the case of a collision in which an entity number is currently assigned:
  - If the peer SNDCP entity proposes a new compression entity with the same entity number, then it shall be assumed that the peer SNDCP entity negotiated the deletion of the entity but the response was lost, and the entity number is being reused. Therefore the original compression entity shall be deleted, the entity number shall become unassigned, PCOMP and DCOMP values shall be unassigned if necessary (see subclause 6.5.1.1.5), and then the proposed compression entity shall be responded to as usual.
  - Otherwise (i.e. if the assigned entity number is not included, or is included with the P bit set to 0 in the incoming SNDCP XID block), the usual rules regarding collision handling shall apply.
- In the case of a collision in which a PCOMP or DCOMP value is currently assigned to a compression algorithm:
  - If the peer SNDCP entity proposes a new compression entity with the same PCOMP or DCOMP assigned to a different algorithm, then it shall be assumed that the peer SNDCP entity negotiated the deletion of all entities using the algorithm to which the PCOMP or DCOMP value was assigned, but the response was lost, and the PCOMP or DCOMP value is being reused. Therefore, all compression entities using that algorithm shall be deleted, all corresponding entity numbers shall become unassigned, and all PCOMP or DCOMP values assigned to the algorithm shall become unassigned, and then the proposed compression entity shall be responded to as usual.
  - Otherwise (i.e. if the assigned PCOMP or DCOMP is not included, or is included and assigned to the same algorithm), the usual rules regarding collision handling shall apply.

#### 6.5.1.1.4 Algorithm identifier

Table 4 show the list of protocol control information compression algorithms supported by the SNDCP layer. When new compression algorithms are needed for SNDCP, table 4 shall be updated.

Table 4: List of protocol control information compression algorithms supported by SNDCP

Compression algorithm	Algorithm identifier (Range 0 to 31)				
RFC 1144	0				
RFC 2507	1				
ROHC	2				
-	Other values Reserved				

### 6.5.1.1.5 PCOMP

One or more PCOMP values shall be assigned dynamically to a compression algorithm, based on the negotiation of the XID parameters for protocol control information compression. Each of the assigned PCOMP values denotes one compressed frame type of that compression algorithm.

The assignment of the PCOMP values follows the following general rules:

- PCOMP shall be an integer from 0 to 15.
- PCOMP value 0 is reserved permanently for no compression.
- PCOMP shall be assigned independently on each of the SAPIs.

- An assigned PCOMP value applies to all NSAPIs mapped to the same SAPI.
- PCOMP values shall be assigned to compression algorithms, not to compression entities (i.e. the same PCOMP value(s) shall be used by different compression entities on the same SAPI using the same compression algorithm).
- A PCOMP value shall be in one of the three states: unassigned, selected, or assigned.
- When a new compression entity is to be proposed, and if PCOMP values have not yet been assigned to the corresponding compression algorithm, then the appropriate number of unassigned PCOMP values shall be selected. If there is not enough unassigned PCOMP values left, the compression entity shall not be proposed.
- A selected PCOMP value shall become assigned if the corresponding proposed compression entity is created as a result of the XID negotiation, otherwise it shall become unassigned.
- An assigned PCOMP value shall become unassigned when the corresponding compression algorithm is no longer in use by any compression entity, or upon the receipt of the LL-RESET.indication primitive.
- In the case of a collision (see subclause 6.2.1.4), the handling of PCOMP values shall be in accordance with subclause 6.5.1.1.3.

While transferring data, the compressed frame type for an N-PDU is conveyed in the PCOMP field of the SNDCP header of the first SN-PDU belonging to the N-PDU. Any successfully negotiated algorithm may be used for compression of an N-PDU.

### 6.5.1.2 Resetting compression entities following SNDCP XID negotiation

The LL-Establish primitives shall be used for the negotiation of protocol control information compression if:

- one or more parameters, excluding the applicable NSAPIs, of existing compression entities used with acknowledged peer-to-peer LLC operation are changed by the originator of the negotiation; or
- one or more NSAPIs are removed, by the originator of the negotiation, from existing compression entities used with acknowledged peer-to-peer LLC operation, except when all NSAPIs using the compression entity are removed, or when LLC is already in ADM.

Otherwise, either the LL-Establish primitives or the LL-XID primitives may be used.

If the LL-XID primitives are used for XID negotiation, then in addition to restrictions specified elsewhere in the present document, the following parameters of the protocol control information compression entities are non-negotiable by the responding SNDCP entity:

- any parameter of existing compression entities used with acknowledged peer-to-peer LLC operation.

If one or more parameters, other than the applicable NSAPIs, of a compression entity used with unacknowledged peer-to-peer LLC operation are changed, the compression entity shall be reset locally upon completion of the SNDCP XID negotiation.

### 6.5.1.3 Parameters for compression entities

On negotiating a compression entity, not all the parameters of the entity have to be specified. If a parameter is to be included, all the preceding parameters shall also be specified, and the length field shall be set to the sum of the lengths of all the parameters specified. If any of the parameters is not specified, the rules in subclause 6.8.2 shall apply.

### 6.5.2 TCP/IP header compression (RFC1144)

The protocol control information compression method is specific for each network layer protocol type. TCP/IP (IPv4) header compression is specified in RFC 1144 [9].

### 6.5.2.1 Parameters

Table 5 contains the parameters defined for a compression entity using TCP/IP header compression. They may be negotiated during SNDCP XID negotiation.

Table 5: RFC 1144 TCP/IP header compression parameters

			Parameters					
Algorithm Name	Algorithm Identifier	Length	Parameter Name	Format	Range	Sense of Negotiation	Default Value	
RFC 1144	0	0, 2 or 3 if P bit is 0,	Applicable NSAPIs	bbbbbbbb bbb00000	0, 32, 64, , 65504	down (each bit separately)	0	
		1, 3 or 4 if P bit is 1.	S <sub>0</sub> - 1	bbbbbbbb	0 through 255	down	15	

### 6.5.2.1.1 Applicable NSAPIs

See subclause 7.1.3.

### 6.5.2.1.2 $S_0$

The number of state slots, as defined in [9]. The  $S_0$  range is 1 through 256, with 16 as default value.

### 6.5.2.2 Assignment of PCOMP values

The underlying service shall be able to distinguish the three types of compressed N-PDUs (i.e. Type IP, Uncompressed TCP, and Compressed TCP), as defined in RFC 1144 [9]. These three N-PDU types are differentiated by using different PCOMP values.

Two PCOMP values shall be assigned to the TCP/IP header compression algorithm. PCOMP1 shall contain the PCOMP value for the frame type "Uncompressed TCP", and PCOMP2 shall contain the PCOMP value for the frame type "Compressed TCP".

The PCOMP value of 0 shall be used for the frame type "Type IP".

### 6.5.2.3 Error Recovery

When TCP/IP header compression is used with unacknowledged peer-to-peer LLC operation, the decompression entity shall be notified in case an N-PDU is dropped, so that error recovery procedure (see RFC 1144 [9]) can be invoked.

### 6.5.3 TCP/IP and UDP/IP header compression (RFC 2507)

Detailed operation of the RFC 2507 header compression for IPv4 and IPv6 is described in clause 3 of the IETF specification RFC 2507 [10].

### 6.5.3.1 Parameters

Table 6 contains the parameters defined for a compression entity using RFC2507 header compression. They may be negotiated during SNDCP XID negotiation.

Table 6: RFC 2507 TCP/IP and UDP/IP header compression parameters

					Parameters		
Algorithm Name	Algorithm Identifier	Length	Parameter Name	Format	Range	Sense of Negotiation	Default Value
RFC 2507	1	0, 2, 4, 5, 6, 7 or 9 if	Applicable NSAPIs	bbbbbbbb bbb00000	0, 32, 64, , 65504	down (each bit separately)	0
		P bit is 0, 3, 5, 7, 8,	F_MAX_PE RIOD	bbbbbbbb bbbbbbb	1-65535	down	256
		9, 10 or 12 if P bit is 1.	F_MAX_TIM E	bbbbbbbb	1-255	down	5
			MAX_HEAD ER	bbbbbbbb	60-255	down	168
			TCP_SPAC E	bbbbbbbb	3-255	down	15
			NON_TCP_ SPACE	bbbbbbbb bbbbbbb	3-65535	down	15

The explanation of the individual parameters can be found in the clause 14 of the IETF specification RFC 2507 [10].

### 6.5.3.1.1 Applicable NSAPIs

See subclause 7.1.3.

### 6.5.3.2 Assignment of PCOMP values for RFC2507

The following PCOMP values shall be assigned to the RFC 2507 header compression. The PCOMP value 0 shall be used for regular IPv4 and IPv6 packets.

Table 7: PCOMP values assigned to RFC 2507 header compression algorithm

PID value	Packet type
PCOMP1	Full header
PCOMP2	Compressed TCP
PCOMP3	Compressed TCP non-delta
PCOMP4	Compressed non-TCP
PCOMP5	Context state

### 6.5.3.3 Error Recovery

The mechanisms related to error recovery and packet reordering are described in clauses 10 and 11 of the RFC 2507[10].

### 6.5.4 Robust Header Compression (ROHC)

Robust Header Compression (ROHC) is a framework for header compression, on top of which compression schemes can be defined for the compression of various protocol headers. Both the SNDCP ROHC negotiation mechanisms and the SN-PDU ROHC identifiers are generally defined for the ROHC framework, and therefore capable of handling both existing and future ROHC compression protocols (profiles). RFC 3095 [12] defines the ROHC framework, as well as the compression schemes and profiles for RTP/UDP/IP, UDP/IP, ESP/IP and uncompressed.

### 6.5.4.1 Parameters

Table 10 contains the parameters defined for a compression entity using ROHC. They may be negotiated during SNDCP XID negotiation.

Table 10: Robust Header Compression (ROHC) parameters

			Parameters							
Algorithm Name	Algorithm Identifier	Length	Parameter Name	Format	Range	Sense of Negotiation	Default Value			
ROHC	2	0, 2, 4, 6, 8, 8+n*2 if P bit is 0,	Applicable NSAPIs	bbbbbbbb bbb00000	0, 32, 64, , 65504	down (each bit separately)	0			
		1, 3, 5, 7, 9, 9+n*2 if P	MAX_CID	00bbbbbb bbbbbbbb	0-16383	down	15			
		bit is 1. (where n is	MAX_HEADER	00000000 bbbbbbb	60-255	down	168			
		the number of profiles,	PROFILE 1	bbbbbbbb bbbbbbb	0-65535	(see 6.5.4.1.5)	0			
		the max. number of	PROFILE 2	bbbbbbbb bbbbbbb	0-65535	(see 6.5.4.1.5)	0			
		profiles is 16)	•••							
			PROFILE 16	bbbbbbbb bbbbbbb	0-65535	(see 6.5.4.1.5)	0			
NOTE: ROHC parameter MRRU is not negotiated and shall be set to 0, i.e. ROHC segmentation shall not be used.										

### 6.5.4.1.1 Applicable NSAPIs

See subclause 7.1.3.

### 6.5.4.1.2 MAX\_CID

The MAX\_CID parameter indicates the maximum context ID number the compressor is allowed to use. A MAX\_CID value of N means CID values of 0 through N are valid. Thus, the number of contexts allowed is N+1, e.g. MAX\_CID of 15 means 16 contexts are allowed.

### 6.5.4.1.3 MAX HEADER

The MAX\_HEADER parameter indicates the maximum number of octets of the protocol control information that may be compressed.

NOTE:

The MAX\_HEADER parameter is neither defined nor used by RTP/UDP/IP, UDP/IP, ESP/IP and uncompressed profiles as defined in RFC 3095 [12]. For those profiles, this parameter is not used by SNDCP when performing Robust Header Compression (ROHC).

### 6.5.4.1.4 (Void)

### 6.5.4.1.5 PROFILE

The PROFILE parameter indicates the profile identifier. A list of up to 16 PROFILEs, indicating which ROHC profiles [14] are supported may be included. The negotiated list which is used for compression consists of the list of profiles supported by both peer entities, reduced to include at most ONE profile identifier with the same 8-bit LSB part. If both peer entities support more than one profile with the same 8-bit LSB part in its profile identifier, the set of these profiles shall be reduced to the profile with the highest MSB-value in its profile identifier.

Note:

The reason for this is that the 8-bit MSB part of the profile identifier indicates the "variant" of the profile, and since only the 8-bit LSB part is sent in compressed headers, the set of available profiles must not include two profiles with the same 8-bit LSB part of the profile identifier.

### 6.5.4.2 Assignment of PCOMP values for ROHC

As opposed to other header compression schemes, the whole ROHC framework has only one packet type that has to be identified by the PDU format, and this packet type can be used by any ROHC compression profile. However, ROHC has two different context identification (CID) sizes. To avoid having to negotiate and potentially re-negotiate CID size, the mechanism from ROHC-over-PPP [13] is adopted in SNDCP, i.e. as shown in table 9, two packet types are defined for ROHC, one for small and one for large CIDs.

This implies that all CIDs within one ROHC packet shall be of the same size as indicated by the PID value, either small or large. In particular, embedded feedback shall have a CID of the same size as indicated by the PID value. For piggybacking feedback, a compressor must be able to control the feedback CID size used by the associated decompressor, ensure that all CIDs are of the same size, and indicate this size with the appropriate PID value. To make CID interpretation unambiguous when ROHC segmentation is used, all packets that contribute to a segment shall be sent with the same PID value, either PCOMP1 or PCOMP2, which then also applies to the CID size in the reconstructed unit. A unit reconstructed out of packets with PID values that differ shall be discarded.

Table 9: PCOMP values assigned to Robust Header Compression (ROHC)

PID value	Packet type
PCOMP1	ROHC small-CIDs
PCOMP2	ROHC large-CIDs

### 6.5.4.3 Error Recovery and other feedback

ROHC has built-in robustness mechanisms to avoid error events, as well as error recovery mechanisms using decompressor to compressor feedback. Such ROHC feedback is carried according to alternative 6) in section 5.2.1 of RFC 3095 [12].

# 6.5.5 Pre-defined Protocol control information ROHC compression types for MBMS

An SGSN supporting compression for MBMS shall not negotiate compression information with the MSes. An MS which is capable of MBMS shall support pre-defined compression types and associated configuration information.

An SNDCP entity performing Robust Header Compression (ROHC) for MBMS data traffic shall use the following parameter values:

- Only Unidirectional mode (U-mode) as defined in RFC 3095 [12] shall be used.
- Only profiles for RTP/UDP/IP, UDP/IP and uncompressed as specified in RFC 3095 [12] shall be used.
- Applicable NSAPI = 1.
- MAX\_CID set to 511 (i.e. 512 contexts are allowed). The MS shall handle CIDs in the value range of 0 to 511 as used by the SGSN. However, the maximum number of ROHC decompressor contexts the MS simultaneously supports is implementation specific.

The SNDCP PCOMP values assigned to ROHC for MBMS are preconfigured to PCOMP = 0 which indicates that header compression is not used, PCOMP = 1: ROHC small-CIDs, and PCOMP = 2: ROHC large-CIDs.

MAX\_CID, and PCOMP parameters are described in subclauses 6.5.4.1.2 and 6.5.4.2, respectively.

If decompression fails, e.g. due to a cell change, the MS shall reconfigure and re-initialise the SNDCP entity, reusing the static part of the header decompressor context previously used. Also, after receiving an IR-DYN or IR packet (see RFC 3095 [12]), the MS shall re-initialise header decompression-

The compressor entity in the SGSN shall periodically transit to lower compression states in order for the decompressor entities in the MSes to synchronise with the compressor. For further details about this mechanism, please refer to RFC 3095 [12].

### 6.6 Data compression

Data compression is an optional SNDCP feature. Data compression applies to both SN-DATA and SN-UNITDATA primitives.

Data compression, if used, shall be performed on the entire N-PDU, including the possibly compressed protocol control information.

Figure 8 shows an example how the SNDCP functions may be used. Several NSAPIs may use a common data compression entity, i.e. the same compression algorithm and the same dictionary. Separate data compression entities shall be used for acknowledged (SN-DATA) and unacknowledged (SN-UNITDATA) data transfer. Several NSAPIs may be associated with one SAPI, i.e. they may use the same QoS profile.

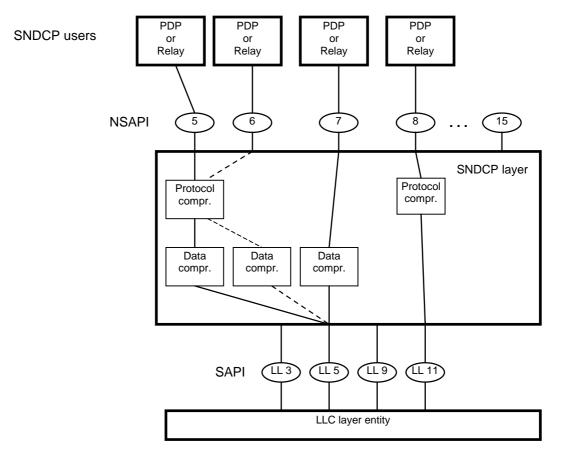


Figure 8: An example for the usage of NSAPIs, SNDCP functions, and SAPIs

### 6.6.1 Negotiation of multiple data compression types

Each SNDCP entity that supports data compression shall be able to negotiate one or several data compression entities with the compression field format shown in figure 9. The negotiation shall be carried out using the XID parameter negotiation specified in subclause 6.8. The initiating entity defines a set of requested compression entities, together with the algorithm and parameters for each compression entity. The set of entities and their algorithms and parameters shall be transmitted to the peer entity. The peer entity responds with the set of negotiated entities and their algorithms and parameters. The peer entity shall select the proposed parameter values or other appropriate values for the negotiated entities. If more than one data compression algorithm for a specific NSAPI is proposed during the XID negotiation then the receiving peer entity shall only choose one algorithm for that NSAPI.

### 6.6.1.1 Format of the data compression field

Bit	8	7	6	5	4	3	2	1
Octet 1	Р	Χ	Χ	Entity number				
Octet 2	Х	Χ	Χ	Algorithm identifier			r	
Octet 3	Length=n-3							
Octet 4	DCOMP1					DCOMP2		
Octet x	High-order octet							
Octet n	Low-order octet							

NOTE: The two octets x and x+1, if included, contain the "Applicable NAPIs" parameter (see subclause 7.1.3).

Figure 9: Data compression field format for SNDCP XID negotiation

### 6.6.1.1.1 Spare bit (X)

The X bit shall be set to 0 by the transmitting SNDCP entity and shall be ignored by the receiving SNDCP entity.

### 6.6.1.1.2 Propose bit (P)

The P bit shall be set to 1 if a new compression entity is being proposed, otherwise it shall be set to 0. If the P bit is set to 1, then all octets shall be included, otherwise octet 2 and octets 4 to x-1 shall not be included. If the P bit is set to 1, then only enough number of octets shall be included to contain the number of DCOMP values needed by the corresponding compression algorithm (e.g. DCOMP3 and DCOMP4 shall not be included if the number of DCOMP values needed by a compression algorithm is one or two). If an odd number of DCOMP values are used by a compression algorithm, then the last DCOMP value shall be set to 0 in the compression field by the transmitting SNDCP entity, and it shall be ignored by the receiving SNDCP entity.

### 6.6.1.1.3 Entity number

The entity number shall be used to identify a data compression entity on a SAPI. See subclause 6.5.1.1.3 for the rules for assigning entity numbers. The assignment of entity numbers for protocol control information compression entities and data compression entities shall be independent.

### 6.6.1.1.4 Algorithm identifier

Table 6a shows the list of data compression algorithms supported by the SNDCP layer. When new compression algorithms are needed for SNDCP, table 6a shall be updated.

Table 6a: List of data compression algorithms supported by SNDCP

Data compression algorithm	Algorithm identifier (Range 0-31)
V.42 bis	0
V.44	1
-	Other values Reserved

### 6.6.1.1.5 DCOMP

One or more DCOMP values shall be assigned dynamically to a compression algorithm, based on the negotiation of the XID parameters for data compression. Each of the assigned DCOMP values denotes one compressed frame type of that compression algorithm.

The assignment of the DCOMP values shall follow the rules for the assignment of PCOMP values in subclause 6.5.1.1.5.

While transferring data, the compressed frame type for an N-PDU is conveyed in the DCOMP field of the SNDCP header of the first SN-PDU belonging to the N-PDU. Any successfully negotiated algorithm may be used for compression of an N-PDU.

### 6.6.1.2 Resetting compression entities following SNDCP XID negotiation

The LL-Establish primitives shall be used for the negotiation of data compression if:

- one or more parameters, excluding the applicable NSAPIs, of existing compression entities used with acknowledged peer-to-peer LLC operation are changed by the originator of the negotiation; or
- one or more NSAPIs are removed, by the originator of the negotiation, from existing compression entities used with acknowledged peer-to-peer LLC operation, except when all NSAPIs using the compression entity are removed, or when LLC is already in ADM.

Otherwise, either the LL-Establish primitives or the LL-XID primitives may be used.

If the LL-XID primitives are used for XID negotiation, then in addition to restrictions specified elsewhere in the present document, the following parameters of the data compression entities are non-negotiable by the responding SNDCP entity:

- any parameter of existing compression entities used with acknowledged peer-to-peer LLC operation.

If one or more parameters, other than the applicable NSAPIs, of a compression entity used with unacknowledged peer-to-peer LLC operation are changed, the compression entity shall be reset locally upon completion of the SNDCP XID negotiation.

### 6.6.1.3 Parameters for compression entities

On negotiating a compression entity, not all the parameters of the entity have to be specified. If a parameter is to be included, all the preceding parameters shall also be specified, and the length field shall be set to the sum of the lengths of all the parameters specified. If any of the parameters is not specified, the rules in subclause 6.8.2 shall apply.

### 6.6.2 Management of V.42 bis data compression

ITU-T Recommendation V.42 bis [8] data compression may be used with SN-DATA primitives and SN-UNITDATA primitives.

### 6.6.2.1 Parameters

Table 7a contains the parameters defined for a compression entity using ITU-T Recommendation V.42 bis data compression. They may be negotiated during SNDCP XID negotiation.

Table 7a: V.42 bis data compression parameters

			Parameters					
Algorithm Name	Algorithm Identifier	Length	Parameter Name	Format	Range	Sense of Negotiation	Default Value	
V.42 bis	0	0, 2, 3, 5, or 6 if P bit	Applicable NSAPIs	bbbbbbbb bbb00000	0, 32, 64, , 65504	down (each bit separately)	0	
		is 0, 1, 3, 4, 6, or 7 if P bit	P <sub>0</sub>	000000bb	0 through	down (each direction separately)	3	
		is 1.	P <sub>1</sub>	bbbbbbbb bbbbbbb	512 through 65535	down	2048	
			P <sub>2</sub>	bbbbbbbb	6 through 250	down	20	

### 6.6.2.1.1 Applicable NSAPIs

See subclause 7.1.3.

### 6.6.2.1.2 $P_0$

Two bits are used to indicate the usage of compression, one bit for each direction.

- 00 compress neither direction.
- 01 compress MS-to-SGSN direction only.
- 10 compress SGSN-to-MS direction only.
- 11 compress both directions.

### 6.6.2.1.3 P<sub>1</sub>

Maximum number of codewords in the compressor dictionary (see [8]).

#### 6.6.2.1.4 P<sub>2</sub>

Maximum number of characters in an uncompressed data string that is accepted to be encoded.

### 6.6.2.2 Assignment of DCOMP values

One DCOMP value shall be assigned (as DCOMP1) to the V.42 bis data compression algorithm.

### 6.6.2.3 Operation of V.42 bis data compression

When V.42 bis is used with SN-DATA primitives, the data in the compression entity shall be flushed (using the C-FLUSH primitive defined in [8]) and added to the compressed N-PDU before the compressed N-PDU is sent.

When V.42 bis is used with SN-UNITDATA primitives, the compression entity shall be reset (using the C-INIT primitive defined in [8]) before an N-PDU is compressed or decompressed. After compression, the data in the compression entity shall be flushed (using the C-FLUSH primitive defined in [8]) and added to the compressed N-PDU before the compressed N-PDU is sent. The LLC protocol shall operate in the protected mode of operation.

When V.42 bis is used with SN-DATA primitives and an error is detected by the decoder, the SNDCP entity shall use LL-ESTABLISH.request primitive to reset the acknowledged peer-to-peer LLC operation for the SAPI used.

### 6.6.3 Management of V.44 data compression

ITU-T Recommendation V.44 data compression, as described in [11], may be used with SN-DATA primitives and SN-UNITDATA primitives. Annex B of ITU-T Recommendation V.44 describes two methods of implementation and operation of V.44 in packet networks: Packet Method and Multi-Packet Method. Multi-Packet Method is a superset of Packet Method and an MS or SGSN that supports Multi-Packet Method must also support Packet Method.

### 6.6.3.1 Parameters

Table 7c contains the parameters defined for a compression entity using V.44 data compression. They may be negotiated during SNDCP XID negotiation. During V.44 data compression negotiation, unless both the MS and SGSN support Multi-Packet Method, Packet Method is used. Parameter  $C_0$  indicates support of Packet Method (10000000) or both methods (11000000).

NOTE 1: V.44 data compression negotiation is not required. If V.44 is selected and no compression parameters are specified, then Packet Method with defaults as defined in subclauses 6.6.3.1.4 and 6.6.3.1.5 and in [11] annex B, clause B.1.2, is used.

Table 7c: V.44 data compression parameters

			Parameters						
Algorithm Name	Algorithm Identifier	Length	Parameter Name	Format	Range	Sense of Negotiation	Default Value		
V.44	1	0, 2, 3, 4, 6, 8, 10, or 12 if P bit is 0, 1, 3, 4, 5, 7, 9, 11, or 13 if P bit is 1	Applicable NSAPIs	bbbbbbbb bbb00000	0, 32, 64, , 65504	down (each bit separately)	0		
			C <sub>0</sub>	bb000000	10000000 or 11000000	11000000 down to 10000000	10000000		
			P <sub>0</sub>	000000bb	0 through 3	down (each direction separately)	3		
			P <sub>1T</sub>	bbbbbbbb bbbbbbb	256 through 65535	down	Refer to subclause 6.6.3.1.4		
			P <sub>1R</sub>	bbbbbbbb bbbbbbb	256 through 65535	down	Refer to subclause 6.6.3.1.5		
			P <sub>3T</sub>	bbbbbbbb bbbbbbb	≥ (2 x P <sub>1T</sub> )	down	3 x P <sub>1T</sub>		
			P <sub>3R</sub>	bbbbbbbb bbbbbbb	≥ (2 x P <sub>1R</sub> )	down	3 x P <sub>1R</sub>		

NOTE 2: V.44 parameters  $P_{2T}$  and  $P_{2R}$  are set to 255 and not negotiated in packet networks.

### 6.6.3.1.1 Applicable NSAPIs

See subclause 7.1.3.

### 6.6.3.1.2 C<sub>0</sub>

Two bits are used to indicate the V.44 method of operation supported (refer to [11] Annex B).

- 10 Packet Method supported.
- 11 Packet Method and Multi-Packet Method supported.

If parameter  $C_0$  is not specified then Packet Method is selected with its default parameter values (refer to subclauses 6.6.3.1.4 and 6.6.3.1.5 and in [11] annex B, clause B.1.2).

### 6.6.3.1.3 P<sub>0</sub>

Two bits are used to indicate the usage of compression, one bit for each direction.

- 00 compress neither direction.
- 01 compress MS-to-SGSN direction only.
- 10 compress SGSN-to-MS direction only.
- 11 compress both directions.

### 6.6.3.1.4 P<sub>1T</sub>

Maximum number of codewords for the transmit direction (i.e. in the encoder dictionary). Refer to ITU-T Recommendation V.44 [11].

The Packet Method default is 1 600 codewords.

The Multi-Packet Method default is 2 048 codewords.

NOTE: Both defaults above are different from the defaults specified in ITU-T Recommendation V.44 [11] annex B. This is partially due to the fact that data compression in SNDCP includes the control header as well as the information field.

## 6.6.3.1.5 P<sub>1R</sub>

Maximum number of codewords for the receive direction (i.e. in the decoder dictionary). Refer to [11].

The Packet Method default is 1 600 codewords.

The Multi-Packet Method default is 2 048 codewords.

NOTE: Both defaults above are different from the defaults specified in ITU-T Recommendation V.44 [11] annex B. This is partially due to the fact that data compression in SNDCP includes the control header as well as the information field.

### 6.6.3.1.6 P<sub>3T</sub>

Number of characters in the history for the transmit direction. Refer to [11].

This parameter is not used in Packet Method.

## 6.6.3.1.7 $P_{3R}$

Number of characters in the history for the receive direction. Refer to [11].

This parameter is not used in Packet Method.

### 6.6.3.2 Assignment of DCOMP values

The underlying service shall be able to distinguish three types of N-PDUs processed by V.44 data compression (i.e. not V.44 compressed, V.44 Packet Method compressed, and V.44 Multi-Packet Method compressed). These three V.44 processed N-PDU types are differentiated by using different DCOMP values.

Two DCOMP values shall be assigned to the V.44 compression algorithm, the smaller one of which for Packet Method compressed, and the larger one for Multi-Packet Method compressed.

The DCOMP value of 0 shall be used for SN-PDUs belonging to N-PDUs that expanded during V.44 compression and are sent in their original form (i.e. not V.44 compressed).

### 6.6.3.3 Operation of V.44 data compression

V.44 data compression has two possible methods of operation in SNDCP, Packet Method and Multi-Packet Method.

#### 6.6.3.3.1 Packet Method

Refer to [11] annex B, clause B.1, for a general description of the operation of V.44 packet method.

When V.44 Packet Method is used with SN-DATA primitives:

- the data in the compression entity shall be flushed (using the C-FLUSH primitive defined in [11]) after the last character of an N-PDU is passed to the encoder.
- If the length of the N-PDU after compression is greater or equal to the length of the original N-PDU, the original N-PDU is sent and the DCOMP field in the SN-PDU header of the first segment of the N-PDU is set to 0, not V.44 compressed.
- In between processing of N-PDU, the dictionary shall be re-initialised as defined in [11].
- If an error is detected by the decoder, the SNDCP entity shall use LL-ESTABLISH.request primitive to reset the acknowledged peer-to-peer LLC operation for the SAPI used.

When V.44 Packet Method is used with SN-UNITDATA primitives:

- the data in the compression entity shall be flushed (using the C-FLUSH primitive defined in [11]) after the last character of an N-PDU is passed to the encoder.
- If the length of the N-PDU after compression is greater or equal to the length of the original N-PDU, the original N-PDU is sent and the DCOMP field in the SN-PDU header of the first segment of the N-PDU is set to 0, not V.44 compressed.
- After an N-PDU is sent, the dictionary shall be re-initialised as defined in [11].
- The LLC protocol shall operate in the protected mode of operation.

#### 6.6.3.3.2 Multi-Packet Method

Refer to [11] annex B, clause B.2, for a general description of the operation of V.44 multi-packet method.

When V.44 Multi-Packet Method is used with SN-DATA primitive:

- the data in the compression entity shall be flushed (using the C-FLUSH primitive defined in [11]) after the last character of an N-PDU is passed to the encoder.
- If the length of the N-PDU after compression is greater than the length of the original N-PDU, the original N-PDU is sent and the DCOMP field in the SN-PDU header of the first segment of the N-PDU is set to 0, not V.44 compressed.
- In the case above of not V.44 compressed where the original N-PDU is sent, after the N-PDU is sent the encoder dictionary shall be re-initialised as defined in [11]. The peer entity, upon receipt of an N-PDU with the DCOMP field set to 0, not V.44 compressed, shall re-initialise its decoder dictionary.
- If an error is detected by the decoder, the SNDCP entity shall use LL-ESTABLISH.request primitive to reset the acknowledged peer-to-peer LLC operation for the SAPI used.

When V.44 Multi-Packet Method is used with SN-UNITDATA primitives:

- the data in the compression entity shall be flushed (using the C-FLUSH primitive defined in [11]) after the last character of an N-PDU is passed to the encoder.
- After an N-PDU is sent the dictionary shall be re-initialised as defined in [11].
- If the length of the N-PDU after compression is greater or equal to the length of the original N-PDU, the original N-PDU is sent and the DCOMP field in the SN-PDU header of the first segment of the N-PDU is set to 0, not V.44 compressed.
- The LLC protocol shall operate in the protected mode of operation.

## 6.7 Segmentation and reassembly

Segmentation shall be performed by the SNDCP entity to ensure that any SN-PDU transmitted is no longer than N201 (see 3GPP TS 44.064 [6]). The receiving SNDCP entity shall reassemble the segments back to the original (possibly compressed) N-PDU.

The segmentation and reassembly procedures are different for acknowledged and unacknowledged mode of operation.

## 6.7.1 General

## 6.7.1.1 Segmentation

A (possibly compressed) N-PDU shall be segmented into one or more SN-PDUs. The length of each SN-PDU shall not be greater than N201-I (for acknowledged mode) or N201-U (for unacknowledged mode).

The F bit in the SNDCP header shall be set to 1 for the first segment, and 0 for all subsequent segments.

For unacknowledged peer-to-peer LLC operation, DCOMP and PCOMP shall be included in the header when the F bit is set to 1, and shall not be included when the F bit is set to 0.

For acknowledged peer-to-peer LLC operation, DCOMP, PCOMP and N-PDU number shall be included in the header when the F bit is set to 1, and shall not be included when the F bit is set to 0.

If an SN-PDU is received with the F bit set to 1 when a non-first segment is expected, and if DCOMP, PCOMP and (in the acknowledged mode) the N-PDU number all remain unchanged comparing to the first segment, then the SN-PDU shall be processed as normal.

The M bit in the SNDCP header shall be set to 0 for the last segment, and 1 for all previous segments.

If only one SN-PDU is generated for an N-PDU, the F bit shall be set to 1 and the M bit set to 0.

## 6.7.1.2 Reassembly

During reassembly, DCOMP and PCOMP for an N-PDU shall be retrieved from the first segment (F bit set to 1). For acknowledged peer-to-peer LLC operation, the N-PDU number shall also be retrieved from the first segment.

The receiving SNDCP entity shall be in one of the following three receiving states:

- the Receive First Segment state, in which the SNDCP entity shall expect the F bit set to 1 in the next received SN-PDU;
- the Receive Subsequent Segment state, in which the SNDCP entity shall expect the F bit set to 0 in the next received SN-PDU; or
- the Discard state, in which the SNDCP entity shall discard any SN-PDU received.

The Receive First Segment state shall be entered:

- upon receipt of an SNSM-ACTIVATE.indication;
- upon receipt of an SNSM-MODIFY.indication which indicates a change in SAPI or a change in peer-to-peer LLC operation mode;
- upon receipt of an LL-ESTABLISH.indication or an LL-ESTABLISH.confirm; or
- when the M bit is set to 0 in the received SN-PDU, except for situations specified in subclause 6.7.4.

The Receive Subsequent Segment state shall be entered:

- when the M bit is set to 1 in the received SN-PDU, except for situations specified in subclause 6.7.4.

## 6.7.2 Segmentation and reassembly in acknowledged mode

Segmentation and reassembly in acknowledged mode shall follow the general procedures stated in subclause 6.7.1.

## 6.7.3 Segmentation and reassembly in unacknowledged mode

In addition to the general procedure in subclause 6.7.1, a segment number shall be used due to the unreliable nature of the unacknowledged mode.

The Segment number is a sequence number assigned to each SN-UNITDATA PDU. The sequence number shall be set to 0 in the first SN-UNITDATA PDU of an N-PDU, and incremented by 1 for each subsequent SN-UNITDATA PDU. Modulo 16 operation is applied.

The received segments belonging to the same N-PDU shall be re-ordered, if possible. If a timer (implementation dependent) elapses before all segments are received, the segments shall be discarded. Reassembly operation described in subclauses 6.7.1 and 6.7.4 shall be performed after re-ordering.

## 6.7.4 Exception situations

## 6.7.4.1 Receive First Segment state

If an SN-UNITDATA PDU is received with the F bit set to 0, the SN-UNITDATA PDU shall be discarded. The Receive First Segment state shall be entered if the M bit is set to 0, otherwise the Discard state shall be entered.

If an SN-DATA PDU is received with the F bit set to 0, the SN-DATA PDU shall be discarded, and the acknowledged LLC operation shall be re-established for the SAPI used.

## 6.7.4.2 Receive Subsequent Segment state

If an SN-UNITDATA PDU is received with the F bit set to 1, and if DCOMP or PCOMP is different from those in the first segment, then the SN-UNITDATA PDU and all previous segments belonging to the same N-PDU shall be discarded. The Received First Segment state shall be entered if the M bit is set to 0, otherwise the Discard state shall be entered.

If an SN-DATA PDU is received with the F bit set to 1, and if DCOMP, PCOMP or N-PDU number is different from those in the first segment, then the SN-DATA PDU and all previous segments belonging to the same N-PDU shall be discarded, and the acknowledged LLC operation shall be re-established for the SAPI used.

#### 6.7.4.3 Discard state

If an SN-PDU is received with the M bit set to 1, the SN-PDU shall be discarded and the SNDCP entity shall remain in the Discard state.

If an SN-PDU is received with the M bit set to 0, the SN-PDU shall be discarded and the Receive First Segment state entered.

## 6.8 XID parameter negotiation

Negotiation of XID parameters between peer SNDCP entities may be carried out to ensure optimal information transfer. The parameters are called SNDCP exchange identity (XID) parameters.

SNDCP XID parameter negotiation may be initiated by the SNDCP entity at the MS or at the SGSN. The MS shall initiate SNDCP XID negotiation upon receipt of SNSM-ACTIVATE.indication, if SNDCP XID parameters are to be changed. The SGSN shall initiate SNDCP XID negotiation upon receipt of the SNSM-MODIFY.indication primitive if an NSAPI has been put into use (in the case of an Inter-SGSN Routeing Area Update), or if the change in QoS profile to an existing NSAPI results in a change in compressor(s) used by the NSAPI.

When an NSAPI no longer uses a compression entity due to a PDP context deactivation or a PDP context modification, an SNDCP XID negotiation shall be performed to remove the NSAPI from the Applicable NSAPIs of the compression entity. The negotiation shall be initiated by the MS upon receipt of the SNSM-DEACTIVATE.indication with XID Negotiation Indicator in the case of explicit PDP context deactivation by peer-to-peer signalling between the SM entities. The negotiation shall be initiated by the SGSN upon receipt of the SNSM-MODIFY.indication in the case of PDP context modification. If a PDP context is deactivated locally, without peer-to-peer signalling between the SM entities, the SM entity at the MS and the SM entity at the SGSN each shall send an SNSM-DEACTIVATE.indication without XID Negotiation Indicator to its respective SNDCP entity. Upon receipt of this primitive without XID Negotiation Indicator the SNDCP entity shall remove the NSAPI from the Applicable NSAPIs of the compression entity without any XID negotiation.

The XID negotiation is a one-step procedure; i.e. the initiating end proposes parameter values, and the responding end either accepts these or offers different values in their place according to the XID negotiation rules described in the present document; the rules limit the range of parameter values as well as the sense of negotiation. The initiating end accepts (or rejects) the values in the response; this concludes the negotiation.

The block format for the SNDCP XID parameter negotiation is shown in figure 10. Not all parameters have to be included in the XID block, only parameters that are negotiated. Parameters may be included in any order. Also it shall be possible to negotiate parameters for more than one NSAPI in one XID block since more than one NSAPI can use the same SAPI.

Bit	8	7	6	5	4	3	2	1
Octet 1			Pa	rame	ter ty	oe=0		
Octet 2				Len	gth=1			
Octet 3		Version number						
Octet 4			Pa	rame	ter ty	pe=1		
Octet 5				Leng	th=n-	5		
Octet 6	Р	Χ	Х		Ent	ity num	nber	
Octet 7 (optional)								
Octet 8				Leng	gth=k-	8		
Octet 9 (optional)								
Octet j			Н	igh-o	rder o	ctet		
•••								
Octet k			L	ow-or	der o	ctet		
Octet k+1	Р	Χ	Х		Enti	ty numl	ber	
Octet k+2 (optional)		l l						
Octet k+3			Le	ength	=m-(k	(+3)		
Octet k+4 (optional)								
Octet k+y			Н	igh-o	rder o	ctet		
•••								
Octet m			L	ow-or	der o	ctet		
Octet n			L	ow-or	der o	ctet		
Octet n+1			Pa	rame	ter ty	pe=2		
Octet n+2			L	ength	n=r-(n	+2)		
Octet n+3	Р	Χ	Х		Enti	ty numl	ber	
Octet n+4 (optional)			•					
Octet n+5			L	ength	=p-(n	+5)		
Octet n+6 (optional)								
Octet n+w			Н	igh-o	rder o	ctet		
Octet p			L	ow-or	der o	ctet		
Octet p+1	Р	Χ	Х		Enti	ty numl	ber	
Octet p+2 (optional)								
Octet p+3			L	ength	=q-(p	+3)		
Octet p+4 (optional)								
Octet p+v			Н	igh-o	rder o	ctet		
Octet q			L	ow-or	der o	ctet		
Octet r			L	ow-or	der o	ctet		

Figure 10: Example of SNDCP XID block format

The SNDCP user uses SN-XID.request to initiate the negotiation of the XID parameters. The SNDCP entity sends the proposed SNDCP XID parameters to the LLC SAP with the LL-XID.request or LL-ESTABLISH.request. The LLC SAP shall issue an XID command containing the SNDCP XID parameters (see 3GPP TS 44.064 [6]). The peer LLC SAP shall, upon receipt of the XID command, indicate the SNDCP XID parameters to SNDCP entity using LL-XID.indication or LL-ESTABLISH.indication. The peer SNDCP entity shall select appropriate values for the proposed parameters or negotiate the appropriate values with the SNDCP user entity with the SN-XID.indication and SN-XID.response primitives. When the appropriate parameter values are known by the peer SNDCP entity, it shall use the LL-XID.response or LL-ESTABLISH.response primitive to continue negotiation. Upon reception of the response, the LLC SAP shall send the received parameters to the SNDCP entity using the LL-XID.confirm or LL-ESTABLISH.confirm primitive. The SNDCP entity delivers the negotiated parameters to the SNDCP user. This is illustrated in figure 11. The originator of the negotiation shall apply the new parameter values after it has received the 'confirm' primitive. The responding end of the negotiation shall apply the new parameter values after it has sent the replying 'response' primitive.

Following the sending of the LL-XID.request or LL-ESTABLISH.request primitive with requested SNDCP XID parameters, the SNDCP layer shall suspend the transfer of LL-DATA primitives to the LLC SAP to which the LL-XID.request or LL-ESTABLISH.request is sent, but may continue the transfer of LL-UNITDATA primitives to that LLC SAP with the following restrictions:

- if the transfer of a compressed N-PDU is ongoing when the SN-XID.request is received, the SNDCP layer shall complete the transfer of this N-PDU before sending the LL-XID.request or LL-ESTABLISH.request primitive with requested SNDCP XID parameters; and
- the SN-PDUs transferred in the LL-UNITDATA primitives during the SNDCP XID negotiation shall be uncompressed.

When the SNDCP XID negotiation has been successfully completed, the SNDCP layer shall resume the transfer of LL-DATA primitives. If the transfer of LL-UNITDATA primitives was suspended, it shall also be resumed.

The SNDCP XID negotiation ends through one of the following means:

- successful (receiving LL-XID.confirm or LL-ESTABLISH.confirm);
- failure (receiving LL-RELEASE.indication, or LL-STATUS.indication); or
- successful following collision resolution (receiving LL-ESTABLISH.indication and sending LL-ESTABLISH.response, or receiving LL-XID.indication and sending LL-XID.response, see subclause 6.2.1.4).

LLC may also initiate LLC XID negotiation, in which case LLC may send an LL-XID.indication to inform SNDCP the values of N201-I and N201-U. This is illustrated in figure 12. If the SNDCP entity receives an LL-XID.indication without an SNDCP XID block, it shall not respond with the LL-XID.response primitive.

Negotiation of SNDCP version number is always between the peer SNDCP entities. The version number is not known by the SNDCP user. However, negotiation of the parameters for compression algorithms may be carried out between the SNDCP user entities.

Negotiation of SNDCP XID parameters for an NSAPI shall be carried out in the SAPI to which the NSAPI is mapped.

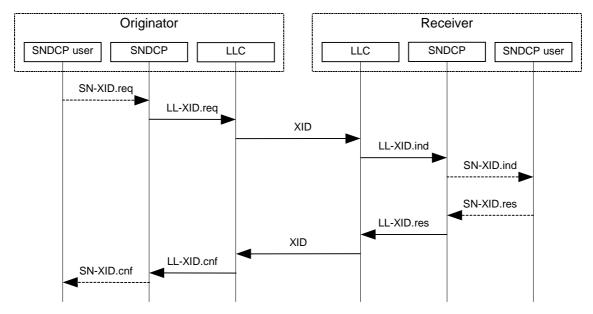


Figure 11: SNDCP XID negotiation procedure

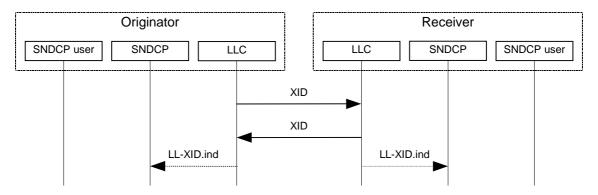


Figure 12: LLC XID negotiation procedure

## 6.8.1 Negotiation of compression entities

For parameter type 1 and 2, multiple compression fields (as shown in figure 7 and figure 9) may be specified. Each compression field corresponds to a compression entity.

In each compression field, the "Applicable NSAPIs" parameter indicates the NSAPIs that uses the compression entity. The parameter, if included, shall consist of 2 octets. Multiple NSAPIs may share the same compression entity by setting multiple bits in the parameter. NSAPIs requiring acknowledged peer-to-peer LLC operation and unacknowledged peer-to-peer LLC operation shall not share the same compressor (see subclause 6.10).

During SNDCP XID negotiation or re-negotiation, if a parameter type is specified in the SNDCP XID block, compression entities currently in use and compression entities proposed to be added may be included in the SNDCP XID block. Not all entities need to be included in the SNDCP XID block. If a compression entity is not included, the value of its parameters shall be determined by the rules defined in subclause 6.8.2.

If, implicitly or explicitly (see subclause 6.8.2), a compression entity is specified in the responding SNDCP XID block with one or more bits set to 1 in the "Applicable NSAPIs" parameter, the compression entity shall be created (if it does not exist yet).

If, implicitly or explicitly, a compression entity is specified in the responding SNDCP XID block with no bit set to 1 in the "Applicable NSAPIs" parameter, the compression entity shall be deleted (if it currently exists).

If an SNDCP entity receives a proposal for a compression entity containing an unknown algorithm, it shall reject this compression entity explicitly by setting the bits in the "Applicable NSAPIs" parameter in the responding SNDCP XID block to 0.

NOTE: Some legacy MS implementations of SDNCP version 0 will ignore a proposed compression entity containing an unknown algorithm and will not reply with an explicit rejection.

If, implicitly or explicitly, one or more bits are set to 1 in the "Applicable NSAPIs" parameter of a compression entity in the responding SNDCP XID block, the NSAPIs corresponding to these bits shall start using (or continue to use) the compression entity.

If, implicitly or explicitly, one or more bits are set to 0 in the "Applicable NSAPIs" parameter of a compression entity in the responding SNDCP XID block, the NSAPIs corresponding to these bits shall release the compression entity (if they have been using the compression entity).

## 6.8.1a Negotiation of SNDCP version

An SNDCP entity supporting this version of SNDCP shall set the version number in the originating SNDCP XID block to 1. For the sense of negotiation of the version number see clause 8, table 8.

## 6.8.2 Values of SNDCP XID parameters

In this subclause, the term "parameter" refers to an SNDCP XID parameter, a compression field (for parameter type 1 or 2), or a parameter for a compression field.

If an SNDCP XID parameter has not been negotiated, default values shall apply. The default value for a compression field (entity) is "non-existing".

If the originating SNDCP XID block does not include a parameter (implicit command), it shall be treated as equivalent to requesting for the current value for the parameter. The responder may explicitly include this parameter in its response. If the responder explicitly includes the parameter in the response, then it shall also explicitly include this parameter in every SNDCP XID response until the parameter has been explicitly negotiated, either by responding to an SNDCP XID command that included the parameter, or by explicitly including the parameter the next time an SNDCP XID command is transmitted.

If a parameter is included in the originating SNDCP XID block and the responder does not include the parameter in its response (implicit response), it shall be treated as equivalent to responding with the value proposed by the originator.

If both the originator and the responder do not include a parameter in the negotiation, the value of the parameter is not changed.

## 6.8.3 Exception handling

In this subclause, the term "parameter" may refer, wherever applicable, to an SNDCP XID parameter, a compression field (for parameter type 1 or 2), or a parameter for a compression field.

If the originating SNDCP XID block includes an SNDCP XID parameter with unrecognised Parameter Type field (as specified in clause 8, table 8), the parameter shall be ignored by the responder.

If the originating SNDCP XID block includes a parameter with unsupported length or an out-of-range value, then the responder shall respond to the parameter with lengths and values set according to the responder's preference.

If the originating SNDCP XID block includes parameter type 1 or 2 which violates the rules in subclause 6.8.1, the responder shall treat the parameter as not transmitted by the originator, and responds according to subclause 6.8.2.

If the originating SNDCP XID block includes a parameter with duplicated instances, the subsequent instances of the duplicated parameter shall be ignored.

If the originating SNDCP XID block is sent on LL-XID primitives and contains prohibited changes (see subclauses 6.5.1.2 and 6.6.1.2) to the parameters of compression entities used with acknowledged peer-to-peer LLC operation, then the responder shall respond with these parameters set to their previously-negotiated values.

In the originating SNDCP XID block, excluding the collision scenarios described in subclause 6.5.1.1.3, when an assigned entity number is included with the P bit set to 1, the algorithm and the PCOMP and DCOMP fields shall be ignored if they are the same as the previously-assigned values. If the algorithm and PCOMP or DCOMP fields are not the same as the previously-assigned values, then the Applicable NSAPIs field of the compression field in question shall

be set to 0 in the response, and an SNSM-STATUS.request primitive with Cause "invalid XID command" shall be sent to the SM sub-layer. SM shall then deactivate all PDP contexts for this SAPI.

In the originating SNDCP XID block, if an unassigned entity number is included with the P bit set to 0, then the Applicable NSAPIs field in the response shall be set to 0.

In the originating SNDCP XID block, excluding the collision scenarios described in subclause 6.5.1.1.3, if one or more of the PCOMP or DCOMP specified is already assigned to a different compression algorithm, then the Applicable NSAPIs field of the compression field in question shall be set to 0 in the response, and an SNSM-STATUS.request primitive with Cause "invalid XID command" shall be sent to the SM sub-layer. SM shall then deactivate all PDP contexts for this SAPI.

In the originating SNDCP XID block, if one or more new PCOMP or DCOMP values are specified for an existing compression algorithm, then the Applicable NSAPIs field of the compression field in question shall be set to 0 in the response, and an SNSM-STATUS.request primitive with Cause "invalid XID command" shall be sent to the SM sublayer. SM shall then deactivate all PDP contexts for this SAPI.

If the responding SNDCP XID block includes an SNDCP XID parameter with unrecognised Parameter Type field (see clause 8, table 8), unsupported length, an out-of-range value or a value violating the sense of negotiation, a parameter type 1 or 2 which violates the rules in subclause 6.8.1, a parameter with duplicated instances, contains prohibited changes (see subclauses 6.5.1.2 and 6.6.1.2) to the parameters of compression entities used with acknowledged peer-to-peer LLC operation when the SNDCP XID block is sent on LL-XID primitives, or a compression field with the P bit set to 1, then the originator shall ignore the block and reinitiate the negotiation. If the renegotiation fails for an implementation-specific number of times, the originating SNDCP layer shall send an SNSM-STATUS request primitive with Cause "invalid XID response" to the SM sub-layer. SM shall then deactivate all PDP contexts for this SAPI.

If the LLC layer indicates that the XID parameter negotiation failed, by sending an LL-RELEASE.indication with Cause "no peer response" or an LL-STATUS.indication with Cause "no peer response", then, as an implementation option, the SNDCP layer may wait for an implementation-specific amount of time and re-invoke the XID negotiation procedure.

## 6.9 Data transfer

## 6.9.1 Acknowledged mode

The SNDCP entity shall initiate acknowledged data transmission only if the PDP context for the NSAPI identified in the SN-DATA.request has been activated and if acknowledged LLC operation has been established.

The N-PDU number in acknowledged mode is a number assigned to each N-PDU received by SNDCP through an SN-DATA.request and to each feedback N-PDU generated by a local compression entity. N-PDU numbers for different NSAPIs shall be assigned independently. The N-PDU number shall be included in the SNDCP header of the first segment of an N-PDU.

NOTE: A feedback N-PDU can be e.g. a context state packet generated by a protocol control information compression entity using RFC 2507 [10] or a standalone feedback packet generated by a protocol control information compression entity using RFC 3095 [12].

Two variables, the Send N-PDU number and the Receive N-PDU number, shall be maintained for each NSAPI using acknowledged peer-to-peer LLC operation. When an NSAPI using acknowledged peer-to-peer LLC operation is activated, the Send N-PDU number and the Receive N-PDU number shall be set to 0. The Send N-PDU number and Receive N-PDU number shall also be set as described in subclause 5.1.2.22. Modulo 256 operation shall be applied to the Send N-PDU number and the Receive N-PDU number.

Upon reception of an SN-DATA.request, the SNDCP entity shall assign to the N-PDU received the current value of the Send N-PDU number as the N-PDU number, increment the Send N-PDU number by 1, perform the compression and segmentation functions, then forward the SN-PDU(s) in LL-DATA.request to the LLC layer. If an N-PDU number is already present in the SN-DATA.request, then no new N-PDU number shall be assigned to the N-PDU, and the Send N-PDU number shall not be incremented. The N-PDU shall be stored into a buffer in the SNDCP entity. The buffered N-PDU shall be deleted when the SN-DATA PDU carrying the last segment of the N-PDU is confirmed by an LL-DATA.confirm primitive, or when the entire N-PDU is confirmed by an SNSM-SEQUENCE.indication primitive.

Upon reception of a feedback N-PDU generated by a local compression entity, the SNDCP entity shall assign to the feedback N-PDU the current value of the Send N-PDU number as the N-PDU number, increment the Send N-PDU number by 1, perform segmentation functions if required, then forward the SN-PDU(s) in LL-DATA.request to the LLC layer.

During normal operation (i.e. not in the recovery state), when the peer SNDCP entity receives the SN-PDU(s) in an LL-DATA.indication primitive, the SNDCP entity shall reassemble and decompress the SN-PDU(s), increment the Receive N-PDU number by 1, and, if the decompression is successful, forward the N-PDU to the SNDCP user with the SN-DATA.indication. The correct SNDCP user is identified by the NSAPI field in the SN-PDU(s).

In the recovery state, after reassembling and decompressing the SN-PDU(s):

- if the N-PDU number of the received N-PDU is equal to the Receive N-PDU number, then the Receive N-PDU number shall be incremented by 1, the recovery state shall be exited and normal operation shall resume for the received N-PDU and all subsequently-received N-PDUs; and
- otherwise, the N-PDU shall be discarded.

After the SNDCP entity in the SGSN receives an SNSM-STOP-ASSIGN.indication primitive for an NSAPI using acknowledged peer-to-peer LLC operation, it shall stop assigning N-PDU number to N-PDUs received through the SN-DATA.request primitive.

If an SN-DATA PDU (T bit set to 0) is received by an NSAPI that does not use acknowledged mode, the PDU shall be ignored without error notification.

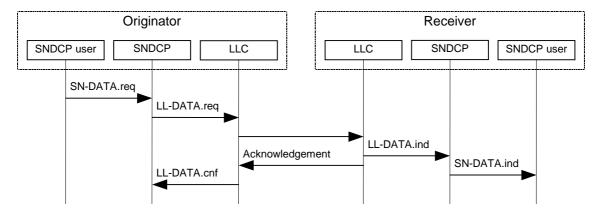


Figure 13: SNDCP acknowledged data transfer

## 6.9.2 Unacknowledged mode

The SNDCP entity shall initiate unacknowledged data transmission only if the PDP context for the NSAPI identified in the SN-DATA.request has been activated. The SNDCP entity may initiate unacknowledged data transmission even if the acknowledged peer-to-peer operation is not established for that NSAPI.

The N-PDU number in unacknowledged mode is a number assigned to each N-PDU received by SNDCP through an SN-UNITDATA.request and to each feedback N-PDU generated by a local compression entity. N-PDU numbers for different NSAPIs shall be assigned independently. The N-PDU number shall be included in the SNDCP header of every SN-UNITDATA PDU.

NOTE: A feedback N-PDU can be e.g. a context state packet generated by a protocol control information compression entity using RFC 2507 [10] or a standalone feedback packet generated by a protocol control information compression entity using RFC 3095 [12].

A variable, the Send N-PDU number (unacknowledged), shall be maintained for each NSAPI using unacknowledged peer-to-peer LLC operation. When an NSAPI using unacknowledged peer-to-peer LLC operation is activated, the Send N-PDU number (unacknowledged) shall be set to 0. The Send N-PDU number (unacknowledged) shall also be set as described in subclauses 5.1.2.1 and 5.1.2.22. Modulo 4096 operation shall be applied to the Send N-PDU number (unacknowledged).

Upon reception of an SN-UNITDATA.request, the SNDCP entity shall assign the current value of the Send N-PDU number (unacknowledged) as the N-PDU number of the N-PDU received, increment Send N-PDU number

(unacknowledged) by 1, compress and segment the information, then forward the SN-PDU(s) in LL-UNITDATA.request to the LLC layer. The N-PDU shall be deleted immediately after the data has been delivered to the LLC layer.

Upon reception of a feedback N-PDU generated by a local compression entity, the SNDCP entity shall assign the current value of the Send N-PDU number (unacknowledged) as the N-PDU number of the feedback N-PDU, increment the Send N-PDU number (unacknowledged) by 1, perform segmentation functions if required, then forward the SN-PDU(s) in LL-UNITDATA.request to the LLC layer. The N-PDU shall be deleted immediately after the data has been delivered to the LLC layer.

When the peer SNDCP entity receives the SN-PDU(s) in the LL-UNITDATA.indication primitive, the SNDCP entity shall reassemble and decompress the SN-PDU(s), then forwards the N-PDU to the SNDCP user with the SN-UNITDATA.indication. The correct SNDCP user is identified by the NSAPI field in the SN-PDU(s).

If an SN-UNITDATA PDU (T bit set to 1) is received by an NSAPI that does not use unacknowledged mode, the PDU shall be ignored without error notification.

The SNDCP entity shall detect lost SN-PDUs. The SNDCP entity shall discard duplicate SN-PDUs and re-order out-of-sequence SN-PDUs, if possible.

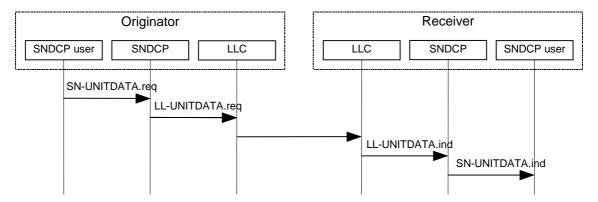


Figure 14: SNDCP unacknowledged data transfer

# 6.10 Possible combinations of SNDCP protocol functions and their connection to service access points

The following combinations of SNDCP protocol functions are allowed:

- One or several NSAPIs may use one SAPI.
- Only one SAPI shall be used by one NSAPI.
- One or several NSAPIs may use the same protocol control information compression entity.
- One NSAPI may use zero or one protocol control information compression entities.
- One or several NSAPIs may use the same data compression entity.
- One NSAPI may use zero or one data compression entities.
- Separate data compression entities shall be used for SN-DATA and SN-UNITDATA PDUs.
- Separate protocol control information compression entities shall be used for SN-DATA and SN-UNITDATA PDUs.
- One data compression entity shall be connected to one SAPI.
- One protocol control information compression entity shall be connected to one SAPI.
- One or several protocol control information compression entities may be connected to the same data compression entity.

 One protocol control information compression entity shall be connected to zero, one, or several data compression entities.

## 7 Definition of SN-PDU

## 7.1 Format convention

## 7.1.1 Numbering convention

The convention used in the present document is illustrated in figure 15. The bits are grouped into octets. The bits of an octet are shown horizontally and are numbered from 1 to 8. Multiple octets are shown vertically and are numbered from 1 to N.

Bit	8	7	6	5	4	3	2	1
Oct 1								
2								
N-1								
N								

Figure 15: Format convention

## 7.1.2 Order of transmission

SN-PDUs are transferred between the SNDCP layer and LLC layer in units of octets, in ascending numerical octet order (i.e. octet 1, 2, ..., N-1, N). The order of bit transmission is specific to the underlying protocols used across the Um interface and the Gb interface.

## 7.1.3 Field mapping convention

When a field is contained within a single octet, the lowest bit number of the field represents the lowest order value. When a field spans more than one octet, the order of bit values within each octet progressively decreases as the octet number increases. In that part of the field contained in a given octet the lowest bit number represents the lowest order value.

For example, a bit number can be identified as a couple (0, b) where 0 is the octet number and b is the relative bit number within the octet. Figure 16 illustrates a field that spans from bit (1, 3) to bit (2, 7). The high order bit of the field is mapped on bit (1, 3) and the low order bit is mapped on bit (2, 7).

Bit	8	7	6	5	4	3	2	1
1st octet						2 <sup>4</sup>	$2^3$	2 <sup>2</sup>
of field								
2nd octet	2 <sup>1</sup>	2 <sup>0</sup>						
of field								

Figure 16: Field mapping convention

Figure 17 illustrates an NSAPI field that spans from bit (1,8) to bit (2,1). NSAPI 15 is mapped to bit (1,8) and the other NSAPIs are mapped in decreasingly order until NSAPI 0 that is mapped to bit (2,1). A bit set to 0 means that the compression entity is not applicable to the corresponding NSAPI. A bit set to 1 means that the compression entity is applicable to the corresponding NSAPI.

Bit	8	7	6	5	4	3	2	1
1st octet of field	15	14	13	12	11	10	9	8
2nd octet of field	7	6	5	4	3	2	1	0

Figure 17: NSAPI mapping convention

## 7.2 SN-PDU Formats

Each SN-PDU shall contain an integral number of octets, and shall comprise a header part and a data part. An SN-PDU shall contain data from a single N-PDU only. Two different SN-PDU formats are defined. The SN-DATA PDU shall be used for acknowledged data transfer and SN-UNITDATA PDU for unacknowledged data transfer.

Bit	8	7	6	5	4	3	2	1		
Oct 1	Χ	F	Т	М		NS				
2		DCC	OMP			PCC	OMP			
3	N-	PDU	numb	er - a	cknov	vledge	ed mo	de		
		Data segment								
N										

Figure 18: SN-DATA PDU format

Bit	8	7	6	5	4	3	2	1			
Oct 1	Χ	F	Т	М		NSA	٩PI				
2		DCC	MP			PCC	MP				
3	Seg	ment	numl	oer	N-F	DU n	umbe	er -			
					una	ckno	wledg	jed			
						mo	de				
4	N-PI	วU ทเ			ackno	wledg	ged m	ode			
		(continued)									
		Data segment									
N		-									

Figure 19: SN-UNITDATA PDU format

#### More bit (M):

- 0 Last segment of N-PDU.
- 1 Not the last segment of N-PDU, more segments to follow.

#### **SN-PDU Type (T):**

- 0 SN-DATA PDU.
- 1 SN-UNITDATA PDU.

### First segment indicator bit (F):

0 This SN-PDU is not the first segment of an N-PDU.

The octet including DCOMP and PCOMP is not included in the SN-DATA PDU or SN-UNITDATA PDU format. Also the octet for N-PDU number for acknowledged mode is not included in the SN-DATA PDU format.

This SN-PDU is the first segment of an N-PDU. The octet for DCOMP and PCOMP is included in the SN-DATA PDU or SN-UNITDATA PDU format. Also the octet for N-PDU number for acknowledged mode is included in the SN-DATA PDU format.

#### Spare bit (X):

0 Shall be set to 0 by the transmitting SNDCP entity and ignored by the receiving SNDCP entity.

#### **NSAPI:**

- 0 Escape mechanism for future extensions.
- 1 Point-to-Multipoint Multicast (PTM-M) information for Multimedia Broadcast/Multicast Service (MBMS).
- 2-4 Reserved for future use.
- 5-15 Dynamically allocated NSAPI value (see subclause 6.1).

The SGSN shall ignore any uplink data traffic of SN-PDUs with an NSAPI = 1.

SN-PDU with an unallocated NSAPI value shall be ignored by the receiving SNDCP entity without error notification.

#### Data compression coding (DCOMP):

- 0 No compression.
- 1-14 Points to the data compression identifier negotiated dynamically (see subclause 6.6).
- 15 Reserved for future extensions.

SN-PDU with an unallocated DCOMP value shall be ignored by the receiving SNDCP entity without error notification.

#### Protocol control information compression coding (PCOMP):

- 0 No compression.
- 1-14 Points to the protocol control information compression identifier negotiated dynamically (see subclause 6.5).
- 15 Reserved for future extensions.

SN-PDU with an unallocated PCOMP value shall be ignored by the receiving SNDCP entity without error notification.

#### Segment number:

0-15 Sequence number for segments carrying an N-PDU.

#### N-PDU number - acknowledged mode:

0-255 N-PDU number of the N-PDU.

### N-PDU number - unacknowledged mode:

0-4095N-PDU number of the N-PDU.

## 8 SNDCP XID parameters

The SNDCP XID parameters are shown in table 8:

**Table 8: SNDCP XID parameters** 

Parameter name	Parameter Type	Length	Format	Range	Default value	Units	Sense of negotiation
Version number	0	1	0000bbbb	0-15	0	ı	down
Data Compression	1	variable		S	See subclause 6.	6.1	
Protocol Control	2	variable		S	ee subclause 6.	5.1	
Information							
Compression							

NOTE: The current version of SNDCP is 1. The default value for the version number is 0.

# Annex A (informative): Change Request History

SMG#	CR#	REV.	NEW REV.	SUBJECT
SMG#31			8.0.0	Creation of the specification for R99 based on V7.3.0

TSG Meet- ing	TSG Doc numbe r	TSG WG doc number	Spec	CR	R v	Ph	Cat	Vers Old	Vers New	Subject	Work item	Remarks
NP- 09								8.0.0	8.1.0			GSM to 3GPP format is changed
NP- 09		N1- 001019	04.65	A070	1	R99		8.0.0	8.1.0	Deletion of PDP type X.25	GPRS	GSM to 3GPP format is changed
NP- 09	NP- 000441	N1- 001025	04.65	A071	1	R99	F	8.0.0	8.1.0	Supporting RFC2507 Header Compression in SNDCP	GPRS	
NP- 10								8.1.0	4.0.0			This CR changes the specification to Release 4 as 44.065
NP- 10	NP- 000675		04.65	A072		Rel- 4		8.1.0	4.0.0	Support of V.44 Data Compression in SNDCP	TEI4	
NP- 13	NP- 010492	N1- 011200	44.065	001		Rel- 4	Α	4.0.0	4.1.0	Conditions for header compression	GPRS	
NP- 16			44.065			Rel- 5		4.1.0	5.0.0	CN plenary decision to make this TS also for Release 5. Some editorials from ETSI secretariat are introduced.		June 2002
NP- 20	NP- 030284	N1- 030934	44.065	004	4	6		5.0.0	6.0.0	Additional support of ROHC in SNDCP	TEI6	June 2003
NP- 20	NP- 030284	N1- 030833	44.065	005	1	Rel- 6	С	5.0.0	6.0.0	Multiple header compression algorithms handling	TEI6	June 2003
NP- 21	NP- 030416	N1- 031074	44.065	007		Rel- 6	Α	6.0.0	6.1.0	Correction to References	TEI5	Sept 2003
NP- 21	NP- 030420	N1- 031283	44.065	800	1	Rel- 6	F	6.0.0	6.1.0	Corrections on Compression details	TEI6	Sept 2003
NP- 22	NP- 030486	N1- 031652	44.065	012	1	Rel- 6	F	6.1.0	6.2.0	Disabling of ROHC segmentation	TEI6	December 2003
NP- 22	NP- 030486	N1- 031650	44.065	013	1	Rel- 6	F	6.1.0	6.2.0	XID negotiation for IP compression	TEI6	December 2003
NP- 25	NP- 040387	N1- 041408	44.065	014		Rel- 6	В	6.2.0	6.3.0	Update of SNDCP - MBMS	MBMS	Sept 2004
NP- 25	NP- 040374		44.065	017	2	Rel- 6		6.2.0	6.3.0	Negotiation of compression entities with unknown algorithm type	TEI4	Sept 2004
CP- 28	CP- 050062	C1- 050787		21	2	Rel- 6	В	6.3.0	6.4.0	Pre-defined Protocol control information compression types for MBMS	MBMS	June 2005
CP- 29	CP- 050356	C1- 051205	44.065	025	4	Rel- 6	F	6.4.0	6.5.0	Recommendation for FOHC context when used	MBMS	Sept 2005

TSG Meet- ing	TSG Doc numbe r	TSG WG doc number	Spec	CR	R v	Ph	C at	Vers Old	Vers New	Subject	Work item	Remarks
										for MBMS ROHC		
CP- 29	CP- 050356	C1- 050862	44.065	026		Rel- 6	F	6.4.0	6.5.0	MAX_HEADER is not used by ROHC as per RFC 3095	MBMS	Sept 2005
CP- 29	CP- 050449	C1- 050921	44.065	027	2	Rel- 6	В	6.4.0	6.5.0	Modifications for PS HO in A/Gb mode	SPSH AGB	Sept 2005
CP-32	CP- 060267	C1- 060958	44.065	0030	1	Rel-	F	6.5.0	6.6.0	Handling of feedback N-PDU	TEI6	June 2006
CP-32	CP-	C1- 061035	44.065	0032	1	Rel-	F	6.5.0	6.6.0	Correction of the XID parameter negotiation sub- clause for LL-UNITDATA	SCSA GB	June 2006

## History

	Document history								
V6.3.0	January 2005	Publication							
V6.4.0	June 2005	Publication							
V6.5.0	September 2005	Publication							
V6.6.0	June 2006	Publication							