
ETSI TS 143 031 V4.0.0 (2001-03)

Technical Specification

Digital cellular telecommunications system (Phase 2+); Fraud Information Gathering System (FIGS); Service description; Stage 2 (3GPP TS 43.031 version 4.0.0 Release 4)



Reference DTS/TSGS-0343031Uv4

> Keywords GSM

ETSI

650 Route des Lucioles F-06921 Sophia Antipolis Cedex - FRANCE

Tel.: +33 4 92 94 42 00 Fax: +33 4 93 65 47 16

Siret N° 348 623 562 00017 - NAF 742 C Association à but non lucratif enregistrée à la Sous-Préfecture de Grasse (06) N° 7803/88

Important notice

Individual copies of the present document can be downloaded from: http://www.etsi.org

The present document may be made available in more than one electronic version or in print. In any case of existing or perceived difference in contents between such versions, the reference version is the Portable Document Format (PDF). In case of dispute, the reference shall be the printing on ETSI printers of the PDF version kept on a specific network drive within ETSI Secretariat.

Users of the present document should be aware that the document may be subject to revision or change of status. Information on the current status of this and other ETSI documents is available at http://www.etsi.org/tb/status/

If you find errors in the present document, send your comment to: editor@etsi.fr

Copyright Notification

No part may be reproduced except as authorized by written permission. The copyright and the foregoing restriction extend to reproduction in all media.

© European Telecommunications Standards Institute 2001.

All rights reserved.

Intellectual Property Rights

IPRs essential or potentially essential to the present document may have been declared to ETSI. The information pertaining to these essential IPRs, if any, is publicly available for **ETSI members and non-members**, and can be found in ETSI SR 000 314: "Intellectual Property Rights (IPRs); Essential, or potentially Essential, IPRs notified to ETSI in respect of ETSI standards", which is available from the ETSI Secretariat. Latest updates are available on the ETSI Web server (http://www.etsi.org/ipr).

Pursuant to the ETSI IPR Policy, no investigation, including IPR searches, has been carried out by ETSI. No guarantee can be given as to the existence of other IPRs not referenced in ETSI SR 000 314 (or the updates on the ETSI Web server) which are, or may be, or may become, essential to the present document.

Foreword

This Technical Specification (TS) has been produced by the ETSI 3rd Generation Partnership Project (3GPP).

The present document may refer to technical specifications or reports using their 3GPP identities, UMTS identities or GSM identities. These should be interpreted as being references to the corresponding ETSI deliverables.

The cross reference between GSM, UMTS, 3GPP and ETSI identities can be found under www.etsi.org/key.

Contents

Forew	ord		4
1	Scope		5
2	Normative references		5
3 3.1 3.2	Definitions	iations	5
4	FIGS Monitoring Leve	ls	6
5 5.1 5.2	Method of FIGS Setting.	ated TAP Records	7
6	FIGS and CAMEL Arc	chitecture for FIGS Levels 2 and 3	7
7 7.1 7.2 7.2.1 7.2.1.2 7.2.1.3 7.2.1 7.2.2 7.2.2.1 7.2.2.2 7.2.2.3	Method of FIGS Setting . Information Flows Mobile Originated and Call Start Time Partial Call Records Call End Time Call Start Time Partial Call Records Partial Call Records Call End Time	d Mobile Terminated Calls	9 9 9 10 10 11 11 11
Anne	x A (informative):	FIGS Data provided by CAMEL Messages1	12
Anne	x B (informative):	Information Flow for FIGS Levels 2 and 3	15
Anne	x C (informative):	Change History1	17

Foreword

This Technical Specification has been produced by the 3rd Generation Partnership Project (3GPP).

The contents of the present document are subject to continuing work within the TSG and may change following formal TSG approval. Should the TSG modify the contents of the present document, it will be re-released by the TSG with an identifying change of release date and an increase in version number as follows:

Version x.y.z

where:

- x the first digit:
 - 1 presented to TSG for information;
 - 2 presented to TSG for approval;
 - 3 or greater indicates TSG approved document under change control.
- y the second digit is incremented for all changes of substance, i.e. technical enhancements, corrections, updates, etc.
- z the third digit is incremented when editorial only changes have been incorporated in the document.

1 Scope

This Technical Specification specifies the stage 2 description of the Fraud Information Gathering System (FIGS) feature which provides the means for the HPLMN to monitor the activities of its subscribers in a VPLMN.

Three levels of FIGS service are defined, levels 1 to 3.

Level 1 will use the facilities provided by Transferred Account Procedure (TAP).

Levels 2 and 3 will use facilities provided by Customised Applications for Mobile network Enhanced Logic (CAMEL), in particular, the information flows between the GSM Service Switching Function (gsmSSF) and GSM Service Control Function (gsmSCF). Phase 1 and Phase 2 CAMEL facilities will be used.

Connection-orientated services only are covered.

2 Normative references

The following documents contain provisions which, through reference in this text, constitute provisions of the present document.

- References are either specific (identified by date of publication, edition number, version number, etc.) or non-specific.
- For a specific reference, subsequent revisions do not apply.
- For a non-specific reference, the latest version applies. In the case of a reference to a 3GPP document (including a GSM document), a non-specific reference implicitly refers to the latest version of that document *in the same Release as the present document*.
- [1] GSM 01.04: "Digital cellular telecommunications system (Phase 2+); Abbreviations and acronyms".
- [2] 3GPP TS 42.031: "Digital cellular telecommunications system (Phase 2+); Fraud Information Gathering System (FIGS) Stage 1".
- [3] GSM 03.78: "Digital cellular telecommunications system (Phase 2+); Customised Application for Mobile network Enhanced Logic (CAMEL Phase 1)" - stage 2; version 5.x.y". (GSM Release 96)
- [4] GSM 03.78: "Digital cellular telecommunications system (Phase 2+); Customised Application for Mobile network Enhanced Logic (CAMEL Phase 2) - stage 2; version 6.x.y". (GSM Release 97)

NOTE: [3] specifies CAMEL Phase 1 functionality, [4] specifies CAMEL Phase 2 functionality.

3 Definitions and abbreviations

3.1 Definitions

For the purposes of this specification the following definitions apply:

A subscriber: The calling mobile subscriber.

B subscriber: The mobile subscriber originally called by the A subscriber.

C subscriber: The subscriber to whom the B subscriber has requested that calls be forwarded. The C subscriber may be fixed or mobile.

call: connection-oriented service/event.

GSM Service Control Function (gsmSCF): A functional entity that contains the CAMEL service logic to implement OSS. It interfaces with the gsmSSF and the HLR.

GSM Service Switching Function (gsmSSF): A functional entity that interfaces the MSC/GMSC to the gsmSCF. The concept of the gsmSSF is derived from the IN gsmSSF, but uses different triggering mechanisms because of the nature of the mobile network.

Originating CAMEL Subscription Information (O-CSI): The O-CSI identifies the subscriber as having originating CAMEL services.

Supplementary Service Notification CAMEL Subscription Information (SS-CSI): The SS-CSI identifies the subscriber as having supplementary service invocation notification CAMEL services.

Terminating CAMEL Subscription Information (T-CSI): The T-CSI identifies the subscriber as having terminating CAMEL services.

VMSC: The serving MSC in the VPLMN.

3.2 Abbreviations

Abbreviations used in this specification are listed in GSM 01.04.

For the purposes of this specification the following abbreviations apply:

CAMEL	Customised Applications for Mobile network Enhanced Logic
CGI	Cell Global Identifier
FIGS	Fraud Information Gathering System
FDS	Fraud Detection System
MO	Mobile Originated
MT	Mobile Terminated
O-CSI	Originating CAMEL Subscription Information
OSS	Operator Specific Services
SS-CSI	Supplementary Service Notification CAMEL Subscription Information
T-CSI	Terminating CAMEL Subscription Information
TAP	Transferred Account Procedure

4 FIGS Monitoring Levels

There are three levels of monitoring of subscriber activities using FIGS.

- Level 1 an accelerated TAP procedure associated with a mechanism such as Hot Billing is implemented in the MSC of the VPLMN.
- Level 2 CAMEL is used to gather information, but only at the beginning and the end of the call.
- Level 3 CAMEL provides full information on subscriber activities, as defined in 3GPP TS 42.031, i.e. call start and end times, and partial call records. Notification of the invocation of Explicit Call Transfer, Call Deflection, Call Forwarding, Call Hold and Multi Party Service is also given.

5 FIGS Level 1: Accelerated TAP Records

5.1 Method of FIGS Setting

A PLMN shall request that a VPLMN monitor a designated subscriber using FIGS level 1 by setting a Hot Billing flag in the subscriber data stored in the HLR of the HPLMN. This data is drawn down by the VPLMN when the subscriber first registers in the VPLMN.

If the HPLMN wishes to begin monitoring of a subscriber using FIGS Level 1 when the subscriber is already registered in the VPLMN, it resets the subscriber data in the VPLMN using command *Insert Subscriber Data*.

5.2 Information Flows

If a subscriber in a VPLMN is set in the subscriber categories to be monitored using FIGS Level 1 the VMSC shall process and return the TAP records for that subscriber in accordance with the guidelines given in current and future version of TAP.

6 FIGS and CAMEL Architecture for FIGS Levels 2 and 3

FIGS provides the following information flows to the HPLMN, with respect to roaming subscribers monitored by FIGS Levels 2 and 3.

FIGS Level 2:

call start and end times (both MO, MT and forwarded calls). (At CAMEL Phase 1 the gsmSSF will not put a timestamp on messages. The arrival times of messages at the gsmSCF will be used for call start and end times.)

FIGS Level 3:

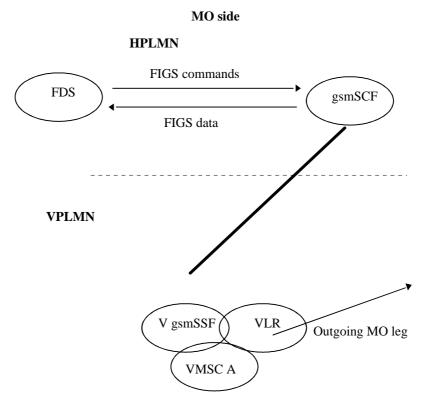
As for level 2 with the addition of:

partial call information (accumulated duration of call still in progress) (CAMEL Phase only);

notification of the invocation of ECT, CD and MPTY, CF and call hold (CAMEL Phase 2 only).

Further phases of CAMEL will provide the functionality to check the IMEI of the ME used by a CAMEL subscriber. Other information required by 3GPP TS 42.031, annex A, that is not provided by CAMEL Phase 1 and CAMEL Phase 2, may also be provided by further phases of CAMEL.

The architecture of the services provided by FIGS Levels 2 and 3 is given in the diagrams below. Thick lines indicate possible CAMEL monitoring/control relationships.







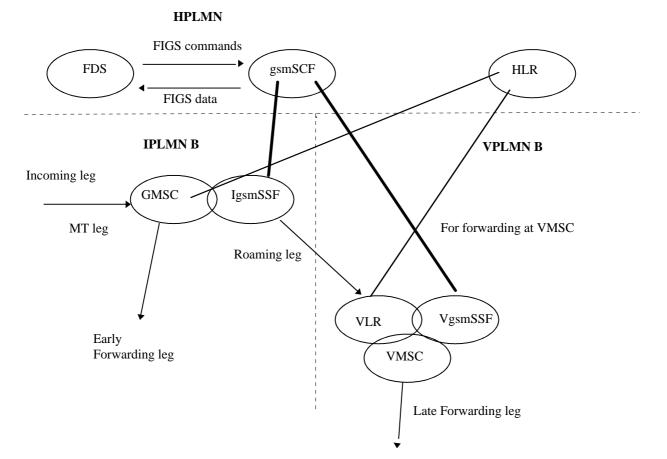


Figure 2: FIGS Architecture for MT/forwarded call

Early call forwarding can be performed if the subscriber has set Unconditional Call Forward or the HLR has determined, before the call is extended to VPLMN B, that the B subscriber is not reachable. In all other cases the call must be extended to the VMSC.

The information flows required by FIGS levels 2 and 3 can be provided by the information flows on the CAP interfaces between the gsmSCF and the gsmSSF in the interrogating and visiting networks.

The interface between the gsmSCF and the Fraud Detection System (FDS) is non-standard.

7 FIGS Levels 2 and 3

7.1 Method of FIGS Setting

A PLMN shall request that a VPLMN monitor a designated subscriber using FIGS levels 2 or 3 by setting the O-CSI, T-CSI and SS-CSI (level 3 only) flags in the subscriber data stored in the HLR of the HPLMN. This data is drawn down by the VPLMN when the subscriber first registers in the VPLMN.

If the HPLMN wishes to begin monitoring of a subscriber using FIGS Level 2 or 3 when the subscriber is already registered in the VPLMN, it resets the subscriber data in the VPLMN using command *Insert Subscriber Data*.

7.2 Information Flows

FIGS Levels 2 and 3 will be treated together in this section but it should be remembered that partial call records and SS notification invocation is not available with FIGS Level 2.

Each item of call data required by FIGS will be considered in turn and the information flows within CAMEL which provide this data given.

Text applies to the implementation of FIGS functionality using both Phases 1 and 2, unless otherwise stated.

MO and MT calls will be treated together. If a message or DP is named as O/T_Answer , for instance, this means that if the call is MO, the relevant DP is O_answer , and that if the call is MT, the relevant DP is T_answer .

Diagrams showing the information flows for FIGS levels 2 and 3 are given in Annex A.

7.2.1 Mobile Originated and Mobile Terminated Calls

7.2.1.1 Call Start Time

Information regarding a call attempt can be obtained from the *InitialDP* message sent from the gsmSSF to the gsmSCF. This message is sent after a control relationship for the call has been set up between the gsmSSF and gsmSCF. This message will provide notification to the FDS that a FIGS monitored subscriber has made a call **attempt**, or that an attempt is being made to call a FIGS monitored subscriber.

CAMEL Phase 1

The call, however, has not been connected at the time of the *InitialDP* message. The gsmSCF must therefore arm DP *O/T_answer*, so that the gsmSSF will inform the gsmSCF when the called party answers/connects. The gsmSCF arms the DP with message *Request_Report_BCSM_Event* sent to the gsmSSF.

If the called party answers, the gsmSSF sends *Event_Report_BCSM (Notify and Continue)* to gsmSCF. This message provides notification to the FDS that the attempted call has begun. The gsmSCF must then arm DP *O*/*T_Disconnect*, so that the gsmSSF will notify the gsmSCF when the call ends.

If the called party does not answer, the gsmSSF terminates the relationship for the call with the gsmSCF. It does this using message "*ABORT*". This message provides notification to the FDS that the call attempted did not connect.

CAMEL Phase 2

The call, however, has not been connected at the time of the *InitialDP* message. The gsmSCF must therefore arm DP O/T_Answer , so that the gsmSSF will inform the gsmSCF when the called party answers/connects. The following DP's (with trigger events given) must also be armed so that the gsmSCF will be informed if the trigger event occurs:

O_Route_Select_Failure	(call establishment fails, MO calls only)
O/T_Busy	(called party is busy)
O/T_No_Answer	(no answer from called party)
O/T_Abandon	(calling party abandons the call before the called party has answered)
O/T_Not_Reachable	(called party is not reachable)

For the purposes of FIGS, these DP's need only be armed for notification (N).

The gsmSCF arms all these DPs with a single message Request_Report_BCSM_Event, sent to the gsmSSF.

If the trigger event for any of *O_Route_Select_Failure, O/T_Busy, O/T_No_Answer, O/T_Not_Reachable* occurs then the gsmSCF is informed by the gsmSSF of the failure of the call attempt with *Event_Report_BCSM*, enclosing the relevant cause.

If the called party answers, the gsmSSF sends message $Event_Report_BCSM$ to the gsmSCF. This message provides notification to the FDS of the start of a call by a FIGS monitored subscriber. The gsmSCF must then arm DP $O/T_Disconnect$, so that the gsmSSF will notify the gsmSCF when the call ends.

7.2.1.2 Partial Call Records

This functionality is available with CAMEL Phase 2 only.

Using the "Apply Charging" process within CAMEL Phase 2, the gsmSCF can control the duration of a call. The gsmSCF authorises the gsmSSF to allow the call to proceed continue for a certain time. At the conclusion of this time period, the gsmSSF seeks further instructions from the gsmSCF. The gsmSCF can, at this point, authorise the call to continue for another time period (which may be different to the first) or may instruct the gsmSSF to terminate the call.

With regard to FIGS, this functionality can be used to generate partial call records for the gsmSCF, as follows:

After the gsmSCF has received the *InitialDP* message from the gsmSSF, the gsmSCF sends message *Apply_Charging* to the gsmSSF, containing parameter "Tcs", the "call segment" duration. The gsmSSF will then send message *Apply_Charging_Report* to the gsmSCF after *Tcs* seconds. This message c

ontains the duration of the call since the start of charging The gsmSCF may then instruct the gsmSSF to allow the call to continue for another *Tcs* seconds and this sequence of events continues until the call is released. When the call is released, *Apply_Charging_Report* is sent to the gsmSCF.

The gsmSCF can therefore define how often it is to receive partial call records on a per subscriber, per call basis, and can change how often the partial call records are received during a call

7.2.1.3 Call End Time

When either of the calling or called parties releases the call, the *O/T-Disconnect* DP is triggered and message *Event_Report_BCSM* is sent to the gsmSCF. This message provides notification to the FDS of the call end.

7.2.2 Forwarded Call

7.2.2.1 Call Start Time

The forwarded leg "from" the called party to the forwarded-to number is considered as an MO call, originated by the called subscriber, as well as an MT call for the called subscriber. Two separate CAMEL dialogues will therefore be set up.

The CAMEL process for the terminating leg will follow subclause 7.1 as an MT call and the CAMEL process for the "originating" (forwarded) leg will follow subclause 7.1 as an MO call.

7.2.2.2 Partial Call Records

As for subclause 7.1.2.

7.2.2.3 Call End Time

As for subclause 7.1.3.

7.2.3 Supplementary Service Invocation

This functionality is available with CAMEL Phase 2 only.

From CAMEL Phase 2 (GSM 03.78 Release 97), subclause 8.11:

"At the invocation of any of the services ECT, CD and MPTY the MSC/VLR checks whether the criteria for sending a notification is fulfilled, i.e. whether the subscriber is provisioned with the SS-CSI and the particular invoked supplementary service is marked in the SS-CSI. If this is the case a notification is sent to the gsmSCF given by the gsmSCF address contained in the SS-CSI. The processing of the particular SS invocation is not suspended. If the notification criteria is not fulfilled the processing of the particular supplementary service continues unchanged and no notification is sent.

The sending of the notification is independent of call related CAMEL processing, i.e. processing indicated by O/T-CSI."

Annex A (informative): FIGS Data provided by CAMEL Messages

GSM 02.33 lists the information that should be present in FIGS Data messages. Tables A.1 to A.3 show the information required by GSM 02.33 for call start and end and partial call records, and the CAMEL messages, if any, that provide this information. Note that partial call records are only available with FIGS Level 3.

The CAMEL message given for a particular call event, e.g. call end, will not necessarily arrive at that event. The FDS must have the ability to build up a full picture of a call as various CAMEL messages are received.

Information	МО	MT	CF	
Dialled digits	InitialDP (IDP), Called Party BCD Number	IDP, Called Party Number	IDP, Called Party Number	
A party number	IDP, Calling Party Number	IDP, Calling Party Number, if available	<i>IDP, Calling Party</i> <i>Number,</i> if available	
B party number	IDP, Called Party BCD Number	IDP, Called Party Number	IDP, Called Party Number	
Modified B party number	gsmSCF	gsmSCF	gsmSCF	
C party number	n/a	n/a	Called Party Number	
Modified C party number	gsmSCF	gsmSCF	gsmSCF	
CGI (of A party) IDP, Location Number		location number in ISUP signalling, if available	location number in ISUP signalling, if available	
IMSI	IDP, IMSI (of A party)	IDP, IMSI (of B party)	IDP, IMSI (of B party)	
IMEI (of A party)	MEI (of A party) Not available		Not available	
Call Start Time/Date	Phase 1: arrival time of <i>Event_Report_BCSM</i>	Phase 1: arrival time of <i>Event_Report_BCSM</i>	Phase 1: arrival time of <i>Event_Report_BCSM</i>	
	Phase 2: Timestamp on <i>Event_Report_BCSM</i>	Phase 2: Timestamp on <i>Event_Report_BCSM</i>	Phase 2: Timestamp on <i>Event_Report_BCSM</i>	
Call Reference IDP, Call Reference_Number		IDP, Call Reference_Number	IDP, Call Reference_Number	
MO/MT indicator	IDP, Event Type BCSM	IDP, Event Type BCSM	IDP, Event Type BCSM	
Visited MSC address	IDP, MSC Address	IDP, MSC Address	IDP, MSC Address	
Type of serviceIDP, Basic Service Code, if available		IDP, Basic Service Code, if available	IDP, Basic Service Code, if available	

Dialed digits: This always gives (for MO calls) the number originally entered by the party making the call, including any non-numeric characters.

Modified B/C party number: As the number is modified by the gsmSCF itself, it is assumed that the FDS will have direct access to this field and need not scan outgoing messages from the gsmSCF to obtain the field. If, however, the FDS must scan outgoing messages, the field is given in field Destination Routing Address in message Connect.

Cell Global Identifier (CGI): refers to the cell used by the MS at the start of the call.

Information	МО	МТ	CF
A party number	IDP, Calling Party Number	IDP, Calling Party Number, if available	<i>IDP, Calling Party</i> <i>Number,</i> if available
B party number	IDP, Called Party BCD Number	IDP, Called Party Number	IDP, Called Party Number
Modified B party number	gsmSCF	gsmSCF	gsmSCF
CGI	IDP, Location Number	location number in ISUP signalling, if available	location number in ISUP signalling, if available
IMSI	IDP, IMSI (of A party)	IDP, IMSI (of B party)	IDP, IMSI (of B party)
IMEI	Not available	Not available	Not available
Call Duration/end	Phase 1: Arrival time, Phase 2: Timestamp, of <i>Event_Report_BCSM</i> (with <i>Event_Type_BCSM</i> = <i>O</i> / <i>T_Disconnect</i>)	Phase 1: Arrival time, Phase 2: Timestamp, of <i>Event_Report_BCSM</i> (with <i>Event_Type_BCSM</i> = <i>O</i> / <i>T_Disconnect</i>)	Phase 1: Arrival time, Phase 2: Timestamp, of <i>Event_Report_BCSM</i> (with <i>Event_Type_BCSM</i> = O/T_Disconnect)
Call Reference	IDP, Call Reference_Number	IDP, Call Reference_Number	IDP, Call Reference_Number
MO/MT indicator IDP, Event Type BCSM		IDP, Event Type BCSM	IDP, Event Type BCSM

Table A.2:	Required Call End information	ì
------------	-------------------------------	---

CGI. If available, the CGI of the cell used by the MS at the end of the call is used. If this is not available, the CGI of the cell used at the start of the call is given.

Information	МО	МТ	CF
Dialled digits	InitialDP (IDP), Called Party BCD Number	IDP, Called Party Number	IDP, Called Party Number
A party number	IDP, Calling Party Number	IDP, Calling Party Number, if available	<i>IDP, Calling Party</i> <i>Number,</i> if available
B party number	IDP, Called Party BCD Number	IDP, Called Party Number	IDP, Called Party Number
Modified B party number	gsmSCF	gsmSCF	gsmSCF
C party number	n/a	n/a	Called Party Number
Modified C party number	gsmSCF	gsmSCF	gsmSCF
CGI	IDP, Location Number	location number in ISUP signalling, if available	location number in ISUP signalling, if available
IMSI	IDP, IMSI (of A party)	IDP, IMSI (of B party)	IDP, IMSI (of B party)
IMEI	Not available	Not available	Not available
Call Start Time/Date	Phase 1: arrival time of <i>Event_Report_BCSM</i> Phase 2: Timestamp on	Phase 1: arrival time of <i>Event_Report_BCSM</i> Phase 2: Timestamp on	Phase 1: arrival time of <i>Event_Report_BCSM</i> Phase 2: Timestamp on
	Event_Report_BCSM	Event_Report_BCSM	Event_Report_BCSM
Call Duration	Apply_Charging_Report, Time Since Start of Charging	Apply_Charging_Report, Time Since Start of Charging	Apply_Charging_Report, Time Since Start of Charging
Call Reference	IDP, Call Reference_Number	IDP, Call Reference_Number	IDP, Call Reference_Number
MO/MT indicator	IDP, Event Type BCSM	IDP, Event Type BCSM	IDP, Event Type BCSM
Visited MSC address	IDP, MSC Address	IDP, MSC Address	IDP, MSC Address
Type of service	IDP, Basic Service Code, if available	IDP, Basic Service Code, if available	IDP, Basic Service Code, if available

Table A.3: Required Partial Call Information (CAMEL Phase 2 only)

The CAMEL message for SS invocation notification have not yet been defined so the call information for SS invocation notification can only be specified in general terms.

The notification of supplementary service (SS) invocation will be the same as table A.3, except that information field "Type of Service" will be "Type of SS", and "Call Duration" will be "Time of SS invocation". "Type of SS" will be given in the invocation notification sent from the gsmSSF to the gsmSCF. "Time of SS invocation" will be the timestamp in the invocation notification or its time of arrival at the gsmSCF.

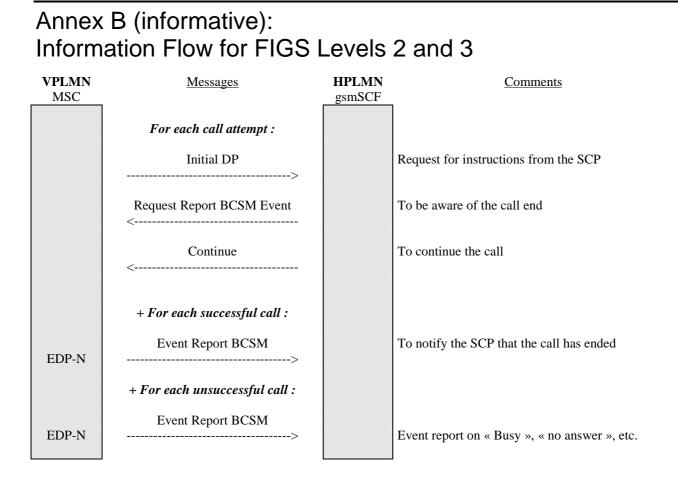


Figure B.1: Message flow for a subscriber monitored using FIGS Level 2

VPLMN MSC	Messages	HPLMN SCP	<u>Comments</u>
	For each call attempt :		
	Initial DP >		Request for instructions from the SCP
_	Apply Charging		To control the call duration
	Request Report BCSM Event	-	To be aware of the call answer & the call end
	<continue< td=""><td></td><td>To continue the call without change of the data by the SCP</td></continue<>		To continue the call without change of the data by the SCP
	+ For each successful call :		
EDP-N	Event Report BCSM		To notify the SCP that the call has been answered by the remote party
	(< Release)		This message is sent during the call only if the call must be released by the SCP because of a fraudulent situation
EDP-N EDP-R	Apply Charging Report 		End of the call : To provide the SCP with the elapsed time since the start of charging To notify the SCP that the call has ended Release is sent to stop the call at the end
EDP-N	+ For each unsuccessful call : Event Report BCSM		Event report on « Busy », « no answer », etc

Figure B.2: Message flow for a subscriber monitored using FIGS Level 3

ETSI TS 143 031 V4.0.0 (2001-03)

Annex C (informative): Change History

Status of Technical Specification GSM 03.31: stage 2 of FIGS				
Date	Comments			
		No Phase 1		
March 1998	1.0.0	(cleaned up by SMG-PN) to SMG#25 for information		
June 1998	2.0.0	to SMG#26 for approval		
June 1998 7.0.0 Specification approved by SMG#26		Specification approved by SMG#26		
April 2000	oril 20008.0.0Release 1999 version			

	Change history					
TSG SA#	Spec	Version	CR	<phase></phase>	New Version	Subject/Comment
SP-11	03.31	8.0.0	-	Rel-4	43.031 v 4.0.0	Upgrade to Release 4 (3GPP numbering)

History

Document history			
V4.0.0 March 2001 Publication		Publication	