# ETSI TS 136 523-3 V16.8.0 (2021-05)



## LTE;

Evolved Universal Terrestrial Radio Access (E-UTRA) and Evolved Packet Core (EPC);
User Equipment (UE) conformance specification;
Part 3: Test suites
(3GPP TS 36.523-3 version 16.8.0 Release 16)



# Reference RTS/TSGR-0536523-3vg80 Keywords LTE

#### **ETSI**

650 Route des Lucioles F-06921 Sophia Antipolis Cedex - FRANCE

Tel.: +33 4 92 94 42 00 Fax: +33 4 93 65 47 16

Siret N° 348 623 562 00017 - APE 7112B Association à but non lucratif enregistrée à la Sous-Préfecture de Grasse (06) N° w061004871

#### Important notice

The present document can be downloaded from: http://www.etsi.org/standards-search

The present document may be made available in electronic versions and/or in print. The content of any electronic and/or print versions of the present document shall not be modified without the prior written authorization of ETSI. In case of any existing or perceived difference in contents between such versions and/or in print, the prevailing version of an ETSI deliverable is the one made publicly available in PDF format at <a href="https://www.etsi.org/deliver">www.etsi.org/deliver</a>.

Users of the present document should be aware that the document may be subject to revision or change of status.

Information on the current status of this and other ETSI documents is available at

<a href="https://portal.etsi.org/TB/ETSIDeliverableStatus.aspx">https://portal.etsi.org/TB/ETSIDeliverableStatus.aspx</a>

If you find errors in the present document, please send your comment to one of the following services: https://portal.etsi.org/People/CommiteeSupportStaff.aspx

## Notice of disclaimer & limitation of liability

The information provided in the present deliverable is directed solely to professionals who have the appropriate degree of experience to understand and interpret its content in accordance with generally accepted engineering or other professional standard and applicable regulations.

No recommendation as to products and services or vendors is made or should be implied.

No representation or warranty is made that this deliverable is technically accurate or sufficient or conforms to any law and/or governmental rule and/or regulation and further, no representation or warranty is made of merchantability or fitness for any particular purpose or against infringement of intellectual property rights.

In no event shall ETSI be held liable for loss of profits or any other incidental or consequential damages.

Any software contained in this deliverable is provided "AS IS" with no warranties, express or implied, including but not limited to, the warranties of merchantability, fitness for a particular purpose and non-infringement of intellectual property rights and ETSI shall not be held liable in any event for any damages whatsoever (including, without limitation, damages for loss of profits, business interruption, loss of information, or any other pecuniary loss) arising out of or related to the use of or inability to use the software.

## **Copyright Notification**

No part may be reproduced or utilized in any form or by any means, electronic or mechanical, including photocopying and microfilm except as authorized by written permission of ETSI.

The content of the PDF version shall not be modified without the written authorization of ETSI.

The copyright and the foregoing restriction extend to reproduction in all media.

© ETSI 2021. All rights reserved.

## Intellectual Property Rights

#### **Essential patents**

IPRs essential or potentially essential to normative deliverables may have been declared to ETSI. The declarations pertaining to these essential IPRs, if any, are publicly available for **ETSI members and non-members**, and can be found in ETSI SR 000 314: "Intellectual Property Rights (IPRs); Essential, or potentially Essential, IPRs notified to ETSI in respect of ETSI standards", which is available from the ETSI Secretariat. Latest updates are available on the ETSI Web server (https://ipr.etsi.org/).

Pursuant to the ETSI Directives including the ETSI IPR Policy, no investigation regarding the essentiality of IPRs, including IPR searches, has been carried out by ETSI. No guarantee can be given as to the existence of other IPRs not referenced in ETSI SR 000 314 (or the updates on the ETSI Web server) which are, or may be, or may become, essential to the present document.

#### **Trademarks**

The present document may include trademarks and/or tradenames which are asserted and/or registered by their owners. ETSI claims no ownership of these except for any which are indicated as being the property of ETSI, and conveys no right to use or reproduce any trademark and/or tradename. Mention of those trademarks in the present document does not constitute an endorsement by ETSI of products, services or organizations associated with those trademarks.

**DECT**<sup>TM</sup>, **PLUGTESTS**<sup>TM</sup>, **UMTS**<sup>TM</sup> and the ETSI logo are trademarks of ETSI registered for the benefit of its Members. **3GPP**<sup>TM</sup> and **LTE**<sup>TM</sup> are trademarks of ETSI registered for the benefit of its Members and of the 3GPP Organizational Partners. **oneM2M**<sup>TM</sup> logo is a trademark of ETSI registered for the benefit of its Members and of the oneM2M Partners. **GSM**<sup>®</sup> and the GSM logo are trademarks registered and owned by the GSM Association.

# Legal notice

This Technical Specification (TS) has been produced by the ETSI 3<sup>rd</sup> Generation Partnership Project (3GPP).

The present document may refer to technical specifications or reports using their 3GPP identities. These shall be interpreted as being references to the corresponding ETSI deliverables.

The cross reference between 3GPP and ETSI identities can be found under <a href="http://webapp.etsi.org/key/queryform.asp">http://webapp.etsi.org/key/queryform.asp</a>.

# Modal verbs terminology

In the present document "shall", "shall not", "should", "should not", "may", "need not", "will", "will not", "can" and "cannot" are to be interpreted as described in clause 3.2 of the <u>ETSI Drafting Rules</u> (Verbal forms for the expression of provisions).

"must" and "must not" are NOT allowed in ETSI deliverables except when used in direct citation.

# Contents

Intelle	ectual Property Rights	2
Legal	notice	2
Moda	ıl verbs terminology	2
Forew	vord	15
Introd	luction	15
1	Scope	16
2	References	16
3	Definitions and abbreviations	19
3.1	Definitions	19
3.2	Abbreviations	19
4	E-UTRAN/SAE system architecture and test models	20
4.1	Test system architecture	
4.1.1	General system architecture	
4.1.2	Component architecture	21
4.2	E-UTRAN test models	
4.2.1	Layer 2 test models	
4.2.1.1	·	
4.2.1.2		
4.2.1.3		
4.2.1.3		
4.2.1.3		
4.2.1.3 4.2.2	RRC test model	
4.2.3	DRB test model	
4.2.4 4.2.4.1	IP Test Model	
4.2.4.1		
4.2.4.2	<b>8</b>	
4.2.4.2		
4.2.4.2		
4.2.4.3	e	
4.2.4.4	C	
4.2.4.5		
4.2.4.6	5 IP Addresses Guidelines	33
4.2.4.6	5.1 Common Structure of IP Addresses	33
4.2.4.6	6.2 Common Requirements regarding IP Addresses	34
4.2.4.6		
4.2.4.7		
4.2.4.7		
4.2.4.7		
4.2.4.7		
4.2.4.7		
4.2.4A		
4.2.4A		
4.2.4A 4.2.4A		
4.2.4A 4.2.4A		
4.2.4A		
4.2.4A		
4.2.4B	•	
4.2.4B		
4.2.4B		
4.2.4B		
4.2.5	IP model extension for IMS	50
4.2.5.1	l IPsec	51
1251		51

4.2.5.1.2	SAD and SPD	
4.2.5.2	Signalling Compression (SigComp)	
4.2.5.3	SIP TTCN-3 Codec	
4.2.6	Support of DSMIPv6	
4.2.7	MBMS test model	
4.2.8	OCNG test model	
4.2.9	Device-to-Device Proximity Services test model	
4.2.9.1	ProSe Function test model	57
4.2.9.2	Direct Discovery test model	57
4.2.9.3	Direct Communication test model	58
4.2.10	SC-PTM test model	59
4.2.11	V2X Services test model	60
4.2.12	Aerial UE test model	61
4.3	SAE Test Model	62
4.3.1	NAS Test Model	62
4.4	Inter RAT Test Model	63
4.4.1	E-UTRAN-UTRAN Inter RAT Test Model	63
4.4.1.1	User data over UTRAN	63
4.4.1.1.1	Raw user data over UTRAN	
4.4.1.1.2	IP data over UTRAN	
4.4.1.1.3	Routing IP data	65
4.4.2	E-UTRAN-GERAN Inter RAT Test Model	
4.4.2.1	User data over GERAN	
4.4.2.1.1	Raw user data over GERAN	
4.4.2.1.2	IP data over GERAN	
4.4.2.1.3	Routing IP data	
4.4.3	E-UTRAN-CDMA2000 Inter RAT Test Model	
4.4.3.1	E-UTRAN-CDMA2000 HRPD Inter RAT Test Model	
4.4.3.2	E-UTRAN-CDMA2000 1xRTT Inter RAT test model	
4.4.4	E-UTRAN FDD-TDD Inter RAT Test Model	
4.4.5	E-UTRAN-UTRAN-GERAN Inter RAT Test Model	
4.4.6	3GPP-WLAN Inter working Test Model	
4.4.6.1	E-UTRAN-WLAN Inter working Test Model	
4.4.6.2	UTRAN-WLAN Inter working Test Model	
4.5	Generic WLAN Test Model	
4.5.1	WLAN Access Point	
4.5.2	ePDG/AAA-Server Emulation.	
4A N	B-IoT system architecture and test models	
4A.1	Test system architecture	83
4A.2	NB-IoT test models	83
4A.2.1	Layer 2 test models	83
4A.2.1.1	Layer 2 loopback mode for CP mode	83
4A.2.1.2	MAC test model (CP mode)	85
4A.2.1.3	RLC test model (CP mode)	86
4A.2.1.4	PDCP test model	87
4A.2.2	RRC / NAS test model	88
	pper Tester Interface	
5.1	Definitions	
5.2	Upper Tester ASPs	89
6 A	SP specifications	95
6.1	General Requirements and Assumptions	
6.1.1	IP ASP requirements	
6.1.2	Enhancement of IP ASP for handling IMS signalling	
6.2	E-UTRAN ASP Definitions	
6.2.1	Configuration Primitives	
6.2.2	Signalling Primitives	
6.2.3	Co-ordination Messages between NAS Emulation PTC and EUTRA PTC	
6.3	UTRAN ASP Definitions	
6.3.1	Void	
6.3.2	ASPs for Data Transmission and Reception	90

6.4	GERAN ASP Definitions	
6.4.1	ASPs for Control Primitive Transmission	100
6.4.2	ASPs for Data Transmission and Reception	102
6.5	NB-IoT ASP Definitions	105
6.5.1	Configuration Primitives	105
6.5.2	Signalling Primitives	
6.5.3	Co-ordination Messages between NAS Emulation PTC and NBIOT PTC	106
7 E	LITPAN/SAE Test Methods and Design Considerations	100
	-UTRAN/SAE Test Methods and Design Considerations	
7.1	Channel Mapping	
7.1.1	PDCCH Candidate Selection	
7.1.1.1	FDD candidates selection	
7.1.1.2	TDD candidates selection	
7.1.1.2.1	TDD candidates selection in special subframes	
7.1.2	ePDCCH Candidate Selection	
7.1.2.1 7.1.2.2	FDD candidates selection	
7.1.2.2	TDD candidates selection	
7.1.3 7.1.4	MPDCCH Candidate Selection	
7.1. <del>4</del> 7.2	LAA Considerations	
7.2.1	Uplink Grant  Exception TC list	
7.2.1	•	
7.3 7.3.1	Downlink Resource Allocation	
7.3.1 7.3.1.1	Default DCI Format to be used in test cases configuring MIMO	
7.3.1.1	Radio parameters configured	
7.3.2.1	HARQ Retransmission when MIMO is configured	
7.3.2.1	General DL scheduling scheme	
7.3.3.1	Additional rules for BCCH scheduling scheme	
7.3.3.1.1	BCCH with DCI combination 1	
7.3.3.1.2		
7.3.3.1.2	Additional rules for PCCH specific scheduling scheme	
7.3.3.2.1	PCCH with DCI combination 1	
7.3.3.2.2		
7.3.3.3	Additional rules for RAR specific scheduling scheme	
7.3.3.3.1	RAR with DCI combination 1	
7.3.3.3.2		
7.3.3.4	Additional rules for UE-dedicated scheduling scheme in normal mode	
7.3.3.5	DL Resource allocation bitmaps	
7.3.3.5.1	DCI combination 1	
7.3.3.5.2	DCI combination 2	
7.3.3.6	UE-dedicated scheduling scheme in explicit mode	
7.3.3.6.1	DL Scheduling in Transport Block Size Selection Test Cases	
7.3.3.7	Resource allocation sheets	
7.3.3.8	MPDCCH DL DCI formats	
7.3.3.8.1	BCCH	
7.3.3.8.2	PCCH	135
7.3.3.8.3	RAR	135
7.3.3.8.4	UE-dedicated scheduling	135
7.3.3.9	DL Resource allocation bitmaps for BL/CE UE	136
7.3.3.9.1	DCI combination 1	136
7.4	Cell Configurations	138
7.4.1	Cell Configuration Types	138
7.4.2	Cell Power Change	
7.4.3	E-UTRAN cell identity	138
7.4.3.1	Timing parameters of cells	
7.4.4	Cell configurations for NAS test cases	
7.4.5	Configuration of Multi-Cell Environment	
7.5	TDD Considerations	
7.5.1	FDD vs. TDD implementation	
7.5.2	Guideline for FDD vs. TDD verification	
7.6	Special RLC Modes	141
761	Suppression of RLC Acknowledgements	141

7.6.2	Modification of VT(S)	142
7.7	System information	
7.7.1	System information broadcasting	
7.7.2	Scheduling information	
7.7.2a	Scheduling information for BR System information	
7.7.3	System information modification	
7.7.3.1	Non-PWS System Information modification	
7.7.3.1.1	UE in Idle_mode	
7.7.3.1.2	UE in connected mode	
7.7.3.2	PWS System Information modification	
7.8	Timers and Timing Considerations	
7.8.1	Auxiliary timers	
7.8.2	RRC timers reconfiguration	
7.8.3	MAC TA timer reconfiguration	
7.8.4	Non-protocol timers	
7.8.5	Timing information	
7.9	Error Indication	
7.10	Race Conditions	
7.11	Radio Link Failure	
7.12	Test method for RRC signalling latency	
7.12.1	Procedure delays in PUCCH synchronized state	
7.12.2	Procedure delays when RACH procedure required	
7.13	RLC test method for scheduled data	
7.14	IP packets for Loopback Mode	
7.14.1	IP packets used for Loopback Mode A	
7.14.2	IP packets used for Loopback Mode B	
7.15	Connected Mode DRX	
7.16	Handover Sequences	
7.16.1	Sequence of inter-cell handover	
7.16.1a	Sequence of inter-cell CA handover (more than one CC before and after handover)	
7.16.2	Sequence of intra-cell handover.	
7.16.3	UL Grants used in RA procedure during handover	
7.17	Simulation of PDCP MAC-I Failure in UE	
7.17.1	Integrity and ciphering not yet activated	
7.17.2	Integrity and/or ciphering already activated	
7.18	RRC Connection Release Sequence	
7.18a	RRC Connection Release Sequence for BL/CE UE	
7.19	DL CCCH Message and Contention Resolution MAC Control Element transmission in one MAC PDU	
	or in separate MAC PDUs	171
7.20	RRC Connection Reconfiguration Sequence (Measurement Control)	
7.21	Inter-RAT - GERAN special issues	
7.21.1	Timeslot assigned for GERAN CS traffic	
7.21.2	Subchannel used in GERAN L2 access message	
7.21.3	Paging in GERAN	
7.22	EUTRAN RSRQ Calculations	
7.22.1	Assumptions	
7.22.2	The Ideal Calculation	
7.22.3	Additional RSRQ Calculations For Fixing Boundary Values	173
7.23	Test method for eICIC and feICIC	
7.24	Carrier Aggregation Signalling Sequences	
7.24.1	Initial configuration of Pcell	
7.24.2	Initial configuration of SCell	
7.24.3	Scell Addition and/or release	
7.25	Test method for MBMS	
7.25.1	Schedule transmission of MCCH messages	
7.25.2	MCCH change notification	
7.25.3	MTCH data scheduling	
7.26	Type B FDD Half-Duplex Considerations	
7.27	Test method for Device-to-Device Proximity Services	177
7.27.1	Direct Discovery test method	
7.27.2	Direct Communication test method	
7.27.2.1	Synchronisation and SBCCH transmission	178

7.27.2.2	Sidelink data transmission/reception	178
7.28	Test method for SC-PTM	
7.28.1	Schedule transmission of SC-MCCH messages	
7.28.2	SC-MCCH information change	179
7.28.3	SC-MTCH data scheduling	179
7.29	Test method for V2X Services	179
7.29.1	Synchronisation and SBCCH transmission	179
7.29.2	Sidelink data transmission/reception	179
7.29.3	Congestion	
7.29.4	UE transmission/reception over Uu	
7.30	Test method for UL Data Compression (UDC)	
7.30.1	General	181
7.30.2	Initialization	
7.30.3	Compression and decompression	
7.31	Test method for QoE Measurement Collection	181
7A N	NB-IoT Test Methods and Design Considerations	182
7A.1	Physical signals and channels.	
7A.2	System information	
7A.2.1	System information broadcasting in general.	
7A.2.2	System information scheduling and synchronisation signals	
7A.2.2.1	· · · · · · · · · · · · · · · · · · ·	
7A.2.2.2		
7A.2.2.3		
7A.2.2.3	· · · · · · · · · · · · · · · · · · ·	
7A.2.2.3		
7A.2.3	System information modification	
7A.3	Search space configurations	
7A.3.1	Type1CSS - Paging	187
7A.3.2	Type2CSS – Random access	
7A.3.3	UESS	187
7A.4	Timing considerations	188
7A.4.1	Random access procedure	188
7A.4.2	Uplink transmissions	189
7A.4.3	Downlink transmissions	190
7A.4.4	Half-duplex mode	190
7A.4.5	Conclusions	
7A.5	Scheduling requests and scheduling of UL grants	
7A.5.1	RACH procedure mode	
7A.5.2	Polling mode	192
7A.6	Scheduling requirements	192
7A.6.1	Random access procedure	192
7A.6.2	Downlink transmissions	
7A.6.3	Periodic uplink grants	
7A.6.4	HARQ re-transmissions	
7A.6.4.1	- <b>I</b>	
7A.6.4.2		
7A.6.5	Timing info for UL messages	
7A.6.6	Uplink time alignment	
7A.7	RRC Connection Release Sequence	
7A.8	DL RRC Message and UE Contention Resolution Identity MAC CE transmission in one MAC P	
	in separate MAC PDUs	
7A.8.1	DL CCCH Message	
7A.8.2	DL DCCH Message	
7A.9	Cell Configuration	
7A.9.1	Cell Power Change	
7A.9.2	Timing Parameters of Cells	
7A.9.3	Configuration of Multi-Cell Environment	
7A.10	Timers and Timing Restrictions	
7A.11	Error Indication	
7A.12	NBIOT RSRQ Calculations	
7A.13	RRC Connection Suspend and Resume	199

8 8.1	Other SS Requirements with TTCN-3 impact	
	•	
8.2	External Function Definitions	
9	IXIT Proforma	
9.1	E-UTRAN PIXIT	
9.2	MultiRAT PIXIT	
9.3	NB-IoT PIXIT	213
10	Postambles	213
10.1	Postambles for E-UTRA to UTRA tests	
10.1.1	UE postamble states and procedures for E-UTRA to UTRA	
10.1.2		
10.1.2	.1 Procedure	215
10.1.3		
10.1.3		
10.1.4	$\mathcal{E}$ 1 1	
10.1.4		
10.1.5	CS fallback procedure	
10.1.5 10.2	.1 Procedure	
10.2	UE postamble states and procedures for E-UTRA to GERAN test cases	
10.2.1	•	
10.2.2	•	
10.2.3		
10.2.3	•	
10.2.4		
10.2.4	•	
10.2.5	CS fallback procedure	226
10.2.5	.1 Procedure	226
10.3	Postambles for E-UTRA test cases	
10.3.1	UE postamble states and procedures for E-UTRA test cases	
10.3.2	1	
10.3.2		
10.3.3	Switch/Power off procedure in State E2 and E3	
10.3.3 10.3.3		
10.3.3 10.3.4		
10.3.4	<u>*</u>	
10.3.5		
10.3.5	1 , 5	
10.4	Postambles for E-UTRA to HRPD test cases	
10.4.1	UE postamble procedures for E-UTRA to HRPD (No Pre-Registration)	231
10.4.1		
10.4.1		
10.5	Postambles for NB-IoT test cases	
10.5.1	UE postamble states and procedures for NB-IoT test cases	
10.5.2	1	
10.5.2		
10.5.3 10.5.3	Switch/Power off procedure in State N2 and N3	
10.5.4		
10.5.4		
10.5.5	Automatic selection mode procedure in State N5 (current cell, neighbour cell)	
10.5.5		
10.6	Postambles for WLAN test cases	
10.6.1	UE postamble states and procedures for WLAN test cases	
10.6.2	IMS Deregistration	
10.6.2		
10.6.3		
10.6.3		
1064	WI AN AP disassociation	237

10.6.4	.1 Procedure	237
11	Guidelines on test execution	
11.1	EUTRA single technology	
11.1.1	Replacement of test case execution	
11.2	EUTRA - UTRA - GERAN	
11.2.1	UTRA configured – GERAN not configured	
11.2.1		
11.2.1. 11.2.2	Tr &	
11.2.2		
11.2.3	· · · · · · · · · · · · · · · · · · ·	
11.2.4	· · · · · · · · · · · · · · · · · · ·	
11.2.4	11 9	
11.2.5	Replacement of test case execution	
11.3	EUTRA inter-band	
11.3.1	Primary operating band	
11.3.2	Secondary operating band for inter-band cells	244
11.3.3	Replacement of test case execution	
11.3.4	Inter-band MBMS	
11.4	EUTRA CA	
11.4.1	CA contiguous Intra-band operation	
11.4.2	- · · · · · · · · · · · · · · · · · · ·	
11.4.3	CA non-contiguous Intra-band operation	
11.5	EUTRA MFBIEUTRA DC	
11.6	EUTRA DC	231
Anne	x A (normative): Test Suites	253
A.1	Baseline of specifications	253
A.2	E-UTRA Test Suites.	
Α.Δ	E-UTRA Test Suites	233
	x B (informative): Style Guides	
		275
Anne	x B (informative): Style Guides	<b>275</b>
Anne	x B (informative): Style Guides	
Anne	x B (informative): Style Guides	
<b>Anne</b> B.1 B.2	x B (informative): Style Guides	
Anne B.1 B.2 B.3	x B (informative): Style Guides	
Anne. B.1 B.2 B.3 B.3.1	x B (informative): Style Guides	
Anne. B.1 B.2 B.3 B.3.1 B.3.2	x B (informative): Style Guides	
Anne B.1 B.2 B.3 B.3.1 B.3.2 B.3.3 B.3.4	x B (informative): Style Guides	
Anne B.1 B.2 B.3 B.3.1 B.3.2 B.3.3 B.3.4	x B (informative): Style Guides	
Anne B.1 B.2 B.3 B.3.1 B.3.2 B.3.3 B.3.4 B.4 B.4.1	x B (informative): Style Guides	
Anne B.1 B.2 B.3 B.3.1 B.3.2 B.3.3 B.3.4 B.4 B.4.1 B.4.2	Introduction  General Requirements for TTCN-3 Implementations  Naming Conventions  Prefixes and Restrictions for TTCN-3 Objects  Void  Void  Identifiers consisting of more than one Name  Implementation Issues  Control part  Top Level Test Case Definitions	
Anne B.1 B.2 B.3 B.3.1 B.3.2 B.3.3 B.3.4 B.4 B.4.1	Introduction  General Requirements for TTCN-3 Implementations  Naming Conventions  Prefixes and Restrictions for TTCN-3 Objects  Void  Void  Identifiers consisting of more than one Name  Implementation Issues  Control part  Top Level Test Case Definitions  Inter Component Communication	
B.1 B.2 B.3 B.3.1 B.3.2 B.3.3 B.3.4 B.4.1 B.4.2 B.4.3	Introduction  General Requirements for TTCN-3 Implementations  Naming Conventions  Prefixes and Restrictions for TTCN-3 Objects  Void  Void  Identifiers consisting of more than one Name  Implementation Issues  Control part  Top Level Test Case Definitions	
Anne B.1 B.2 B.3 B.3.1 B.3.2 B.3.3 B.3.4 B.4.1 B.4.2 B.4.3 B.4.3	Introduction  General Requirements for TTCN-3 Implementations  Naming Conventions  Prefixes and Restrictions for TTCN-3 Objects  Void  Void  Identifiers consisting of more than one Name  Implementation Issues  Control part  Top Level Test Case Definitions  Inter Component Communication  Encoding Information.  Verdict Assignment	
Anne B.1 B.2 B.3 B.3.1 B.3.2 B.3.3 B.3.4 B.4.1 B.4.2 B.4.3 B.4.4 B.4.5	Introduction  General Requirements for TTCN-3 Implementations  Naming Conventions  Prefixes and Restrictions for TTCN-3 Objects  Void  Void  Identifiers consisting of more than one Name  Implementation Issues  Control part  Top Level Test Case Definitions  Inter Component Communication  Encoding Information.  Verdict Assignment  1 PASS verdict assignment.	
B.1 B.2 B.3 B.3.1 B.3.2 B.3.3 B.3.4 B.4 B.4.1 B.4.2 B.4.3 B.4.4 B.4.5 B.4.5	Introduction  General Requirements for TTCN-3 Implementations  Naming Conventions  Prefixes and Restrictions for TTCN-3 Objects  Void	
Anne B.1 B.2 B.3 B.3.1 B.3.2 B.3.3 B.3.4 B.4.1 B.4.2 B.4.3 B.4.5 B.4.5 B.4.5.5	Introduction  General Requirements for TTCN-3 Implementations  Naming Conventions Prefixes and Restrictions for TTCN-3 Objects Void Void Identifiers consisting of more than one Name  Implementation Issues Control part Top Level Test Case Definitions Inter Component Communication Encoding Information Verdict Assignment  PASS verdict assignment PASS verdict assignment FAIL or INCONC verdict assignment Verdict assignment in default behaviour Default Behaviour	
Anne: B.1 B.2 B.3 B.3.1 B.3.2 B.3.3 B.3.4 B.4.1 B.4.2 B.4.3 B.4.5 B.4.5 B.4.5.5 B.4.5.6 B.4.7	Introduction  General Requirements for TTCN-3 Implementations  Naming Conventions  Prefixes and Restrictions for TTCN-3 Objects  Void  Void  Identifiers consisting of more than one Name  Implementation Issues  Control part  Top Level Test Case Definitions Inter Component Communication Encoding Information  Verdict Assignment  PASS verdict assignment  PASS verdict assignment  Verdict assignment in default behaviour Default Behaviour Templates for Sending and Receiving.	
B.1 B.2 B.3 B.3.1 B.3.2 B.3.3 B.3.4 B.4.1 B.4.2 B.4.3 B.4.5 B.4.5 B.4.5 B.4.5 B.4.5 B.4.5 B.4.5 B.4.5 B.4.5 B.4.5 B.4.5 B.4.5 B.4.6 B.4.7 B.4.8	Introduction  General Requirements for TTCN-3 Implementations  Naming Conventions	
Anne B.1 B.2 B.3 B.3.1 B.3.2 B.3.3 B.3.4 B.4.1 B.4.2 B.4.3 B.4.4 B.4.5 B.4.5 B.4.5 B.4.5 B.4.5 B.4.5 B.4.5	Introduction  General Requirements for TTCN-3 Implementations  Naming Conventions.  Prefixes and Restrictions for TTCN-3 Objects.  Void.  Void.  Identifiers consisting of more than one Name  Implementation Issues.  Control part.  Top Level Test Case Definitions.  Inter Component Communication.  Encoding Information.  Verdict Assignment.  1 PASS verdict assignment.  2 FAIL or INCONC verdict assignment.  3 Verdict assignment in default behaviour.  Default Behaviour.  Templates for Sending and Receiving.  Logging.  1 Prose Step Numbers.	
Anne B.1 B.2 B.3 B.3.1 B.3.2 B.3.3 B.3.4 B.4.1 B.4.2 B.4.3 B.4.4 B.4.5 B.4.5 B.4.5 B.4.5 B.4.5 B.4.5 B.4.5 B.4.5 B.4.8 B.4.8	Introduction  General Requirements for TTCN-3 Implementations  Naming Conventions Prefixes and Restrictions for TTCN-3 Objects Void Void Identifiers consisting of more than one Name  Implementation Issues Control part Top Level Test Case Definitions Inter Component Communication Encoding Information. Verdict Assignment PASS verdict assignment PASS verdict assignment Verdict assignment in default behaviour Default Behaviour Templates for Sending and Receiving Logging I Prose Step Numbers Top level comments	
Anne B.1 B.2 B.3 B.3.1 B.3.2 B.3.3 B.3.4 B.4.1 B.4.2 B.4.3 B.4.4 B.4.5 B.4.5 B.4.5 B.4.5 B.4.5 B.4.5 B.4.5	Introduction  General Requirements for TTCN-3 Implementations  Naming Conventions Prefixes and Restrictions for TTCN-3 Objects Void Void Identifiers consisting of more than one Name  Implementation Issues Control part Top Level Test Case Definitions Inter Component Communication Encoding Information Verdict Assignment PASS verdict assignment PASS verdict assignment Verdict Assignment in default behaviour Default Behaviour Templates for Sending and Receiving Logging Prose Step Numbers Top level comments Mapping of DRBs	
Anne B.1 B.2 B.3 B.3.1 B.3.2 B.3.3 B.3.4 B.4.1 B.4.2 B.4.3 B.4.4 B.4.5 B.4.5 B.4.5 B.4.5 B.4.5 B.4.5 B.4.5 B.4.5 B.4.8 B.4.8	Introduction  General Requirements for TTCN-3 Implementations  Naming Conventions Prefixes and Restrictions for TTCN-3 Objects Void Void Identifiers consisting of more than one Name  Implementation Issues Control part Top Level Test Case Definitions Inter Component Communication Encoding Information. Verdict Assignment PASS verdict assignment PASS verdict assignment Verdict assignment in default behaviour Default Behaviour Templates for Sending and Receiving Logging I Prose Step Numbers Top level comments	

C.1	ASP Design	283
C.2	SS State Model	284
Annex	ex D (informative) TTCN-3 Definitions	287
D.1	EUTRA_ASP_TypeDefs	287
D.1.1	ASN1_Container	
D.1.2	System_Configuration	
D.1.3	Cell_Configuration	
D.1.3.1	· · · · · · · · · · · · · · · · · · ·	
D.1.3.2	_ 6 _	
D.1.3.2		
D.1.3.2	· · · · · · · · · · · · · · · · · · ·	
D.1.3.2	• –	
D.1.3.3	·	
D.1.3.4		
D.1.3.5	· · · · · · · · · · · · · · · · · · ·	
D.1.3.6		
D.1.3.7	7 Paging_Control	327
D.1.3.8	8 UE_Specific_Channel_Configuration	327
D.1.3.8	8.1 UE_Specific_Channel_Configuration_DL	329
D.1.3.8	8.2 UE_Specific_Channel_Configuration_UL	330
D.1.3.9	9 Carrier_Aggregation	331
D.1.3.1	10 OCNG_Config	334
D.1.3.1	<u> </u>	
D.1.4	Cell_Power_Attenuation	
D.1.5	Radio_Bearer_Configuration	
D.1.5.1	· · · · · · · · · · · · · · · · · · ·	
D.1.5.2	· ·	
D.1.5.3	· · · · · · · · · · · · · · · · · · ·	
D.1.6	AS_Security	
D.1.7	Semi_Persistent_Scheduling	
D.1.8	Paging_Trigger	
D.1.9	L1_MAC_Indication_Control	
D.1.10		
D.1.11		
D.1.12		
D.1.13		
D.1.14		
D.1.15	<del>-</del>	
D.1.16	·	
D.1.17	• —	
D.1.18		
D.1.19	= 0	
D.1.20	= 66	
D.1.21	1 - 1 - 1	
	EUTRA_ASP_DrbDefs	
D.2.1	MBMS_MRB_Primitive_Definitions	
D.2.2	System_Interface	362
D.3	EUTRA_NB_ASP_L2DataDefs	363
D.3.1	PDU_TypeDefs	
D.3.1.1	- *I	
D.3.1.2	<del>-</del>	
D.3.1.2		
D.3.1.3		
D.3.2		

D.3.2.1	DRB_Common	383
D.3.2.2	Downlink	384
D.3.2.3	Uplink	385
D.4 E	EUTRA_ASP_SrbDefs	385
D.4.1	SRB_DATA_ASPs	
D.4.2	Port_Definitions	
D.5 II	P_ASP_TypeDefs	200
D.5.1		
D.5.1 D.5.2	IP_Common	
D.5.2 D.5.3	IP_Config IPsec_Config	
D.5.3 D.5.4	IP_SocketHandling	
D.5.4.1	Socket_Common	
D.5.4.1 D.5.4.2	Socket_Datagram	
D.5.4.3	TCP_Socket	
D.5.4.4	UDP_Socket	
D.5.4.5	ICMP_Socket	
D.5.4.6	Socket_Primitives	
D.5.5	System_Interface	
	• –	
D.6 N	NasEmu_AspTypes_EUTRA	
D.6.1	System_Interface	409
D.7 E	EUTRA_CommonDefs	410
D.7.1	Common_Types	
D.7.1 D.7.2	Common_Constants	
D.7.2 D.7.3	RRC_Nested_Types	
D.7.4	ASP_CommonPart	
D.7.4.1	ASP_CommonPart_Definitions	
D.7.4.1.1		
D.7.4.2	REQ_ASP_CommonPart	
D.7.4.3	CNF_ASP_CommonPart	
D.7.4.4	IND_ASP_CommonPart	
D.7.5	MBMS_CommonDefs	
D 0 C		
	CDMA2000_ASP_TypeDefs	
D.8.1	CDMA2000_Common	
D.8.1.1	CDMA2000_SystemContants	
D.8.1.2	CDMA2000_Routing	
D.8.1.3	CDMA2000_TimingInfo	
D.8.1.4	CDMA2000_ReqAspCommonPart	
D.8.1.5	CDMA2000_IndAspCommonPart	
D.8.1.6 D.8.2	CDMA2000_CnfAspCommonPartCDMA2000_PowerLevel	
D.8.2 D.8.3	CDMA2000_FowerLever	
D.8.3 D.8.4	CDMA2000_Data	
D.8.5	CDMA2000_Cencollingulation	
D.8.5.1	CDMA2000_PDN_Defs	
D.8.5.1 D.8.5.2	CDMA2000_F DN_Dets	
D.8.5.2 D.8.5.3	HRPD Indications	
D.8.5.4	HRPD_Commands	
D.8.5.4 D.8.6	CDMA2000_RTT1X	
D.8.6.1	RTT1X_Indications	
D.8.6.2	RTT1X_commands	
D.8.0.2 D.8.7	System_Interface	
	CDMA2000_CommonDefs	
	EUTRA_ASP_CDMA2000TunnellingDefs	
	-	
	EUTRA_ASP_VirtualNoiseDefs	
11 12 E	ITRAN ASP VirtualNoiseDefs	116

D.13 WLAN_ASP_TypeDefs	
D.13.1 Common	
D.13.3 WLAN_ePDG	
D.14 SideLinkUE_ASP_TypeDefs	461
D.14.1 SideLinkUE_Data	461
D.14.2 SideLinkUE_Configuration	
D.14.2.1 SL_Routing_Timing	
D.14.2.2 SL_SystemRequestAsp  D.14.2.2.1 SL_RequestAspCommon_Part	
D.14.2.2.2 Discovery_Specific	
D.14.2.2.3 Communication_Specific	471
D.14.2.2.4 SL_Security	
D.14.2.2.5 V2X_Specific	
D.14.2.4 SL_SystemColliminAsp	
D.14.2.5 SL_System_Interface	
D.15 CommonDefs	486
D.16 CommonAspDefs	491
D.16.1 Cell_Configuration_Common	
D.16.2 MAC_Layer	
D.16.3 System_Indications	
D.16.4 ASP_CommonPart  D.16.4.1 ASP_CommonPart_Definitions	
D.16.4.1.1 Routing_Info	
D.16.4.1.2 Timing_Info	
D.16.4.2 REQ_ASP_CommonPart	
D.16.4.3 CNF_ASP_CommonPart	
D.16.4.4 IND_ASP_CommonPart	
D.17 EUTRA_NB_ASP_TypeDefs	
D.17.1 Cell_Configuration  D.17.1.1 Cell_Configuration_Common	
D.17.1.2 Uplink_Physical_Layer_Configuration	
D.17.1.3 Common_MAC_Configuration	
D.17.1.4 Random_Access_Procedure	498
D.18 EUTRA_NB_CommonDefs	501
D.18.1 Common_Types	
D.18.2 RRC_Nested_Types	
D.18.3 L2Data_CommonDefs  D.18.4 SC_PTM_Types	
**	
D.19 References to TTCN-3	503
Annex E (informative): Upper Tester Scenarios	504
E.1 No confirmation	504
E.2 Immediate confirmation	504
E.3 Late response	506
2.5 Late response	
E 4 Multiple responses	507
E.4 Multiple responses	
Annex F (informative) TTCN-3 Definitions	510
Annex F (informative) TTCN-3 Definitions  F.1 NBIOT_ASP_TypeDefs	<b>510</b>
Annex F (informative) TTCN-3 Definitions	<b>510</b> 510510
Annex F (informative) TTCN-3 Definitions  F.1 NBIOT_ASP_TypeDefs.  F.1.1 ASN1_Container  F.1.2 System_Configuration.	<b>510</b> 510510510
Annex F (informative) TTCN-3 Definitions	

F.1.3.2	2.1 Physical_Channels	518
F.1.3.2	$\mathcal{I} = \mathcal{E}$	
F.1.3.3		
F.1.3.4		
F.1.3.5		
F.1.3.6		
F.1.3.7	······································	
F.1.3.8		
F.1.3.9		
F.1.3.9		
F.1.3.9		
F.1.4	Cell_Power_Attenuation	
F.1.5	Radio_Bearer_Configuration	
F.1.5.1		
F.1.5.2		
F.1.6 F.1.7	AS_Security	
F.1.7 F.1.8	Paging_TriggerRLC_Counts	
F.1.9	PDCP_Count	
F.1.10		
F.1.10		
F.1.12		
1.1.12	• –	
F.2	NBIOT_ASP_SrbDefs	546
F.2.1	SRB_DATA_ASPs	
F.2.2	Port_Definitions	547
F.3	NBIOT ASP L2DataDefs	5/18
F.3.1	System_Interface	
1.3.1	• –	
F.4	EUTRA_NB_ASP_L2DataDefs	548
F.4.1	PDU_TypeDefs	549
F.4.1.1	1 MAC_PDU	549
F.4.1.2	2 RLC_PDU	552
F.4.1.2		
F.4.1.2		
F.4.1.2	2.3 UM_Data	554
F.4.1.2	1 1/1_2 www.	
F.4.1.2		
F.4.1.3	-	
F.4.2	DRB_Primitive_Definitions	
F.4.2.1	<del>-</del>	
F.4.2.2		
F.4.2.3	3 Uplink	571
F.5	NasEmu_AspTypes_NBIOT	571
F.5.1	System_Interface	
	• -	
F.6	NBIOT_CommonDefs	
F.6.1	NBIOT_Common_Types	
F.6.2	NBIOT_RRC_Nested_Types	
F.6.3	NBIOT_ASP_CommonPart	
F.6.3.1	<del>-</del> -	
F.6.3.1	<u> </u>	
F.6.3.2	<b>\-</b>	
F.6.3.3		
F.6.3.4	4 NBIOT_IND_ASP_CommonPart	576
F.7	NBIOT_Imported_EUTRA_ASN1_Types	576
F.8	NBIOT_ASP_VirtualNoiseDefs	576
F.9	CommonDefs	578
F 10	CommonAspDefs	578
1.10	Common upp Cio	

History		709
Annex G	G (informative): Change history	590
F.13 Re	ferences to TTCN-3	589
F.12.4	SC_PTM_Types	589
F.12.3	L2Data_CommonDefs	
F.12.2	RRC_Nested_Types	
F.12.1	Common_Types	
	JTRA_NB_CommonDefs	
F.11.1.4	Random_Access_Procedure	584
F.11.1.3	Common_MAC_Configuration	
F.11.1.2	Uplink_Physical_Layer_Configuration	583
F.11.1.1	Cell_Configuration_Common	582
F.11.1	Cell_Configuration	582
F.11 EU	JTRA_NB_ASP_TypeDefs	582
F.10.4.4	IND_ASP_CommonPart	582
F.10.4.3	CNF_ASP_CommonPart	581
F.10.4.2	REQ_ASP_CommonPart	581
F.10.4.1.2		
F.10.4.1.1	Routing_Info	579
F.10.4.1	ASP_CommonPart_Definitions	
F.10.4	ASP_CommonPart	
F.10.3	System_Indications	
F.10.2	MAC_Layer	
F.10.1	Cell_Configuration_Common	578

## **Foreword**

This Technical Specification has been produced by the 3<sup>rd</sup> Generation Partnership Project (3GPP).

The contents of the present document are subject to continuing work within the TSG and may change following formal TSG approval. Should the TSG modify the contents of the present document, it will be re-released by the TSG with an identifying change of release date and an increase in version number as follows:

Version x.y.z

where:

- x the first digit:
  - 1 presented to TSG for information;
  - 2 presented to TSG for approval;
  - 3 or greater indicates TSG approved document under change control.
- y the second digit is incremented for all changes of substance, i.e. technical enhancements, corrections, updates, etc.
- z the third digit is incremented when editorial only changes have been incorporated in the document.

## Introduction

The present document is part 3 of a multi-part conformance test specification for the 3GPP evolved User Equipment (UE). The specification contains a TTCN-3 design frame work and the detailed test specifications in TTCN-3 for evolved UE at the UE-E-UTRAN radio interface.

- 3GPP TS 36.523-1 [1]: "User Equipment (UE) conformance specification; Part 1: Protocol conformance specification".
- 3GPP TS 36.523-2 [2]: "User Equipment (UE) conformance specification; Part 2: Implementation Conformance Statement (ICS) proforma specification".
- **3GPP TS 36.523-3: "Test Suites"** (the present document).

## 1 Scope

The present document specifies the protocol and signalling conformance testing in TTCN-3 for the 3GPP UE at the UE-E-UTRAN radio interface.

The following TTCN test specification and design considerations can be found in the present document:

- the test system architecture;
- the overall test suite structure;
- the test models and ASP definitions:
- the test methods and usage of communication ports definitions;
- the test configurations;
- the design principles and assumptions;
- TTCN styles and conventions;
- the partial PIXIT proforma;
- the test suites.

The Abstract Test Suites designed in the document are based on the test cases specified in prose (3GPP TS 36.523-1 [1]). The applicability of the individual test cases is specified in the test ICS proforma specification (3GPP TS 36.523-2 [1]).

The present document is valid for TTCN development for LTE, LTE-Advanced and LTE-Advanced Pro (including NB-IoT) UE conformance test according to 3GPP Releases starting from Release 8 up to the Release indicated on the cover page of the present document.

In the remainder of the present document, unless explicitly stated otherwise, the term E-UTRA(N) implicitly refers to the Wideband part of E-UTRA(N) known as WB-E-UTRA(N). The Narrowband part of E-UTRA(N) is always explicitly referred to as NB-IoT.

## 2 References

The following documents contain provisions which, through reference in this text, constitute provisions of the present document.

- References are either specific (identified by date of publication, edition number, version number, etc.) or non-specific.
- For a specific reference, subsequent revisions do not apply.
- For a non-specific reference, the latest version applies. In the case of a reference to a 3GPP document (including a GSM document), a non-specific reference implicitly refers to the latest version of that document in the same Release as the present document unless the context in which the reference is made suggests a different Release is relevant (information on the applicable release in a particular context can be found in e.g. test case title, description or applicability, message description or content).
- [1] 3GPP TS 36.523-1: "User Equipment (UE) conformance specification; Part 1: Protocol conformance specification".
- [2] 3GPP TS 36.523-2: "User Equipment (UE) conformance specification; Part 2: Implementation Conformance Statement (ICS) proforma specification".
- [3] 3GPP TS 36.508: "Common test environments for User Equipment (UE) conformance testing".
- [4] 3GPP TS 36.509: "Terminal logical test interface; Special conformance testing functions".

[5]	3GPP TS 34.123-1: "User Equipment (UE) conformance specification; Part 1: Protocol conformance specification".
[6]	3GPP TS 34.123-2: "User Equipment (UE) conformance specification; Part 2: Implementation Conformance Statement (ICS) proforma specification".
[7]	3GPP TS 34.123-3: "User Equipment (UE) conformance specification; Part 3: Abstract Test Suite (ATS)".
[8]	3GPP TS 34.108: "Common test environments for User Equipment (UE) conformance testing".
[9]	3GPP TS 34.109: "Terminal logical test interface; Special conformance testing functions".
[10]	3GPP TS 51.010-1: "Mobile Station (MS) conformance specification; Part 1: Conformance Specification".
[11]	3GPP TS 51.010-2: "Mobile Station (MS) conformance specification; Part 2: Protocol Implementation Conformance Statement (PICS) proforma specification".
[12]	3GPP TS 51.010-5: "Mobile Station (MS) conformance specification; Part 5: Inter-RAT (GERAN to UTRAN) Abstract Test Suite (ATS)".
[13]	ETSI ES 201 873-1: "Methods for Testing and Specification (MTS); The Testing and Test Control Notation version 3; Part 1: TTCN-3 Core Language".
[14]	3GPP TS 36.304: "Evolved Universal Terrestrial Radio Access (E-UTRA); "UE Procedures in Idle Mode".
[15]	3GPP TS 36.306 "Evolved Universal Terrestrial Radio Access (E-UTRA); "UE Radio Access Capabilities".
[16]	3GPP TS 36.321: "Evolved Universal Terrestrial Radio Access (E-UTRA); "Medium Access Control (MAC) protocol specification".
[17]	3GPP TS 36.322:"Evolved Universal Terrestrial Radio Access (E-UTRA); "Radio Link Control (RLC) protocol specification".
[18]	3GPP TS 36.323: "Evolved Universal Terrestrial Radio Access (E-UTRA); "Packet Data Convergence Protocol (PDCP) Specification".
[19]	3GPP TS 36.331: "Evolved Universal Terrestrial Radio Access (E-UTRA) Radio Resource Control (RRC); Protocol Specification".
[20]	3GPP TS 24.008: "Mobile Radio Interface Layer 3 specification; Core Network Protocols; Stage 3".
[21]	3GPP TS 24.301: "Non-Access-Stratum (NAS) Protocol for Evolved Packet System (EPS); Stage 3".
[22]	3GPP TS 24.303: "Mobility Management based on DSMIPv6; User Equipment (UE) to network protocols; Stage 3".
[23]	3GPP TS 24.304: "Mobility management based on Mobile IPv4; User Equipment (UE) – foreign agent interface; Stage 3".
[24]	3GPP TS 33.401: "3GPP System Architecture Evolution (SAE); Security architecture".
[25]	3GPP TS 33.402: "3GPP System Architecture Evolution (SAE); Security aspects of non-3GPP accesses".
[26]	3GPP TR 21.905: "Vocabulary for 3GPP Specifications".
[27]	ETSI ES 201 873-4: "Methods for Testing and Specification (MTS); The Testing and Test Control Notation version 3; Part 4: TTCN-3 Operational Semantics".
[28]	ETSI ES 201 873-5: "Methods for Testing and Specification (MTS); The Testing and Test Control Notation version 3; Part 5: TTCN-3 Runtime Interface (TRI)".

[29]	ETSI ES 201 873-6: "Methods for Testing and Specification (MTS); The Testing and Test Control Notation version 3; Part 6: TTCN-3 Control Interface (TCI)".
[30]	3GPP TS 36.213: "Evolved Universal Terrestrial Radio Access (E-UTRA); Physical layer procedures".
[31]	3GPP TS 27.005: "Use of Data Terminal Equipment – Data Circuit terminating Equipment (DTE-DCE) interface for Short Message Service (SMS) and Cell Broadcast Service (CBS)".
[32]	3GPP TS 27.007: "AT command set for 3G User Equipment (UE)".
[33]	3GPP TS 27.060: "Packet domain; Mobile Station (MS) supporting Packet Switched services".
[34]	3GPP TS 36.101: "Evolved Universal Terrestrial Radio Access (E-UTRA); User Equipment (UE) radio transmission and reception".
[35]	3GPP TS 36.211: "Evolved Universal Terrestrial Radio Access (E-UTRA); Physical channels and modulation".
[36]	3GPP TS 25.331: "RRC Protocol Specification".
[37]	3GPP TS 36.133: "Evolved Universal Terrestrial Radio Access (E-UTRA); Requirements for support of radio resource management".
[38]	3GPP2 TSG-C C.S0024_C v2.0: "cdma2000 High Rate Packet Data Air Interface Specification".
[39]	3GPP2 TSG-C C.S0057-E v1.0: "Band Class Specification for cdma2000 Spread Spectrum Systems".
[40]	3GPP TS 34.229-1: "Internet Protocol (IP) multimedia call control protocol based on Session Initiation Protocol (SIP) and Session Description Protocol (SDP); User Equipment (UE) conformance specification; Part 1: Protocol conformance specification".
[41]	3GPP TS 33.203: "3G security; Access security for IP-based services".
[42]	3GPP TS 24.229: "IP Multimedia Call Control Protocol based on Session Initiation Protocol (SIP) and Session Description Protocol (SDP); Stage 3".
[43]	IETF RFC 3320: "Signalling Compression (SigComp)".
[44]	IETF RFC 3485: "The Session Initiation Protocol (SIP) and Session Description Protocol (SDP) Static Dictionary for Signalling Compression (SigComp)".
[45]	IETF RFC 3486: "Compressing the Session Initiation Protocol (SIP)".
[46]	IETF RFC 4896: "Signalling Compression (SigComp) Corrections and Clarifications".
[47]	IETF RFC 5049: "Applying Signalling Compression (SigComp) to the Session Initiation Protocol (SIP)".
[48]	3GPP TS 23.003: "Numbering, addressing and identification".
[49]	3GPP TS 23.060: "General Packet Radio Service (GPRS) Service description; Stage 2".
[50]	3GPP TS 29.061: "Interworking between the Public Land Mobile Network (PLMN) supporting packet based services and Packet Data Networks (PDN)".
[51]	3GPP TS 34.229-3: "Internet Protocol (IP) multimedia call control protocol based on Session Initiation Protocol (SIP) and Session Description Protocol (SDP); User Equipment (UE) conformance specification; Part 3: Abstract Test Suite ".
[52]	3GPP TS 37.571-4: "User Equipment (UE) conformance specification for UE positioning; Part 4: Test Suites"
[53]	3GPP TS 36.214: " Evolved Universal Terrestrial Radio Access (E-UTRA); Physical layer;

[54]	IETF RFC 1144: "Compressing TCP/IP headers for low-speed serial links".
[55]	IETF RFC 2507: "IP Header Compression".
[56]	ITU-T Recommendation V.42bis: "Data compression procedures for data circuit-terminating equipment (DCE) using error correction procedures".
[57]	ITU-T Recommendation V.44: "Data compression procedures".
[58]	IETF RFC 1035: "DOMAIN NAMES - IMPLEMENTATION AND SPECIFICATION"
[59]	IETF RFC 3596: "DNS Extensions to Support IP Version 6"
[60]	ITU-T Recommendation V.250: " Serial asynchronous automatic dialling and control"
[61]	3GPP TS 24.334: "Proximity-service (ProSe) User Equipment (UE) to ProSe function protocol aspects; Stage 3"
[62]	3GPP TS 25.307: "Requirements on User Equipments (UEs) supporting a release-independent frequency band"
[63]	3GPP TS 23.402: "Architecture enhancements for non-3GPP accesses"
[64]	IETF RFC 5996: "Internet Key Exchange Protocol Version 2 (IKEv2)".
[65]	IETF RFC 3948: "UDP Encapsulation of IPsec ESP Packets".
[66]	IETF RFC 4187 (January 2006): "Extensible Authentication Protocol Method for 3rd Generation Authentication and Key Agreement (EAP-AKA)".
[67]	3GPP TS 24.302: "Access to the 3GPP Evolved Packet Core (EPC) via non-3GPP access networks"
[68]	ITU-T Recommendation V.42: " Error-Correcting Procedures for DCEs using Asynchronous-to-synchronous conversion".
[69]	3GPP TS 24.234: "3GPP System to Wireless Local Area Network (WLAN) interworking; WLAN User Equipment (WLAN UE) to network protocols; Stage 3".
[70]	IEEE 802.11-2012, Part 11: Wireless LAN Medium Access Control (MAC) and Physical Layer (PHY) specifications, IEEE Std.
[71]	3GPP TS 36.355: "Evolved Universal Terrestrial Radio Access (E-UTRA); LTE Positioning Protocol (LPP)".

# 3 Definitions and abbreviations

## 3.1 Definitions

For the purposes of the present document, the terms and definitions given in TR 21.905 [26] apply.

## 3.2 Abbreviations

For the purposes of the present document, the abbreviations given in TR 21.905 [26] and TS 36.304 [14] apply.

## 4 E-UTRAN/SAE system architecture and test models

## 4.1 Test system architecture

## 4.1.1 General system architecture

The general system architecture is shown in figure 4.1.1-1.

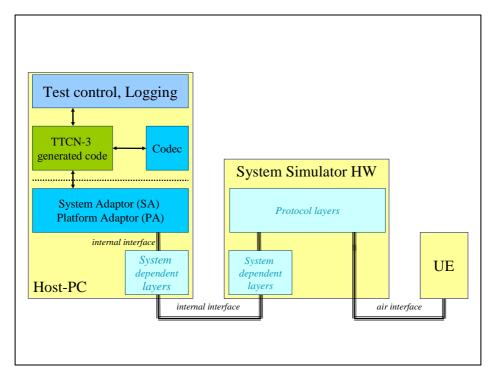


Figure 4.1.1-1: Architecture of system simulator

The scope of the present document is the TTCN-3 implementation of conformance tests. Specifications and definitions of the present document affect the codec and the system adaptor (SA). Test control and logging are out of scope as well as the interface between the TTCN-3 generated code and the system adaptor which can be either standardised TRI or proprietary.

The main assumptions regarding the system architecture are:

- TTCN-3 code runs on the host system only:
  - No TTCN-3 components are downloaded to system simulator HW.
  - Layer 2 tests (MAC, RLC) are controlled by appropriate configuration primitives in TTCN-3 but neither layer 2 nor parts of it are implemented in TTCN-3; the system simulator performs low layer procedure autonomously but all system simulator implementations shall result in the same test pattern at the air interface.
- Proprietary interfaces e.g. instead of the TRI are not considered in the test model.
- The timing considerations of the conformance tests shall be supported by appropriate timing information (e.g. system frame number) provided from/to the system simulator rather than by timing measurements in TTCN-3.

## 4.1.2 Component architecture

For E-UTRAN conformance tests each access technology (RAT) is hosted by a separate TTCN-3 parallel component (PTC):

- E-UTRAN.
- UTRAN.
- GERAN.
- Other technologies like 3GPP2 UTRAN.

The PTCs are controlled by the TTCN-3 master test component (MTC) which:

- is independent from the RAT;
- may host the upper tester for MMI and AT commands;
- creates, synchronises and terminates the PTCs;
- starts and terminates test cases.

Figure 4.1.2-1 shows this component architecture for a E-UTRAN and UTRAN scenario.

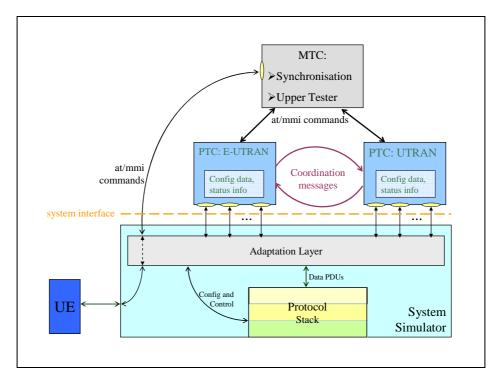


Figure 4.1.2-1:E-UTRAN-UTRAN component model

According to this model there are different interfaces to be considered:

#### MTC - PTC:

- common synchronisation of PTCs;
- upper tester primitives.

## MTC - System Interface:

- upper tester primitives.

## PTC - PTC:

- primitives containing information for IRAT handover.

## PTC - System Interface:

- primitives containing peer-to-peer message;
- configuration primitives.

## 4.2 E-UTRAN test models

## 4.2.1 Layer 2 test models

When test loop mode is used for the Layer 2 tests the DRB ports at the SS side is referred to the raw DRB ones. At the SS side, DRBs are initially configured with default modes and parameters. For the purpose of L2-testing the DRBs may be reconfigured later on as indicated in the subsequent test models (see below).

## 4.2.1.1 MAC test model

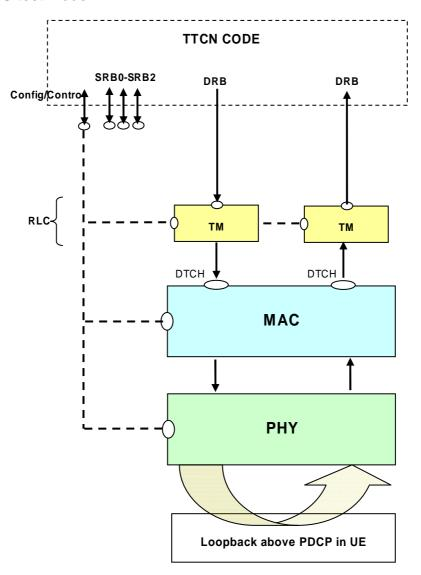


Figure 4.2.1.1-1: Test model for MAC testing

The UE is configured in Test Loop Mode, to loop back the user domain data above PDCP layer. On UE side Ciphering is enabled (since Mandatory) but with dummy ciphering algorithm, which is equivalent to not using ciphering. ROHC is not configured on UE Side.

On the SS Side, Layer 1 is configured in the normal way. MAC is configured in a special mode, where it does not add any MAC headers in DL and /or not remove any MAC headers in UL directions respectively at DRB port. In this case, the TTCN shall provide the final PDU, including padding. Except for this, the MAC layer shall perform all of its other functions.

On DRBs the RLC is configured in transparent mode. Hence with this configuration PDU's out of SS RLC are same as the SDU's in it. There is no PDCP configured on SS Side. The ports are directly above RLC.

There are two different test modes in which MAC header addition/removal can be configured:

DL/UL header-transparent mode: no header addition in DL and no header removal in UL.

DL only header-transparent mode: no header addition in DL; UL MAC is configured in normal mode to remove MAC header and dispatch the MAC SDUs according to the logical channel Ids.

If SS MAC is configured in DL/UL header-transparent mode, the PDU's exchanged at the DRB port between TTCN and SS, shall be the final MAC PDU's consisting of MAC, RLC and PDCP headers. TTCN code shall take care in DL of building MAC header, RLC headers and PDCP headers and in UL handle MAC, RLC and PDCP headers. TTCN code shall take care of maintaining sequence numbers and state variables for RLC and PDCP layers. During testing of multiple DRBs at the UE side, it shall still be possible to configure only one DRB on SS side with configuration in the figure 4.2.1.1-1. Other DRBs will not be configured, to facilitate routing UL TBSs. Multiplexing/de-multiplexing of PDUs meant/from different DRBs shall be performed in TTCN. Since the MAC layer does not evaluate the MAC headers in UL it cannot distinguish between SRB and DRB data in UL. Therefore there shall be no SRB traffic while MAC is configured in this test mode. The SS MAC shall take care of automatic repetitions in UL and DL, based on normal MAC HARQ behaviour.

If SS MAC is configured in DL only header-transparent mode, the UL PDUs exchanged at the DRB port between TTCN and SS, shall be final RLC PDUs consisting of RLC and PDCP headers. SS shall route these PDUs based on logical channel IDs. In DL, TTCN sends fully encoded MAC PDUs at the DRB port (consisting of MAC, RLC and PDCP headers). In this case TTCN needs to take care of maintaining sequence numbers and state variables for RLC and PDCP layers. Furthermore in UL and DL the SS MAC layer shall be capable of dealing with SRB data (i.e. it shall handle DL RLC PDUs coming from SRBs RLC layer or dispatch UL RLC PDUs to SRBs) as in normal mode. The SS MAC shall take care of automatic repetitions in UL and DL, based on normal MAC HARQ behaviour.

NOTE: TTCN shall ensure that no DL MAC SDUs in normal mode and DL MAC PDUs in test mode are mixed for the same TTI.

The UL Scheduling Grant and DL Scheduling assignments are configured from TTCN over system control port. SS reports PUCCH scheduling information reception over system indication port, if configured. In a similar way the reception of RACH preambles is reported by SS over the same port.

## 4.2.1.2 RLC test model

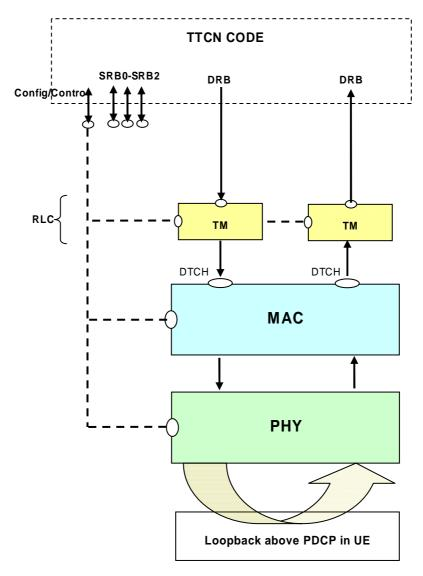


Figure 4.2.1.2.3-1: Test model for RLC AM/UM testing

This model is suitable for testing both UM/AM mode of operation of DRBs on UE side.

The UE is configured in Test Loop Mode, to loop back the user domain data above PDCP layer. On UE side Ciphering is enabled (since mandatory) but with dummy ciphering algorithm, which is equivalent to not using ciphering. ROHC is not configured on UE Side.

On the SS Side, L1 and MAC are configured in the normal way. The RLC is configured in transparent mode. Hence with this configuration PDUs out of SS RLC are same as the SDUs in it. There is no PDCP configured on SS Side. The ports are directly above RLC.

The PDUs exchanged between TTCN and SS, shall be the final RLC PDUs consisting of RLC and PDCP headers. TTCN code shall take care in DL of building RLC headers and PDCP headers and in UL handle RLC and PDCP headers. TTCN code shall take care of maintaining sequence numbers and state variables for RLC and PDCP layers. If RLC on UE side is in AM mode, TTCN shall take care of generating polls in DL and responding with RLC control PDUs on reception of UL Poll.

The UL Scheduling Grant and DL Scheduling assignments are configured from TTCN over system control port.

## 4.2.1.3 PDCP test model

#### 4.2.1.3.1 PDCP ROHC test model

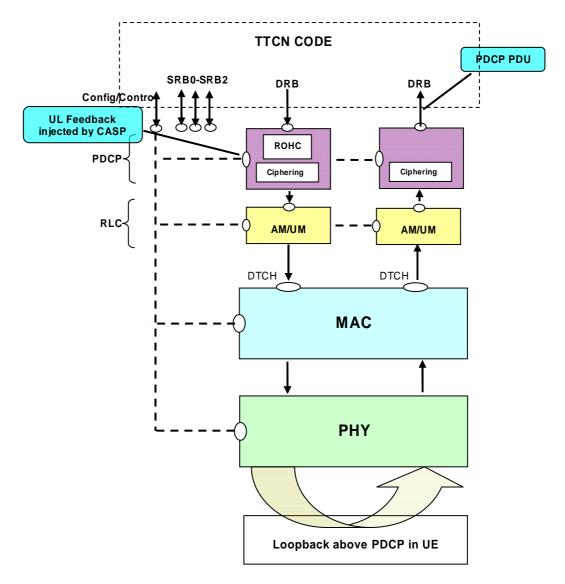


Figure 4.2.1.3.1-1: Test model for PDCP ROHC testing

The UE is configured in Test Loop Mode, to loop back the user domain data above PDCP layer. On UE side Ciphering is enabled and ROHC is configured.

On the SS Side L1, MAC and RLC are configured in normal way. They shall perform all of their functions. The ports are above PDCP.

The PDCP is configured in special mode, with no header manipulation. Ciphering is configured in both directions. ROHC is configured in DL direction only. UL ROHC feedback can be injected by control ASP. It shall be possible to configure 'no header manipulation' mode independently in UL and DL directions. When configured in special mode, SS shall not add PDCP header (DL) and remove PDCP Header (UL). PDCP state variables shall be maintained by SS PDCP layer. It shall be possible for SS PDCP to update state variables based on the PDU's in both directions, even though headers are not added/removed. Also, it shall be possible to read or set the PDCP internal state variables, by control primitives.

The UL Scheduling Grant and DL Scheduling assignments are configured from TTCN over system control port. SS reports PUCCH scheduling information reception over system indication port, if configured.

## 4.2.1.3.2 PDCP test model (Non ROHC)

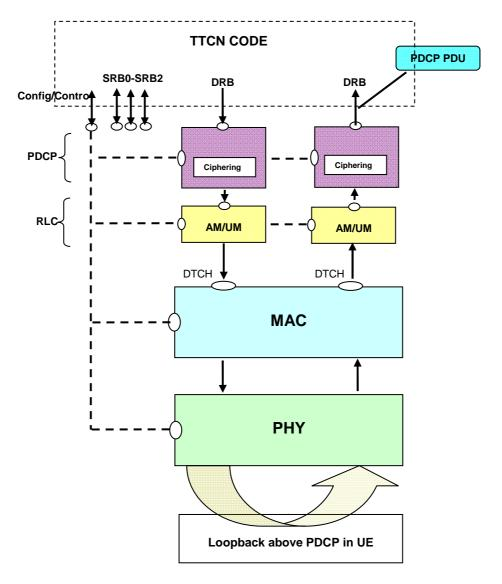


Figure 4.2.1.3.2-1: Test model for PDCP (Non ROHC) testing

The UE is configured in Test Loop Mode, to loop back the user domain data above PDCP layer. On UE side Ciphering is enabled and ROHC is not configured.

On the SS Side L1, MAC and RLC are configured in normal way. They shall perform all of their functions. The ports are above PDCP.

The PDCP is configured in a special mode, named transparent mode. In this mode, SS shall not add PDCP header (DL) and remove PDCP Header (UL). The TTCN maintains sequence numbers and state variables for the PDCP layer. The TTCN makes use of the AS ciphering functionality in both directions, employing the dummy ciphering algorithm. Ciphering/deciphering are performed using TTCN external functions. ROHC is not configured.

The UL Scheduling Grant and DL Scheduling assignments are configured from TTCN over system control port. SS reports PUCCH scheduling information reception over system indication port, if configured.

## 4.2.2 RRC test model

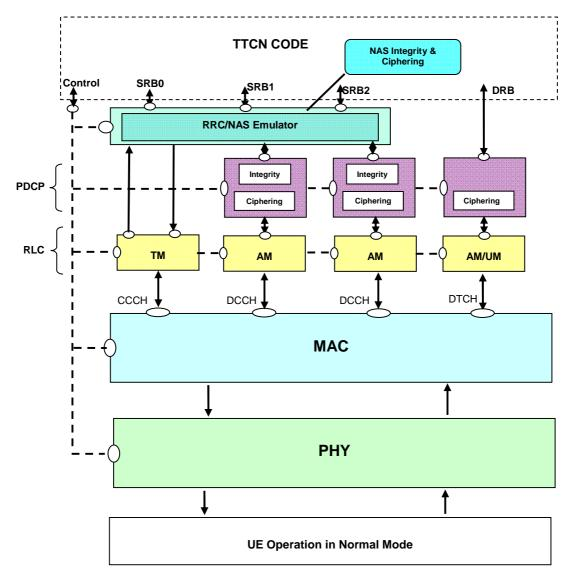


Figure 4.2.2-1: Test model for RRC testing

The UE is configured in normal mode. On UE side Ciphering/Integrity (PDCP and NAS) is enabled and ROHC is not configured.

On the SS Side L1, MAC, RLC and PDCP are configured in normal way. They shall perform all of their functions. For SRB0 the DL and UL port is above RLC. For SRB1 and SRB2 the port is above/below the RRC and NAS emulator, which may be implemented as a parallel test component. For DRB, the port is above PDCP. PDCP Ciphering/Integrity is enabled. NAS integrity/Ciphering is enabled.

The RRC/NAS emulator for SRB1 and SRB2 shall provide the Ciphering and integrity functionality for the NAS messages. In UL direction, SS shall report RRC messages, still containing (where appropriate) the secure and encoded NAS message, to the RRC port. In DL, RRC and NAS messages with same timing information shall be embedded in one PDU after integrity and ciphering for NAS messages.

The UL Scheduling Grant and DL Scheduling assignments are configured from TTCN over system control port. SS reports PUCCH scheduling information reception over system indication port, if configured.

## 4.2.3 DRB test model

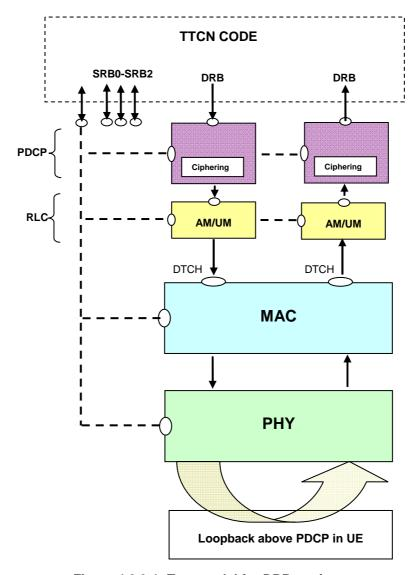


Figure 4.2.3-1: Test model for DRB testing

The UE is configured in Test Loop Mode, to loop back the user domain data above PDCP layer. Ciphering is optionally configured on UE side. In TTCN the DRB data is considered as raw data and there is no IP handling while the UE is in loopback mode.

On the SS Side L1, MAC, RLC and PDCP are configured in normal way. They shall perform all of their functions. The ports are above PDCP. When test loop mode is used for the DRB, the ports at the SS side refer to the raw DRB ones. Ciphering is enabled and ROHC is not configured on SS Side.

SS shall send in DL all PDU's received from different RB's but with same timing control information in one MAC PDU and in one TTI.

The UL Scheduling Grant and DL Scheduling assignments are configured from TTCN over system control port. SS reports PUCCH scheduling information reception over system indication port, if configured.

## 4.2.4 IP Test Model

Depending on different test scenarios user plane data can be distinguished in:

- Raw user data upon EUTRA PDCP (Raw mode);

- IP user data (IP mode).

The raw user data are applied for L2 or DRB tests, no IP protocols are involved. The UL user data is directly routed to the EUTRA\_PTC.

The IP user data are applied when IP packets data are discarded, looped back or handled in TTCN. A DRB can have one or more Transport and Internet protocols configured.

Whether a DRB is in IP or in raw mode depends on the configuration of the routing table in the DBR-Mux. This is controlled by the IP\_CTRL port and independent from the configuration of the IP connections (IP\_SOCKET).

#### 4.2.4.1 IP user data

To allow the usage of common protocol implementations at the system adaptor the related interfaces in TTCN-3 are based on the Sockets API.

There can be one or several sockets (server or client) for each DRB: TCP, UDP and ICMP.

Each socket can be clearly identified by the IP address, port number and the protocol (tcp|udp\icmp). It implies that a TCP socket can be either server or client.

It is assumed that:

- Different DRBs are not using the same sockets.
- The UE behaviour of a single IP-based protocol on a specific socket like DHCP can be included in conformance tests
- Other protocols like ESP are not considered but can easily be introduced later, if necessary, by using the same socket approach.

The routing of IP packets from the IP stack to the DRBs in DL, and from the DRBs either to the DRB port (E\_DRB in case of EUTRA) or to the IP stack or discard/loopback in UL is done by the DRB-Mux. This behaviour is controlled by the DRB-Mux's routing table.

The general architecture of the IP test model is shown in figure 4.2.4.1-1 (with a DHCP server as example for IP handling).

NOTE: In figure 4.2.4.1-1 DHCP is one example for a protocol above the IP stack; other protocols like DNS can also be implemented but this a pure TTCN implementation issue and independent from the system interface.

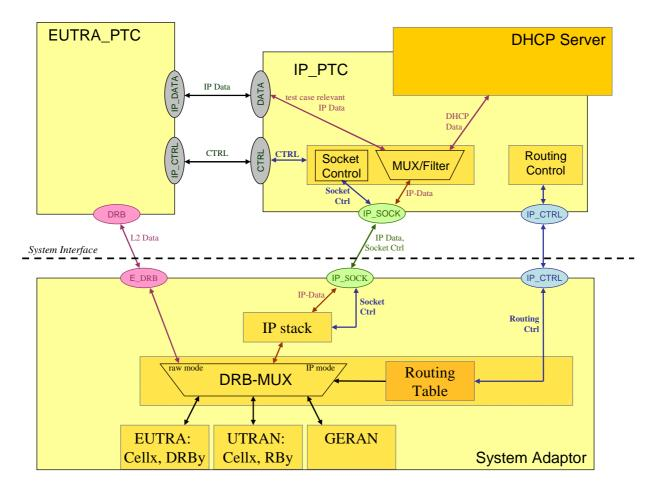


Figure 4.2.4.1-1: Example of EUTRA IP test model with a DHCP server

## 4.2.4.2 Configuration of Sockets

The following configurations are controlled by the IP\_PTC (IP\_SOCKET\_REQ). The socket configuration and the sending/receiving of data are done with the same ASP on the system port IP\_SOCK.

#### 4.2.4.2.1 Socket Establishment

## TCP server

TCP socket configured as server: the socket 'listens' to a 'connect' from the UE. The socket can be configured by using the following system calls of the Berkeley Sockets API:

- socket (AF\_INET | AF\_INET6, SOCK\_STREAM, 0);
- setsockopt;
- bind (local IP address Port);
- listen.

NOTE: Currently the only socket option being defined is SO\_BROADCAST

When the UE connects to the server the connection is accepted with the 'accept' system call.

#### TCP client

A TCP connection is established to an existing TCP server at the UE side. This can be done with the following system calls:

- socket (AF\_INET|AF\_INET6, SOCK\_STREAM, 0);
- setsockopt;
- connect (remote Server Addr of the UE = IP-Addr + Port).

#### **UDP** socket

A UDP socket can be established with the system calls

- socket (AF\_INET|AF\_INET6, SOCK\_DGRAM, 0);
- setsockopt;
- bind (local IP address, Port);
- connect.
- NOTE 1: 'setsockopt' can be used to set the option SO\_BROADCAST to allow broadcast messages (e.g. for DHCP).
- NOTE 2: Usage of 'connect' depends on implementation of the system adaptor.

#### 4.2.4.2.2 Socket Release

A socket is released:

- in case of TCP when the remote entity closes the connection;
- when it is closed explicitly by the IP\_PTC (system call 'close').
- NOTE 1: In general the sockets are independent from the configuration of the DRBs. Especially in case of UDP or ICMP the sockets can exist even without any DRB being configured.
- NOTE 2: For IMS, TCP close happens for unprotected ports after initial registration and for protected ports after deregistration or re-registration: Any protected TCP connections are kept as long as the UE is registered independent of whether the RRC connection is released in between. In general TCP close is expected to be done from the client's end.

In detail

- after initial registration TTCN waits  $\Delta T$  seconds for the UE to close any TCP connection on the unprotected port
- after de-registration TTCN waits  $\Delta T$  seconds for the UE to close its client TCP connection; after this is done the TTCN closes any remaining TCP connection (independently of the server/client role)
- after re-registration when there is a new security context TTCN waits  $\Delta T$  seconds for the UE to close its client TCP connection of the old security context.
- as special case after an emergency call the same procedure is applied as for de-registration  $\Delta T$  is 3s.

## 4.2.4.3 Handling of IP data

Sending and receiving of IP data is done by the same ASPs as the socket establishment on IP\_SOCK. In TTCN the IP data are handled by a separate TTCN component: IP\_PTC. This PTC can deal with the data according to the respective protocol, e.g. DHCP. In general, this is out of scope for the (signalling conformance) test case in terms of pass/fail assignment.

The IP\_PTC will receive data from sockets being configured for the corresponding IP protocols. Any unrecognised IP packets are discarded by the IP stack in the system adaptor.

When the IP data is relevant for the test purpose, e.g. the test purpose is to test DHCP, the IP data are routed to the EUTRA\_PTC. This allows generic protocol implementations for the common case, i.e. IP\_PTC and DHCP server are independent from test case specific implementations.

The interface between EUTRA\_PTC and IP\_PTC is a pure TTCN implementation issue and independent of the system interface. Furthermore it is irrelevant for the system interface whether e.g. the DHCP server is part of the IP\_PTC or implemented as a separate PTC.

- For TCP, the primitives to send and receive data correspond to the 'send' and 'recv' system calls.
- For UDP and ICMP, the primitives correspond to the 'sendto' and 'recvfrom' system calls.
- For both UDP and TCP the system adaptor may send ("in-band") error indications in case of system errors. That results in an assignment of incone by the IP PTC.

## 4.2.4.4 Routing of IP Data

The routing of IP data is done in the DRB-Mux which gets a routing table configured. This table associates the address and protocol information of IP packets (protocol, local IP address, local port, remote IP address, remote port) with the radio bearer (RAT, cell, DRB id).

In UL a DRB is considered being in raw mode when there is no entry found in the routing table. It is considered being in IP mode when there is any entry regardless of the protocol and address information being stored, i.e. in UL, the SS does not need to evaluate the IP header to route the data (in raw mode this would cause problems in the case of loopback data). In addition for the IP mode, specific entries of the routing table can be flagged to discard or loopback IP packets matching this entry.

The discard mode can be used e.g. for rSRVCC to suppress RTP/RTCP data on the default AM DRB during HO. The major purpose is to discard the data silently (i.e. to suppress any error reporting like ICMP error messages).

NOTE: It is up to system implementation how packets are discarded (explicitly or implicitly by the IP stack) as long as it done silently.

The loopback mode can be configured for RTP and/or RTCP, and depending on the protocol the SS shall manipulate the packets as follows :

- swapping of source and destination address and port.

NOTE: Further manipulation of the RTP header and/or RTCP header is not considered in the present document. Beyond the aforementioned requirements, it is up to system implementation how packets are looped back.

In DL the IP packets of the IP stack are routed to the DRBs acc. to the routing information in the routing table (see annex D for details).

NOTE: Only the IP PTC can re-configure the Routing Table; if that needs to be triggered by a RAT specific PTC, this is done by appropriate coordination messages but the RAT specific PTCs don't have a direct access to the routing tables.

## 4.2.4.5 Multiple PDNs

In case multiple PDNs broadcast, or multicast datagrams sent by the UE, need to assigned to the respective PDN:

IPv4

When the UE does not get a valid IPv4 address assigned via NAS signalling it will request the IP address via DHCP. In this case there are DHCP broadcast messages in UL.

In the case of multiple PDNs, it cannot be distinguished by evaluating the IP address to which PDN the message belongs but additional information is necessary:

The network side needs to know which interface (i.e. network) the broadcast comes from; in case of LTE this is associated with the default bearer of the particular PDN.

NOTE: In principle the 'chaddr' field or the 'client identifier' option of the DHCP messages may be used to distinguish different interfaces (e.g. for Ethernet this would be the MAC address) but it is not specified how these fields are to be used by the UE (or how to configure them at the UE); RFCs (e.g. RFC 2131) only require the client identifier to be unique in a given subnet.

IPv6

The UE gets an interface identifier assigned via NAS signalling (TS 24.301 [21] clause 6.2.2) which is used as link-local address during stateless address auto configuration (TS 23.060 [43] clause 9.2.1.1 and TS 29.061 [44] clause 11.2):

The UE may send a ROUTER SOLICITATION message (multicast) to which the network responds with a ROUTER ADVERTISEMENT.

Since the ROUTER SOLICITATION message contains the interface identifier as assigned via NAS signalling, even in the case of multiple PDNs it can distinguished which PDN is concerned, as long as the interface identifiers are different for different PDNs (for UE side as well as for network side).

NOTE: According to TS 23.060 [43] clause 9.2.1.1 and RFC 3314 a real network (PDN-GW) itself shall send an (unsolicited) ROUTER ADVERTISEMENT after it has assigned the interface identifier.

Conclusions and Requirements:

In the case of broadcast or multicast messages TTCN needs additional information about the PDN being addressed.

When a socket connection is configured to allow broadcasts and there is a broadcast or multicast message in UL the SS shall provide information about on which bearer the datagram has been sent (RAT, cell, DRB id).

NOTE: From the socket programming point of view multiple PDNs for the SS are like a multi-homed host: Servers for different interfaces are bound to different interfaces (e.g. using the 'bind' system call with a specific IP address instead of IPADDR\_ANY) or a server may retrieve the interface id for a received datagram from the IP stack with an appropriate system call.

Even though the details are implementation dependent, the SS shall be capable of:

determining RAT, cell, DRB id for any broadcast or multicast datagram in UL

avoiding any duplication of messages in UL even when multiple servers are listening to broadcast/multicast messages (what is a possible SS implementation)

#### 4.2.4.6 IP Addresses Guidelines

#### 4.2.4.6.1 Common Structure of IP Addresses

IPv4:

Network prefix (subnet address) n bits

Host part 32-n bits

with 'n' e.g. depending on the network class

IPv6:

Network prefix

Global routing prefix 64 - n bits

Subnet ID n bits

Interface ID 64 bits

Addresses within one network (PDN) have all the same subnet address (IPv4) or global routing prefix (IPv6)

NOTE: As a consequence at the system simulator, routing can be done based on appropriate network masks, but that is dependent on SS implementation and therefore is out of scope for this document.

## 4.2.4.6.2 Common Requirements regarding IP Addresses

IP addresses are configured via PIXIT parameters as defined in clause 9.1.

These PIXIT parameters shall fulfil the following requirements:

Network and UE addresses shall be different from each other

Network entities (DHCP server, DNS server, P-CSCF etc.) of a given PDN shall all have the same global routing prefix (IPv6) or subnet address (IPv4).

The IP address assigned to the UE shall have the same global routing prefix (IPv6) or subnet address (IPv4) as the corresponding network.

Requirements for IPv6: according to TS 23.401, cl. 5.3.1.2.2

The 64 bit network prefix of a UE's IPv6 address is unique

The UE may change its interface id during auto configuration

The UE must use the given interface id in the link local address for router solicitation but may use any other interface id in the global address

NOTE: As a consequence, the SS implementation needs to cope with the changing of the UE address and cannot rely on static IP address assignment to the UE.

Global routing prefix (IPv6) and subnet address (IPv4) shall be different for different PDNs

Home agent address:

The home agent is located in the UE's home network (which shall be considered to find an appropriate network prefix for the home agent's IP address)

In order to simplify implementations, the following rules shall be applied:

The IPv6 interface identifier as assigned to the UE via NAS signalling shall be unique, i.e.

It shall be different for different PDNs

It shall differ from the interface ids of the other entities on the link (in general the interface id of the PDN-GW)

Multiple PDNs shall have different IPv6 interface identifier for the PDN-GW

NOTE: Consistency checks for addresses of different PDNs can be done based on an appropriate network mask (IPv4, e.g. 255.255.255.0) and global routing prefix (IPv6, e.g. 2001:db8:1234::/48).

## 4.2.4.6.3 Network Entities and their IP addresses

In general and in accordance of IMS test cases in TS 36.523-1 [1] and TS 34.229-1 [40] the emulated IP network architecture of a PDN can be illustrated as in Figure 4.2.4.6.3-1.

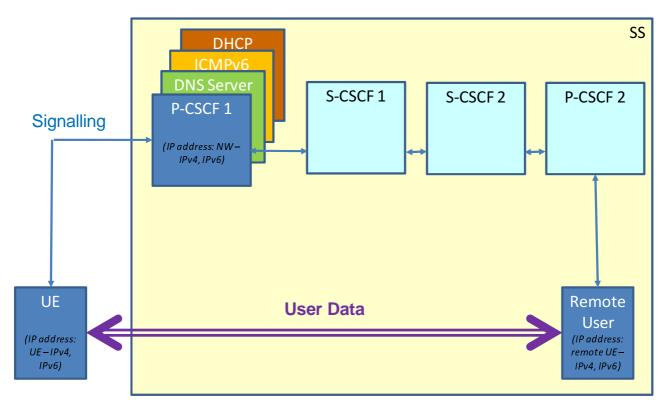


Figure 4.2.4.6.3-1: Simulated Network Architecture

For simplification and to keep the number of PIXITs small, several network entities share the same PIXIT:

px\_IPv4\_AddressXX\_NW: P-CSCF 1 (IPv4 address), DNS Server (IPv4 address), DHCP Server
px\_IPv6\_AddressXX\_NW: P-CSCF 1 (IPv6 address), DNS Server (IPv6 address), ICMPv6 Server
("XX" refers to the respective PDN)

In general , in test cases according to TS 36.523-1 [1] and TS 34.229-1 [40] no IP addresses are needed for S-CSCF 1, S-CSCF 2 or P-CSCF 2.

In addition to the above an emulated PDN may have further network entities depending on specific test scenarios:

- D2D test scenarios (see clause 4.2.9): ProSe server, BSF server
- IMS XCAP test scenarios (see TS 34.229-1 [40]): XCAP server, BSF server

Table 4.2.4.6.3-1 summarises the IP entities being considered by the emulation of a 3GPP network (PDN).

Table 4.2.4.6.3-1: Entities of a 3GPP network (PDN)

Network entity	Purpose	Network emulation by TTCN	Network entity address assignment to the UE
DHCP server	IPv4 address allocation	emulation started for each PDN even though in general UE address assignment is done via NAS signalling	DHCP discovery procedure
ICMPv6 server	IPv6 address allocation	emulation started for each PDN	Router discovery procedure
DNS server	IP address resolution	normal cases: emulation started for each PDN but DNS queries are discarded by TTCN XCAP/ProSE scenarios: emulation started for each PDN and for each DNS query a DNS response is sent back to the UE	NAS signalling
P-CSCF	IMS server	emulation started for each PDN	NAS signalling
XCAP/ProSe server	emulation of XCAP/ProSe	emulation started for XCAP/ProSe scenarios only	DNS query at the PDN's DNS server
BSF server	GBA authentication	emulation started for XCAP/ProSe scenarios only	DNS query at the PDN's DNS server

#### 4.2.4.7 User Plane Signalling for Address Allocation

For IPv4, the UE gets assigned the IP address via NAS signalling unless it explicitly requests to use DHCP.

For IPv6, the UE gets assigned a unique interface identifier to be used until it has successfully performed the auto-configuration procedure (Ref. to RFC 2462).

NOTE: This clause specifies behaviour of the SS (TTCN) to achieve successful IP signalling; but in general, IP signalling is out of scope for conformance tests as defined in TS 36.523-1 [1].

#### 4.2.4.7.1 DHCP

When the UE supports IPv4 and does not get an IPv4 address via NAS signalling it will request the address via DHCP (Ref. to RFC2131).

The UE may send a **DHCPDISCOVER** with or without Rapid Commit Option (Ref. to RFC 4039):

UE sends **DHCPDISCOVER** according to table 4.2.4.7.1-1 with Rapid Commit Option.

TTCN sends **DHCPACK** according to table 4.2.4.7.1-4

UE sends **DHCPDISCOVER** according to table 4.2.4.7.1-1 without Rapid Commit Option.

TTCN sends **DHCPOFFER** according to table 4.2.4.7.1-2

When the Rapid Commit option is not used the UE sends a DHCPREQUEST as response to the DHCPOFFER:

UE sends **DHCPREQUEST** according to table 4.2.4.7.1-3

TTCN sends **DHCPACK** according to table 4.2.4.7.1-4

Any other DHCP messages shall be ignored by TTCN.

Table 4.2.4.7.1-1: DHCPDISCOVER

	UDP	
SRC ADDR	0.0.0.0	any address
SRC Port	68	not checked
DEST ADDR	255.255.255	broadcast
DEST Port	67	
	DHCP	
ор	'01'O	BOOTREQUEST
htype	any value	
hlen	any value	
hops	any value	
xid	any value	
secs	any value	
flags	any value	
ciaddr	any value	0 according to RFC 2131 Table 5
yiaddr	any value	0 according to RFC 2131 Table 5
siaddr	any value	0 according to RFC 2131 Table 5
giaddr	any value	0 according to RFC 2131 Table 5
chaddr	any value	client's hardware address
sname	any value	(may be overloaded with further options)
file	any value	(may be overloaded with further options)
options		NOTE
magic cookie	'63825363'O	
message type	'01'O	DHCPDISCOVER
rapid commit	present	shortened address assignment by 2-
		message exchange acc. to RFC 4039
	not present	address assignment by 4-message
		exchange
NOTE: Any further options ar	e not evaluated and ignored by TT	CN

Table 4.2.4.7.1-2: DHCPOFFER

	UDP	
SRC ADDR	valid server address	address as configured by PIXIT
SRC Port	67	
DEST ADDR	255.255.255.255	broadcast
DEST Port	68	
	DHCP	
ор	'02'O	BOOTREPLY
htype	as in corresponding DHCPDISCOVER	NOTE 1
hlen	as in corresponding DHCPDISCOVER	NOTE 1
hops	'00'O	NOTE 2
xid	as in corresponding DHCPDISCOVER	NOTE 2
secs	'0000'O	NOTE 2
flags	as in corresponding DHCPDISCOVER	NOTE 2
ciaddr	'00000000'O	NOTE 2
yiaddr	valid UE address	address to be assigned to the U (as configured by PIXIT)
siaddr	0	the UE does not need to retrieve any operating system executable image
giaddr	as in corresponding DHCPDISCOVER	NOTE 2
chaddr	as in corresponding DHCPDISCOVER	NOTE 2
sname	O,000000000000000,O	
file	(00000000000000000000000000000000)O	
options		
magic cookie	'63825363'O	
message type	'02'O	DHCPOFFER
lease time	86400	one day; mandatory (NOTE 2)
server identifier	server address	server address as used in the U

Table 4.2.4.7.1-3: DHCPREQUEST

UDP			
SRC ADDR	0.0.0.0	any address	
SRC Port	68	not checked	
DEST ADDR	255.255.255.255	broadcast	
DEST Port	67		
	DHCP		
ор	'01'O	BOOTREQUEST	
htype	any value		
hlen	any value		
hops	any value		
xid	any value		
secs	any value		
flags	any value		
ciaddr	any value	0 according to RFC 2131 Table 5	
yiaddr	any value	0 according to RFC 2131 Table 5	
siaddr	any value	0 according to RFC 2131 Table 5	
giaddr	any value	0 according to RFC 2131 Table 5	
chaddr	any value	client's hardware address	
sname	any value	(may be overloaded with further options)	
file	any value	(may be overloaded with further options)	
options		NOTE	
magic cookie	'63825363'O		
message type	'02'O	DHCPREQUEST	
NOTE: Any further options are not evaluated and ignored by TTCN			

Table 4.2.4.7.1-4: DHCPACK

	UDP	
SRC ADDR	valid server address	address as configured by PIXIT
SRC Port	67	not checked
DEST ADDR	255.255.255.255	broadcast
DEST Port	68	
	DHCP	
ор	'02'O	BOOTREPLY
htype	'01'O	
hlen	as in corresponding DHCPREQUEST or DHCPDISCOVER	NOTE
hops	'00'O	NOTE
xid	as in corresponding DHCPREQUEST or DHCPDISCOVER	NOTE
secs	'0000'O	NOTE
flags	as in corresponding DHCPREQUEST or DHCPDISCOVER	NOTE
ciaddr	'00000000'O	NOTE
yiaddr	valid UE address	address to be assigned to the UE (as configured by PIXIT)
siaddr	0	the UE does not need to retrieve any operating system executable image
giaddr	as in corresponding DHCPREQUEST or DHCPDISCOVER	NOTE
chaddr	as in corresponding DHCPREQUEST or DHCPDISCOVER	NOTE
sname	O,00000000000000O	
file	O'000000000000000000000000000000000000	
options		
magic cookie	'63825363'O	
message type	'05'O	DHCPACK
lease time	86400	one day; mandatory (NOTE)
server identifier	server address	server address as used in the UDI header
OTE: According to table 3	3 in RFC 2131	

#### 4.2.4.7.2 DHCPv6

DHCPv6 is not needed for E-UTRA conformance tests as defined in 36.523-1[1]

#### 4.2.4.7.3 ICMPv6

When the UE supports IPv6 it will perform IPv6 Stateless Address Auto configuration according to RFC 4862. The UE sends an **ICMPv6 Router Solicitation** message according to table 4.2.4.7.3-1; as response the TTCN sends an **ICMPv6 Router Advertisement** message according to table 4.2.4.7.3-2.

NOTE: The TTCN does not send any (periodic) unsolicited Router Advertisement, i.e. the UE is expected to ask for an immediate advertisement whenever it is needed.

Any other ICMPv6 messages are ignored by the TTCN (especially in accordance to TS 23.060, clause 9.2.1.1, the TTCN silently discards Neighbour Solicitation).

Table 4.2.4.7.3-1: ICMPv6 Router Solicitation

IPv6				
SRC ADDR	link local address	NOTE 1		
DEST ADDR	multicast address	NOTE 2		
	ICMPv6 (Ref. to RFC 4861)			
type	133	Router Solicitation		
code	0			
checksum	not checked			
reserved	ignored			
options				
source link-layer address	ignored if present			
other options	ignored			

NOTE 1: The UE shall use the interface identifier as assigned via NAS signalling (but this is not checked in TTCN).

NOTE 2: TTCN detects the multicast address by checking it to start with FF02 but accepts any of these addresses.

Table 4.2.4.7.3-2: ICMPv6 Router Advertisement

IPv6		
SRC ADDR	link local address (NW)	NOTE 1
DEST ADDR	link local address (UE)	NOTE 2
ICMPv6 (Re	ef. to RFC 4861)	
type	134	Router Advertisement
code	0	
checksum	calculated by TTCN	
current hop limit	64	arbitrarily selected
m-flag	'0'B	no "Managed address configuration"; NOTE 3
o-flag	'0'B	no "Other configuration"
reserved	'000000'B	
router lifetime	65535	max. value
reachable time	0	unspecified
retrains timer	0	unspecified
options		
source link-layer address	not present	
mtu	not present	
prefix information		
type	'03'O	
length	4	
prefix length	64	/64 IPv6 prefix acc. to TS 23.401
on-link flag	'0'B	no "On-link detection"; NOTE 3
autonomous address configuration flag	'0'B	
reserved1	'000000'B	
valid lifetime	'FFFFFFF'O	infinity; NOTE 3
preferred lifetime	'FFFFFFF'O	infinity; NOTE 3
reserved2	'00000000'B	
prefix	globally unique /64 IPv6 prefix to be assigned to the UE	NOTE 4, 5
NOTE 1: The server's link local address is derived from the server's global IPV6 address (PIXIT parameter)		

NOTE 2: As received as SRC address of the corresponding Router Solicitation

NOTE 3: Acc. to TS 29.062 clause 11.2.1.3.2

NOTE 4: The routing prefix of the UE's global IPv6 address is derived from the respective PIXIT parameter NOTE 5: Since the UE may change its interface identifier after successful auto configuration to any value in general the IPv6 address used by the UE differs from the PIXIT

#### 4.2.4.7.4 **DNS**

In general DNS is not needed for E-UTRA conformance tests as defined in 36.523-1[1].

Nevertheless as the IP test model is also applicable for test suites other than 36.523-1[1] handling of certain DNS queries (according to RFC 1035 [58]) is supported over UDP:

Table 4.2.4.7.4-1: Supported DNS Queries

DNS Header		
id	any value	2 octets; id to be used in response
qr	'0'B	query
opcode	'0000'B	standard query
aa	'?'B	Authoritative Answer: any value in query
tc	'0'B	no truncation
rd	'?'B	Recursion Desired: any value
ra	'?'B	Recursion Available: any value in query
Z	'000'B	must be '000'B according to RFC 1035 [58]
rcode	'????'B	Response code: na for query
qdcount	1	unsigned 16 bit integer: number of questions
ancount	0	unsigned 16 bit integer: number of answers
nscount	0	unsigned 16 bit integer: number of authority
		records
arcount	0	unsigned 16 bit integer: number of additional
		records
	· · · · · · · · · · · · · · · · · · ·	Questions
DNS Question: only o	ne question per query is suppe	
qname	any value	octetstring with encoded domain name according to RFC 1035 clause 4.1.2 [58]
qtype	'0001'O or	Type A (IPv4 Address according to RFC 1035
	'001C'O	clause 3.2.2 [58]) or Type AAAA (IPv6 Address
		according to RFC 3596 clause 2.1 [59])
qclass	'0001'O	IN (internet)

Table 4.2.4.7.4-2: Corresponding DNS Responses

DNS Header			
id	same value as in		
	corresponding query		
qr	'1'B	response	
opcode	same value as in		
	corresponding query		
aa	'1'B	Authoritative Answer	
tc	'0'B	no truncation	
rd	'0'B	no recursion	
ra	'0'B	no recursion	
Z	'000'B		
rcode	'0000'B	no error	
qdcount	1	unsigned 16 bit integer: number of questions	
ancount	1	unsigned 16 bit integer: number of answers	
nscount	0	unsigned 16 bit integer: number of authority	
		records	
arcount	0	unsigned 16 bit integer: number of additional	
		records	
	Questions		
DNS Question	same value as in		
	corresponding query		
	Answers		
DNS Answer			
qname	same value as in		
	corresponding query/question		
qtype	same value as in		
	corresponding query/question		
qclass	'0001'O	IN (internet)	
ttl	86400	one day	
rdlength	4 for IPv4		
	16 for IPv6		
rdata	octetstring containing IPv4 or		
	IPv6 address		

## 4.2.4A LTE-Carrier Aggregation test Models

#### 4.2.4A.1 CA-MAC test model

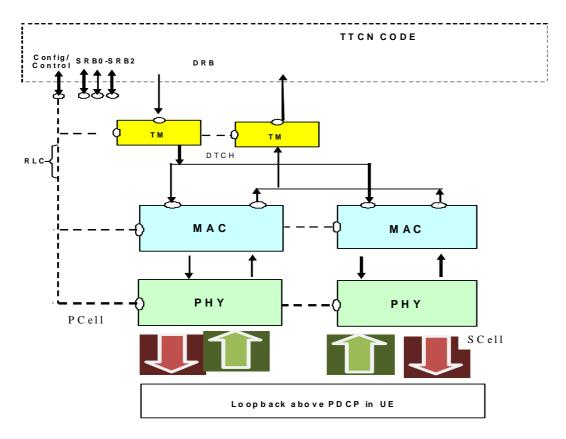


Figure 4.2.4A.1-1: Test model for CA-MAC testing

The UE is configured in Test Loop Mode, to loop back the user domain data above PDCP layer. On UE side Ciphering is enabled (since Mandatory) but with dummy ciphering algorithm, which is equivalent to not using ciphering. ROHC is not configured on UE Side.

On the SS Side,

Pcell only: On DRBs the RLC is configured in transparent mode. Hence with this configuration PDU's out of SS RLC are same as the SDU's in it. There is no PDCP configured on SS Side. The ports are directly above RLC.

Pcell/Scell: Layer 1 is configured in the normal way. MAC is configured in a special mode, where it does not add any MAC headers in DL and /or not remove any MAC headers in UL directions respectively at DRB port. In this case, the TTCN shall provide the final PDU, including padding. Except for this, the MAC layer shall perform all of its other functions. For SRB's/BCCH/PCCH the configuration is same as in CA-RRC test model.

There are two different test modes in which MAC header addition/removal can be configured:

DL/UL header-transparent mode: no header addition in DL and no header removal in UL.

DL only header-transparent mode: no header addition in DL; UL MAC is configured in normal mode to remove MAC header and dispatch the MAC SDUs according to the logical channel Ids.

If SS MAC is configured in DL/UL header-transparent mode, the PDU's exchanged at the DRB port between TTCN and SS, shall be the final MAC PDU's consisting of MAC, RLC and PDCP headers. TTCN code shall take care in DL of building MAC header, RLC headers and PDCP headers and in UL handle MAC, RLC and PDCP headers. TTCN code shall take care of maintaining sequence numbers and state variables for RLC and PDCP layers. During testing of multiple DRBs at the UE side, it shall still be possible to configure only one DRB on SS side with configuration in the

figure 4.2.4A.1-1. Other DRBs will not be configured, to facilitate routing UL TBs. Multiplexing/de-multiplexing of PDUs meant/from different DRBs shall be performed in TTCN. Since the MAC layer does not evaluate the MAC headers in UL it cannot distinguish between SRB and DRB data in UL. Therefore there shall be no SRB traffic while MAC is configured in this test mode.

If SS MAC is configured in DL only header-transparent mode, the UL PDUs exchanged at the DRB port between TTCN and SS, shall be final RLC PDUs consisting of RLC and PDCP headers. SS shall route these PDUs based on logical channel IDs. In DL, TTCN sends fully encoded MAC PDUs at the DRB port (consisting of MAC, RLC and PDCP headers). In this case TTCN needs to take care of maintaining sequence numbers and state variables for RLC and PDCP layers. Furthermore in UL and DL the SS MAC layer shall be capable of dealing with SRB data (i.e. it shall handle DL RLC PDUs coming from SRBs RLC layer or dispatch UL RLC PDUs to SRBs) as in normal mode.

NOTE: TTCN shall ensure that no DL MAC SDUs in normal mode and DL MAC PDUs in test mode are mixed for the same TTI.

The UL Scheduling Grant and DL Scheduling assignments are configured from TTCN over system control port. SS reports PUCCH scheduling information reception in Pcell over system indication port, if configured. In a similar way the reception of RACH preambles in Pcell/Scell is reported by SS over the same port, if configured.

The RACH Procedure configured in active Scell controls the RACH procedure in Scell. The PDCCH order is sent on PDCCH controlling the Scell. PRACH preamble is received in the Scell. RAR is transmitted in the associated Pcell as per RACH procedure in active Scell.

#### 4.2.4A.2 CA-RRC test model

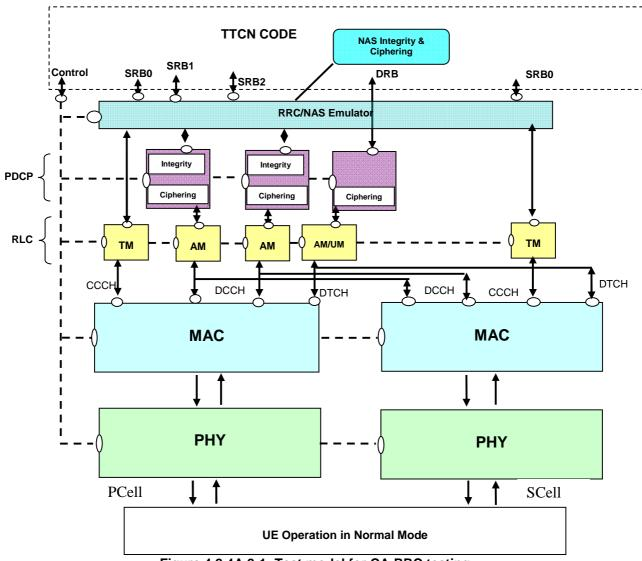


Figure 4.2.4A.2-1: Test model for CA-RRC testing

The UE is configured in normal mode. On UE side Ciphering/Integrity (PDCP and NAS) is enabled and ROHC is not configured.

On the SS Side L1 (Pcell/Scell), MAC (Pcell/Scell), RLC (Pcell) and PDCP (Pcell) are configured in normal way. They shall perform all of their functions. For SRB0 the DL and UL port is above RLC. For SRB1 and SRB2 the port is above/below the RRC and NAS emulator, which may be implemented as a parallel test component. For DRB, the port is above PDCP. PDCP Ciphering/Integrity is enabled. NAS integrity/Ciphering is enabled.

Note: RLC for BCCH/PCCH/CCH are configured per serving cell; RLC and PDCP for DCCH/DTCH are configured only in Pcell and are additionally multiplexed on MAC of associated Scells.

The RRC/NAS emulator for SRB1 and SRB2 shall provide the Ciphering and integrity functionality for the NAS messages. In UL direction, SS shall report RRC messages, still containing (where appropriate) the secure and encoded NAS message, to the RRC port. In DL, RRC and NAS messages with same timing information shall be embedded in one PDU after integrity and ciphering for NAS messages.

The UL Scheduling Grant and DL Scheduling assignments are configured from TTCN over system control port. SS reports PUCCH scheduling information reception in Pcell over system indication port, if configured. In a similar way the reception of RACH preambles in Pcell/Scell is reported by SS over the same port, if configured.

The RACH Procedure configured in active Scell controls the RACH procedure in Scell. The PDCCH order is sent on PDCCH controlling the Scell. PRACH preamble is received in the Scell. RAR is transmitted in the associated Pcell as per RACH procedure in active Scell.

## 4.2.4A.3 LAA-MAC test model

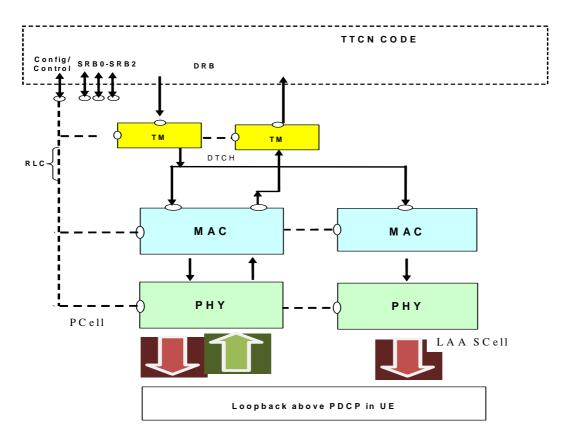


Figure 4.2.4A.3-1: Test model for LAA-MAC testing

The test model is similar to CA-MAC test model in clause 4.2.4A.1, except for the following differences in SCell when configured in unlicensed band:

- The BCCH/PBCH is not configured (BcchConfig\_Type is not present),
- The PCCH is not configured (PcchConfig\_Type is not present),
- UL physical Channels are not configured (PhysicalLayerConfigUL\_Type is not present) with RAT type set as TDD,
- SRB0 is not configured,
- RACH procedure is not configured (RachProcedureConfig\_Type is not present).

Based on band of operation the SS shall use frame structure type 3 in the SCell in unlicensed band.

#### 4.2.4A.4 LAA-RRC test model

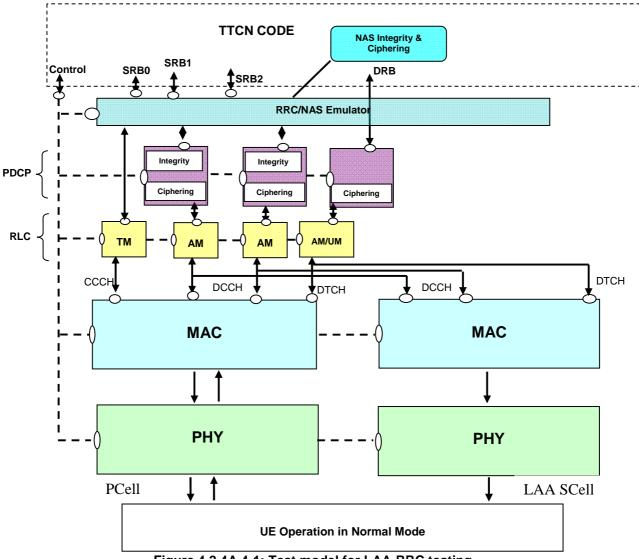


Figure 4.2.4A.4-1: Test model for LAA-RRC testing

The test model is similar to LAA-RRC test model in clause 4.2.4A.2, except for the following differences in SCell configuration in unlicensed band:

- The BCCH/PBCH is not configured (BcchConfig\_Type is not present),
- The PCCH is not configured (PcchConfig\_Type is not present),
- UL physical Channels are not configured (PhysicalLayerConfigUL\_Type is not present) with RAT type set as TDD,
- SRB0 is not configured,
- RACH procedure is not configured (RachProcedureConfig\_Type is not present).

Based on band of operation the SS shall use frame structure type 3 in the SCell in unlicensed band.

#### 4.2.4A.5 eLAA-MAC test model

The CA-MAC test model specified in subclause 4.2.4A.1 applies, with the exception that in an eLAA SCell, the BCCH/PBCH, PCCH, RACH procedure and SRB0 are not configured (BcchConfig\_Type, PcchConfig\_Type & RachProcedureConfig\_Type are not present).

## 4.2.4B Dual Connectivity test models

#### 4.2.4B.1 DC MAC test model

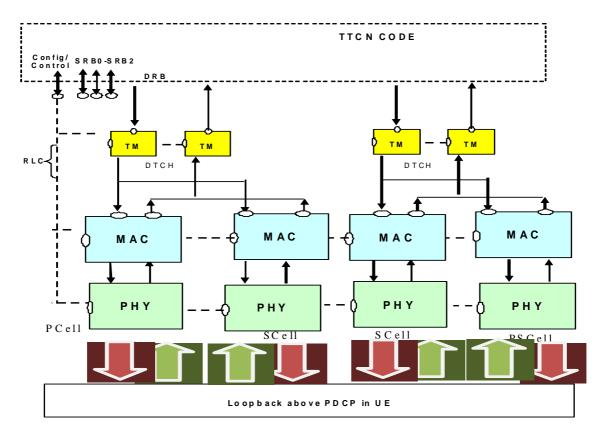


Figure 4.2.4B.1-1: Test model for DC MAC testing

The UE is configured in Test Loop Mode, to loop back the user domain data above PDCP layer. On UE side Ciphering is enabled (since mandatory) with dummy ciphering algorithm, which is equivalent to not using ciphering. ROHC is not configured on UE Side.

On the SS Side, zero or more SCell's associated with PCell/PSCell may be configured.

PCell/PSCell only: On DRBs the RLC is configured in transparent mode. Hence with this configuration PDU's out of SS RLC are same as the SDU's in it. There is no PDCP configured on SS Side. The ports are directly above RLC.

PCell/PSCell: Layer 1 is configured in the normal way. MAC is configured in a special mode, where it does not add any MAC headers in DL and /or not remove any MAC headers in UL directions respectively at DRB port. In this case, the TTCN shall provide the final PDU, including padding. Except for this, the MAC layer shall perform all of its other functions. For SRB's/BCCH/PCCH the configuration is same as in Dual connectivity-RRC test model.

For Split DRB's the TM DRB from the CG will be used to send/receive PDU's in that CG.

There are two different test modes in which MAC header addition/removal can be configured:

- DL/UL header-transparent mode: no header addition in DL and no header removal in UL.
- DL only header-transparent mode: no header addition in DL; UL MAC is configured in normal mode to remove MAC header and dispatch the MAC SDUs according to the logical channel Ids.

If SS MAC is configured in DL/UL header-transparent mode, the PDU's exchanged at the DRB port between TTCN and SS, shall be the final MAC PDU's consisting of MAC, RLC and PDCP headers. TTCN code shall take care in DL of building MAC header, RLC headers and PDCP headers and in UL handle MAC, RLC and PDCP headers. TTCN code shall take care of maintaining sequence numbers and state variables for RLC and PDCP layers. During testing of

multiple DRBs at the UE side, it shall still be possible to configure only one DRB on SS side per CG with configuration in the figure 4.2.4B.1-1. Other DRBs will not be configured, to facilitate routing UL TBs. Multiplexing/de-multiplexing of PDUs meant/from different DRBs shall be performed in TTCN. Since the MAC layer does not evaluate the MAC headers in UL it cannot distinguish between SRB and DRB data in UL. Therefore there shall be no SRB traffic while MAC is configured in this test mode.

If SS MAC is configured in DL only header-transparent mode, the UL PDUs exchanged at the DRB port between TTCN and SS shall be final RLC PDUs consisting of RLC and PDCP headers. SS shall route these PDUs based on logical channel IDs. In DL, TTCN sends fully encoded MAC PDUs at the DRB port (consisting of MAC, RLC and PDCP headers). In this case TTCN needs to take care of maintaining sequence numbers and state variables for RLC and PDCP layers. Furthermore in UL and DL the SS MAC layer shall be capable of dealing with SRB data (i.e. it shall handle DL RLC PDUs coming from SRBs RLC layer or dispatch UL RLC PDUs to SRBs) as in normal mode.

NOTE: TTCN ensures that no DL MAC SDUs in normal mode and DL MAC PDUs in test mode are mixed for the same TTI.

The UL Scheduling Grant and DL Scheduling assignments are configured from TTCN over system control port. SS reports PUCCH scheduling information reception in PCell over system indication port, if configured. In a similar way the reception of RACH preambles in PCell/SCell is reported by SS over the same port, if configured.

The RACH Procedure configured in active SCell controls the RACH procedure in SCell. The PDCCH order is sent on PDCCH controlling the SCell. PRACH preamble is received in the SCell. RAR is transmitted in the associated PCell as per RACH procedure in active SCell.

#### 4.2.4B.2 DC PDCP test model

The PDCP test model is based on DC RRC test model except for the following.

The UE is configured in Test Loop Mode, to loop back the user domain data above PDCP layer. On UE side Ciphering is enabled and ROHC is not configured.

The PDCP is configured in a special mode, named transparent mode. In this mode, SS shall not add PDCP header (DL) and remove PDCP Header (UL). The TTCN maintains sequence numbers and state variables for the PDCP layer. The TTCN makes use of the AS ciphering functionality in both directions, employing the dummy ciphering algorithm. Ciphering/deciphering are performed using TTCN external functions. ROHC is not configured.

#### 4.2.4B.3 DC RRC test model

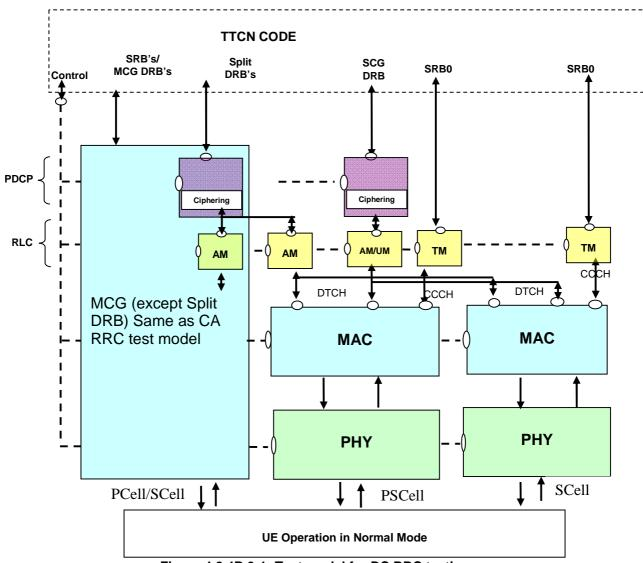


Figure 4.2.4B.3-1: Test model for DC RRC testing

The UE is configured in normal mode. On UE side Ciphering/Integrity (PDCP and NAS) is enabled and ROHC is not configured. Zero or more SCell's associated with PCell/PSCell may be configured.

On the SS Side L1 (PCell/PSCell/SCell), MAC (PCell/PSCell/SCell), RLC (PCell/PSCell) and PDCP (PCell/PSCell) are configured in normal way. They shall perform all of their functions. SRB's are configured only in PCell. For SRB0 the DL and UL port is above RLC. For SRB1 and SRB2 the port is above/below the RRC and NAS emulator, which may be implemented as a parallel test component. For DRB, the port is above PDCP. PDCP Ciphering/Integrity is enabled. NAS integrity/Ciphering is enabled.

NOTE: RLC for BCCH/PCCH/CCCH are configured per serving cell; RLC and PDCP for DCCH/DTCH are configured only in PCell/PSCell and are additionally multiplexed on MAC of associated SCells in the CG (carrier group).

For Split DRB's PDCP is not configured in PSCell. If UL traffic on split DRB will be steered through SCG (i.e. *ul-DataSplitDRB-ViaSCG* is true), the IE *ul-DataSplitDRB-ViaSCG* will only be provided in PDCP-Info in PSCell.

The PCell and SCell (associated with either PCell or PSCell) are same as in CA RRC test model in clause 4.2.4A.2.

The RRC/NAS emulator for SRB1 and SRB2 shall provide the Ciphering and Integrity functionality for the NAS messages. In UL direction, SS shall report RRC messages, still containing (where appropriate) the secure and encoded

NAS message, to the RRC port. In DL, RRC and NAS messages with same timing information shall be embedded in one PDU after integrity and ciphering for NAS messages.

The UL Scheduling Grant and DL Scheduling assignments are configured from TTCN over system control port. SS reports PUCCH scheduling information reception in PCell/PSCell over system indication port, if configured. In a similar way the reception of RACH preambles in PCell/PSCell/SCell is reported by SS over the same port, if configured.

## 4.2.5 IP model extension for IMS

The IMS test model is based on the IP Test Model with extensions to support IPsec. Support of Signalling Compression (SigComp) may be added in the future if needed.

IMS in general may use TCP, UDP or alternated TCP/UDP as transport layer for signalling messages.

At TTCN-3 system interface level there are no IMS specific ports or ASPs, i.e. IMS specific issues are purely handled in TTCN and therefore out of scope for this document.

NOTE: Even though the main intention to introduce the IMS test model is to support the initial IMS registration procedure, the IMS test model is independent of any specific IMS procedures.

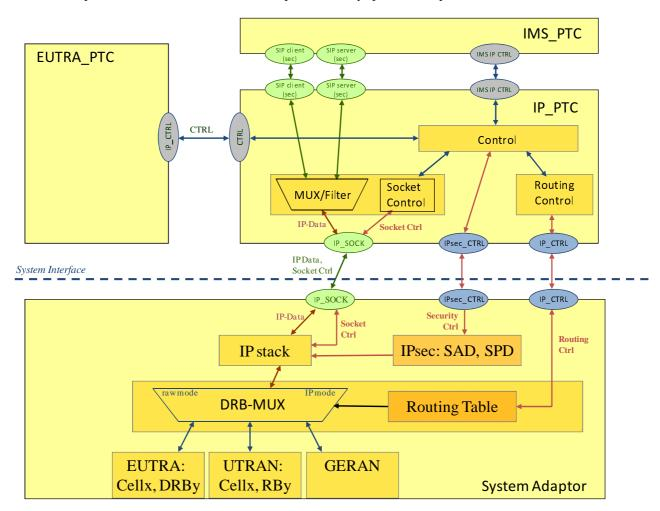


Figure 4.2.5-1: Example for IP model supporting IMS

NOTE 1: At the system interface IPsec is the only difference compared to the IP model of clause 4.2.4

NOTE 2: It is a working assumption to have a separate PTC for IMS as shown in figure 4.2.5-1

NOTE 3: Ports between the IP\_PTC and the IMS\_PTC are for illustration only

#### 4.2.5.1 IPsec

IPsec involves security policy database (SPD) and security association database (SAD) (Ref. RFC4301). The entries in the databases are configured with security parameters by ASPs at the IPsec\_CTRL port.

NOTE: IPsec is not directly associated to a given socket but IPsec is applied to IP packets matching a configured security association.  $\Rightarrow$  configuration of IPsec in general is independent of the existence of sockets but typically the IPsec configuration is done just before establishment of a corresponding socket.

The SS shall cleanup all IPsec database entries which has been setup by TTCN during a test case at the end of the test case independent of how the test case terminates (normal termination, run-time error etc.)

### 4.2.5.1.1 Security Association

NOTE: Within this clause SA is used as abbreviation of 'Security Association' (i.e. not as abbreviation for 'System Adaptor' as usual)

During the IMS signalling handling two pairs of SAs consisting of four unidirectional SAs will be used, one pair of SAs (SA2 and SA4) is between the server port of UE and the client port of the SS, another pair of SAs (SA1 and SA3) is between the client port of UE and the server port of the SS, see figure 4.2.5.2.3.1-1.

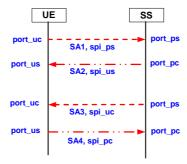


Figure 4.2.5.2.3.1-1 Two pairs of SAs

SA1 used for data flow from port\_uc to port\_ps is an inbound SA for protected server port of P-CSCF, its Security Parameter Index spi\_ps is selected by P-CSCF (IMS Registration/Authentication function in IP\_PTC) and presented in 401 Unauthorised; SA2 used for data flow from port\_pc to port\_us is an inbound SA for protected server port of UE, its Security Parameter Index spi\_us is selected by UE and presented in initial REGISTER message; SA3 used for data flow from port\_ps to port\_uc is an inbound SA for protected client port of UE, its Security Parameter Index spi\_uc is selected by UE and presented in initial REGISTER message; SA4 used for data flow from port\_us to port\_pc via an inbound SA for client port of P-CSCF, its Security Parameter Index spi\_pc is selected by P-CSCF (IMS Registration/Authentication function in IP\_PTC) and presented in 401 Unauthorised message. The pair of SA1 and SA3 is for bidirectional traffic between port\_uc and port\_ps. The pair of SA2 and SA4 is for bidirectional traffic between port\_pc and port\_us. Those four spi\_xx and other security parameters are negotiated during security association set up procedure and shall be passed to IPsec protocol layer in the SS. See "SAD and SPD" and clause 7.2 of TS 33.203 [41].

These four unidirectional SA and relevant ports are shared by TCP and UDP. TCP transport will use all four SAs, UDP transport uses only two SAs, because there is no traffic from port\_ps to port\_uc, nor from port\_us to port\_pc. Figure 4.2.5.2.3.1-2 shows the usage of ports and SAs under UDP and TCP transport in a generic registration procedure (see clause C.2 of TS 34.229-1 [40]).

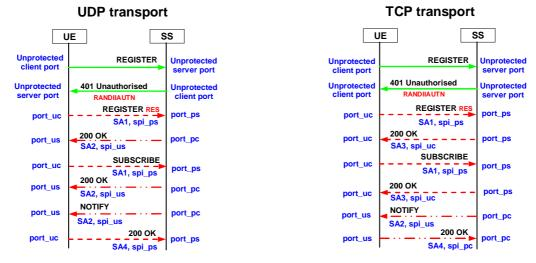


Figure 4.2.5.2.3.1-2: Usage of ports and SAs in UDP and TCP transport

#### 4.2.5.1.2 SAD and SPD

SAD and SPD are used by IPsec to store various security parameters (per Security Association). During IMS AKA, the UE and the IMS Registration/Authentication function in IP\_PTC negotiates the negotiable parameters for security association setup, this negotiation is carried out at the SIP level in TTCN-3, and the resulting security association parameters are maintained in TTCN-3. The involved parameters are:

```
spi_uc; spi_us; spi_pc; spi_ps
encryption algorithm
integrity algorithm
```

The IMS AKA will generate key  $IK_{IM}$ , the security parameters  $IK_{ESP}$  and  $CK_{ESP}$  are derived from  $IK_{IM}$  and  $CK_{IM}$  in TTCN-3 (Ref. Annex I of TS 33.203[41]). ASPs are used to pass these parameters (per security association and with its selectors) from TTCN-3 to SAD and SPD of IPsec layer in the SS.

The same  $IK_{ESP}$  and  $CK_{ESP}$  will be used for the four unidirectional SAs. All of the four unidirectional SAs will use the same negotiated encryption algorithm and integrity algorithm.

In addition to those negotiable security parameters, other security parameters are fixed in IMS environment (see clause 7.1 of TS 33.203 [41]):

Life type: second SA duration:  $2^{32}-1$ 

Mode: transport

IPsec protocol: ESP, ESP integrity applied

Key length: 192 bits for DES-EDES\_CBC, 128 bits for AES-CBC and HMAC-MD5-96; 160 bits

for HMAC-SHA-1-96

These parameters are hard coded with IPsec implementation in the SS, not passed from TTCN-3.

An SA have to be bound to selectors (specific parameters) of the data flows between UE and P-CSCF (IMS Registration/Authentication function in IP\_PTC), the selectors are:

source IP address

destination IP address

source port

destination port

transport protocols that share the SA

IP addresses bound to the two pairs of SAs are:

For inbound SAs at the P-CSCF (the SS side):

- The source and destination IP addresses associated with the SA are identical to those in the header of the IP packet in which the initial SIP REGISTER message was received by the P-CSCF.

For outbound SAs at the P-CSCF (the SS side):

- The source IP address bound to the outbound SA equals the destination IP address bound to the inbound SA; the destination IP address bound to the outbound SA equals the source IP address bound to the inbound SA.

Ports bound to the two pairs of SAs are depictured in figure 4.2.5.2.3.1-1, port\_ps and port\_pc shall be different from the default SIP ports 5060 and 5061. The number of the ports port\_ps and port\_pc are communicated to the UE during the security association setup procedure.

The transport protocol selector shall allow UDP and TCP.

The selectors are passed to the SS IPsec layer together with the security parameters related to an SA bound to the selectors.

#### 4.2.5.2 Signalling Compression (SigComp)

Signalling compression is mandatory (see clause 8 of TS 24.229 [42]) and Signalling compression (RFC 3320 [43], RFC 3485 [44], RFC 3486 [45], RFC 4896 [46], RFC 5049 [47]) protocol is used for SIP compression. SigComp entity in the model is used to carry out the compression/decompression functions. In receiving direction of the SS the SigComp entity will detect whether the incoming SIP message is compressed, and decompress the message if it is compressed. In the SS transmitting direction, the TTCN, via ASP, controls when the compression of outgoing SIP message is started. Stateless compression is not used in the SIP environment. For state full operation of SigComp the ASP passing compartment ID to SigComp is applied. The SS shall clean all states related to a connection in SigComp when an ASP for closing the connection is received. The SS shall also clean all states in the SigComp when abortion of a test case is detected or after the system reboots. If decompression failure occurs while decompressing a message, the message shall be discarded. The SigComp entity in the SS shall automatically find if a secure port or un-secure port is being used for transmission or reception of messages. If an un-secure port is used for transmission, it shall not include state creation instructions. If the state creation command is received in a compressed message on an un-secured port, a decompression failure shall be generated.

#### 4.2.5.3 SIP TTCN-3 Codec

SIP is a text-based protocol, the messages exchanged between the UE and the SS are character strings. In TTCN-3 the messages are structured to take the advantages of TTCN-3 functionalities, and to make the debugging and maintenance easier.

Even though there is no encoding/decoding of SIP messages at the TTCN-3 system interface, the IMS\_PTC uses the SIP codec by means of the TTCN-3 build-in functions encoulue and decoalue.

The SIP codec is specified in TS 34.229-3 [45] clause 7.

## 4.2.6 Support of DSMIPv6

For testing of DSMIPv6 IP packets being relevant for the test cases may be routed by the IP\_PTC to the PTCs with specific test case implementation. There are not specific requirements for the system interface.

The functions of HA and ePDG are FFS.

#### 4.2.7 MBMS test model

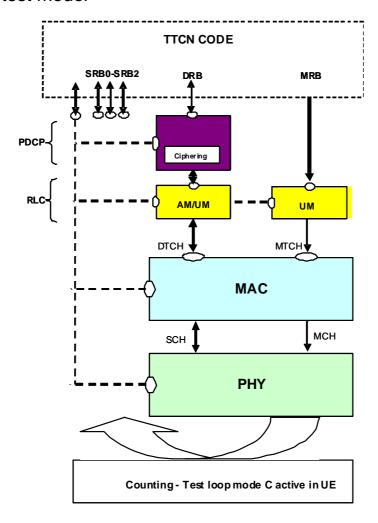


Figure 4.2.7-1: Test model for MBMS testing

The UE is configured in Test Loop Mode C to count the successfully received MBMS Packets. On the UE side, Ciphering/Integrity (PDCP and NAS) are enabled on SRBs/DRB. No security is configured on MCCH/MTCH.

On the SS side, the cell is configured as a normal cell, the MBMS parameters are configured by using an additional call of SYSTEM\_CTRL\_REQ. L1, MAC and RLC are configured for MCCH/MTCH in normal mode; they shall perform all of their functions. The MRB ports are above RLC. For MTCH data transmission, the SS shall set the MCH Scheduling Information (MSI) in the MAC PDU in the first subframe allocated to the MCH within the MCH scheduling period to indicate the position of each MTCH and unused subframes on the MCH according to TS 36.321[16] clause 6.1.3.7 The SS will be explicitly configured by the TTCN for MSI MAC control element. SS shall repeat the same configured MSI in the first subframe allocated to the MCH within each new MCH scheduling period.

The MRB data is considered as raw data and is scheduled with explicit timing control information from TTCN on MTCH.

#### 4.2.8 OCNG test model

The OCNG generator is a logical block in the SS MAC layer, activated/deactivated by TTCN. There is one OCNG generator per cell, and OCNG may be activated by TTCN in any cell (i.e. serving or neighbour).

When OCNG is activated in a cell, the SS shall automatically transmit uncorrelated pseudo random data in an arbitrary number of DL MAC TB's on PDSCH's, in each non-ABS (Almost Blank Subframe) identified by *MeasSubFramePattern*, identified by an arbitrary number of virtual (non existing) UE's with C-RNTI's set different

from the C-RNTI of the UE under test. The SS shall treat these MAC TB's in a special way, i.e. shall not expect any HARQ feedback and shall not make any HARQ retransmissions. The SS shall select the number of virtual UE's to achieve the following conditions in each non-ABS subframe:

- Load all CCE's unused by any scheduled RNTI (SI-RNTI, C-RNTI, P-RNTI, RA-RNTI, Temp C-RNTI, SPS C-RNTI, M-RNTI) transmissions.
- Utilize all PRB's un-assigned by any scheduled RNTI.
- The modulation is restricted to QPSK.

The DCI combination 1 defined in clause 7.3.3.5.1 is used to facilitate maximum utilization of un-assigned PRB's.

While activating OCNG on a non-PCell, TTCN shall take care of timing information for the cell such that the SFN and subframe number should result in the corresponding PCell SFN mod x = 0, where x is the size of the subframePattern bit string divided by 10 and the corresponding subframe number of Pcell =0.

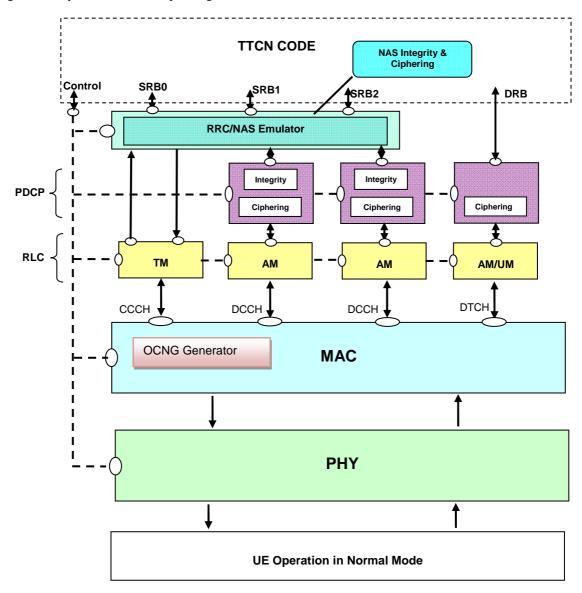


Figure 4.2.8-1: Test model for testing with OCNG

# 4.2.9 Device-to-Device Proximity Services test model

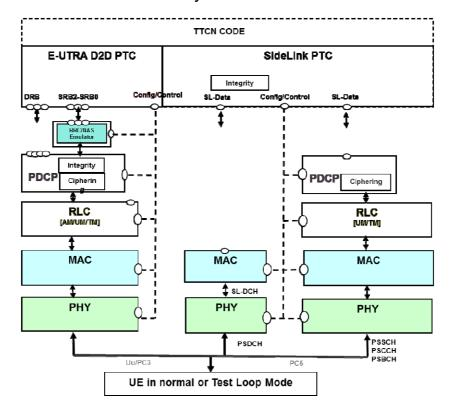


Figure 4.2.9-1: D2D ProSe test model

For testing of Device-to-Device Proximity Services (D2D ProSe), the system simulator (SS) shall implement, in addition to one or several simulated E-UTRA cells (L1/L2), one or several simulated UEs (L1/L2), called hereafter SS-UE. An SS-UE is used to send/receive data with the UE under test over the PC5 interface. This is depicted in the D2D ProSe test model of Figure 4.2.9-1.

From a TTCN architecture point of view Figure 4.2.9-2 depicts the TTCN component model used for D2D ProSe.

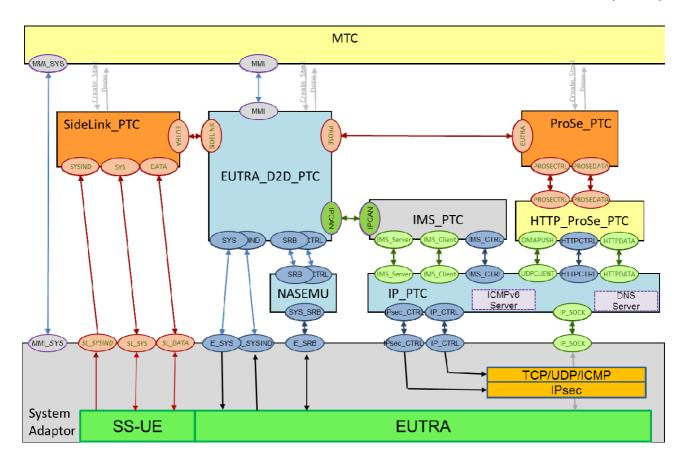


Figure 4.2.9-2: D2D ProSe component model

An SS-UE is controlled by TTCN in the SideLink PTC and is configured for Direct Discovery or Direct Communication by TTCN over sidelink system control SL\_SYS port.

The ProSe Function is simulated in the ProSe\_PTC. The HTTP\_ProSe\_PTC takes care about extracting and embedding PC3 messages from/into HTTP requests and responses and to generate the trigger for network-initiated procedures (OMA PUSH). There are no PC3 interface specific system ports, i.e. PC3 messages are IP user data in terms of clause 4.2.4.

#### 4.2.9.1 ProSe Function test model

The PC3 Control Protocol procedures between the UE and the ProSe Function can be tested by TTCN at the ProSe\_PTC. The ProSe\_PTC handles ProSe discovery messages and procedures as defined in TS 24.334 [61].

The purpose of the HTTP\_ProSe\_PTC is to emulate the transport protocol for PC3 Control Protocol messages. It is responsible to receive HTTP requests addressing the ProSe function in UL, for encoding and decoding of the ProSe discovery messages and to provide the HTTP responses with all relevant headers in DL.

In addition the HTTP\_ProSe\_PTC provides means to trigger network-initiated procedures (e.g. OMA PUSH) and is used for HTTP based authentication (e.g. GBA).

#### 4.2.9.2 Direct Discovery test model

The UE under test is configured in normal mode.

The SS-UE is configured in coverage. L1 and MAC are configured in normal way, they shall perform all of their functions. The SL\_DATA port for transmission and reception of SL-DCH message, i.e. PC5\_DISCOVERY messages, is above MAC.

On UE side integrity in SL-DCH message is applied. TTCN in SL\_UE PTC provides the integrity functionality for the SL-DCH messages:

- In reception, SS-UE shall report to TTCN the SL-DCH message, containing the Message Code Integrity (MIC), with the SFN/Subframe at which the message was received. TTCN shall check the MIC field.
- In transmission, TTCN computes the MIC before sending the SL-DCH messages to SS-UE.

The SS-UE is configured by TTCN over sidelink system control port to receive/transmit SLSS. The SS-UE shall report SLSS reception over the sidelink system indication port.

#### 4.2.9.3 Direct Communication test model

The UE under test is configured in normal mode or in Test loop mode E, ciphering (PDCP on STCH) is not enabled unless specified otherwise in the test case and ROHC is not configured.

The SS-UE is configured in coverage or out of coverage. L1, MAC and RLC are configured in normal way, they shall perform all of their functions. PDCP is configured in normal mode or in 'no header manipulation' special mode in STCH security test cases:

- When configured in normal mode, PDCP shall perform all of its functions. PDCP ciphering is not enabled unless specified otherwise in the test case and ROHC is not configured.
- When configured in 'no header manipulation' mode, no header manipulation shall be performed in PDCP layer in both directions: the SS-UE shall not add PDCP header (in transmission) and remove PDCP Header (in reception). PDCP state variables shall be maintained by SS-UE PDCP layer. PDCP ciphering is enabled when specified in the test and ROHC is not configured.

The SL\_DATA port for transmission and reception of STCH data is above PDCP. The STCH data is considered as raw data.

#### 4.2.10 SC-PTM test model

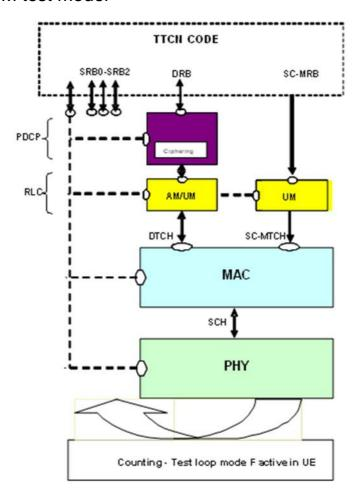


Figure 4.2.10-1: Test model for SC-PTM testing

The UE is configured in Test Loop Mode F to count the successfully received MBMS Packets. On the UE side, Ciphering/Integrity (PDCP and NAS) are enabled on SRBs/DRB. No security is configured on SC-MCCH/SC-MTCH.

On the SS side, the cell is configured as a normal cell, the SC-PTM parameters are configured by using an additional call of SYSTEM\_CTRL\_REQ. L1, MAC and RLC are configured for SC-MCCH/SC-MTCH in normal mode; they shall perform all of their functions. Existing MRB port will be reused for routing SC-MRB data.

The SC-MRB data is considered as raw data that shall not be multiplexed with the data from other RBs and shall be sent in one MAC PDU and in one TTI. DL Scheduling assignments are configured from TTCN over system control port.

#### 4.2.11 V2X Services test model

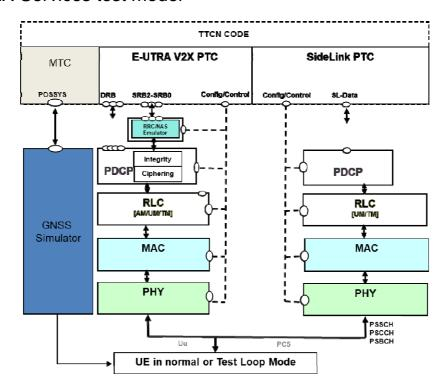


Figure 4.2.11-1: V2X test model

For testing of V2X Services, the system simulator (SS) shall implement one or several simulated E-UTRA cells (L1/L2) and one or several simulated UEs (L1/L2), called hereafter SS-UE (also referred as SS-UE1, SS-UE2 in TS 36.523-1[1]). A GNSS Simulator is configured when GNSS synchronisation source or a geographical position is required in the test. The requirements for the GNSS simulator (also referred as positioning simulator) are specified in 37.571-4 [52]. An SS-UE is used to send/receive data with the UE under test over the PC5 interface. This is depicted in the V2X test model of Figure 4.2.11-1. ROHC is not configured

From a TTCN architecture point of view Figure 4.2.11-2 depicts the TTCN component model used for V2X.

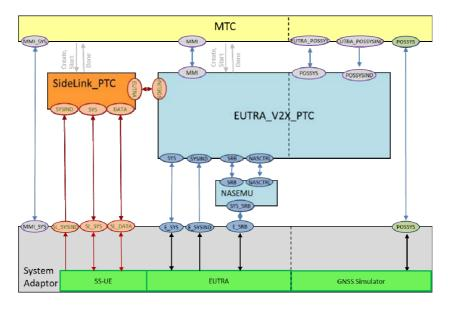


Figure 4.2.11-2: V2X component model

An SS-UE is controlled by TTCN in the SideLink PTC and is configured for V2X Communication by TTCN over sidelink system control SL\_SYS port.

The UE under test is configured in normal mode or in Test loop mode E.

The SS-UE is configured in coverage, out of coverage or UTC synchronised. L1, MAC and RLC are configured in normal way, they shall perform all of their functions. There is no PDCP ciphering, PDCP is configured in normal mode or in 'no header manipulation' special mode in PDCP test cases:

- When configured in normal mode, PDCP shall perform all of its functions.
- When configured in 'no header manipulation' mode, no header manipulation shall be performed in PDCP layer in both directions: the SS-UE shall not add PDCP header (in transmission) and remove PDCP Header (in reception). PDCP state variables shall be maintained by SS-UE PDCP layer.

The SL\_DATA port for transmission and reception of STCH data is above PDCP. The STCH data is considered as raw data.

#### 4.2.12 Aerial UE test model

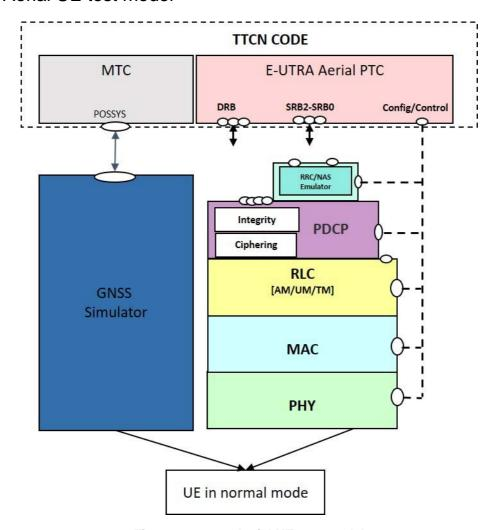


Figure 4.2.12-1: Aerial UE test model

For testing aerial UE communications requiring acquisition of geographical position as per test cases 8.9.2 and 8.9.3 in TS 36.523-1 [1], the system simulator (SS) shall implement one simulated E-UTRA cell. A GNSS Simulator is configured to imitate a geographical position as required by the test scenario. The requirements for the GNSS simulator

(also referred as positioning simulator) are specified in TS 37.571-4 [52]. This is depicted in the aerial UE test model of the Figure 4.2.12-1

The UE under test is configured in a normal mode.

## 4.3 SAE Test Model

#### 4.3.1 NAS Test Model

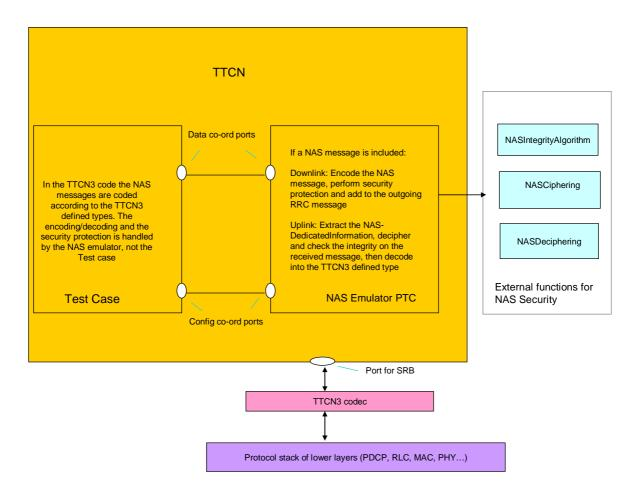


Figure 4.3.1-1: NAS Test Model

The NAS emulator is a parallel test component which handles NAS security, with the help of external functions to perform the integrity and (de)ciphering.

The interface between the emulator and the TTCN (co-ordination messages) handle data as TTCN-3 values. The interface between the emulator and the SS handles the RRC messages as TTCN-3 values, containing (where applicable) secure, encoded NAS messages.

The NAS emulator is not part of the test case in terms of verdict assignment (i.e. it does not check the correctness of any protocol message). Nevertheless, in case of fatal errors such as encode/decode errors, the NAS emulator sets the verdict to inconclusive and terminates immediately - which causes the test case to terminate. I.e. the NAS emulator does not resolve error situations.

### 4.4 Inter RAT Test Model

## 4.4.1 E-UTRAN-UTRAN Inter RAT Test Model

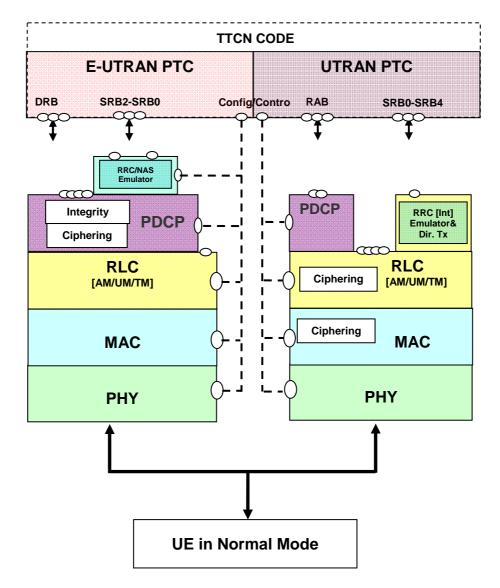


Figure 4.4.1-1: Test model for Inter RAT E-UTRAN-UTRAN testing

The model consists of dual protocol stack one for E-UTRAN and one for UTRAN. The TTCN implementation for E-UTRAN and UTRAN functionalities will be in separate Parallel Test Components. The SS E-UTRAN part is same as the model defined in clause 4.2.2 for RRC testing.

The SS UTRAN part consisting of PHY, MAC, RLC and PDCP (optionally) (IF PS user RB established only), are configured in normal mode. They shall perform all of their functions normally. Ciphering is enabled and shall be performed in RLC (AM/UM) and MAC (TM RLC). Integrity is enabled, and SS shall provide RRC emulator for integrity protection calculation and checking and 'Direct transfer' adaptation. Ports are above RLC (CS RAB and SRB0), PDCP (PS RAB) and RRC Emulator (SRB1 to SRB4).

The UE is configured in normal mode. Ciphering/Integrity (PDCP and NAS) are enabled and ROHC is not configured in E-UTRAN. Ciphering is enabled in UTRAN.

#### 4.4.1.1 User data over UTRAN

User data transferred over UTRAN is distinguished between:

Raw user data (raw mode),

IP data (IP mode).

Depending upon whether the user data is relevant for the purpose of test, several scenarios are listed:

Raw user data relevant for the purpose of test,

IP data relevant for the purpose of test,

IP data, considered as IP signalling, not directly relevant for the purpose of test.

#### 4.4.1.1.1 Raw user data over UTRAN

The raw user data can be as RLC SDUs and PDCP SDUs. The DL and UL user data are routed to UTRAN\_PTC (Fig. 4.4.1.1.2-1). The IP stack in SS is not involved for all raw user data applications.

RLC SDUs is applied if the test loop mode 1 with loopback of RLC SDUs in TS 34.109 [9] is activated. PDCP in SS is not configured in this case; the DL and UL user data are routed to UTRAN\_PTC via the RLC port.

The raw user data as PDCP SDUs is applied in the following cases:

the test loop mode 4 (TS 34.109 [9]) is activated,

the test loop mode 1 is activated with loopback of PDCP SDUs (TS 34.109 [9]),

the test loop mode B (TS 36.509 [4]) is activated and raw data is looped back on UTRAN,

IP raw data is another type of raw user data. The test loop mode is not activated. This case is applied when sending uplink data is triggered by the upper tester.

PDCP and optional RoHC are configured in SS, the DL and UL user data are routed to UTRAN\_PTC via the PDCP port.

Feeding raw user data is largely used in the pure UTRAN test in TS 34.123-3 [7].

#### 4.4.1.1.2 IP data over UTRAN

The IP data over UTRAN is applied to E-UTRA-UTRAN I-RAT and UTRAN test cases. The IP stack in SS is involved. IP data is considered as:

IP packets data (IP mode) relevant for the purpose of test,

IP signalling (IP mode), to be handled in TTCN at IP Layer

One of the IP signalling handling is the stateless address auto configuration for IPv6, illustrated in Fig. 4.4.1.1.2-1.

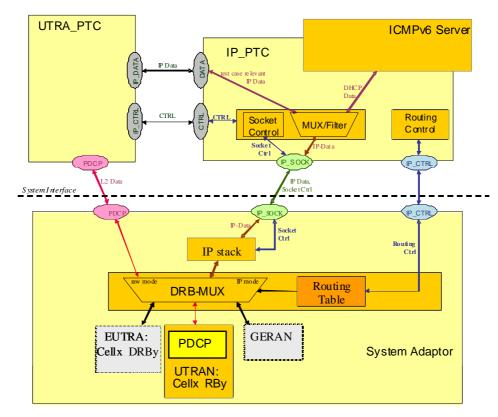


Figure 4.4.1.1.2-1: UTRAN IP test model with an ICMPv6 server

### 4.4.1.1.3 Routing IP data

The routing of user data is the function of DRB-Mux and controlled by a routing table.

If there is no entry in the routing table for a given RB, it is considered being in raw mode, raw user data is routed to or from the UTRAN PDCP port.

If there is an entry in the routing table for a given RB, it is considered being in IP mode, IP data is routed to or from the IP stack.

For EUTRA-UTRAN or UTRAN test, the routing entry parameters in the DRB-Mux's routing table are specified as (RAT=Utran, cell-id=-1, RB id). SS PDCP entity does not belong to a particular cell; the cellId shall be assigned to the value -1. Consequently, the UTRAN cell id provided in DRB-Mux is set to cell-id=-1.

IP protocol information of IP data (protocol, local IP address, local port, remote IP address, and remote port) is also provided in the routing table. More information can be found in 4.2.4.

#### 4.4.2 E-UTRAN-GERAN Inter RAT Test Model

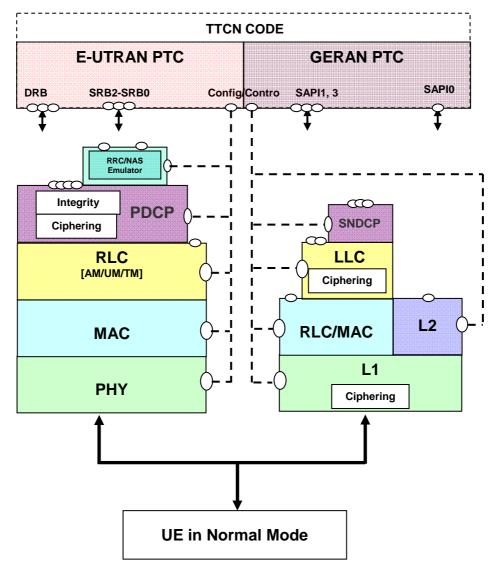


Figure 4.4.2-1: Test model for Inter RAT E-UTRAN-GERAN testing

The model consists of dual protocol stack one for E-UTRAN and one for GERAN. The TTCN implementation for E-UTRAN and GERAN functionalities will be in separate Parallel Test Components. The SS E-UTRAN part is the same as the model defined in clause 4.2.2 for RRC testing.

The SS GERAN model for GPRS consists of L1, MAC/ RLC and LLC, configured in normal mode. SNDCP may also be configured. If SNDCP is configured, this shall reference the LL Entity by the LLMEId. They shall perform all of their functions normally. Ciphering is enabled and shall be performed in LLC. XIDs shall be sent/received by the TTCN and the TTCN will then send the XID information to the SS using the G\_CLLC\_XID\_Config\_REQ ASP. Ports are above RLC (GRR messages), LLC (NAS and Data) and SNDCP (User Data).

The SS GERAN model for GSM consists of L1, L2 (MAC/ RLC), configured in normal mode. They shall perform all of their functions normally. Ciphering is enabled and shall be performed in L1. Ports are above L2.

The UE is configured in normal mode. Ciphering/Integrity (PDCP and NAS) are enabled and ROHC is not configured in E-UTRAN. Ciphering is enabled in GERAN.

#### 4.4.2.1 User data over GERAN

User data transferred over GERAN is distinguished between:

Raw user data (raw mode),

IP data (IP mode).

Depending upon whether the user data is relevant for the purpose of test, several scenarios are listed:

Raw user data relevant for the purpose of test,

IP data relevant for the purpose of test,

IP data, considered as IP signalling, not directly relevant for the purpose of test.

#### 4.4.2.1.1 Raw user data over GERAN

The raw user data can be as RLC blocks and SNDCP SDUs. The DL and UL user data are routed to GERAN PTC (Fig. 4.4.2.1.2-1). The IP stack in the SS is not involved for all raw user data applications.

RLC blocks are applied if testloop mode B (TS 36.509 [4]) is activated and raw data is looped back on GERAN.

IP raw data is another type of raw data. The testloop mode is not activated. This case is applied when sending uplink data is triggered by the upper tester.

SNDCP and optionally RoHC are configured in the SS, DL and UL user data are routed to GERAN\_PTC via the SNDCP port.

#### 4.4.2.1.2 IP data over GERAN

The IP data over GERAN is applied to EUTRA – GERAN I-RAT test cases. The IP stack in the SS is involved. IP data is considered as:

- IP packets data (IP mode) relevant for the purpose of the test,
- IP signalling (IP mode), to be handled in the TTCN at IP layer.

One of the IP signalling handling is the stateless address auto configuration for IPv6, illustrated in Figure 4.4.2.1.2-1.

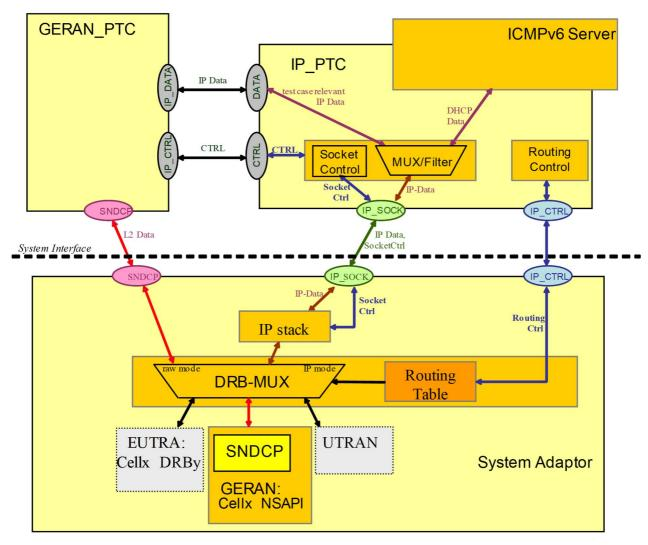


Figure 4.4.2.1.2-1: GERAN IP test model with an ICMPv6 server

#### 4.4.2.1.3 Routing IP data

The routing of user data is the function of the DRB-Mux and is controlled by a routing table.

If there is no entry in the routing table for a given NSAPI, it is considered to be in raw mode, raw user data is routed to or from the GERAN SNDCP port.

If there is an entry in the routing table for a given NSAPI, it is considered to be in IP mode, IP data is routed to or from the IP stack.

For EUTRA-GERAN, the routing entry parameters in the DRB-Mux's routing table are specified as (RAT = GERAN, cell-id, NSAPI). IP protocol information of IP data (protocol, local IP address, local port, remote IP address, and remote port) is also provided in the routing table. More information can be found in clause 4.2.4.

## 4.4.3 E-UTRAN-CDMA2000 Inter RAT Test Model

#### 4.4.3.1 E-UTRAN-CDMA2000 HRPD Inter RAT Test Model

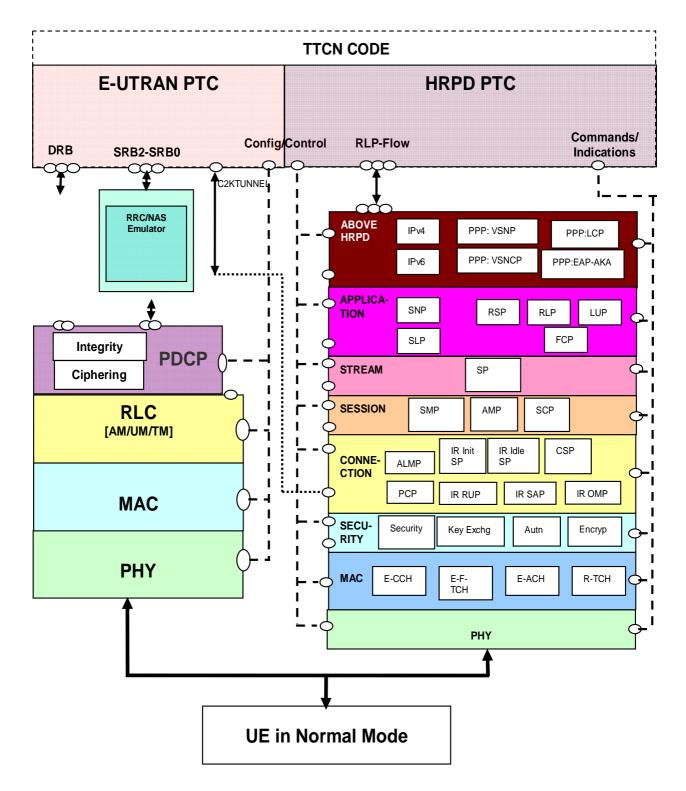


Figure 4.4.3-1: Test model for InterRAT E-UTRAN-CDMA2000 HRPD testing

The model consists of a dual protocol stack, one for E-UTRAN and one for eHRPD. The TTCN implementation for E-UTRAN and eHRPD functionalities will be in separate Parallel Test Components. The SS E-UTRAN part is same as the model defined in clause 4.2.2 for RRC testing.

The eHRPD part emulation in SS is considered as a black box. The commands/Indications port is used for commanding the SS to bring the UE into the desired state and monitoring the progress. The System commands and indications are designed with principle of having minimum command/indication per eHRPD procedure hence avoid racing conditions and timing issues. By default, the execution order of sub procedures (e.g. protocol negotiations) cannot be monitored by TTCN. The SS emulations shall be compliant with respective 3GPP/3GPP2 core specifications and guarantee execution order of respective eHRPD procedures as per relevant 3GPP/3GPP2 test/core specifications.

The C2KTUNNEL port is used for routing encapsulated

- 1. pre-registration messages (i.e. messages encapsulated in *ULInformationTransfer* and *DLInformationTransfer*) in the EUTRAN cell to the eHRPD and
- 2. handover related eHRPD messages (i.e. messages encapsulated in *HandoverFromEUTRAPreparationRequest/ULHandoverPreparationTransfer/MobilityFromEUTRACommand*).

The SS eHRPD part consists of Physical, MAC, Security, Connection, Session, Stream, Application and Layers for PPP and IP configured in normal mode. They shall perform all of their functions normally. Encryption may be enabled and performed in security layer.

The CDMA2000 eHRPD emulation in the SS supports the following layers and protocols:

- Physical layer (Subtype 2).
- MAC layer:
  - Enhanced (Subtype 0, Subtype 1) Control Channel MAC Protocol (ECH).
  - Enhanced (Subtype 1) Forward Traffic Channel MAC Protocol (E-F-TCH).
  - Enhanced (Subtype 1) Access Channel MAC Protocol (E-ACH).
  - Subtype 3 Reverse Traffic Channel MAC Protocol (R-TCH).
- Security Layer:
  - Default Security Protocol (Security).
- Connection Layer:
  - Default Air Link Management Protocol (ALMP).
  - Default Connected State Protocol (CSP).
  - Default Packet Consolidation Protocol (PCP).
  - Inter-RAT Signalling Adaptation Protocol (IR-SAP) (required only for optimized handover).
  - Inter-RAT Initialization State Protocol (IR-Init SP) (required only for optimized handover).
  - Inter-RAT Idle State Protocol (IR-Idle SP) (required only for optimized handover).
  - Inter-RAT Route Update Protocol (IR-RUP) (required only for optimized handover).
  - Inter-RAT Overhead Messages Protocol (IR-OMP) (required only for optimized handover).
- Session Layer:
  - Default Session Management Protocol (SMP).
  - Default Address Management Protocol (AMP).
  - Default Session Configuration Protocol (SCP).
- Stream Layer:

- Default Stream Protocol (DSP).
- Application Layer:
  - Default Signalling Application:
    - Signalling Network Protocol (SNP).
    - Signalling Link Protocol (SLP).
  - Enhanced Multi-Flow Packet Application:
    - Route Selection Protocol (RSP).
    - Radio Link Protocol (RLP).
    - Location Update Protocol (LUP).
    - Flow Control Protocol (FCP).
  - Alternate Enhanced Multi-Flow Packet Application (to be listed along with EMPA during SCP negotiation)
- Above eHRPD:
  - PPP: Vendor Specific Network Control Protocol (PPP:VSNCP).
  - PPP: Vendor Specific Network Protocol (PPP:VSNP).
  - PPP: Link Control Protocol (PPP:LCP).
  - PPP: Extensible Authentication protocol-Authentication and Key Agreement' (PPP:EAP-AKA').
  - IPv4.
  - IPv6.

During pre-registration phase, one cell per preRegistrationZoneID (ColorCode) to be simulated will be configured by TTCN with power level as 'off', or as specified by the test case. The SS will be issued System commands for pre-registration and expect the appropriate system indications.

The UE is configured in normal mode. Ciphering/Integrity (PDCP and NAS) are enabled and ROHC is not configured in E-UTRAN. Encryption is enabled in HRPD.

#### 4.4.3.2 E-UTRAN-CDMA2000 1xRTT Inter RAT test model

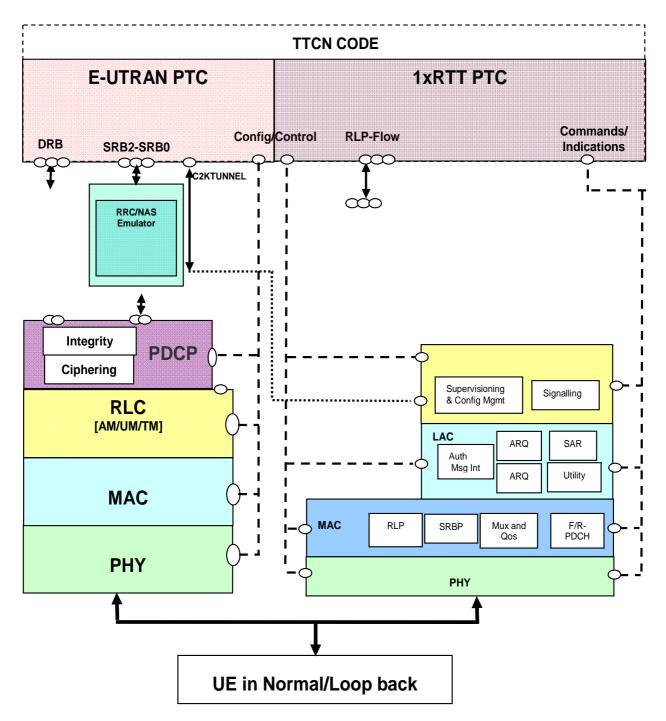


Figure 4.4.3.2-1: Test model for InterRAT E-UTRAN-CDMA2000 1xRTT testing

The 1xRTT test model consists of a dual protocol stack, one for E-UTRAN and one for 1xRTT. The TTCN implementation for E-UTRAN and 1xRTT functionalities are in separate Parallel Test Components. The SS E-UTRAN part is same as the model defined in clause 4.2.2 for RRC testing.

The 1xRTT part emulation in SS is considered as a black box. The commands/Indications port is used for commanding the SS to bring the UE into the desired state and monitoring the progress. The System commands and indications are designed with principle of having minimum command/indication per 1xRTT procedures hence avoid racing conditions and timing issues. By default, the execution order of sub procedures(e.g. protocol negotiations) cannot be monitored by TTCN. The SS emulations shall be compliant with respective 3GPP/3GPP2 core specifications and guarantee execution order of respective 1xRTT procedures as per relevant 3GPP/3GPP2 test/core specifications.

The C2KTUNNEL port is used for routing encapsulated

- 1. pre-registration messages (i.e. messages encapsulated in *CSFBParametersResponseCDMA2000*, *ULInformationTransfer* and *DLInformationTransfer*) in the EUTRAN cell to the 1xRTT and
- 2. handover, e-CSFB related 1xRTT messages (i.e. messages encapsulated in *HandoverFromEUTRAPreparationRequest/ ULHandoverPreparationTransfer/ MobilityFromEUTRACommand)*.

The SS 1xRTT part consists of Physical, MAC, LAC, Session, Stream, Application and Layers for PPP and IP configured in normal mode. They shall perform all of their functions normally. Encryption may be enabled and performed in security layer.

The CDMA2000 1xRTT emulation in the SS supports the following layers and protocols:

- Physical layer.
- MAC layer:
  - Signalling Radio Burst protocol.
  - Radio Link Protocol for Data services.
  - Forward and Reverse Packet Data Channel functions.
  - Multiplexing and QoS Delivery.
- Link Access Control:
  - Authentication and Message Integrity sublayer [optional].
  - ARQ sublayer.
  - Addressing.
  - Utility.
  - Segmentation and Reassembly.
- Layer 3:
  - Super visioning and Configuration Management.
  - Signalling Protocol.

During pre-registration phase, one cell per preRegistrationZoneID (ColourCode) to be simulated will be configured by TTCN with power level as 'off', or as specified by the test case. The SS will be issued System commands for pre-registration and expect the appropriate system indications.

The UE is configured in normal mode or loop back mode. Ciphering/Integrity (PDCP and NAS) are enabled and ROHC is not configured in E-UTRAN. Encryption may be enabled in 1xRTT.

### 4.4.4 E-UTRAN FDD-TDD Inter RAT Test Model

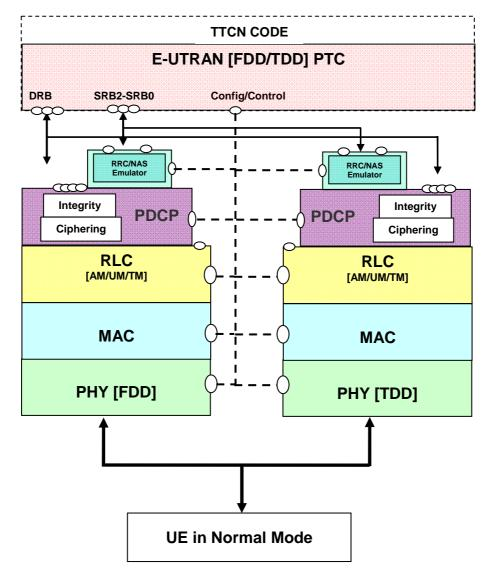


Figure 4.4.4-1: Test model for Inter RAT E-UTRANFDD-TDD testing

The model consists of dual protocol stack one for E-UTRANFDD and one for E-UTRANTDD. The TTCN implementation for E-UTRANFDD and TDD functionalities will be in the same Parallel Test Component. The SS E-UTRAN (both FDD and TDD) part is the same as the model defined in clause 4.2.2 for RRC testing. SS E-UTRANFDD and TDD shall be configured as separate cells.

The UE is configured in normal mode. Ciphering/Integrity (PDCP and NAS) are enabled and ROHC is not configured for both FDD and TDD.

### 4.4.5 E-UTRAN-UTRAN-GERAN Inter RAT Test Model

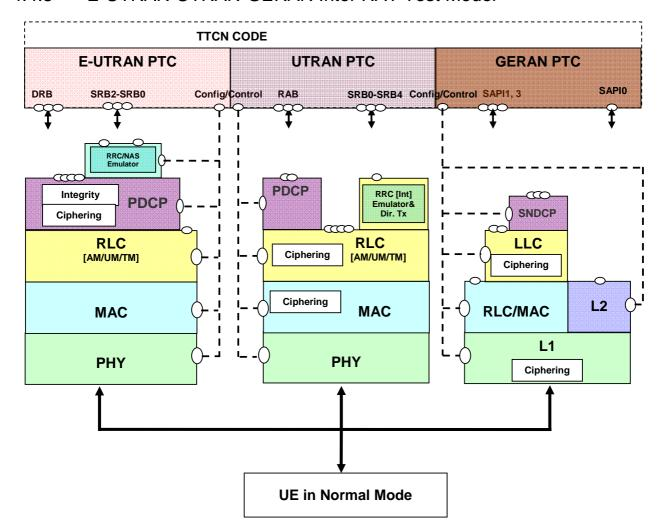


Figure 4.4.5-1: Test model for Inter RAT E-UTRANFDD-TDD testing

The model consists of integrated protocol stack supporting E-UTRAN, UTRAN and GERAN. The TTCN implementation for E-UTRAN, UTRAN and GERAN functionalities will be in separate Parallel Test Components. The SS E-UTRAN part is the same as the model defined in clause 4.2.2 for RRC testing. The SS UTRAN part is the same as the model defined in clause 4.4.1. The SS GERAN part is same as the model defined in clause 4.4.2.

The UE is configured in normal mode. Ciphering/Integrity (PDCP and NAS) are enabled and ROHC is not configured in E-UTRAN. Ciphering/Integrity are enabled in UTRAN. Ciphering is enabled in GERAN.

# 4.4.6 3GPP-WLAN Inter working Test Model

### 4.4.6.1 E-UTRAN-WLAN Inter working Test Model

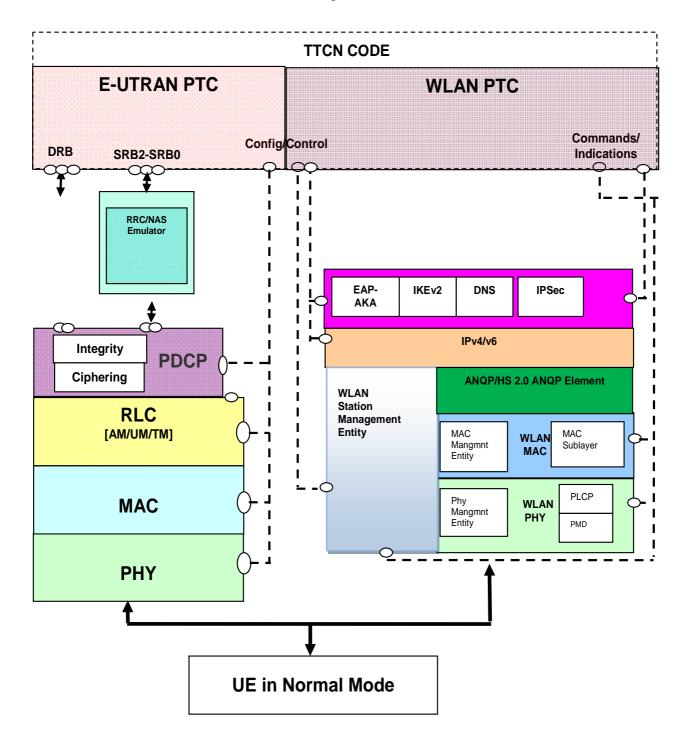


Figure 4.4.6.1-1: Test model for E-UTRAN-WLAN interworking testing

The model consists of a dual protocol stack, one for E-UTRAN and one for WLAN. E-UTRAN and WLAN functionalities are implemented in separate Parallel Test Components in the TTCN. The SS E-UTRAN part is the same as the model defined in clause 4.2.2 for RRC testing. The WLAN part is specified in clause 4.5.

The UE is configured in normal mode. Ciphering/Integrity (PDCP and NAS) are enabled and ROHC is not configured in E-UTRAN.

NOTE: The working assumption is that the UE supports IP address preservation. Therefore the UE includes INTERNAL\_IP4\_ADDRESS or the INTERNAL\_IP6\_ADDRESS attribute or both in the CFG\_REQUEST Configuration Payload within the IKE\_AUTH request message. The ePDG then relays in the IKEv2 Configuration Payload (CFG\_REPLY) of the final IKE\_AUTH response message the remote IP address information to the UE. Reference 24.302 [67] clause 7.2.2(UE) and 7.3.1(ePDG).

### 4.4.6.2 UTRAN-WLAN Inter working Test Model

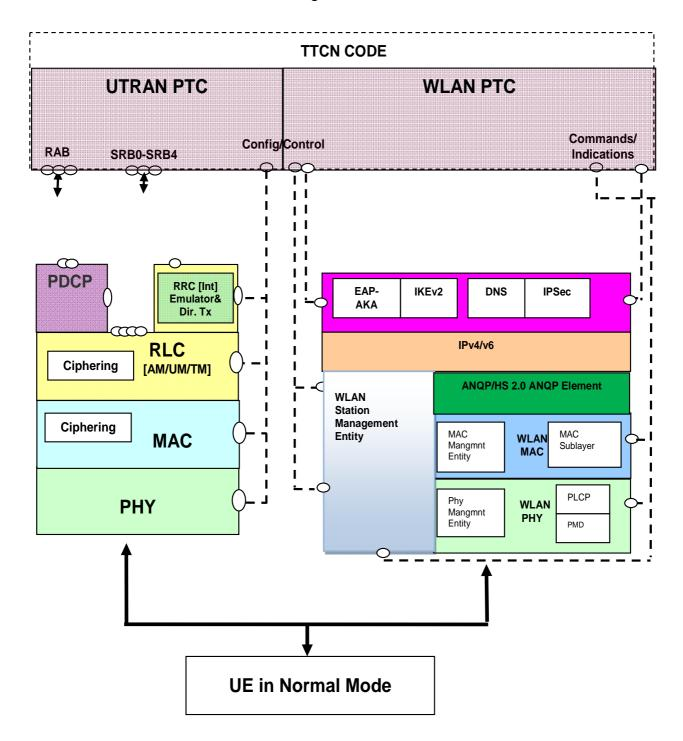


Figure 4.4.6.2-1: Test model for UTRAN-WLAN interworking testing

The model consists of a dual protocol stack, one for UTRAN and one for WLAN. UTRAN and WLAN functionalities are implemented in separate Parallel Test Components in the TTCN. The SS UTRAN part is the same as the model defined in clause 4.4.1. The SS WLAN part is defined in clause 4.5.

### 4.5 Generic WLAN Test Model

The generic WLAN test model is applicable for IMS over WLAN testing, as well as for E-UTRAN/UTRAN-WLAN interworking testing. The TTCN and SS implementations emulate an untrusted Non-3GPP IP Access as specified in TS 23.402 [63]: There is the WLAN access point (WLAN AP) and the emulation of ePDG and AAA-server.

### 4.5.1 WLAN Access Point

The WLAN access point emulation is done at the SS with a few configuration parameters provided by TTCN. The following layers need to be supported:

- Station Management Entity
- Physical layer:
  - Physical Sublayer Management Entity
  - Physical layer Convergence procedure
  - Physical Medium Dependent
- MAC layer:
  - MAC Management Entity
  - MAC sublayer
  - Also contains security services
- ANQP element and HS 2.0 ANQP Network elements

WLAN security protocol using WPA/WPA2 algorithms shall be supported.

### 4.5.2 ePDG/AAA-Server Emulation

An IPsec tunnel is established between the UE being in the untrusted network and the ePDG: Establishment, maintenance and release of the IPsec tunnel requires IP signalling between the tunnel end-points (UE, ePDG) according to RFC 5996 [64] and TS 33.402 [25]. IP data between the UE and the emulated 3GPP network is transferred through the IPsec tunnel by using UDP Encapsulation of IPsec ESP Packets according to RFC 3948 [65].

Figure 4.5.2-1 shows the principle of the IPsec tunnel. Note that the IP addresses of 3GPP and non-3GPP network shall be different.

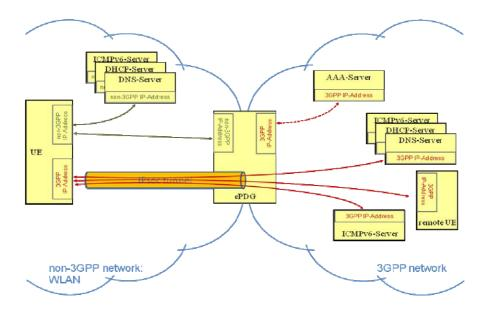


Figure 4.5.2-1: IPsec tunnel for untrusted Non-3GPP IP Access to 3GPP network

Table 4.5.2-1 and table 4.5.2-2 summarise the network entities of the 3GPP network and the non-3GPP network for the different scenarios of the WLAN test model.

Table 4.5.2-1: Entities of a 3GPP network (PDN) in the WLAN test model (NOTE 1)

Network entity	Purpose	Network emulation by TTCN	Address assignment to the UE
DHCP server	IPv4 address allocation	no DHCP server emulation in TTCN but IPv4 address allocation is done by the SS via IKE signalling during IPsec tunnel establishment	DHCP discovery procedure
ICMPv6 server	IPv6 address allocation	no ICMPv6 server emulation in TTCN but IPv6 address allocation is done by the SS via IKE signalling during IPsec tunnel establishment	Router discovery procedure
DNS server	IP address resolution	In general no DNS server emulation in TTCN (NOTE 2)	IKE signalling during IPsec tunnel establishment
P-CSCF	IMS server	emulation started for the PDN	IKE signalling during IPsec tunnel establishment
XCAP server	XCAP	Emulation started for 3GPP network in IMS XCAP scenarios with 3GPP-XCAP-Server	DNS query at the PDN's DNS server (NOTE 2)
BSF server	GBA authentication	Emulation started for 3GPP network in IMS XCAP scenarios with 3GPP-XCAP-Server and BSF server used for GBA authentication	DNS query at the PDN's DNS server (NOTE 2)

NOTE 1: Access to the 3GPP network happens through IPsec tunnel between UE and ePDG

NOTE 2: DNS server emulation is needed for the 3GPP network in IMS XCAP test scenarios with 3GPP-XCAP server, i.e. when the XCAP server is emulated to be in the 3GPP network; this requires PDN connection to the 3GPP network via IPsec tunnel

Table 4.5.2-2: Entities of a non-3GPP network (WLAN AP) in the WLAN test model

Network entity	Purpose	Network emulation by TTCN	Address assignment to the UE	
DHCP server	IPv4 address allocation	no DHCP server emulation in TTCN but IPv4 address allocation is done by the SS when UE associates with the WLAN AP	DHCP discovery procedure	
ICMPv6 server	IPv6 address allocation	no ICMPv6 server emulation in TTCN but IPv6 address allocation is done by the SS when UE associates with the WLAN AP	Router discovery procedure	
DNS server	IP address resolution	DNS server emulation started to handle queries for the ePDG and the XCAP server (NOTE 1)	lower layer signalling with WLAN AP when UE associates with the WLAN AP	
ePDG	Gateway to PDN	no IP-handling for ePDG in TTCN	DNS query at non-3GPP DNS server	
XCAP server	XCAP	Emulation started for non-3GPP network in IMS XCAP scenarios with 3GPP-XCAP-Server	DNS query at non-3GPP DNS server (NOTE 1)	
BSF server	GBA authentication	n.a. (NOTE 2)	-	
NOTE 1: DNS server emulation of non-3GPP network shall handle queries for the XCAP server only if the XCAP				

NOTE 1: DNS server emulation of non-3GPP network shall handle queries for the XCAP server only if the XCAP server is :emulated to be in the non-3GPP network

NOTE 2 As working assumption there is no GBA authentication in case of non-3GPP XCAP server

During establishment of the IPsec tunnel, parameters for authentication and authorization (EAP AKA) are exchanged between the ePDG and the AAA-server (see TS 33.402 [25] clause 8).

The means for establishment, maintenance and release of the IPsec tunnel shall be provided by the SS. The TTCN does not deal with IKE messages as such. In addition to the IP test model of clause 4.2.4 there are the following requirements for SS implementation:

- IPsec tunnelling according to RFC 5996 [64] (IKEv2) and RFC 3948 [65]
- Emulation of EAP AKA according to RFC 4187 [66] i.e. interworking between IPsec (ePDG) and emulated AAA-server

The enhancement of the common IP test model of clause 4.2.4 is shown in figure 4.5.2-2.

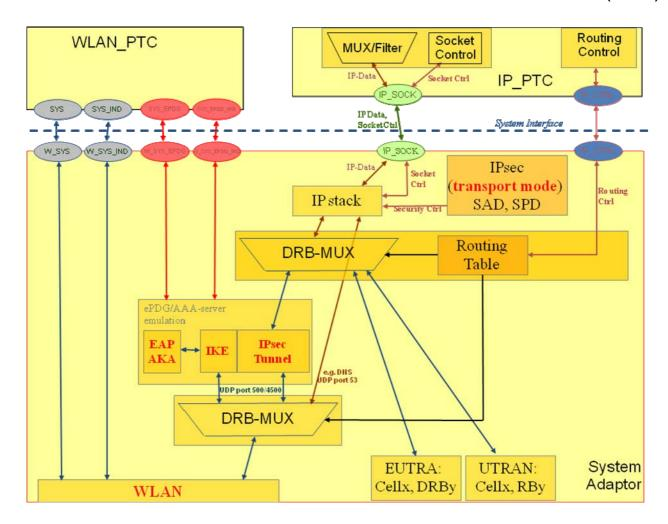


Figure 4.5.2-2: Generic WLAN Test Model

Further implementation requirements:

IPsec tunnel handling is controlled by the TTCN with static parameters

- DNS for dynamic selection of the ePDG is handled in the TTCN according to the common IP test model
- DHCP and ICMPv6 can be handled in the TTCN when needed (as for E-UTRA or UTRAN)
- IMS SIP/SDP signalling is handled in the TTCN as for E-UTRA or UTRAN
- RTP/RTCP loopback model can be configured in the same way as for E-UTRA
- Routing of IP packets from and to WLAN is controlled by the DRB-Mux in the same way as for E-UTRA or UTRAN

In the context of the IPsec tunnel, logically two instances of the DRB-Mux can be considered:

- Uplink
  - lower DRB-Mux to distinguish whether a UDP packet is IKE or ESP data
    - an IKE or ESP packet needs to be routed to the IPsec tunnel
  - upper DRB-Mux to handle IP packets coming out of the IPsec tunnel
- Downlink
  - upper DRB-Mux to distinguish whether an IP packet shall be sent into the IPsec tunnel

- lower DRB-Mux to determine routing of IKE/ESP packets (i.e. the packets inside the tunnel)

# 4A NB-IoT system architecture and test models

# 4A.1 Test system architecture

The principles outlined in clause 4.1 apply also to the case of NB-IoT.

For NB-IoT conformance tests, NB-IoT is considered as a separate radio access technology (RAT) and is hosted by a separate TTCN-3 parallel component (PTC).

### 4A.2 NB-IoT test models

### 4A.2.1 Layer 2 test models

### 4A.2.1.1 Layer 2 loopback mode for CP mode

Layer 2 test cases for control plane mode (CP mode) are using UE test loop mode G or H according to TS 36.509 [4] with GH\_RLC\_SDU\_loopback set to true. In this mode the UE is still able to receive RRC and NAS messages but in case of ESM DATA TRANSPORT (UE test loop mode G) or CP DATA (UE test loop mode H) the UE takes the user data of the DL NAS message and uses it as RLC SDU in UL.

At the SS, depending on the requirements of the particular test case, RLC layer and MAC layer may be configured in transparent mode to allow TTCN the control over RLC and MAC layers. This requires that the RRC message *DLInformationTransfer-NB* and the contained ESM DATA TRANSPORT or CP DATA are fully encoded (including NAS security protection). To avoid inconsistencies of the NAS COUNTS, TTCN still uses the NAS emulator. But in the DL instead of sending the messages to the SS, the NAS emulator encodes and ciphers a message and gives the encoded octetstring back to the test case implementation at the NBIOT PTC. The exchange of the respective L2 PDUs happens at the L2DATA port instead of the SRB port. Therefore the SS gets configured for an L2TestMode in which the L2 UL and DL messages shall be routed to/from L2DATA port and there is no signalling via the SRB port anymore as long as the L2TestMode is activated.

In contrast to L2 tests on DRBs the RLC counts VTS and VRR need to be:

- retrieved from the SS before configuring the RLC into transparent mode,
- maintained in TTCN while the test mode is active,
- restored at the SS after the RLC layer gets re-configured back to normal operation.

NOTE: For NB-IoT in CP mode there is no PDCP.

Figure 4A.2.1.1-1 illustrates the layer 2 loopback mode.

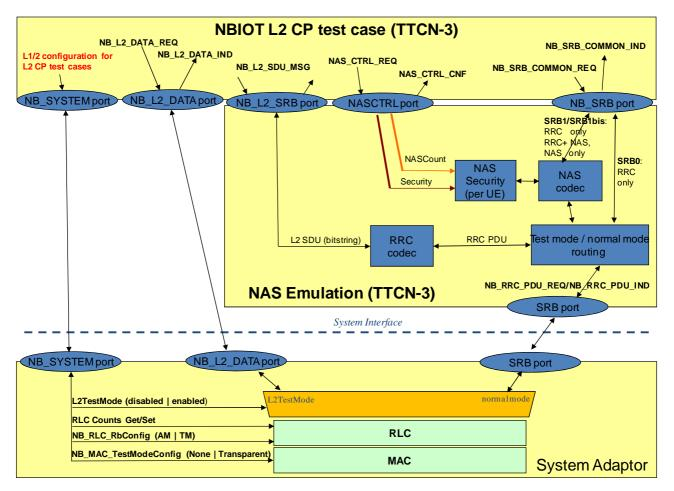


Figure 4A.2.1.1-1: Layer 2 loopback mode

# AA.2.1.2 MAC test model (CP mode) TTCN CODE Config/Control SRB1bis SRB1bis SRB1bis MAC (transparent mode) Loopback above RLC in UE

Figure 4A.2.1.2-1: Test model for MAC testing in NB-IoT CP mode

In general NB-IoT MAC test cases are implemented for control plane mode using loopback mode as described in clause 4A.2.1.1. At the SS RLC and MAC layer are configured in transparent mode with L2TestMode enabled. Transparent mode means that the TTCN fully controls processing of the RLC and MAC PDUs including padding and the SS is responsible for encoding and decoding of the MAC PDUs only.

### 4A.2.1.3 RLC test model (CP mode)

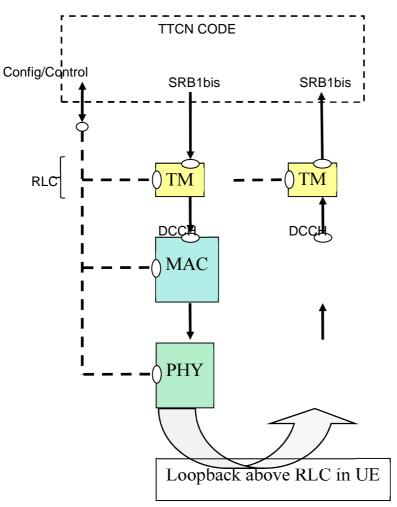


Figure 4A.2.1.3-1: Test model for RLC testing in NB-IoT CP mode

In general NB-IoT RLC test cases are implemented for control plane mode using loopback mode as described in clause 4A.2.1.1. At the SS RLC layer is configured in transparent mode with L2TestMode enabled. Transparent mode means that the TTCN fully controls processing of the RLC PDUs and the SS is responsible for encoding and decoding of the RLC PDUs only.

Only RLC AM mode of operation is used. On the SS Side, L1 and MAC are configured in the normal way. The UL Scheduling Grant and DL Scheduling assignments are configured from TTCN over the system control port.

### 4A.2.1.4 PDCP test model

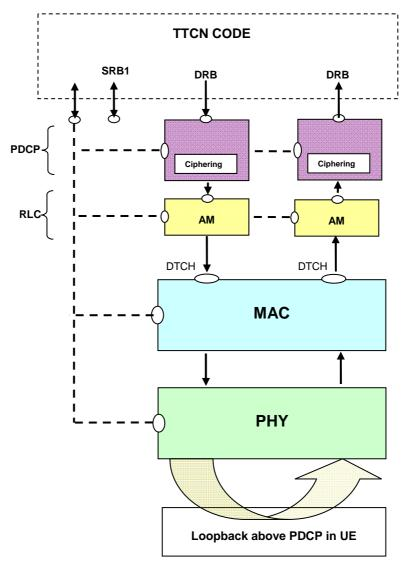


Figure 4A.2.1.4-1: Test model for PDCP testing

In general the UE is configured in Test Loop Mode A, to loop back the user domain data above PDCP layer. On the UE sider, ciphering is enabled and ROHC is not configured.

On the SS Side L1, MAC and RLC are configured in the normal way. They shall perform all of their functions. The ports are above PDCP.

The PDCP is configured in a special mode, named transparent mode. PDCP transparent mode operation is the same as specified in clause 4.2.1.3.2.

# 4A.2.2 RRC / NAS test model

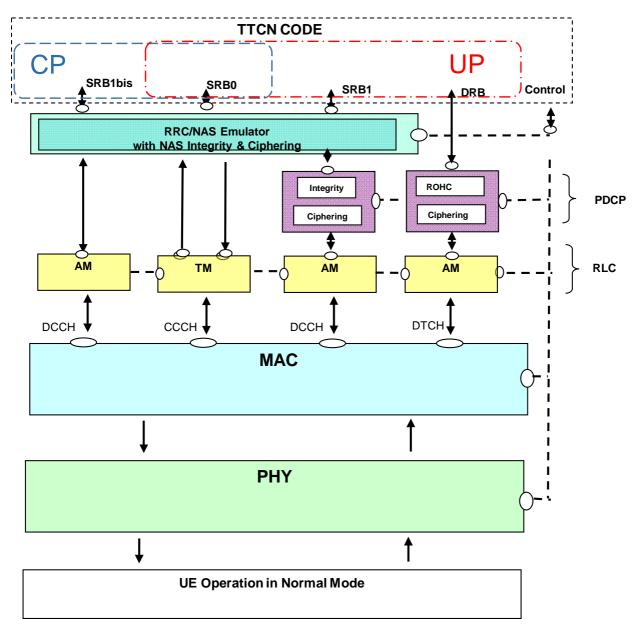


Figure 4A.2.2-1: Test model for NB-IoT RRC/NAS testing

The UE is configured in normal mode. On UE side NAS security (ciphering/integrity) is enabled and ROHC is optionally configured. For UP, PDCP and AS security (ciphering/integrity) are enabled.

On the SS Side L1, MAC and RLC are configured in normal mode. They shall perform all of their functions. For SRB0 the DL and UL port is above RLC. For SRB1/SRB1bis the port is above/below the RRC and NAS emulator, which is implemented as a parallel test component. NAS security (integrity/ciphering) is enabled. For UP, PDCP is configured in normal mode and the DRB port is above PDCP. AS security (ciphering/integrity) is enabled.

The NAS emulator for SRB1/SRB1bis shall provide the ciphering and integrity functionality for the NAS messages. In the UL direction, the SS shall report RRC messages, still containing (where appropriate) the secure and encoded NAS message, to the RRC port. In DL, RRC and NAS messages with same timing information shall be embedded in one PDU after integrity and ciphering for NAS messages.

The UL Scheduling Grant and DL Scheduling Assignments are configured from TTCN over the system control port.

# 5 Upper Tester Interface

This clause describes the handling of Upper Tester Commands at the system interface. The internal handling of those commands in TTCN is out of scope.

In the TTCN, the Upper Tester is located at the MTC; therefore there is one interface to the system adaptor common for all RATs.

### 5.1 Definitions

Upper test (UT) commands are commands at the UT interface and can be distinguished as:

- AT commands:
  - Well-defined commands specified in 3GPP core specifications like TS 27.007 [32]. At the UT interface AT commands shall be used as defined in the core specifications. It is out of scope of the TTCN implementation whether or not an AT command is supported by the UE and whether automatic operation or manual intervention is used.
  - All AT commands are sent as AT command strings as defined in clause 5.2. If an AT command is not implemented in the UE, the system adaptor needs to parse the AT command and map it to an appropriate proprietary command (which is out of scope for this document). If required, the system adaptor then also needs to provide a response appropriately formatted as an AT string, as expected by the TTCN.
- MMI commands:
  In context of this specification MMI commands are commands for which there is no AT command defined in any core specification. This is independent from the operation (manual or automatic).

For each UT command the interactions between the system adaptor and the UE can be distinguished as either an automatic operation or requiring manual intervention.

- Automatic operation:
  - There is no interaction needed by the test operator i.e. the UT command is performed automatically (e.g. by using the UE's AT command interface). It is up to the system adaptor implementation to use the given UT command or map it to proprietary UE command(s) depending on each UE implementation (see clause 5.2).
- Manual intervention:
  - The UT command is performed by a test operator (e.g. by manual handling of the UE). The interaction between the SS and the operator, and the operator and the UE is up to the system adaptor implementation and out of scope for TTCN.

The TTCN implementation shall be the same for both modes. There shall be no difference between automatic operation and manual intervention.

NOTE: Annex E shows message flows for manual intervention and automatic operation in different scenarios. This illustrates the behaviour at the system adapter and shows that the behaviour is the same in TTCN for both modes.

# 5.2 Upper Tester ASPs

There is one primitive defined carrying either an MMI or an AT command to be sent to the system adaptor and one common confirmation primitive to be sent by the system adaptor.

	TTCN-3 ASP Definition				
Type Nar	ne	UT_SYSTEM_REC	)		
TTCN-3 T	Гуре	Record			
Cmd			TTCN-3 Type		union
АТ	-			ving the AT command and TS 27.060 [33]	as defined in TS 27.007 [32],
M	MI			I (charstring) of parameters:	
			- Name (charstring) - Value (charstring)		
CnfRe	equired		TTCN-3 Type Ut CnfReq Type		
			_		n one confirmation (NOTE)
NOTE:			LOCAL_CNF_REQUIRED: SS shall immediately send one confirmation when the command is submitted to the UE i.e. in case of operator interaction when the operator has confirmed the command, but SS shall not wait for the UE responding(NOTE)		
NOTE:				sted in cases when the	ere is no signalling from the UE
	being ingger	ed by the MMI/AT c	Ullillaliu		

	TTCN-3 ASP Definition			
Type Name	UT_COMMON_CN	IF		
TTCN-3 Type	Record			
Result		TTCN-3 Type	boolean	
		true: success		
		false: failure		
		NOTE: The return value false	will result in the test immediately	
		finishing with a fatal error. In case of AT commands, the SS shall		
		return false if and only if the L	JE comes back with "ERROR" as result	
		code according to ITU-T Rec V.250 clause 5.7 [60]. In case of e.g.		
		"+CME ERROR" the SS shall	return true and put the UE's response	
		into the ResultString	·	
ResultString		TTCN-3 Type	charstring	
		response by the UE for commands which request the UE to return a		
		result, optional		
		In case of AT commands, ResultString shall contain the complete line		
		according to the specification of the AT command.		

The following MMI commands are defined.

Table 5.1: MMI commands

SWITCH_ON"	0	Param	neters
"SWITCH_OFF"	Command	Name	Value
POWER_ON"		(none)	
"POWER_OFF" "INSERT USIM" "ERMOVE_USIM" "CHECK_PLMN" "CHECK_ETWS_INDICATION" "CHECK_ETWS_NO_ALERT" "CHECK_CMAS_INDICATION" "CHECK_CMAS_INDICATION" "CHECK_CMAS_INDICATION" "WARNING2" "Mags "CODET CONTECTION" "Mags "CODET CONTECTION" "It length" "CHECK_CMAS_ONLY" "ICHECK_SMS_LENGTH_CONTENT S" "CONFIGURE_SMS_ONLY" "ICHECK_SMS_LENGTH_CONTENT S" "CONFIGURE_SMS_ONLY" "ICHECK_DTCH_THROUGHCONNEC TED" "GERAN_UPLINK_DATA" "SELECT_CSG" "PLMN" "SELECT_CSG" "PLMN" "FLMN ID> "CSG" "CSG" "CSG ID> "INTEGER_USER_RESELECTION" "REQUEST_NON_CALL_RELATED_ SS" "MBMS_SERVICE_INTEREST" "PLMN" "Service" "MBMS_SERVICE_INTEREST" "PLMN" "Service" "MBMS_SERVICE_ACTIVE" "SAI" "ABMS SAI> "Active" "ONT / "OFF" "SAI" "ABMS SAI> "ACTIVE" "PLMN ID> "SERVICE" "MBMS SAI> "ACTIVE" "PLMN ID> "SERVICE" "MBMS SAI> "ACTIVE" "PLMN ID> "SERVICE" "MBMS SAI> "ACTIVE" "NARNING1" "WARNING1" "WARNING2" "WARNING3" "			
"INSERT USIM"		, ,	
"REMOVE_USIM"			
"CHECK_PLMN"         "PLMN"         PLMN ID           "CHECK_ETWS_INDICATION"         "WARNING1"         «WARNING2"           "CHECK_ETWS_ALERT"         (none)           "CHECK_ETWS_NO_ALERT"         (none)           "CHECK_CMAS_INDICATION"         "WARNING2"         «WARNING1"           "CHECK_CMAS_NO_ALERT"         (none)         "WARNING2"         «WARNING2"           "CHECK_CMAS_NO_ALERT"         (none)         (none)         (none)           "CHECK_SMS_LENGTH_CONTENT S"         "Length" <length> <length>           "CONFIGURE_SMS_ONLY"         (none)         (none)            "DISABLE EPS CAPABILITY"         (none)         (none)         (none)           "CLEAR_STORED_ASSISTANCE_D ATA"         (none)         (none)           "CHECK_DTCH_THROUGHCONNEC TED"         (none)         (none)           "SELECT_CSG"         "PLMN"         <plmn id="">           "SELECT_CSG"         "PLMN"         <plmn id="">           "REQUEST_NON_CALL_RELATED_SS"         (none)           "S"         "SERVICE_INTEREST"         "PLMN"         <plmn id="">           "Service"         <mbms_service_interest"< td="">         "Service"         <mbms_service_interest"< td="">           "MBMS_SERVICE_ACTIVE"         "PLMN"         <td< td=""><td></td><td></td><td></td></td<></mbms_service_interest"<></mbms_service_interest"<></plmn></plmn></plmn></length></length>			
"CHECK_ETWS_INDICATION"  "CHECK_ETWS_ALERT"  "CHECK_ETWS_NO_ALERT"  "CHECK_CMAS_INDICATION"  "CHECK_CMAS_INDICATION"  "CHECK_CMAS_INDICATION"  "CHECK_CMAS_ALERT"  "CHECK_CMAS_ALERT"  "CHECK_CMAS_ALERT"  "CHECK_CMAS_NO_ALERT"  "CHECK_CMAS_NO_ALERT"  "CHECK_CMAS_NO_ALERT"  "CHECK_SMS_LENGTH_CONTENT S"  "CHECK_SMS_LENGTH_CONTENT S"  "CONFIGURE_SMS_ONLY"  "DISABLE EPS CAPABILITY"  "CHECK_DTCH_THROUGHCONNEC TED"  "CERAN_UPLINK_DATA"  "SELECT_CSG"  "PLMN"  "FRQUEST_NON_CALL_RELATED_ SS"  "MBMS_SERVICE_INTEREST"  "MBMS_SERVICE_ACTIVE"  "MBMS_PRIORITY_OVER_UNICAST "CHECK_CMAS_NO_INDICATION"  "CHECK_CMS_NO_INDICATION"  "CHECK_CSG"  "CHECK_CALL_DISPLAY"  "CHECK_CSG"  "CHECK_CSG"  "CSG"  "CABMS SAI>  "WARNING1"  "WARNING1"  "WARNING1"  "WARNING1"  "WARNING1"  "WARNING1"  "WARNING2"  "WARNING3"  "WARNING2"  "WARNING3"			
"CHECK_ETWS_ALERT" (none) "CHECK_ETWS_NO_ALERT" (none) "CHECK_CMAS_INDICATION" "WARNING2"			
CHECK_ETWS_ALERT"	O'ILON_ETWO_INDIO/(TION		
"CHECK_ETWS_NO_ALERT"  "CHECK_CMAS_INDICATION"  "CHECK_CMAS_INDICATION"  "CHECK_CMAS_ALERT"  (none)  "CHECK_CMAS_NO_ALERT"  "CHECK_CMAS_NO_ALERT"  "CHECK_CMAS_NO_ALERT"  "CHECK_SMS_LENGTH_CONTENT S"  "CONFIGURE_SMS_ONLY"  "DISABLE EPS CAPABILITY"  "DETACH_NON_EPS"  "CLEAR_STORED_ASSISTANCE_D ATA"  "SELECT_CSG"  "PLMN"	"CHECK ETWS ALERT"		_
"CHECK_CMAS_INDICATION"  "CHECK_CMAS_ALERT"  "CHECK_CMAS_ALERT"  "CHECK_CMAS_NO_ALERT"  "CHECK_CMS_NO_ALERT"  "CHECK_CMS_NO_ALERT"  "CHECK_SMS_LENGTH_CONTENT S"  "CONFIGURE_SMS_ONLY"  "DISABLE EPS CAPABILITY"  "CLEAR_STORED_ASSISTANCE_D ATA"  "CHECK_DTCH_THROUGHCONNEC TED"  "GERAN_UPLINK_DATA"  "SELECT_CSG"  "TRIGGER_USER_RESELECTION"  "REQUEST_NON_CALL_RELATED_ SS"  "MBMS_SERVICE_INTEREST"  "MBMS_SERVICE_ACTIVE"  "MBMS_SERVICE_ACTIVE"  "MBMS_PRIORITY_OVER_UNICAST "Priority Over Unicast"  "CHECK_CMAS_NO_INDICATION"  "CHECK_CALL_DISPLAY"  "CHECK_CSG"  "CSG"  "CSG"  "CSG"  "CSG"  "CSG"  "PLMN ID> "Service"  "MBMS SAI> "Active"  "ON" / "OFF"  "WARNING1"  "WARNING1"  "WARNING1"  "WARNING1"  "WARNING2"  "WARNING2"  "WARNING2"  "WARNING2"  "CHECK_CALL_DISPLAY"  "CHECK_RESPONSE_DISPLAY"  "CHECK_SS_USER_IND_FAILURE"  "CHECK_SS_USER_IND_FAILURE"  "CHECK_SS_USER_IND_FAILURE"  "CHECK_CSS_USER_IND_FAILURE"  "CHECK_CSS_USER_IND_FAILURE"  "CHECK_COPE ACTION OPERATION OPERATION  "OPERATION OPERATION  "OPERATION  "			
"CHECK_CMAS_ALERT"		,	,
"CHECK_CMAS_NO_ALERT" (none) "HRPD_PDN_CONNECTION" (none) "HRPD_PDN_CONNECTION" (none) "CHECK_SMS_LENGTH_CONTENT S" "Length" <length> "Msg" <msg> "CONFIGURE_SMS_ONLY" (none) "DISABLE EPS_CAPABILITY" (none) "DETACH_NON_EPS" (none) "CLEAR_STORED_ASSISTANCE_D ATA" "CHECK_DTCH_THROUGHCONNEC TED" (none) "GERAN_UPLINK_DATA" (none) "REQUEST_NON_CALL_RELATED_SS" (none) "TRIGGER_USER_RESELECTION" (none) "REQUEST_NON_CALL_RELATED_SS" (none) "MBMS_SERVICE_INTEREST" "PLMN" <plmn id=""> "Service" <mbms_service id=""> "SAI" <mbms_sai> "ACTIVE" "SAI" <mbms_sai> "ACTIVE" "ON" / "OFF" "MBMS_PRIORITY_OVER_UNICAST "Friority Over Unicast" "TRUE" "CHECK_CMAS_NO_INDICATION" "WARNING2" <warning2> "CHECK_CALL_DISPLAY" "TODISPIAy" <name>/<name>/<name>/<name>/<name>/<name>/<name>/<name>/<name>/<name>/<name>/<name>/<name>/<name>/<name>/<name>/<name>/<name>/<name>/<name>/<name>/<name>/<name>/<name>/<name>/<name>/<name>/<name>/<name>/<name>/<name>/<name>/<name>/<name>/<name>/<name>/<name>/<name>/<name>/<name>/<name>/<name>/<name>/<name>/<name>/<name>/<name>/<name>/<name>/<name>/<name>/<name>/<name>/<name>/<name>/<name>/<name>/<name>/<name>/<name>/<name>/<name>/<name>/<name>/<name>/<name>/<name>/<name>/<name>/<name>/<name>/<name>/<name>/<name>/<name>/<name>/<name>/<name>/<name>/<name>/<name>/<name>/<name>/<name>/<name>/<name>/<name>/<name>/<name>/<name>/<name>/<name>/<name>/<name>/<name>/<name>/<name>/<name>/<name>/<name>/<name>/<name>/<name>/<name>/<name>/<name>/<name>/<name>/<name>/<name>/<name>/<name>/<name>/<name>/<name>/<name>/<name>/<name>/<name>/<name>/<name>/<name>/<name>/<name>/<name>/<name>/<name>/<name>/<name>/<name>/<name>/<name>/<name>/<name>/<name>/<name>/<name>/<name>/<name>/<name>/<name>/<name>/<name>/<name>/<name>/<name>/<name>/<name>/<name>/<name>/<name>/<name>/<name>/<name>/<name>/<name>/<name>/<name>/<name>/<name>/<name>/<name>/<name>/<name>/<name>/<name>/<name>/<name>/<name>/<name>/<name>/<name>/<name>/<name>/<name>/<name>/<name>/<name>/<name>/<name>/<name>/<name>/<name>/<name>/<name>/<name>/<name>/<name>/<name>/<name>/<name></name></name></name></name></name></name></name></name></name></name></name></name></name></name></name></name></name></name></name></name></name></name></name></name></name></name></name></name></name></name></name></name></name></name></name></name></name></name></name></name></name></name></name></name></name></name></name></name></name></name></name></name></name></name></name></name></name></name></name></name></name></name></name></name></name></name></name></name></name></name></name></name></name></name></name></name></name></name></name></name></name></name></name></name></name></name></name></name></name></name></name></name></name></name></name></name></name></name></name></name></name></name></name></name></name></name></name></name></name></name></name></name></name></name></name></name></name></name></name></name></name></name></name></name></name></name></name></name></name></name></name></name></name></name></name></name></name></name></name></name></name></name></name></name></name></name></name></name></name></name></name></name></name></name></name></name></name></name></name></name></name></name></name></name></name></name></name></name></name></name></name></name></name></name></name></name></name></name></name></name></name></name></name></name></name></name></name></name></name></name></name></warning2></mbms_sai></mbms_sai></mbms_service></plmn></msg></length>			
"CHECK_CMAS_NO_ALERT" (none) "HRPD_PDN_CONNECTION" (none) "CHECK_SMS_LENGTH_CONTENT S"	"CHECK CMAS ALERT"		l.
HRPD_PDN_CONNECTION"		· · · · · · · · · · · · · · · · · · ·	
CHECK_SMS_LENGTH_CONTENT		`	
"Msg"   <msg>   "CONFIGURE_SMS_ONLY"   (none)   (none)</msg>		\	
"CONFIGURE_SMS_ONLY" (none) "DISABLE EPS CAPABILITY" (none) "CLEAR_STORED_ASSISTANCE_D ATA" (none) "CLEAR_STORED_ASSISTANCE_D ATA" (none) "CRECK_DTCH_THROUGHCONNEC TED" "GERAN_UPLINK_DATA" (none) "SELECT_CSG" "PLMN" <plmn id=""> "CSG" <csg id=""> "TRIGGER_USER_RESELECTION" (none) "REQUEST_NON_CALL_RELATED_ SS" "MBMS_SERVICE_INTEREST" "PLMN" <plmn id=""> "CSG" <csg id=""> "Interest" "ON" / "OFF" "SAI" <mbms_sai> "MBMS_SERVICE_ACTIVE" "Service" <mbms id="" service=""> "SAI" <mbms_sai> "Active" "ON" / "OFF" "MBMS_PRIORITY_OVER_UNICAST "Priority Over "FALSE" / Unicast" "TRUE" "CHECK_ETWS_NO_INDICATION" "WARNING1" <warning1> "CHECK_CMAS_NO_INDICATION" "WARNING1" <warning2> "CHECK_CALL_DISPLAY" "TODISPLAY" "WARNING2" <warning2> "CHECK_CSG" (CSG ID &gt; "Included" "FALSE" / "TRUE" "TRUE" "CHECK_CSG" (CSG ID &gt; "Included" "FALSE" / "TRUE" "CHECK_CSS_USER_IND" "DaylightSaving DST TRUE" "CHECK_SS_USER_IND" "Supplementary Service" SERVICE&gt; "CHECK_SS_USER_IND FAILURE" "TODISPLAY" SERVICE&gt; "CHECK_SS_USER_IND FAILURE" "Supplementary Service" SERVICE&gt; "CONFIGURE_OPERATIONMODE" "OPERATION OPERATION OPERATION "OPERATION OPERATION "COPERATION OPERATION OPERATION OPERATION</warning2></warning2></warning1></mbms_sai></mbms></mbms_sai></csg></plmn></csg></plmn>			
"DISABLE EPS CAPABILITY"	"CONFIGURE SMS ONLY"		
"DETACH_NON_EPS"		-	
ATA"	"DETACH_NON_EPS"	(no	ne)
"CHECK_DTCH_THROUGHCONNEC TED"  "GERAN_UPLINK_DATA"  "SELECT_CSG"  "PLMN"  "CSG"  "CSG ID>  "TRIGGER_USER_RESELECTION"  "REQUEST_NON_CALL_RELATED_ SS"  "MBMS_SERVICE_INTEREST"  "PLMN"  "PLMN ID>  "Service"  "MBMS_SERVICE_INTEREST"  "PLMN"  "PLMN ID>  "Service"  "MBMS_SERVICE_INTEREST"  "PLMN"  "Service"  "MBMS_SERVICE_ACTIVE"  "SAI"  "SAI"  "MBMS_SERVICE_ACTIVE"  "SAI"  "Active"  "ON" / "OFF"  "Active"  "ON" / "OFF"  "MBMS_PRIORITY_OVER_UNICAST  "CHECK_ETWS_NO_INDICATION"  "CHECK_CMAS_NO_INDICATION"  "CHECK_CALL_DISPLAY"  "CHECK_CALL_DISPLAY"  "CHECK_CSG"  "CSG"  "CSG ID >  "Included"  "FALSE" /  "TRUE"  "CHECK_RESPONSE_DISPLAY"  "CHECK_RESPONSE_DISPLAY"  "CHECK_SS_USER_IND"  "CHECK_SS_USER_IND"  "CHECK_SS_USER_IND"  "CHECK_SS_USER_IND_FAILURE"  "CHECK_SS_USER_IND_FAILURE"  "CHECK_SS_USER_IND_FAILURE"  "CONFIGURE_OPERATIONMODE"  "OPERATION  "OPERATION		(no	ne)
TED"	ATA"	,	
"GERAN_UPLINK_DATA"		(no	ne)
"SELECT_CSG"         "PLMN" <plmn id="">           "CSG"         <csg id="">           "TRIGGER_USER_RESELECTION"         (none)           "REQUEST_NON_CALL_RELATED_         (none)           SS"         "PLMN"         <plmn id="">           "MBMS_SERVICE_INTEREST"         "PLMN"         <plmn id="">           "Service"         <mbms id="" service="">         "Interest"         "ON" / "OFF"           "SAI"         <mbms sai="">         "Active"         "ON" / "OFF"           "MBMS_PRIORITY_OVER_UNICAST"         "Priority Over Unicast"         "TRUE"           "CHECK_ETWS_NO_INDICATION"         "WARNING1"         <warning1>           "CHECK_CMAS_NO_INDICATION"         "WARNING2"         <warning2>           "CHECK_CALL_DISPLAY"         "TODisplay"         <name>/<num< td="">           BER&gt;         CSG"         &lt; CSG ID &gt;           "Included"         "FALSE" /         "TRUE"           "CHECK_CSG"         "CSG"         &lt; CSG ID &gt;           "CHECK_RESPONSE_DISPLAY"         "ToDisplay"         <string>           "CHECK_SS_USER_IND"         "Supplementary SERVICE &gt;         <string>           "CHECK_SS_USER_IND_FAILURE"         "ToDisplay"         <string>           "CHECK_SS_USER_IND_FAILURE"         "OPERATION         <operation<< td=""><td>· ==</td><td>(no</td><td>ne)</td></operation<<></string></string></string></num<></name></warning2></warning1></mbms></mbms></plmn></plmn></csg></plmn>	· ==	(no	ne)
"CSG"   CSG ID>     "TRIGGER_USER_RESELECTION"   (none)     "REQUEST_NON_CALL_RELATED_   (none)     "Service"   (none)     "CSG"   (CSG ID > (STRING)     "CHECK_SENONSE_DISPLAY"   "ToDisplay"   (STRING)     "CHECK_SS_USER_IND_FAILURE"   (none)     "CHECK_SS_USER_IND_FAILURE"   (none)     "CONFIGURE_OPERATIONMODE"   "OPERATION   (OPERATION   (COPERATION   (COP			
"TRIGGER_USER_RESELECTION"	022201_000		
"REQUEST_NON_CALL_RELATED_ SS"  "MBMS_SERVICE_INTEREST"  "PLMN"	"TRIGGER_USER_RESELECTION"	(no	
"MBMS_SERVICE_INTEREST"         "PLMN" <plmn id="">           "Service"         <mbms service<="" td="">         ID&gt;           "Interest"         "ON" / "OFF"         "SAI"         <mbms sai="">           "MBMS_SERVICE_ACTIVE"         "Service"         <mbms sai=""> <mbms sai="">           "SAI"         <mbms sai="">         "Active"         "ON" / "OFF"           "SAI"         <mbms sai="">         "Active"         "ON" / "OFF"           "MBMS_PRIORITY_OVER_UNICAST         "Priority Over Unicast"         "FALSE" / "TRUE"           "CHECK_ETWS_NO_INDICATION"         "WARNING1"         <warning2>           "CHECK_CMAS_NO_INDICATION"         "WARNING2"         <warning2>           "CHECK_CMAS_NO_INDICATION"         "WARNING1"         <warning2>           "CHECK_CALL_DISPLAY"         "ToDisplay"         <name>/<num ber="">           "CHECK_CALL_DISPLAY"         "ToDisplay"         <string>           "CHECK_NITZ_DST"         "DaylightSaving Time:"         DST           "CHECK_RESPONSE_DISPLAY"         "ToDisplay"         <string>           "CHECK_SS_USER_IND"         "Supplementary Service"         SERVICE&gt;           "ToDisplay"         <string>           "CHECK_SS_USER_IND_FAILURE"         (none)           "CHECK_SS_USER_IND_FAILURE"         "OPER</string></string></string></num></name></warning2></warning2></warning2></mbms></mbms></mbms></mbms></mbms></mbms></plmn>	"REQUEST_NON_CALL_RELATED_		
"Service"   <mbms id="" service=""  ="">   "Interest"   "ON" / "OFF"   "SAI"   <mbms sai="">   *MBMS_SERVICE_ACTIVE"   "Service"   <mbms_service_active" "service"="" <mbms_service_bd=""  ="">   "SAI"   <mbms_service id=""  ="">   "SAI"   <mbms_sai>   "Active"   "ON" / "OFF"   "TRUE"   "TRUE"   "TRUE"   "TRUE"   "TRUE"   "WARNING1"   <warning1" <warning2="" <warning2"=""  ="">   "WARNING2"   <warning2>   "WARNING2"   <warning2>   "WARNING2"   <warning2>   "WARNING2"   <warning2>   "ToDisplay"   <name>/<num ber=""  ="">   "CHECK_CALL_DISPLAY"   "ToDisplay"   <name>/<num ber=""  ="">   "CHECK_CSG"   "CSG"   &lt; CSG ID &gt;   "Included"   "FALSE" / "TRUE"   "DaylightSaving   Time:"   "DaylightSaving   Time:"   "CHECK_RESPONSE_DISPLAY"   "ToDisplay"   <string>   "CHECK_SS_USER_IND"   "Supplementary   Service"   TARY   SERVICE&gt;   "ToDisplay"   <string>   "CHECK_SS_USER_IND_FAILURE"   (none)   "OPERATION   <operation <="" pre=""  =""></operation></string></string></num></name></num></name></warning2></warning2></warning2></warning2></warning1"></mbms_sai></mbms_service></mbms_service_active"></mbms></mbms>		UDL MANU	DIMNUD
ID>	MBM2_SERVICE_INTEREST		
"Interest" "ON" / "OFF"  "SAI" <mbms sai="">  "MBMS_SERVICE_ACTIVE" "Service" <mbms id="" service="">  "SAI" <mbms sai="">  "Active" "ON" / "OFF"  "MBMS_PRIORITY_OVER_UNICAST "Priority Over Unicast" "TRUE"  "CHECK_ETWS_NO_INDICATION" "WARNING1" <warning2>  "CHECK_CMAS_NO_INDICATION" "WARNING2" <warning2>  "CHECK_CMAS_NO_INDICATION" "WARNING2" <warning2>  "CHECK_CALL_DISPLAY" "ToDisplay" <name>/<num ber="">  "CHECK_CSG" "CSG" &lt; CSG ID &gt;  "Included" "FALSE" /  "TRUE"  "CHECK_RESPONSE_DISPLAY" "ToDisplay" <string>  "CHECK_SS_USER_IND" "Supplementary Service" TARY SERVICE&gt;  "CHECK_SS_USER_IND_FAILURE" (none)  "CONFIGURE_OPERATIONMODE" "OPERATION <operation< td=""><td></td><td>Service</td><td></td></operation<></string></num></name></warning2></warning2></warning2></mbms></mbms></mbms>		Service	
"SAI"		"Interest"	
ID>   "SAI"   <mbms sai="">   "Active"   "ON" / "OFF"     "MBMS_PRIORITY_OVER_UNICAST   "Priority Over Unicast"   "TRUE"     "CHECK_ETWS_NO_INDICATION"   "WARNING1"   <warning1>     "WARNING2"   <warning2>     "CHECK_CMAS_NO_INDICATION"   "WARNING1"   <warning1>     "WARNING2"   <warning2>     "CHECK_CALL_DISPLAY"   "ToDisplay"   <name>/<num ber="">     "CHECK_CSG"   "CSG"   &lt; CSG ID &gt;     "Included"   "FALSE" / "TRUE"     "CHECK_NITZ_DST"   "DaylightSaving Time:"     "CHECK_RESPONSE_DISPLAY"   "ToDisplay"   <string>     "CHECK_SS_USER_IND"   "Supplementary Service"   TARY SERVICE&gt;     "ToDisplay"   <string>     "CHECK_SS_USER_IND_FAILURE"   (none)     "CONFIGURE_OPERATIONMODE"   "OPERATION   <operation td=""  <=""><td></td><td>"SAI"</td><td><mbms sai=""></mbms></td></operation></string></string></num></name></warning2></warning1></warning2></warning1></mbms>		"SAI"	<mbms sai=""></mbms>
"SAI"	"MBMS_SERVICE_ACTIVE"	"Service"	<mbms service<="" td=""></mbms>
"Active" "ON" / "OFF"  "MBMS_PRIORITY_OVER_UNICAST "Priority Over Unicast" "TRUE"  "CHECK_ETWS_NO_INDICATION" "WARNING1" <warning2>  "CHECK_CMAS_NO_INDICATION" "WARNING1" <warning1>  "WARNING2" <warning1>  "WARNING2" <warning1>  "WARNING2" <warning2>  "CHECK_CALL_DISPLAY" "ToDisplay" <name>/<num ber="">  "CHECK_CSG" "CSG" &lt; CSG ID &gt;  "Included" "FALSE" /  "TRUE"  "CHECK_NITZ_DST" "DaylightSaving Time:"  "CHECK_RESPONSE_DISPLAY" "ToDisplay" <string>  "CHECK_SS_USER_IND" "Supplementary Service" TARY SERVICE&gt;  "CHECK_SS_USER_IND_FAILURE" (none)  "CONFIGURE_OPERATIONMODE" "OPERATION <operation< td=""><td></td><td></td><td></td></operation<></string></num></name></warning2></warning1></warning1></warning1></warning2>			
"MBMS_PRIORITY_OVER_UNICAST"			
"CHECK_ETWS_NO_INDICATION"  "WARNING1"			
"CHECK_ETWS_NO_INDICATION"  "WARNING1"  "WARNING2"  "WARNING2"  "WARNING1"  "WARNING1"  "WARNING1"  "WARNING1"  "WARNING2"  "WARNING1"  "DAylightSaving Tribure."  "Trubisplay"  "STRING>  "CHECK_SS_USER_IND_FAILURE"  "CHECK_SS_USER_IND_FAILURE"  "OPERATION  "OPERATION	"MBMS_PRIORITY_OVER_UNICAST		
"CHECK_CMAS_NO_INDICATION" "WARNING2" <warning1> "CHECK_CMAS_NO_INDICATION" "WARNING1" <warning2> "CHECK_CALL_DISPLAY" "ToDisplay" <name>/<num ber=""> "CHECK_CSG" "CSG" &lt; CSG ID &gt; "Included" "FALSE" / "TRUE"  "CHECK_NITZ_DST" "DaylightSaving Time:" "OBJECK_CSS_USER_IND" "Supplementary Service" TARY SERVICE&gt; "CHECK_SS_USER_IND_FAILURE" (none) "CONFIGURE_OPERATIONMODE" "OPERATION <operation< td=""><td>"CHECK ETWIS NO INDICATION!"</td><td></td><td></td></operation<></num></name></warning2></warning1>	"CHECK ETWIS NO INDICATION!"		
"CHECK_CMAS_NO_INDICATION"  "WARNING1"  "WARNING2"  "WARNING2"  "WARNING2"  "WARNING2"  "NAME>/ <num ber="">  "CHECK_CSG"  "Included"  "FALSE" /  "TRUE"  "CHECK_NITZ_DST"  "DaylightSaving  Time:"  "CHECK_RESPONSE_DISPLAY"  "CHECK_SS_USER_IND"  "Supplementary  Service"  "TARY  SERVICE&gt;  "TODisplay"  "CHECK_SS_USER_IND_FAILURE"  "CHECK_SS_USER_IND_FAILURE"  "CHECK_SS_USER_IND_FAILURE"  "CONFIGURE_OPERATIONMODE"  "OPERATION  "WARNING1"  "WARNING1"  "WARNING1"  "WARNING1"  "WARNING1"  "WARNING1"  "VARNING2"  "TODisplay"  STRING&gt;  "CHECK_SS_USER_IND_FAILURE"  "OPERATION  "OPERATION</num>	CHECK_ETWS_NO_INDICATION		
"CHECK_CALL_DISPLAY" "ToDisplay" <name>/<num ber="">  "CHECK_CSG" "CSG" &lt; CSG ID &gt;  "Included" "FALSE" / "TRUE"  "CHECK_NITZ_DST" "DaylightSaving Time:"  "CHECK_RESPONSE_DISPLAY" "ToDisplay" <string>  "CHECK_SS_USER_IND" "Supplementary Service" TARY SERVICE&gt;  "CHECK_SS_USER_IND_FAILURE" (none)  "CONFIGURE_OPERATIONMODE" "OPERATION <operation< td=""><td>"CHECK CMAS NO INDICATION"</td><td></td><td></td></operation<></string></num></name>	"CHECK CMAS NO INDICATION"		
"CHECK_CALL_DISPLAY"         "ToDisplay" <name>/<num ber="">           "CHECK_CSG"         "CSG"         &lt; CSG ID &gt;           "Included"         "FALSE" / "TRUE"           "CHECK_NITZ_DST"         "DaylightSaving Time:"         DST           "CHECK_RESPONSE_DISPLAY"         "ToDisplay"         <string>           "CHECK_SS_USER_IND"         "Supplementary Service"         <supplemen service="" tary="">           "CHECK_SS_USER_IND_FAILURE"         (none)           "CHECK_SS_USER_IND_FAILURE"         (none)           "CONFIGURE_OPERATIONMODE"         "OPERATION</supplemen></string></num></name>	O ILON_ONIAS_NO_INDICATION		
BER> "CHECK_CSG"  "CSG"  "Included"  "FALSE" /  "TRUE"  "CHECK_NITZ_DST"  "DaylightSaving Time:"  "CHECK_RESPONSE_DISPLAY"  "TODisplay"  "Supplementary Service"  TARY SERVICE>  "TODisplay"  "CHECK_SS_USER_IND_FAILURE"  "CHECK_SS_USER_IND_FAILURE"  "CHECK_SS_USER_IND_FAILURE"  "CHECK_SS_USER_IND_FAILURE"  "CONFIGURE_OPERATIONMODE"  "COPERATION  "COPERATION  "COPERATION	"CHECK CALL DISPLAY"		_
"CHECK_CSG"         "CSG"         < CSG ID >           "Included"         "FALSE" / "TRUE"           "CHECK_NITZ_DST"         "DaylightSaving Time:"         DST           "CHECK_RESPONSE_DISPLAY"         "ToDisplay" <string>           "CHECK_SS_USER_IND"         "Supplementary Service"         <supplemen service="" tary="">           "ToDisplay"         <string>           "CHECK_SS_USER_IND_FAILURE"         (none)           "CONFIGURE_OPERATIONMODE"         "OPERATION         <operation< td=""></operation<></string></supplemen></string>	STEGIC_ONCE_DIGITER	ισοιορίας	
"Included" "FALSE" / "TRUE"  "CHECK_NITZ_DST" "DaylightSaving Time:" DST  "CHECK_RESPONSE_DISPLAY" "ToDisplay" <string>  "CHECK_SS_USER_IND" "Supplementary Service" TARY SERVICE&gt;  "ToDisplay" <string>  "CHECK_SS_USER_IND_FAILURE" (none)  "CONFIGURE_OPERATIONMODE" "OPERATION <operation< td=""><td>"CHECK_CSG"</td><td>"CSG"</td><td></td></operation<></string></string>	"CHECK_CSG"	"CSG"	
"CHECK_NITZ_DST" "DaylightSaving Time:" "CHECK_RESPONSE_DISPLAY" "ToDisplay" <string> "CHECK_SS_USER_IND" "Supplementary Service" TARY SERVICE&gt; "ToDisplay" <string> "CHECK_SS_USER_IND_FAILURE" (none) "CONFIGURE_OPERATIONMODE" "OPERATION <operation< td=""><td></td><td></td><td>"FALSE" /</td></operation<></string></string>			"FALSE" /
"CHECK_RESPONSE_DISPLAY" "ToDisplay" <string> "CHECK_SS_USER_IND" "Supplementary Service" TARY SERVICE&gt; "ToDisplay" <string> "CHECK_SS_USER_IND_FAILURE" (none) "CONFIGURE_OPERATIONMODE" "OPERATION <operation< td=""><td></td><td></td><td></td></operation<></string></string>			
"CHECK_RESPONSE_DISPLAY" "ToDisplay" <string> "CHECK_SS_USER_IND" "Supplementary Service" TARY SERVICE&gt; "ToDisplay" <string> "CHECK_SS_USER_IND_FAILURE" (none) "CONFIGURE_OPERATIONMODE" "OPERATION <operation< td=""><td>"CHECK_NITZ_DST"</td><td></td><td>DST</td></operation<></string></string>	"CHECK_NITZ_DST"		DST
"CHECK_SS_USER_IND" "Supplementary Service" TARY SERVICE> "ToDisplay" <string> "CHECK_SS_USER_IND_FAILURE" (none) "CONFIGURE_OPERATIONMODE" "OPERATION <operation< td=""><td>"CHECK DESDONSE DISDLAV"</td><td></td><td>∠QTDINI∩ .</td></operation<></string>	"CHECK DESDONSE DISDLAV"		∠QTDINI∩ .
Service" TARY SERVICE> "ToDisplay" <string>  "CHECK_SS_USER_IND_FAILURE" (none)  "CONFIGURE_OPERATIONMODE" "OPERATION <operation< td=""><td></td><td></td><td></td></operation<></string>			
SERVICE>	OTLOR_33_USER_IND		
"ToDisplay" <string>  "CHECK_SS_USER_IND_FAILURE" (none)  "CONFIGURE_OPERATIONMODE" "OPERATION <operation< td=""><td></td><td>2511100</td><td></td></operation<></string>		2511100	
"CONFIGURE_OPERATIONMODE" "OPERATION <operation< td=""><td></td><td>"ToDisplay"</td><td></td></operation<>		"ToDisplay"	
		(no	ne)
	"CONFIGURE_OPERATIONMODE"		_
MODE" MODE>		MODE"	MODE>

"CONFIGURE_ANDSF_RULE"	"ANDSF Rule"	<andsf< th=""></andsf<>	
CONTIONNE_/WEST_ROLL	7 I V DOI T ( II O	RULE>	
"WLAN_ANDSF_CONFIGURED"	(no		
"WLAN_ANDSF_NOT_CONFIGURED	(no	ne)	
"	·		
"CMTLR_DUMMY" (see Note)	"Notification	<notificatio< td=""></notificatio<>	
	Type"	N TYPE>	
"CCFC_DUMMY" (see Note)	"Status"	<status></status>	
"CNAP_DUMMY" (see Note)	"Testname"	<testname></testname>	
"CTZE_DUMMY" (see Note)	"Year	<year></year>	
	"Month"	<month></month>	
	"Day"	<day></day>	
	"Hour"	<hour></hour>	
	"Minutes"	<minutes></minutes>	
	"Seconds"	<seconds> <daylight< td=""></daylight<></seconds>	
	"Daylight	SAVING TIME>	
	SavingTime" "TimeZone"	<timezone></timezone>	
"CMWN_DUMMY" (see Note)	(no		
"D2D_DISCOVERY_CLEAR"	(no		
"D2D_DISCOVERY_CONFIGURATIO	"ProSeApplicati	<pre><charstring></charstring></pre>	
N"	onID"	_	
	"PLMN_List"	<plmn< td=""></plmn<>	
	T.1005	ID_List>	
"DOD DIOCO\/FD\/"	T4005	<t4005></t4005>	
"D2D_DISCOVERY"	"ProSeApplicati onID"	<charstring></charstring>	
	"Announce"	"ON" / "OFF"	
	"Monitor"	"ON" / "OFF"	
"D2D_COMMUNICATION"	"ProSe Layer-2 Group ID"	<charstring></charstring>	
	"Transmit"	"ON" / "OFF"	
	"Receive"	"ON" / "OFF"	
	"Max size of UE	 bytes>	
	transmitted		
	Direct		
	Communication		
"D2D_COMMUNICATION_CONFIGU	data" "ProSe Layer-2	<charstring></charstring>	
RATION"	Group ID"	<criaisting></criaisting>	
KATION	"PLMN_List"	<plmn< td=""></plmn<>	
	I LIVII \_LIO	ID_List>	
	T4005_Minutes	<t4005></t4005>	
	"Security Life	<securitytimer< td=""></securitytimer<>	
	time timer in	>	
	minutes"		
	(Default: 0)		
"V2X_SIDELINK"	"Data Type"	"IP" / "NON-IP"	
"INSERT_USIM_OR_PRECONFIGUR	"USIM"	<usim></usim>	
Note: These MMI commands are used to indicate to the SS that a UT			
response is expected by the			
command is not supported. T			
supports the AT command. The prefix of these commands matches the start of the AT response expected by the TTCN			
matches the start of the AT response expected by the TTCN			

The following AT commands are applied in TTCN.

**Table 5.2: AT Commands** 

Command	Reference
ATD	TS 27.007 [32]
ATA	TS 27.007 [32]
ATH	TS 27.007 [32]
AT+CGEQOS	TS 27.007 [32]
AT+CGTFT	TS 27.007 [32]
AT+CGDSCONT	TS 27.007 [32]
AT+CGACT	TS 27.007 [32]
AT+CGCMOD	TS 27.007 [32]
AT+CGDCONT	TS 27.007 [32]
AT+CMGD	TS 27.005 [31]
AT+CSMS	TS 27.005 [31]
AT+CPMS	TS 27.005 [31]
AT+CMGF	TS 27.005 [31]
AT+CMGI AT+CSCS	TS 27.003 [31]
AT+CSCS AT+CSCA	TS 27.007 [32]
AT+CMGW	TS 27.005 [31]
AT+CMSS	TS 27.005 [31]
AT+CMMS	TS 27.005 [31]
AT+CSMP	TS 27.005 [31]
AT+CGEQREQ	TS 27.007 [32]
AT+CCLK	TS 27.007 [32]
AT+COPS	TS 27.007 [32]
AT+CGATT	TS 27.007 [32]
AT+CEMODE	TS 27.007 [32]
AT+CEN	TS 27.007 [32]
AT+CLIP	TS 27.007 [32]
AT+CLIR	TS 27.007 [32]
AT+COLP	TS 27.007 [32]
AT+CCFCU	TS 27.007 [32]
AT+CCFC	TS 27.007 [32]
AT+CHLD	TS 27.007 [32]
AT+CEPPI	TS 27.007 [32]
AT+CDU	TS 27.007 [32]
AT+CHCCS	TS 27.007 [32]
AT+COLR	TS 27.007 [32]
AT+CCWA	TS 27.007 [32]
AT+CNAP	TS 27.007 [32]
AT+CLCK	TS 27.007 [32]
AT+CPWD	TS 27.007 [32]
AT+CTZR	TS 27.007 [32]
AT+CTZU	TS 27.007 [32]
AT+CUSD	TS 27.007 [32]
AT+CMWI	TS 27.007 [32]
AT+CPSMS	TS 27.007 [32]
AT+CECALL	TS 27.007 [32]
AT+CEDRXS	TS 27.007 [32]
AT+CSODCP	TS 27.007 [32]
AT+CATM	TS 27.007 [32]
AT+CCUTLE	TS 27.007 [32]
AT+CUSPCREQ	TS 27.007 [32]
AT+CUSPCREQ AT+CUTCR	TS 27.007 [32]
AT+COTCK AT+CCBRREQ	TS 27.007 [32]
AT+CV2XDTS	TS 27.007 [32]
AT+CSPSAIR	TS 27.007 [32]
AT+CAPPLEVMR	TS 27.007 [32]

AT commands are referred to TS 27.005 [31], TS 27.007 [32] and TS 27.060 [33].

The setting in TTCN of the AT command elements listed in Table 5-3 may require adaptation to the UE dependent interpretation of the element. It shall be handled by the system adaptor.

Table 5-3: AT commands elements

Element	Reference	TTCN Setting
<cid></cid>	TS 27.007 [32]	EPS Bearer Identity or PDP Context Identity

# 6 ASP specifications

# 6.1 General Requirements and Assumptions

The following common requirements affect ASP definitions:

- The definition of ASPs shall have no impact on the common system architecture or on the performance.
- The codec implementation is out of scope of the present document.
- For peer-to-peer PDUs contained in an ASP encoding rules need to be considered acc. to the respective protocol:
  - ASN.1 BER and PER.
  - Tabular notation for NAS PDUs or layer 2 data PDUs.

There are no encoding rules being defined for top level ASP definitions and information exchanged between the test executable and the System Adaptor (SA) only. Instead encoding depends on implementation of the codec and the SA.

There are no encoding rules being defined for ASPs between TTCN-3 components. This is implementation dependent.

Info elements defined in the protocol specifications (e.g. RRC) shall be re-used in configuration ASPs as far as possible.

For optional fields within the configuration ASPs, the following rules will be applied:

- For ASN.1 fields these will follow the same rules as defined in the RRC specification [19].
- For TTCN-3 fields when the current configuration of an optional field is to be 'kept as it is' then the field will be set to omit.
- For TTCN-3 fields when the current configuration of an optional field is to be released/deleted then a separate option is provided in a union.

# 6.1.1 IP ASP requirements

# 6.1.2 Enhancement of IP ASP for handling IMS signalling

The IMS test model handling registration signalling introduces IPsec and SigComp layers into the IP test model in Figure 4.2.5.2-1. The ASP on system port IP\_SOCK needs to be enhanced to provide additional configuration/control functions for IPsec and SigComp. The enhanced IP ASP should contain:

- 1. Function to clean all IPsec and SigComp configurations and to put the IPsec and SigComp in the initial state.
- 2. Function to return SigComp layer a Compartment Id instructing SigComp layer to save the state of a received message which was compressed.
- 3. Function to start or stop signalling compression in sending direction (the SS to the UE) of SigComp.
- 4. Function to set security parameters (per security association) in IPsec layer.
- 5. A flag indicating whether SigComp layer shall be included in the data path when establishing a connection.
- 6. A flag indicating whether the received message was compressed by SigComp.
- 7. A parameter to point to a compartment used by SigComp to send a message.

### 6.2 E-UTRAN ASP Definitions

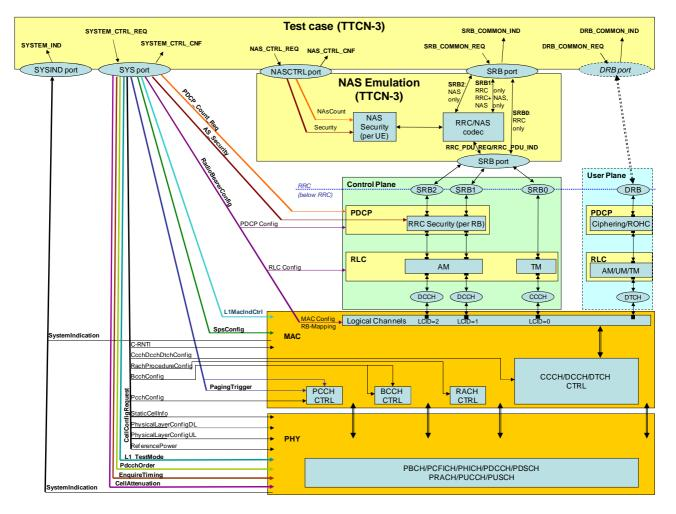


Figure 6.2-1: E-UTRAN ASP Test Model

# 6.2.1 Configuration Primitives

Annex D contains the ASP definitions for configurations.

# 6.2.2 Signalling Primitives

Annex D contains the ASP definitions for configurations.

# 6.2.3 Co-ordination Messages between NAS Emulation PTC and EUTRA PTC

TTCN-3 ASP Definition			
Type Name SRB_COMMON_	_REQ		
TTCN-3 Type Record			
Common Part	TTCN-3 Type	record	
CellId	cell id		
RoutingInfo	SRB0, SRB1, SRB2		
TimingInfo	system frame number and sub-fi	rame number or "Now"	
ControlInfo	CnfFlag: (normally false)		
	FollowOnFlag:		
		e(s) to be sent on the same TTI will	
	follow		
		o is not used in the messages to be	
		the SS shall produce an error.	
	false: Indicates that no more me		
Signalling Part	TTCN-3 Type	record	
Rrc	TTCN-3 Type	union	
	omit:		
	NAS message shall be present;	NAS message shall be sent in	
		DLInformationTransfer	
	present, NAS message present:		
	(piggybacked) NAS PDU shall be security protected (if necessary) and inserted in RRC PDU's NAS_DedicatedInformation		
		edicatedinformation	
	present, NAS message omit:	NIAC information)	
Ccch	(RRC message does not contain		
Dcch	DL_CCCH_Message as define in DL_DCCH_Message		
Nas	TTCN-3 Type	1 1	
INAS	omit:	record	
		PPC message does not contain	
	RRC message shall be present; RRC message does not contain (piggybacked) NAS PDU		
	present, RRC message omit:		
	NAS message shall be sent embedded in DLInformationTransfer		
	present, RRC message present:		
	NAS message is piggybacked in RRC message		
		age being sent on CCCH or does not	
		tedInformation NAS message shall be	
	omitted.		
SecurityProtectionInfo	security status (if protected with integrity and/or ciphering, if at all)		
NAS message union of all NAS messages define for DL except SECURITY		ne for DL except SECURITY	
	PROTECTED NAS MESSAGE	•	

TTCN-3 ASP Definition			
Type Name	SRB_COMMON_	IND	
TTCN-3 Type	Record		
Common Part		TTCN-3 Type	record
CellId		cell id	
RoutingInfo		SRB0, SRB1, SRB2	
TimingInfo		system frame number; sub-frame number wh	en PDU has been received
Signalling Part		TTCN-3 Type	record
Rrc		TTCN-3 Type	union
		omit:  NAS message shall be present; NAS message ULInformationTransfer present, NAS message present:  NAS_DedicatedInformation contains unstructured to NAS PDU and the NAS message of message in structured format present, NAS message omit:  (RRC message does not contain NAS informated in the NAS message of the NAS message of the NAS message of the NAS informated in the NAS message of the NAS informated in the NAS in the NAS informated in the NAS in	tured and security contains the deciphered
Ccch		UL_CCCH_Message as define in TS 36.331 [19], clause 6.2.1	
Dcch		UL_DCCH_Message as define in TS 36.331	[19], clause 6.2.1

TTCN-3 ASP Definition				
Nas	TTCN-3 Type	record		
	omit  RRC message shall be present; RRC message does not contain (piggybacked) NAS PDU present, RRC message omit  NAS message has been received in ULInformationTransfer present, RRC message present  NAS message is piggybacked in RRC message			
SecurityProtectionInfo	security status (if protected with integrity and/or ciphering, if at all), nas count			
NAS message	union of all NAS messages define for UL ex PROTECTED NAS MESSAGE	cept SECURITY		

	TTCN-3 ASP Definition			
Type Name	NAS_CTRL_REG	Q		
TTCN-3 Type	Record			
Common Part		TTCN-3 Type	record	
CellId		cell id		
RoutingInfo		(not used for configuration)		
TimingInfo		current system frame number; sub-frame nu	mber	
		(always provided by the SS)		
Result		Success or error		
		(in case of error an SS specific error code shall be provided; this will not		
		be evaluated by TTCN but may be useful for	rvalidation)	
Primitive specific F	Part	TTCN-3 Type	union	
Security		Start/Restart		
		Integrity		
		Ciphering		
		NasCountReset		
		Release		
NAS Count		get		
		set		

TTCN-3 ASP Definition			
Type Name	NAS_CTRL_0	NAS_CTRL_CNF	
TTCN-3 Type	Record		
Common Part		TTCN-3 Type	record
CellId		cell id	
RoutingInfo		(not used for configuration)	
TimingInfo		current system frame number; sub-frame number	
		(always provided by the SS)	
Result		Success or error	
		(in case of error an SS specific error code shall t	
		evaluated by TTCN but may be useful for validate	tion)
Primitive specific I	Part	TTCN-3 Type	union
Security		(contains no further information)	
NAS Count		get	
		set	

# 6.3 UTRAN ASP Definitions

The UTRAN ASP definitions are specified according to 3GPP TS 34.123 [7], clause 6A.3.

# 6.3.1 Void

# 6.3.2 ASPs for Data Transmission and Reception

TTCN-3 ASP Definition			
Type Name	U_RLC_AM_REQ		
TTCN-3 Type	union		
Port	UTRAN_AM		
RLC_AM_DATA_REQ		TS 34.123-3, clause 7.3.2.2.34	
RLC_AM_TestDataReq		TS 34.123-3, clause 7.3.3.1	

TTCN-3 ASP Definition		
Type Name	U_RLC_AM_IND	
TTCN-3 Type	union	
Port	UTRAN_AM	
RLC_AM_DATA_CNF		TS 34.123-3, clause 7.3.2.2.34
RLC_AM_DATA_IND		TS 34.123-3, clause 7.3.2.2.34
RLC_AM_TestDataInd		TS 34.123-3, clause 7.3.3.1

TTCN-3 ASP Definition	Port	Defined in
UTRAN_RLC_AM_REQ	UTRAN_AM	TS 34.123-3, clause 7.3.2.2.34
UTRAN_RLC_AM_IND	UTRAN_AM	TS 34.123-3, clause 7.3.2.2.34
UTRAN_RLC_TR_REQ	UTRAN_TM	TS 34.123-3, clause 7.3.2.2.33
UTRAN_RLC_TR_IND	UTRAN_TM	TS 34.123-3, clause 7.3.2.2.33
UTRAN_RLC_UM_REQ	UTRAN_UM	TS 34.123-3, clause 7.3.2.2.35
UTRAN_RLC_UM_IND	UTRAN_UM	TS 34.123-3, clause 7.3.2.2.35
RRC_DataReq	UTRAN_Dc	TS 34.123-3, clause 7.1.2
RRC_DataReqInd	UTRAN_Dc	TS 34.123-3, clause 7.1.2

The Invalid\_DL\_DCCH\_Message type is replaced with:

Type Name	Invalid_DL_DCCH_Message
TTCN-3 Type	NULL

# 6.4 GERAN ASP Definitions

# 6.4.1 ASPs for Control Primitive Transmission

TTCN-3 ASP Definition		
Type Name	G_CPHY_CONFIG_REQ	
TTCN-3 Type	Union	
Port	GERAN_CL1	
G_CL1_CreateCell_I	REQ	TS 34.123-3, clause 7.3.4.3.2.1
G_CL1_DeleteCell_F	REQ	TS 34.123-3, clause 7.3.4.3.2.1
G_CL1_CreateBasic		TS 34.123-3, clause 7.3.4.3.2.1
G_CL1_CreateMultiS	SlotConfig_REQ	TS 34.123-3, clause 7.3.4.3.2.1
G_CL1_DeleteChani	nel_REQ	TS 34.123-3, clause 7.3.4.3.2.1
G_CL1_ChangePowerLevel_REQ		TS 34.123-3, clause 7.3.4.3.2.1
G_CL1_CipheringControl_REQ		TS 34.123-3, clause 7.3.4.3.2.1
G_CL1_CipherMode	Modify_REQ	TS 34.123-3, clause 7.3.4.3.2.1
G_CL1_ChModeMod		TS 34.123-3, clause 7.3.4.3.2.1
G_CL1_ComingFN_	REQ	TS 34.123-3, clause 7.3.4.3.2.1
G_CL2_HoldPhyInfo	_REQ	TS 34.123-3, clause 7.3.4.3.2.2
G_CL1_L1Header_F	REQ	TS 34.123-3, clause 7.3.4.3.2.1
G_CL2_MeasRptCor	ntrol_REQ	TS 34.123-3, clause 7.3.4.3.2.2
G_CL2_NoUAforSAE	BM_REQ	TS 34.123-3, clause 7.3.4.3.2.2
G_CL2_ResumeUAf	orSABM_REQ	TS 34.123-3, clause 7.3.4.3.2.2
G_CL2_Release_RE		TS 34.123-3, clause 7.3.4.3.2.2
G_CL1_SetNewKey_	_REQ	TS 34.123-3, clause 7.3.4.3.2.1

TTCN-3 ASP Definition		
Type Name	G_CPHY_CONFIG_CNF	
TTCN-3 Type	Union	
Port	GERAN_CL1	
ComingFN		RFN
L1Header		L1Header
None		This choice used when neither of the other choices are selected

TTCN-3 ASP Definition		
Type Name	G_CRLC_CONFIG_REQ	
TTCN-3 Type	Union	
Port	GERAN_CRLC	
G_CRLC_CreateRL	.C_MAC_REQ	TS 34.123-3, clause 7.3.4.3.2.3
G_CRLC_DeleteRLC_MAC_REQ TS 3		TS 34.123-3, clause 7.3.4.3.2.3
G_CRLC_DL_TBF_Config_REQ TS 34.123-3, clause 7.3.4.3.2.3		TS 34.123-3, clause 7.3.4.3.2.3
G CRLC UL TBF Config REQ		TS 34.123-3, clause 7.3.4.3.2.3

TTCN-3 ASP Definition		
Type Name	G_CRLC_CONFIG CNF	
TTCN-3 Type	empty record	
Port	GERAN_CRLC	

TTCN-3 ASP Definition		
Type Name	G_LLC_CONFIG_REQ	
TTCN-3 Type	Union	
Port	GERAN_CLLC	
G_CLLC_Assign_R	EQ	TS 34.123-3, clause 7.3.4.3.2.4
G_CLLC_ReassignLLE_REQ		See below
G_CLLC_CreateLLE_REQ		TS 34.123-3, clause 7.3.4.3.2.4
G_CLLC_DeleteLLE_REQ		TS 34.123-3, clause 7.3.4.3.2.4
G_CLLC_XID_Config_REQ		See below
G_CLLC_DoNotCheckSequenceNumber_REQ		See below

TTCN-3 ASP Definition		
Type Name	G_CLLC_CONFIG_CNF	
TTCN-3 Type	empty record	
Port	GERAN_CLLC	

ASP Name G_CSN	ame G_CSNDCP_Activate_REQ		
PCO Type G_CSA			
Comments The AS	SP is used to activate the	SNDCP entity	
Parameter Name	Parameter Type	Comments	
sNDCPId	SNDCPId	The SNDCP entity identifier of the cell	
ILMEId	LLMEId	Logical link management entity Id	
nSAPI	integer	The Network Service Access Point Identifier	
sAPI	SAPI	LLC SAPI	
		0 - RFC 1144 [54] compress;	
PCI_Compression	INTEGER	1 - RFC 2507 [55] compression;	
		32 - no compression	
		0 - ITU-T Recommendation V.42bis [56] compression;	
dataCompression	INTEGER	1 - ITU-T Recommendation V.44 [57] compression;	
		32 - no compression	
nPDUNumberSync	INTEGER	0 - Asynchronous	
	INTEGER	1 - Synchronous	
Detailed Comments			

ASP Name	G_CSNDCP_Activate_CNF			
PCO Type	G_CSAP			
Comments	The ASP is used	The ASP is used to get the confirmation of a G_CSNDCP_Activate_REQ		
Parameter Name Parameter Type Comments			Comments	
sNDCPId		SNDCPId	SNDCPentity identifier	
nSAPI	NSAPI The Network Service Access Point Identifier			
Detailed C	omments			

ASP Name	G_CSNDCP_Release_REQ		
PCO Type	G CSAP		
Comments	This ASP is used to inform that the NSAPI is in use and the acknowledge mode peer to peer LLC operation for the requested SAPI is established.		
Parameter			
	· tairio	i didiliotoi i ypo	Comments
sNDCPId		SNDCPId	The SNDCP entity identifier
sNDCPId nSAPI		71	

TTCN-3 ASP Definition			
Type Name	G_SNDCP_CONFIG_CNF		
TTCN-3 Type	Record		
Port	GERAN_CSNDCP		

TTCN-3 ASP Definition			
Type Name	G_SNDCP_CONFIG_REQ		
TTCN-3 Type	Union		
Port	GERAN_CSNDCP		
G_CSNDCP_Activate	_REQ		
G_CSNDCP_Release_REQ			

ASP Name	G_CLLC_ReassignLLE_REQ			
PCO Type	G_CSAP			
Comments			/MAC entity to the specified LLME identity.	
Comments	This ASF	This ASP allows simulation of Intra-SGSN operations in tests.		
Parameter N	ameter Name Parameter Type		Comments	
ILMEId	LMEId LLMEId		Logical Layer Management Entity Id	
rLC_MAC_MappingInfo		IINTEGER	This parameter indicates the RLC/MAC emulation module in the cell, not the cell itself	
tLLI TLI		TLLI		

ASP Name	G_CLLC_XID_Config_REQ		
PCO Type	G_CSAP		
Comments	The ASP is used to inform the SS of the XID information responded to the UE by TTCN		
Parame	eter Name	Parameter Type	Comments
ILMEId		LLMEId	
tLLI	TLLI		
sAPI	SAPI		
xID_Info		XID_Info	the XID parameters responded to the UE/MS
Detailed	Comments		

ASP Name	G_CLLC_DoNotCheckSequenceNumber_REQ		
PCO Type	G_CSAP		
Comments	The ASP commands the SS to not check the N(U) sequence number of the next LLC message to be received on the connection specified by the ASP parameters. The SS should however use this value to update its value of N(U).		
	io apaate	7 110 Talao ol 11(0).	
Parameter N		Parameter Type	Comments
Parameter N			Comments The identifier of the cell Logical Layer Management Entity Id
		Parameter Type	
ILMEId		Parameter Type LLMEId	

# 6.4.2 ASPs for Data Transmission and Reception

	TTCN-3 ASP Definition			
Type Name	GL2_DATAMESSAGE_REQ			
TTCN-3 Type	Union			
Port	GERAN_L2			
G_L2_UNITDATA_R	EQ	TS 34.123-3, clause 7.3.4.3.1.1		
G_L2_Release_REC	)	TS 34.123-3, clause 7.3.4.3.1.1		
G_L2_SYSINFO_REQ		TS 34.123-3, clause 7.3.4.3.1.1		
G_L2_Paging_REQ		TS 34.123-3, clause 7.3.4.3.1.1		
G_L2_PagingGPRS_REQ		TS 34.123-3, clause 7.3.4.3.1.1		
G_L2_DATA_REQ		TS 34.123-3, clause 7.3.4.3.1.1		
G_L2_GTTP_REQ		TS 34.123-3, clause 7.3.4.3.1.1		

The SysInfoType is replaced with:

Type Name	SysInfoMsg
TTCN-3 Type	Union
	SYSTEMINFORMATIONTYPE1
	SYSTEMINFORMATIONTYPE2
	SYSTEMINFORMATIONTYPE3
	SYSTEMINFORMATIONTYPE4
	SYSTEMINFORMATIONTYPE5
	SYSTEMINFORMATIONTYPE6
	SYSTEMINFORMATIONTYPE13
	SYSTEMINFORMATIONTYPE15
	SYSTEMINFORMATIONTYPE2bis
	SYSTEMINFORMATIONTYPE2ter
	SYSTEMINFORMATIONTYPE2quater
	SYSTEMINFORMATIONTYPE5bis

TTCN-3 ASP Definition			
Type Name	GL2_DATAMESSAGE_IND		
TTCN-3 Type	Union		
Port	GERAN_L2		
G_L2_UNITDATA_IN	ND	TS 34.123-3, clause 7.3.4.3.1.1	
G_L2_Release_CNF		TS 34.123-3, clause 7.3.4.3.1.1	
G_L2_Release_IND		TS 34.123-3, clause 7.3.4.3.1.1	
G_L2_Estab_IND		TS 34.123-3, clause 7.3.4.3.1.1	
G_L2_GTTP_IND		TS 34.123-3, clause 7.3.4.3.1.1	
G_L2_DATA_IND		TS 34.123-3, clause 7.3.4.3.1.1	
G_L2_ACCESS_IND		TS 34.123-3, clause 7.3.4.3.1.1	

TTCN-3 ASP Definition			
Type Name	GRLC_DATAMESSAGE_REQ		
TTCN-3 Type	Union		
Port	GERAN_RLC		
GRLC_ControlMs	g_REQ TS	S 34.123-3, clause 7.3.4.3.1.2	

TTOWN AND D. C. W.				
	TTCN-3 ASP Definition			
Type Name	GRLC_DATAMESSAGE_IND			
TTCN-3 Type	TTCN-3 Type Union			
Port	GERAN_RLC			
G RLC ControlMs	g IND	TS 34.123-3, clause 7.3.4.3.1.2		

TTCN-3 ASP Definition			
Type Name	GLLC_DATAMESSAGE_REQ		
TTCN-3 Type	Union		
Port	GERAN_LLC		
G_LLC_UNITDATA_	REQ	TS 34.123-3, clause 7.3.4.3.1.3	
G_LLC_XID_RES		TS 34.123-3, clause 7.3.4.3.1.3	

<b>ASP Name</b>	G_LLC_NULL_IND			
PCO Type	G_DSAP			
Comments	Comments The ASP is used to receive the LLC NULL frame, sent by the UE for Cell Update.			
Pa	Parameter Name Parameter Type Comments			
ILMEId		LLMEId		
tLLI		TLLI		
sAPI		SAPI		
Detailed Comments				

TTCN-3 ASP Definition			
Type Name	GLLC_DATAMESSAGE_IND		
TTCN-3 Type	Union		
Port	GERAN_LLC		
G_LLC_UNITDATA_	IND	TS 34.123-3, clause 7.3.4.3.1.3	
G_LLC_XID_IND		TS 34.123-3, clause 7.3.4.3.1.3	
G_LLC_NULL_IND			

ASP Name	G_SN_UNIDATA_REQ			
PCO Type	G_DSAP	G_DSAP		
Comments	The ASP is used to send a valid IP datagram on the specified NSAPI to the UE/MS by unacknowledged transmission.			
Parameter Name Parameter Type Comments		Comments		
sNDCPId			SNDCPId	
nSAPI			integer	5 to 15
n_PDU			N_PDU Valid IPv4 or IPv6 datagram	
Detailed Co	mments	Unacknov	wledged transmission mode	

ASP Name	G_SN_UNITDATA_IND			
PCO Type	G_DSAP	G_DSAP		
Comments	The ASP is used to receive an IP datagram on the specified NASPI from the UE/MS in unacknowledged transmission mode.			
Parameter Name		Parameter Type	Comments	
sNDCPId		SNDCPId		
nSAPI		integer	5 to 15	
n_PDU		N_PDU	IPv4 or IPv6 datagram	
Detailed Comments Unacknowledged transmission mode				

Type Name	SNDCPId
Type Definition	INTEGER
Type Encoding	
Comments	The identifier of the SNDCP entity in SGSN

TTCN-3 ASP Definition			
Type Name	G_SN_DATAMESSAGE_REQ		
TTCN-3 Type	Union		
Port	GERAN_SNDCP		
G_SN_UNITDATA_	REQ		

TTCN-3 ASP Definition			
Type Name	G_SN_DATAMESSAGE_IND		
TTCN-3 Type	Union		
Port	GERAN_SNDCP		
G_SN_UNITDATA_I	ND		

### 6.5 NB-IoT ASP Definitions

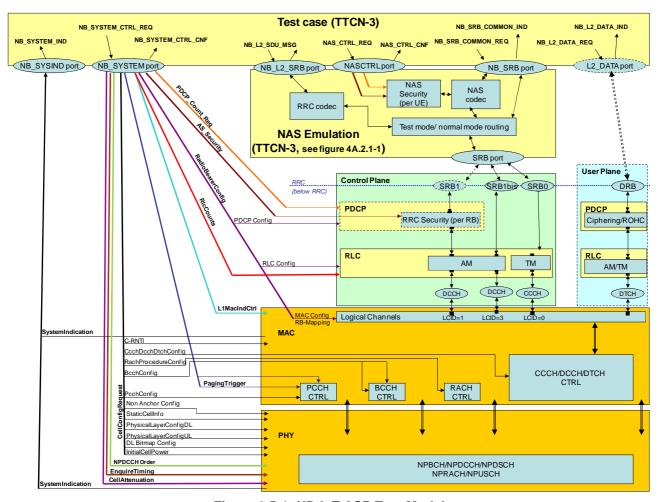


Figure 6.5-1: NB-IoT ASP Test Model

# 6.5.1 Configuration Primitives

Annex F contains the ASP definitions for configurations.

# 6.5.2 Signalling Primitives

Annex F contains the ASP definitions for configurations.

# 6.5.3 Co-ordination Messages between NAS Emulation PTC and NBIOT PTC

		TTCN-3 ASP Definition		
Type Name	NB_SRB_COMM	ION_REQ		
TTCN-3 Type	Record			
Common Part		TTCN-3 Type	record	
CellId		cell id		
RoutingInfo		SRB0, SRB1, SRB1bis		
TimingInfo		H-SFN, system frame number	and sub-frame number or "Now"	
ControlInfo		CnfFlag: (normally false)		
		FollowOnFlag:		
		true: Indicates that the message	ge(s) to be sent on the same TTI will	
		follow		
		NOTE 1: If the same TimingIn	fo is not used in the messages to be	
		sent on the same TT	I, the SS shall produce an error.	
		false: Indicates that no more n	nessage(s) will follow.	
Signalling Part		TTCN-3 Type	record	
Rrc		TTCN-3 Type	union	
		omit:		
		NAS message shall be present; NAS message shall be sent in		
		DLInformationTransfer_NB		
		present, NAS message present:		
		(piggybacked) NAS PDU shall be security protected (if necessary) and		
			inserted in RRC PDU's NAS_DedicatedInformation	
		present, NAS message omit:		
		(RRC message does not contain NAS information)		
Ccch			efine in TS 36.331 [19], clause 6.7.1	
Dcch			efine in TS 36.331 [19], clause 6.7.1	
Nas		TTCN-3 Type	record	
		omit:		
			t; RRC message does not contain	
		(piggybacked) NAS PDU		
		present, RRC message omit:		
		NAS message shall be sent embedded in DLInformationTransfer_NB		
		present, RRC message present:		
		NAS message is piggybacked		
			sage being sent on CCCH or does not	
have IE NAS_DedicatedInformation NAS message omitted.		ateumornation NAS message shall be		
SecurityProt	tectionInfo		n integrity and/or ciphering, if at all)	
NAS messa		union of all NAS messages def	ine for DL except SECLIDITY	
INAS IIIESSA	y <del>c</del>	PROTECTED NAS MESSAGE		
		IL VOTE O LED INVO MESOVOE		

TTCN-3 ASP Definition			
Type Name	NB_SRB_CO	NB_SRB_COMMON_IND	
TTCN-3 Type	Record		
Common Part		TTCN-3 Type	record
CellId		cell id	
RoutingInfo		SRB0, SRB1, SRB1bis	
TimingInfo		H-SFN, system frame number; sub-fra	me number when PDU has been
		received	
Signalling Part		TTCN-3 Type	record
Rrc		TTCN-3 Type	union
		omit:  NAS message shall be present; NAS n ULInformationTransfer_NB present, NAS message present:  NAS_DedicatedInformation contains u protected NAS PDU and the NAS mes message in structured format present, NAS message omit:  (RRC message does not contain NAS	nstructured and security sage contains the deciphered
Ccch		UL_CCCH_Message_NB as define in TS 36.331 [19], clause 6.7.1	
Dcch		UL_DCCH_Message_NB as define in	

TTCN-3 ASP Definition			
Nas	TTCN-3 Type	record	
	omit  RRC message shall be present; RRC message does not contain (piggybacked) NAS PDU present, RRC message omit  NAS message has been received in ULInformationTransfer_NB present, RRC message present  NAS message is piggybacked in RRC message		
SecurityProtectionInfo	security status (if protected with nas count	integrity and/or ciphering, if at all),	
NAS message	union of all NAS messages defi PROTECTED NAS MESSAGE	ne for UL except SECURITY	

For other ASPs, please refer to 6.2.3

# 7 E-UTRAN/SAE Test Methods and Design Considerations

# 7.1 Channel Mapping

Figure 7.1 shows the channel type mapping that is used for the configuration of the SS. In layer 2 test cases non default channel mapping can be applied on SS, as explained in clause 4.2.1.

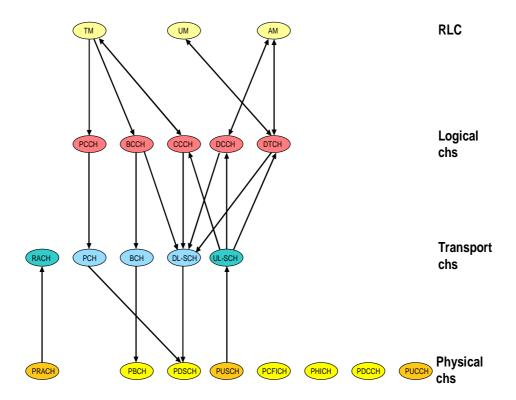


Figure 7.1-1: Channel type mapping for the default configuration of the SS

## 7.1.1 PDCCH Candidate Selection

In this clause following abbreviations are used:

- Common search Space Aggregation: CS\_Agr.
- UE-Specific Search Space Aggregation: UE\_Agr.
- Total number of CCEs available in a subframe: Max\_CCE.

SS shall apply defined rules below in a DL subframe for PDCCH candidates selection.

- Scheduled transmissions on SI-RNTI, P-RNTI, RA-RNTI, M-RNTI, G-RNTI, SC-RNTI, SC-N-RNTI and eIMTA-RNTI, use Common Search Space. UL and DL Scheduled transmissions on C-RNTI / SPS C-RNTI, DL Scheduled transmissions on Temp. C-RNTI and UL Scheduled transmission on SL-RNTI, SL-V-RNTI, SL-SPS-V-RNTI, UL-SPS-V-RNTI use UE-Specific Search Space. Transmissions on TPC-PUCCH-RNTI / TPC-PUSCH-RNTI and UL Scheduled transmissions on Temp. C-RNTI is not considered for default CCE management.
- If a transmission on SI-RNTI is scheduled, PDCCH candidate corresponding to CCEs between 0 and (CS\_Agr-1) is used. For FDD, this PDCCH candidate is reserved for SI-RNTI, and left vacant if no SI-RNTI transmission

is scheduled. For TDD the default UL/DL configuration type 1, this PDCCH candidate is reserved for SI-RNTI in subframes 0 & 5 (i.e. subframes where PDCCH for UL grant for C-RNTI / SPS C-RNTI is not scheduled).

- PDCCH candidates corresponding to CCEs between CS\_Agr and (2\*CS\_Agr-1) can be used for the transmission on P-RNTI, RA-RNTI, M-RNTI, G-RNTI, SC-RNTI, SC-N-RNTI or eIMTA-RNTI. In conformance test cases with single UE, there is no requirement for transmissions scheduled for more than one of P-RNTI, RA-RNTI, M-RNTI, G-RNTI, SC-N-RNTI or eIMTA-RNTI in one DL subframe. As per TS 36.331 [19] clause 5.8.1.3, the MCCH change notification indicator shall be transmitted on MBSFN subframes only.

#### For FDD:

- For DL transmission for C-RNTI / SPS C-RNTI / Temp C-RNTI the lowest value of m =m' which has a PDCCH available from CCEs between 2\*CS\_Agr and (Max\_CCE-1) shall be used. 'm' is defined in TS 36.213 [30], clause 9.1.1.
- For UL transmission for C-RNTI / SPS C-RNTI / SL-RNTI / SL-V-RNTI / SL-SPS-V-RNTI / UL-SPS-V-RNTI the lowest value of m = m">m" which has a PDCCH available from CCEs between 2\*CS\_Agr and (Max\_CCE-1) shall be used, irrespective of PDCCH candidate corresponding to m' is used or not. In conformance test cases with single UE, there is no requirement for transmissions scheduled for more than one of C-RNTI / SPS C-RNTI or SL-RNTI / SL-V-RNTI / UL-SPS-V-RNTI in one DL subframe.

### For TDD:

- For DL transmission, for C-RNTI / SPS C-RNTI / Temp C-RNTI the lowest value of m =m' which has a PDCCH available from CCEs between 1\*CS\_Agr and (Max\_CCE-1) shall be used. 'm' is defined in TS 36.213 [30] clause 9.1.1. In conformance test cases with single UE, there is no requirement for transmissions scheduled for more than one of C-RNTI / SPS C-RNTI / Temp C-RNTI, P-RNTI, RA-RNTI or eIMTA-RNTI in one DL sub frame.
- For UL transmission, for C-RNTI / SPS C-RNTI / SL-RNTI / SL-V-RNTI / SL-SPS-V-RNTI / UL-SPS-V-RNTI the lowest value of m = m" and if in the sub frame m' is also used, m"!=m' has a PDCCH available from CCEs between 0 and (Max\_CCE-1) shall be used. In conformance test cases with single UE, there is no requirement for transmissions scheduled for more than one of C-RNTI / SPS C-RNTI, SL-RNTI / SL-V-RNTI / SL-SPS-V-RNTI / UL-SPS-V-RNTI or eIMTA-RNTI in one DL subframe.

NOTE: If m' or m" cannot be allocated in any TTI, it is a TTCN error due to X-RNTI not properly allocated. The error shall be reported to TTCN. The TTCN will exit the test case assigning an inconclusive verdict.

## 7.1.1.1 FDD candidates selection

Table 7.1.1.1-1 gives the CCE resources utilized for m' and m" for default values of common search space aggregation level =4, UE-specific search space aggregation L=2 resulting in 6 PDCCH candidates m=0..5 and channel Bandwidth of 5 MHz. This give Max\_CCE =20 for FDD. The table also gives the corresponding CCE start indices of PDCCH candidates for m' and m".

Table 7.1.1.1-1: CCE Start indices(m' & m") to be used for various C-RNTIs (5 MHz)

C-RNTI	Value		SF0	SF1	SF2	SF3	SF4	SF5	SF6	SF7	SF8	SF9
tsc_C_RNTI_Def	'1001'H	m'	0	1	0	0	0	3	4	0	0	0
	4097	CCE_St_Ind'	12	8	14	8	12	8	8	8	14	10
		m"	1	2	1	1	1	4	5	1	1	1
		CCE_St_Ind"	14	10	16	10	14	10	10	10	16	12
tsc_C_RNTI_Def2	'1034'H	m'	0	0	2	0	0	4	4	1	0	0
	4148	CCE_St_Ind'	12	16	8	14	10	8	8	8	18	16
		m"	1	1	3	1	1	5	5	2	5	1
		CCE_St_Ind"	14	18	10	16	12	10	10	10	8	18
tsc_C_RNTI_Def3	'1111'H	m'	0	0	0	2	3	0	0	0	0	4
	4369	CCE_St_Ind'	16	10	14	8	8	10	14	8	18	8
		m"	1	1	1	3	4	1	1	1	5	5
		CCE_St_Ind"	18	12	16	10	10	12	16	10	8	10
tsc_C_RNTI_Def4	'1FF1'H	m'	0	0	0	0	3	0	0	0	2	4
	8177	CCE_St_Ind'	12	12	18	16	8	18	18	18	8	8
		m"	1	1	5	1	4	5	5	5	3	5
		CCE_St_Ind"	14	14	8	18	10	8	8	8	10	10
tsc_C_RNTI_Def5	'04D2'H	m'	0	2	0	4	0	2	3	0	1	0
	1234	CCE_St_Ind'	10	8	10	8	14	8	8	14	8	10
		m"	1	3	1	5	1	3	4	1	2	1
		CCE_St_Ind"	12	10	12	10	16	10	10	16	10	12
tsc_C_RNTI_Def6	'0929'H	m'	4	0	4	0	0	1	3	3	4	2
	2345	CCE_St_Ind'	8	10	8	12	14	8	8	8	8	8
		m"	5	1	5	1	1	2	4	4	5	3
		CCE_St_Ind"	10	12	10	14	16	10	10	10	10	10
tsc_C_RNTI_Def7	'0D80'H	m'	2	0	2	0	0	0	3	0	0	2
	3456	CCE_St_Ind'	8	16	8	18	14	14	8	16	14	8
		m"	3	1	3	5	1	1	4	1	1	3
		CCE_St_Ind"	10	18	10	8	16	16	10	18	16	10
tsc_C_RNTI_Def8	'11D7'H	m'	0	0	0	2	0	0	3	2	0	2
	4567	CCE_St_Ind'	8	16	8	8	14	16	8	8	8	8
		m"	1	1	1	3	1	1	4	3	1	3
		CCE_St_Ind"	10	18	10	10	16	18	10	10	10	10
tsc_C_RNTI_Def9	'162E'H	m'	0	3	0	0	0	2	0	0	3	2
	5678	CCE_St_Ind'	12	8	12	16	8	8	16	18	8	8
	1	m"	1	4	1	1	1	3	1	5	4	3
		CCE_St_Ind"	14	10	14	18	10	10	18	8	10	10
tsc_C_RNTI_Def10	'1A85'H	m'	0	0	0	3	0	1	0	1	3	2
	6789	CCE_St_Ind'	16	8	16	8	8	8	16	8	8	8
		m"	1	1	1	4	1	2	1	2	4	3
		CCE_St_Ind"	18	10	18	10	10	10	18	10	10	10

Table 7.1.1.1-1a gives the CCE resources utilized for m' and m" for default values of common search space aggregation level =4, UE-specific search space aggregation L=2 resulting in 6 PDCCH candidates m=0..5 and channel Bandwidth of 5 MHz and CFI=2, suitable for eMBMS test cases. This give Max\_CCE =12 for FDD. The table also gives the corresponding CCE start indices of PDCCH candidates for m' and m".

Table 7.1.1.1-1a: CCE Start indices(m' & m") to be used for various C-RNTIs with CFI=2 (5 MHz)

C-RNTI	Value		SF0	SF1	SF2	SF3	SF4	SF5	SF6	SF7	SF8	SF9
tsc_C_RNTI_Def	'1001'H	m'	4	3	3	0	2	1	2	0	3	1
	4097	CCE_St_Ind'	8	8	8	8	8	8	8	8	8	8
		m"	5	4	4	1	3	2	3	1	4	2
		CCE_St_Ind"	10	10	10	10	10	10	10	10	10	10
tsc_C_RNTI_Def2	'1034'H	m'	0	4	0	0	3	4	0	0	1	0
	4148	CCE_St_Ind'	8	8	8	10	8	8	8	10	8	8
		m"	1	5	1	5	4	5	1	5	2	1
		CCE_St_Ind"	10	10	10	8	10	10	10	8	10	10
tsc_C_RNTI_Def3	'1111'H	m'	2	0	0	4	0	0	0	2	0	2
	4369	CCE_St_Ind'	8	10	10	8	10	10	10	8	10	8
		m"	3	5	5	5	5	5	5	3	5	3
		CCE_St_Ind"	10	8	8	10	8	8	8	10	8	10

Tables 7.1.1.1-2, 7.1.1.1-3 and 7.1.1.1-4 give the CCE resources utilized for m' and m" for default values of common search space aggregation level =4, UE-specific search space aggregation L=2 resulting in 6 PDCCH candidates m=0..5 and bandwidths of 10/15/20 MHz respectively. This gives Max\_CCE =25(10 MHz)/37(15 MHz)/50(20 MHz) for FDD. The tables also give the corresponding CCE start indices of PDCCH candidates for m' and m". These are in general to be applied in MAC Transport block size test cases defined in clause 7.1.7 of TS 36.523-1 [1].

Table 7.1.1.1-2: CCE Start indices (m' & m") to be used for default C-RNTI (10 MHz)

C-RNTI	Value		SF0	SF1	SF2	SF3	SF4	SF5	SF6	SF7	SF8	SF9
tsc_C_RNTI_Def	'1001'H	m'	0	3	3	0	0	0	0	0	0	0
	4097	CCE_St_Ind'	12	8	8	20	16	18	16	8	14	18
		m"	1	4	4	1	1	1	1	1	1	1
		CCE_St_Ind"	14	10	10	22	18	20	18	10	16	20
tsc_C_RNTI_Def2	'1034'H	m'	0	4	0	0	0	4	0	0	0	0
	4148	CCE_St_Ind'	8	8	20	10	14	8	20	22	18	8
		m"	1	5	1	1	1	5	1	5	1	1
		CCE_St_Ind"	10	10	22	12	16	10	22	8	20	10
tsc_C_RNTI_Def3	'1111'H	m'	0	0	0	4	0	0	0	2	0	0
	4369	CCE_St_Ind'	16	10	10	8	22	22	22	8	10	16
		m"	1	1	1	5	5	5	5	3	1	1
		CCE_St_Ind"	18	12	12	10	8	8	8	10	12	18
tsc_C_RNTI_Def4	'1FF1'H	m'	2	0	0	4	0	0	3	0	2	0
	8177	CCE_St_Ind'	8	20	14	8	10	18	8	22	8	12
		m"	3	1	1	5	1	1	4	5	3	1
		CCE_St_Ind"	10	22	16	10	12	20	10	8	10	14
tsc_C_RNTI_Def5	'04D2'H	m'	3	0	0	0	0	2	3	3	1	0
	1234	CCE_St_Ind'	8	16	22	12	22	8	8	8	8	22
		m"	4	1	5	1	5	3	4	4	2	5
		CCE_St_Ind"	10	18	8	14	8	10	10	10	10	8
tsc_C_RNTI_Def6	'0929'H	m'	0	0	2	2	0	1	0	0	0	2
	2345	CCE_St_Ind'	20	18	8	8	18	8	18	22	12	8
		m"	1	1	3	3	1	2	1	5	1	3
		CCE_St_Ind"	22	20	10	10	20	10	20	8	14	10
tsc_C_RNTI_Def7	'0D80'H	m'	4	0	0	1	0	0	0	0	0	4
	3456	CCE_St_Ind'	8	20	20	8	14	22	10	8	18	8
		m"	5	1	1	2	1	5	1	1	1	5
		CCE_St_Ind"	10	22	22	10	16	8	12	10	20	10
tsc_C_RNTI_Def8	'11D7'H	m'	2	0	0	0	0	4	3	2	4	0
	4567	CCE_St_Ind'	8	8	12	8	10	8	8	8	8	20
		m"	3	1	1	1	1	5	4	3	5	1
		CCE_St_Ind"	10	10	14	10	12	10	10	10	10	22
tsc_C_RNTI_Def9	'162E'H	m'	0	0	2	4	0	0	2	0	1	0
	5678	CCE_St_Ind'	8	10	8	8	16	16	8	14	8	16
		m"	1	1	3	5	1	1	3	1	2	1
		CCE_St_Ind"	10	12	10	10	18	18	10	16	10	18
tsc_C_RNTI_Def10	'1A85'H	m'	0	0	0	3	0	0	0	0	3	0
	6789	CCE_St_Ind'	12	12	20	8	12	18	20	10	8	12
		m"	1	1	1	4	1	1	1	1	4	1
		CCE_St_Ind"	14	14	22	10	14	20	22	12	10	14

Table 7.1.1.1-3: CCE Start indices (m' & m") to be used for default C-RNTI (15 MHz)

C-RNTI	Value		SF0	SF1	SF2	SF3	SF4	SF5	SF6	SF7	SF8	SF9
tsc_C_RNTI_Def	'1001'H	m'	4	0	0	0	0	0	0	0	0	0
	4097	CCE_St_Ind'	8	14	14	20	16	18	28	20	26	30
		m"	5	1	1	1	1	1	1	1	1	1
		CCE_St_Ind"	10	16	16	22	18	20	30	22	28	32
tsc_C_RNTI_Def2	'1034'H	m'	0	0	0	0	0	4	0	0	0	0
SC_C_INITI_Del2	4148	CCE_St_Ind'	32	12	20	34	14	8	8	10	30	32
		m"	1	1	1	5	1	5	1	1	1	1
		CCE_St_Ind"	34	14	22	8	16	10	10	12	32	34
tsc_C_RNTI_Def3	'1111'H	m'	0	0	0	4	0	0	0	0	0	0
30_0_NNTI_D010	4369	CCE_St_Ind'	16	22	22	8	10	22	34	28	34	28
		m"	1	1	1	5	1	1	5	1	5	1
		CCE St Ind"	18	24	24	10	12	24	8	30	8	30

C-RNTI SF0 SF1 SF2 SF3 SF4 SF5 SF6 SF7 SF8 SF9 Value tsc\_C\_RNTI\_Def '1001'H m' CCE\_St\_Ind' lm' CCE St Ind" tsc\_C\_RNTI\_Def2 '1034'H m' CCE\_St\_Ind' m' CCE\_St\_Ind" tsc\_C\_RNTI\_Def3 '1111'H lm' CCE\_St\_Ind' lm' CCE St Ind" 

Table 7.1.1.1-4: CCE Start indices (m' & m") to be used for default C-RNTI (20 MHz)

### 7.1.1.2 TDD candidates selection

The default TDD subframe configuration 1 is applied to this clause. By default no DL data is scheduled in special subframes 1 and 6.

Considering that each TDD subframe having different PHICH group number, and only two symbols being present for PDCCH in the special subframes 1 and 6 for bandwidth of 5 MHz, two symbols for PDCCH in all subframes for bandwidth of 10/15/20 MHz (TS 36.508 [3]), each subframe has, therefore, different number of MAX\_CCE.

Table 7.1.1.2-1 gives the PDCCH candidates of m' and m" for default values of common search space aggregation level =8, UE-specific search space aggregation L=8 resulting in 2 PDCCH candidates m=0,1 and the corresponding CCE start indices for channel bandwidth of 5MHz. SF0 and SF5 cannot be used for UL grant. SF1 and SF6 are not used for DL assignment. SF2, SF3, SF7 and SF8 are not applicable to PDCCH CCE allocation since they are uplink subframes.

Table 7.1.1.2-1: CCE Start indices (m' & m") to be used for various C-RNTIs (5 MHz)

C-RNTI	Value		SF0	SF1	SF2	SF3	SF4	SF5	SF6	SF7	SF8	SF9
		Max_CCE	21	12	-	-	20	21	12	-	-	20
tsc_C_RNTI_Def	'1001'H	m'	1	-	-	-	1	0	-	-	-	0
	4097	CCE_St_Ind'	8	-	-	-	8	8	-	-	-	8
		m"	-	0	-	-	0	-	0	-	-	1
		CCE_St_Ind"	-	0	-	-	0	-	0	-	-	0
tsc_C_RNTI_Def2	'1034'H	m'	1	-	-	-	0	1	-	-	-	1
	4148	CCE_St_Ind'	8	-	-	-	8	8	-	-	-	8
		m"	-	0	-	-	1	-	0	-	-	0
		CCE_St_Ind"	-	0	-	-	0	-	0	-	-	0
tsc_C_RNTI_Def3	'1111'H	m'	1	-	-	-	0	0	-	-	-	1
	4369	CCE_St_Ind'	8	-	-	-	8	8	-	-	-	8
		m"	-	0	-	-	1	-	0	-	-	0
		CCE_St_Ind"	-	0	-	-	0	-	0	-	-	0
tsc_C_RNTI_Def4	'1FF1'H	m'	1	-	-	-	0	0	-	-	-	1
	8177	CCE_St_Ind'	8	-	-	-	8	8	-	-	-	8
		m"	-	0	-	-	1	-	0	-	-	0
		CCE_St_Ind"	-	0	-	-	0	-	0	-	-	0
tsc_C_RNTI_Def5	'04D2'H	m'	0	-	-	-	0	1	-	-	-	0
	1234	CCE_St_Ind'	8	-	-	-	8	8	-	-	-	8
		m"	-	0	-	-	1	-	0	-	-	1
		CCE_St_Ind"	-	0	-	-	0	-	0	-	-	0
tsc_C_RNTI_Def6	'0929'H	m'	1	-	-	-	0	0	-	-	-	1
	2345	CCE_St_Ind'	8	-	-	-	8	8	-	-	-	8
		m"	-	0	-	-	1	-	0	-	-	0
		CCE_St_Ind"	-	0	-	-	0	-	10	-	-	0
tsc_C_RNTI_Def7	'0D80'H	m'	1	-	-	-	0	0	-	-	-	1
	3456	CCE_St_Ind'	8	-	-	-	8	8	-	-	-	8
		m"	-	0	-	-	1	-	0	-	-	0
		CCE_St_Ind"	-	0	-	-	0	-	0	-	-	0
tsc_C_RNTI_Def8	'11D7'H	m'	1	-	-	-	0	0	-	-	-	1
	4567	CCE_St_Ind'	8	-	-	-	8	8	-	-	-	8

C-RNTI	Value		SF0	SF1	SF2	SF3	SF4	SF5	SF6	SF7	SF8	SF9
		m"	-	0	-	-	1	-	0	-	-	0
		CCE_St_Ind"	-	0	-	-	0	-	0	-	-	0
tsc_C_RNTI_Def9	'162E'H	m'	1	-	-	-	0	0	-	-	-	1
	5678	CCE_St_Ind'	8	-	-	-	8	8	-	-	-	8
00.0		m"	-	0	-	-	1	-	0	-	-	0
		CCE_St_Ind"	-	0	-	-	0	-	0	-	-	0
tsc_C_RNTI_Def1	'1A85'H	m'	1	-	-	-	0	0	-	-	-	1
0	6789	CCE_St_Ind'	8	-	-	-	8	8	-	-	-	8
	m"	-	0	-	-	1	-	0	-	-	0	
		CCE_St_Ind"	-	0	-	-	0	-	0	-	-	0

Table 7.1.1.2-1a gives the PDCCH candidates of m' and m" for default values of common search space aggregation level =4, UE-specific search space aggregation L=4 resulting in 2 PDCCH candidates m=0,1 and the corresponding CCE start indices for channel bandwidth of 5MHz and CFI=2, suitable for eMBMS test cases. SF0 and SF5 cannot be used for UL grant. SF1 and SF6 are not used for DL assignment. SF2, SF3, SF7 and SF8 are not applicable to PDCCH CCE allocation since they are uplink subframes.

Note: With Max-CCE=13 or 12, aggregation level of 8 results in only 1 PDCCH candidate. Hence aggregation level of 4 is used.

Table 7.1.1.2-1a: CCE Start indices (m' & m") to be used for various C-RNTIs with CFI=2 (5 MHz)

C-RNTI	Value		SF0	SF1	SF2	SF3	SF4	SF5	SF6	SF7	SF8	SF9
		Max_CCE	13	12	-	-	12	13	12	-	-	12
tsc_C_RNTI_Def	'1001'H	m'	1	-	-	-	0	1	-	-	-	1
	4097	CCE_St_Ind'	4	-	-	-	8	4	-	-	-	4
		m"	-	0	-	-	1	-	0	-	-	0
		CCE_St_Ind"	-	4	-	-	0	-	8	-	-	0
tsc_C_RNTI_Def2	'1034'H	m'	0	-	-	-	0	1	-	-	-	0
	4148	CCE_St_Ind'	4	-	-	-	4	4	-	-	-	4
		m"	-	0	-	-	1	-	0	-	-	1
		CCE_St_Ind"	-	0	-	-	8	-	4	-	-	8
tsc_C_RNTI_Def3	'1111'H	m'	0	-	-	-	0	0	-	-	-	0
	4369	CCE_St_Ind'	8	-	-	-	8	8	-	-	-	8
		m"	-	0	-	-	1	-	0	-	-	1
		CCE_St_Ind"	-	8	-	-	0	-	8	-	-	0

Tables 7.1.1.2-2, 7.1.1.2-3 and 7.1.1.2-4 give the PDCCH candidates of m' and m" for default values of common search space aggregation level =8, UE-specific search space aggregation L=8 resulting in 2 PDCCH candidates m=0,1 and the corresponding CCE start indices for bandwidths of 10/15/20 MHz respectively, with the different Max\_CCE number for each subframe.

Table 7.1.1.2-2: CCE Start indices (m' & m") to be used for default C-RNTI (10 MHz)

C-RNTI	Value		SF0	SF1	SF2	SF3	SF4	SF5	SF6	SF7	SF8	SF9
		Max_CCE	27	25	-	-	25	27	25	-	-	25
tsc_C_RNTI_Def	'1001'H	m'	1	-	-	-	0	1	-	-	-	1
	4097	CCE_St_Ind'	8	-	-	-	16	8	-	-	-	8
		m"	-	0	-	-	1	-	0	-	-	0
		CCE_St_Ind"	-	8	-	-	0	-	16	-	-	0
tsc_C_RNTI_Def	'1034'H	m'	0	-	-	-	0	1	-	-	-	0
2	4148	CCE_St_Ind'	8	-	-	-	8	8	-	-	-	8
		m"	-	0	-	-	1	-	0	-	-	1
		CCE_St_Ind"	-	0	-	-	16	-	8	-	-	16
tsc_C_RNTI_Def	'1111'H	m'	0	-	-	-	0	0	-	-	-	0
3	4369	CCE_St_Ind'	16	-	-	-	16	16	-	-	-	16
		m"	-	0	-	-	1	-	0	-	-	1
		CCE_St_Ind"	-	16	-	-	0	-	16	-	-	0

Table 7.1.1.2-3: CCE Start indices (m' & m") to be used for default C-RNTI (15 MHz)

C-RNTI	Value		SF0	SF1	SF2	SF3	SF4	SF5	SF6	SF7	SF8	SF9
		Max_CCE	41	37	-	-	37	41	37	-	-	37
tsc_C_RNTI_Def	'1001'H	m'	0	-	-	-	1	0	-	-	-	0
	4097	CCE_St_Ind'	8	-	-	-	8	8	-	-	-	8
		m"	-	0	-	-	0	-	0	-	-	1
		CCE_St_Ind"	-	8	-	-	0	-	0	-	-	16
tsc_C_RNTI_Def	'1034'H	m'	0	-	-	-	0	1	-	-	-	1
2	4148	CCE_St_Ind'	8	-	-	-	24	8	-	-	-	8
		m"	-	0	-	-	1	-	0	-	-	0
		CCE_St_Ind"	-	0	-	-	0	-	16	-	-	0
tsc_C_RNTI_Def	'1111'H	m'	0	-	-	-	0	1	-	-	-	1
3	4369	CCE_St_Ind'	24	-	-	-	24	8	-	-	-	8
		m"	-	0	-	-	1	-	0	-	-	0
		CCE_St_Ind"	-	8	-	-	0	-	24	-	-	0

Table 7.1.1.2-4: CCE Start indices (m' & m") to be used for default C-RNTI (20 MHz)

C-RNTI	Value		SF0	SF1	SF2	SF3	SF4	SF5	SF6	SF7	SF8	SF9
_		Max_CCE	55	50	-	-	50	55	50	-	-	50
tsc_C_RNTI_Def	'1001'H	m'	1	-	-	-	0	0		-	-	0
	4097	CCE_St_Ind'	8	-	-	-	16	24		-	-	24
		m"	-	0	-	-	1		0	-	-	1
		CCE_St_Ind"	-	8	-	-	24		16	-	-	32
tsc_C_RNTI_Def	'1034'H	m'	0	-	-	-	0	1	-	-	-	0
2	4148	CCE_St_Ind'	32	-	-	-	8	8	-	-	-	32
		m"	-	0	-	-	1	-	0	-	-	1
		CCE_St_Ind"	-	0	-	-	16	-	32	-	-	40
tsc_C_RNTI_Def	'1111'H	m'	0	-	-	-	0	0	-	-	-	0
3	4369	CCE_St_Ind'	16	-	-	-	40	40	-	-	-	16
		m"	-	0	-	-	1	-	0	-	-	1
		CCE_St_Ind"	-	40	-	-	0	-	40	-	-	24
tsc_C_RNTI_Def	'1FF1'H	m'	0	-	-	-	0	0	-	-	-	1
4	8177	CCE_St_Ind'	16	-	-	-	40	24	-	-	-	8
		m"	-	0	-	-	1	-	0	-	-	0
		CCE_St_Ind"	-	32	-	-	0	-	8	-	-	0
tsc_C_RNTI_Def	'04D2'H	m'	0	-	-	-	0	0	-	-	-	0
5	1234	CCE_St_Ind'	8	-	-	-	40	16	-	-	-	40
		m"	-	0	-	-	1	-	0	-	-	1
		CCE_St_Ind"	-	16	-	-	0	-	8	-	-	0
tsc_C_RNTI_Def	'0929'H	m'	0	-	-	-	0	0	-	-	-	0
6	2345	CCE_St_Ind'	32	-	-	-	24	24	-	-	-	16
		m"	-	0	-	-	1	-	0	-	-	1
		CCE_St_Ind"	-	24	-	-	32	-	24	-	-	24
tsc_C_RNTI_Def	'0D80'H	m'	1	-	-	-	0	0	-	-	-	1
7	3456	CCE_St_Ind'	8	-	-	-	8	40	-	-	-	8
		m"	-	0	-	-	1	-	0	-	-	0
	ļ	CCE_St_Ind"	-	32	-	-	16	-	40	-	-	0
tsc_C_RNTI_Def	'11D7'H	m'	0	-	-	-	0	1	-	-	-	0
8	4567	CCE_St_Ind'	16	-	-	-	40	8	-	-	-	32
		m"	-	0	-	-	1	-	0	-	-	1
		CCE_St_Ind"	-	32	-	-	0	-	8	-	-	40
tsc_C_RNTI_Def	'162E'H	m'	0	-	-	-	0	0	-	-	-	0
9	5678	CCE_St_Ind'	32	-	-	-	16	16	-	-	-	16
		m"	-	0	-	-	1	-	0	-	-	1
		CCE_St_Ind"	-	40	-	-	24	-	16	-	-	24
tsc_C_RNTI_Def	'1A85'H	m'	1	-	-	-	1	0	-	-	-	1
10	6789	CCE_St_Ind'	8	-	-	-	8	24	-	-	-	8
		m"	-	0	-	-	0	-	0	-	-	0
		CCE_St_Ind"	-	0	-	-	0	-	32	-	-	0

## 7.1.1.2.1 TDD candidates selection in special subframes

In test cases (7.1.3.12/13) testing DL data transmission in special subframes following CCE tables will be used

Table 7.1.1.2.1-1: CCE Start indices (m' & m") to be used for various default C-RNTI (5 MHz)

C-RNTI	Value		SF0	SF1	SF2	SF3	SF4	SF5	SF6	SF7	SF8	SF9
		Max_CCE	21	12	-	-	20	21	12	-	-	20
tsc_C_RNTI_Def	'1001'H	m'	1	1	-	-	1	0	1	-	-	0
	4097	CCE_St_Ind'	8	0	-	-	8	8	0	-	-	8
		m"	-	0	-	-	0	-	0	-	-	1
		CCE_St_Ind"	-	0	-	-	0	-	0	-	-	0
tsc_C_RNTI_Def2	'1034'H 4148	m'	1	1	-	-	0	1	1	-	-	1
		CCE_St_Ind'	8	0	-	-	8	8	0	-	-	8
		m"	-	0	-	-	1	-	0	-	-	0
		CCE_St_Ind"	-	0	-	-	0	-	0	-	-	0

NOTE: Special subframes with Max CCE =12 and aggregation of 8 result in only 1 PDCCH. Hence either only UL grant or DL allocation is possible.

Table 7.1.1.2.1-2: CCE Start indices (m' & m") to be used for default C-RNTI (20 MHz)

C-RNTI	Value		SF0	SF1	SF2	SF3	SF4	SF5	SF6	SF7	SF8	SF9
		Max_CCE	55	50	-	-	50	55	50	-	-	50
tsc_C_RNTI_Def	'1001'H	m'	1	0	-	-	0	0	0	-	-	0
	4097	CCE_St_Ind'	8	8	-	-	16	24	16	-	-	24
		m"	-	1	-	-	1	-	1	-	-	1
		CCE_St_Ind"	-	16	-	-	24	-	24	-	-	32
tsc_C_RNTI_Def	'1034'H	m'	0	1	-	-	0	1	0	-	-	0
2	4148	CCE_St_Ind'	32	8	-	-	8	8	32	-	-	32
		m"	-	0	-	-	1	-	1	-	-	1
		CCE_St_Ind"	-	0	-	-	16	-	40	-	-	40

## 7.1.2 ePDCCH Candidate Selection

Total number of eREGs available in a subframe: Max\_eREG.

Total number of eCCEs available in a subframe: Max\_eCCE.

The value of numberPRB-Pairs=8 to be used in ePDCCH signalling test cases result in MAX\_eREG=128 as per TS 36.211 [35] clause 6.2.4A. As per TS 36.211 [35] clause 6.8A.1 results in MAX\_eCCE=32.

### 7.1.2.1 FDD candidates selection

The UE specific search space aggregation L=2 same as in clause 7.1.1.1 is used. For DL transmission for C-RNTI / SPS C-RNTI value of m=0 (m') in set config ID 0 shall be used. 'm' is defined in TS 36.213 [30], clause 9.1.4. For UL transmission for C-RNTI / SPS C-RNTI the lowest value of m=1 (m'') shall be used.

C-RNTI SF0 SF1 SF2 SF3 SF4 SF5 SF6 Value SF7 SF8 SF9 tsc\_C\_RNTI\_Def '1001'H m' n n n CCE\_St\_Ind m" CCE St Ind" tsc C RNTI Def2 '1034'H m CCE\_St\_Ind' m' CCE\_St\_Ind" 

Table 7.1.2.1-1: eCCE Start indices (m' & m") to be used for various C-RNTIs

NOTE: eCCE start indices are independent of bandwidth.

### 7.1.2.2 TDD candidates selection

The search space aggregation L=8 same as in clause 7.1.1.2 is used. For DL transmission for C-RNTI / SPS C-RNTI value of m=0 (m') in set config ID 0 shall be used. 'm' is defined in TS 36.213 [30], clause 9.1.4. For UL transmission for C-RNTI / SPS C-RNTI the lowest value of m=1(m") shall be used.

C-RNTI SF0 SF1 SF2 SF3 SF4 SF5 Value SF<sub>6</sub> SF7 SF8 SF9 Max\_CCE tsc\_C\_RNTI\_Def 1001'H m' CCE\_St\_Ind CCE\_St\_Ind" tsc\_C\_RNTI\_Def2 '1034'H CCE\_St\_Ind \_ -\_ CCE\_St\_Ind" 

Table 7.1.2.2-1: CCE Start indices (m' & m") to be used for various C-RNTIs

## 7.1.3 MPDCCH Candidate Selection

The value of numberPRB-Pairs=2+4 (numberPRB-Pairs-v1310= n6) is to be used for MPDCCH in signalling test cases. The DCI format 6-2 used for P-RNTI will be sent in Type1-common search space. The DCI format 6-1A and 6-1B scrambled with RA-RNTI will be sent in Type2-common search space. The DCI format 6-1A and 1B scrambled by C-RNTI and DCI format 6-0A and 6-0B can be sent either in Type0-common (CEModeA only) or UE Specific by C-RNTI search space. For simplicity and to be applicable for both CE Modes, they will always be sent on UE Specific by C-RNTI search space.

It is assumed that transmissions based on P-RNTI, C-RNTI and RA-RNTI are mutually exclusive in a one UE test environment. In a subframe any one of following will happen:

- 1 DCI for P-RNTI
- 1 DCI for RA-RNTI
- 1 or 2 DCI(s) for C-RNTI

For TDD with default 'specialSubframePatterns' = ssp6, as per 36.213[30] clause 9.1.5, UE is not required to monitor MPDCCH in special subframes for both CE Mode's A and B.

For Type1-common search space for P-RNTI, as per 36.213[30] clause 9.1.5 only one MPDCCH with Aggregation L' = 24 is defined. This requires all 6 PRB's to be used. For this eCCE's with 0 to 23 (i.e. all eCCE's) are used.

For Type2-common search space for RA-RNTI, Aggregation L' of 24 results in only one MPDCCH utilising all 6 PRB's. For this eCCE's with 0 to 23 (i.e. all eCCE's) are used.

For UE Specific by C-RNTI search space, if only one of DCI 6-1x and 6-0x is to be sent, then Aggregation L' of 24 results in only one MPDCCH utilising all 6 PRB's. For this eCCE's with 0 to 23 (i.e. all eCCE's) are used.

For UE Specific by C-RNTI search space, if both UL and DL DCI (6-1x and 6-0x) are to be sent then:

- For CE Mode B with R=r1, aggregation level L'=8 on 2 PRB's (the lowest 2 PRB's in Narrow band), resulting in only one MPDCCH utilising all 8 eCCE's with 0 to 7 are used. This is used for DCI 6-1x (36.213[30] table 9.1.5-2b).
- For CE Mode B with R=r1, aggregation level L'=16 on 4 PRB's (the highest 4 PRB's in Narrow band), resulting in only one MPDCCH utilising all 16 eCCE's with 0 to 15 are used. This is used for DCI 6-0x(36.213[30] table 9.1.5-2b).
- For CE Mode A with R=r1, level L'=8 on 4 PRB's (the highest 4 PRB's in Narrow band), resulting in two MPDCCH, MPDCCH 1 with CCE's 0-7are used for DCI 6- 1x and MPDCCH 2 with CCE's 8-15are used for DCI 6- 0x(36.213[30] table 9.1.5-2a).

MPDCCH is repeated based on semi-statically configured higher layer parameter mpdcch-NumRepetition and dynamically selected by network. Each value of mpdcch-NumRepetition = rmax maps into max 4 allowed values of repetitions R = r1, r2, r3, r4. UE is required to monitor all r1, r2, r3 & r4 as per 36.213[30] table 9.1.5-2a for CE Mode A and table 9.1.5-2b for CE mode B.

Following values shall be used for DCI subframe repetition number R based on rmax= mpdcch-NumRepetition default values:

- Type1-common search space for P-RNTI, mpdcch-NumRepetition-Paging-r13 =r16, R=r1=1 for both CE-Modes A & B
- Type2-common search space for RA-RNTI, mpdcch-NumRepetition-RA-r13 =r1, R=r1=1, resulting in no retransmissions is used for both CE-Modes A & B.
  - Type2-common search space for RA-RNTI, mpdcch-NumRepetition-RA-r13 =r4, R=r1=1, resulting in no retransmissions is used for both CE-Modes A & B.
  - Type2-common search space for RA-RNTI, mpdcch-NumRepetition-RA-r13 =r16, R=r1=2, resulting in 2 transmissions is used for both CE-Modes A & B.
  - Type2-common search space for RA-RNTI, mpdcch-NumRepetition-RA-r13 =r64, R=r1=2, resulting in 8 transmissions is used for both CE-Modes A & B.
- UE Specific by C-RNTI search space, mpdcch-NumRepetition-r13 =r16, R=r1=2 resulting in 2 transmissions.
  - UE Specific by C-RNTI search space, mpdcch-NumRepetition-r13 =r1, R=r1=1 resulting in 1 transmission.

## 7.1.4 LAA Considerations

In a LAA cell, the UE-Specific Search Space selection, as defined in above clauses for TDD, is applicable. As a UE cannot camp on a LAA cell, as there is no transmission of System Info, hence the CCE's dedicated for SI-RNTI will be available for allocation. In a LAA Scell, the PDCCH scrambled with CC-RNTI PDCCH candidate at aggregation level L=8 with the CCEs corresponding to the PDCCH candidate given by CCEs numbered 0,1,2,3,4,5,6,7 shall be used, as per TS 36.213[30] clause 13A.

# 7.2 Uplink Grant

The Network/SS informs the UE if it is allowed to make Uplink Data transmission by transmitting 'DCI format 0' on PDCCH. The UE shall transmit (4 TTI later for FDD or variable for TDD) a Transport block of exactly the same size as specified in DCI format 0. The UE has no control of its own on TB size, and has to merely follow the network, even if that means lots of MAC padding or resource starving.

The UE has the following means to communicate if it has UL data ready for transmission and subsequently the estimate of quantity of data to be transmitted.

RACH procedure: UE in idle mode, handed over to a new cell or connected mode but PUCCH is unsynchronized (sometimes referred to as PUCCH is not configured) will trigger RACH procedure on data ready for transmission in UL.

Scheduling Request: UE in connected mode, no grant configured, PUCCH is synchronized and has data ready for transmission in UL, will transmit a scheduling request on PUCCH.

Buffer Status Reports: UE in connected mode, PUCCH synchronized, has a configured grant for current TTI, but grant is not sufficient to transmit all the data will include MAC control element BSR in the UL MAC PDU.

RACH and SR indicate on data availability and BSR provides an estimate of data available for transmission.

CQI/PMI/RI feedback from the UE which indicates the channel conditions and recommended number of layers.

Hence to determine the exact need of the grant requirement of the UE a network/SS needs to act on all four of the above. This eventually complicates the SS implementation and hence the grant allocation procedure is simplified such that SS needs only to react on reception of SR and grant allocation configured from the TTCN.

The SS disables aperiodic CQI/PMI/RI feedback from the UE by setting the 'CQI request field' to 0 in DCI format 0/RAR grant.

When request for periodic CQI/PMI/RI feedback is requested due to TTCN configuration, the SS does not react on periodic CQI/PMI/RI feedback received and still allocates grants as configured from TTCN.

The SS, if configured for maintaining PUCCH synchronization at UE, shall periodically transmit automatically MAC PDUs containing the MAC control element 'Timing Advance'. The period as configured by the TTCN is set to 80 % of the 'Time Alignment Timer' default value (750 ms) configured at UE.

Additionally the SS can be configured to automatically transmit a 'configured' UL grant at every reception of a Scheduling Request. This grant should be selected under the following restrictions:

- All UE categories can handle this i.e. (for UE Cat 1 and above TBS <= 5160, for UE Cat 0/M1 TBS <= 1000).
- It is sufficiently large that most of uplink signalling messages can be transmitted. In case the grant is not sufficient to fit the whole UL data, the UE will have to wait for the expiry of RETX\_BSR\_TIMER and retransmit a SR. And hence the procedure is repeated.

The following 5 types of grant allocation configurations are possible. Grant allocation Types 1 to 3 are applicable, when the UE is in connected state. Grant allocation Type 4 is applicable when UE is establishing /re-establishing the RRC Connection, or during handover or in connected state but PUCCH is not synchronised. Grant allocation type 5 is applicable when the UE is in connected state and is used for lower category UEs when the UL grants greater than Max TBS supported by the UE is needed.

### Grant Allocation Type 1:

- SS is configured to maintain PUCCH Synch.
- SS is configured to send an automatically 'configured Grant' (in terms of  $I_{MCS}$  and  $N_{PRB}$ ) to the UE on every reception of a Scheduling Request, within 10 subframes. The default configured grant is  $I_{MCS} = 9$  and  $N_{PRB} = 25$  for test cases without IMS signalling within the test body and  $I_{MCS} = 20$  and  $N_{PRB} = 25$  for test cases with IMS signalling within the test body, unless explicitly specified in test cases.
- By default this type of grant allocation is applied. The majority of Idle mode, RRC and NAS test cases, the preambles of all tests and the postambles of those tests for which UE is still PUCCH synchronised at the end of test body. A few Layer 2 tests also use this type of grant.

### Grant Allocation Type 2:

- Configure SS to maintain PUCCH Synch.
- Configure SS to periodically transmit a grant ( $I_{MCS}$  and  $N_{PRB}$ ). Number of grants (1 or more) and period (in ms) configured by TTCN.
- The first grant transmitted is as specified in the explicit timing information. If timing information is "now" the SS selects the first suitable subframe for UL transmission.

- The grant allocation period for TDD shall be assigned without conflict with the allowed UL subframes in the TDD subframe configurations. As example of allocation period, the TDD UL Grant allocation can be assigned as in multiples of 5 ms.
- This type of grant allocation is applicable to the majority of RLC, PDCP and a few MAC test cases.
- No additional grant is allocated on reception of any SRs.

### Grant Allocation Type 3:

- SS may or may not be configured to maintain PUCCH Synch.
- Configure SS to transmit a one time grant ( $I_{MCS}$  and  $N_{PRB}$ ) in the time requested by TTCN. The one time transmission is achieved by setting Number of grants=1 and period =Only once
- This type of grant allocation is suitable for MAC and DRB tests when UE is in UL Synchronised state

### Grant Allocation Type 4 (RACH configuration):

- In addition to the 3 types of UL grant allocations, a fourth type of grant allocation during the RACH procedure is also possible, where the SS behaves as per the RACH procedure configured and allocates the configured grant during the RACH procedure. This UL Grant type is used in the configuration for the preamble in many situations, basically in MAC test cases. This type of grant is further used when UE is establishing/re-establishing the RRC connection or during handover, or when the UE is not PUCCH synchronised;

### Grant Allocation Type 5:

- SS is configured to maintain PUCCH Synch.
- Configure SS to periodically transmit a grant ( $I_{MCS}$  and  $N_{PRB}$ ) on reception of SR. Number of grants (1 or more) and period (in ms) configured by TTCN. The first grant is sent within 10 subframes of SR. Reception of SR starts/restarts periodic grant transmission. The default configured grant is  $I_{MCS} = 12$  and  $N_{PRB} = 25$  for UE Cat 1/1bis and  $I_{MCS} = 14$  and  $N_{PRB} = 4$  for UE Cat 0/M1 (CE Mode A), unless explicitly specified in test cases.
- This type of grant allocation is suitable when the UE category is lower than 2. The majority of Idle mode, RRC and NAS test cases, the preambles of all tests and the postambles of those tests which UE is still PUCCH synchronised at the end of the test body. A few Layer 2 tests also use this type of grant.

All the UL grant allocation methods define grant allocation in terms of  $I_{MCS}$  and  $N_{PRB}$  to be used. The SS shall allocate RBs corresponding to PRB indices  $0..(N_{PRB}-1)$ .

# 7.2.1 Exception TC list

This clause contains the exception test case list where the explicit uplink grant types other than UL grant type 1 are specified.

Table 7.2.1-1: Exception test case list with explicit uplink grant types other than UL grant type 1

Group	Test Case	Uplink Grant Type 2	Uplink Grant Type 3
RLC	7.2.2.6	X	
	7.2.2.7	X	
	7.2.3.1		X
	7.2.3.2	X	
	7.2.3.4		X
	7.2.3.5		X
	7.2.3.6	X	
	7.2.3.7	X	
	7.2.3.9	X X X	
	7.2.3.10	X	X
	7.2.3.13		X
	7.2.3.15	X	
	7.2.3.17	X	
	7.2.3.18		X
	7.2.3.21		X
MAC	7.1.4.1	X	
	7.1.4.2		X
	7.1.4.3	X	
	7.1.4.4		X
	7.1.4.7		X
	7.1.4.8	X	X
	7.1.4.10		X
	7.1.4.11		X
	7.1.4.14		X
	7.1.4.15	X	
	7.1.4.16	X	
	7.1.5.1		
	7.1.5.2	X X X	
	7.1.5.3	X	
	7.1.5.4	X	
	7.1.5.5	X	
	7.1.6.1		X
PDCP	7.3.5.4		X
RRC	8.2.1.5	X	
NAS	9.2.1.1.24		X
DRB	12.1.1		X X
	12.1.2		Х

## 7.3 Downlink Resource Allocation

The DL resource allocation is an SS emulation function. In order to ensure similar DL behaviours (within defined tolerances) on the different SS platforms in the timing stringent requirements, all downlink resource allocation schemes specified in the present clause shall be supported by the SS.

When the DL data is to be sent with a specific scheduling requirement, for instance, in a TTI in advance rather than "now", the TTCN shall ensure that the data is scheduled at least 100 ms in advance. The 100 ms time in general covers all time delays, from the time DL data is sent by the TTCN at the EUTRA PTC to the completion of the transmission at the SS (TTCN delays, codec delays, adaptor delays and SS processing delays at various protocol Layers). In the case of more than one NAS PDU is piggy-backed in a scheduled RRC PDU, 20ms shall be added per additional NAS PDU: 100ms + ((NoOfNASPDUs - 1) \* 20ms; this calculation is based on the assumption that there are not more than 7 piggy-backed NAS messages; this is valid for LTE.

NOTE: The DL data means DL signalling and/or data in the present clause.

## 7.3.1 PDCCH DCI default formats

Two types of DCI combinations are identified as default formats for the signalling and protocol test.

### DCI combination 1 uses:

- DCI format 1A, resource allocation type 2 localised, for all DL scheduling types.

### DCI combination 2 uses:

- DCI format 1C, resource allocation type 2 distributed, for scheduling of PCCH/BCCH/RAR; and
- DCI format 1 resource allocation type 0, for UE dedicated scheduling.

## 7.3.1.1 Default DCI Format to be used in test cases configuring MIMO

Transmission mode 3 will be used in MIMO test cases configuring 2 Transmit antenna SS environment. As per 36.213 Table 7.1-5, in Transmission mode 3, UE is expected to decode only DCI formats 2A and 1A. Similarly for Transmission mode 4, UE is expected to decode only DCI formats 2 and 1A. Hence for all test cases configuring 2TX (2 antenna ports) at SS, DCI combination 1 is the default DCI combination to be applied. This allows DCI format 1A to be used as default DL scheduling scheme for test sequences not explicitly specified to use DCI formats 2A or 2(i.e. preamble, postamble etc.)

# 7.3.2 Radio parameters configured

The SS shall support DL QPSK, 16QAM and 64QAM modulation schemes. The configured radio parameters, including DCI format, resource allocation types, maximum allowed modulation scheme, first virtual / physical resource block to be used, maximum available resource blocks and redundancy version, are provided to the SS.

In the normal signalling test condition, DL RLC and HARQ retransmissions are rare. The redundancy version is provided to allow the occasional HARQ retransmissions. For those MAC, RLC tests contained in table 7.3.2-1 where timing requirements are involved the DL or UL HARQ retransmissions are not tolerable. Table 7.3.2-2 lists the RLC tests where timing requirements are involved, only one DL or UL HARQ retransmission per transport block is tolerable. Unless otherwise specified, if HARQ retransmissions occur in the test cases contained in table 7.3.2-1 or more than one HARQ retransmission occurs in the test cases of table 7.3.2-2, the test cases will be terminated with verdict inconclusive.

NOTE: If the test is expecting the reporting of UL ACK/NACK for the DL MAC PDUs, or is configuring the PHICH in a certain mode, HARQ retransmissions other than those that are already specified in the prose will have an impact on the test sequence. If test cases perform scheduling of data transmissions and/or receptions, or the testing timers in the test cases are less than 900 ms (i.e. the tolerance for 90 ms), HARQ retransmissions will make it difficult to continue testing.

Table 7.3.2-1: TC list intolerable of HARQ retransmissions

Test case	Comment
	MAC
7.1.3.1, 7.1.3.2, 7.1.3.4, 7.1.3.5, 7.1.3.6, 7.1.3.9, 7.1.6.1, 7.1.6.2	HARQ feedback reporting enabled or DL CRC errors introduced; DL HARQ un specified (re)transmissions will result in 'Fail' in test body, UL HARQ retransmissions are allowed;
7.1.4.8	Strict relationship between grant and UL data
7.1.4.3	Up to 104 PDUs to be sent in DL every TTI;
7.1.4.2, 7.1.4.11, 7.1.4.12, 7.1.4.14, 7.1.5.4	HARQ feedback transmission specified or PHICH errors introduced
7.1.4.15, 7.1.4.16	Periodic UL grants
	RLC
7.2.2.6, 7.2.2.7, 7.2.2.8, 7.2.2.10, 7.2.3.1, 7.2.3.2, 7.2.3.4, 7.2.3.5, 7.2.3.10, 7.2.3.13, 7.2.3.14, 7.2.3.15, 7.2.3.18	Tolerating HARQ retransmissions is not feasible due to rigid timing and scheduling conditions. Testing timer < 900 ms

Table 7.3.2-2: TC list intolerable of more than one HARQ retransmission per transport block

Test case	Comment
RL	C
7.2.3.6, 7.2.3.7, 7.2.3.8, 7.2.3.9, 7.2.3.17	Tolerating more than one HARQ retransmission is not feasible due to rigid timing and scheduling conditions. Testing timer < 900 ms

# 7.3.2.1 HARQ Retransmission when MIMO is configured

For test cases configuring MIMO, if in a TTI more than one transport blocks are scheduled (DCI format 2/2A/2B), the HARQ retransmission is handled independently for each transport block by SS. In case UE ACKs one Transport block and NACKs the other and there is no fresh data scheduled for transmission, SS only schedules the NACKed transport block for retransmission, using same  $I_{mcs}$  as used in initial transmission, mapped to codeword 0. Acked Transport block (and hence codeword 1) is disabled by setting corresponding  $I_{MCS} = 0$  and  $rv_{idx} = 1$ . Resource allocation (Nprb) used in retransmission is same as in initial transmission.

It is assumed that retransmission and fresh data scheduled in one TTI will not happen.

# 7.3.3 General DL scheduling scheme

The rules in the present clause, unless particularly specified, are applied to both default DCI combinations.

The bandwidth of 5/10/15/20 MHz makes 25/50/75/100 available physical resource blocks respectively. The 25/50/75/100 resource blocks are divided into three distinct sets. Exact set sizes and the elements contained in the individual sets depend upon the DCI combination to be applied.

- The first set is reserved for BCCH mapped to DL-SCH (SI-RNTI).
- The second set is reserved for PCCH mapped to DL-SCH (P-RNTI).
- The third set is used for one of mutually exclusive transmissions of:
  - 'Random Access Response' mapped to DL-SCH (RA-RNTI); or
  - UE-dedicated scheduling mapped to DL-SCH (C-RNTI/ SPS C-RNTI/ Temp C-RNTI).

For each subframe for which data of one or more types is scheduled, the SS shall select a Transport Block Size (TBS), independently for each type of data scheduled, such that:

- All the scheduled data is transmitted respecting the timing information. More details on the timing information can be found in clause 7.8.
- Not more than MaxRbCnt resource blocks are used, for DCI format 1C, N<sub>PRB</sub> = MaxRbCnt.
- Minimum MAC Padding is performed.
- If all scheduled Data cannot be transmitted in the indicated subframe, for example due to TDD and half duplex configuration, it shall be transmitted in the next available subframe.

## 7.3.3.1 Additional rules for BCCH scheduling scheme

This scheme is applicable for Data transmission on logical channel BCCH mapped to DL-SCH, PDCCH scrambled by SI-RNTI. For both DCI combinations 4 physical resource blocks are reserved for BCCH transmission. The maximum modulation scheme is restricted to QPSK.

Following additional rules are applied for TBS selection:

- The Max TBS, the maximum TBS allowed for the scheduling scheme, is restricted to 600. (nearest value achievable for  $I_{TBS} = 9$  and  $N_{PRB} = 4$ , as per table 7.1.7.2.1-1 of TS 36.213 [30]).

- If the scheduled Data cannot fit into a TBS smaller or equal to Max TBS, SS generates an error (it's a TTCN error). TTCN should gracefully exit the test case as a fatal error, assigning inconclusive verdict.
- Rules in clause 7.3.3.1.1 for DCI combination 1 and in clause 7.3.3.1.2 for DCI combination 2 shall be applied.

### 7.3.3.1.1 BCCH with DCI combination 1

TS 36.213 [30], table 7.1.7.2.1-1, rows with  $I_{TBS}$  =0..26 and columns with  $N_{PRB}$  =2 (corresponding to TPC LSB =0) and  $N_{PRB}$  =3 (corresponding to TPC LSB =1), TBS <=Max TBS are applicable.

Distinct TBSs and all (TPC LSB,  $I_{TBS}$ ) combinations for each distinct TBS are listed in the sheet.

If a TBS can have two (TPC LSB,  $I_{TBS}$ ) combinations, the combination with TPC LSB =0 is selected.

RIV indicates 4 PRBs with index 0..3 allocated.

### 7.3.3.1.2 BCCH with DCI combination 2

TS 36.213 [30], table 7.1.7.2.3-1,  $I_{TBS} = 0..17$  with TBS  $\leq$ Max TBS are applicable.

RIV indicates 4 virtual RBs with index 0..3 allocated. These virtual RBs correspond to the physical RBs

- with index 0, 6, 12, 18 in even slots and 12, 18, 0, 6 in odd slots for 5 MHz bandwidth;
- with index 0, 12, 27, 39 in even slots and 27, 39, 0, 12 in odd slots for 10 MHz bandwidth;
- with index 0, 16, 48, 64 in even slots and 48, 64, 0, 16 in odd slots for 15 MHz bandwidth;
- with index 0, 24, 48, 72 in even slots and 48, 72, 0, 24 in odd slots for 20 MHz bandwidth.

## 7.3.3.2 Additional rules for PCCH specific scheduling scheme

This scheme is applicable for Data transmission on logical channel PCCH mapped to DL-SCH, PDCCH scrambled by P-RNTI. For DCI combination 1, one physical resource block is reserved. For DCI combination 2, two physical resource blocks are reserved for 5 MHz bandwidth, and four physical resource blocks are reserved for 10 MHz, 15 MHz or 20 MHz bandwidth. The maximum modulation scheme is restricted to QPSK.

Following additional rules are applied for TBS selection:

- If the scheduled Data cannot fit into Max TBS, SS generates an error (it's a TTCN error). TTCN should gracefully exit the test case as a fatal error, assigning inconclusive verdict.
- Rules in clause 7.3.3.2.1 for DCI combination 1 and clause 7.3.3.2.2 for DCI combination 2 shall be applied.

### 7.3.3.2.1 PCCH with DCI combination 1

TS 36.213 [30], table 7.1.7.2.1-1, rows with  $I_{TBS}$  =0..26 and columns with  $N_{PRB}$  =2 (corresponding to TPC LSB =0) and  $N_{PRB}$  =3 (corresponding to TPC LSB =1) TBS <=Max TBS are applicable.

The Max TBS is restricted to 120 (nearest value achievable for  $I_{TBS} = 9$  and  $N_{PRB} = 1$ , as per table 7.1.7.2.1-1 of TS 36.213 [30]).

Distinct TBSs and all (TPC LSB,  $I_{TBS}$ ) combinations for each distinct TBS are listed in the sheet.

If a TBS can have two (TPC LSB,  $I_{TBS}$ ) combinations, the combination with TPC LSB =0 is selected.

RIV indicates 1 PRBs with index 4 allocated.

### 7.3.3.2.2 PCCH with DCI combination 2

TS 36.213 [30], table 7.1.7.2.3-1,  $I_{TBS}$  =0..11 for 5 MHz/  $I_{TBS}$  =0..17 for 10, 15 or 20 MHz with TBS  $\leq$  Max TBS are applicable.

The Max TBS is restricted to

```
296 bits (nearest value achievable for I_{TBS} = 9 and N_{PRB} = 2) for 5 MHz bandwidth,
```

600 bits (nearest value achievable for  $I_{TBS} = 9$  and  $N_{PRB} = 4$ ) for 10, 15 or 20 MHz bandwidth.

RIV indicates either two virtual RBs with index 4 and 5 allocated, or four virtual RBs with index 4 to 7 allocated. These virtual RBs correspond to physical RBs:

```
with index 1 and 7 in even slots and 13 and 19 in odd slots for 5 MHz bandwidth;
```

with index 1, 13, 28, 40 in even slots and 28, 40, 1, 13in odd slots for 10 MHz bandwidth;

with index 1, 17, 49, 65 in even slots and 49, 65, 1, 17 in odd slots for 15 MHz bandwidth;

with index 1, 25, 49, 73 in even slots and 49, 73, 1, 25 in odd slots for 20 MHz bandwidth.

## 7.3.3.3 Additional rules for RAR specific scheduling scheme

This scheme is applicable for transmission of Random Access Response mapped to DL-SCH, PDCCH scrambled by RA-RNTI. For both DCI combinations four physical resource blocks are reserved. The maximum modulation scheme is restricted to QPSK.

Following additional rules are applied for TBS selection:

- The Max TBS is restricted to 600 bits (nearest value achievable for  $I_{TBS} = 9$  and  $N_{PRB} = 4$ , as per table 7.1.7.2.1-1 of TS 36.213 [30]).
- If the scheduled Data cannot fit into Max TBS, SS generates an error (it's a TTCN error). TTCN should gracefully exit the test case as a fatal error, assigning inconclusive verdict.
- Rules in clause 7.3.3.3.1 for DCI combination 1 and clause 7.3.3.3.2 for DCI combination 2 shall be applied.

### 7.3.3.3.1 RAR with DCI combination 1

TS 36.213 [30], table 7.1.7.2.1-1, rows with  $I_{TBS} = 0..26$  and columns with  $N_{PRB} = 2$  (corresponding to TPC LSB = 0) and 3 (corresponding to TPC LSB = 1) TBS  $\leq$  Max TBS are applicable

Distinct TBSs and all (TPC LSB,  $I_{TBS}$ ) combinations for each distinct TBS are listed in the sheet.

If a TBS can have two (TPC LSB, I<sub>TBS</sub>) combinations, the combination with TPC LSB = 0 is selected.

RIV indicates 4 PRBs with index 5..8 allocated.

### 7.3.3.3.2 RAR with DCI combination 2

TS 36.213 [30], table 7.1.7.2.3-1,  $I_{TBS} = 0..17$  with TBS <= Max TBS are applicable.

RIV indicates 4 virtual RBs are allocated. These corresponds to physical RB

with index 13, 19, 2, 8 in even slots and 1, 7, 14, 20 in odd slots for 5 MHz bandwidth;

with index 2, 14, 29, 41 in even slots and 29, 41, 2, 14 in odd slots for 10 MHz bandwidth;

with index 2, 18, 50, 66 in even slots and 50, 66, 2, 18 in odd slots for 15 MHz bandwidth;

with index 2, 26, 50, 74 in even slots and 50, 74, 2, 26 in odd slots for 20 MHz bandwidth.

# 7.3.3.4 Additional rules for UE-dedicated scheduling scheme in normal mode

The UE-dedicated DL scheduling can work in the normal mode or in the explicit mode. The two resource allocation schemes shall be reconfigurable from each other when the UE and SS are not sending and receiving data, for instance, at end of the test preamble and before the beginning of the test body.

The present clause is specified for the use of the normal mode. The explicit mode is referred to clause 7.3.3.6.

The scheme specified in the present clause is applicable for transmission of data dedicated to a UE in a DL subframe, mapped to DL-SCH, PDCCH scrambled by C-RNTI/ SPS C-RNTI/ Temp C-RNTI when spatial multiplexing MIMO mode is not configured. The maximum modulation scheme is restricted to 64QAM. For the DCI combination 1, 20 physical resource blocks (5 to 24), and for the DCI combination 2, 17 physical resource blocks are reserved. In the case when three intra frequency cells are applied to the test in the DCI combination 1, for the purpose of interference reduction, only 9 PRBs (16 to 24) are reserved.

In TDD normal TBS selection mode, no data is transmitted in DwPTS of the special subframe. For FDD, data can be transmitted in any subframe, except for half-duplex Type B UEs for which scheduling restrictions are specified in clause 7.26. In addition for BL/CE UEs, only valid subframes, according to *fdd-DownlinkOrTddSubframeBitmapBR* (when configured in the SS), shall be considered as suitable.

The following additional rules are applied for TBS selection:

- Multiple ASPs can also carry same explicit timing information; indicating different ASP payloads, eventually needs to be transmitted in 1 TTI.
- For UE Category  $\neq 0$  the Max TBS is restricted to 10296 bits (Max supported by UE category type 1).
- For UE Category = 0 and M1, the Max TBS is restricted to 1000 bits. Hence in all TBS sheets only TB combinations with TBSize ≤ 1000 are used.

For 5 MHz bandwidth and the DCI combination 1 with 20 PRBs or DCI combination 2, the TBS 8248, 8760, and 9528 are blocked as they result in coding rates higher than 0.93.

For 5 MHz bandwidth and special DCI combination 1 with 9 PRBs, the TBS 2216, 5992 and 6712 are blocked as they result in coding rates higher than 0.93.

For 10 MHz, 15 MHz and 20 MHz bandwidths none of TBSs are blocked due to coding rates higher than 0.93.

TBS 280 is blocked for all bandwidths as it can be achieved by only Nprb =1 and Itbs=15, requiring 64 QAM modulation scheme. This TBS would normally be used for "RACH procedure MSG4+RRCconnectionSetup".

The blocked TBS are considered to be not available for selection.

- Data pending for transmission in a given sub-frame consists of (listed in transmission priority order):
  - MAC Control Elements that the SS needs to send.
  - AMD STATUS PDU(s) that the SS needs to send.
  - Data not sent in previous subframe(s).
  - Fresh Data scheduled for transmission in this subframe for all logical channels.
- Distinct TBSs and all  $(N_{PRB}, I_{TBS})$  combinations for each distinct TBS are listed in the sheet.
- If a TBS size can be achieved with more than one combination of  $I_{MCS}(I_{TBS})$  and  $N_{PRB}$ :
  - Select combination with lowest delta between  $N_{PRB}$  and  $I_{MCS}$ .
  - If still more than one combination remain, select combination with highest  $N_{PRB}$ .
- Not more than one RLC Data PDU shall be placed in a MAC PDU per logical channel (i.e. minimize RLC segmentation).
- In a subframe, in case there is data pending for transmission from more than one logical channel, for each type of data pending for transmission as defined above, priority shall be given to the logical channel with the lowest logical channel priority value. In case of more than one logical channel with the same logical channel priority value, these logical channels should be served equally. Data pending for transmission from more than one logical channel will rarely happen for the signalling and protocol test.
- Data not transmitted within a subframe is scheduled as pending for transmission in the next available subframe
  according to the priorities given above. Pending data for transmission will rarely happen for the signalling and
  protocol test.
- TBS selected in a context by various platforms shall be within an allowed deterministic tolerance of:

- 2 bytes for potential Timing Advance Command MAC Control Element (1 byte data + 1 byte MAC sub header).
- 4 bytes each for AMD STATUS PDU (2 bytes data + 2 bytes MAC subheader).
- Therefore in the worst case the SS may add up to (2 + 4 x N<sub>AMRB</sub>) bytes to the data scheduled for transmission in a certain subframe, where N<sub>AMRB</sub> is the number of AM radio bearers (SRB or DRB) actively sending DL data in the test, in any subframe.
- For DCI combination 1 RIV is calculated based on physical resource blocks corresponding to  $N_{PRB}$  of the selected TBS and ( $N_{PRB}$ ,  $I_{TBS}$ ) combination. The physical resource blocks that can be allocated are the first  $N_{PRB}$  resources of index range
  - 5..24 for 5 MHz bandwidth,
  - 28..49 for 10 MHz bandwidth.
  - 9..30 for 15 & 20 MHz bandwidth.
- For DCI combination 2, RBG assignment is calculated based on physical resource blocks corresponding to *N*<sub>PRB</sub> of the selected TBS and (*N*<sub>PRB</sub>, *I*<sub>TBS</sub>) combination. The size of RBG is 2 for 5 MHz, 3 for 10 MHz and 4 for 15 & 20 MHz. The available physical resource blocks for allocation are:
  - For 5 MHz bandwidth, RBG1(2,3), RBG2(4,5), RBG4(8,9), RBG5(10,11), RBG7(14,15), RBG8(16,17), RBG10(20,21), RBG11(22,23) and RBG12(24). If  $N_{PRB}$  is even, the first  $N_{PRB}$  /2 available RBGs are allocated. If  $N_{PRB}$  is odd, then first ( $N_{PRB}$  -1)/2 RBGs and RBG 12 are allocated.
  - For 10 MHz bandwidth, RBG1(3,4,5), RBG2(6,7,8), RBG3(9,10,11), RBG5(15,16,17), RBG6(18,19,20), RBG10(30,31,32), RBG11(33,34,35), RBG12(36,37,38) and RBG16(48,49). If N<sub>PRB</sub> mod 3 is 0, the first N<sub>PRB</sub> /3 RBGs are allocated. If N<sub>PRB</sub> mod 3 is 2, then first (N<sub>PRB</sub> -2)/3 available RBGs and RBG 16 are allocated.
  - For 15 MHz bandwidth, RBG1(4,5,6,7), RBG2(8,9,10,11), RBG3(12,13,14,15), RBG5(20,21,22,23), RBG6(24,25,26,27), RBG7(28,29,30,31), RBG11(44,45,46,47), RBG13(52,53,54,55), RBG14(56,57,58,59), RBG15(60,61,62,63), RBG17(68,69,70,71), RBG18(72.73.74). If *N*<sub>PRB</sub> mod 4 is 0, the first *N*<sub>PRB</sub> /4 RBGs are allocated. If *N*<sub>PRB</sub> mod 4 is 3, then first (*N*<sub>PRB</sub> -3)/4 available RBGs and RBG 18 are allocated.
  - For 20 MHz bandwidth, RBG1(4,5,6,7), RBG2(8,9,10,11), RBG3(12,13,14,15), RBG4(16,17,18,19), RBG5(20,21,22,23), RBG7(28,29,30,31), RBG8(32,33,34,35), RBG9(36,37,38,39), RBG10(40,41,42,43), RBG14(56,57,58,59), RBG15(60,61,62,63), RBG16(64,65,66,67), RBG17(68,69,70,71), RBG19(76.77.78.79) and RBG20(80,81,82,83). The first *N*<sub>PRB</sub> /4 RBGs are allocated.

## 7.3.3.5 DL Resource allocation bitmaps

## 7.3.3.5.1 DCI combination 1

Table 7.3.3.5.1-1: Physical resource allocation bitmap for DCI combination 1 (5 MHz) with 20 PRBs

$N_{PRB}$	0	1	2	3	4	5	6	7	8	9	10	11	12	13	14	15	16	17	18	19	20	21	22	23	24
BCCH																									
PCCH																									
RAR																									
UE-Dedicated																									

# Table 7.3.3.5.1-2: Physical resource allocation bitmap for DCI combination 1 (5 MHz) with 9 PRBs

NPRB	0	1	2	3	4	5	6	7	8	9	10	11	12	13	14	15	16	17	18	19	20	21	22	23	24
BCCH																									
PCCH																									
RAR																									
UE-Dedicated																									

# Table 7.3.3.5.1-3 (columns 0–34): Physical resource allocation bitmap for DCI combination 1 (10 MHz)

	0	1	2	3	4	5	6	7	8	922	2327	28	29	30	31	32	33	34
BCCH																		
PCCH										Not	Used for PBCH and other common							
RAR										Used	<b>ž</b> langia:							
UE-Specific																		

# Table 7.3.3.5.1-3 (columns 35–49): Physical resource allocation bitmap for DCI combination 1 (10 MHz)

NPRB	35	36	37	38	39	40	41	42	43	44	45	46	47	48	49
BCCH															
PCCH															
RAR															
UE-Specific															

# Table 7.3.3.5.1-3A (columns 0–20): Physical resource allocation bitmap for DCI combination 1 (15 MHz)

<b>N</b> PRB	0	1	2	3	4	5	6	7	8	9	10	11	12	13	14	15	16	17	18	19	20
BCCH																					
PCCH																					
RAR																					
UE-Specific																					

Table 7.3.3.5.1-3B (columns 21-74): Physical resource allocation bitmap for DCI combination 1 (15 MHz)

<b>N</b> PRB	21	22	23	24	25	26	27	28	29	30	3133	3441	4274
BCCH													
PCCH												Used for PBCH and	
RAR											Not Used	other common	Not Used
UE-Specific												signals	

Table 7.3.3.5.1-4 (columns 0–20): Physical resource allocation bitmap for DCI combination 1 (20 MHz)

N <sub>PRB</sub>	0	1	2	3	4	5	6	7	8	9	10	11	12	13	14	15	16	17	18	19	20
BCCH																					
PCCH RAR																					
RAR																					
UE-Specific																					

Table 7.3.3.5.1-5 (columns 21-99): Physical resource allocation bitmap for DCI combination 1 (20 MHz)

<b>N</b> PRB	21	22	23	24	25	26	27	28	29	30	3146	4752	5399
BCCH												Used for PBCH and	
PCCH											Not Used	other common	Not Used
RAR											Not Used		Not Osed
UE-Specific												elisangia .	

## 7.3.3.5.2 DCI combination 2

Table 7.3.3.5.2-1: Physical resource allocation bitmap for DCI combination 2 (5 MHz)

N <sub>PRB</sub>	0	1	2	3	4	5	6	7	8	9	10	11	12	13	14	15	16	17	18	19	20	21	22	23	24
BCCH-Even	0						1						2						3						
BCCH-Odd	2						3						0						1						
PCCH-Even		4						5																	
PCCH-Odd														4						5					
RAR-Even			8						9					6						7					
RAR-Odd		6						7							8						9				
UE-Dedicated																									

Table 7.3.3.5.2-2 (columns 0-20): Physical resource allocation bitmap for DCI combination 2 (10 MHz)

$N_{PRB}$	0	1	2	3	4	5	6	7	8	9	10	11	12	13	14	15	16	17	18	19	20
BCCH-Even	0												1								
BCCH-Odd	2												3								
PCCH-Even		4												5							
PCCH-Odd		6												7							
RAR-Even			8												9						
RAR-Odd			10												11						
UE-Specific	Х	Х											Х	Х							
RBGs		0			1			2			3			4			5			6	

Table 7.3.3.5.2-2 (columns 21-41): Physical resource allocation bitmap for DCI combination 2 (10 MHz)

<b>N</b> PRB	21	22	23	24	25	26	27	28	29	30	31	32	33	34	35	36	37	38	39	40	41
BCCH-Even							2												3		
BCCH-Odd							0												1		
PCCH-Even								6												7	
PCCH-Odd								4												5	
RAR-Even									10												11
RAR-Odd									8												9
UE-Specific		X	×	X	×	X	×	Х											Х	Х	
RBGs		7			8			9			10			11			12			13	

Table 7.3.3.5.2-2 (columns 42-49): Physical resource allocation bitmap for DCI combination 2 (10 MHz)

NPRB	42	43	44	45	46	47	48	49
BCCH-Even								
BCCH-Odd								
PCCH-Even						lot I	Jsed	ı
PCCH-Odd					1	NOI C	JS60	
RAR-Even								
RAR-Odd								
UE-Specific								
RBG's		14			15		1	6

Table 7.3.3.5.2-2a (columns 0-19): Physical resource allocation bitmap for DCI combination 2 (15 MHz)

nprb	0	1	2	3	4	5	6	7	8	9	10	11	12	13	14	15	16	17	18	19
BCCH-																				
Even	0																1			
BCCH-Odd	2																3			
PCCH-																				
Even		4																5		
PCCH-Odd		6																7		
RAR-Even			8																9	
RAR-Odd			10																11	
UE-Specific	Х	Х															Х	Х		
RBG's				0		•	•	1		·	•	2				3				4

Table 7.3.3.5.2-2a (columns 20-39): Physical resource allocation bitmap for DCI combination 2 (15 MHz)

nprb	20	21	22	23	24	25	26	27	28	29	30	31	32	33	34	35	36	37	38	39
BCCH-																				
Even																				
BCCH-Odd																				
PCCH-																				
Even																				
PCCH-Odd																				
RAR-Even																				
RAR-Odd																				
UE-Specific																				
RBG's			•	5				6				7				8				9

Table 7.3.3.5.2-2a (columns 40-59): Physical resource allocation bitmap for DCI combination 2 (15 MHz)

nprb	40	41	42	43	44	45	46	47	48	49	50	51	52	53	54	55	56	57	58	59
BCCH-																				
Even									2											
BCCH-Odd									0											
PCCH-																				
Even										6										
PCCH-Odd										4										
RAR-Even											10									
RAR-Odd											8									
UE-Specific									Х	Х										

RBG's	10	11	12	13	14
INDO 3	10	1.1	14	13	17

Table 7.3.3.5.2-2a (columns 60-74): Physical resource allocation bitmap for DCI combination 2 (15 MHz)

nprb	60	61	62	63	64	65	66	67	68	69	70	71	72	73	74
BCCH-															
Even					3										
BCCH-Odd					1										
PCCH-															
Even						7									
PCCH-Odd						5									
RAR-Even							11								
RAR-Odd							9								
UE-Specific					Х	Х									
RBG's				15				16				17			18

Table 7.3.3.5.2-3 (columns 0-19): Physical resource allocation bitmap for DCI combination 2 (20 MHz)

NPRB	0	1	2	3	4	5	6	7	8	9	10	11	12	13	14	15	16	17	18	19
BCCH-Even	0																			
BCCH-Odd	2																			
PCCH-Even		4																		
PCCH-Odd		6																		
RAR-Even			8																	
RAR-Odd			10																	
UE-Specific	Х	Х																		
RBGs		(	)			1				2	) -			3	}			4	ļ	

Table 7.3.3.5.2-3 (columns 20-39): Physical resource allocation bitmap for DCI combination 2 (20 MHz)

$N_{PRB}$	20	21	22	23	24	25	26	27	28	29	30	31	32	33	34	35	36	37	38	39
BCCH-Even					1															
BCCH-Odd					3															
PCCH-Even						5														
PCCH-Odd						7														
RAR-Even							9													
RAR-Odd							11													
UE-Specific					х	Х														
RBGs	5				6	)			7	7			8	3			Ć	)		

Table 7.3.3.5.2-3 (columns 40-59): Physical resource allocation bitmap for DCI combination 2 (20 MHz)

NPRB	40	41	42	43	44	45	46	47	48	49	50	51	52	53	54	55	56	57	58	59
BCCH-Even									2											
BCCH-Odd									0											
PCCH-Even										6										
PCCH-Odd										4										
RAR-Even											10									
RAR-Odd											8									
UE-Specific									×	×	X									
RBG's		1	0			1	1			1:	2			1:	3			1.	4	

Table 7.3.3.5.2-3 (columns 60-79): Physical resource allocation bitmap for DCI combination 2 (20 MHz)

<i>N</i> <sub>PRB</sub>	60	61	62	63	64	65	66	67	68	69	70	71	72	73	74	75	76	77	78	79
BCCH-Even													3							
BCCH-Odd													1							
PCCH-Even														7						
PCCH-Odd														5						
RAR-Even															11					
RAR-Odd															9					
UE-Specific													Х	Х						
RBGs		1:	5			10	6			1	7			18	8			19	9	

Table 7.3.3.5.2-3 (columns 80-99): Physical resource allocation bitmap for DCI combination 2 (20 MHz)

NPRB	80	81	82	83	84	85	86	87	88	89	90	91	92	93	94	95	96	97	98	99
BCCH-Even																				
BCCH-Odd																				
PCCH-Even																	1	Not l	Jsec	
PCCH-Odd																				
RAR-Even																				
RAR-Odd																				
UE-Specific																				
RBGs		2	0			2	1			2	2			2	3			2	4	

NOTE: Odd and even refer to slots.

## 7.3.3.6 UE-dedicated scheduling scheme in explicit mode

This scheme applies to:

- 1. spatial multiplexing MIMO configurations or
- 2. *transmit diversity MIMO configurations* and non-MIMO configuration where the normal mode scheduling scheme is inappropriate.

SS is configured with an exact TBS (modulation and coding scheme,  $I_{mcs}$ , and number of resource blocks,  $N_{prb}$ ) to use. Other parameters, such as the HARQ process number and redundancy version to use for each transmission, are also configured by the TTCN. SS shall use TBS sheets with matching DCI format and Resource allocation Type. If the parameter 'FirstRbIndex' is configured different than specified in respective TBS sheet, the resource block bit maps in TBS sheet s are shifted by 'FirstRbIndex' and applied, with an exception for Resource allocation type 0 where only the full size 'Resource block groups' are shifted by 'FirstRbIndex'; if the last Resource block group is not full size, and is part of resource block bitmap, it is applied without any shift.

All data scheduled for a certain subframe shall be transmitted in the single indicated subframe, using configured parameters. The TTCN shall ensure that the configured parameters are consistent, in particular that the scheduled data size and the configured TBS match each other. Data scheduled by the prose, and hence also by the TTCN, provides possible space for the Timing Advance MAC control element and the RLC Status PDU. The SS shall include one of these if so triggered, else the bits reserved for these are filled by MAC padding.

Additionally, in the case of MIMO data scheduled for transmission in a given sub-frame, this consists of (listed in transmission priority order):

- MAC Control Elements that the SS needs to send (if triggered).
- AMD STATUS PDU(s) that the SS needs to send (if triggered).
- Fresh data scheduled for transmission in this subframe for one or more logical channels, as per logical channel priority [lower value = higher priority]; if data is available for more than one logical channel with the same priority, then the logical channel corresponding to the DRB-ID with the lower value has the higher priority.
- MAC padding.

The following additional rules need to be applied on data scheduled for transmission to be mapped on two transport blocks corresponding to two code words:

- Higher priority data (as stated above) maps on to Transport Block 1 and lower priority data maps on Transport Block 2 (if Transport Block 1 gets full); and
- Minimum MAC padding is performed in Transport Block 1; and
- If data from one logical channel needs to be mapped on to two transport blocks, the PDCP PDUs with lower PDCP sequence numbers get mapped on to Transport Block 1.

By default no data is scheduled in TDD special subframes (i.e. subframes 1 and 6 for default TDD subframe configuration). For testing DL data reception in TDD special subframe, explicit mode TBS selection shall be used. The TTCN shall ensure that the configured parameters are consistent, in particular that the scheduled data size and the configured TBS match each other. As per TS36.213 [30] clause 7.1.7, for special subframe configuration 9 with normal cyclic prefix or special subframe configuration 7 with extended cyclic prefix, the actual Nprb used for TB size calculation will be a max( floor{ Nprb in DCI command \*0.375},1). Tables 7.3.3.6-1/2 give the mapping for Nprb in DCI command and Nprb used for TB size determination.

Table 7.3.3.6-1: Nprb DCI to Nprb TBS mapping for 20 Mhz

Nprb in DCI command (configured by TTCN)	4	8	12	16	20	24	28	32	36	40	44	48	54	60
Nprb used for TBS determination	1	3	4	6	7	9	10	12	13	15	16	18	20	22

Table 7.3.3.6-2: Nprb DCI to Nprb TBS mapping for 5 Mhz

Nprb in DCI command (configured by TTCN)	4	6	8	12	14	16
Nprb used for TBS determination	1	2	3	4	5	6

## 7.3.3.6.1 DL Scheduling in Transport Block Size Selection Test Cases

The MAC transport block size selection test cases defined in clause 7.1.7 of TS 36.523-1 [1], use bandwidths of 5/10/15/20MHz. For the preamble and post amble in these tests, the default scheduling rules defined in clauses 7.3.3.1 to 7.3.3.4 for 5/10/15/20 MHz and DCI combination 1A are applied respectively. During the test body, when the actual TB sizes with appropriate DCI and resource allocation formats needed are to be tested, the SS is configured in explicit mode for UE-dedicated scheduling.

## 7.3.3.7 Resource allocation sheets

Attached with this Technical Specification, the DL resource allocation tables can be found, providing physical resource allocations for various transport block sizes, developed as per rules specified in clause 7.3.3, in Microsoft Excel format. Each individual sheet in the workbook represents various scheduling schemes as per table 7.3.3.7-1.

Table 7.3.3.7-1: DL resource allocation sheets

S. No	Sheet Name	Description
1	DCI-1A-PCCH	DL Resource scheduling for DCI format 1A and PDCCH is
		scrambled by P-RNTI (5 MHz, 10 MHz, 15 MHz and 20 MHz)
2	DCI-1A-BCCH	DL Resource scheduling for DCI format 1A and PDCCH is
		scrambled by SI-RNTI (5 MHz, 10 MHz, 15 MHz and 20 MHz)
3	DCI-1A-RAR	DL Resource scheduling for DCI format 1A and PDCCH is
		scrambled by RA-RNTI (5 MHz, 10 MHz, 15 MHz and 20 MHz)
4	DCI-1A-UE-Specific	DL Resource scheduling for DCI format 1A and PDCCH is
		scrambled by C-RNTI/ SPS C-RNTI/ Temp C-RNTI (5 MHz)
5	DCI-1A-3-IntraFreq-	DL Resource scheduling for DCI format 1A and PDCCH is
	UE-Specific	scrambled by C-RNTI/ SPS C-RNTI/ Temp C-RNTI and three Intra
		Freq cells are configured (5 MHz)

S. No	Sheet Name	Description
6	DCI-1A-UE-Specific-10MHz	DL Resource scheduling for DCI format 1A and PDCCH is
	·	scrambled by C-RNTI/ SPS C-RNTI/ Temp C-RNTI (10 MHz)
6A	DCI-1A-UE-Specific-15MHz	DL Resource scheduling for DCI format 1A and PDCCH is
		scrambled by C-RNTI/ SPS C-RNTI/ Temp C-RNTI (15 MHz)
7	DCI-1A-UE-Specific-20MHz	DL Resource scheduling for DCI format 1A and PDCCH is
		scrambled by C-RNTI/ SPS C-RNTI/ Temp C-RNTI (20 MHz)
		Also in preamble/postamble phase of MAC TBS test cases with 15
		MHz bandwidth configured
8	DCI-1C-PCCH	DL Resource scheduling for DCI format 1C and PDCCH is
		scrambled by P-RNTI (5 MHz)
9	DCI-1C-BCCH	DL Resource scheduling for DCI format 1C and PDCCH is
	DOI 10 DAD	scrambled by SI-RNTI (5 MHz)
10	DCI-1C-RAR	DL Resource scheduling for DCI format 1C and PDCCH is
44	DOI 4 HE 0 ""	scrambled by RA-RNTI (5 MHz)
11	DCI-1-UE-Specific	DL Resource scheduling for DCI format 1, Resource allocation 0
		and PDCCH is scrambled by C-RNTI/ SPS C-RNTI/ Temp C-RNTI
40	DCI 1C DCCH 10MHz Con1	(5 MHz)
12	DCI-1C-PCCH-10MHz-Gap1	DL Resource scheduling for DCI format 1C and PDCCH is scrambled by P-RNTI (10 MHz)
13	DCI-1C-BCCH-10MHz-Gap1	DL Resource scheduling for DCI format 1C and PDCCH is
13	DCI-TC-BCCH-T0WHZ-GapT	scrambled by SI-RNTI (10 MHz)
14	DCI-1C-RAR-10MHz-Gap1	DL Resource scheduling for DCI format 1C and PDCCH is
'-	DCI-TC-IVAIX-TOMITIZ-GapT	scrambled by RA-RNTI (10 MHz)
15	DCI-1-UE-Specific-	DL Resource scheduling for DCI format 1, Resource allocation 0
1.5	10MHz-Gap1	and PDCCH is scrambled by C-RNTI/ SPS C-RNTI/ Temp C-RNTI
	10M12 Gap 1	(10 MHz)
15A	DCI-1C-PCCH-15MHz-Gap1	DL Resource scheduling for DCI format 1C and PDCCH is
		scrambled by P-RNTI (15 MHz)
15B	DCI-1C-BCCH-15MHz-Gap1	DL Resource scheduling for DCI format 1C and PDCCH is
	·	scrambled by SI-RNTI (15 MHz)
15C	DCI-1C-RAR-15MHz-Gap1	DL Resource scheduling for DCI format 1C and PDCCH is
		scrambled by RA-RNTI (15 MHz)
15D	DCI-1-UE-Specific-	DL Resource scheduling for DCI format 1, Resource allocation 0
	15MHz-Gap1	and PDCCH is scrambled by C-RNTI/ SPS C-RNTI/ Temp C-RNTI
		(15 MHz)
16	DCI-1C-PCCH-20MHz-Gap1	DL Resource scheduling for DCI format 1C and PDCCH is
		scrambled by P-RNTI (20 MHz)
17	DCI-1C-BCCH-20MHz-Gap1	DL Resource scheduling for DCI format 1C and PDCCH is
40	DOLAG DAD COMUL O	scrambled by SI-RNTI (20 MHz)
18	DCI-1C-RAR-20MHz-Gap1	DL Resource scheduling for DCI format 1C and PDCCH is
10	DCI 1 LIE Specific 20MU-	scrambled by RA-RNTI (20 MHz)  DL Resource scheduling for DCI format 1, Resource allocation 0
19	DCI-1-UE-Specific-20MHz- Gap1	and PDCCH is scrambled by C-RNTI/ SPS C-RNTI/ Temp C-RNTI
	Сарт	(20 MHz)
20	DCI-1-RA0-ExplicitConfig	DL Resource scheduling for DCI format 1, Resource allocation 0
	20. Trate Explicitoring	and PDCCH is scrambled by C-RNTI
21	DCI-1-RA1-ExplicitConfig	DL Resource scheduling for DCI format 1, Resource allocation 1
]		and PDCCH is scrambled by C-RNTI
22	DCI1A-ExplicitConfig	DL Resource scheduling for DCI format 1A, Resource allocation
		2(localised & distributed) and PDCCH is scrambled by C-RNTI
23	DCI-2A-RA0-ExplicitConfig	DL Resource scheduling for DCI format 2A, Resource allocation 0
		and PDCCH is scrambled by C-RNTI
24	DCI-2A-RA1-ExplicitConfig	DL Resource scheduling for DCI format 2A, Resource allocation 1
		and PDCCH is scrambled by C-RNTI

# 7.3.3.8 MPDCCH DL DCI formats

The PRB scheduling is for the PRB's within a selected Narrow Band consisting of 6 resources. Hence all PRB selection is restricted to these 6 PRB's in the 'X' selected narrow band.

### 7.3.3.8.1 BCCH

There is no MPDCCH transmitted for BCCH hence no DCI format. All six contiguously allocated localized virtual resource blocks within a narrowband are used. The Itbs is configured by RRC.

### 7.3.3.8.2 PCCH

DCI format 6-2 is used for PCCH scheduling. All six contiguously allocated localized virtual resource blocks within a narrowband are used. The Itbs to TB size mapping is in table 7.3.3.8.2-1 derived from TS 36.213 [30] table 7.1.7.2.3-1. The Itbs = Imcs in the DCI 6-2. The Imcs = Itbs shall be less than or equal to 7.

Table 7.3.3.8.2-1: Transport Block Size (TBS) table for PCCCH, DCI 6-2

$I_{\mathrm{TBS}}$	0	1	2	3	4	5	6	7
TBS	40	56	72	120	136	144	176	208

### 7.3.3.8.3 RAR

### 7.3.3.8.3.1 RAR with DCI format 6-1A for CE ModeA UE

TS 36.213 [30], table 7.1.7.2.1-1, rows with  $I_{TBS} = 0..15$  and columns with  $N_{PRB} = 2$  (corresponding to TPC LSB = 0) and 3 (corresponding to TPC LSB = 1) TBS  $\leq$  Max TBS are applicable

Distinct TBSs and all (TPC LSB,  $I_{TBS}$ ) combinations for each distinct TBS are listed in the sheet.

If a TBS can have two (TPC LSB, I<sub>TBS</sub>) combinations, the combination with TPC LSB = 0 is selected.

RIV =18, indicates 4 localised virtual RBs (0,1,2,3) are allocated. These correspond to physical RB (0,1,2,3) in the indicated narrow band. Resource allocation sheet 'DCI-6-1A-RAR' gives the transport block sizes.

RAR length is 7 bytes,1 byte header and 6 bytes Payload. Needing 1 byte for Back off indicator if included.

Tbsize of 600, allows max upto 10 RAR messages to be sent in one MAC PDU [8\*7\*10=560 bits]

### 7.3.3.8.3.2 RAR with DCI format 6-1B for CE ModeB UE

TS 36.213 [30], clause 7.1.7.2.6 Imcs= $I_{TBS} = 0..9$ .

Resource allocation bit is set to 0 in the indicated narrowband, indicates RBs with PRB index  $\{0, 1, 2, 3\}$  are allocated. The TB sizes are given by table 7.3.3.8.3.2-1.

Table 7.3.3.8.3.2-1: Transport Block Size (TBS) table for RAR, DCI 6-1B

$I_{\mathrm{TBS}}$	0	1	2	3	4	5	6	7	8	9
TBS	88	144	176	208	256	328	392	472	536	616

RAR length is 6 bytes,1 byte header and 5 bytes Payload. Needing 1 byte for Back off indicator if included.

Max Tbsize of 616, allows max up to 11RAR messages to be sent in one MAC PDU (8\*7\*11=616 bits).

### 7.3.3.8.4 UE-dedicated scheduling

### 7.3.3.8.4.1 UE-dedicated scheduling with DCI format 6-1A for CE ModeA UE

TS 36.213 [30], table 7.1.7.2.3-1,  $I_{TBS} = 0..15$  with TBS <= Max TBS=1000 are applicable. The rules applied are same as clause 7.3.3.4. Resource allocation sheet 'UE-Specific-DCI-6-1A' gives the transport block sizes.

### 7.3.3.8.4.2 UE-dedicated scheduling with DCI format 6-1B for CE ModeB UE

TS 36.213 [30], clause 7.1.7.2.6 Imcs= $I_{TBS}$  = 0..9, Modulation is always QPSK.

Resource allocation bit is set to 0 in the indicated narrowband, indicates RBs with PRB index {0, 1, 2, 3} are allocated and 1 indicates all 6 PRB's are allocated. If a TB size can be achieved by both nPRB=4 and 6, then the rules to select TBS combination are same as clause 7.3.3.4. Resource allocation sheet 'UE-Specific-DCI-6-1A' gives the transport block sizes.

## 7.3.3.9 DL Resource allocation bitmaps for BL/CE UE

### 7.3.3.9.1 DCI combination 1

For simplicity of scheduling, it is proposed to restrict DCI combination 1 for WB-EUTRA operation in test cases also applicable for BL/CE UE and executed against BL/CE UE.

UE-specific below includes all other transmission C-RNTI/T-CRNTI/P-RNTI/RA-RNTI on PDSCH.

Table 7.3.3.9.1-1: Physical resource allocation bitmap for DCI combination 1 (5 MHz)

$N_{PRB}$	0	1	2	3	4	5	6	7	8		9-	·15		16	17	18	19-24
BCCH																	
SIB1-BR			NB	0						Hood	for	DDCL	and				NB 3
SIx-BR			NB	0						other o		PBCH					
UE-Specific										other	OIIII	11011 51	griais				NB 3
MPDCCH/P-RNTI			NB	0													NB 3
MPDCCH								NE	3 1								

NOTE: The allocation assumes that SIB1-BR/SIx-BR/SIx are not transmitted in same subframe.

It is unavoidable to use NB 3 for both SIB1-BR and UE-specific. This means that UE-specific transmission cannot be used in (frame number mod 2=0 in even physical layer cell Id and frame number mod 2=1 in odd physical layer cell 1d, subframe =4). NB 1 and 2 need to be avoided so as to avoid central 72 carriers carrying MIB and reduce interference between intra frequency cells.

Table 7.3.3.9.1-2: Narrow band allocation per cell (5 MHz)

Physical cell ID mod 2	SIB1-BR set	SIx-BR	UE-specific	MPDCCH	MPDCCH associated with the P- RNTI
0	NB 0,NB 3	NB 0	NB 3	NB 1	NB 0
1	NB 3,NB 0	NB 0	NB 3	NB 1	NB 3

Table 7.3.3.9.1-3 (columns 0–30): Physical resource allocation bitmap for DCI combination 1 (10 MHz)

NPRB	0	1	2	3	4	5	6	7-12	13-18	1921	2227	28-30
BCCH												
SIB1-BR				NB	0			NB 1	NB 2		Used for PBCH	
SIx-BR				NB	0					Not Used	and other common	Not Used
UE-Specific											signals	
MPDCCH/P-RNTI				NB	0			NB 1	NB 2		aignais	
MPDCCH								NB1	NB2			

Table 7.3.3.9.1-3 (columns 31–49): Physical resource allocation bitmap for DCI combination 1 (10 MHz)

NPRB	31-36	37-42	43-48	49
BCCH				
SIB1-BR	NB 5	NB 6	NB 7	
SIx-BR				Not Used
UE-Specific		NB 6	NB 7	
MPDCCH/P-RNTI	NB 5	NB 6	NB 7	
MPDCCH				

Table 7.3.3.9.1-4: Narrow band allocation per cell (10 MHz)

Physical cell ID mod 6	SIB1-BR set	SIx-BR	UE-specific	MPDCCH	MPDCCH associated with the P-RNTI
0	NB 0,NB 5	NB 0	NB 6	NB 1	NB 0
1	NB 1,NB 6	NB 0	NB 7	NB 2	NB 1
2	NB 2,NB 7	NB 0	NB 6	NB 1	NB 2
3	NB 5,NB 0	NB 0	NB 6	NB 1	NB 5
4	NB 6,NB 1	NB 0	NB 7	NB 2	NB 6
5	NB 7,NB 2	NB 0	NB 6	NB 1	NB 7

NOTE 1: The allocation assumes that SIB1-BR/SIx-BR and SIB1-BR/SIx are not transmitted in same subframe.

NOTE 2: The setting of NBs does not consider the case of bandwidth 10MHz for TDD.

Table 7.3.3.9.1-5 (columns 0–43): Physical resource allocation bitmap for DCI combination 1 (20 MHz)

N <sub>PRB</sub>	0	1	2	3	4	5	6	7	8-13	14-19	20-25	26-31	32-37	38-43
BCCH														
SIB1-BR					NB	3 0			NB 1	NB 2	NB 3	NB 4	NB 5	NB 6
SIx-BR									NB 1					
UE-Specific														
MPDCCH/P-RNTI					NB	3 0			NB 1	NB 2	NB 3	NB 4	NB 5	NB 6

Table 7.3.3.9.1-5 (columns 44-99): Physical resource allocation bitmap for DCI combination 1 (20 MHz)

	44-46		53-54	56-61	62-67	68-	64-79	80-85	86-91	92-97	
<i>N</i> <sub>PRB</sub>		4752				73					9899
BCCH	Not	Used for	Not								
SIB1-BR	Used	PBCH and	Used	NB 9	NB 10	NB11	NB 12	NB 13	NB14	NB 15	
SIx-BR		other									Not
UE-Specific		common							NB 14		Used
MPDCCH/P-RNTI		signals		NB 9	NB 10	NB11	NB 12	NB 13	NB 14	NB 15	
MPDCCH	NB 7										

Table 7.3.3.9.1-6: Narrow band allocation per cell (20 MHz)

Physical cell ID mod 14	SIB1-BR set	SIx-BR	UE-specific	MPDCCH	MPDCCH associated with the P-RNTI
0	NB 0, NB 3, NB 6, NB 11	NB 1	NB 14	NB 7	NB 0
1	NB 1, NB 4, NB 9, NB 12	NB 1	NB 14	NB 7	NB 1
2	NB 2, NB 5, NB 10, NB 13	NB 1	NB 14	NB 7	NB 2
3	NB 3, NB 6, NB 11, NB 14	NB 1	NB 15	NB 7	NB 3
4	NB 4,NB 9, NB 12, NB 15	NB 1	NB 14	NB 7	NB 4
5	NB 5, NB 10, NB 13, NB 0	NB 1	NB 14	NB 7	NB 5
6	NB 6, NB 11, NB 14, NB 1	NB 1	NB 15	NB 7	NB 6
7	NB 9, NB 12, NB 15, NB 2	NB 1	NB 14	NB 7	NB 9
8	NB 10, NB13, NB 0, NB 3	NB 1	NB 14	NB 7	NB 10
9	NB 11, NB 14, NB 1, NB 4	NB 1	NB 15	NB 7	NB 11
10	NB 12, NB 15, NB 2, NB 5	NB 1	NB 14	NB 7	NB 12
11	NB 13, NB 0, NB 3, NB 6	NB 1	NB 14	NB 7	NB 13
12	NB 14, NB 1, NB 4, NB 9	NB 1	NB 15	NB 7	NB 14
13	NB 15, NB 2, NB 5, NB 10	NB 1	NB 14	NB 7	NB 15

NOTE: The allocation assumes that SIB1-BR/SIx and SIB1-BR/SIx-BR are not transmitted in same subframe.

# 7.4 Cell Configurations

# 7.4.1 Cell Configuration Types

Three cell configurations are defined in TS 36.508 [3] clause 6.3.3: Full Cell, Minimum Uplink Cell and Broadcast Only Cell; however the TTCN always considers all cells as Full Cells, and thus always provides the complete cell configuration parameters.

The SS may:

- always configure a cell as a 'Full Cell' based on the complete information; or
- configure the cell based on the 'CellConfig\_Type' flag taking only the required configuration parameters and ignoring the others.

For a given value of the 'CellConfig\_Type' flag, the TTCN shall:

- For Full Cell Configuration:
  - expect normal SS behaviour.
- For Minimum Uplink Cell Configuration:
  - Configure the SS to report Preamble detection.
  - Assign verdicts based on the PRACH Preamble Indications.
  - Consume any uplink SRB0 messages (if the SS is configured as a Full Cell).
- For Broadcast Only Cell Configuration:
  - Not configure the SS to report Preamble detection.
  - Consume any uplink SRB0 messages (if the SS is configured as a Full Cell).

# 7.4.2 Cell Power Change

To set and adjust the cell power at the two test ports, Reference Power and Attenuation, are provided in the record Reference Power.

The field Reference Power is only set when the cell is created and is not updated during the test case execution. The SS applies the Reference Power when the cell is fully configured.

To adjust the power level in the test case, the field Attenuation is used. After initial configuration of a cell the attenuation corresponds to the value "off". When the power is changed for more than one cell, the power changes shall happen at the same time for all the cells according to the time instances for power level changes specified in TS 36.523-1 [1]. The time it takes to complete the power change for all the cells shall be done:

- within a maximum of 700 ms when changing the power of a cell from "off" to a certain value; or
- within a maximum of 100 ms (10 frames) otherwise.

The SS shall ensure the power level at the test ports conform to the required downlink signal levels specified in clause 6.2.2.1 of TS 36.508 [3].

# 7.4.3 E-UTRAN cell identity

## 7.4.3.1 Timing parameters of cells

For RRC and Idle mode test, the timing parameters in table 7.4.3.1-1 are applied. The specification of Cell 1 - Cell 30 can be found in TS 36.508 [3].

Table 7.4.3.1-1: Timing parameters of simulated cells

cell ID	SFN offset	FDD Tcell	TDD	Tcell ( <i>Ts</i> )			
		(Ts)	Synchronous	Non synchronous			
Cell 1	0	0	0	0			
Cell 2	124	30720	154	30720			
Cell 3	257	150897	77	150897			
Cell 4	1000	61440	307	61440			
Cell 6	657	524	77	524			
Cell 10	129	43658	77	43658			
Cell 11	957	92160	154	92160			
Cell 12	1015	181617	154	181617			
Cell 13	890	31244	154	31244			
Cell 14	680	300501	77	300501			
Cell 23	383	212337	154	212337			
Cell 28	890	31244	154	31244			
Cell 29	680	300501	77	300501			
Cell 30	1015	181617	154	181617			
NOTE: For TDD, synchronous Tcell values are applied unless specified otherwise in the test cases.							

Table 7.4.3.1-2 is applied to the NAS test when more than one PLMN exists in a test case. Further cell parameters can be found in TS 36.508 [3], table 6.3.2.2-3.

Table 7.4.3.1-2: Timing parameters of simulated cells for NAS TCs in different PLMNs

cell ID	SFN	FDD Tcell	TDD	Tcell (Ts)				
	offset	( <i>Ts</i> )	Synchronous	Non synchronous				
Cell A	0	0	0	0				
Cell B	124	30720	154	30720				
Cell C	257	61440	307	61440				
Cell D	1000	92160	154	92160				
Cell E	752	32047	77	32047				
Cell F	NA	NA	NA	NA				
Cell G	957	631	77	631				
Cell H	1015	31351	154	31351				
Cell I	890	127200	77	127200				
Cell J	680	1327	77	1327				
Cell K	383	157920	154	157920				
Cell L	562	188640	307	188640				
Cell M	471	122880	307	122880				
NOTE: For T	DD, synchro	nous Tcell val	ues are applied unles	s specified otherwise in				
the test cases.								

Figure 7.4.3.1-3 illustrates shifting DL transmission timing offset by Tcell = 1 subframe, between multiple NAS FDD cells on the same frequency (table 7.4.3.1-4) in the same PLMN.

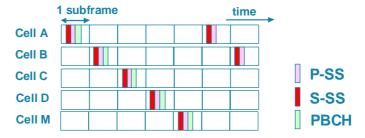


Figure 7.4.3.1-3: Timing offset between FDD cells on the same frequency

Table 7.4.3.1-4 is applied to the NAS test when all NAS cells in a test case belong to the same PLMN. Further cell parameters can be found in TS 36.508 [3], table 6.3.2.2-2.

Table 7.4.3.1-4: Timing parameters of simulated cells for NAS TCs in same PLMN

cell ID		SFN offset	FDD Tcell (Ts)	TDD To	ell (Ts)			
			, ,	Synchronous	Non synchronous			
Cell A		0	0	0	0			
Cell B		124	30720	154	30720			
Cell C		257	150897	77	150897			
Cell D		1000	61440	307	61440			
Cell E		NA	NA	NA	NA			
Cell F		NA	NA	NA	NA			
Cell G		NA	NA	NA	NA			
Cell H		NA	NA	NA	NA			
Cell I		NA	NA	NA	NA			
Cell J		NA	NA	NA	NA			
Cell K		NA	NA	NA	NA			
Cell L		NA	NA	NA	NA			
Cell M		471	31244	154	31244			
	NOTE: For TDD, synchronous Tcell values are applied unless specified otherwise in the test cases.							

Shifting radio frame transmission timing can eliminate the following interference between intra frequency cells:

- P-SS/S-SS to P-SS/S-SS, RS, PBCH, PCFICH, PDCCH and PHICH.
- PBCH to PBCH.
- PBCH to PCFICH, PDCCH and PHICH.
- PDSCH to PCFICH, PDCCH, PHICH.

As TDD UL and DL are on same frequency, to avoid interference between DL and UL, the Random Access Response Timing Advance (RAR TA) is related to the Tcell:

For TDD cells:

```
RAR TA = [FLOOR ((Tcell) mod 30720 / 16)] mod 1282
```

For FDD, the Random Access Response Timing Advance is set to 0.

In MBMS test cases, cells belonging to the same MBSFN Area have a synchronized radio frame timing: the SFN offset and Tcell values are set to the values of the cell having the lower cellId value.

In Carrier Aggregation signalling test cases, the SFN offset and Tcell of configured cells has to be same.

The H-SFN Offset shall be set to 0 for all cells.

# 7.4.4 Cell configurations for NAS test cases

The default cell identifiers for NAS cells are defined in 36.508 [3] clause 6.3.2.2.

The allocation of Physical layer cell identifiers to the individual cells is according to (*PCI mode 6*) being differential for the cells working on the same radio frequency. The way of PCI allocation can reduce the interference between the intrafrequency cells for reference signal to reference signal, PCFICH to PCFICH and PHICH to PHICH. The definition of Cell A - Cell M can be found in TS 36.508 [3].

# 7.4.5 Configuration of Multi-Cell Environment

When there is more than one EUTRA cell in a test case the following rules are applied in TTCN:

- At the beginning of the preamble, before initial attachment of the UE, all EUTRA cells are configured but switched off.
- In the preamble only the serving cell is switched on; all other cells remain switched off.
- At the end of the preamble the cells are configured according to the initial power level settings (T0) of the test case.

The mapping of cells to physical resources and management of the physical resources are out of TTCN scope. The following principles can be applied to the system simulator:

- Cells being switched off need not to be mapped to physical resources.
- When a cell is switched off mapping to a physical resource may be kept and reused when the cell is switched on again.
- When a cell is switched on it can either already been mapped to a physical resource or it needs to be mapped to a free resource.
- When there are less physical resources than cells it is up to SS implementation to find strategies to dynamically map the cells to the resources.

Independent from the strategies being used the system simulator shall obey timing restrictions for changing power-levels of one or several cells as stated in clause 7.4.2.

## 7.5 TDD Considerations

LTE options of FDD and TDD will be contained in the same common FDD and TDD test cases, similar to the prose in TS 36.523-1 [1].

The TDD Uplink-downlink configuration 1 in 3GPP TS 36.211 [35], table 4.2-2 is applied.

# 7.5.1 FDD vs. TDD implementation

FDD/TDD differences are introduced in the common FDD and TDD test cases using branches at a low level in the test case. The branches are used either:

- to assign a variable;
- to implement a different behaviour;
- to change an FDD or TDD parameter in a template sent to the UE or SS.

The mode under test (FDD or TDD) is based on the value of the bands under test.

## 7.5.2 Guideline for FDD vs. TDD verification

With respect to EUTRA FDD vs. TDD technologies, it is recommended that separate verifications for FDD and TDD are required for the TCs in TS 36.523-1 [1]:

- clause 6, 7, 8, 12, 13;
- with MultiRAT involved.

# 7.6 Special RLC Modes

# 7.6.1 Suppression of RLC Acknowledgements

Two different modes, both applicable per radio bearer, are defined as:

- General suppression:

- If this mode is activated, no RLC acknowledgements will be generated by the SS. This mode can be switched on and will persist until it is switched off. Afterwards the SS will continue handling the RLC acknowledgements as normal.
- One time suppression:
  - If this mode is activated, no RLC acknowledgement will be generated by SS for the next RLC message data PDU received. Once this has been done, the SS continues handling RLC acknowledgements as normal.

In case of a handover the modes continue to be active.

# 7.6.2 Modification of VT(S)

This mode allows to manipulate the RLC state variable VT(S) so that the SS can generate an RLC sequence number as needed during a test. The input to the special test mode is an integer (0..1023) as value of ModifyVTS, The SS shall set variable VT(S) as follows:

$$VT(S) := ModifyVTS.$$

The purpose of this special test mode is to force an incorrect RLC sequence number to be used by the SS. Once VT(S) has been modified in the RLC entity at the SS side, this RLC entity will be inconsistent. One possibility to bring the RLC entity back to normal is to re-establish the RLC peer connection. This is done in the only use case of this special RLC test mode by performing an RRC Connection reconfiguration immediately after the test mode has been applied.

Users of this test mode should ensure that the RLC AM PDU carrying the incorrect sequence number will reach the peer RLC entity. It is therefore recommended to activate the RRC Connection reconfiguration only after some delay. This delay shall be short enough to ensure that the UE will not yet request the retransmission of the RLC PDU corresponding to the skipped sequence numbers.

# 7.7 System information

# 7.7.1 System information broadcasting

The rules for the transmission of BCCH messages are specified in TS 36.331 [19], clause 5.2. The current clause provides the implementation guidelines.

The ASPs SYSTEM\_CTRL\_REQ and SYSTEM\_CTRL\_CNF are used as interface to SS; the following rules apply:

- The complete system information is provided to SS by using a single ASP.
- SS starts scheduling all system information from the same SFN.
- The scheduling information sent to SS is the same as the scheduling information sent to the UE. For each SI message, the subframeOffset in SYSTEM\_CTRL\_REQ indicates the exact point in time in the SI window at which SS shall start the transmission of the related SI.
- SS shall set the systemFrameNumber in the MIB to the 8 most significant bits of the SFN. A dummy value is provided by TTCN.
- If the H-SFN value is included in SIB1 sent from the TTCN, the SS shall set the *hyperSFN* in this message to the current H-SFN. In this case, a dummy value is provided by TTCN.
- If the H-SFN is not included in the SIB1 sent from the TTCN, it shall not be added by the SS.
- The system information is sent to SS using the asn.1 types, SS shall encode in unaligned PER and add the necessary padding bits as specified in TS 36.331 [19], clause 9.1.1.1.
- In the E-UTRAN-CDMA2000 Inter RAT configuration, SS shall set the CDMA2000 synchronousSystemTime in SystemInformationBlockType8 to the SFN boundary at or after the ending boundary of the SI-window in which SystemInformationBlockType8 is transmitted (see TS 36.331 [19], clause 6.3.4). The changes of synchronousSystemTime will not result in system information change notification, nor in a modification of systemInfoValueTag in SIB1 in TTCN as specified in TS 36.331 [19], clause 6.3.1. If 1xRTT is being tested, then SS shall overwrite the longCodeState1XRTT in SystemInformationBlockType8 to the state of long code

generation registers in CDMA2000 1xRTT system as defined in C.S0002-A [12, Section 1.3] at  $\lceil t/10 \rceil \times 10 + 320$  ms, where t equals to the cdma-SystemTime. The changes of longCodeState1XRTT will not result in system information change notification, nor in a modification of systemInfoValueTag in SIB1 in TTCN as specified in TS 36.331 [19], clause 6.3.1.

# 7.7.2 Scheduling information

The maximum number of resource blocks as defined in table 7.7.2-1 are used to broadcast the system information.

Table 7.7.2-1: Maximum number of resource blocks

	Maximum number of resource blocks assigned
SIB1	4
for all SIs	4

The subframe offset values used for SI messages are according to table 7.7.2-2.

Table 7.7.2-2: SubframeOffset values

Scheduling Information No. Acc to TS 36.508 [3], clause 4.4.3.1.2	subframeOffset (FDD)	subframeOffset (TDD)
SI1	1	0
SI2	1	0
SI3	3	15
SI4	7	15
SI5	7	15

All System Information messages are sent only once within the SI-window.

Table 7.7.2-3 (FDD) and 7.7.2-4(TDD) give the SFN's and subframe numbers in which the MIB, SI1, SI2, SI3, SI4 & SI5 are actually scheduled as per default parameters for si-WindowLength(20sf), periodicity for SI1(16), SI2(32), SI3(64), SI4(64) and SI5(64) for bandwidths 5/10/15/20 MHz defined in TS 36.508 [3]:

**Table 7.7.2-3: System Information Scheduling (FDD)** 

SFN\SubFrame	0	1	2	3	4	5	6	7	8	9
0	MIB	SI1				SIB1				
1	MIB									
2	MIB	SI2				SIB1				
3	MIB									
4	MIB			SI3		SIB1				
5	MIB									
6	MIB					SIB1		SI4		
7	MIB									
8	MIB					SIB1		SI5		
9	MIB									
10	MIB					SIB1				
11	MIB									
12	MIB					SIB1				
13	MIB									
14	MIB					SIB1				
15	MIB									
16	MIB	SI1				SIB1				
17	MIB									
18	MIB					SIB1				
19	MIB									
20	MIB					SIB1				
21	MIB									
22	MIB					SIB1				
23	MIB									
24	MIB					SIB1				
25	MIB									

SFN\SubFrame	0	1	2	3	4	5	6	7	8	9
26	MIB					SIB1				
27	MIB									
28	MIB					SIB1				
29	MIB									
30	MIB					SIB1				
31	MIB									
32	MIB	SI1				SIB1				
33	MIB									
34	MIB	SI2				SIB1				
35	MIB									
36	MIB					SIB1				
37	MIB									
38	MIB					SIB1				
39	MIB									
40	MIB					SIB1				
41	MIB					1				
42	MIB					SIB1				
43	MIB									
44	MIB					SIB1				
45	MIB									
46	MIB					SIB1				
47	MIB									
48	MIB	SI1				SIB1				
49	MIB									
50	MIB					SIB1				
51	MIB									
52	MIB					SIB1				
53	MIB									
54	MIB					SIB1				
55	MIB									
56	MIB					SIB1				
57	MIB									
58	MIB					SIB1				
59	MIB									
60	MIB					SIB1				
61	MIB									
62	MIB					SIB1				
63	MIB									
64	MIB	SI1				SIB1				
65	MIB									
66	MIB	SI2				SIB1				
67	MIB									
68	MIB			SI3		SIB1				
69	MIB									
70	MIB					SIB1		SI4		
71	MIB					1				
72	MIB					SIB1		SI5		

Table 7.7.2-4: System Information Scheduling (TDD)

SFN\SubFrame	0	1	2	3	4	5	6	7	8	9
0	MIB, SI1					SIB1				
1	MIB									
2	MIB, SI2					SIB1				
3	MIB									
4	MIB					SIB1				
5	MIB					SI3				
6	MIB					SIB1				
7	MIB					SI4				
8	MIB					SIB1				
9	MIB					SI5				
10	MIB					SIB1				
11	MIB									

SFN\SubFrame	0	1	2	3	4	5	6	7	8	9
12	MIB					SIB1				
13	MIB					015.4				
14	MIB					SIB1				
15 16	MIB MIB, SI1					SIB1				
17	MIB					SIDI				
18	MIB					SIB1				
19	MIB					JIDT				
20	MIB					SIB1				
21	MIB					O.D.				
22	MIB					SIB1				
23	MIB					0.51				
24	MIB					SIB1				
25	MIB									
26	MIB					SIB1				
27	MIB									
28	MIB					SIB1				
29	MIB									
30	MIB					SIB1				
31	MIB	-	-							
32	MIB, SI1					SIB1				
33	MIB									
34	MIB, SI2					SIB1				
35	MIB									
36	MIB					SIB1				
37	MIB									
38	MIB					SIB1				
39	MIB									
40	MIB					SIB1				
41	MIB									
42	MIB					SIB1				
43	MIB					OID4				
44	MIB					SIB1				
45 46	MIB MIB					SIB1				
47	MIB					SIDI				
48	MIB, SI1					SIB1				
49	MIB					OIDT				
50	MIB					SIB1				
51	MIB					O.D.				
52	MIB					SIB1				
53	MIB					1				
54	MIB					SIB1				
55	MIB									
56	MIB					SIB1				
57	MIB									
58	MIB	-	-			SIB1				
59	MIB									
60	MIB					SIB1				
61	MIB									
62	MIB					SIB1				
63	MIB									
64	MIB, SI1					SIB1				
65	MIB					0154		ļ		
66	MIB, SI2			-		SIB1				
67	MIB			1		CID4				
68	MIB					SIB1		1		
69 70	MIB					SI3				
70 71	MIB			-		SIB1 SI4				
71	MIB MIB					SIB1				
	MIB					SI5		1		
73	MIR					515	]	l		1

NOTE: Subframes 4 and 9 are avoided so as to facilitate availability of PDCCHs in the UE specific search space for transmission of PDCCH for both UL C-RNTI/SPS-RNTI and DL C-RNTI/SPS-RNTI/Temp C-RNTI.

# 7.7.2a Scheduling information for BR System information

The scheduling of BR System Information is based upon the following conditions (Ref: 36.211 [44] clause 6.4.1):

- $N_{\text{PDSCH}}^{\text{SIB1-BR}}$  =4 i.e. the schedulingInfoSIB1-BR-r13 values are selected from {1,4,7,10,13,16} which as per 36.213[30] table 7.1.6-1 would result in 4 repetitions.
- si-WindowLength-BR-r13 = 20 ms (same value as si-WindowLength)
- si-RepetitionPattern-r13 = every2ndRF (hence results eventually in only transmission in first frame of window)
- Except for SIB1-BR (mandated for SIB1-BR by 36.211) hopping is assumed to be not enabled for anything else.
- The current test plan excludes inter frequency and inter rat test cases due to limitations in RAN4. Inter frequency, inter RAT system information combinations are not considered.
- The typical size of SIB1/2/3/4 is less than 700 bits, the Max TB size for SIx-BR is 936 bits, 36.213 [30] table 7.1.7.2.7-1, hence no segmentation is assumed. For SIB1-BR schedulingInfoSIB1-BR-r13 =10, and for SIB 2,3,4 the si-TBS-r13 is set as b712.
- If MIB needs to be repeated as per 36.331[19] clause 5.2.1.2 in subframe#9 of the previous radio frame for FDD and sub frame #5 of the same radio frame for TDD, the same can be achieved in the below schedule.
- System information broadcasting rules defined in clause 7.7.1 apply with the exception that SIB1 is replaced with SIB1 & SIB1-BR and SI is replaced with SI & SI-BR.

The sub frame offset values used for SI messages are according to table 7.7.2a-1.

Table 7.7.2a-1: SubframeOffset values

Scheduling Information No. Acc to TS 36.508 [3], clause 4.4.3.1.2	subframeOffset (FDD)	subframeOffset (TDD DL bandwidth > 5 MHz)	subframeOffset (TDD DL bandwidth = 5 MHz)
SI1	1	0	10
SI2	1	0	10
SI3	3	0	10
SI4	3	0	10
SI1-BR	0	0	0
SI2-BR	0	0	0
SI3-BR	0	0	0
SI4-BR	0	0	0
NOTE: The subframe offsets for \$	SIx/SIx-BR of 0 and 10 are su	itable for all TDD uplink-down	link configurations.

The following tables give the SFN and subframe numbers in which MIB, SIs and SI-BRs are actually scheduled as per default parameters defined in TS 36.508 [3] for:

Table 7.7.2a-2 for FDD with even physical layer cell IDs

Table 7.7.2a-4 for FDD with odd physical layer cell IDs

Table 7.7.2a -3 for TDD for DL bandwidth > 5 MHz and even physical layer cell Id

Table 7.7.2a-5 for TDD for DL bandwidth > 5 MHz and odd physical layer cell Id

Table 7.7.2a-6 for TDD for DL bandwidth = 5 MHz.

Table 7.7.2a-2: BR System Information Scheduling (FDD) for even physical layer cell IDs[  $N_{
m ID}^{
m cell} \mod 2$  =0]

SFN\SubFrame	0	1	2	3	4	5	6	7	8	9
	MIB									
0	SI1-BR	SI1			SIB1-BR	SIB1				
1	MIB									
	MIB	010			OID4 DD	OID4				
3	SI2-BR	SI2			SIB1-BR	SIB1				
3	MIB MIB									
4	SI3-BR			SI3	SIB1-BR	SIB1				
5	MIB			Olo	OID1 DIX	000				
	MIB									
6	SI4-BR			SI4	SIB1-BR	SIB1				
7	MIB									
8	MIB				SIB1-BR	SIB1				
9	MIB									
10	MIB				SIB1-BR	SIB1				
11	MIB				0.5 ( 5.5	0.15.4				
12	MIB				SIB1-BR	SIB1				
13	MIB				CID4 DD	CID4				
14 15	MIB MIB	-			SIB1-BR	SIB1				
10	MIB									
16	SI1-BR	SI1			SIB1-BR	SIB1				
17	MIB				2.2.2.	'				
18	MIB				SIB1-BR	SIB1				
19	MIB									
20	MIB				SIB1-BR	SIB1				
21	MIB									
22	MIB				SIB1-BR	SIB1				
23	MIB									
24	MIB				SIB1-BR	SIB1				
25	MIB				OID4 DD	OID4				
26	MIB				SIB1-BR	SIB1				
27 28	MIB MIB				SIB1-BR	SIB1				
29	MIB				SID I-DK	SIDI				
30	MIB				SIB1-BR	SIB1				
31	MIB				0.2.2.	0.2.				
	MIB									
32	SI1-BR	SI1			SIB1-BR	SIB1				
33	MIB									
	MIB	l ¯								
34	SI2-BR	SI2			SIB1-BR	SIB1				
35	MIB	-			CID4 DD	CID4				
36 37	MIB MIB				SIB1-BR	SIB1				
38	MIB				SIB1-BR	SIB1				
39	MIB				וח-ו חוס	וטוט				
40	MIB				SIB1-BR	SIB1				
41	MIB									
42	MIB				SIB1-BR	SIB1				
43	MIB									
44	MIB				SIB1-BR	SIB1				
45	MIB									
46	MIB		1		SIB1-BR	SIB1				
47	MIB	<u> </u>			1					
40	MIB	014			CID4 DD	CID4				
48 49	SI1-BR MIB	SI1			SIB1-BR	SIB1				
50	MIB	<del>                                     </del>			SIB1-BR	SIB1				
51	MIB				אם-ו סוכ	וטוט				
52	MIB				SIB1-BR	SIB1				
		1	1	1			l	<u> </u>		ı

SFN\SubFrame	0	1	2	3	4	5	6	7	8	9
53	MIB									
54	MIB				SIB1-BR	SIB1				
55	MIB									
56	MIB				SIB1-BR	SIB1				
57	MIB									
58	MIB				SIB1-BR	SIB1				
59	MIB									
60	MIB				SIB1-BR	SIB1				
61	MIB									
62	MIB				SIB1-BR	SIB1				
63	MIB									
	MIB									
64	SI1-BR	SI1			SIB1-BR	SIB1				
65	MIB									
	MIB									
66	SI2-BR	SI2			SIB1-BR	SIB1				
67	MIB									
	MIB									
68	SI3-BR			SI3	SIB1-BR	SIB1				
69	MIB									
	MIB									
70	SI4-BR			SI4	SIB1-BR	SIB1				
71	MIB									
72	MIB				SIB1-BR	SIB1				

Table 7.7.2a-3: BR System Information Scheduling (TDD) for DL bandwidth > 5 MHz [  $N_{\rm RB}^{\rm DL}$  >15] and even physical layer cell Id [  $N_{\rm ID}^{\rm cell}$  mod 2 =0]

SFN\SubFrame	0	1	2	3	4	5	6	7	8	9
	MIB, SI1,									
0	SI1-BR					SIB1				
1	MIB					SIB1-BR				
	MIB, SI2,									
2	SI2-BR					SIB1				
3	MIB					SIB1-BR				
	MIB, SI3,					OID4				
5	SI3-BR MIB					SIB1 SIB1-BR				-
5	MIB, SI4,					SID I-DK				
6	SI4-BR					SIB1				
7	MIB					SIB1-BR				
8	MIB					SIB1				
9	MIB					SIB1-BR				
10	MIB					SIB1				
11	MIB					SIB1-BR				
12	MIB					SIB1				
13	MIB					SIB1-BR				
14	MIB					SIB1				
15	MIB					SIB1-BR				
	MIB, SI1									
16	SI1-BR			1		SIB1				
17	MIB					SIB1-BR				
18	MIB					SIB1				
19	MIB					SIB1-BR				
20	MIB					SIB1				
21	MIB					SIB1-BR				
22	MIB					SIB1				
23	MIB					SIB1-BR				-
24	MIB MIB					SIB1 SIB1-BR				
25 26	MIB					SIB1				
27	MIB					SIB1-BR				
28	MIB					SIB1				
29	MIB					SIB1-BR				
30	MIB					SIB1				
31	MIB					SIB1-BR				
	MIB, SI1,					_				
32	SI1-BR					SIB1				
33	MIB					SIB1-BR				
	MIB, SI2,									
34	SI2-BR			1		SIB1				
35	MIB			1		SIB1-BR				
36	MIB					SIB1	1			1
37	MIB					SIB1-BR	1	<u> </u>		
38	MIB	1		1		SIB1	<b> </b>		ļ	1
39	MIB					SIB1-BR	1	-	-	
40 41	MIB MIB			1		SIB1 SIB1-BR		-		
41	MIB			1		SIB1-BR SIB1	1	-	-	+
42	MIB			1		SIB1-BR	1			+
43	MIB			1		SIB1-BR SIB1	1	<u> </u>		+
45	MIB	+		+		SIB1-BR	1	<del>                                     </del>		+
46	MIB			1		SIB1			1	
47	MIB					SIB1-BR	1		1	+
"	MIB, SI1,			1		CID! DIX				+
48	SI1-BR					SIB1				
49	MIB			1		SIB1-BR				1
50	MIB			1		SIB1	İ	1	İ	
51	MIB					SIB1-BR				
52	MIB					SIB1				
	0			ч	<b></b>	2,01		<b></b>	I	

SFN\SubFrame	0	1	2	3	4	5	6	7	8	9
53	MIB					SIB1-BR				
54	MIB					SIB1				
55	MIB					SIB1-BR				
56	MIB					SIB1				
57	MIB					SIB1-BR				
58	MIB					SIB1				
59	MIB					SIB1-BR				
60	MIB					SIB1				
61	MIB					SIB1-BR				
62	MIB					SIB1				
63	MIB					SIB1-BR				
64	MIB, SI1, SI1-BR					SIB1				
65	MIB					SIB1-BR				
66	MIB, SI2, SI2-BR					SIB1				
67	MIB					SIB1-BR				
68	MIB, SI3, SI3-BR					SIB1				
69	MIB					SIB1-BR				
70	MIB, SI4, SI4-BR					SIB1				
71	MIB					SIB1-BR	†			
72	MIB					SIB1	1			
73	MIB					SIB1-BR				

Table 7.7.2a-4: BR System Information Scheduling (FDD) for odd physical layer cell IDs[  $^{N_{
m ID}^{
m cell} \mod 2}$  =1]

SFN\SubFrame	0	1	2	3	4	5	6	7	8	9
	MIB	014				OID 4				
1	SI1-BR	SI1			CID4 DD	SIB1				
- !	MIB MIB				SIB1-BR					
2	SI2-BR	SI2				SIB1				
3	MIB	0.2			SIB1-BR	0.5.				
	MIB									
4	SI3-BR			SI3		SIB1				
5	MIB				SIB1-BR					
0	MIB			CL4		CID4				
7	SI4-BR MIB			SI4	SIB1-BR	SIB1				
8	MIB				SIB I-BK	SIB1				
9	MIB				SIB1-BR	OID I				
10	MIB					SIB1				
11	MIB				SIB1-BR					
12	MIB					SIB1				
13	MIB				SIB1-BR					
14	MIB				OID4 DD	SIB1				
15	MIB				SIB1-BR	1				
16	MIB SI1-BR	SI1				SIB1				
17	MIB	311			SIB1-BR	וטוטו				
18	MIB				OIDT DIX	SIB1				
19	MIB				SIB1-BR					
20	MIB					SIB1				
21	MIB				SIB1-BR					
22	MIB					SIB1				
23	MIB				SIB1-BR					
24	MIB				0104.00	SIB1				
25 26	MIB MIB				SIB1-BR	SIB1				
27	MIB				SIB1-BR	SIDI				
28	MIB				OID I-DIX	SIB1				
29	MIB				SIB1-BR	0.5.				
30	MIB					SIB1				
31	MIB				SIB1-BR					
	MIB									
32	SI1-BR	SI1			015.4.55	SIB1				
33	MIB				SIB1-BR					
34	MIB SI2-BR	SI2				SIB1				
35	MIB	312			SIB1-BR	SIDT				
36	MIB				O.D. I DIX	SIB1				
37	MIB				SIB1-BR					
38	MIB					SIB1				
39	MIB				SIB1-BR					
40	MIB				015 / 55	SIB1				
41	MIB				SIB1-BR	CID4				
42 43	MIB MIB				SIB1-BR	SIB1				
43	MIB				אם-ו מוט	SIB1				
45	MIB				SIB1-BR	ומוטו				
46	MIB				J.J. DIX	SIB1				
47	MIB				SIB1-BR	1				
	MIB									
48	SI1-BR	SI1				SIB1				
49	MIB				SIB1-BR	ļ				
50	MIB				015 /	SIB1				
51	MIB				SIB1-BR	CID4				
52 53	MIB MIB				SIB1-BR	SIB1				
ეკ	INIIR	<u> </u>			SID I-BK			1		

SFN\SubFrame	0	1	2	3	4	5	6	7	8	9
54	MIB					SIB1				
55	MIB				SIB1-BR					
56	MIB					SIB1				
57	MIB				SIB1-BR					
58	MIB					SIB1				
59	MIB				SIB1-BR					
60	MIB					SIB1				
61	MIB				SIB1-BR					
62	MIB					SIB1				
63	MIB				SIB1-BR					
	MIB									
64	SI1-BR	SI1				SIB1				
65	MIB				SIB1-BR					
	MIB									
66	SI2-BR	SI2				SIB1				
67	MIB				SIB1-BR					
	MIB									
68	SI3-BR			SI3		SIB1				
69	MIB				SIB1-BR					
	MIB									
70	SI4-BR			SI4		SIB1				
71	MIB				SIB1-BR					
72	MIB					SIB1				

Table 7.7.2a-5: BR System Information Scheduling (TDD) for DL bandwidth > 5 MHz [  $N_{\rm RB}^{\rm DL}$  > 15 ] and odd physical layer cell Id [  $N_{\rm ID}^{\rm cell}$  mod 2 =1]

SFN\SubFrame	0	1	2	3	4	5	6	7	8	9
	MIB, SI1,			_		_				-
0	SI1-BR					SIB1				
1	MIB, SIB1-BR									
	MIB, SI2,									
2	SI2-BR					SIB1				
3	MIB, SIB1-BR									
	MIB, SI3,									
4	SI3-BR					SIB1				
5	MIB, SIB1-BR									
	MIB, SI4,									
6	SI4-BR					SIB1				
7	MIB, SIB1-BR									
8	MIB					SIB1				
9	MIB, SIB1-BR					015.4				
10	MIB					SIB1				
11	MIB, SIB1-BR					OID4				
12	MIB CIDA DD					SIB1				
13 14	MIB, SIB1-BR MIB					SIB1				
15	MIB, SIB1-BR					ומוט	-		-	
10	MIB, SIB1-BR						<del>                                     </del>		<del>                                     </del>	
16	SI1-BR					SIB1				
17	MIB, SIB1-BR					3101				
18	MIB					SIB1				
19	MIB, SIB1-BR					0.5.				
20	MIB					SIB1				
21	MIB, SIB1-BR									
22	MIB					SIB1				
23	MIB, SIB1-BR									
24	MIB					SIB1				
25	MIB, SIB1-BR									
26	MIB					SIB1				
27	MIB, SIB1-BR									
28	MIB					SIB1				
29	MIB, SIB1-BR									
30	MIB					SIB1				
31	MIB, SIB1-BR									
00	MIB, SI1,					OID4				
32 33	SI1-BR					SIB1				
33	MIB, SIB1-BR									
34	MIB, SI2, SI2-BR					SIB1				
35	MIB, SIB1-BR					וטוט				
36	MIB					SIB1				
37	MIB, SIB1-BR					J.J.				
38	MIB					SIB1				
39	MIB, SIB1-BR						İ		İ	
40	MIB					SIB1				
41	MIB, SIB1-BR									
42	MIB					SIB1				
43	MIB, SIB1-BR									
44	MIB					SIB1				
45	MIB, SIB1-BR									
46	MIB					SIB1				
47	MIB, SIB1-BR									
	MIB, SI1,					6:5				
48	SI1-BR					SIB1				
49	MIB, SIB1-BR					OID4				
50	MIB SIB4 BB					SIB1	1		<b> </b>	
51	MIB, SIB1-BR MIB					CID4	1		<del>                                     </del>	
52	IVIID			<u> </u>		SIB1	L	<u> </u>	1	<u> </u>

SFN\SubFrame	0	1	2	3	4	5	6	7	8	9
53	MIB, SIB1-BR									
54	MIB					SIB1				
55	MIB, SIB1-BR									
56	MIB					SIB1				
57	MIB, SIB1-BR									
58	MIB					SIB1				
59	MIB, SIB1-BR									
60	MIB					SIB1				
61	MIB, SIB1-BR									
62	MIB					SIB1				
63	MIB, SIB1-BR									
	MIB, SI1,									
64	SI1-BR					SIB1				
65	MIB, SIB1-BR									
	MIB, SI2,									
66	SI2-BR					SIB1				
67	MIB, SIB1-BR									
	MIB, SI3,									
68	SI3-BR					SIB1				
69	MIB, SIB1-BR									
	MIB, SI4,									
70	SI4-BR					SIB1				
71	MIB, SIB1-BR									
72	MIB					SIB1				
73	MIB, SIB1-BR									

Table 7.7.2a-6: BR System Information Scheduling (TDD) for DL bandwidth = 5 MHz

SFN\SubFrame	0	1	2	3	4	5	6	7	8	9
or reconstraints	MIB,	-		Ť			<u> </u>	-		
0	SI1-BR					SIB1				
1	MIB, SI1					SIB1-BR				
	MIB,									
2	SI2-BR					SIB1				
3	MIB, SI2					SIB1-BR				
_	MIB,									
4	SI3-BR					SIB1				
5	MIB, SI3					SIB1-BR	-			
6	MIB, SI4-BR					SIB1				
7	MIB, SI4					SIB1-BR	1			
8	MIB, SI4					SIB1				
9	MIB					SIB1-BR				
10	MIB					SIB1	†			
11	MIB					SIB1-BR				
12	MIB					SIB1				
13	MIB					SIB1-BR				
14	MIB					SIB1				
15	MIB					SIB1-BR				
	MIB,									
16	SI1-BR					SIB1				
17	MIB, SI1					SIB1-BR	1			
18	MIB					SIB1				
19	MIB					SIB1-BR	-			
20	MIB					SIB1				
21 22	MIB MIB					SIB1-BR	1			
23	MIB			-		SIB1 SIB1-BR	-			
24	MIB					SIB1				
25	MIB					SIB1-BR	1			
26	MIB					SIB1				
27	MIB					SIB1-BR	1			
28	MIB					SIB1				
29	MIB					SIB1-BR				
30	MIB					SIB1				
31	MIB					SIB1-BR				
	MIB,									
32	SI1-BR					SIB1				
33	MIB, SI1					SIB1-BR				
	MIB,					0154				
34	SI2-BR					SIB1				
35 36	MIB, SI2			-		SIB1-BR	-			
37	MIB MIB					SIB1 SIB1-BR	+			+
38	MIB			1		SIB1	+			+
39	MIB					SIB1-BR	1			
40	MIB					SIB1	1			
41	MIB					SIB1-BR	1			
42	MIB					SIB1				
43	MIB			L		SIB1-BR				
44	MIB					SIB1				
45	MIB					SIB1-BR				
46	MIB			1		SIB1	1			
47	MIB					SIB1-BR	1			
40	MIB,					OID4				
48	SI1-BR					SIB1	1			1
49 50	MIB, SI1 MIB			1		SIB1-BR SIB1	+			+
50	MIB			1		SIB1-BR	+			
52	MIB			1		SIB1	+			+
53	MIB					SIB1-BR	+			+
54	MIB					SIB1	1			
<del></del>	טווא	1	ı	1	i.	וטוט	1	l	1	1

SFN\SubFrame	0	1	2	3	4	5	6	7	8	9
55	MIB					SIB1-BR				
56	MIB					SIB1				
57	MIB					SIB1-BR				
58	MIB					SIB1				
59	MIB					SIB1-BR				
60	MIB					SIB1				
61	MIB					SIB1-BR				
62	MIB					SIB1				
63	MIB					SIB1-BR				
64	MIB, SI1-BR					SIB1				
65	MIB, SI1					SIB1-BR				
66	MIB, SI2-BR					SIB1				
67	MIB, SI2					SIB1-BR				
68	MIB, SI3-BR					SIB1				
69	MIB, SI3					SIB1-BR				
70	MIB, SI4-BR					SIB1				
71	MIB, SI4					SIB1-BR				
72	MIB					SIB1				
73	MIB					SIB1-BR				

# 7.7.3 System information modification

For system information modification, the same rules as defined in clause 7.7.1 are applied.

The SFN and the H-SFN for the start of modification period are calculated by TTCN. The modified system information and the calculated SFN, H-SFN are provided in the ASP SYSTEM\_CTRL\_REQ.

#### 7.7.3.1 Non-PWS System Information modification

The modification of system information is notified by paging messages containing the *systemInfoModification* (normal DRX) or *systemInfoModification-eDRX* (extended DRX). The paging messages are sent during one modification period before broadcasting the modified system information for normal DRX, and within a Paging Time Window (PTW) for extended DRX. The paging messages are sent on paging occasions (PO) within the paging frames (PF). With the default paging and sysinfo parameters provided in TS 36.508 [3] PO is set to 9 for FDD and 0 for TDD.

In case the UE is configured by the SS with an extended DRX cycle and the cell indicates support for eDRX in System Information, eDRX is performed. See to TS 36.304 [14], clause 7.3

#### 7.7.3.1.1 UE in Idle\_mode

#### 7.7.3.1.1.1 Paging in DRX when P-RNTI transmitted on PDCCH

In the case of normal DRX, the paging frames calculation is based on the UE identity (see to TS 36.304 [14], clause 7). With:

defaultPagingCycle=128
nB=oneT
modificationPeriodCoeff=n4

it results in 4 paging messages to be sent on the paging occasions during the modification period in the frames of:

SFN mod  $128 = (UE\_ID) \mod 128$ .

#### 7.7.3.1.1.2 Paging in extended DRX

In the case of eDRX, the DRX cycle is longer than the modification period and the parameter is the Paging Hyperframe (PH) and refers to the hyper SFN (H-SFN) in which the UE starts monitoring POs during a Paging Time Window (PTW). The H-SFN is broadcasted by the cell and increments by one when the SFN wraps around. When a change notification is received, the UE acquires the updated system information at the next H-SFN boundary defined by:

#### H-SFN mod 256 = 0

If the UE is configured with a  $T_{eDRX}$  cycle of 512 radio frames, it monitors POs as defined on normal DRX with parameter T=512, otherwise it will monitor POs calculated as normal DRX only (as per clause 7.7.3.1.1.1 or 7.7.3.1.1.3) within the periodic PTW configured for the UE. The calculation of the bounds for the PTW are UE-specific and described on TS 36.304 [14] clause 7.3.

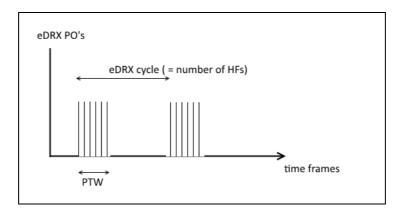


Figure 7.7.3.1.1-1: Paging cycles in eDRX idle mode

#### 7.7.3.1.1.3 Paging in DRX when P-RNTI transmitted on MPDCCH

BL/CE UEs can be notified using Direct Indication information or paging message.

For BL/CE UEs, the paging frames calculation is based on the UE identity (see to TS 36.304 [14], clause 7.1). With:

defaultPagingCycle=128 nB=oneT modificationPeriodCoeff=n4 number of paging narrowbands=1 SystemInformationBlockType1-BR modification period = 512 frames SIs-BR modification period = 512 frames

The paging occasion calculation is resulting in the frames of: SFN mod 128 = (UE\_ID) mod 128. The Paging Narrowband (PNB) is resulting in PNB=0 and then resulting in the Narrow Band used for MPDCCH defined in clause 7.3.3.9.1.

One paging message is sent on the calculated paging occasion before the start of SystemInformationBlockType1-BR modification period. When both SystemInformationBlockType1-BR and SIs-BR are modified, their respective modification period starts may not match:

- When they match, SS is configured with the modified SystemInformationBlockType1-BR and SIs-BR in one ASP
- When they do not match, SS is configured with the modified SystemInformationBlockType1-BR and SIs-BR in two different ASPs with activation time set to the start of the respective modification periods.

#### 7.7.3.1.2 UE in connected mode

When the UE is in connected mode, paging messages are sent on the paging occasions of each frame within the paging cycle throughout a modification period. This results in 128\*4 consecutive paging messages to be sent during the modification period.

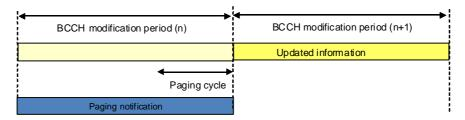


Figure 7.7.3.1.2-1: Paging notification UE in connected mode

For ETWS and/or CMAS capable UEs in connected mode, paging messages are sent on the paging occasions of each frame within the last paging cycle of the modification period. This results in 128 consecutive paging messages to be sent during the modification period.

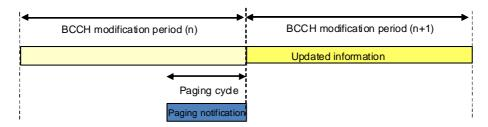


Figure 7.7.3.1.2-2: Paging notification for ETWS and/or CMAS capable UE in connected mode

#### 7.7.3.2 PWS System Information modification

The modification of system information for ETWS and CMAS notification is notified by paging messages. The transmission of system information notification is not necessarily at the beginning of a modification period.

When the UE is in idle mode, the paging frames calculation is the same as defined in clause 7.7.3.1.1.

When the UE is in connected mode, paging messages are sent on the paging occasions of each frame during a paging cycle. This results in 128 consecutive paging messages to be sent. The transmission of the first paging message and the first system information notification are simultaneous and are sent at the beginning of a paging cycle.

# 7.8 Timers and Timing Considerations

A timer is set at the beginning of each test case to guard against system failure. Behaviour on expiry of this guard timer shall be consistent for all test cases.

A watchdog timer can be specified for receive statements in order to reduce blocking time when a test case has already failed. Watchdog timers are a kind of TTCN auxiliary timer. When a watchdog timer is used to control a receive event, its expiry does not need to be handled explicitly in the test case, but will lead to a fail or inconclusive verdict due to handling in the default behaviour.

In idle mode operations, an idle mode generic timer is specified for receive statements if the test case specification does not explicitly specify a wait time for the specific test step or test purpose. The expiry of this idle mode generic timer is at least 6 minutes to safely cover most test scenarios.

The watchdog timer and the idle mode generic timer are only to be used inside the test case test body; if the timer expires a fail verdict is applied.

It is the TTCN responsibility to ensure that appropriate timer values are being used.

Tolerances (as described in TS 36.508 [3]) are not applicable to guard timers, idle mode generic timers and watchdog timers.

In general timers of less than 500 ms shall not be implemented by TTCN timers but controlled by usage of the timing information provided by the SS (This is based on an estimate of the system delay). To achieve this, there will be cases when a DL message is scheduled at a specific point in time. This shall be done by adding at least 100 ms to the current time.

If Timing is 'now' the SS shall schedule the data transmission or the (re)configuration in the next available sub-frame, but will ensure that this period is less than 80 ms.

# 7.8.1 Auxiliary timers

For practical reasons, the TTCN can include timers that are not specified as part of the expected sequence. These timers are documented below.

RLC and PDCP watchdog timer.

# 7.8.2 RRC timers reconfiguration

Considering the allowed UE accuracy for the RRC timer T3xx being between 100 ms and 2.5 % of T3xx (see TS 36.133 [37]), the TTCN applies the RRC net timers tolerance as MAX (10% of T3xx, (100 ms + 5 RTT)), whereby:

FDD: 10 % of T3xx or 140 ms whichever is higher.

TDD: 10 % of T3xx or 155 ms whichever is higher.

## 7.8.3 MAC TA timer reconfiguration

Considering that the UE applies new values for MAC timers not before restart of the timer (see TS 36.321 [16], clause 5.8), when the TA timer is changed at the UE, a delay in TTCN will be added so as to allow SS to transmit Timing advance MCE (based on current periodic Timing advance configuration) and hence resulting in restart of TA timer at UE with new value.

# 7.8.4 Non-protocol timers

Time durations or periods in the test specification without corresponding references in the core specifications are considered as non-protocol timers for which no timer tolerances are applied in the TTCN.

# 7.8.5 Timing information

For scheduling of DL data or UL Grant, when timing information is explicit, the timing provided by TTCN corresponds to the time at which the SS shall transmit to the UE the (M)PDCCH carrying the DCI message.

#### 7.9 Error Indication

There are several situations on lower layer in which SS shall raise an error rather than trying to resolve the problem. This is done by sending a SystemIndicationError to the test case. SS shall raise an error in the following cases:

- HARQ retransmissions (applicable when SS is configured to indicate HARQ retransmissions as errors):
  - HARQ CRC error for UL data;
  - HARQ NACK from the UE unless SS is configured to report HARQ ACK/NACK.
- Paging, System information exceeds max. number of resource blocks.
- Configuration: max. number of resource blocks specified for a channel exceeds system bandwidth.
- When in User-Plane a DL PDCP PDU or SDU not fitting into one TTI is sent with Harq Process being explicitly specified.
- SS gets invalid TimingInfo for TDD from the test case.

- SS detects contradiction of UL grant(s) and TDD configuration.
- Data scheduled for the same TTI does not fit into an available transport block.

Further error conditions are specified in annex D.

#### 7.10 Race Conditions

When two uplink messages are sent from the UE within a very small amount of time, they may be received in either order in the TTCN if they are received on different ports. This may cause a race condition which is due to the snapshot mechanism in TTCN. In these cases, the TTCN will accept the messages in either order and then compare the timestamps of both messages to ensure they were sent in the correct order.

For UL messages received at a single port, there are normally no race conditions, with the exception of the SRB port where the following rules shall be fulfilled, in order to achieve an ordered UL message queue:

- UL messages are queued according to the timing information.
- UL messages with the same timing information are queued according to the logical channel priority with the "higher-first-in" principle.

#### 7.11 Radio Link Failure

A radio link failure shall be triggered by switching the downlink power level of the source cell to the value for non-suitable "Off" for the time period of least T310 + time it takes to receive N310 consecutive out-of-sync indications from lower layers (non-suitable "Off" is defined in TS 36.508 [3], whereas T310 and N310 are defined in TS 36.331 [19]).

If the RRC re-establishment procedure is used in a radio link failure context, it shall be realised by using two cells.

# 7.12 Test method for RRC signalling latency

Test cases testing RRC signalling latency will need special test method. The PUCCH synchronisation state of UE influences the test method. Following 2 different ways in which the UE's completeness of procedure can be probed are considered:

- 1. UE is still PUCCH synchronized and can respond to uplink grants.
- 2. UE needs a RACH procedure and hence RACH procedural delays add upon the actual procedure delay.

# 7.12.1 Procedure delays in PUCCH synchronized state

For latency tests there may be up to 4 HARQ retransmissions in DL (corresponding to the default configuration of the SS) but HARQ retransmissions in UL cannot be compensated, i.e. any HARQ error in UL shall result in an inconclusive verdict for the test case (otherwise a UE may get fail due to a HARQ error).

Figure 7.12.1-1 demonstrates the latency check procedure that will be applied when UE is in PUCCH synchronized state and can respond to uplink grants.

SS is configured to report ACK/NACK received from UE, to TTCN.

NOTE: Due to L2 signalling (e.g. RLC STATUS PDUs) it is necessary to limit the reporting of UL HARQ ACK/NACK to the time between sending of the RRC message and receiving the ACK.

By default SS is configured to retransmit any DL MAC PDU max 4 times.

To avoid unexpected side effects the Time Alignment timer needs to be set to infinity and the SS shall be configured to not send any Timing Advance MAC control elements during the latency tests (since this may result in additional ACK/NACK)

The SS shall be configured to report HARQ errors and in the case of an UL HARQ error, an inconclusive verdict is assigned.

In the case of HARQ retransmissions in DL the HARQ RTT Timer according to TS 36.321 clause 7.7 [16] is

- 8 for FDD
- 10 for TDD configuration 1 in case the DL PDU is sent in subframe 4 (as per default; see Table 7.12.1-1).

For type B FDD half-duplex, the restrictions provided in subclause 7.26 shall be respected. This results in an RTT of 10.

For Cat M1, explicit timing is applied with T<sub>0</sub> pointing to PDSCH.

The SS shall schedule DL retransmission at 4th TTI for FDD and TDD since reception of the NACK.

Let N be the max allowed delay for procedure.

TTCN schedules at time T1 a DL message to the UE.

TTCN schedules UL grants at

```
\begin{split} &T_2(k) = T_1 + N + 1 + \Delta_1 + k * RTT; \\ &\text{with} \\ &k = 0..4; \text{ number of HARQ retransmission in DL} \\ &RTT = 8 \text{ (FDD)} \\ &RTT = 10 \text{ (TDD)} \\ &\Delta_1 = 0 \text{ (FDD)} \\ &\Delta_1 = 0..3 \text{ (TDD; possible UL subframe uncertainty since not all subframes can be used for UL)} \\ &\text{Example:} \\ &\text{given TDD; DL PDU sent at subframe 4; N=10} \\ &\Rightarrow \Delta_1 = 1 \text{ since UL grant cannot be scheduled for subframe 5 but needs subframe 6 (36.213 [30] cl.8.0)} \end{split}
```

The UL data is sent by the UE at

 $T_3(K) = T_2(K) + 4 + \Delta_2$  with  $\Delta_2 = 0$  for FDD and  $\Delta_2 = 0..3$  for TDD and K is the value of k corresponding to which a HARQ Ack is received

The latency requirements are fulfilled when

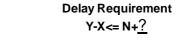
$$T_3(K) - T_1 = N + 5 + \Delta_1 + \Delta_2 + K * RTT$$

Looking at TDD configuration 1 in detail it can be shown that  $\Delta = \Delta_1 + \Delta_2 = 0$ .. 3

```
\Rightarrow T<sub>3</sub>(K) - T<sub>1</sub> = N + 5 + \Delta + k * RTT; with \Delta = 0 .. 3
```

#### NOTE:

as long as N is a multiple of 5ms, given T1 is at 4th TTI for TDD configuration 1 we get  $\Delta = 3$  ( $\Delta_1 = 1$  and  $\Delta_2 = 2$ , 36.213 [30] cl.8.0)



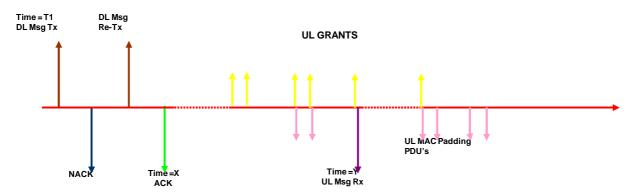


Figure 7.12.1-1: Delays in PUCCH synchronized state

**Subframe** 0 2 3 5 6 8 9 **Configuration 1** D S U U D D S U U D Delay from DL to Ack/Nack [TTIs] 6,7 4 6,7 4 Delay from NCK to re tx [TTIs] 4 6 4 6 RTT 11 10 10 11 10 10

Table 7.12.1-1: TDD configuration 1

# 7.12.2 Procedure delays when RACH procedure required

Figure 7.12.2-1 demonstrates the latency check procedure that will be applied when UE is not PUCCH synchronized state needs RACH procedure.

PRACH configuration index is set as 14 for FDD, 12 for TDD which allows UE to send Preamble in any frame at any subframe.

SS is configured to report ACK/NACK, PRACH preambles received from UE.

By default SS is configured to retransmit any DL MAC PDU max 4 times [1 Transmission and 4 Retransmission].

Let N be the max allowed delay for procedure.

TTCN schedules at time T1, DL message to the UE. This is achieved using Time stamps in send ASP's.

The time difference between the ACK and the reception of PRACH preamble will be checked against N plus any Interruption time (TS 36.133 [37]) and verdict is assigned, when  $(Y-X) \le N + T$  interrupt  $+ \Delta$ :

 $\Delta = 0$  for FDD;

 $\Delta = 3TTI$  for TDD, where 3TTI is UL subframe uncertainty.

If cell change occurs, cell timing differences, Frame number offsets need to be included for procedural delay evaluations.

#### **Delay Requirement** Y-X<= N + Tinterrupt+?

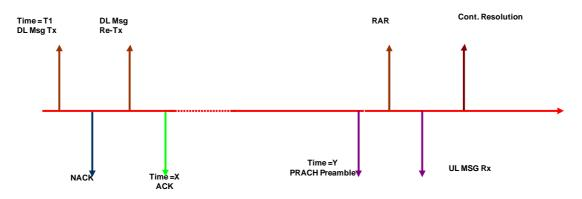


Figure 7.12.2-1: Delays when RACH procedure needed

#### 7.13 RLC test method for scheduled data

The test loop mode is applied to the RLC tests. The allowed SS delay for sending data (< 80 ms) is comparable to the default values of the RLC timers. In order to ensure a unique TTCN implementation of the RLC test cases and the deterministic test result, independent from the SS platforms and UEs, scheduled data method can be applied to the test.

The scheduled data method is suitable to the RLC test if:

Receiving multiple UL RLC SDUs is expected in the test; the UE may send a STATUS PDU in addition.

Time measurement is required for the looped back RLC SDUs.

DL RLC PDUs are sent on consecutive TTIs; the subframe numbers to be applied are relevant in TDD.

Table 7.13-1 illustrates the data scheduling in the RLC test.

Table 7.13-1: Scheduled RLC test events

Sched	Scheduled timing		t1 (see note 1)	t2
Test event	Multiple SDUs	Obtain the	Send DL data	Provide UL grant (see note 2)
descriptions	descriptions Time measurement		Send DL data	Receive UL data
	DL data in TDD		Send 1 <sup>st</sup> DL data	Send subsequent data (see note 3)
NOTE 1: (t1-t0)	> 400		ad SS may dalay tima	(

≥ 100 ms which is greater than the allowed SS max. delay time, 80 ms.

NOTE 2: (t2-t1) = 60 ms, this duration will allow the UE transmitting max. 3 scheduling requests (every 20 ms once) after the UL data to be looped back being available at the UE without going onto PRACH.

NOTE 3: The applied TDD subframe numbers 4, 5, 9, 10, 14, 15, 19, 20, 24, 25,...

If the test case prose does not indicate timely restrictions for the scheduling, sequential sending events are scheduled in consecutive TTIs.

NOTE 1: For TDD configuration 1, the subframes 0, 4, 5 and 9 are considered as consecutive.

NOTE 2: Scheduling may imply to execute the test steps in the TTCN in an order different from the order given in the test case prose. However, the sequence of the events over the air follows the prose description.

# 7.14 IP packets for Loopback Mode

# 7.14.1 IP packets used for Loopback Mode A

It is irrelevant which kind of data is used in loopback mode A. Some PDCP test cases however specify to use IP packets. In these cases, an ICMPv4 ECHO REPLY shall be used with a valid IP header checksum and valid ICMP checksum.

## 7.14.2 IP packets used for Loopback Mode B

According to TS 36.509 [4], the UE performs loopback mode B above the UL TFT entity. Therefore IP packets need to match the packet filters signalled to the UE according to TS 36.508 [3], clause 6.6.2:

a) IP packets used when a dedicated bearer is configured with packet filters #1 and #2

When the UE gets configured via NAS signalling with packet filters #1 and #2 according to TS 36.508 [3] clause 6.6.2 the IP packets shall fulfil the following requirements:

#### Protocol:

UDP referred to packet filter #1 and #2

#### IP addresses:

Referred to TS 36.508 [3], table 6.6.2-3, note 1 source and destination IP address are the same.

#### Ports:

packet filter #1 specifies DL filter ⇒ IP packet's source port shall match remote port of packet filter #1.

packet filter #2 specifies UL filter ⇒ IP packet's destination port shall match remote port of packet filter #2.

To summarize, on dedicated bearers for loopback mode B, UDP packets used shall match the packet filters configured at the UE side. The UDP packets, having no specific content, shall have the correct header checksum and UDP checksum. On the default bearer, any other packets can be used, as an example, ICMPv4 ECHO REPLY similar as for loopback mode A.

b) IP packets used when a dedicated bearer is configured with packet filters #6 and #7

When the UE gets configured via NAS signalling with packet filters #6 and #7 according to TS 36.508 [3] clause 6.6.2 the IP packets used on the dedicated bearer shall fulfil the following requirements:

#### Protocol:

ICMP or ICMPv6 depending on the packet filters being for IPv4 or IPv6

#### IP addresses:

The same network address shall be used for the source and destination address of the IP packet as used as remote address for the packet filters.

If there are IP packets to be used on the default bearer too, they can be the same as for the dedicated bearer but with the UE's address being used for the source and destination address.

c) IP packets used for default bearer when no associated dedicated bearer is configured

When there is no dedicated bearer and therefore no packet filters being configured any valid IP packet may be used for loopback mode B on a default bearer.

#### 7.15 Connected Mode DRX

The SS shall support connected mode DRX according to TS 36.321 [16], i.e. the SS shall not send any data to the UE while the UE is not monitoring the PDCCH. To achieve this, the SS needs to estimate the UE's Active Time by considering the on-duration as well as the drx-inactivity timer:

on-duration:

The on-duration can be derived from the SS' DRX configuration.

drx-inactivity timer:

According to TS 36.321 [16], clause 5.7 at the UE the drx-inactivity timer is started or restarted during the Active Time whenever PDCCH indicates a new transmission (DL or UL).

There is no activation time for the configuration of DRX at the UE and it is not acceptable just to consider the on-duration after re-configuration of the UE (for DRX\_L according to TS 36.508 [3] the DRX cycle is 1.28 s); instead the drx-inactivity timer needs to be taken in account after DRX reconfiguration as well.

The following rules shall be applied to achieve synchronisation of SS and UE:

- 1. SS shall consider drx-inactivity timer as restarted at the UE whenever the UE is addressed on the PDCCH (DL data or UL grant).
- 2. When there is a scheduling request sent by the UE, SS assigns a grant independent of DRX; when sending out that grant on PDCCH SS considers drx-inactivity timer as (re-)started (as per 1. above).
- 3. For all DL messages scheduled with specific timing information SS shall send the data at the given time irrespective of current DRX configuration.
- 4. DRX (re-)configuration:
  - a) when DRX has not been configured at the UE yet:
    - a1) TTCN will configure the SS just before the sending out the RRCConnectionReconfiguration message configuring DRX at the UE; no other send-events between the reconfiguration of the SS and sending the RRC message shall be scheduled in TTCN.
    - a2) TTCN will schedule sending of the RRCConnectionReconfiguration message configuring DRX with specific timing information.
  - b) Reconfiguration of DRX at the UE: Same as a) but:
    - b1)TTCN shall schedule sending of the RRCConnectionReconfiguration according to the old DRX configuration (i.e. the SS does not need to cache the new configuration).
  - c) RRC connection release:
    - c1) TTCN will release DRX at the SS just after the RRC connection release procedure.
- 5. There shall be no parallel data on any DRBs during DRX reconfiguration.

NOTE: Timing requirements in the DRX test cases:

a) The drx-Inactivity Timer shall be long compared to the duration between sending RRCConnectionReconfiguration and receiving RRCConnectionReconfigurationComplete (> 50 ms). It ensures the SS in-time sending of the RLC STATUS PDU.

or

b) The drx-cycle shall be short compared to the RLC timers applied for SRB1.

Figure 7.15-1 illustrates DRX (re)configuration at the SS and the UE.

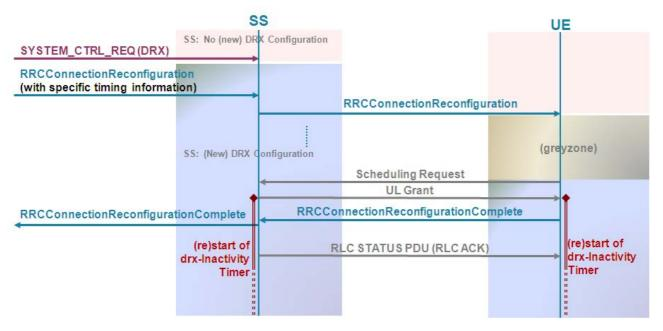


Figure 7.15-1: DRX (Re)configuration

- NOTE 1: Between RRCConnectionReconfiguration and RRCConnectionReconfigurationComplete the UE may send a separate RLC STATUS PDU to acknowledge the RRCConnectionReconfiguration, but that does not affect the principle as long as SS applies rule 2.
- NOTE 2: During the "greyzone" SS does not know about DRX configuration at the UE; during that period according to rule 4a1 and rule 5 there is no data to be sent by SS.

The TTCN (re)configures the connected mode DRX in SS for the test cases if DRX\_S is applied (Ref. TS 36.508 [3]. The (re)configuration of DRX\_L in SS is FFS.

Together with DRX, the SS shall implement eDRX for which an extended longDRX-Cycle can be configured. The values of eDRX cycle can be of 5.12 and 10.24s for connected mode. When TTCN configures the eDRX cycle on the SS alongside the DRX configuration, the SS shall apply it.

For test case 7.1.6.1 and 7.1.6.2, DRX will not be activated at the SS. Periodic UL grants every 5ms (suitable for both FDD and TDD and less than drx-InactivityTimer 6ms) will be allocated to the UE during the steps configuring test case specific DRX parameters of the test case to prevent UE from activating DRX; These grants may result in padding MAC PDU's transmitted by UE, which will be received by SS MAC and discarded.

# 7.16 Handover Sequences

# 7.16.1 Sequence of inter-cell handover

In general, the Inter-Cell handover is done without activation time, i.e. the timing information for configuration of the SS and sending of the RRCConnectionReconfiguration is 'Now'.

The sequence may be interrupted if other events need to be handled. E.g. when a TAU procedure is performed in the target cell and there are procedures left to be executed on the source cell.

- 1. Transfer of the PDCP Count for AM DRBs from source to target cell:
  - a) Source Cell: Get PDCP COUNT.
  - b) Target Cell: Set PDCP COUNT.

NOTE 1: There shall be no further sending/receiving of AM DRB data before the HO has been done.

2. Target Cell: Inform the SS about the HO and about the source cell id.

3. Target Cell: Configure RACH procedure either dedicated or C-RNTI based.

4. Target Cell: Activate security.

NOTE 2: For AM DRBs the PDCP count is maintained (for SRBs and UM DRBs the PDCP count is reset).

5. Target Cell: configure DRX (if necessary).

NOTE 3: As long as the DRX configuration is not modified by the RRCConnectionReconfiguration the target cell gets the same DRX configuration as the source cell.

NOTE 3A: According to TS 36.331 clause 5.5.6.1 the measurement gap configuration is released at the UE due to the handover, therefore nothing needs to be configured at the target cell regarding measurement gaps.

6. Source Cell: Stop periodic TA.

NOTE 4: Unless explicitly specified UL grant configuration keeps configured as per default at the source cell.

7. Target Cell: Configure UL grant configuration ("OnSR", periodic TA is not started).

8. Source Cell: Send RRCConnectionReconfiguration.

9. Target Cell: Receive RRCConnectionReconfigurationComplete.

10. Target Cell: Start periodic TA.

11. Target Cell: Inform the SS about completion of the HO (e.g. to trigger PDCP STATUS PDU).

12. Target Cell: Re-configure RACH procedure as for initial access.

12a. Target Cell: Configure measurement gap configuration (if necessary).

13. Source Cell: Reset SRBs and release DRBs.

14. Source Cell: Release DRX and MeasGapConfig configuration.

# 7.16.1a Sequence of inter-cell CA handover (more than one CC before and after handover)

The Inter-Cell handover is done with activation time, i.e. the timing information for configuration of the SS and sending of the RRCConnectionReconfiguration is explicit. Time 'T' is set to 700 ms in advance of the handover, time T1 = T + 10 ms and time T2 = T + 20 ms.

At Time T, steps 1-3:

- 1. Source Pcell: Configure source primary cell for stop of automatic Time alignment MCE transmission by SS
- 2. Target Pcell: Configure target pcell for no RACH response transmission
- 3. Source Pcell: Schedule the transmission of RRC Connection Reconfiguration message to UE requesting Handover to target Pcell and Scell

At time T2, steps 4-5:

- 4. Target Pcell: If target Pcell is same as source Scell, configure SS for target Pcell to be converted from a Scell to Pcell
- 4a. Configuration of DRBs at the target PCell
- 5. Transfer of the PDCP Count for AM DRBs from source to target Pcell:
  - a) Source PCell: Get PDCP COUNT.
  - b) Target PCell: Set PDCP COUNT.

NOTE 1: There shall be no further sending/receiving of AM DRB data before the HO has been done.

At time T1, steps 6-12:

- 6. Target PCell: Inform the SS about the HO and about the source Pcell id.
- 7. Target PCell: Configure RACH procedure either dedicated or C-RNTI based.
- 8. Target PCell: Activate security.
- NOTE 2: For AM DRBs the PDCP count is maintained (for SRBs and UM DRBs the PDCP count is reset).
- 9. Target PCell & Target Scell: configure DRX.
- NOTE 3: As long as the DRX configuration is not modified by the RRCConnectionReconfiguration the target cell gets the same DRX configuration as the source cell.
- NOTE 4: According to TS 36.331 clause 5.5.6.1 the measurement gap configuration is released at the UE due to the handover, therefore nothing needs to be configured at the target cell regarding measurement gaps.
- 10. Target PCell: Configure UL grant configuration ("OnSR", periodic TA is not started).
- 11. Target PCell: Configure Target Pcell as Pcell.
- 12. Target SCell: Configure Target Scell for
  - 12.1 Configure RACH procedure C-RNTI based.
  - 12.2 Configure UL grant configuration ("OnSR", periodic TA is not started).
  - 12.3 Configure target SCell as Scell with new Pcell association.

After time T2 (without activation time):

- 13. Target PCell: Receive RRCConnectionReconfigurationComplete.
- 14. Target PCell: Start periodic TA.
- 15. Target PCell: Inform the SS about completion of the HO (e.g. to trigger PDCP STATUS PDU).
- 16. Target PCell: Re-configure RACH procedure as for initial access.
- 16a. Target Pcell & TargetSCell: Configure measurement gap configuration (if necessary).
- 17. Source PCell: If source Pcell is not target Scell, reset SRBs and release DRBs.
- 18. Source Pcell: If source Pcell is not target Scell, configure from Pcell to normal cell.
- 19. Source Pcell: If source Pcell is not target Scell, Release DRX and MeasGap configuration
- 20. Source SCell: If source Scell is neither target Pcell or Scell, Release DRX and MeasGapConfig configuration.
- 21. Source Scell: If source Scell is neither target Pcell or Scell, configure from Scell to normal cell.
- 22. Source Scell: If source Scell is neither target Pcell or Scell, Configure UL grant configuration ("OnSR", periodic TA is not started).

# 7.16.2 Sequence of intra-cell handover

For Intra-Cell handover dedicated timing information is used: the sequence starts at time T with sending of the RRCConnectionReconfiguration. T is set to 300 ms in advance of the handover.

- 0. Before T: Get PDCP count for AM DRBs.
- 1. At T: Send RRCConnectionReconfiguration.
- 2. At T + 5ms: Release SRBs and DRBs.

- 3. At T + 5ms: Configure RACH procedure either dedicated or C-RNTI based.
- NOTE 1: Since the RACH procedure may require a new C-RNTI to be used it cannot be configured before sending out the RRCConnectionReconfiguration.
- 3A At T + 5ms: Release MeasGapConfig configuration.
- NOTE 2: According to TS 36.331, clause 5.5.6.1 the measurement gap configuration is released at the UE due to the handover, therefore MeasGapConfig is released unless a new measurement gap configuration is explicitly given in the RRCConnectionReconfiguration.
- 4. At T + 10ms: (Re-) configure SRBs and DRBs.
- 5. At T + 10ms: Re-establish security, disable TA transmission.
- NOTE 3: For AM DRBs the PDCP count is maintained while for SRBs and UM DRBs the PDCP count is reset.
- 6. (after step 5) Receive RRCConnectionReconfigurationComplete.
- 7. (after step 6) Re-configure RACH procedure as for initial access, enable TA transmissions.
- 8. (after step 7) Restore the PDCP count for AM DRBs.

# 7.16.3 UL Grants used in RA procedure during handover

In the Random Access Procedure a grant is assigned to the UE by the Random Access Response and another grant, as initial grant, is assigned for contention resolution.

When UL data is pending, the UE will try to put as much data into given grants as possible, i.e. it will segment the user data and send it e.g. with the initial grant if possible. To avoid this segmentation of user data, the grants assigned during handover will be set in TTCN to:

Grant assigned by Random Access Response: 56 bits.

Initial grant: 104 bits.

- NOTE 1: According to TS 36.321 [16], clause 5.1.4, 56 bits are the minimum grant which can be assigned by the Random Access Response. That is sufficient to convey C-RNTI (3 bytes) and short BSR (2 bytes) or long BSR (4 bytes) but even with short BSR the remaining 2 bytes are not sufficient to convey any segment of the RRCConnectionReconfigurationComplete (at least 4 bytes).
- NOTE 2: The RRCConnectionReconfigurationComplete (9 bits) shall completely be conveyed in the initial grant of RA procedure. This requires a minimum of 10 bytes (1 byte MAC header + 2 bytes RLC header + 5 bytes PDCP header + 2 bytes payload). Additionally an optional PHR MAC element (2 bytes) needs to be considered since the PHR has higher priority than the MAC SDU. Any further user data would require a minimum of 5 additional bytes (2 bytes MAC header + 2 bytes RLC header + 1 byte payload).

# 7.17 Simulation of PDCP MAC-I Failure in UE

PDCP integrity protection test cases 7.3.4.x have the requirement to trigger MAC-I failures in UE for downlink messages; to achieve the MAC-I failure in UE two methods are specified in the subsequent sub clauses.

# 7.17.1 Integrity and ciphering not yet activated

UE has not yet started Integrity protection and it is required to trigger MAC-I failure for the PDCP PDU carrying RRC SecurityModeCommand starting integrity with one of integrity protection algorithms. Further a conformant UE will respond with SecurityModeFailure without any integrity protection.

This is achieved by:

Not configuring SS PDCP to start integrity and ciphering with selected algorithm.

RRC SecurityModeCommand is sent indicating Integrity protection through the desired algorithm.

Normal behaviour of PDCP layer in SS will include all zeros in MAC-I.

This results in MAC-I failure as UE will calculate the XMAC-I with indicated algorithm.

# 7.17.2 Integrity and/or ciphering already activated

UE has started Integrity protection (ciphering configured with possibly non null algorithm) and it is required to trigger MAC-I failure for the PDCP PDU carrying an RRC UECapabilityEnquiry message. A conformant UE will trigger an RRCConnectionReestablishment procedure.

This is achieved by:

Configuring SS PDCP to use a different Integrity algorithm other than used by UE (i.e. if UE is configured to use AES, SS is configured to use SNOW3G and vice versa).

Ciphering is configured at SS side same as in UE side.

The MAC-I included by SS PDCP will be as per new algorithm.

UE will calculate XMAC-I based on its own algorithm which is different from the algorithm SS has used and will result in MAC-I failure.

# 7.18 RRC Connection Release Sequence

According to TS 36.331 [19], clause 5.3.8.3, after reception of the RRCConnectionRelease the UE may either wait 60 ms or for indication of acknowledgement from lower layer. After the RRC connection release there are cases where the UE may immediately come up with an RRC connection request. This requires scheduled release of resources at the SS:

1. At T: Send RRCConnectionRelease, stop UL grants.

2. At T + 5ms: Release security.

3. At T + 10ms: Release DRX configuration at the SS.

3A At T + 15ms: Release measurement gap configuration at the SS.

4. At T + 50ms: no action.

5. At T + 55ms: Release SRBs and DRBs.

6. At T + 60ms: (Re-)configure SRBs.

7. Delay of 840ms (NOTE)

T is set to 300ms in advance of RRC connection release.

NOTE: The delay ensures that the UE is camping on the serving cell again to avoid side effects e.g. due to subsequent power level changes. It does not affect any sending of messages by the UE. The delay 840ms is chosen to ensure the UE is re-camping on the cell and has read relevant system information, MIB, SIB1, SIB2 and all other SIs.

# 7.18a RRC Connection Release Sequence for BL/CE UE

According to TS 36.331 [19], clause 5.3.8.3, after reception of the RRCConnectionRelease the UE may either wait 1250 ms for a BL/CE UE or for indication of acknowledgement from lower layer. After the RRC connection release there are cases where the UE may immediately come up with an RRC connection request. This requires scheduled release of resources at the SS:

1. At T: Send RRCConnectionRelease,.

2. At T + 5ms: Release security.

3. At T + 10ms: Release DRX configuration at the SS.

3A At T + 15ms: Release measurement gap configuration at the SS.

4. At T + 200ms: stop UL grants (NOTE 1).

5. At T + 205ms: Release SRBs and DRBs.

6. At T + 210ms: (Re-)configure SRBs.

7. Delay of 1880ms(1040 +840) (NOTE 2)

T is set to 300ms in advance of RRC connection release.

NOTE 1: The delay of 200ms added for release of UL grant is to allow UE to send an UL RLC Ack for *RRCConnectionRelease*. It is selected to be small enough so as to not impact successive cell selection and long enough that both CE mode A and B type UE's can be catered.

NOTE 2: The delay ensures that the UE is camping on the serving cell again to avoid side effects e.g. due to subsequent power level changes. It does not affect any sending of messages by the UE. The delay 840ms is chosen to ensure the UE is re-camping on the cell and has read relevant system information, MIB, SIB1, SIB2 and all other SIs. The 1880 ms is 1.25s - 210ms.

# 7.19 DL CCCH Message and Contention Resolution MAC Control Element transmission in one MAC PDU or in separate MAC PDUs

When the contention based RACH procedure is being executed (RRC Connection Establishment or RRC Connection Reconfiguration), in general the contention resolution MAC control element and the DL RRC PDU (RRC Connection Setup/RRC Connection Reject/RRC Connection Re-establishment/RRC Connection Re-establishment Reject) are sent in one MAC PDU. This is achieved by pre-configuring the SS (before the start of the RRC procedure) to send the encoded DL message and contention resolution MCE in one MAC PDU.

Nevertheless, due to specific test purposes there are still many cases where it is necessary to send the DL CCCH message separately, this is implemented in TTCN using the test case attribute EarlyContentionResolution:

- RRC connection establishment:
  - When RRC connection establishment is part of the test purpose
  - Special cases: , e.g. when no contention resolution shall be sent according to the test purpose
- RRC Connection Reestablishment is part of the test purpose
- RRC Connection Reject is part of the test purpose
- RRC Connection Reestablishment Reject is part of the test purpose

The way contention resolution is applied has impact on the DCI format being used in a test case: when the DL CCCH message is sent separately DCI combination 1 according to clause 7.3.1 shall be used.

# 7.20 RRC Connection Reconfiguration Sequence (Measurement Control)

When an RRC Connection Reconfiguration message contains information to configure measurement gaps at the UE according to TS 36.331 [19] clause 5.5.2.9, the SS needs to be configured accordingly:

IF MeasConfig contains measGapConfig:

1. At T: Send RRC Connection Reconfiguration.

2. At T + 5ms: Configure measurement gaps at the SS.

3. (after step 2) Receive RRC Connection Reconfiguration Complete

#### **ELSE**

- 1. Send RRC Connection Reconfiguration (without scheduling)
- 2. Receive RRC Connection Reconfiguration Complete.

T in general is set to 100ms in advance of the RRC connection reconfiguration.

# 7.21 Inter-RAT - GERAN special issues

## 7.21.1 Timeslot assigned for GERAN CS traffic

Timeslot 3 shall be used as the timeslot assigned for GERAN CS traffic, in order to avoid conflicts with timeslots reserved for other purposes (e.g. the GPRS channel which is assigned to timeslot 4).

# 7.21.2 Subchannel used in GERAN L2 access message

The subchannel is valid only for the following logical channel types: FACCH/H, SDCCH/8, SDCCH/4. For other logical channel types this field is not applicable and shall be coded as 15 for compatibility with TTCN2 test cases. The SS shall ignore it if this field is coded as 15.

# 7.21.3 Paging in GERAN

The system paging parameter BS\_PA\_MFRMS is set to a value of 2 multi frames, in order to ensure the next paging occasion is as soon as possible.

# 7.22 EUTRAN RSRQ Calculations

# 7.22.1 Assumptions

- As per 36.214 [53] clause 5.1.1 and 5.12, the RSRP and RSSI shall be averaged over the same set of resource blocks. It is assumed that the power calculations made over one symbol are good enough for RSRQ calculations. This is based on the assumption that the power levels remain the same across the symbols on which the UE is calculating the average. The contribution of Nprb and the OFDM symbols carrying cell specific reference symbols per PRB contribute equally in numerator and denominator, hence RSRQ calculations in dB with aggregation over cell DL bandwidth and without aggregation result in the same output.
- As per table 7.4.3.1.1-1, for FDD the timing offset between the intra frequency cells is always a multiple of subframe duration i.e. 3072 Ts, hence in the symbols carrying cell-specific reference signals in one cell, the other cell (interference) is also carrying a cell-specific reference signal, even though in a different subframe. Hence from an interference calculation perspective, we can safely assume that the cells contributing an interference shall also transmit the same cell specific reference signal in the symbol.
- The noise source is treated as a dummy cell transmitting on all resource elements with equal EPRE. Hence to switch off the noise source, a value of non-suitable "Off" cell, as per 36.508 [3] table 6.2.2.1-1 shall be used (<-145), and the signal level uncertainties similar to configured cells in 36.508 [3] clause 6.2.2.1 will also be applied to the noise source.
- When the Noc value remains 'off' during the test case execution, the Virtual Noise Generator is not configured in the SS.

#### 7.22.2 The Ideal Calculation

The test case specifies the RS-EPRE (dBm/15kHz) which is the cell absolute power-cell attenuation in dBm per carrier of 15 kHz; the linear average over few measurements will give the RSRP value.

It is assumed that the power levels of all contributors is fluctuating hence in the typical test environment RS-EPRE will be the RSRP over a single carrier frequency.

The RS-EPREmW(mW/15kHz) = 10 power (RSRP/10).

The energy in noise source [Noc] for the frequency is also specified in the same units of dBm/15kHz.

The RSSImW calculation(mW over a resource block frequency of 180 kHz) = 2 (the sum over all intra frequency configured cells RS-EPREmW) + 10 power ((Noc/10)\*12.

The cell inference is multiplied by 2 as in a RB, cell specific reference is transmitted in only 2 carriers. But the AWGN transmits on all 12 carriers in the resource block.

The RSRQ in dB will be the 10\*log (RS-EPREmW/RSSImW).

# 7.22.3 Additional RSRQ Calculations For Fixing Boundary Values

In addition to the ideal calculation, various RSRQ calculations take into consideration the combinations of the SS signal uncertainties and possibly all 12 carriers being used for DL transmission.

The 12 carriers being used can happen when the UE makes the measurement in a subframe when a DL PDSCH is scheduled or measurement is in subframe zero and the UE measures in OFDM symbol carrying PBCH i.e. slot 1, symbol 0.

The Min and Max RSRQ values are identified from 6 different RSRQ calculations:

RSRQ Ideal: RSRQ calculated in ideal conditions as given above

RSRQ Min: RSRQ calculation applying -ve signal uncertainty to all configured cells and noise source

RSRQ Max: RSRQ calculation applying +ve signal uncertainty to all configured cells and noise source

RSRQ Max Worst Case: RSRQ calculation applying +ve signal uncertainty for measured cell and -ve signal uncertainty to all remaining configured cells and noise source. This shall be the Max RSRQ possible

RSRQ Max And 12 Carriers: RSRQ calculation applying +ve signal uncertainty to all configured cells and noise source and cell interference considered over all 12 carriers

RSRQ Min Worst Case And 12 Carriers: RSRQ calculation applying -ve signal uncertainty for measured cell and +ve signal uncertainty to all others; and cell interference considered over all 12 carriers. This shall be the Min RSRQ possible

Applying UE measurement accuracy 36.133 [37], Table 9.1.6.2-1, +/-4dB normal conditions and side conditions of RSRQ when RSRP  $\hat{E}$ s/Iot  $\geq$  -6 dB & RSRP  $\geq$  -124 dBm the final boundary value for RSRQ is

Min RSRQ With UE Meas Acc := Min RSRQ -4 dB

Max RSRQ With UE Meas Acc := Max RSRQ + 4 dB

For conditions to fulfil desired cell selection or reselection, the respective conditions shall be satisfied for both the boundary values Min RSRQ With UE Measurement Accuracy and Max RSRQ With UE Measurement Accuracy.

As the Boundary conditions also consider the worst scenario of all 12 carriers being transmitted, the requirement for OCNG is removed. There is no need to restrict measurement bandwidth and will be applicable for both DCI formats.

# 7.23 Test method for eICIC and feICIC

When periodic CQI feedback is requested due to TTCN configuration, the SS reports the periodic CQI to the TTCN. SS does not react on periodic CQI received and still allocates grants as configured from TTCN.

In the selected ABS no DL/UL user data (SRB/DRB) is scheduled, nor paging is transmitted; this is controlled by TTCN.

For feICIC testing, the SS may be configured to temporarily stop the transmission of SIB1 and its associated DCI.

# 7.24 Carrier Aggregation Signalling Sequences

# 7.24.1 Initial configuration of Pcell

Cell is configured as a normal cell by using function f\_EUTRA\_CellConfig\_Def. The missing CA default parameters (e.g. UL power control Common) are configured by using additional ASP call(s).

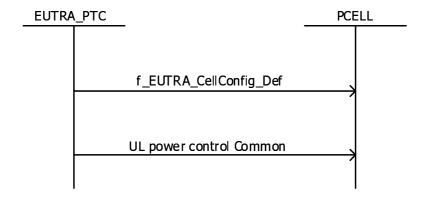


Figure 7.24.1-1: CA sequence of an initial cell configuration for a cell to be used as Pcell

# 7.24.2 Initial configuration of SCell

Cell is configured as a normal cell except for SRB/DRB configuration by function f\_EUTRA\_SS\_ConfigureActiveCell.

SRB0 not yet configured in step 1 is then configured.

The missing CA default parameters (e.g. UL power control (Common + Dedicated), PUSCH config Dedicated, SRS UL Dedicated) are configured by using additional ASP call(s).

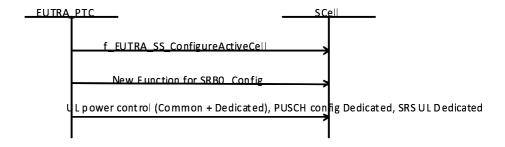


Figure 7.24.2-1: CA sequence of an initial cell configuration for a cell to be used as Scell

#### 7.24.3 Scell Addition and/or release

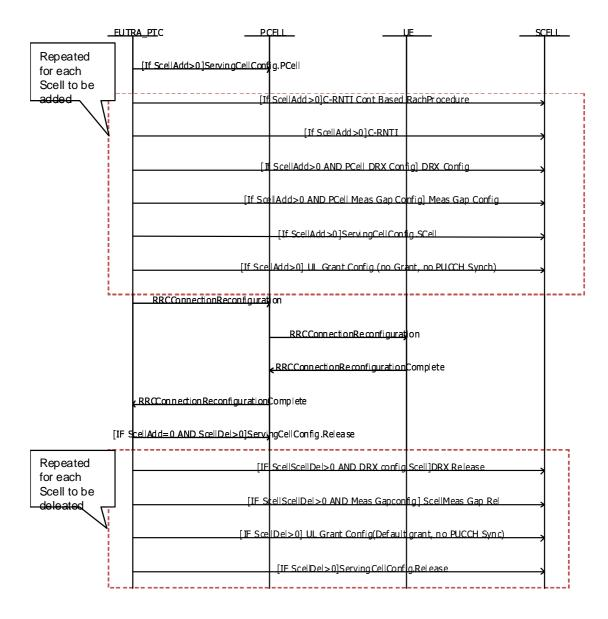


Figure 7.24.3-1: CA sequence of Scell Addition and/or release

## 7.25 Test method for MBMS

# 7.25.1 Schedule transmission of MCCH messages

The rules for the transmission of MCCH messages are specified in TS 36.331 [19], clause 5.8.1.2. The ASPs SYSTEM\_CTRL\_REQ and SYSTEM\_CTRL\_CNF are used as interface to SS; the following rules apply:

The complete MCCH information is provided to SS by using a single ASP. The MCCH carries the *MBSFNAreaConfiguration* and may also carry the *MBMSCountingRequest* message.

The scheduling information sent to SS is the same as the scheduling information sent to the UE.

The MCCH information is sent to SS using the asn.1 types, SS shall encode in unaligned PER and add the necessary padding bits as specified in TS 36.331 [19], clause 9.1.1.1.

Segmentation occurs when the MCCH message size is larger than the TBS of the MCH. SS starts scheduling all MCCH information blocks from the same SFN.

NOTE: With the default values NPRB=NRBDL=25 for 5 MHz and default signalling Imcs =2; then Itbs=2 and the TB size will be 1096 bits, hence segmentation may never happen.

## 7.25.2 MCCH change notification

A change notification is used to indicate the modification of MCCH information. The notification is transmitted on PDCCH, it includes the notification indicator provided in the ASP and is transmitted using the M-RNTI (defined in 3GPP TS 36.321 [16] Table 7.1-1).

The notification messages are sent during one modification period before transmitting the modified MCCH information. The SFN for the start of modification period is calculated by TTCN. The modified MCCH information and the calculated SFN are provided in the ASP SYSTEM\_CTRL\_REQ. The notification messages are sent on SFN/subframes calculated by TTCN according to 36.331 [19] clause 6.3.7.

# 7.25.3 MTCH data scheduling

The SS is configured with configuration parameters for CSA, PMCH, MRBs, MSI and scheduling information for MTCH data transmission.

The TTCN shall ensure that:

- For each configured MCH, the routing & timing information of the scheduled MRB data is consistent with the configured MSI.
- The size of all MRB data scheduled in the same subframe shall fit within the resource allocation of that subframe.

The SS shall ensure that:

- In subframes belonging to the CSA and for which no MCCH/MTCH/MSI data is scheduled by the TTCN, no MCH data shall be sent in MBMS subframes not used as per MSI.

If an MTCH packet is scheduled from TTCN in a subframe in which MCCH will be automatically transmitted by SS and/or MSI is configured and needs to be included, the MTCH packet and MCCH data along with possible MSI are included in one MAC PDU and *signallingMCS* is used.

When data is sent on MTCH the SS shall set the MSI in the MAC header according to TS 36.321 [16] clause 6.1.3.7. The periodicity of the MSI is defined by the MCH scheduling period i.e. the MSI is not necessarily included in the subframe where the RLC SDU is transmitted.

# 7.26 Type B FDD Half-Duplex Considerations

Type B FDD half-duplex UE has limitations in receiving a DL subframe preceding or following a UL subframe for the same UE hence a blank subframe is needed. In [non TTI bundling considerations] max 3 contiguous subframes UL or DL can be scheduled. And after and before any contiguous DL/UL subframes block a blank subframe is needed.

If the UE under test is a Type B FDD half-duplex UE:

- SS will be configured per cell by providing UE category info and FDD half-duplex operation.
- When explicit timing info is provided in any DL transmission, the SS shall ignore the UE capability and shall follow the explicit scheduling. It will be TTCN responsibility to schedule UL/DL transmissions based on UE capability. Paging is always explicitly scheduled and hence SS follows explicit scheduling for paging.
- For UE Category 0, SI scheduling will be configured as per TDD SI scheduling (Table 7.7.2-4) restricting system info transmissions in sub frames 0 and 5. For non-explicitly scheduled new DL transmissions/ new UL grant allocations, the SS shall restrict UL/DL operations as per table below:

Table 7.26-1: Scheduling pattern for type B half-duplex FDD Cat.0 UE (non-explicitly scheduled)

SFN\ SubFrame	0	1	2	3	4	5	6	7	8	9
X (any)	MIB/SI	Blank	New UL Data/ HARQ	Blank	Blank	SIB1/SI	DL HARQ		New DL Data/ UL Grant	Blank

- For BL/CE UE, SI scheduling is specified in clause 7.7.2a. BL/CE UE acquires sysinfo in RRC\_IDLE. In RRC\_CONNECTED BL/CE UE acquires MIB/SIB1-BR only when T311 is running. For non-explicitly scheduled new DL transmissions/ new UL grant allocations:
  - No subframe restriction using *fdd-DownlinkOrTddSubframeBitmapBR* nor *fdd-UplinkSubframeBitmapBR* are provided by TTCN to SS,
  - The SS shall restrict UL/DL operations as per table below:

Table 7.26-2: Scheduling pattern for type B half-duplex FDD BL/CE UE (non-explicitly scheduled)

SFN\ SubFrame	0	1	2	3	4	5	6	7	8	9
X (any)	MIB/SI- BR/New DL Data	Blank	New UL Data/ HARQ	Blank	SIB1-BR	Blank	DL HARQ	Blank	DL Grant/ UL Grant	Blank

NOTE 1: As per TS 36.213[30] clause 7.1.11, the DL data will be 2 subframes after the subframe containing DL Grant on MPDCCH. As per TS 36.213[30] clause 8.0, the UL data will be 4 subframes after the subframe containing UL Grant on MPDCCH.

NOTE 2: For new DL data transmission, SS transmits DL DCI in subframe 8 and PDSCH data in subframe 0 of the next subframe.

- If HARQ retransmissions are required:
  - DL retransmissions being asynchronous in nature shall be scheduled by the SS as per above schedule (i.e. subframe 8).
  - UL retransmissions being synchronous will not be limited to subframe 2. i.e. the first UL retransmission will be in frame X+1, subframe 0, second retransmission in frame X+1, subframe 8 and so on.
  - HARQ retransmissions shall be prioritised over new transmissions.

# 7.27 Test method for Device-to-Device Proximity Services

# 7.27.1 Direct Discovery test method

SS-UE is configured in coverage, i.e. it is associated with a EUTRA-cell (as specified in clause 7.27.2.1).

SS-UE can be configured for sidelink data transmission and/or reception:

- When UE under test is configured in sidelink discovery type 1 (i.e. ue-Selected), the SS-UE is configured in reception with the same pool(s) of resource.
- When UE under test is configured in sidelink discovery type 2B (i.e. scheduled), the SS-UE is configured in reception with the same pool of resource and same indexes.
- For transmission, TTCN configures the SS-UE with a pool of resources and provides the SL\_DATA\_REQ ASP including:
  - the SL-DCH message to be transmitted,

- the timing info indicating the SFN/Subframe of the first discovery period,
- the number of discovery periods in which the message shall be transmitted,
- the selected PSDCH resource value (n\_PSDCH), this value is incremented by TTCN after each transmission cycle. To avoid clashes when multiple PC5\_DISCOVERY messages are transmitted within the same discovery period, TTCN will provide different n\_PSDCH values.

#### 7.27.2 Direct Communication test method

#### 7.27.2.1 Synchronisation and SBCCH transmission

When configured in coverage, the SS-UE is associated with a EUTRA-cell, it is configured with the same configuration parameters i.e. Band, Bandwidth, UL frequency, Cell timing, Frame structure of the associated EUTRA cell.

When out of coverage, SS-UE is configured explicitly by TTCN, e.g. Band, Bandwidth, Frame structure. For timing synchronisation SS-UE can be configured either:

- To synchronise from UE under test transmitted SLSS/MIB-SL: UE under test is the synchronisation source. The SS-UE shall use the received SLSS and MIB-SL including the DirectFrameNumber/DirectSubframeNumber as synchronisation source as specified in TS 36.331 [19], clause 5.10.9.2
- To be the synchronisation source: SS-UE shall initiate autonomously the DirectFrameNumber/DirectSubframeNumber and transmit SLSS/MIB-SL.

When the SS-UE is configured by TTCN over sidelink system control port to receive/transmit SLSS and MIB-SL, the following rules apply:

- For transmission, the complete MIB-SL message is provided to SS-UE. SS-UE shall set the DirectFrameNumber and DirectSubframeNumber in the MIB-SL, a dummy value is provided by TTCN.
- The MIB-SL is sent to SS-UE using asn.1 types. The rules for encoding and transmission of SBCCH messages (MIB-SL) are specified in TS 36.331 [19].
- For reception, SS-UE shall report SLSS or MIB-SL over the sidelink system indication port.

#### 7.27.2.2 Sidelink data transmission/reception

When UE is in coverage and configured in transmission mode 1 (i.e. scheduled), the sidelink Scheduling Grant is configured in SS by TTCN over system control port. On PDCCH, the SS informs the UE under test if it is allowed to make sidelink data transmission by transmitting 'DCI format 5' including 'SCI format 0' with the CRC scrambled by SL-RNTI (acc. to TS 36.213 [30] clause 14.2). The UE under test will transmit on PSCCH/PSSCH as specified in the received DCI format 5 and 'SCI format 0'. SS shall only react on reception of SR and grant allocation configured from the TTCN. The following sidelink grant allocation is configured:

- SS is configured to maintain PUCCH Synch.
- SS is configured to send automatically a 'configured Grant' (in terms of  $N_{PSCCH}$ ,  $I_{TRP}$  and  $N_{PRB}$ ) to the UE on every reception of a Scheduling Request, within 10 subframes.
  - The default resource for PSCCH is  $N_{PSCCH} = 11$ ,
- The default configured grant for PSSCH in SCI format 0 is  $I_{\text{TRP}} = 36$  and  $N_{\text{PRB}} = 25$ . The SS shall allocate resource allocation RBs corresponding to PRB indices 0..( $N_{\text{PRR}}$ -1).
- SS-UE is configured with the same pool(s) of resources as UE under test.

When UE is out of coverage or configured in transmission mode 2 (i.e. ue-Selected), UE selects autonomously the resources on PSCCH/PSSCH. SS-UE is configured with the same pool(s) of resources as UE under test.

The SS-UE, when triggered to transmit data, is configured with  $I_{MCS}$ =0 and the same  $N_{PSCCH}$ ,  $I_{TRP}$  and  $N_{PRB}$  as specified above.

SS-UE is configured with a ProSe layer 2 identity and with the UE ProSe layer 2 identity. When configured in transmission, the SS-UE shall construct the MAC packets using these identities. In reception, SS-UE shall send to TTCN only the PDCP data packets received with the correct layer 2 identities in PSCCH and in MAC headers.

#### 7.28 Test method for SC-PTM

## 7.28.1 Schedule transmission of SC-MCCH messages

The rules for the transmission of SC-MCCH messages are specified in TS 36.331 [19], clause 5.8a.1.2. The ASPs SYSTEM\_CTRL\_REQ and SYSTEM\_CTRL\_CNF are used as interface to SS; the following rules apply:

- The complete SC-MCCH information is provided to SS by using a single ASP. The SC-MCCH carries the *SPCTMConfiguration* message.
- The scheduling information sent to SS is the same as the scheduling information sent to the UE.
- The SC-MCCH information is sent to SS using the asn.1 types, SS shall encode in unaligned PER and add the necessary padding bits as specified in TS 36.331 [19], clause 9.1.1.7.
- Segmentation occurs when the SC-MCCH message size is larger than the TBS of the DL-SCH. SS starts scheduling all SC-MCCH information blocks from the same SFN.

NOTE: With the default values NPRB=NRBDL=25 for 5 MHz and default signalling Imcs =2; then Itbs=2 and the TB size will be 1096 bits, hence segmentation may never happen.

## 7.28.2 SC-MCCH information change

There are two possibilities to update SC-MCCH information. One is to transmit modified SC-MCCH information at the beginning of the modification period. Alternatively, notification mechanism can be used. The notification is transmitted using the DCI format 1C with SC-N-RNTI (defined in 3GPP TS 36.321 [16] Table 7.1-1) and one bit within the 8-bit bitmap. The notification is sent in the first subframe, which can be used for SC-MCCH transmission in a repetition period. Modified SC-MCCH message is to be transmitted starting from the same subframe, as defined in TS 36.300 clause 15.3.5a.

The SFN for the start of modification to SC-MCCH is calculated by TTCN according to TS 36.331 [19] clause 6.3.1 as defined for *SystemInformationBlockType20*. The modified SC-MCCH information, the calculated SFN and a flag, pointing on if a notification mechanism has to be used, are provided in the ASP SYSTEM\_CTRL\_REQ.

# 7.28.3 SC-MTCH data scheduling

The SS may be configured with scheduling information for SC-MTCH data transmission. The TTCN shall ensure that SC-MTCH packets will be scheduled for the transmission only during the Active Time for a PDCCH subframe as defined in TS 36.321 [16] clause 5.7a.

## 7.29 Test method for V2X Services

# 7.29.1 Synchronisation and SBCCH transmission

In coverage and out of coverage configurations defined in clause 7.27.2.1 apply with the exception that MIB-SL is replaced by MIB-SL-V2X. In addition, the SS-UE can be configured in GNSS/UTC time synchronised mode, in which case GNSS data and the SS-UE shall be UTC time synchronised. SS-UE shall calculate the DFN and Subframe in accordance with TS 36.331[19] clause 5.10.14.

# 7.29.2 Sidelink data transmission/reception

UE and SS-UE are configured with the same pool(s) of resources.

When configured in transmission, the SS-UE is configured with a layer 2 identity, corresponding to the source layer 2 identity and with the UE layer 2 identity corresponding to the service destination layer 2 identity; the SS-UE shall construct the MAC packets using these identities. The SS-UEs layer 2 identity is arbitrarily set to '0000BB'H for SS-E1 and '0B00EC'H for SS-UE2.

When configured in reception, the SS-UE is configured with a layer 2 identity, corresponding to the service destination layer 2 identity; SS-UE shall send to TTCN only the PDCP data packets received with the correct destination layer 2 identities in the MAC header. The source layer 2 identity, randomly and uniquely self-selected by UE, can be any value. SS-UE can be configured to enable/disable SCI format 1 in SL-DATA-IND.

UE can be configured in Transmit mode 3 or 4:

- When UE is configured in transmission mode 3 (i.e. scheduled), the sidelink Scheduling Grant is configured in SS by TTCN over system control port. On PDCCH, the SS informs the UE under test if it is allowed to make sidelink data transmission by transmitting 'DCI format 5A' including 'SCI format 1' parameters with the CRC scrambled by SL-V-RNTI. The UE under test will transmit on PSCCH/PSSCH as specified in the received DCI format 5A and 'SCI format 1'. Sidelink SPS grant can be activated/deactivated in SS by TTCN with SL-SPS-V-RNTI scrambling. SS shall only react on reception of SR and grant allocation configured from the TTCN. The following sidelink grant allocation is configured:
  - SS is configured to maintain PUCCH Synch.
  - SS is configured to send automatically a 'configured Grant' to the UE on every reception of a Scheduling Request, exactly 10 subframes after reception of SL-BSR:
  - the Carrier Indication and SL-Index are set as per test case prose
  - the default Lowest index of the subchannel allocation to the initial transmission is set to 0
  - the default configured grant for PSSCH in SCI format 1 is:
    - Frequency resource location of initial transmission and retransmission is set to 30 for Bandwidth 10 and 10 for Bandwidth 20.
    - Time gap = 0, no retransmission is applied
  - SPS configuration index and Activation/Release are provided when SL-SPS is configured
- When UE is configured in transmission mode 4 (i.e. ue-Selected), UE selects autonomously the resources on PSCCH/PSSCH.
- When specified in the test case prose, when UE retransmits data on PSSCH, SS-UE sends to TTCN all PDCP data packets received on PSSCH independently whether this is a first transmission or a retransmission on PSSCH.

The SS-UE, when triggered to transmit data, is provided with timing either 'timing now' or 'SFN/Subframe' or 'DFN/DSubframe'. Multiple STCH packets are transmitted every 20ms. Sensing is not applied to SS-UE. SS-UE is configured with a fixed SCI format 1 grant:

Priority = '100'B (arbitrary value)

Resource Reservation = 0

Frequency resource location of initial transmission and retransmission is set to 20 for Bandwidth 10 and 10 for Bandwidth 20

Time gap = 0, no retransmission is applied

MCS index = 8

## 7.29.3 Congestion

SS-UE is configured to transmit, over PSCCH/PSSCH, QPSK modulated uncorrelated pseudo random data on all RBs on a list of specified subchannels and subframes.

The congestion configuration is provided for one frame, it is repeated continuously or for a specific number of consecutive frames. When continuous transmission is configured the SS-UE shall transmit the congestion until a Deactivate command is received.

SS-UE is previously configured in transmission mode so that the necessary timing synchronisation, power level, frequency, bandwidth and subchannels are configured. When configured in transmission mode, only the resource pool is provided with all bits of the transmission subframe bitmap set to '1'B.

#### 7.29.4 UE transmission/reception over Uu

When UE is receiving V2X data over Uu, SS-UE is not configured. SS can be configured for transmission of data either with:

- SC-PTM broadcasting with sc-mcch-RepetitionPeriod-v1430 and sc-mcch-ModificationPeriod-v1430
- MBMS broadcasting with mcch-RepetitionPeriod-v1430, mcch-ModificationPeriod-v1430 and mch-SchedulingPeriod-v1430.

When UE is transmitting V2X data over Uu, SS-UE is not configured. SS can be configured with multiple UL SPS.

## 7.30 Test method for UL Data Compression (UDC)

#### 7.30.1 General

UDC testing uses the PDCP test model (Non ROHC) specified in subclause 4.2.1.3.2. The PDCP is configured in transparent mode. ROHC is not configured. Data sent in DL is not compressed, data sent in UL may be compressed. This is indicated in the UL Data PDUs.

UDC works on the condition that the compression buffer and decompression buffer are synchronized. The SS shall support a decompressor and a decompression buffer, which are accessed and controlled by TTCN via a set of external functions.

#### 7.30.2 Initialization

When the PDCP DRB is configured, a predefined dictionary can be provided to the UE. This dictionary will be used by the UE's compression function. If no dictionary is provided then the compression buffer will be initialized with all 0s.

At the SS side, the external function **fx\_UDC\_Initialise** is used to initialize the decompression buffer consistently with the setting of the UE's compression buffer. If the compression buffer is reset at the UE side, then the same needs to be done at the SS side. This is normally achieved by passing the reset flag FR, received in the Data PDU, to the decompressor.

## 7.30.3 Compression and decompression

With each PDCP Data PDU the UE provides information if the contained SDU is compressed, if the compression buffer has been reset, as well as the Checksum calculated during compression.

This information allows the TTCN to request the SS to decompress the data using external function **fx\_UDC\_Decompress.** The compressed SDU, as well as the information if the compression was reset or not before compression, are passed. If decompression succeeds then the decompressed SDU, the calculated Checksum, as well as a success indication are returned. The TTCN can then compare the Checksum received in the PDU to the Checksum returned by **fx\_UDC\_Decompress**. If decompression does not succeed failure is reported.

#### 7.31 Test method for QoE Measurement Collection

Application layer measurement configuration message is wrapped into the *measConfigAppLayerContainer* that is an octet string with a maximum length of 1000 bytes. It is delivered to UE via *RRCConnectionReconfiguration* message. UE is expected to transmit a corresponding *MeasReportAppLayer* message back to the network over the SRB4 that has been configured by the network in advance. It contains *measReportAppLayerContainer* that is also an octet string which size is bound to be maximum of 8000 bytes.

The test model does not include an Application Layer, it is limited only to RRC signalling. Thus contents of the *measConfigAppLayerContainer* and *measReportAppLayerContainer* are dummy bytes. Sending of the Application Layer Measurement report is triggered at the UE using the +CAPPLEVMR AT command.

# 7A NB-IoT Test Methods and Design Considerations

NOTE: Unless explicitly stated otherwise, the present clause and its subclauses apply to the NB-IoT anchor carrier.

## 7A.1 Physical signals and channels

For Signalling testing, single Tx antenna shall be used by the SS, unless specified otherwise in a test case.

The SS shall transmit all NB-IoT physical signals and channels according to TS 36.211 [35], with the following additional requirements, unless specified otherwise in a test case:

- The NRS shall be transmitted on one antenna port.
- The NPSS and NSSS shall be transmitted on one and the same antenna port.

No (WB-E-UTRA) LTE signals and channels shall be transmitted by the SS, except for the case of 'in-band same PCI' operation mode where the SS shall transmit the LTE CRS. For the in-band operation modes:

- TTCN will provide the necessary LTE CRS configuration to the SS; cyclic prefix (CP) is normal.
- For the case of 'in-band different PCI' operation mode:
  - The SS shall use this information to skip the resource elements, which should be occupied by the LTE CRS, when transmitting NB-IoT downlink physical channels;
  - The LTE physical cell identity  $N_{\rm ID}^{\rm cell}$  is calculated from the NB-IoT physical cell identity  $N_{\rm ID}^{\rm Ncell}$  as follows:

$$N_{\text{ID}}^{\text{cell}} = 3N_{\text{ID}}^{(1)} + N_{\text{ID}}^{(2)}$$
, where:  

$$N_{\text{ID}}^{(1)} = (\text{FLOOR}(N_{\text{ID}}^{\text{Ncell}}/3) + 1) \text{ MOD } 168$$

$$N_{\text{ID}}^{(2)} = ((N_{\text{ID}}^{\text{Ncell}} - 3 * N_{\text{ID}}^{(1)}) + 1) \text{ MOD } 3$$

# 7A.2 System information

## 7A.2.1 System information broadcasting in general

TTCN provides separately the BCCH (MIB-NB, SIB-NB's) messages to transmit, and the scheduling of how and when to transmit them. However the complete information is provided to the SS by using a single ASP.

The SS shall transmit all BCCH messages according to TS 36.331 [19], with the following additional requirements:

- SS shall start scheduling all BCCH messages from the same timing (H-SFN, SFN).
- SS shall set and maintain the SFN-MSB and the HSFN-LSB in the MIB-NB message provided by TTCN, according to its internal timing. A dummy value is provided by TTCN.
- SS shall set and maintain the HSFN-MSB in the SIB1-NB message provided by TTCN, according to its internal timing. A dummy value is provided by TTCN.
- TTCN provides the BCCH messages to the SS using the ASN.1 types. The SS shall encode them in unaligned PER and add the necessary padding bits as specified in TS 36.331 [19], clause 8.5.

#### 7A.2.2 System information scheduling and synchronisation signals

For NB-IoT the scheduling of UL and DL data strongly depends on the scheduling of system information and synchronisation signals: The SS can schedule DL assignments and UL grants only in subframes which are not used by system information or synchronisation signals.

This clause shows the allocation of system information and synchronisation signals according to core specifications and for cases of common system information scheduling according to TS 36.508 [3] clause 8.1.4.3.

NOTE: Unless explicitly stated otherwise, the present clause and its subclauses apply to downlinkBitmap-r13 not being specified in SIB1-NB.

#### 7A.2.2.1 MIB-NB. NPSS. NSSS

NPSS is transmitted in subframe 5 of every radio frame (TS 36.211 [35] clause 10.2.7.1.2).

NSSS is transmitted in subframe 9 of every radio frame with even frame number (TS 36.211 [35] clause 10.2.7.2.2).

MIB-NB is sent on NPBCH: It is split into 8 blocks, each of which is repeated 8 times in the first subframe of a frame (TS 36.331 [19] clause 5.2.1.2a)  $\Rightarrow$  MIB uses first subframe of every frame, periodicity is 640ms.

SFN mod 2 = 0SFN mod 2 = 10 2 4 5 8 9 0 2 3 4 5 8 9 Ν Ν Ν Ν N P Р Р Р В S S В S С C S

Table 7A.2.2.1-1: MIB-NB, NPSS, NSSS scheduling

#### 7A.2.2.2 SIB1-NB

SIB1-NB scheduling depends on

- schedulingInfoSIB1-r13 contained in MasterInformationBlock-NB: TBS of 208, 328, 440 or 680 and 4, 8 or 16 repetitions (TS 36.213 [30] Tables 16.4.1.3-3 & 16.4.1.5.2-1)
- Physical Cell ID (PCID) derived by the UE from the NSSS:
   Starting radio frame number for NB-SIB1 repetitions depends on the PCID and the number of repetitions (TS 36.213 [30] Table 16.4.1.3-4)

According to TS 36.331 [19] clause 5.2.1.2a independent from the TBS a single SIB1-NB transmission takes every second of 16 sub-sequent frames and the parts of the SIB1-NB are sent at subframe #4.

Table 7A.2.2.2-1shows SIB1-NB scheduling for the 16 repetitions for the case that the radio frame of the first transmission is 0 ( $N_{\rm ID}^{\rm Ncell}$  mod 4 = 0 in Table 16.4.1.3-4 of TS 36.213 [30]); frames with SIB1-NB are shown in green.

frame 0	frame 1	frame 2	frame 3	frame 4	frame 5	frame 6	frame 7	frame 8	frame 9	frame 10	frame 11	frame 12	frame 13	frame 14	frame 15
frame 0	frame 1	frame 2	frame 3	frame 4	frame 5	frame 6	frame 7	frame 8	frame 9	frame 10	frame 11	frame 12	frame 13	frame 14	frame 15
frame 16	frame 17	frame 18	frame 19	frame 20	frame 21	frame 22	frame 23	frame 24	frame 25	frame 26	frame 27	frame 28	frame 29	frame 30	frame 31
frame 32	frame 33	frame 34	frame 35	frame 36	frame 37	frame 38	frame 39	frame 40	frame 41	frame 42	frame 43	frame 44	frame 45	frame 46	frame 47
frame 48	frame 49	frame 50	frame 51	frame 52	frame 53	frame 54	frame 55	frame 56	frame 57	frame 58	frame 59	frame 60	frame 61	frame 62	frame 63
frame 64	frame 65	frame 66	frame 67	frame 68	frame 69	frame 70	frame 71	frame 72	frame 73	frame 74	frame 75	frame 76	frame 77	frame 78	frame 79
frame 80	frame 81	frame 82	frame 83	frame 84	frame 85	frame 86	frame 87	frame 88	frame 89	frame 90	frame 91	frame 92	frame 93	frame 94	frame 95
frame 96	frame 97	frame 98	frame 99	frame 100	frame 101	frame 102	frame 103	frame 104	frame 105	frame 106	frame 107	frame 108	frame 109	frame 110	frame 111
frame 112	frame 113	frame 114	frame 115	frame 116	frame 117	frame 118	frame 119	frame 120	frame 121	frame 122	frame 123	frame 124	frame 125	frame 126	frame 127
frame 128	frame 129	frame 130	frame 131	frame 132	frame 133	frame 134	frame 135	frame 136	frame 137	frame 138	frame 139	frame 140	frame 141	frame 142	frame 143
frame 144	frame 145	frame 146	frame 147	frame 148	frame 149	frame 150	frame 151	frame 152	frame 153	frame 154	frame 155	frame 156	frame 157	frame 158	frame 159
frame 160	frame 161	frame 162	frame 163	frame 164	frame 165	frame 166	frame 167	frame 168	frame 169	frame 170	frame 171	frame 172	frame 173	frame 174	frame 175
frame 176	frame 177	frame 178	frame 179	frame 180	frame 181	frame 182	frame 183	frame 184	frame 185	frame 186	frame 187	frame 188	frame 189	frame 190	frame 191
frame 192	frame 193	frame 194	frame 195	frame 196	frame 197	frame 198	frame 199	frame 200	frame 201	frame 202	frame 203	frame 204	frame 205	frame 206	frame 207
frame 208	frame 209	frame 210	frame 211	frame 212	frame 213	frame 214	frame 215	frame 216	frame 217	frame 218	frame 219	frame 220	frame 221	frame 222	frame 223
frame 224	frame 225	frame 226	frame 227	frame 228	frame 229	frame 230	frame 231	frame 232	frame 233	frame 234	frame 235	frame 236	frame 237	frame 238	frame 239
frame 240	frame 241	frame 242	frame 243	frame 244	frame 245	frame 246	frame 247	frame 248	frame 249	frame 250	frame 251	frame 252	frame 253	frame 254	frame 255

Table 7A.2.2.2-1: SIB1-NB scheduling with 16 repetitions

#### 7A.2.2.3 SI-messages containing SIB3-NB, SIB4-NB, SIB5-NB, SIB14-NB, SIB16-NB

Scheduling of SI messages is specified in TS 36.331 [19] clauses 5.2.1.2a and 5.2.3a.

As SI messages are sent on NPDSCH, only "NB-IoT DL subframes" can be used according to TS 36.213 [30] clause 16.4: In case of SIB1-NB not specifying *downlinkBitmap-r13* NB-IoT DL subframes are subframes not containing NPSS/NSSS/NPBCH/NB-SIB1 transmissions.

The parameters for SI scheduling are contained in SystemInformationBlockType1-NB:

Configuration common for all SI messages:

- Window size
- Frame offset for scheduling

Configuration per SI message:

- SI window:
  - According to TS 36.331 [19] clause 5.2.3a the position of an SI-window depends on the order of the corresponding SI-message in the list, the window size and the periodicity.
- Repetitions of the SI-message:
   Within an SI-window repetitions are specified by the repetition-pattern.
- SIBs mapped to the SI-message
- Transport block size (TBS) and number of subframes ( $N_{SF}$ ) used for transmission: According to clause 6.7.2 of TS 36.331 [19]  $N_{SF}$  is either 2 (for TBS = 56, 120) or  $N_{SF}$  is 8 (for TBS = 208, 256, 328, 440, 552, 680).

#### 7A.2.2.3.1 SI combination 1 scheduling

TS 36.508 [3] clause 8.1.4.3 specifies configuration of SI combination 1 scheduling as shown in table 7A.2.1.3.1-1 with

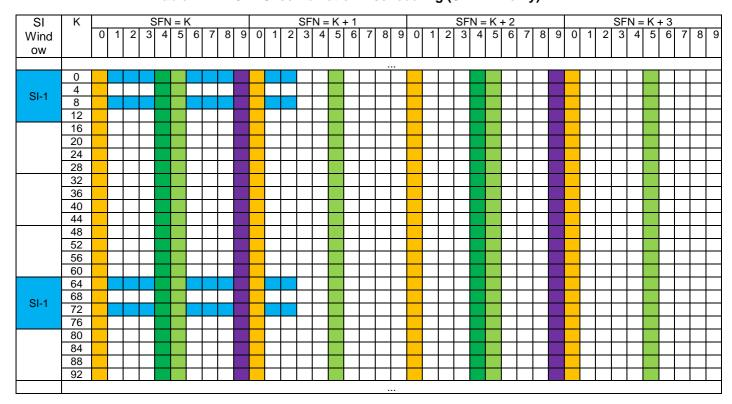
- 16 Repetitions of SIB1-NB ⇒ SIB1-NB in every second frame at subframe 4
- si-WindowLength-r13: ms160
- si-RadioFrameOffset-r13: 0 (not present in SystemInformationBlockType1-NB)
- 1 SI-message:
  - SI-Window 1

 $\begin{array}{ll} \text{si-Periodicity-r13} & \text{rf64} \\ \text{si-RepetitionPattern-r13} & \text{every8thRF} \\ \text{si-TB-r13} & \text{552} \Rightarrow N_{\text{SF}} = 8 \end{array}$ 

- According to TS 36.331 [19] clause 5.2.3a the SI-windows start at subframe 0 of frame SI1:

 $(H-SFN * 1024 + SFN) \mod T_{SII} = 0;$  with  $T_{SII} = 64$ 

Table 7A.2.2.3-1: SI combination 1 scheduling (SIB2-NB only)



With

NPBCH	NPSS	NSSS	SIB1-NB	SI-1

#### 7A.2.2.3.2 SI combination 2/3/4 scheduling

TS 36.508 [3] clause 8.1.4.3 specifies configuration of SI combination 2/3/4 scheduling as shown in table 7A.2.1.3.1-2 with

- 16 Repetitions of SIB1-NB  $\Rightarrow$  SIB1-NB in every second frame at subframe 4

- si-WindowLength-r13: ms160

- si-RadioFrameOffset-r13: 0 (not present in SystemInformationBlockType1-NB)

- 3 SI-messages:

- SI-Window 1

 $\begin{array}{ll} si\mbox{-Periodicity-r13} & rf64 \\ si\mbox{-RepetitionPattern-r13} & every8thRF \\ si\mbox{-TB-r13} & 552 \Rightarrow N_{SF} = 8 \end{array}$ 

- SI-Window 2

si-Periodicity-r13 rf64

si-RepetitionPattern-r13 every16thRF si-TB-r13  $256 \Rightarrow N_{SF} = 8$ 

SI-Window 3

si-Periodicity-r13 rf64

si-RepetitionPattern-r13 every16thRF si-TB-r13  $256 \Rightarrow N_{SF} = 8$ 

According to TS 36.331 [19] clause 5.2.3a the SI-windows start at subframe 0 of frame

(H-SFN \* 1024 + SFN) mod  $T_{SII} = 0$ ; with  $T_{SII} = 64$ (H-SFN \* 1024 + SFN) mod  $T_{SI2} = 16$ ; with  $T_{SI2} = 64$ (H-SFN \* 1024 + SFN) mod  $T_{SI3} = 32$ ; with  $T_{SI3} = 64$ 

SI Windov SI-1 12 16 SI-2 28 32 36 40 SI-3 48 52 56 60 64 68 76 80 84 SI-2 88 92 100 SI-3 104 108 112 116 120 124 128 136

Table 7A.2.2.3-2: SI combination 2/3/4 scheduling (SIB2-NB + SIB3-NB + SIB4/5/14-NB)

With



## 7A.2.3 System information modification

According to TS 36.331 [19] for normal DRX the modification period for change of system information is

ModificationPeriod = modificationPeriodCoeff \* defaultPagingCycle

(modificationPeriodCoeff, defaultPagingCycle are given by SIB signalling).

The SFN and the H-SFN for the start of modification period are calculated by TTCN. The modified system information and the calculated SFN, H-SFN are provided in the ASP NB\_SYSTEM\_CTRL\_REQ.

TTCN implementation is responsible to wait long enough to ensure that the UE has acquired the new system information. With modificationPeriodCoeff=n32 and defaultPagingCycle=rf128 this means that TTCN needs to wait more than 40s to be sure that the UE has got the change.

In case UE is configured in eDRX, the boundaries of the eDRX acquisition period are determined by H-SFN values for which H-SFN mod 1024 =0 and calculated by TTCN accordingly. Duration of one eDRX cycle is 10.24s

As working assumption it is sufficient to schedule just one paging message or one direct indication in a modification period to indicate change of system information in the next modification period. The same working assumption is applied when UE is configured in eDRX.

## 7A.3 Search space configurations

There are 3 kinds of search spaces in NB-IoT (TS 36.213 [30] clause 16.6):

- Type1-NPDCCH common search space (Type1CSS): Paging

- Type2-NPDCCH common search space (Type2CSS): Random access
- NPDCCH UE-specific search space (UESS): UL grants and DL assignments for UE in connected mode

The search spaces define in which time windows the network may schedule DL assignments and UL grants.

Scheduling of DL assignments and UL grants is not possible in subframes occupied by system information or synchronisation signals or in subframes outside the respective search space.

- Timing of NB-IoT conformance test cases strongly depends on the system information scheduling (see clause 7A.2.2) and the search space configurations described in this clause.

In addition it is the responsibility of the SS to determine the exact timing for scheduling of DL assignments and UL grants.

Table 7A.3-1 shows the relevant parameters for search space calculations.

Type1CSS configured in SIB2-NB (PCCH-Config-NB-r13) R<sub>max</sub> Type2CSS configured in SIB2-NB (NPRACH-Parameters-NB-r13) **UESS** configured in RadioResourceConfigDedicated-NB-r13 (NPDCCH-ConfigDedicated-NB-r13) G Type1CSS (not applicable) Type2CSS configured in SIB2-NB (NPRACH-Parameters-NB-r13) configured in RadioResourceConfigDedicated-NB-r13 (NPDCCH-ConfigDedicated-NB-r13) **UESS** Type1CSS (not applicable) Coffset Type2CSS configured in SIB2-NB (NPRACH-Parameters-NB-r13) **UESS** configured in RadioResourceConfigDedicated-NB-r13 (NPDCCH-ConfigDedicated-NB-r13) T Type1CSS DRX cycle according to PCCH-Config-NB-r13.defaultPagingCycle-r13 Type2CSS search space cycle:  $R_{max} * G$  search space cycle:  $R_{max} * G$ **UESS** depends on R<sub>max</sub> and the "DCI subframe repetition number" in the DCI format N2 as shown in Type1CSS R TS 36.213 [30] table 16.6-2 Type2CSS depends on R<sub>max</sub> and the "DCI subframe repetition number" in the DCI format N1 as shown in TS 36.213 [30] table 16.6-3

depends on  $R_{max}$  and the "DCI subframe repetition number" in the DCI format N0/N1 as shown

Table 7A.3-1: Parameters for search space calculations

## 7A.3.1 Type1CSS - Paging

UESS

For NB-IoT the same calculations for paging are applied as for WB-E-UTRA (TS 36.304 [14] clause 7), but in contrast to WB-E-UTRA the paging does not happen at the paging occasion itself, but the Type1-NPDCCH common search space starts at the paging occasion according to TS 36.213 [30] clause 16.6: DCI with format N2 is sent out on NPDCCH from the next suitable subframe onward (starting at the paging occasion).

As for WB-E-UTRA the paging occasion is calculated by TTCN and provided to SS as timing information of the system request. The SS shall schedule the DCI and the corresponding paging message (if any) according to the given configuration of the Type1CSS, PCCH configuration and according to the rules provided by core specifications (mainly TS 36.213 [30] clause 16).

## 7A.3.2 Type2CSS - Random access

In principle the same considerations can be applied as for the UESS (see below).

in TS 36.213 [30] table 16.6-1

#### 7A.3.3 UESS

Taking into account the SIB scheduling as described in clause 7A.2 and applying parameters for the UESS as per TS 36.508 [3] UESS configuration results in

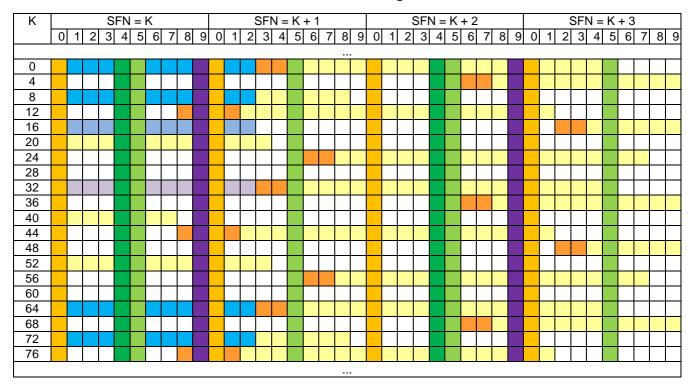
Table 7A.3.3-1: Parameters for UESS

R <sub>max</sub>	16	according to TS 36.508 [3] table 8.1.6.3-3
G	4	according to TS 36.508 [3] table 8.1.6.3-3
Coffset	0	according to TS 36.508 [3] table 8.1.6.3-3
Т	64	R <sub>max</sub> * G
R	2	according to DCI subframe repetition number in TS 36.508
		[3] Table 8.1.3.6.1.2-2 and parameters as above


- according to TS 36.213 [30] clause 16.6

the search spaces start at  $k_0 = 0$ , 64, 128, 192, 256, ... the candidates within a search space start at b = R \* u = 0, 2, 4, 6, 8, 10, 12, 14.

Table 7A.3.3-2: Scheduling of UESS



With



NOTE 1: Depending on SS configuration in general the first search space candidate can be used for the transmission of the DCI. Therefore the first search space candidate is highlighted in table 7A.3.3-2.

# 7A.4 Timing considerations

Based on SIB scheduling and search space configuration as described in the previous clauses timing considerations are made as below.

# 7A.4.1 Random access procedure

Details regarding random access procedure in NB-IoT are specified in clause 16.3 of TS 36.213 [30] and clause 5.1 of TS 36.321 [16]. The timing of a random access procedure in NB-IoT is illustrated in table 7A.4.1-1.

Type2 CSS Type2 CSS RAR RACH DCI DCI with pream ble Msg3 format format UL N1 N0/1 grant  $\leftarrow t_{\text{delay1}} \rightarrow$  $\leftarrow$ t<sub>DCI</sub> $\rightarrow$  $\leftarrow t_{\text{delay2}} \rightarrow$  $\leftarrow t_{\text{delay3}} \rightarrow$  $\leftarrow$ t<sub>DCI</sub> $\rightarrow$  $\leftarrow t_{\text{delay5}} \rightarrow$  $\leftarrow t_{\mathsf{Msg3}}$ step 2 step step step 4 1

Table 7A.4.1-1: Timing of random access procedure

with

steps 1-4	Random access procedure according to TS 36.300 [69] clause 10.1.5.1:											
	step 2: RAR is addressed to	RA-RNTI										
	step 3: Msg3 contains either	a CCCH SDU (a) or the C-RNTI (b)										
	step 4: a) temporary C-RNTI	based contention resolution (DL assignment for Msg4)										
	b) C-RTNI based contention resolution (UL grant)  NOTE:											
	, ,											
	According to TS 36.213 [30]	clause 16.5.1, Table 16.5.1-4 and clause 16.4.1, Table 16.4.1-5 the DCI for step 4 is										
	sent on NPDCCH in the Type2 common search space											
t <sub>delay1</sub>	$\geq$ 3ms (but up to $\geq$ 50ms)	depends on Type2-CSS configuration, start of RA response window according to TS										
,		36.321 [16] clause 5.1.4 and when the RACH preamble happens										
t <sub>DCI</sub>	≥ 2ms	for R <sub>max</sub> = 16 and DCI subframe repetition number = 0 (TS 36.213 [30] clause 16.6)										
t <sub>delay2</sub>	≥ 4ms	scheduling delay according to DCI (TS 36.213 [30] clause 16.4.1 and table 16.4.1-1)										
trar	≥ 1ms	depending on TBS and number of repetitions (TS 36.213 [30] clause 16.4.1)										
t <sub>delay3</sub>	≥ 12ms	scheduling delay according to RAR grant (TS 36.213 [30] clause 16.3.3)										
t <sub>Msg3</sub>	≥ 1ms	depending on MSC index and number of repetitions according to RAR grant; the TBS										
		is 88 bits in all cases (TS 36.213 [30] clause 16.3.3)										
t <sub>delay4</sub>	≥ 3ms	delay before the UE monitors NPDCCH again (TS 36.213 [30] clause 16.6)										
t <sub>delay5</sub>	≥ 13ms	depending on whether UL or DL transmission follows, see clause 7A.4.2 and 7A.4.3										

NOTE 1: In addition to the delay in table 7A.4.1-1 there is further delay caused by PBCH, NPSS, NSSS, SI transmissions.

NOTE 2: Assuming a search space configuration as per clause 7A.3 in general a random access procedure needs more than two search space cycles.

# 7A.4.2 Uplink transmissions

Table 7A.4.2-1: Timing of uplink transmissions

	DC forr N0							UL- SC				AC NA		:
	←t <sub>D</sub>	CI1→	$\leftarrow t_d$	elay1 →				←t <sub>Da</sub>	$\rightarrow$	$\leftarrow t_d$	elay2 →	←t <sub>D</sub>	CI2→	

with

t <sub>DCI1</sub>	≥ 2ms	for R <sub>max</sub> = 16 and DCl subframe repetition number = 0 (TS 36.213 [30] clause 16.6)
t <sub>delay1</sub>	≥ 8ms	according to TS 36.213 [30] table 16.5.1-1
t <sub>Data</sub>	≥ 1ms	depending on TBS and number of repetitions (TS 36.213 [30] clause 16.5.1 and TS 36.211 Table 10.1.2.3-1) (NOTE 4)
t <sub>delay2</sub>	≥ 3ms	according to TS 36.213 [30] clause 16.5.2
t <sub>DCl2</sub>	≥ 2ms	(same as t <sub>DCI1</sub> )

NOTE 1: In addition to the delay in table 7A.4.2-1 there is further delay caused by PBCH, NPSS, NSSS, SI transmissions.

- NOTE 2: Assuming a search space configuration as per clause 7A.3 in general an uplink transmission takes one search space cycle.
- NOTE 3: Even when in case of necessary UL re-transmission the grant for the re-transmission is sent immediately using adaptive HARQ NACK it is hardly predictable how many search space cycles the complete successful transmission takes. Nevertheless one re-transmission may still be finished in the same search space cycle in which the initial UL has been scheduled.
- NOTE 4: For single tone ( $N_{\rm sc}^{\rm RU}=1$ ) according to TS 36.213 [30] Table 16.5.1.2-1 the maximum value of  $I_{\rm TBS}$  is 10. Therefore according to table 16.5.1.2-2 the maximum grant of 1000 bits requires at least  $I_{\rm RU}=5$  corresponding to 6 resource units.

Furthermore for single tone according to TS 36.211 [35] Table 10.1.2.3-1 a resource unit takes 16 slots i.e. 8ms.

 $\Rightarrow$  t<sub>Data</sub>  $\ge 48$ ms (6 \* 8) for maximum grant (single-tone).

#### 7A.4.3 Downlink transmissions

Table 7A.4.3-1: Timing of downlink transmissions

	DC form N1					DL- SC									AC	K/NA	CK	
	←too	$\hookrightarrow$	$\leftarrow t_{de}$	elay1 →		←t <sub>Da</sub>	$_{ m ata}  ightarrow$	$\leftarrow t_d$	elay2 →						← t <sub>4</sub>	CK/NACH	$\langle \rightarrow$	

#### with

t <sub>DCI</sub>	≥ 2ms	for R <sub>max</sub> = 16 and DCl subframe repetition number = 0 (TS 36.213 [30] clause 16.6)
t <sub>delay1</sub>	≥ 4ms	scheduling delay according to DCI (TS 36.213 [30] clause 16.4.1 and table 16.4.1-1)
t <sub>Data</sub>	≥ 1ms	depending on TBS and number of repetitions (TS 36.213 [30] clause 16.4.1)
t <sub>delay2</sub>	≥ 12ms	depending HARQ-ACK resource allocation according to TS 36.213 [30] clause 16.4.2
tack/nack	≥ 2ms	multiples of 2ms according to TS 36.211 [35] Table 10.1.2.3-1; depending on number of repetitions configured by RRC signalling (NPUSCH-ConfigCommon-NB-r13, NPUSCH-ConfigDedicated-NB-r13; N <sub>Rep</sub> ≥ 1)

- NOTE 1: In addition to the delay in table 7A.4.3-1 there is further delay caused by PBCH, NPSS, NSSS, SI transmissions.
- NOTE 2: Assuming a search space configuration as per clause 7A.3 in general a downlink transmission takes one search space cycle.
- NOTE 3: Assuming a search space configuration as per clause 7A.3 in case of a HARQ NACK from the UE a retransmission needs to be scheduled in the next search space cycle (as even when the DL transmission has been scheduled using the first search space candidate, at the point in time the SS detects the NACK there is no search space candidate in the current search space cycle anymore).

## 7A.4.4 Half-duplex mode

According to TS 36.211 [35] for NB-IoT only type-B half-duplex FDD operation is supported (clause 10.2.2.3) in which according to clause 4.1 the UE cannot transmit and receive at the same time.

In addition in clause 16.6 of TS 36.213 [30] there are further rules further restricting the timing of UL/DL transmissions which are summarised in table 7A.4.4-1 and table 7A.4.4-2 for Rel-13 and if the UE is not configured with higher layer parameter *twoHARQ-ProcessesConfig*.

#### Table 7A.4.4-1: Uplink transmissions

	n	n+1		n+k-1	n+k			n <sub>1</sub>	n <sub>1</sub> +1	n <sub>1</sub> +2	n <sub>1</sub> +3		
DCI Form N0	nat					JSCH smissi	on					ACK/ CK (NPE H)	
		UL-S	CH transmission: NPD	CCH	not m	onitor	ed by	the U	E				

#### Table 7A.4.4-2: Downlink transmissions

	n	n+1												n+k-1	n+k			$n_1$	n <sub>1</sub> +1	n <sub>1</sub> +2	n <sub>1</sub> +3
DCI							NPD:	SCH							NPU	SCH I	Forma	at 2:			
Forr	nat						trans	mieei	าท						ACK	/NAC	(				
1 011	Hat						lialis	IIIIooit	JII						ACI	INACI	`				
N1																					
		DL-S	CH tr	ansmi	ssion:	NPD	CCH i	not m	onitor	ed by	the U	E									
			0111	arionii	00.01.		00	1001111	01111011	5 G & 5		_									

If the UE is configured with higher layer parameter *twoHARQ-ProcessesConfig* (Rel-14 and later), the UE can detect another PDCCH candidate before NPDSCH or NPUSCH transmission starts (see TS 36.213 [30] clause 16.6 for further details). Nevertheless there needs to be an appropriate timing for the transmissions being associated with two consecutive PDCCH candidates.

NOTE: So far there are no test requirements in any test case to schedule more than one PDCCH candidate in the same search space.

#### 7A.4.5 Conclusions

Based on the system information scheduling as in clause 7A.2 and search space configuration as in clause 7A.3 the following conclusions are made:

- Random access procedure:
   After detection of the random access preamble steps 2-4 of the random access procedure take at least two search space cycles.
- Uplink and downlink transmissions:
   In general an UL or DL transmission takes one search space cycle and UL/DL transmission are mutually exclusive, i.e. a search space cycle can be either for UL or for DL.

## 7A.5 Scheduling requests and scheduling of UL grants

As there is no NPUCCH in NB-IoT the UE cannot directly indicate scheduling requests to the network. Instead according to TS 36.321 [16] clause 5.4.4 the UE starts with a RACH procedure, unless an SR-ProhitTimer is configured by RRC signalling.

- NOTE 1: It seems not to be reliable that, when no SR-ProhitTimer is configured, the UE will use an UL grant being scheduled in advance.
- NOTE 2: It seems not to be reliable that a UE uses an UL grant addressed with C-RNTI when it has already started a RACH procedure and is waiting for the RA response being addressed by the RA-RNTI. Furthermore there is no core spec reference about the UE to abort the RACH procedure in this case.
- In terms of UL scheduling there are two modes for the UE in RRC connected mode: RACH procedure mode and polling mode.

## 7A.5.1 RACH procedure mode

UL grant scheduling is triggered by a RACH procedure and the subsequent evaluation of BSRs. There is no explicit scheduling of UL grants in advance.

The SS assigns UL grants according to RACH procedure configuration and common MAC configuration (DCI format N0 configuration of UL grants).

NOTE: In case of uncorrelated UL and DL transmissions there may be race conditions resulting in the UE having started a random access procedure already when the SS schedules the DL transmission. In this case the UE may not read the DL assignment anymore and therefore not receive the DL data.

## 7A.5.2 Polling mode

SR-ProhibitTimer (logicalChannelSR-Prohibit-r13 according to release 13 ASN.1, TS 36.331 [19]) is configured at the UE (for each logical channel) and the SS polls the UE with UL grants: When the UE has UL data pending it will use a given grant; the UE in connected mode will not start any RACH procedure while SR-ProhibitTimer is running.

The SS gets configured with periodic UL grants to be assigned to the UE: grant size, periodicity, total number of grants.

## 7A.6 Scheduling requirements

As conclusion of the above timing and scheduling considerations this clause defines SS requirements about how to schedule UL grants and DL assignments.

#### 7A.6.1 Random access procedure

The SS gets configured with:

- configuration of the Type2 common search space ( $R_{max}$ , G,  $\alpha_{offset}$ )
- Type 2 common search space candidate to schedule RAR
- Type 2 common search space candidate to schedule DL assignment or UL grant at step 4 of the random access procedure
- UL grant to be provided in RAR
- DCI for DL assignment of Msg4 in case of temporary C-RNTI based contention resolution
- For C-RNTI based contention resolution (RACH procedure mode):
   DCI for UL grants to be used at step 4 of the random access procedure and for any subsequent UL transmissions (if any)

#### The SS shall:

- when it has detected a RACH preamble, wait until start of the next Type2 common search space within the RA
  response window and schedule the Random Access Response containing the UL grant for Msg3 by using the
  Type2 common search space candidate as configured
- after it has received Msg3, schedule a DL assignment or UL grant in the next Type2 common search space by using the search space candidate as configured
- in case of RACH procedure with C-RNTI based contention resolution (i.e. UE in connected mode), check whether the UL MAC PDU sent at step 4 of the random access procedure contains a BSR element indicating that the UE needs more UL grant. If so, the SS shall use the ACK/NACK response corresponding to step 4's UL transmission as specified in clause 16.5.2 of TS 36.213 [30] to schedule another UL grant as configured at the SS (⇒ the SS shall not do any dynamic calculation for the UL grant based on the details of the BSR); this shall be repeated until the UE does not indicate need for further UL grant anymore. Pending DL transmissions shall be postponed until after all UL data has been received. NOTE: This rule applies for RACH procedure mode according to clause 7A.5.1.
- in case of RACH procedure with C-RNTI based contention resolution (i.e. UE in connected mode), not use any adaptive HARQ ACK to schedule a DL transmission.

#### 7A.6.2 Downlink transmissions

The SS gets configured with:

- configuration of the UE specific search space  $(R_{max}, G, \alpha_{offset})$ 

- search space candidate to be used for DL assignments within the search space
- DCI to be used for DL assignments:

normal mode: transport block size,  $I_{TBS}$  and  $I_{SF}$  to be automatically determined by the SS

explicit mode: DCI with I<sub>TBS</sub>, I<sub>SF</sub> provided by TTCN

When the SS gets a message from TTCN to be sent in DL it shall:

- when the timing info is now, schedule the DL assignment in the next search space not being used for HARQ retransmissions.

- when a specific timing info is given, schedule the DL assignment by using the configured search space candidate in the next NPDCCH period starting at or after the given point in time. If for any reason there is an ongoing UL or DL transmission so that the UE may not monitor the NPDCCH, the SS shall raise an error. NOTE: The search space candidate is given as index (0..7) in the configuration of the UE specific search space corresponding to *u* in the calculations of clause 16.6 in TS 36.213 [30].
- when timing info is "now" and a previous DL transmission is still pending, schedule the DL assignment of the 2<sup>nd</sup> message in the search space starting after the HARQ ACK of the 1<sup>st</sup> message.
- when e.g. an RRC message containing user data needs to be segmented by the RLC layer transmission of the
  resulting transport blocks shall be scheduled in consecutive search space cycles and the given timing info is
  applied for the first transmission.
- when TBS,  $I_{TBS}$  and  $I_{SF}$  shall be determined by the SS, use the mapping according to table 7A.6.2-1, otherwise use  $I_{TBS}$  and  $I_{SF}$  as provided by TTCN.

Table 7A.6.2-1: DL Resource allocation in normal mode

amount of pending DL data (bits): N <sub>Data</sub>	TBS to be chosen by the SS	I <sub>TBS</sub> (NOTE)	I <sub>SF</sub> (NOTE)	Comment
N <sub>Data</sub> ≤ 16	16	0	0	
16 < N <sub>Data</sub> ≤ 24	24	1	0	
24 < N <sub>Data</sub> ≤ 32	32	2	0	
32 < N <sub>Data</sub> ≤ 40	40	3	0	
40 < N <sub>Data</sub> ≤ 56	56	4	0	
56 < N <sub>Data</sub> ≤ 72	72	5	0	
72 < N <sub>Data</sub> ≤ 88	88	6	0	
88 < N <sub>Data</sub> ≤ 104	104	7	0	
104 < N <sub>Data</sub> ≤ 120	120	8	0	
120 < N <sub>Data</sub> ≤ 136	136	9	0	
136 < N <sub>Data</sub> ≤ 144	144	10	0	TBS=152 skipped as it would require I <sub>SF</sub> =5 (NOTE 1)
144 < N <sub>Data</sub> ≤ 176	176	6	1	NOTE 2
176 < N <sub>Data</sub> ≤ 208	208	4	2	NOTE 2
208 < N <sub>Data</sub> ≤ 224	224	7	1	
224 < N <sub>Data</sub> ≤ 256	256	8	1	
256 < N <sub>Data</sub> ≤ 296	296	9	1	
296 < N <sub>Data</sub> ≤ 328	328	10	1	TBS=344 skipped as it would require I <sub>SF</sub> =7 (NOTE 1)
328 < N <sub>Data</sub> ≤ 392	392	8	2	TBS=376 skipped as it would require I <sub>TBS</sub> =11 (NOTE 2) TBS=408 skipped as it would require I <sub>SF</sub> =5 (NOTE 1) TBS=424 skipped as it would require I <sub>SF</sub> =4 (NOTE 1)
392 < N <sub>Data</sub> ≤ 456	456	9	2	TBS=440 skipped as it would require either I <sub>TBS</sub> =12 (NOTE 2) or I <sub>SF</sub> =6 (NOTE 1)
456 < N <sub>Data</sub> ≤ 472	472	7	3	
472 < N <sub>Data</sub> ≤ 504	504	10	2	
504 < N <sub>Data</sub> ≤ 536	536	8	3	TBS=552 skipped as it would require I <sub>SF</sub> =6 (NOTE 1) TBS=568 skipped as it would require I <sub>SF</sub> =7 (NOTE 1)
536 < N <sub>Data</sub> ≤ 616	616	9	3	TBS=584 skipped as it would require either I <sub>TBS</sub> =11 (NOTE 2) or I <sub>SF</sub> =4 (NOTE 1) TBS=600 skipped as it would require ISF=5 (NOTE 1)
616 < N <sub>Data</sub>	680	10	3	NOTE 2
NOTE 1: According to	TS 36.213 [30] Table	e 16.4.1. <del>5.1</del>	-1	

NOTE 1: According to TS 36.213 [30] Table 16.4.1.5.1-1

NOTE 2: According to TS 36.213 [30] clause 16.4.1.5.1 for operationModeInfo set to '00' or '01' (Inband Operation Mode)  $I_{TBS}$  is  $0 \le I_{TBS} \le 10$ 

-  $I_{SF} \le 3$  for all DL transmission (i.e. a DL transmission needs not more than 4 NB-IoT DL subframes, which is needed for maximum TBS of 680)

## 7A.6.3 Periodic uplink grants

Periodic scheduling of UL grants applies for polling mode according to clause 7A.5.2, i.e. in general the UE is configured with SR-ProhibitTimer(s) to be prevented from triggering RACH procedures in connected mode.

The SS gets configured with:

- configuration of the UE specific search space  $(R_{max}, G, \alpha_{offset})$
- search space candidate to be used for UL grants within the search space
- configuration of grant scheduling:
  - DCI of the UL grants
  - number of UL grants to be scheduled: one grant only, several, continuous
  - periodicity: every search space, every 2<sup>nd</sup> search space, ...

When the SS gets configured for periodic scheduling of uplink grants, the SS shall:

- start UL grant scheduling with the next available search space candidate as configured for the UE specific search space after the given timing information (which can be "now" or a specific point in time).
- not give any additional grants base on buffer status reporting by the UE.
- not use the adaptive HARQ ACK to schedule another transmission.
- when DL transmission is scheduled, shift any UL grant which would be scheduled for the same search space to the next search space cycle not being needed for DL transmission, i.e. DL transmissions have higher priority than UL grants.

NOTE: the periodicity is related to beginning of the UL grant scheduling i.e. independent from whether or not a single grant is shifted due to DL transmissions.

Table 7A.6.3-1 gives an example for periodic UL grant scheduling for a periodicity of every 3<sup>rd</sup> search space cycle: at UESS cycle 7 the UL grant is shifted to cycle 8 due to DL transmission.

Table 7A.6.3-1: Periodic UL grant scheduling – Example for UL and DL transmissions

	UESS	UESS	UESS	UESS	UESS	UESS	UESS	UESS	UESS	UESS	
	cycle	cycle	cycle	cycle	cycle	cycle	cycle	cycle	cycle	cycle	
	1	2	3	4	5	6	7	8	9	10	
UL grant	UL		DL	1.11			DL	UL		UL	
configuration	OL		DL	OL			DL	OL		OL	

#### 7A.6.4 HARQ re-transmissions

NOTE: HARQ re-transmission are considered being rare in a RF cabled test environment. Nevertheless depending on test requirements HARQ re-transmissions may be tolerated at least for some test cases.

The SS shall report HARQ errors to TTCN if HARQ error reporting is configured by TTCN.

#### 7A.6.4.1 Uplink

When the SS needs to request a re-transmission in uplink, it shall use adaptive HARQ ACK/NACK to indicate the NACK to the UE.  $\Rightarrow$  The re-transmission shall be scheduled immediately by using the ACK/NACK response corresponding to the UL transmission as specified in clause 16.5.2 of TS 36.213 [30] independent from any UL grant scheduling.

If the re-transmission is not successfully finished within the search cycle in which the transmission has been started, i.e. a second search space cycle is needed to complete the UL transmission, the SS shall:

- if a DL transmission is pending with timing info "now": postpone the DL transmission
- if DL transmission is scheduled explicitly for the second search space cycle: raise an error
- if an UL grant is scheduled for the second search space cycle: postpone this UL grant for one cycle.

#### 7A.6.4.2 Downlink

When the UE indicates a HARQ NACK to the SS for a DL transmission in search space cycle N, the SS shall reschedule the DL assignment in search space cycle N+1.

The SS shall:

- if a another DL transmission is pending with timing info "now": postpone the DL transmission
- if DL transmission is scheduled explicitly for the second search space cycle: raise an error

- if an UL grant is scheduled for the second search space cycle: postpone this UL grant for one cycle.

Depending on test requirements, the SS may get configured to generate a CRC error for a DL transmission corresponding to a configured DCI. In this case the DCI may be reconfigured before the retransmission happens. Therefore the SS shall not re-use the DCI of the initial transmission but shall consider a possible reconfiguration of the DCI.

## 7A.6.5 Timing info for UL messages

The SS shall provide the H-SFN, SFN and subframe number of the subframe corresponding to the first RU of the NPUSCH transmission. It is up to TTCN implementation to derive other timing information if needed (e.g. the start of the corresponding search space).

NOTE: E.g. in case of IP data a layer 3 message carrying the user data on the control plane may be segmented by the RLC layer. In this case the timing info shall be related to the first segment.

## 7A.6.6 Uplink time alignment

As for legacy LTE the SS can be configured to periodically send Timing Advance Commands to the UE to prevent the UE from starting a RACH procedure due to expiry of the Time Alignment Timer. When the Time Alignment Timer at the UE is set to infinity, the SS is configured not to do any automatic transmission of Timing Advance Commands.

## 7A.7 RRC Connection Release Sequence

According to TS 36.331 [19], clause 5.3.8.3, after reception of the RRCConnectionRelease the UE may either wait 10s or for indication of acknowledgement from lower layer. Furthermore according to TS 36.331 [19], clause 5.3.12, upon leaving RRC\_CONNECTED the UE resets layer 2.

Assuming search space cycles of 64ms as described in clause 7A.3 and with a given search space cycle N starting at time T being at least 100ms in advance, TTCN scheduled schedules the RRC Connection Release Sequence as

1. At T: Start of search space cycle N:

Send RRCConnectionRelease, stop UL grants.

2. At T + 64ms: Start of search space cycle N+1:

Release security (optional; only when security has been configured).

Scheduling of UL grants for search space cycle N+1 and four subsequent cycles

(NOTE 1).

3. At T + 80ms: Release SRBs and DRBs (if configured).

4. At T + 96ms: (Re-) configure SRBs.

5. Delay of 1100ms from T onward (NOTE 2)

NOTE 1: The UL grants are provided to allow the UE to send an RLC ACK to acknowledge the RRCConnectionRelease; as RLC is not configured anymore or reset at the SS already, the ACK is discarded by the SS It is assumed that once the UE has sent the RLC ACK it stops the 10s timer.

NOTE 2: The delay of 1100ms is to ensure the UE is re-camping on the cell and has read relevant system information, MIB, SIB1, SIB2 and all other SIs.

# 7A.8 DL RRC Message and UE Contention Resolution Identity MAC CE transmission in one MAC PDU or in separate MAC PDUs

### 7A.8.1 DL CCCH Message

In Rel-13 or if the UE does not support early contention resolution, in case of temporary C-RNTI based contention resolution, Msg4 of the random access procedure shall contain the DL CCCH message together with the UE Contention Resolution Identity MAC Control Element transmission, i.e. the DL CCCH cannot be sent in a separate DL message after contention resolution.

If the UE supports early contention resolution, Msg4 of the random access procedure may contain the UE Contention Resolution Identity MAC Control Element transmission only, i.e. the DL CCCH message can be scheduled in a separate DL transmission.

## 7A.8.2 DL DCCH Message

In Rel-13 or if the UE does not support early contention resolution, in case of RRC connection resume, it is necessary to allow even a DL DCCH message to be contained in Msg4 of the random access procedure together with the UE Contention Resolution Identity MAC Control Element.

In this case the SS gets configured by TTCN with the PER encoded RRC message (PDCP SDU). Then the SS shall:

- apply integrity protection according to security configuration at the point in time when the Msg3 is received,
- add a PDCP header accordingly,
- add an AM RLC header,
- send the given RRC message in Msg4.

The SS shall not segment the RLC SDU, i.e. the RLC PDU sent within Msg4 shall contain the complete DL DCCH RRC message. The logical channel id to be used for the MAC DL-SCH SDU shall be '00001'B corresponding to SRB1.

# 7A.9 Cell Configuration

## 7A.9.1 Cell Power Change

Please refer to clause 7.4.2

## 7A.9.2 Timing Parameters of Cells

To reduce interference for cells with same frequency the timing for these cells is shifted to avoid that NPSS and NSSS are transmitted at the same time. This is done by  $T_S$  values in multiples of 30720 (one subframe).

Table 7A.9.2-1 shows timing parameters for cells with frequencies according to Table 8.1.4.2-1 in TS 36.508 [3], Table 7A.9.2-2 shows timing parameters for cells with frequencies according to Table 8.1.4.2-4 in TS 36.508 [3], Table 7A.9.2-3 shows timing parameters for cells with frequencies according to Table 8.1.4.2-5 in TS 36.508 [3]; cells with same frequency are marked with the same colour.

Table 7A.9.2-1: Timing parameters of simulated NB-IoT cells – Batch1

Cell ID	SFN offset	Tcell (Ts)	Frequency (Table 8.1.4.2-1 in TS 36.508 [3])
Ncell 1	0	0	f1
Ncell 2	124	184320	f1
Ncell 3	257	150897	f2
Ncell 4	1000	61440	f1
Ncell5	1020	30720	f1
Ncell 6	657	524	f3
Ncell 10	129	43658	f5
Ncell 11	957	92160	f1
Ncell 12	1015	181617	f2
Ncell 13	890	31244	f3
Ncell 14	680	300501	f4
Ncell18	280	122880	f1
Ncell 23	383	212337	f2

Table 7A.9.2-2: Timing parameters of simulated NB-IoT cells – Batch2 in same PLMN

Cell ID	SFN offset	Tcell (Ts)	Frequency (Table 8.1.4.2-4 in TS 36.508 [3])
Ncell 50	0	0	f1
Ncell 51	124	30720	f1
Ncell 52	257	150897	f2
Ncell 53	1000	61440	f1
Ncell 61	471	31244	f2

Table 7A.9.2-2: Timing parameters of simulated NB-IoT cells –Batch2 in different PLMNs

Cell ID	SFN offset	Tcell ( <i>Ts</i> )	Frequency (Table 8.1.4.2-5 in TS 36.508 [3])
Ncell 50	0	0	f1
Ncell 51	124	30720	f1
Ncell 52	257	61440	f1
Ncell 53	1000	92160	f1
Ncell 54	752	32047	f2
Ncell 55	957	631	f2
Ncell 56	1015	31351	f2
Ncell 57	890	127200	f3/f1
Ncell 58	680	1327	f4/f2
Ncell 59	383	157920	f3/f1
Ncell 60	562	188640	f3/f1
Ncell 61	471	122880	f1
Ncell 62	595	153600	f1
Ncell 63	728	184320	f1

The Random Access Response Timing Advance is set to 0.

# 7A.9.3 Configuration of Multi-Cell Environment

Please refer to clause 7.4.5

# 7A.10 Timers and Timing Restrictions

Please refer to clause 7.8

#### 7A.11 Error Indication

The SS shall raise an error indication in all cases of system errors or other unforeseen events at lower layers.

In addition the SS may get configured for HARQ error reporting, e.g. in cases when HARQ retransmissions would have unacceptable impact on the test behaviour.

Any error indication results in an "inconc" verdict in TTCN.

#### 7A.12 NBIOT RSRQ Calculations

Please refer to clause 7.22

## 7A.13 RRC Connection Suspend and Resume

General sequence of RRC Connection Suspend and Resume for NBIOT:

- 1. RRC Connection Release Sequence according to clause 7A.7.
- 2. Reestablishment of the AS security at the SS (for the cell at which subsequent RRC Connection Resume is expected).
- 3. SS configuration with DL DCCH message to be contained in Msg4 of the RACH procedure according to clause 7A.8.2.
- 4. Regular RACH procedure but with Msg4 containing pre-configured DL DCCH message:
  - The final encoding of DL DCCH message (AS security, PDCP header, RLC header) shall not be done before start of the RRC connection resume procedure.

# 8 Other SS Requirements with TTCN-3 impact

## 8.1 Codec Requirements

For UE conformance tests several encoding rules need to be applied by the TTCN-3 codec. In principle, how the codec is implemented in the SS is out of scope of the present document. However there are aspects with impact on TTCN-3 implementation depending on different type definitions, in particular for protocol messages exchanged with the UE under test. Table 8.1-1 lists the codec requirements that the SS shall comply to.

Table 8.1-1: Codec requirements

Type definitions	Codec requirements	Encoding rule in TTCN-3	
E-UTRA ASN.1 types used for RRC signalling	shall comply to TS 36.331 [19] clause 8.3	UNALIGNED_PER_OctetAligned	
UTRA ASN.1 types used for RRC signalling	shall comply to TS 25.331 [36] clause 12.1	PER_Unaligned	
LPP(e) ASN.1 types used for LPP(e) signalling	shall comply to TS 36.355 [71] clause 6.1	UNALIGNED_PER_OctetAligned	
NAS types	shall comply to Tabular Notated (see note)	NAS Types	
SMS Types	shall comply to Tabular Notated (see note)	SMS Types	
DRB types	shall comply to Tabular Notated (see note)	DRB Types	
GERAN types	shall comply to Tabular Notated (see note)	GERAN Types	
GPRS Padding	shall comply to TS 34.123-3 [7], clause 6.10.2.9.1	GPRSPadding Rule1	
GSM Spare Padding	shall comply to TS 34.123-3 [7], clause 6.10.2.9.2	GSM Spare Padding Rule2	
LowHigh Rule	shall comply to TS 34.123-3 [7], clause 6.10.2.9.3	LowHighRule3	
SACCHSysInfo Spare Padding	shall comply to TS 34.123-3 [7], clause 6.10.2.9.5	SACCHSysInfoSparePadding Rule4	
ASN.1 & TTCN-3 types not used at the air interface:  - Configuration of system simulator  - Coordination between components  - Types used internally in TTCN-3	no specific encoding requirement	-	
NOTE: Tabular Notated is performed by concatenation of all the present fields in the TTCN-3 template.			

# 8.2 External Function Definitions

The following external functions shall be implemented by the SS.

TTCN-3 External Function			
Name	fx_KeyDerivationFuncti	on	
Description	Hashing function for Hashing algorithms as defined in TS 33.401 [24] SHA-256 encoding algorithm is used as KEY Description Function		
Parameters	KDF	KDF_HMAC_SHA_256 (no other KDF defined yet)	
	Key	bit key	
	String	string being constructed acc. to TS 33.401 [24], annex A	
Return Value	256 bit derived key		

TTCN-3 External Function			
Name	fx_NasIntegrityAlgorithm	1	
Description	Apply integrity protection a	algorithm on a given octetstring	
Parameters	NAS PDU	octetstring according to TS 24.301 [21], clause 4.4.3.3 this shall include octet 6 to n of the security protected NAS message, i.e. the sequence number IE and the NAS message IE	
	Integrity Algorithm	3 bits as defined in TS 24.301 [21], clause 9.9.3.23	
	KNAS <sub>int</sub>	Integrity key	
	NAS COUNT	as documented in TS 24.301	
	BEARER Id	fix value ('00000'B) acc. TS 33.401 [24], clause 8.1	
	Direction	UL: 0 DL: 1 (acc. to TS 33.401 [24], clause B.1)	
Return Value	Message Authentication C	Code (4 octets)	

TTCN-3 External Function				
Name	fx_NasIntegrityAlgorith	mBitstring		
Description	Apply integrity protection	algorithm on a given bitstring		
Parameters	Message	bitstring according to TS 33.401 [24], clause 7.4.4 this shall		
		contain the target cell identity		
	Integrity Algorithm	3 bits as defined in TS 24.301 [21], clause 9.9.3.23		
	KNASint	KNAS <sub>int</sub> Integrity key		
	NAS COUNT as documented in TS 24.301			
	BEARER Id	fix value ('00000'B) acc. TS 33.401 [24], clause 8.1		
	Direction	UL: 0		
		DL: 1		
		(acc. to TS 33.401 [24], clause B.1)		
Return Value	Message Authentication (	Message Authentication Code (4 octets)		

TTCN-3 External Function			
Name	fx_NasCiphering		
Description	Apply ciphering on a given	ven octetstring	
Parameters	NAS PDU	octetstring	
	Ciphering Algorithm	3 bits as defined in TS 24.301 [21], clause 9.9.3.23	
	KNASenc	Ciphering Key	
	NAS COUNT	as documented in TS 24.301	
	BEARER Id	fixed value ('00000'B) acc. TS 33.401 [24], clause 8.1	
Return Value	ciphered octet string		

TTCN-3 External Function			
Name	fx_NasDeciphering		
Description	Apply deciphering on a	given octetstring	
Parameters	ciphered NAS PDU	octetstring	
	Ciphering Algorithm	3 bits as defined in TS 24.301 [21], clause 9.9.3.23	
	KNAS <sub>enc</sub>	KNAS <sub>enc</sub> Ciphering Key	
	NAS COUNT	NAS COUNT as documented in TS 24.301 [21]	
	BEARER Id	fixed value ('00000'B) acc. TS 33.401 [24], clause 8.1	
Return Value	deciphered octet string		

TTCN-3 External Function			
Name	fx_AsIntegrityAlgorithm		
Description	Apply integrity protection a	algorithm on a given octetstring	
Parameters	PDCP PDU	octetstring	
	Integrity Algorithm	3 bits as defined in TS 33.401 [24]	
	KRRCint	Integrity key	
	PDCP COUNT	octetstring, length 4	
	BEARER Id	the value of the DRB identity minus one	
	Direction	UL: 0	
		DL: 1	
		(acc. to TS 33.401 [24], clause B.2)	
Return Value	Message Authentication C	Code (4 octets)	

TTCN-3 External Function			
Name	fx_AsCiphering		
Description	Apply ciphering on a give	n octetstring	
Parameters	SDU	octetstring	
	Ciphering Algorithm	3 bits as defined in TS 33.401 [24]	
	KRRCenc	Ciphering Key	
	PDCP COUNT	octetstring, length 4	
	BEARER Id	the value of the DRB identity minus one	
Return Value	ciphered octet string		

TTCN-3 External Function			
Name	fx_AsDeciphering		
Description	Apply deciphering on a	given octetstring	
Parameters	ciphered SDU	octetstring	
	Ciphering Algorithm	3 bits as defined in TS 33.401 [24]	
	KRRC <sub>enc</sub>	Ciphering Key	
	PDCP COUNT	octetstring, length 4	
	BEARER Id	the value of the DRB identity minus one	
Return Value	deciphered octet string		

	TTCN-	3 External Function			
Name	fx_GetSystemTime				
Description		n time: Implementation is based on C standard library (time.h)			
Parameters	p_Struct_tm (out)	p_Struct_tm returns local system time equivalent to "struct tm" as defined for C standard library (time.h or ctime):			
		<pre>type record Struct_tm_Type {   integer tm_sec, // seconds after the minute</pre>			
		NOTE: tm_sec is generally 0-59. Extra range to accommodate for leap seconds in certain systems  C implementation:     time_t v_Now = time(NULL);     struct tm *v_Tm = localtime(&v_Now);			
	p_TimezoneInfo (out)	p_TimezoneInfo returns the difference (in seconds) between the UTC time (GMT) and the local time (integer value);			
		<pre>C implementation:    int timezone =       (int)difftime(mktime(gmtime(&amp;v_Now)), v_Now);</pre>			
		NOTE: p_TimezoneInfo does not consider daylight saving e.g. it is always 3600 for CET independent of summer/winter			
Return Value	None				

TTCN-3 External Function					
Name	fx_MD5_Hex				
Description	external function to calcula	ate the MD5 Message-Digest Algorithm according to RFC 1321			
Parameters	Data	octetstring			
Return Value	octetstring				

TTCN-3 External Function				
Name	fx_CalculateFC	S32		
Description		ck sequence (FCS) calculation according to ITU-T Recommendation V.42 1.6.2 and TS36.304 [14] section 7.3.		
Parameters	p_Input	bitstring		
Return Value	bitstring, length 3	32		

	TTCN-3 External Function						
Name	fx_ UDC_Initialise						
Description	Initialise decompressor a	nd decompression buffer in the SS					
Parameters	bufferSize	2 bits					
		00 - kbyte2 (2048 bytes)					
		01 - kbyte4 (4096 bytes)					
		10 - kbyte8 (8192 bytes)					
	11 - spare1						
	Dictionary	,					
		0 - Decompression buffer is set to all zeros					
	1 - Decompression buffer is set to sip-SDP						
Return Value	error_indicator: 1 bit						
	0 - Initialization is success						
	1 - Initialization is not suc	cess					

	TTCN-3 External Function					
Name	fx_UDC_Decompress					
Description	Applies decompression of	a compressed PDCP SDU.				
	The decompression functi	on makes use of IE FR and the content of the decompression				
	buffer.					
		n is calculated by the content of decompression buffer before				
	decompression. In the case	se of FR is set to 1, the value of checksum is after				
	decompression buffer rese	et.				
	SS shall update the conte	nt of the decompression buffer after the decompression.				
Parameters	compressed SDU octetstring					
	FR	1 bit				
		0 - Decompression buffer is not reset				
	1 - Decompression buffer is reset to all zeros					
Return Value	bitstring, error_indicator(1 bit) + checksum(4 bits) + decompressed SDU(octetstring),					
	error_indicator: 1 bit					
	0 - Decompression is success					
	1 - Decompression is not success					
	decompressed SDU : octe	etstring				
	The decompressed SDU is	s valid only when error_indicator is set to 0				

# 9 IXIT Proforma

This partial IXIT proforma contained in the present document is provided for completion, when the related Abstract Test Suite is to be used against the Implementation Under Test (IUT).

Text in *italics* is a comment for guidance for the production of an IXIT, and is not to be included in the actual IXIT.

The completed partial IXIT will normally be used in conjunction with the completed ICS, as it adds precision to the information provided by the ICS.

## 9.1 E-UTRAN PIXIT

**Table 9.1-1: Common PIXIT** 

Parameter Name	Parameter Type	Default Value	Supported Values	Description
px_AccessPointName	octetstring			Access Point Name, as defined in TS 23.003 [48] and used in TS 24.008 [20], clause 10.5.6.1
px_AttachTypeTested	EUTRA_ATTAC H_TESTED_Typ e	EPS_ATTACH_ON LY	EPS_ATTA CH_ONLY, COMBINED _ATTACH	Attach Type to be tested, if UE supports both pc_Attach and pc_Combined_Attach
px_eAuthRAND	B128_Type	oct2bit('A3DE0C6 D363E30C364A40 78F1BF8D577'O)		Random Challenge
px_EllipsoidPointWithAltitude	O8_Type			Ellipsoid Point With Altitude value to be provided in Update UE location information (see 36.509 cl. 6.12)
px_HorizontalVelocity	O3_Type			Horizontal Velocity value to be provided in Update UE location information (see 36.509 cl. 6.12)
px_eJapanMCC_Band6	NAS_Mcc	'442'H		Japan MCC code to be used for Band 6. The same value will be used for E-UTRA and Inter-RAT cells. Type is different to that defined in TS 34.123-3 [7]
px_PWS_CB_DataPage1	charstring			ETWS or CMAS Page 1 warning data message
px_PWS_CB_DataPage2	charstring			ETWS or CMAS Page 2 warning data message
px_PWS_CB_DataPage3	charstring			ETWS or CMAS Page 3 warning data message
px_PWS_CB_DataPage4	charstring			ETWS or CMAS Page 4 warning data message
px_PWS_CB_DataCodingSche me	bitstring			ETWS or CMAS data coding scheme of the alphabet/coding and the applied language [see TS 23.041]
px_IPv4_Address1_UE	charstring			IPv4 Address connected to PDN1
px_IPv4_Address2_UE	charstring			IPv4 Address connected to PDN2
px_IPv4_Address2a_UE	charstring			IPv4 Address connected to PDN2a
px_IPv4_Address3_UE	charstring			IPv4 Address connected to PDN3
px IPv4_Address1_NW	charstring			IPv4 Gateway Address in PDN1
px_IPv4_Address2_NW	charstring			IPv4 Gateway Address in PDN2
px IPv4_Address3_NW	charstring			IPv4 Gateway Address in PDN3
px_IPv4_Address1_RemoteUE	charstring			IPv4 Address of remote UE connected to PDN1
px_IPv4_Address2_RemoteUE	charstring			IPv4 Address of remote UE connected to PDN2
px_IPv4_Address3_RemoteUE	charstring			IPv4 Address of remote UE connected to PDN3

Parameter Name	Parameter Type	Default Value	Supported Values	Description
px_IPv4_Address_HomeAgent	charstring			IPv4 Home Agent Address
px_IPv6_Address1_UE	charstring			IPv6 Address connected to PDN1
px_IPv6_Address2_UE	charstring			IPv6 Address connected to PDN2
px_IPv6_Address2a_UE	charstring			IPv6 Address connected to PDN2a
px_IPv6_Address3_UE	charstring			IPv6 Address connected to PDN3
px_IPv6_Address1_NW	charstring			IPv6 Gateway Address in PDN1
px_IPv6_Address2_NW	charstring			IPv6 Gateway Address in PDN2
px_IPv6_Address3_NW	charstring			IPv6 Gateway Address in PDN3
px_IPv6_Address1_RemoteUE	charstring			IPv6 Address of remote UE connected to PDN1
px_IPv6_Address2_RemoteUE	charstring			IPv6 Address of remote UE connected to PDN2
px_IPv6_Address3_RemoteUE	charstring			IPv6 Address of remote UE connected to PDN3
px_IPv6_Address_HomeAgent	charstring			IPv6 Home Agent Address
px_ePrimaryFrequencyBand	integer	1		E-UTRA primary frequency band
px_SMS_ChkMsgReceived	boolean	true		Whether the operator can check an MT Short Message received
px_RATComb_Tested	RATComb_Test ed_Type	EUTRA_UTRA	EUTRA_UT RA, EUTRA_GE RAN, EUTRA_Onl	This parameter represents the network RAT capability / preference and indicates which, if any is supported, RAT combination is to be tested.
px_SinglePLMN_Tested	SinglePLMN_Te sted_Type	MultiPLMN	SinglePLM N, MultiPLMN, MultiPLMNi nPrimaryBa nd, MultiPLMNi nSecondary Band	This parameter represents the network capability/preference to support multi PLMNs on the same test Band and indicates the preference of multi PLMNs or single PLMN test environment. This PIXIT shall be set to SinglePLMN when only one frequency is defined for the test band.
px_UE_CS_PS_UsageSetting_ Tested	CS_PS_MODE	VOICE_CENTRIC	VOICE_CE NTRIC, DATA_CEN TRIC	Specifies which CS/PS mode is under test
px_UE_PS_UsageSetting_Test ed	PS_MODE	VOICE_CENTRIC	VOICE_CE NTRIC, DATA_CEN TRIC	Specifies which PS mode is under test
px_UTRAN_ModeUnderTest	UTRAN_FDD_T DD	UTRAN_FDD	UTRAN_FD D, UTRAN_TD D	Specifies which radio access technology is being tested in UTRAN
px_TestLoopModeB_Delay	O1_Type	'5A'		This parameter represents the IP_PDU_delay to be used for UE test loop mode B in test cases, where long delay may be needed e.g. because of user interaction.
px_IP_MTU_Size	integer	65535		MTU Size. This value is specific to the SS.
px_UTRAN_OverlappingNotSup portedFrequencyBandMFBI	integer			A not supported UTRAN frequency band that is overlapping with a supported band (px_MFBI_UTRAN_FrequencyBa nd). This PIXIT shall be set also in accordance with the values of the 3 PIXIT items: px_UARFCN_D_High, px_UARFCN_D_Mid,px_UARFC N_L_Mid. Applied to MFBI test

Parameter Name	Parameter Type	Default Value	Supported Values	Description
				case scenario.
px_MFBI_UTRAN_FrequencyB and	integer			A supported UTRAN frequency band overlapping with px_UTRAN_OverlappingNotSupp ortedFrequencyBandMFBI. Applied to MFBI test case scenario.
px_WLAN_PDN1_ToOffload	boolean	true		If set to true, the first PDN connection is offloaded to WLAN. If set to false, the second PDN connection is offloaded to WLAN.
px_AquireGNSS_MaxTime	integer	60		The maximum time (in seconds) taken for the UE to aquire GNSS and derive UTC time (and normally position) and then start to transmit or receive as appropriate
px_MobileDataOn	boolean	true		Specifes whether mobile data, associated with Internet PDN, is enabled on the DUT.

Table 9.1-2: E-UTRAN PIXIT

Parameter Name	Parameter Type	Default Value	Supported Values	Description
px_eTDDsubframeConfig	TDD_SubframeA ssignment_Type	1		TDD uplink-downlink subframe configuration
px_ePrimaryBandChannelBand width	DI_Bandwidth_T ype	n25		Channel bandwidth used on px_ePrimaryFrequencyBand
px_eSecondaryBandChannelBa ndwidth	DI_Bandwidth_T ype	n25		Channel bandwidth used on px_eSecondaryFrequencyBand
px_EUTRA_CA_BandCombination	CA_BandCombi nation_Type	CA_1C		Band combination for CA test cases
px_EUTRA_DC_BandCombination	DC_BandCombi nation_Type	DC_1A-3A		Band combination for DC test cases
px_eMaxNumberROHC_Contex tSessions	MaxNumberRO HC_ContextSes sions_Type	Cs16		Maximum number of ROHC context sessions
px_MFBI_FrequencyBand	integer	26		A supported E-UTRA frequency band overlapping with px_OverlappingNotSupportedFre quencyBand_MFBI. Applied to MFBI test case scenario.
px_MFBI_BandChannelBandwi dth	DI_Bandwidth_T ype	n25		E-UTRAN channel bandwidth used on px_MFBI_FrequencyBand. Applied to MFBI test case scenario.
px_OverlappingNotSupportedFr equencyBand_MFBI	integer	27		A not supported E-UTRA frequency band that is overlapping with a supported band (px_MFBI_FrequencyBand). Applied to MFBI test case scenario.
px_OverlappingSupportedFrequ encyBand_MFBI	integer	26		A supported E-UTRA frequency band overlapping with px_OverlappingNotSupportedFre quencyBand_MFBI. Applied to MFBI enhancement test case scenario.
px_NoTDD_LCR_onLTE	boolean	false		Only applicable to UE supporting (at least) LTE and LCR TDD. If set to true, the UE is configured not to report support of LCR TDD (IE utraTDD128 in UECapabilityInformation) when being camped on an LTE cell with no detectable LCR TDD cell in the environment

Table 9.1-3: D2D PIXIT

Parameter Name	Parameter Type	Default Value	Supported Values	Description
px_EllipsoidPointWithAltitude_P roSe_Area1	O8_Type			Ellipsoid Point With Altitude value corresponding to geographical area 1 provided in EFPROSE_RADIO_COM to be provided in Update UE location information (see 36.509 cl. 6.12)
px_EllipsoidPointWithAltitude_P roSe_Area2	O8_Type			Ellipsoid Point With Altitude value corresponding to geographical area 2 provided in EFPROSE_RADIO_COM to be provided in Update UE location information (see 36.509 cl. 6.12)
px_EllipsoidPointWithAltitude_N otProSe	O8_Type			Ellipsoid Point With Altitude value not corresponding to geographical area provided in EFPROSE_RADIO_COM to be provided in Update UE location information (see 36.509 cl. 6.12)
px_ProSeAnnApplicationIdentity 1	charstring	mcc345.mnc012.Pr oSeApp.Food.Rest aurants.Italian		A ProSe Application ID with which data structure the UE is preconfigured and for which the UE can request and perform Direct Discovery Announcing. TS 23.003, section 24.2.
px_ProSeAnnApplicationIdentity 2	charstring	mcc345.mnc012.Pr oSeApp.mcptt		An MCPTT relevant ProSe Application ID with which data structure the UE is preconfigured and for which the UE can request and perform Group Member Discovery Announcement. TS 23.003, section 24.2.
px_ProSeMonApplicationIdentit y1	charstring	mcc300.mnc165.Pr oSeApp.*.Sports.S urfing		A ProSe Application ID with which data structure the UE is preconfigured and for which the UE can request and perform Direct Discovery Monitoring. TS 23.003, section 24.2
px_ProSeMonApplicationIdentit yNot1	charstring	mcc208.mnc*.ProS eApp.Shops.Food. Wine		A ProSe Application ID with which data structure the UE is NOT preconfigured to request and perform Direct Discovery Monitoring. TS 23.003, section 24.2
px_ProSe_TLS_CipherSuite	TLS_CIPHER_T ype	TLS_PSK_WITH_3 DES_EDE_CBC_S HA		TLS cipher suite to be used for ProSe communication
px_SL_AdditionalSupportedBan dwidth	UI_Bandwidth_T ype	n25		Supported sidelink bandwidth different from px_ePrimaryBandChannelBandw idth

Table 9.1-4: EUTRA\_NB PIXIT

Parameter Name	Parameter Type	Default Value	Supported Values	Description
px_eSecondaryFrequencyBand	integer	2		E-UTRA secondary frequency band
px_NAS_CipheringAlgorithm	B3_Type	001'B		NAS Ciphering Algorithm (eea1, see NOTE)
px_NAS_IntegrityProtAlgorithm	B3_Type	001'B		NAS Integrity Algorithm (eia1, see NOTE)
px_RRC_CipheringAlgorithm	CipheringAlgorit hm_r12	eea1		Ciphering Algorithm (see NOTE)
px_RRC_IntegrityProtAlgorithm	IntegrityProtAlgo rithm	eia1		Integrity Algorithm (see NOTE)
px_SMSTransport_CP_CloT	boolean	false		UE configured to utilise the SMS service as transport mechanism for user data for Control Plane CIoT Optimisation
px_nonSMSTransport_CP_CloT	boolean	false		UE configured to utilise non-SMS services as transport mechanism for user data for Control Plane CIoT Optimisation
NOTE: Unless specified other	wise in the test case	e prose, the null algo	rithm shall not	be used for verification.

# 9.2 MultiRAT PIXIT

**Table 9.2-1: GERAN PIXIT** 

Parameter Name	Parameter Type	Default Value	Supported Values	Description
px_GERAN_BandUnderTest	GERAN_BandU nderTestType	GSM_P900		Indicates which band is under test

#### Table 9.2-2: UTRAN PIXIT

Parameter Name	Parameter Type	Default Value	Supported Values	Description
px_UTRAN_CipheringAlgorithm	CipheringAlgorit hm_r7	uea2	uea0, uea1, uea2	UTRAN Ciphering algorithm
px_UARFCN_Low_TDD	integer			Low Range downlink UARFCN value for LCR TDD
px_UARFCN_Mid_TDD	integer			Mid Range downlink UARFCN value for LCR TDD
px_UARFCN_High_TDD	integer			High Range downlink UARFCN value for LCR TDD
px_TDD_OperationBandCharstr ing	charstring	а	px_UARFCN_Mid_TD D, px_UARFCN_Low_TD D and px_UARFCN_High_T DD shall take the values according to the value of px_TDD_OperationBa ndCharstring	Applicable for TDD The operation band under test as defined in 34.108 clause 5.1.2
px_ReportUTRA_RAT	UTRA_ToReport _Type	Both	FDD, TDD, Both	Only applicable to UE supporting (at least) LTE and UTRA.  If set to FDD, the UE is configured to report support UTRA FDD only.  If set to TDD, the UE is configured to report support UTRA TDD only.  If set to Both, the UE is configured to report both UTRA RATS.

Table 9.2-3: CDMA2000 HRPD PIXIT

Parameter Name	Parameter Type	Default Value	Supported Values	Description
px_HRPD_BandClass	BandclassCDMA 2000_Type	1		Band Class; Table 1.5-1 of C.S0057-E v1.0 Default value corresponds to 1.8 to 2.0 GHz PCS band
px_HRPD_SectorID_Cell15	SectorID_HRPD _Type	oct2bit('FEA00000 0000000000000000 000000001'O)		Sector ID of Cell 15; Clause 13.9 of C.S0024-C v2.0
px_HRPD_SectorID_Cell16	SectorID_HRPD _Type	oct2bit('FEA00000 0000000000000000 000000002'O)		Sector ID of Cell 16; Clause 13.9 of C.S0024-C v2.0
px_HRPD_SectorID_Cell17	SectorID_HRPD _Type	oct2bit('FEA00000 0000000000000000 00000003'O)		Sector ID of Cell 17; Clause 13.9 of C.S0024-C v2.0
px_HRPD_SectorID_Cell18	SectorID_HRPD _Type	oct2bit('FEA00000 0000000000000000 00000004'O)		Sector ID of Cell 18; Clause 13.9 of C.S0024-C v2.0
px_ColorCode	ColorCode_Type	64		Colour code of the subnet to which the sectors belong; Same for all HRPD cells
px_ColorCodeDiff	B32_Type	128		Colour code of the subnet to which the sectors belong; Adifferent colour code than default
px_OpenLoopAdjust	OpenLoopAdjust _Type	10		The value of open loop adjust to be used by access terminals in the open loop power estimate, expressed as an unsigned value in units of 1 dB. The value used by the access terminal is -1 times the value of this field
px_UATI24	O3_Type	'123456'O		UATI to be allocated to the UE, clause 6.3.7.2.2 of C.S0024-C v2.0
px_MACIndex	integer	15		ReverseLinkMACIndex to be used. Allowed values 0383 C.S0024-C v2.0 clause 12.4.1.3.2.2

Table 9.2-4: CDMA2000 1xRTT PIXIT

Parameter Name	Parameter Type	Default Value	Supported Values	Description
px_1XRTT_BaseId_Cell19	B16_Type	int2bit (39,16)		Base ID of Cell 19
px_1XRTT_BaseId_Cell20	B16_Type	int2bit (40,16)		Base ID of Cell 20
px_1XRTT_BaseId_Cell21	B16_Type	int2bit (41,16)		Base ID of Cell 21
px_1XRTT_BaseId_Cell22	B16_Type	int2bit (42,16)		Base ID of Cell 22
px_1XRTT_NID	B16_Type	int2bit (100,16)		default Network ID of 1xRTT Cells
px_1XRTT_SID	B15_Type	int2bit (200,15)		default SystemID of 1xRTT Cells
px_1XRTT_TMSI_Def	O4_Type	'1234ABCD'O		TMSI to be used in 1XRTT
px_1XRTT_MinProtRev	ProtRev_Type	0		Minimum Protocol revision supported by Base Station
px_1XRTT_UserInfo_EncMode	EncryptionMode _Type	2		Encryption Mode Rijndael algorithm
px_1XRTT_Sig_EncMode	EncryptionMode _Type	2		Encryption Mode Rijndael algorithm
px_1XRTT_BandClass	BandclassCDMA 2000_Type	1		Band Class; Table 1.5-1 of C.S0057 E v1.0. Default value corresponds to 1.8 GHz to 2.0 GHz PCS band
px_PowerDownRegEnabled	boolean	true		Parameter for power down reg in 1xRTT
px_1XRTT_Zone_Timer	B3_Type	'000'B		Zone timer sent in 'System Parameters Message' overhead message
px_RAND	B32_Type	'000011110000111 100001111000011 11'B		Random Challenge Data to be included along with mobility parameters in CSFBParametersResponseCDM A2000 or HandoverFromEUTRAPreparationRequest
px_RAND2	B32_Type	'000011110000111 100001111000011 11'B		Random Challenge Data to be included along with mobility parameters in CSFBParametersResponseCDM A2000 or HandoverFromEUTRAPreparationRequest

Table 9.2-5: WLAN PIXIT

Parameter Name	Parameter Type	Default Value	Supported Values	Description
px_ePDG_lpsec_CipheringAlgo rithm	IPsec_Ciphering Algorithm_Type	des_ede 3_cbc	des_ede3_cbc, aes_cbc, nociph	Ipsec Ciphering Algorithm used in ePDG NOTE: Unless specified otherwise in the test prose "nociph" shall not be used for verification
px_ePDG_lpsec_IntegrityAlgorit hm	IPsec_IntegrityAl gorithm_Type	hmac_s ha_1_96	hmac_md5_96, hmac_sha_1_96	Ipsec Integrity Algorithm used in ePDG
px_WLANBand	WLAN_Band_Ty pe	Band2_ 4Ghz	Band2_4Ghz, Band5Ghz, Band3_6Ghz	WLAN ISM Band
px_WLAN_RulesToBeTested	WLAN_RulesTo BeTested	"ANDSF _Rules"	"ANDSF_Rules", "RAN_Rules"	Rules to be tested in WLAN test cases
px_WLAN_UE_AddrIPv4	charstring			IPv4 WLAN UE Address
px_WLAN_UE_AddrIPv6	charstring			IPv6 WLAN UE Address
px_WLAN_NetworkAddrIPv4	charstring			IPv4 WLAN Network Address

px_WLAN_NetworkAddrIPv6	charstring			IPv6 WLAN Network Address
px_ePDG_OperatorProvisioned FQDN	charstring			domain name of the ePDG to be considered to assign the IP addresses of the ePDG in responses to DNS queries
px_WLAN_BeaconRSSI	WLAN_BeaconR SSI_Type	78 (- 50dBm)	1()-255	Beacon RSSI value for IMS over WLAN test cases

#### 9.3 NB-IoT PIXIT

Table 9.3-1: NB-IoT PIXIT

Parameter Name	Parameter Type	Default Value	Supported Values	Description
px_NB_OperationMode	NB_OperationM ode_Type	standalo ne	inband_samePCI, inband_differentPCI, guardband, standalone	NB-IoT Operation Mode
px_DoAttachWithoutPDN	boolean	false		UE is configured to do Attach without PDN; if the value is FALSE it is assumed that the UE is configured to do Attach with PDN
px_ModifyBearerResources	boolean	false		NB-IoT UE configured to handle modification of bearer resources including dedicated bearers (PDN of type "IP")

## 10 Postambles

The purpose of this clause is to specify postambles to bring the UE to a well defined state regardless of the UE state at the termination of main test body or of the SS conditions and values of the system information inherited from the test.

## 10.1 Postambles for E-UTRA to UTRA tests

This clause describes UE postamble procedures which are used at the end of inter-RAT test cases specified in TS 36.508 [3] so as to switch off the UE.

UE LTE and UTRAN postamble conditions are specified in table 10.1-1.

Table 10.1-1: UE postamble conditions

LTE UE attach type	UE UTRA CS/PS domain	Postamble condition
attach	pc_CS AND pc_PS	C1
	pc_PS AND NOT (pc_CS)	C2
combined_attach	pc_CS AND pc_PS	C3
	pc_CS AND NOT (pc_PS)	C4

## 10.1.1 UE postamble states and procedures for E-UTRA to UTRA

In order to bring the UE to the switched/powered off state, a number of procedures need to be executed in a hierarchical sequence, according to the reference end state specified in each test procedure sequence. The sequences and the identified procedures are shown in figure 10.1.1-1.

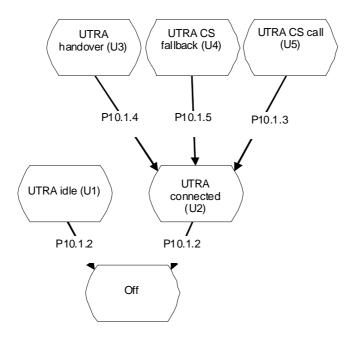


Figure 10.1.1-1: UE postamble procedures for E-UTRA / UTRA test cases

NOTE 1: Depending on the test case specifications the termination of a test case can be in any state of figure 10.1.1-1.

NOTE 2: NAS and AS security procedures during routing area update and handover are performed according to TS 33.401 [24], clauses 9.1.1 and 9.2.1 and TS 25.331 [36], clause 8.3.6.3.

UE in UTRA state U2, U3, U4 and U5 may send data on the established radio bearer and shall be accepted and handled.

# 10.1.2 Switch/Power off procedure

#### 10.1.2.1 Procedure

Table 10.1.2.1-1: Switch/Power off procedure

Cton	Ducandura	Message Sequence		
Step	Procedure	U-S	Message	
0A	The SS starts Timer_1 = 2 seconds			
-	EXCEPTION: Steps 0B – 0Bb1 describe	-	-	
	behaviour that depends on the UE			
0D 4	implementation			
0Ba1 – 0Ba10	The steps defined in Table 10.1.2.1-2 take			
овато	place. Note The SS cancels the Timer_1 at step			
	10Ba1			
0Bb1	The SS waits for Timer_1 expiry			
1	The UE is powered off or switched off, (see	-	-	
	ICS)			
-	EXCEPTION: Steps 1A to 7 specify the	-	-	
	behaviour if UE supports pc_SwitchOnOff.			
-	EXCEPTION: Step 1A depends on the UE			
	implementation: if the steps 0Ba1 – 0Ba10 did			
1A	not take place the steps defined in Table 10.1.2.1-2 may	<del>                                     </del>		
'^	take place			
-	EXCEPTION: Steps 2 to 4 are used only	<u> </u>		
	when the UE is in UTRA idle end state (U1)			
	and steps 0Ba1 - 0Ba10 or step 1A did not			
	take place.			
2	The UE transmits RRC CONNECTION	>	RRC CONNECTION REQUEST	
3	REQUEST The SS transmit a RRC CONNECTION		RRC CONNECTION SETUP	
3	SETUP	<	RRC CONNECTION SETUP	
4	The UE transmits an RRC CONNECTION	>	RRC CONNECTION SETUP COMPLETE	
· .	SETUP COMPLETE message			
4Aa1 –	Void	-	-	
4Aa6				
-	EXCEPTION: Step 4Aa7a1 to 4Aa7a2			
	specifies optional behaviour depending on the UE implementation. The UE may perform			
	PDP context deactivation procedure before			
	Detach.			
4Aa7a	The UE transmits DEACTIVATE PDP	>	DEACTIVATE PDP CONTEXT REQUEST	
1	CONTEXT REQUEST			
4Aa7a	The SS transmits DEACTIVATE PDP	<	DEACTIVATE PDP CONTEXT ACCEPT	
2	CONTEXT ACCEPT			
-	EXCEPTION: Step 5a1 specifies behaviour	-	-	
	when the current UTRA cell is in NMO I and the UE is in condition:			
	- C1 or			
	- C3			
5a1	The UE transmits an UPLINK DIRECT	>	DETACH REQUEST	
	TRANSFER message or INITIAL DIRECT			
	TRANSFER message when the UE is in			
	UTRA idle end state (U1).			
	This message includes a DETACH REQUEST message with the detach			
	type='power switched off, GPRS/IMSI			
	combined detach'			
-	EXCEPTION: Step 5b1 specifies behaviour	-	-	
	when the current UTRA cell is in (NMO I or			
L	NMO II) and the UE is in condition C4	ļ	INVOLDETA OLUMBIO ( TICK)	
5b1	The UE transmits an UPLINK DIRECT	>	IMSI DETACH INDICATION	
	TRANSFER message or INITIAL DIRECT TRANSFER message when the UE is in			
L	THA MACHETA MESSAGE WHEN THE OL IS III	1	1	

_		Message Sequence		
Step	Procedure	U - S Message		
	UTRA idle end state (U1).	-	essuge	
	This message includes an IMSI DETACH			
	INDICATION message			
_	EXCEPTION: Step 5c1 specifies behaviour	-	-	
	when the current UTRA cell is in (NMO I or			
	NMO II) and the UE is in condition C2			
5c1	The UE transmits an UPLINK DIRECT	>	DETACH REQUEST	
	TRANSFER message or INITIAL DIRECT			
	TRANSFER message when the UE is in			
	UTRA idle end state (U1).			
	This message includes a DETACH			
	REQUEST message with detach type='power			
	switched off, PS detach"			
-	EXCEPTION: Steps 5d1 and 5d2 specify	-	-	
	behaviour when the current UTRA cell is in			
	NMO II and the UE is in condition:			
	- C1 or			
	- C3.			
	Both detach messages (in steps 5d1 and 5d2)			
	can be sent by UE in any order.			
5d1	The UE transmits an UPLINK DIRECT	>	DETACH REQUEST	
	TRANSFER message or INITIAL DIRECT			
	TRANSFER message when the UE is in			
	UTRA idle end state (U1) and this is the first			
	message received.			
	This message includes a DETACH			
	REQUEST message with the detach			
	type='power switched off, PS detach"			
5d2	The UE transmits an UPLINK DIRECT	>	IMSI DETACH INDICATION	
	TRANSFER message or INITIAL DIRECT			
	TRANSFER message when the UE is in			
	UTRA idle end state (U1) and this is the first			
	message received.			
	This message includes an IMSI DETACH			
	INDICATION message		DDC CONNECTION DELEACE	
6	The SS transmits an RRC CONNECTION	<	RRC CONNECTION RELEASE	
7	RELEASE message	-	DDC CONNECTION DELEASE	
7	The UE transmits a RRC CONNECTION	>	RRC CONNECTION RELEASE	
1	RELEASE COMPLETE message	1	COMPLETE	

**Table 10.1.2.1-2: Optional IMS Deregistration** 

	EVOEDTION OF A CO.	1	
-	EXCEPTION: Steps 1 to 3 are used only		
	when the UE is in UTRA idle end state (U1).		
1	The UE transmits RRC CONNECTION	>	RRC CONNECTION REQUEST
	REQUEST		
2	The SS transmit a RRC CONNECTION	<	RRC CONNECTION SETUP
	SETUP		
3	The UE transmits an RRC CONNECTION	>	RRC CONNECTION SETUP COMPLETE
	SETUP COMPLETE message		
-	EXCEPTION: Step 4a1 to 4a6 specifies		
	optional behaviour if the UE is registered to		
	IMS services. UE may perform IMS-		
	deregistration procedure.		
4a1	The UE transmits UPLINK DIRECT	>	GMM SERVICE REQUEST
	TRANSFER message or INITIAL DIRECT	-	
	TRANSFER message when the UE is in		
	UTRA idle end state (U1).		
	This message includes a GMM SERVICE		
	REQUEST message with service type=Data.		
4a2	The SS transmits a SECURITY MODE		SECURITY MODE COMMAND
	COMMAND message for the ps domain.		
4a3	The UE transmits a SECURITY MODE		SECURITY MODE COMPLETE
140	COMPLETE message.		SEGGIATT MISSE SOMM ELTE
4a4	The SS transmits a RADIO BEARER SETUP		RADIO BEARER SETUP
	message using the UTRA reference radio		
	bearer parameters and combination "UTRA		
	PS RB" according to TS 36.508 subclause		
	4.8.3 and Table 4.8.3-1.		
4a5	The UE transmits a RADIO BEARER SETUP		RADIO BEARER SETUP COMPLETE
740	COMPLETE		TO BE MILE OF THE COUNT FEET
4a6	IMS de-registration is performed using the		
740	generic procedure defined in 34.229-1 [40]		
	Annex C.30.		
	Alliex C.30.	1	

# 10.1.3 CC disconnect procedure

## 10.1.3.1 Procedure

Table 10.1.3.1-1: CC disconnect procedure

Cton	Procedure		Message Sequence
Step	Procedure	U - S	Message
1	The SS transmits a DOWNLINK DIRECT TRANSFER message. This message includes a DISCONNECT message.	<	DISCONNECT
2	The UE transmits an UPLINK DIRECT TRANSFER message. This message includes a RELEASE message.	>	RELEASE
3	The SS transmits a DOWNLINK DIRECT TRANSFER message. This message includes a RELEASE COMPLETE message.	<	RELEASE COMPLETE
4	Void		
5a	The SS transmits an RRC CONNECTION RELEASE message	<	RRC CONNECTION RELEASE
5b	The UE transmits a RRC CONNECTION RELEASE COMPLETE message	>	RRC CONNECTION RELEASE COMPLETE
5c	The UE transmits RRC CONNECTION REQUEST	>	RRC CONNECTION REQUEST
5d	The SS transmit a RRC CONNECTION SETUP	<	RRC CONNECTION SETUP
5e	The UE transmits an RRC CONNECTION SETUP COMPLETE message	>	RRC CONNECTION SETUP COMPLETE
6	The UE transmits an UPLINK DIRECT TRANSFER message. This message includes a ROUTING AREA UPDATE REQUEST message with Update type ='Combined RA/LA Updated'	>	ROUTING AREA UPDATE REQUEST
7	The SS transmits a DOWNLINK DIRECT TRANSFER message. This message includes a ROUTING AREA UPDATE ACCEPT message.	<	ROUTING AREA UPDATE ACCEPT
8	The UE transmits an UPLINK DIRECT TRANSFER message. This message includes a ROUTING AREA UPDATE COMPLETE message.	>	ROUTING AREA UPDATE COMPLETE

# 10.1.4 PS Routing Area Update procedure

## 10.1.4.1 Procedure

Table 10.1.4.1-1: PS Routing Area Update procedure

Step	Procedure		Message Sequence
Step	Procedure	U-S	Message
-	EXCEPTION: steps 1a1 to 1a5 specify the UE behaviour when the current UTRA cell is in NMO I and the UE is in condition: - C1 or - C3 and the UE is not registered to the LAC of the current UTRA cell	-	-
1a1	The UE transmits an UPLINK DIRECT TRANSFER message. This message includes a ROUTING AREA UPDATE REQUEST message with Update type ='Combined RA/LA Updated'	>	ROUTING AREA UPDATE REQUEST
1a2	Void	-	-
1a3	Void	-	-
1a4	The SS transmits a DOWNLINK DIRECT TRANSFER message. This message includes a ROUTING AREA UPDATE ACCEPT message.	<	ROUTING AREA UPDATE ACCEPT
1a5	The UE transmits an UPLINK DIRECT TRANSFER message. This message includes a ROUTING AREA UPDATE COMPLETE message.	>	ROUTING AREA UPDATE COMPLETE
-	EXCEPTION: steps 1b1 to 1b5 specify the UE behaviour when the current UTRA cell is in (NMO I or NMO II) and the UE is in condition: - C2 or - C3 and the UE is registered to the LAC of the current UTRA cell	-	-
1b1	The UE transmits an UPLINK DIRECT TRANSFER message. This message includes a ROUTING AREA UPDATE REQUEST message with Update type ='RA Update'	>	ROUTING AREA UPDATE REQUEST
1b2	Void	-	-
1b3	Void	-	-
1b4	The SS transmits a DOWNLINK DIRECT TRANSFER message. This message includes a ROUTING AREA UPDATE ACCEPT message.	<	ROUTING AREA UPDATE ACCEPT
1b5	The UE transmits an UPLINK DIRECT TRANSFER message. This message includes a ROUTING AREA UPDATE COMPLETE message.	>	ROUTING AREA UPDATE COMPLETE
-	EXCEPTION: steps 1c1 to 1c9 specify the UE behaviour when the current UTRA cell is in NMO II and the UE is in condition: - C1 or - C3 and the UE is not registered to the LAC of the current UTRA cell.	-	-
	The LOCATION UPDATE REQUEST message (step 1c6) can be received during the routing area updating procedure (steps 1c1 to 1c4).		
1c1	The UE transmits an UPLINK DIRECT TRANSFER message. This message includes a ROUTING AREA UPDATE REQUEST message with Update type ='RA Update'.	>	ROUTING AREA UPDATE REQUEST

Step	Procedure	Message Sequence		
Step	riocedule	U - S	Message	
1c2	Void	-	-	
1c3	Void	-	-	
1c4	The SS transmits a DOWNLINK DIRECT TRANSFER message. This message includes a ROUTING AREA UPDATE ACCEPT message.	<	ROUTING AREA UPDATE ACCEPT	
1c5	The UE transmits an UPLINK DIRECT TRANSFER message. This message includes a ROUTING AREA UPDATE COMPLETE message.	>	ROUTING AREA UPDATE COMPLETE	
1c6	The UE transmits an UPLINK DIRECT TRANSFER message. This message includes a LOCATION UPDATING REQUEST message.	>	LOCATION UPDATING REQUEST	
1c7	The SS transmits a SECURITY MODE COMMAND message.	<	SECURITY MODE COMMAND	
1c8	The UE transmits a SECURITY MODE COMPLETE message.	>	SECURITY MODE COMPLETE	
1c9	The SS transmits a DOWNLINK DIRECT TRANSFER message. This message includes a LOCATION UPDATING ACCEPT	<	LOCATION UPDATING ACCEPT	
1c10	The EU transmits a UPLINK DIRECT TRANSFER message. This message includes a TMSI REALLOCATION COMPLETE	>	TMSI REALLOCATION COMPLETE	

# 10.1.5 CS fallback procedure

## 10.1.5.1 Procedure

Table 10.1.5.1-1: CS fallback procedure

Cton	Dunnaduun	Message Sequence		
Step	Procedure	U-S	Message	
-	EXCEPTION: In parallel to the events	-	-	
	described in step 1a1 to 2a5 the steps			
	specified in table 10.1.5.1-2 takes place.			
-	EXCEPTION: Steps 1a1 and 1a2 specify the	-	-	
	MO call procedure and step 1b1 specifies the			
	MT call procedure.			
1a1	The UE transmits an INITIAL DIRECT	>	CM SERVICE REQUEST	
	TRANSFER message including a CM			
	SERVICE REQUEST message.			
1a2	The SS transmits an UPLINK DIRECT	<	CM SERVICE REJECT	
	TRNASFER message including a CM			
	SERVICE REJECT with the reject cause #32			
	(Service option not supported)			
-	EXCEPTION: Step 1b1 specifies the MT call	-	-	
45.4	procedure.		DACINO DECDONOS	
1b1	The UE transmits an INITIAL DIRECT	>	PAGING RESPONSE	
	TRANSFER message including a PAGING			
	RESPONSE message.			
-	EXCEPTION: Steps 2a1 and 2a5 specify the	-	-	
	location area update procedure when the current UTRA cell is in NMO II and the UE is			
	in condition C3 and the UE is not registered to			
	the LAC of the current UTRA cell.			
2a1	The UE transmits an UPLINK DIRECT	>	LOCATION UPDATING REQUEST	
Zai	TRANSFER message.	/	LOCATION OF DATING REQUEST	
	This message includes a LOCATION			
	UPDATING REQUEST message.			

Step	Procedure		Message Sequence
_		U-S	Message
2a2	The SS transmits a SECURITY MODE COMMAND message.	<	SECURITY MODE COMMAND
2a3	The UE transmits a SECURITY MODE COMPLETE message.	>	SECURITY MODE COMPLETE
2a4	The SS transmits a DOWNLINK DIRECT TRANSFER message.	<	LOCATION UPDATING ACCEPT
	This message includes a LOCATION UPDATING ACCEPT		
2a5	The EU transmits a UPLINK DIRECT TRANSFER message.	>	TMSI REALLOCATION COMPLETE
	This message includes a TMSI REALLOCATION COMPLETE		
3	The SS transmits a SECURITY MODE COMMAND message.	<	SECURITY MODE COMMAND
4	The UE transmits a SECURITY MODE COMPLETE message.	>	SECURITY MODE COMPLETE
5	The SS transmits a DOWNLINK DIRECT	<	ROUTING AREA UPDATE ACCEPT
	TRANSFER message. This message includes a ROUTING AREA		
6	UPDATE ACCEPT message. The UE transmits an UPLINK DIRECT		ROUTING AREA UPDATE COMPLETE
0	TRANSFER message.		ROUTING AREA OPDATE COMPLETE
	This message includes a ROUTING AREA UPDATE COMPLETE message.	>	
-	EXCEPTION: Steps 7a1 and 7a5 specify the	-	-
	combined routing updating procedure when the initial RAU procedure was for RA Only.		
	This may occur either before, or after, steps 8 and 9		
7a1	The UE transmits a ROUTING AREA UPDATE REQUEST message.	>	ROUTING AREA UPDATE REQUEST
7a2	The SS transmits a SECURITY MODE COMMAND message.	<	SECURITY MODE COMMAND
7a3	The UE transmits a SECURITY MODE COMPLETE message.	>	SECURITY MODE COMPLETE
7a4	The SS transmits a DOWNLINK DIRECT TRANSFER message.	<	ROUTING AREA UPDATE ACCEPT
	This message includes a ROUTING AREA UPDATE ACCEPT message.		
7a5	The UE transmits an UPLINK DIRECT TRANSFER message.		ROUTING AREA UPDATE COMPLETE
	This message includes a ROUTING AREA	>	
	UPDATE COMPLETE message.  EXCEPTION: Steps 7b1 and 7b4 specify the		
	location updating procedure when the current		
	UTRA cell is in network mode (NMO I or NMO II) and the UE is in condition C4 and the UE is		
	not registered to the LAC of the current UTRA cell.		
7b1	The UE transmits an UPLINK DIRECT	>	LOCATION UPDATING REQUEST
	TRANSFER message. This message includes a LOCATION		
71.0	UPDATING REQUEST message.		OF OUR TYMORE OCCURRENCE
7b2	The SS transmits a SECURITY MODE COMMAND message.	<	SECURITY MODE COMMAND
7b3	The UE transmits a SECURITY MODE COMPLETE message.	>	SECURITY MODE COMPLETE
7b4	The SS transmits a DOWNLINK DIRECT TRANSFER message.	<	LOCATION UPDATING ACCEPT
	This message includes a LOCATION UPDATING ACCEPT		
7b5	The EU transmits a UPLINK DIRECT TRANSFER message.	>	TMSI REALLOCATION COMPLETE
	This message includes a TMSI		
	REALLOCATION COMPLETE		

Step	Procedure	Message Sequence	
Step	Frocedure		Message
8	The SS transmits an RRC CONNECTION RELEASE message.	<	RRC CONNECTION RELEASE
9	The UE transmits an RRC CONNECTION	>	RRC CONNECTION RELEASE
	RELEASE COMPLETE message.		COMPLETE

Table 10.1.5.1-2: Parallel behaviour

St	Procedure		Message Sequence		Verdict
		U-S	Message		
1	The UE transmits a ROUTING AREA UPDATE	>	ROUTING AREA UPDATE	-	-
	REQUEST message.		REQUEST		

## 10.2 Postambles for E-UTRAN to GERAN tests

This clause describes UE postamble procedures which are used at the end of inter-RAT test cases defined in TS 36.508 [3] so as to switch off the UE. UE LTE and GERAN postamble transitions are specified in table 10.2-1.

Table 10.2-1: UE postamble conditions

LTE UE attach type	UE GERAN CS/PS domain	Postamble condition
attach	pc_GPRS	C1
combined attach	pc_GPRS	C2
	NOT pc_GPRS	C3

# 10.2.1 UE postamble states and procedures for E-UTRA to GERAN test cases

In order to bring the UE to the switched/powered off state there are a number of procedures that need to be executed in a hierarchical sequence, according to the reference end state specified in each test procedure sequence. The sequences and the identified procedures are shown in figure 10.2.1-1.

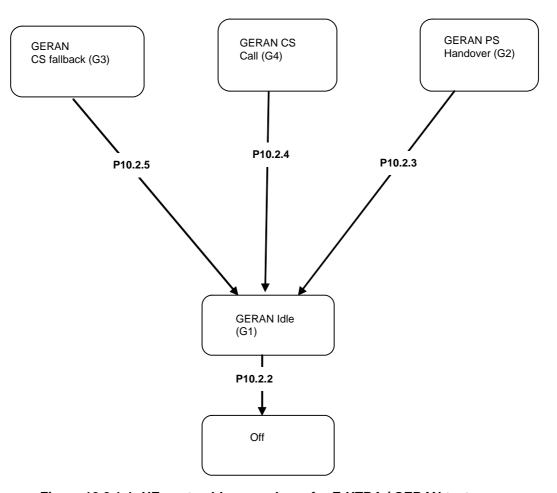


Figure 10.2.1-1: UE postamble procedures for E-UTRA / GERAN test cases

NOTE 1: Depending on the test case specifications the termination of a test case can be in any state of figure 10.2.1-1.

NOTE 2: The security procedures for interworking to GERAN are according to TS 33.401 [24] clauses 10.2.1 and 10.3.1.

# 10.2.2 Switch/Power off procedure

### 10.2.2.1 Procedure

Table 10.2.2.1-1: Switch/Power off procedure

Step	Procedure	Message Sequence		
Step		U - S	Message	
1	The UE is powered off or switched off, (see ICS)	-	-	
-	EXCEPTION: Steps 2a1 to 2c2 specify the behaviour if UE supports pc_SwitchOnOff.	-	-	
-	EXCEPTION: Step 2a1 specifies behaviour when the GERAN cell is in (NMO I or NMO II) and UE is in condition C1	-	-	
2a1	The UE transmits a DETACH REQUEST message	>	DETACH REQUEST	
-	EXCEPTION: Step 2b1 specifies behaviour when the GERAN cell is in (NMO I or NMO II) and UE is in condition C3	-	-	
2b1	The UE transmits an IMSI DETACH INDICATION message	>	IMSI DETACH INDICATION	
-	EXCEPTION: Steps 2c1 – 2c1A3 and step 2c2 specify behaviour when the GERAN cell is in NMO II and UE is in condition C2. The messages can be sent in any order	-	-	
2c1	The UE transmits an IMSI DETACH INDICATION message	>	IMSI DETACH INDICATION	
2c1A1	The UE transmits a <i>Classmark Change</i> message	>	CLASSMARK CHANGE	
-	EXCEPTION: Steps 2c1A2 and 2cA3 can occur in any order	-	-	
2c1A2	IF pc_UTRA THEN the UE transmits a <i>Utran Classmark Change</i> message.	>	UTRAN CLASSMARK CHANGE.	
2c1A3	IF UE is still attached for GPRS (step 2c2 has not yet occurred) THEN the UE transmits a GPRS Suspension Request message	>	GPRS SUSPENSION REQUEST	
2c2	The UE transmits a DETACH REQUEST message	>	DETACH REQUEST	

# 10.2.3 PS Handover procedure

## 10.2.3.1 Procedure

Table 10.2.3.1-1: PS handover procedure

01	D	Message Sequence		
Step	Procedure	U-S	Message	
-	EXCEPTION: Steps 1a1 and 1a3 specify the	-	-	
	UE behaviour when GERAN cell is in NMO I			
	and the UE is in condition C2 and the UE is			
4.4	not registered to the LAC of this cell.		DOLITING AREA LIBRATE REQUIEST	
1a1	The UE transmits a ROUTING AREA	>	ROUTING AREA UPDATE REQUEST	
	UPDATE REQUEST message with update			
1a2	type='Combined RA/LA Update'.  The SS transmits a ROUTING AREA	<	ROUTING AREA UPDATE ACCEPT	
laz	UPDATE ACCEPT message.	\	ROUTING AREA OFDATE ACCEPT	
1a3	The UE transmits a ROUTING AREA		ROUTING AREA UPDATE COMPLETE	
140	UPDATE COMPLETE message.	>	TOOTING MILEN OF BATE COMIT LETE	
-	EXCEPTION: Steps 1b1 and 1b3 specify the	-	-	
	location updating procedure when GERAN			
	cell is in (NMO I or NMO II) and the UE is in			
	condition C2 and the UE is registered to the			
	LAC of this cell.			
1b1	The UE transmits a ROUTING AREA	>	ROUTING AREA UPDATE REQUEST	
	UPDATE REQUEST message with update			
	type='RA Update'.			
1b2	The SS transmits a ROUTING AREA	<	ROUTING AREA UPDATE ACCEPT	
1b3	UPDATE ACCEPT message. The UE transmits a ROUTING AREA		ROUTING AREA UPDATE COMPLETE	
103	UPDATE COMPLETE message.	>	ROUTING AREA OPDATE COMPLETE	
_	EXCEPTION: Steps 1c1 and 1c6 specify the	_	_	
	location updating procedure when GERAN			
	cell is in NMO II and the UE is in condition C2			
	and the UE is not registered to the LAC of this			
	cell.			
1c1	The UE transmits a ROUTING AREA	>	ROUTING AREA UPDATE REQUEST	
	UPDATE REQUEST message with update			
	type='RA Update'.			
1c2	The SS transmits a ROUTING AREA	<	ROUTING AREA UPDATE ACCEPT	
1c3	UPDATE ACCEPT message. The UE transmits a ROUTING AREA		ROUTING AREA UPDATE COMPLETE	
103	UPDATE COMPLETE message.	>	INCOMING AREA OF DATE COMILECTE	
1c4	The UE transmits a LOCATION UPDATING	>	LOCATION UPDATING REQUEST	
	REQUEST message.			
1c4A1	The UE transmits a Classmark Change	>	CLASSMARK CHANGE	
	message			
-	EXCEPTION: The next step describes	-	-	
	behaviour that depends on UE capability.			
1c4A2	IF pc_UTRA THEN the UE transmits a <i>Utran</i>	>	UTRAN CLASSMARK CHANGE.	
4.5	Classmark Change message.		LOCATION LIDDATING ACCEPT	
1c5	The SS transmits a LOCATION UPDATING	<	LOCATION UPDATING ACCEPT	
106	ACCEPT The UE transmits a TMSI REALLOCATION		TMSLDEALLOCATION COMPLETE	
1c6	COMPLETE		TMSI REALLOCATION COMPLETE	
	DOWN LLTL	1		

# 10.2.4 CC disconnect procedure

### 10.2.4.1 Procedure

Table 10.2.4.1-1: CC disconnect procedure

Ston	Procedure	Message Sequence	
Step	Procedure	U - S	Message
0A	SS Starts 5s timer		
0Ba1	The UE transmits a GPRS SUSPENSION REQUEST message	>	GPRS SUSPENSION REQUEST
0Ba2	Stop 5s timer		
0Bb1	The 5s timer expires		
1	The SS transmits a DISCONNECT message.	<	DISCONNECT
2	The UE transmits a RELEASE message.	>	RELEASE
3	The SS transmits a RELEASE COMPLETE message.	<	RELEASE COMPLETE
4	The SS transmits a CHANNEL RELEASE message.	<	CHANNEL RELEASE

# 10.2.5 CS fallback procedure

### 10.2.5.1 Procedure

Table 10.2.5.1-1: CS fallback procedure MO call

sage
3-
EST
T
IG REQUEST
Œ
CHANGE.
IO ACCEPT
IG ACCEPT
N COMPLETE
N COMPLETE
DATE REQUEST
DATE NEGOLOT
DATE ACCEPT
7.1127100211
DATE COMPLETE

Step	Procedure		Message Sequence
Step	Procedure	U - S	Message
	location updating procedure when GERAN		
	cell is in (NMO I or NMO II) and if the UE is in		
	condition C3 and the UE is not registered to		
	the LAC of the current GERAN cell		
2b1	The UE transmits a LOCATION UPDATING	>	LOCATION UPDATING REQUEST
	REQUEST message.		
2b1A1	The UE transmits a Classmark Change	>	CLASSMARK CHANGE
	message		
-	EXCEPTION: The next step describes	-	-
	behaviour that depends on UE capability.		
2b1A2	IF pc_UTRA THEN the UE transmits a Utran	>	UTRAN CLASSMARK CHANGE.
	Classmark Change message.		
2b2	The SS transmits a LOCATION UPDATING	<	LOCATION UPDATING ACCEPT
	ACCEPT		
2b3	The UE transmits a TMSI REALLOCATION		TMSI REALLOCATION COMPLETE
	COMPLETE		
-	EXCEPTION: Steps 2c1 to 2c3 specify the	-	-
	routing area updating procedure when the		
	GERAN cell is in NMO I and the UE is in		
	condition C2and the UE is not registered to		
	the LAC of the current GERAN cell		
2c1	The UE transmits a ROUTING AREA	>	ROUTING AREA UPDATE REQUEST
	UPDATE REQUEST message with update		
	type = 'Combined RA/LA update'.		
2c2	The SS transmits a ROUTING AREA	<	ROUTING AREA UPDATE ACCEPT
	UPDATE ACCEPT message.		
2c3	The UE transmits a ROUTING AREA	>	ROUTING AREA UPDATE COMPLETE
	UPDATE COMPLETE message.	/	

# 10.3 Postambles for E-UTRA test cases

This clause describes UE postamble states which can be used in the post condition of E-UTRA test cases defined in TS 36.523-1 [1]. The clause also specifies a set of procedures to bring the UE into these states.

# 10.3.1 UE postamble states and procedures for E-UTRA test cases

In order to bring the UE to switched/powered off state there are some procedures that need to be executed. The identified procedures are shown in figure 10.3.1-1.

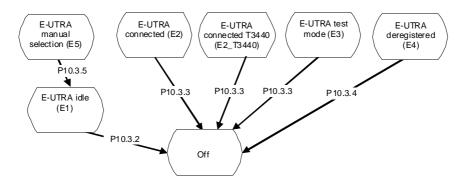


Figure 10.3.1-1: UE postamble states and procedures for E-UTRA

# 10.3.2 Switch/Power off procedure in State E1

### 10.3.2.1 Procedure

Table 10.3.2.1-1: Switch/Power off procedure

04	Dun on drawn		Message Sequence		
Step	Procedure	U-S	Message		
1	The UE is powered off or switched off, (see ICS)	-	-		
-	EXCEPTION: Steps 2a1 to 2a4 specify behaviour if the UE supports pc_SwitchOnOff	-	-		
2a1	UE transmits an RRCConnectionRequest message.	>	RRC: RRCConnectionRequest		
2a2	SS transmit an RRCConnectionSetup message.	<	RRC: RRCConnectionSetup		
-	EXCEPTION: Steps 2a3Aa1 to 2a3Aa6 specify optional behaviour if the UE has previously performed IMS registration	-	-		
2a3Aa 1	The UE transmits an RRCConnectionSetupComplete message to confirm the successful completion of the connection establishment and to initiate the IMS signalling procedure by including the SERVICE REQUEST message.	>	RRC: RRCConnectionSetupComplete NAS: SERVICE REQUEST		
2a3Aa 2	The SS transmits a SecurityModeCommand message to activate AS security.	<	RRC: SecurityModeCommand		
2a3Aa 3	The UE transmits a SecurityModeComplete message and establishes the initial security configuration.	>	RRC: SecurityModeComplete		
2a3Aa 4	The SS configures a new data radio bearer, associated with the default EPS bearer context.  The RRCConnectionReconfiguration message is using condition SRB2-DRB(1, 0). The DRB associated with default EPS bearer context obtained during the attach procedure is established	<	RRC: RRCConnectionReconfiguration		
	EXCEPTION: In parallel to the event described in step 2a3Aa5 below, the behaviour in TS 34.229-1 [40] Annex C.30 may occur. (IMS de-registration)	-	-		
2a3Aa 5	The UE transmits an RRCConnectionReconfigurationComplete message to confirm the establishment of the new data radio bearer, associated with the default EPS bearer context.	>	RRC: RRCConnectionReconfigurationComplet e		
2a3Aa 6	The UE initiates the Detach procedure by sending DETACH REQUEST	>	NAS: DETACH REQUEST		
	EXCEPTION: Step 2a3Ba1 below specifies the behaviour if the UE has not previously performed IMS registration				
2a3 Ba1	The UE transmits an RRCConnectionSetupComplete message to confirm the successful completion of the connection establishment and to initiate the Detach procedure by including the DETACH REQUEST message.	>	RRC: RRCConnectionSetupComplete NAS: DETACH REQUEST		
2a4	The SS transmits an RRCConnectionRelease message	<	RRC: RRCConnectionRelease		

# 10.3.3 Switch/Power off procedure in State E2 and E3

### 10.3.3.1 Procedure for E2 and E3

Table 10.3.3.1-1: Switch/Power off procedure

Cton	Procedure		Message Sequence
Step	Procedure	U - S	Message
-	EXCEPTION: In parallel to the events		
	described in steps 1 to 2a2, the steps		
	described:		
	- in Table 10.3.3.1-2 may take place if UE		
	supports pc_eMBMS_SC and SIB15 is		
	broadcasted in the cell,		
	- in Table 10.3.3.1-3 may take place if UE		
	supports pc_discSupportedBands and SIB19		
	is broadcasted in the cell or if UE supports		
	pc_commSupportedBands and SIB18 is		
	broadcasted in the cell.		
1	The UE is powered off or switched off (see	-	-
	ICS)		
-	EXCEPTION: Steps 2a1 to 2a2 specify	-	-
	behaviour if the UE supports pc_SwitchOnOff		
-	EXCEPTION: Step 2a1Aa1 to 2a1Aa2 below	-	-
	specifies optional behaviour if the UE has		
	previously performed IMS registration		
2a1Aa	The UE may perform the procedure described	-	-
1 –	in TS 34.229-1 [40] Annex C.30 (IMS de-		
2a1Aa	registration)		
2			
2a1	The UE transmits DETACH REQUEST	>	DETACH REQUEST
2a2	The SS transmits an RRCConnectionRelease	<	RRC: RRCConnectionRelease
	message		

### Table 10.3.3.1-2: Parallel behaviour

St	Procedure	Message Sequence	
		U-S	Message
1	UE transmits a MBMSInterestIndication	>	MBMSInterestIndication
	message.		

Table 10.3.3.1-3: Parallel behaviour

St	Procedure	Message Sequence	
		U-S	Message
1	UE transmits a SidelinkUEInformation	>	SidelinkUEInformation
	message.		

# 10.3.3.2 Procedure for E2\_T3440

Table 10.3.3.2-1: RRC release and switch/power off procedure

24	B		Message Sequence
Step	Procedure	U - S	Message
1	The SS transmits an RRCConnectionRelease message	<	RRC: RRCConnectionRelease
2	The SS waits for 5s to ensure that the UE goes to RRC_IDLE state.	-	
3	The UE is powered off or switched off (see ICS)	-	-
-	EXCEPTION: Steps 4a1 to 4a4 specify behaviour if the UE supports pc_SwitchOnOff	-	-
4a1	UE transmits an RRCConnectionRequest message.	>	RRC: RRCConnectionRequest
4a2	SS transmit an RRCConnectionSetup message.	<	RRC: RRCConnectionSetup
-	EXCEPTION: Steps 4a3Aa1 to 4a3Aa6 specify optional behaviour is the UE has previously performed IMS registration	-	-
4a3Aa 1	The UE transmits an RRCConnectionSetupComplete message to confirm the successful completion of the connection establishment and to initiate the IMS signalling procedure by including the SERVICE REQUEST message.	>	RRC: RRCConnectionSetupComplete NAS: SERVICE REQUEST
4a3Aa	The SS transmits a SecurityModeCommand	<	RRC: SecurityModeCommand
2	message to activate AS security.		
4a3Aa 3	The UE transmits a SecurityModeComplete message and establishes the initial security configuration.	>	RRC: SecurityModeComplete
4a3Aa 4	The SS configures a new data radio bearer, associated with the default EPS bearer context.  The RRCConnectionReconfiguration message is using condition SRB2-DRB(1, 0).  The DRB associated with default EPS bearer context obtained during the attach procedure is established	<	RRC: RRCConnectionReconfiguration
-	EXCEPTION: In parallel to the event described in step 4a3Aa5 below, the behaviour in TS 34.229-1 [40] Annex C.30 may occur. (IMS de-registration)	-	-
4a3Aa 5	The UE transmits an RRCConnectionReconfigurationComplete message to confirm the establishment of the new data radio bearer, associated with the default EPS bearer context.	>	RRC: RRCConnectionReconfigurationComplet e
4a3Aa 6	The UE initiates the Detach procedure by sending DETACH REQUEST	>	NAS: DETACH REQUEST
-	EXCEPTION: Step 4a3Ba1 below specifies the behaviour if the UE has not previously performed IMS registration	-	
4a3 Ba1	The UE transmits an RRCConnectionSetupComplete message to confirm the successful completion of the connection establishment and to initiate the Detach procedure by including the DETACH REQUEST message.	>	RRC: RRCConnectionSetupComplete NAS: DETACH REQUEST
4a4	The SS transmits an RRCConnectionRelease message	<	RRC: RRCConnectionRelease

## 10.3.4 Switch/Power off procedure in State E4

#### 10.3.4.1 Procedure

Table 10.3.4.1-1: Switch/Power off procedure

Step	Procedure	Message Sequence	
Step	riocedule	U - S	Message
1	The UE is powered off or switched off (see ICS)	-	-

# 10.3.5 Automatic selection mode procedure in State E5 (current cell, neighbour cell)

### 10.3.5.1 Procedure

Table 10.3.5.1-1: Automatic selection mode procedure

Cton	Procedure		Message Sequence
Step	Procedure	U-S	Message
1	Set UE to Automatic PLMN selection mode.	-	-
2	The SS configures: - the current cell as a "Non-Suitable Off cell" - the neighbour cell as a "Serving cell"	-	-
3	Generic test procedure in TS 36.508 subclause 6.4.2.7-1 is performed on the neighbour cell	-	-
-	At the end of this test procedure sequence, the UE is in end state E-UTRA idle (E1)	-	-

## 10.4 Postambles for E-UTRA to HRPD test cases

This clause describes UE postamble states which can be used in the post condition of E-UTRA test cases defined in TS 36.523-1 [1]. The clause also specifies a set of procedures to bring the UE into these states.

# 10.4.1 UE postamble procedures for E-UTRA to HRPD (No Pre-Registration)

### 10.4.1.1 Registration on HRPD Cell

Table 10.4.1.1: Registration on HRPD Cell procedure

Cton	Procedure		Message Sequence
Step	otep Procedure		Message
1	The UE transmits a UATIRequest message.	>	UATIRequest
2	The SS transmits <i>UATIAssignment</i> message	<	UATIAssignment
3	The UE transmits UATIComplete message	>	UATIComplete
4	The UE transmits ConnectionRequest	>	ConnectionRequest
	message.		
5	The SS transmits a TrafficChannelAssignment	<	TrafficChannelAssignment
	message.		
6	The UE transmits <i>TrafficChannelcomplete</i> .	>	TrafficChannelcomplete
7	The UE transmits ConfigurationRequest	>	SCP:ConfigurationRequest
	message for SCP configuration.		
8	The SS transmits a ConfigurationResponse	<	SCP:ConfigurationResponse

Cton	Step Procedure Message Sequence		
Step	Procedure	U-S	Message
	message for SCP configuration.		
9	The UE transmits ConfigurationRequest	>	Stream:ConfigurationRequest
	message for Stream protocol.		
10	The SS transmits a ConfigurationResponse	<	Stream: ConfigurationResponse
	message for Stream protocol accepting EMPA		
	bound to service network.		
11	The UE transmits EMPA ConfigurationRequest	>	EMPA:ConfigurationRequest
	message.		
12	The SS transmits an EMPA	<	EMPA: ConfigurationResponse
	ConfigurationResponse message.		
13	The UE transmits ConfigurationComplete	>	ConfigurationComplete
	message.		
14	Optionally session negotiation initiated by the	<>	-
	SS might take place		
15	Optionally device level authentication may take	<>	-
	place.		
16	Optionally Location Update procedure may	<>	-
	take place if the SS is configured to support it.		
17	PPP LCP negotiation is performed between	<>	-
	the UE and the SS. EAP-AKA is selected as		
	the authentication protocol.		
18	Tunnelled EAP-AKA is performed between the	<>	-
	UE and the SS.		
19	The UE transmits VSNCP Configure-Request	>	VSNCP: Configure-Request
	message, including a PDN-ID, PDN Type,		
	APN, PDN Address with empty content,		
	Protocol Configuration Options, and Attach		
	Type = "handover".		
	The Address Allocation Preference option		
	contained in the Protocol Configuration		
	Options indicates whether the UE wants to		
	perform the IP address allocation during the		
	attach procedure or deferred IPv4 address		
	allocation. PDN Type indicates the UE's IP		
	capability (IPv4, IPv6 or IPv4/v6)		
20	The SS transmits a VSNCP Configure-Ack	<	VSNCP: Configure-Ack
	message.		
21	The SS transmits a VSNCP Configure-Request	<	VSNCP: Configure-Request
	message including the PDN-ID configuration		
	option.		
22	The UE transmits VSNCP Configure-Ack	>	VSNCP :Configure-Ack
	message.		
23	Optionally IPv4 address allocation by DHCPv4	<>	-
	may occur (depending on the Address		
	Allocation Preference indicated by the UE at		
	Step 19).		
24	Optionally Link global IPv6 address	<>	-
	configuration by ICMPv6 may occur		
	(depending on the Address Allocation		
	Preference indicated by the UE at Step		
	19). solicitation message.		

### 10.4.1.2 Detach on HRPD Cell

Table 10.4.1.2: Detach on HRPD Cell procedure

Cton	Step Procedure		Message Sequence		
Step			Message		
1	The UE transmits PPP:LCP Terminate-	>	LCP:Terminate-Request		
	Request				
2	The SS transmits PPP: LCP Terminate-Ack		LCP:Terminate-Ack		
3	the UE and SS perform Session update to	<>	-		
	release the reservations				

## 10.5 Postambles for NB-IoT test cases

This clause describes UE postamble states which can be used in the post condition of NB-IoT test cases defined in TS 36.523-1 [1]. The clause also specifies a set of procedures to bring the UE into these states.

## 10.5.1 UE postamble states and procedures for NB-IoT test cases

In order to bring the UE to switched/powered off state there are some procedures that need to be executed. The identified procedures are shown in figure 10.5.1-1.

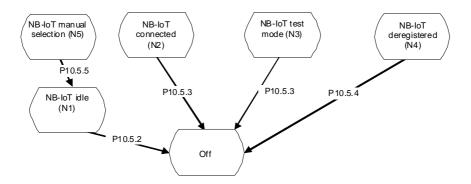


Figure 10.5.1-1: UE postamble states and procedures for NB-IoT

# 10.5.2 Switch/Power off procedure in State N1

### 10.5.2.1 Procedure

Table 10.5.2.1-1: Switch/Power off procedure

Ston	ep Procedure		Message Sequence
Step			Message
1	The UE is powered off or switched off, (see ICS)	-	-
-	EXCEPTION: Steps 2a1 to 2a4 specify behaviour if the UE supports pc_SwitchOnOff		-
2a1	UE transmits an <i>RRCConnectionRequest-NB</i> message.	>	RRC: RRCConnectionRequest-NB
2a2	SS transmit an <i>RRCConnectionSetup-NB</i> message.	<	RRC: RRCConnectionSetup-NB
2a3	The UE transmits an RRCConnectionSetupComplete-NB message to confirm the successful completion of the connection establishment and to initiate the Detach procedure by including the DETACH REQUEST message.	>	RRC: RRCConnectionSetupComplete- NB NAS: DETACH REQUEST
2a4	The SS transmits an RRCConnectionRelease-NB message	<	RRCConnectionRelease-NB

# 10.5.3 Switch/Power off procedure in State N2 and N3

### 10.5.3.1 Procedure for N2 and N3

Table 10.5.3.1-1: Switch/Power off procedure

Ston	Step Procedure		Message Sequence	
Step	Procedure	U-S	Message	
1	The UE is powered off or switched off (see ICS)	-	-	
2	The UE transmits DETACH REQUEST		DETACH REQUEST	
3	The SS transmits an RRCConnectionRelease-NB message		RRCConnectionRelease-NB	

# 10.5.4 Switch/Power off procedure in State N4

### 10.5.4.1 Procedure

Table 10.5.4.1-1: Switch/Power off procedure

Step	Procedure		Message Sequence	
Step	Procedure	U-S	Message	
1	The UE is powered off or switched off (see ICS)			

# 10.5.5 Automatic selection mode procedure in State N5 (current cell, neighbour cell)

### 10.5.5.1 Procedure

Table 10.5.5.1-1: Automatic selection mode procedure

Cton	Dresedure	Message Sequence	
Step	Procedure	U-S	Message
1	Set UE to Automatic PLMN selection mode.	-	-
2	The SS configures: - the current cell as a "Non-Suitable Off cell" - the neighbour cell as a "Serving cell"	-	-
3	Generic test procedure in TS 36.508 subclause 8.1.5A.5 is performed on the neighbour cell	-	-
-	At the end of this test procedure sequence, the UE is in end state NB-IoT idle (N1)	-	-

## 10.6 Postambles for WLAN test cases

This clause describes UE postamble states which can be used in the post condition of WLAN test cases defined in TS 36.523-1 [1] and TS 34.229-1 [40]. The clause specifies a set of procedures to bring the UE into these states.

## 10.6.1 UE postamble states and procedures for WLAN test cases

In order to bring the UE to switched/powered off state there are some procedures that need to be executed. The identified procedures are shown in figure 10.6.1-1.

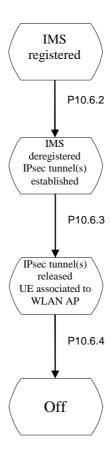


Figure 10.6.1-1: UE postamble states and procedures for WLAN

# 10.6.2 IMS Deregistration

### 10.6.2.1 Procedure

Table 10.6.2.1-1: IMS Deregistration

Cton	Dresedure		Message Sequence
Step	Procedure		Message
1	The UE is powered off or switched off, (see ICS)	-	-
2	The SS starts Timer_1 = 2 seconds	-	-
ı	EXCEPTION: Steps 3a1 – 3b1 describe behaviour that depends on the UE implementation	-	-
3a1	IMS de-registration is performed using the generic procedure defined in 34.229-1 [40] Annex C.30.  Note The SS cancels the Timer_1	-	-
3b1	The SS waits for Timer_1 expiry	-	-

## 10.6.3 IPsec tunnel(s) release

#### 10.6.3.1 Procedure

Table 10.6.3.1-1: IPsec tunnel(s) release

Ston	Procedure		Message Sequence	
Step				Message
1	The generic procedure for IPsec Tunnel	-	-	
	Disconnection according to TS 36.508 [3]			
	clause 4.5A.23A takes place.			
NOTE:	There may be more than one IPsec tunnel to disconnect.			

### 10.6.4 WLAN AP disassociation

#### 10.6.4.1 Procedure

Table 10.6.4.1-1: WLAN AP disassociation

Step	Procedure		Message Sequence
Step	riocedule	U-S	Message
1	The UE performs a disassociation from the WLAN AP as defined in IEEE 802.11-2012 [70] clause 4.5.3.5.	-	-

# 11 Guidelines on test execution

This clause provides the guidelines on test executions.

The restriction on test case execution as listed in this clause is due to the restriction of bandwidth to accommodate the necessary number of radio frequencies for the specific operating Band as used by the test cases.

# 11.1 EUTRA single technology

This clause provides the guidelines for the test cases to be executed on the pure EUTRA test configuration.

A test case using more than one radio frequency, i.e. using the radio frequencies f2 or f3 or f4 specified in TS 36.508 [3], shall avoid to be executed on operating:

Band 13,

Band 18,

Band 31,

Band 72,

Band 73.

Band 87,

Band 88.

The list containing such test cases is given below:

6.1.1.1, 6.1.1.2, 6.1.1.3, 6.1.1.6, 6.1.1.7, 6.1.1.8, 6.1.2.6b, 6.1.2.7, 6.1.2.8, 6.1.2.9, 6.1.2.11, 6.1.2.11a, 6.1.2.13, 6.1.2.15, 6.1.2.17, 6.1.2.18, 6.3.1, 6.3.5, 6.3.6, 6.3.9, 6.4.1, 6.4.2,

```
8.1.3.4,\,8.1.3.5,\,8.1.3.5a,\,8.2.4.6,\,8.2.4.26,\,8.2.4.28,\,8.3.1.3,\,8.3.1.3a,\,8.3.1.4,\,8.3.1.6,\,8.3.1.9,\,8.3.1.10,\,8.3.1.11,\,8.3.1.11,\,8.3.1.12,\,8.3.1.12,\,8.3.1.12,\,8.3.1.13,\,8.3.1.14,\,8.3.1.14,\,8.3.1.14,\,8.3.1.14,\,8.3.1.14,\,8.3.1.14,\,8.3.1.14,\,8.3.1.14,\,8.3.1.14,\,8.3.1.14,\,8.3.1.14,\,8.3.1.14,\,8.3.1.14,\,8.3.1.14,\,8.3.1.14,\,8.3.1.14,\,8.3.1.14,\,8.3.1.14,\,8.3.1.14,\,8.3.1.14,\,8.3.1.14,\,8.3.1.14,\,8.3.1.14,\,8.3.1.14,\,8.3.1.14,\,8.3.1.14,\,8.3.1.14,\,8.3.1.14,\,8.3.1.14,\,8.3.1.14,\,8.3.1.14,\,8.3.1.14,\,8.3.1.14,\,8.3.1.14,\,8.3.1.14,\,8.3.1.14,\,8.3.1.14,\,8.3.1.14,\,8.3.1.14,\,8.3.1.14,\,8.3.1.14,\,8.3.1.14,\,8.3.1.14,\,8.3.1.14,\,8.3.1.14,\,8.3.1.14,\,8.3.1.14,\,8.3.1.14,\,8.3.1.14,\,8.3.1.14,\,8.3.1.14,\,8.3.1.14,\,8.3.1.14,\,8.3.1.14,\,8.3.1.14,\,8.3.1.14,\,8.3.1.14,\,8.3.1.14,\,8.3.1.14,\,8.3.1.14,\,8.3.1.14,\,8.3.1.14,\,8.3.1.14,\,8.3.1.14,\,8.3.1.14,\,8.3.1.14,\,8.3.1.14,\,8.3.1.14,\,8.3.1.14,\,8.3.1.14,\,8.3.1.14,\,8.3.1.14,\,8.3.1.14,\,8.3.1.14,\,8.3.1.14,\,8.3.1.14,\,8.3.1.14,\,8.3.1.14,\,8.3.1.14,\,8.3.1.14,\,8.3.1.14,\,8.3.1.14,\,8.3.1.14,\,8.3.1.14,\,8.3.1.14,\,8.3.1.14,\,8.3.1.14,\,8.3.1.14,\,8.3.1.14,\,8.3.1.14,\,8.3.1.14,\,8.3.1.14,\,8.3.1.14,\,8.3.1.14,\,8.3.1.14,\,8.3.1.14,\,8.3.1.14,\,8.3.1.14,\,8.3.1.14,\,8.3.1.14,\,8.3.1.14,\,8.3.1.14,\,8.3.1.14,\,8.3.1.14,\,8.3.1.14,\,8.3.1.14,\,8.3.1.14,\,8.3.1.14,\,8.3.1.14,\,8.3.1.14,\,8.3.1.14,\,8.3.1.14,\,8.3.1.14,\,8.3.14,\,8.3.14,\,8.3.14,\,8.3.14,\,8.3.14,\,8.3.14,\,8.3.14,\,8.3.14,\,8.3.14,\,8.3.14,\,8.3.14,\,8.3.14,\,8.3.14,\,8.3.14,\,8.3.14,\,8.3.14,\,8.3.14,\,8.3.14,\,8.3.14,\,8.3.14,\,8.3.14,\,8.3.14,\,8.3.14,\,8.3.14,\,8.3.14,\,8.3.14,\,8.3.14,\,8.3.14,\,8.3.14,\,8.3.14,\,8.3.14,\,8.3.14,\,8.3.14,\,8.3.14,\,8.3.14,\,8.3.14,\,8.3.14,\,8.3.14,\,8.3.14,\,8.3.14,\,8.3.14,\,8.3.14,\,8.3.14,\,8.3.14,\,8.3.14,\,8.3.14,\,8.3.14,\,8.3.14,\,8.3.14,\,8.3.14,\,8.3.14,\,8.3.14,\,8.3.14,\,8.3.14,\,8.3.14,\,8.3.14,\,8.3.14,\,8.3.14,\,8.3.14,\,8.3.14,\,8.3.14,\,8.3.14,\,8.3.14,\,8.3.14,\,8.3.14,\,8.3.14,\,8.3.14,\,8.3.14,\,8.3.14,\,8.3.14,\,8.3.14,\,8.3.14,\,8.3.14,\,8.3.14,\,8.3.14,\,8.3.14,\,8.3.14,\,8.3.14,\,8.3.14,\,8.3.14,\,8.3.14,\,8.3.14,\,8.3.14,\,8.3.14,\,8.3.14,\,8.3.14,\,8.3.14,\,8.3.14,\,8.3.14,\,8.3.14,\,8.3.14,\,8.3.14,\,8.3.1
                                8.3.1.26, 8.3.1.27, 8.3.1.31, 8.3.4.2, 8.3.4.3, 8.3.4.5, 8.6.2.2, 8.6.2.3a, 8.6.2.8, 8.6.2.10, 8.6.2.11, 8.6.2.12,
                               8.6.4.2,\,8.6.4.3,\,8.6.4.4,\,8.6.4.8,\,8.6.4.9,\,8.6.4.10,\,8.6.6.2,\,8.6.6.5,\,8.6.6.6,\,8.6.6.7,\,8.6.8.2,\,8.6.8.6,\,8.9.4a,\,8.9.5a,\,8.9.4a,\,8.9.5a,\,8.9.4a,\,8.9.5a,\,8.9.4a,\,8.9.5a,\,8.9.4a,\,8.9.5a,\,8.9.4a,\,8.9.5a,\,8.9.4a,\,8.9.5a,\,8.9.4a,\,8.9.5a,\,8.9.4a,\,8.9.5a,\,8.9.4a,\,8.9.5a,\,8.9.4a,\,8.9.5a,\,8.9.4a,\,8.9.5a,\,8.9.4a,\,8.9.5a,\,8.9.4a,\,8.9.5a,\,8.9.4a,\,8.9.5a,\,8.9.4a,\,8.9.5a,\,8.9.4a,\,8.9.5a,\,8.9.4a,\,8.9.5a,\,8.9.4a,\,8.9.5a,\,8.9.4a,\,8.9.5a,\,8.9.4a,\,8.9.5a,\,8.9.4a,\,8.9.5a,\,8.9.4a,\,8.9.5a,\,8.9.5a,\,8.9.5a,\,8.9.5a,\,8.9.5a,\,8.9.5a,\,8.9.5a,\,8.9.5a,\,8.9.5a,\,8.9.5a,\,8.9.5a,\,8.9.5a,\,8.9.5a,\,8.9.5a,\,8.9.5a,\,8.9.5a,\,8.9.5a,\,8.9.5a,\,8.9.5a,\,8.9.5a,\,8.9.5a,\,8.9.5a,\,8.9.5a,\,8.9.5a,\,8.9.5a,\,8.9.5a,\,8.9.5a,\,8.9.5a,\,8.9.5a,\,8.9.5a,\,8.9.5a,\,8.9.5a,\,8.9.5a,\,8.9.5a,\,8.9.5a,\,8.9.5a,\,8.9.5a,\,8.9.5a,\,8.9.5a,\,8.9.5a,\,8.9.5a,\,8.9.5a,\,8.9.5a,\,8.9.5a,\,8.9.5a,\,8.9.5a,\,8.9.5a,\,8.9.5a,\,8.9.5a,\,8.9.5a,\,8.9.5a,\,8.9.5a,\,8.9.5a,\,8.9.5a,\,8.9.5a,\,8.9.5a,\,8.9.5a,\,8.9.5a,\,8.9.5a,\,8.9.5a,\,8.9.5a,\,8.9.5a,\,8.9.5a,\,8.9.5a,\,8.9.5a,\,8.9.5a,\,8.9.5a,\,8.9.5a,\,8.9.5a,\,8.9.5a,\,8.9.5a,\,8.9.5a,\,8.9.5a,\,8.9.5a,\,8.9.5a,\,8.9.5a,\,8.9.5a,\,8.9.5a,\,8.9.5a,\,8.9.5a,\,8.9.5a,\,8.9.5a,\,8.9.5a,\,8.9.5a,\,8.9.5a,\,8.9.5a,\,8.9.5a,\,8.9.5a,\,8.9.5a,\,8.9.5a,\,8.9.5a,\,8.9.5a,\,8.9.5a,\,8.9.5a,\,8.9.5a,\,8.9.5a,\,8.9.5a,\,8.9.5a,\,8.9.5a,\,8.9.5a,\,8.9.5a,\,8.9.5a,\,8.9.5a,\,8.9.5a,\,8.9.5a,\,8.9.5a,\,8.9.5a,\,8.9.5a,\,8.9.5a,\,8.9.5a,\,8.9.5a,\,8.9.5a,\,8.9.5a,\,8.9.5a,\,8.9.5a,\,8.9.5a,\,8.9.5a,\,8.9.5a,\,8.9.5a,\,8.9.5a,\,8.9.5a,\,8.9.5a,\,8.9.5a,\,8.9.5a,\,8.9.5a,\,8.9.5a,\,8.9.5a,\,8.9.5a,\,8.9.5a,\,8.9.5a,\,8.9.5a,\,8.9.5a,\,8.9.5a,\,8.9.5a,\,8.9.5a,\,8.9.5a,\,8.9.5a,\,8.9.5a,\,8.9.5a,\,8.9.5a,\,8.9.5a,\,8.9.5a,\,8.9.5a,\,8.9.5a,\,8.9.5a,\,8.9.5a,\,8.9.5a,\,8.9.5a,\,8.9.5a,\,8.9.5a,\,8.9.5a,\,8.9.5a,\,8.9.5a,\,8.9.5a,\,8.9.5a,\,8.9.5a,\,8.9.5a,\,8.9.5a,\,8.9.5a,\,8.9.5a,\,8.9.5a,\,8.9.5a,\,8.9.5a,\,8.9.5a,\,8.9.5a,\,8.9.5a,\,8.9.5a,\,8.9.5a,\,8.9.5a,\,8.9.5a,\,8.9.5a,\,8.9.5a,\,8.9.5a,\,8.9.5a,\,8.9.5a,\,8.9.5a,\,8.9.5a,\,8.9.5a,\,8.9.5a,\,8.9.5a,\,8.9.5a,\,8.9.5a,\,8.9.5a,\,8.9.5a,\,8.9.5a,\,8.9.5a,\,8.9.5a,\,8.9.5a,\,8.9.5a,\,8.9.5a,\,8.9.5a,\,8.9.5a,\,8.9.5a,\,8.9.5a,\,8.9.5a,\,8.9.5a,\,8.9.5a,
              9.2.1.1.1a, 9.2.1.1.7, 9.2.1.1.13, 9.2.1.1.15, 9.2.1.1.16, 9.2.1.2.1, 9.2.1.2.10, 9.2.1.2.12, 9.2.1.2.14, 9.2.3.2.1,
                                9.2.3.2.12, 9.2.3.2.15, 9.2.3.2.16,
                11.2.6, 11.2.7,
                13.4.1.2,
                17.4.1, 17.4.2, 17.4.3,
              21.3.1, 21.3.2, 21.3.3, 21.3.7,
              24.1.3.
A test case using more than two radio frequencies, i.e. using the radio frequencies f3 or f4 specified in TS 36.508 [3],
shall avoid to be executed on operating:
                Band 6,
              Band 11,
               Band 14,
               Band 17,
              Band 23 with 10MHz bandwidth,
               Band 30,
               Band 38,
               Band 39
               Band 53
The list containing such test cases is given below:
               6.1.1.1, 6.1.1.2, 6.1.1.3, 6.1.1.6, 6.1.1.7, 6.1.1.8, 6.1.2.7, 6.1.2.8, 6.1.2.9, 6.1.2.11a, 6.1.2.15, 6.3.5
              8.1.3.5, 8.1.3.5a, 8.3.1.4, 8.6.4.3, 8.9.4a, 8.9.5a,
              9.2.1.1.1a, 9.2.1.1.7, 9.2.1.1.15,
A test case using more than three radio frequencies, i.e. using the radio frequency f4 specified in TS 36.508 [3], shall
avoid to be executed on operating:
               Band 12,
               Band 19,
              Band 20,
               Band 21,
                Band 27,
               Band 34.
               Band 70,
```

The list containing such test cases is given below:

Band 85.

6.1.1.1, 6.1.1.2, 6.1.1.6, 6.1.1.8,

8.1.3.5a,

9.2.1.1.7.

## 11.1.1 Replacement of test case execution

In case of bandwidth limitation for accommodation of more frequencies, a number of test cases can be replaced with the corresponding mirror test cases without affecting the test coverage. The table 11.1.1-1 shows the possible replacements. Only one of the paired test cases is required for execution.

Original test case Replacing test case 6.1.1.1 6.1.1.1b 6.1.1.2 6.1.1.2a 6.1.1.3 6.1.1.3b 6.1.1.6 6.1.1.6a 6.1.1.7 6.1.1.7a 6.1.2.7a 6.1.2.7 6.1.2.8 6.1.2.8a 6.1.2.9 6.1.2.9a 8.1.3.12 8.1.3.12b 8.3.1.9 8.3.1.9a 8.3.1.11 8.3.1.11a 9.2.1.1.1a 9.2.1.1.1b 9.2.1.1.7 9.2.1.1.7a 9.2.1.1.13 9.2.1.1.13a 9.2.1.1.15 9.2.1.1.15a 9.2.1.1.16 9.2.1.1.16a 9.2.3.1.15 9.2.3.1.15a 9.2.3.1.18 9.2.3.1.18a

Table 11.1.1-1: Replacement of test cases

### 11.2 EUTRA - UTRA - GERAN

This clause contains the guidelines for the EUTRA interRAT test cases to be executed on the different test configurations: with only UTRA configured, with only GERAN configured or with UTRA-GERAN both configured. Whether or not an EUTRA frequency band overlaps the UTRA band, the dependency will affect the restrictions of the test execution on this band.

17.4.1a

NOTE: The case where an EUTRA band overlaps a GSM band is not considered.

# 11.2.1 UTRA configured - GERAN not configured

17.4.1

This clause provides the guidelines for the EUTRA interRAT test cases where UTRA is configured, while GERAN is either not needed or not configured.

### 11.2.1.1 EUTRA band overlapping UTRA band

The restriction on test case execution as listed in this clause is due to the bandwidth of an EUTRA Band accommodating the necessary number of EUTRA or EUTRA, UTRA radio frequencies if an E-UTRA band overlaps the UTRA Band. A test case using more than one radio frequency, on the same EUTRA and UTRA band, shall avoid to be executed on operating

Band 13,

<sup>&</sup>lt;End of Modified Section>

Band 18,

Band 31.

The list containing such test cases is given below:

- 6.2.1.2, 6.2.1.3, 6.2.2.1, 6.2.2.5, 6.2.2.8, 6.2.3.3, 6.2.3.3a, 6.2.3.4, 6.2.3.4a, 6.2.3.5, 6.2.3.5a, 6.2.3.6, 6.2.3.13, 6.2.3.31, 6.2.3.32, 6.2.3.33, 6.2.4.1, 6.2.4.2, 6.2.4.3, 6.2.4.4, 6.2.4.5, 6.2.4.6, 6.2.4.7, 6.3.3, 6.3.4, 6.3.7, 6.4.3, 6.4.4, 6.4.5, 6.4.6,
- 8.1.3.6, 8.1.3.6a, 8.1.3.7, 8.3.2.3, 8.3.2.3a, 8.3.2.4, 8.3.3.2, 8.3.4.4, 8.4.1.2, 8.4.1.4, 8.4.1.5, 8.4.2.2, 8.4.2.4, 8.5.2.1, 8.6.3.1, 8.6.3.4, 8.6.5.1, 8.6.5.1a, 8.6.7.1, 8.6.7.4, 8.6.9.1, 8.6.9.2, 8.6.10.1, 8.7.1,
- $9.2.1.1.11, 9.2.1.1.12, 9.2.1.2.16, 9.2.1.2.1c, 9.2.1.2.1d, 9.2.1.2.5, 9.2.1.2.8, 9.2.1.2.9, 9.2.1.2.11, 9.2.1.2.13, \\ 9.2.1.2.15, 9.2.2.1.3, 9.2.2.1.10, 9.2.3.1.6, 9.2.3.1.10, 9.2.3.1.11, 9.2.3.1.12, 9.2.3.1.15, 9.2.3.1.15a, 9.2.3.1.17, \\ 9.2.3.1.18, 9.2.3.1.18a, 9.2.3.2.1a, 9.2.3.2.1b, 9.2.3.2.1c, 9.2.3.2.3, 9.2.3.2.5, 9.2.3.2.6, 9.2.3.2.7, 9.2.3.2.8, \\ 9.2.3.2.9, 9.2.3.2.11, 9.2.3.2.13, 9.2.3.2.14, 9.2.3.3.1, 9.2.3.3.2, 9.2.3.3.3, 9.2.3.3.4, 9.2.3.3.5, 9.2.3.3.5a, 9.3.1.4, \\ 9.3.1.5, 9.3.1.6,$
- 11.2.10, 11.2.11, 11.3.3, 11.3.5, 11.3.7,
- 13.1.2, 13.1.2a, 13.1.3, 13.1.4, 13.1.5, 13.1.15, 13.1.16, 13.3.2.1, 13.4.2.1, 13.4.2.4, 13.4.3.1, 13.4.3.2, 13.4.3.4, 13.4.3.6, 13.4.3.7, 13.4.3.8, 13.4.3.9, 13.4.3.10, 13.4.3.11, 13.4.3.13, 13.4.3.14, 13.4.3.15, 13.4.3.16, 13.4.3.18, 13.4.3.19, 13.4.3.20.

A test case using more than two radio frequencies on the same EUTRA and UTRA band shall avoid to be executed on operating:

Band 6,

Band 11,

Band 14,

Band 17,

Band 23 with 10MHz bandwidth,

Band 38,

Band 39.

The list containing such test cases is given below:

6.2.1.2, 6.2.1.3,

8.6.3.4, 8.6.5.1a, 8.6.7.4,

9.2.1.2.9, 9.2.1.2.11, 9.2.1.2.13, 9.2.3.1.15, 9.2.3.1.18, 9.2.3.2.5, 9.2.3.2.6, 9.2.3.2.7, 9.2.3.2.8, 9.2.3.2.11, 9.2.3.2.13, 9.2.3.2.14.

A test case using more than three radio frequencies, on the same EUTRA and UTRA band shall avoid to be executed on operating

Band 12,

Band 19.

Band 20,

Band 21,

Band 27,

Band 34,

Band 70,

Band 85.

The list containing such test cases is given below:

9.2.1.2.13, 9.2.3.2.13.

### 11.2.1.2 EUTRA band not overlapping UTRA band

The restriction on test case execution as listed in this clause is due to the bandwidth of an EUTRA Band accommodating the necessary number of EUTRA radio frequencies. A test case using more than one radio frequency shall avoid to be executed on E-UTRA operating

Band 13,
Band 18,
Band 31,
Band 72,
Band 73,
Band 87,
Band 88.

The list containing such test cases is given below:

```
6.2.1.2, 6.2.1.3,
8.6.3.4, 8.6.5.1a, 8.6.7.4,
9.2.1.2.9, 9.2.1.2.11, 9.2.1.2.13, 9.2.3.1.15, 9.2.3.1.18, 9.2.3.2.5, 9.2.3.2.6, 9.2.3.2.7, 9.2.3.2.8, 9.2.3.2.11, 9.2.3.2.13, 9.2.3.2.14,
```

A test case using more than two radio frequencies shall avoid to be executed on E-UTRA operating

Band 6,

Band 11,

Band 14,

Band 17,

Band 23 with 10MHz bandwidth,

Band 30.

Band 38,

Band 39.

The list containing such test cases is given below:

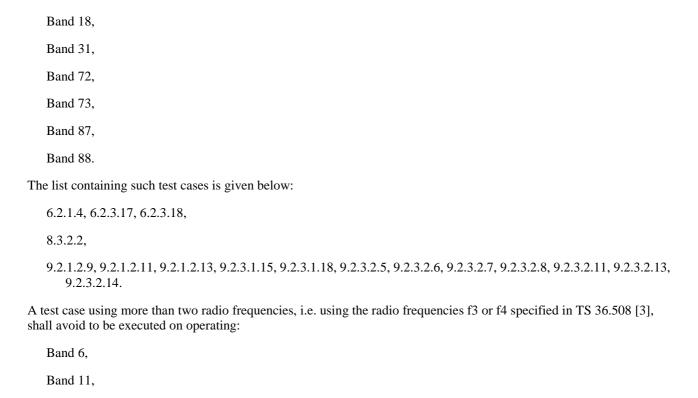
9.2.1.2.13, 9.2.3.2.13.

# 11.2.2 GERAN configured - UTRA not configured

This clause provides the guidelines for the EUTRA/GERAN test cases where UTRA is either not needed or not configured. The restriction on test case execution as listed in this clause is due to the restriction of bandwidth of an EUTRA Band accommodating the necessary number of EUTRA radio frequencies.

A test case using more than one radio frequency shall avoid to be executed on E-UTRA operating

Band 13,



Band 30,

Band 23 with 10MHz bandwidth,

Band 38,

Band 14,

Band 17,

Band 39

The list containing such test cases is given below:

9.2.1.2.13, 9.2.3.2.13.

# 11.2.3 Neither UTRA nor GERAN configured

Certain EMM test cases can be executed as EUTRA\_Only configuration despite of UTRA or GERAN test branches included in the test cases. The restriction on test case execution as listed in this clause is due to the bandwidth of an EUTRA Band accommodating the necessary number of EUTRA radio frequencies.

A test case using more than one radio frequency shall avoid to be executed on E-UTRA operating

Band 13,

Band 18,

Band 31,

Band 72,

Band 73,

Band 87,

Band 88.

The list containing such test cases is given below:

9.2.3.1.15, 9.2.3.1.18.

## 11.2.4 Both UTRA and GERAN configured

This clause provides the guidelines for the EUTRA - UTRA - GERAN test cases where three RAT technologies are simultaneously configured.

### 11.2.4.1 EUTRA band overlapping UTRA band

The restriction on test case execution as listed in this clause is due to the bandwidth of an EUTRA Band accommodating the necessary number of EUTRA or EUTRA, UTRA radio frequencies if an E-UTRA band overlaps the UTRA Band.

A test case using more than one radio frequency shall avoid to be executed on E-UTRA operating

Band 13,

Band 18,

Band 31.

The list containing such test cases is given below:

```
6.2.1.1, 8.3.2.5, 8.3.2.6, 13.1.21, 9.2.1.2.6, 9.2.1.2.7,
```

A test case using more than two radio frequencies, i.e. using the radio frequencies f3 or f4 specified in TS 36.508 [3], shall avoid to be executed on operating:

Band 6,

Band 11,

Band 14,

Band 17,

Band 23 with 10MHz bandwidth,

Band 38

Band 39

The list containing such test cases is given below:

6.2.1.1.

### 11.2.4.2 EUTRA band not overlapping UTRA band

The restriction on test case execution as listed in this clause is due to the restriction of bandwidth of an EUTRA Band accommodating the necessary number of EUTRA radio frequencies.

A test case using more than one radio frequency shall avoid to be executed on E-UTRA operating

Band 13,

Band 18,

Band 31,

Band 72,

Band 73,

Band 87,

Band 88.

The list containing such test cases is given below:

6.2.1.1

## 11.2.5 Replacement of test case execution

In case of bandwidth limitation for accommodation of more frequencies, a number of test cases can be replaced with the corresponding mirror test cases without affecting the test coverage. The table 11.2.5-1 shows the possible replacements. Only one of the paired test cases is required for execution.

Table 11.2.5-1: Replacement of interRAT test cases

Original test case	Replacing test case
9.2.3.1.15	9.2.3.1.15a
9.2.3.1.18	9.2.3.1.18a

### 11.3 EUTRA inter-band

The restriction on test case execution as listed in this clause is due to the restriction of bandwidth of an EUTRA band accommodating the necessary number of EUTRA radio frequencies. The inter-band test includes also EUTRA FDD-TDD and inter-band carrier aggregation tests.

## 11.3.1 Primary operating band

A test case using more than one radio frequency on the first operating band, shall avoid to be executed on operating

Band 13,

Band 18,

Band 31,

Band 72,

Band 73,

Band 87,

Band 88.

The list containing such test cases is given below:

6.1.2.15a, 8.1.3.12.

# 11.3.2 Secondary operating band for inter-band cells

Test case using more than one radio frequency, on the second operating band, shall avoid to be executed on operating

Band 13,

Band 18,

Band 31.

Band 72,

Band 73,

Band 87,

Band 88.

The list containing such test cases is given below:

6.1.1.1a, 6.1.1.3a, 6.1.1.4a, 6.1.2.5c, 6.1.2.16, 8.1.3.11a, 8.1.3.12b, 8.2.4.13a, 8.2.4.14a, 8.3.1.12a, 8.3.1.14a

### 11.3.3 Replacement of test case execution

In case of bandwidth limitation for accommodation of more frequencies, a number of test cases can be replaced with the corresponding mirror test cases without affecting the test coverage. The table 11.3.3-1 shows the possible replacements. Only one of the paired test cases is required for execution.

Table 11.3.3-1: Replacement of test cases

Original test case	Replacing test case
8.1.3.12	8.1.3.12b

### 11.3.4 Inter-band MBMS

MBMS service continuity test cases shall avoid to be executed on operating bands with different bandwidth.

The list containing such test cases is given below:

17.4.3a

### 11.4 EUTRA CA

The restriction on CA test case execution as listed in this clause is due to the restriction of bandwidth of an EUTRA CA band accommodating the necessary number of EUTRA radio frequencies.

# 11.4.1 CA contiguous Intra-band operation

Test case using more than two radio frequencies, i.e. using the radio frequencies f3 or f4 specified in TS 36.508 [3], shall avoid to be executed on E-UTRA CA Configuration:

CA\_5B,

CA 23B,

CA\_38C,

CA\_39C,

CA\_70C.

The list containing such test cases is given below:

8.2.4.19.1, 8.2.4.21.1

The following test cases with UL transmission on f2 are not applicable to be run when executed in the band combinations CA\_70C:

7.1.2.10.1,

7.1.2.11.1.

7.1.4.20.1,

8.2.2.7.1,

8.2.4.17.1,

8.2.4.20.1,

8.2.4.23.1,

8.3.1.17.1,

8.3.1.18.1

## 11.4.2 CA Inter-band operation

Test case using more than one radio frequency on the primary band, i.e. using the radio frequency f2 specified in TS 36.508 [3], shall avoid to be executed on E-UTRA CA Configuration:

CA\_3A-11A,

CA\_5A-29A,

CA\_8A-11A,

CA\_12A-25A,

CA\_12A-30A,

CA\_12A-66A,

CA\_13A-66A,

CA\_14A-30A,

CA\_14A-66A,

CA\_18A-28A,

CA\_19A-21A,

CA\_19A-28A,

CA\_19A-42A,

CA\_19A-42C,

CA\_21A-42A,

CA\_21A-42C,

CA\_30A-66A,

CA\_70A-71A,

CA\_70C-71A

and on E-UTRA CA switched configuration

CA\_1A-18A,

CA\_1A-19A,

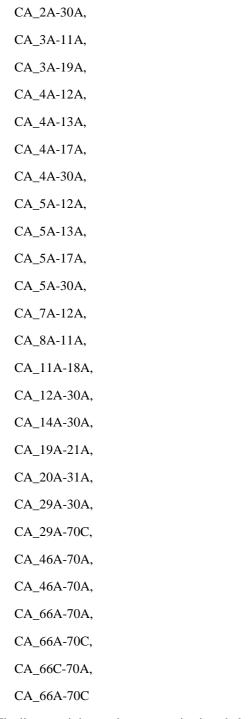
CA\_1A-21A,

CA\_2A-12A,

CA\_2A-13A,

CA\_2A-14A,

CA\_2A-17A,



The list containing such test cases is given below:

8.2.4.19.2

Test case using more than one radio frequency on the primary or secondary band, i.e. using the radio frequency f2 or f6 (depending upon the Cell being used) specified in TS 36.508 [3], shall avoid to be executed on E-UTRA CA Configuration:

CA\_3A-11A, CA\_8A-11A, CA\_19A-21A, CA\_12A-30A CA\_14A-30A,

and on E-UTRA CA switched configuration CA\_3A-11A, CA\_8A-11A, CA\_19A-21A, CA\_12A-30A, CA\_14A-30A, CA\_29A-30A The list containing such test cases is given below:

8.2.4.21.2

These test cases can be run with switched allocation of PCell and SCell as specified in TS 36.508 [3] clause 6.2.3.2 (NOTE 3 and 4).

These test cases with switched allocation of PCell and SCell or with UL transmission on SCell shall avoid to be executed on E-UTRA CA Configuration

with a band having no UL frequency

CA\_2A-29A,

CA\_4A-29A,

CA\_5A-29A,

CA\_3A-32A,

CA\_3A-69A,

CA\_20A-32A,

CA\_23A-29A,

CA\_20A-67A

and on E-UTRA CA switched configuration

CA\_29A-30A,

CA\_29A-66A,

CA\_29A-70A,

CA\_29A-70C

with an LAA unlicenced band

CA\_1A-46A,

CA\_2A-46A,

CA 3A-46A,

CA\_4A-46A,

CA\_7A-46A,

CA\_41A-46A,

CA\_42A-46A

and with an LAA unlicenced band-switched configuration

```
CA_46A-66A,
CA_46C-66A,
CA_46A-70A,
8.2.4.17.2,
8.2.4.20.2,
8.2.4.23.2,
17.4.11.2,
21.3.12.2
```

The PICS for UL CA 36.523-2 table A.4.3.3.3-2 shall be set in accordance with the UL CA support in the Band combination under test.

The 3DL CA test cases can be run on 3CCs FDD-TDD band combinations, they are using more than one radio frequency on the primary band, i.e. using the radio frequency f2 specified in TS 36.508 [3], shall avoid to be executed on E-UTRA CA Configuration:

```
CA_19A-42C,
CA_21A-42A,
CA_21A-42C,
CA_70A-71A
```

The list containing such test cases is given below:

7.1.2.11.4

# 11.4.3 CA non-contiguous Intra-band operation

Test case using more than two radio frequencies, i.e. using the radio frequencies f3 specified in TS 36.508 [3], shall avoid to be executed on E-UTRA CA Configuration:

```
CA_5A-5A,
CA 23A-23A
```

The list containing such test cases is given below:

```
8.2.4.19.3
8.2.4.21.3
```

## 11.5 EUTRA MFBI

The following EUTRA MFBI test cases shall be executed using the combinations specified in Table 11.5-1 for px\_OverlappingNotSupportedFrequencyBand\_MFBI and px\_MFBI\_FrequencyBand:

6.1.2.19, 6.1.2.20, 6.1.2.21, 6.1.2.22, 6.2.3.34, 6.2.3.35

Table 11.5-1: Operating and MFBI EUTRA bands combinations

px_OverlappingNotS upportedFrequencyB and_MFBI	px_MFBI_FrequencyBand (Note)
2	25
3	9
4	10, 66
5	18, 19, 26
9	3
10	4, 66
12	17
17	12, 85
18	5, 26, 27
19	5, 26
25	2
26	5, 18, 19, 27
27	18, 26
33	39
38	41
39	33
41	38
66	4, 10
85	17

Note: The UE supports one or more of the listed MFBI bands and does not support at least one overlapping band. If the UE supports all overlapping bands, these test cases are not applicable.

Editor's Note: MFBI EUTRA bands combinations involving band 85 are not applicable for test case execution until the corresponding frequencies are defined in TS 36.508 [3], section 4.3.1.5.

Test case 6.1.2.20 is not applicable to be run when executed in the band combination 5 & 18.

For test case 6.2.3.34 additionally the UTRA band combinations specified in Table 11.5-2 for px\_UTRAN\_OverlappingNotSupportedFrequencyBandMFBI and px\_MFBI\_UTRAN\_FrequencyBand shall also be applicable

Table 11.5-2: Operating and MFBI UTRA bands combinations

px_UTRAN_Overlapp ingNotSupportedFre quencyBandMFBI	px_MFBI_UTRAN_FrequencyBand (Note)
2	25
3	9
4	10
5	18, 19, 26
9	3
10	4
18	5, 26
19	5, 26
25	2
26	5, 18, 19

Note: The UE supports one or more of the listed MFBI bands and does not support at least one overlapping band. If the UE supports all overlapping bands, these test cases are not applicable.

The MFBI test case 6.1.2.23 shall be executed using the combinations specified in Table 11.5-3 for px\_ePrimaryFrequencyBand, px\_MFBI\_FrequencyBand and px\_OverlappingSupportedFrequencyBand\_MFBI

Table 11.5-3: Operating and MFBI EUTRA bands combinations

px_ePrimaryFrequencyBand	px_MFBI_FrequencyBand	px_OverlappingSupportedFrequen cyBand_MFBI
39	38	41

The following NB-IoT MFBI test cases shall be executed using the combinations specified in Table 11.5-4 for px\_OverlappingNotSupportedFrequencyBand\_MFBI and px\_MFBI\_FrequencyBand:

22.2.10

Table 11.5-4: Operating and MFBI EUTRA bands combinations

px_OverlappingNotS upportedFrequencyB and_MFBI	px_MFBI_FrequencyBand (Note)
2	25
5	18, 19, 26
12	17
17	12, 85
19	5, 26
25	2
26	5, 18, 19
85	17

Note: The UE supports one or more of the listed MFBI bands and does not support at least one overlapping band. If the UE supports all overlapping bands, these test cases are not applicable.

Editor's Note: MFBI EUTRA bands combinations involving band 85 are not applicable for test case execution until the corresponding frequencies are defined in TS 36.508 [3], section 4.3.1.5.

### 11.6 EUTRA DC

The restriction on DC test case execution as listed in this clause is due to the restriction of bandwidth of an EUTRA DC band accommodating the necessary number of EUTRA radio frequencies.

Test case using more than one radio frequency on the primary band, i.e. using the radio frequency f2 specified in TS 36.508 [3], shall avoid to be executed on E-UTRA DC inter-band configuration:

DC\_19A-21A,

and on E-UTRA DC switched configuration

DC\_1A-19A,

DC\_1A-21A,

DC\_2A-13A,

DC\_3A-19A,

DC\_4A-12A,

DC\_4A-13A,

DC\_4A-17A,

DC\_5A-12A,

DC\_19A-21A

The list containing such test cases is given below:

8.2.4.25.1, 8.2.4.25.2, 8.2.4.25.3, 8.2.4.25.4, 8.2.4.25.5, 8.2.4.25.6, 8.2.4.25.7

Test cases using more than one radio frequency on the secondary band, i.e. using the radio refuency f6 specified in TS 36.508 [3], shall avoid to be executed on E-UTRA DC inter-band configurations:

DC\_1A-19A,

DC\_1A-21A,

DC\_2A-13A,

DC\_3A-19A,

DC\_4A-12A,

DC\_4A-13A,

DC\_4A-17A,

DC\_5A-12A,

DC\_19A-21A

and on E-UTRA DC switched configuration

DC\_19A-21A

The list containing such test cases is given below:

8.5.1.8.1, 8.5.1.8.2

# Annex A (normative): Test Suites

This annex contains the approved TTCN Test Suites. The test suites have been produced using the Testing and Test Control Notation version 3 (TTCN-3) according to ES 201 873-1 [13].

# A.1 Baseline of specifications

Table A.1 shows the baseline of the relevant core specifications and the test specifications which the delivered TTCN test suites are referred to.

Table A.1: References of the test and Core specifications

Core specifications	TS 36.331 [19]
baseline	TS 24.301 [21]
Test specifications	TS 36.508 [3]
	TS 36.509 [4]
	TS 36.523-1 [1]
	TS 36.523-2 [2]

## A.2 E-UTRA Test Suites

Table A.2 lists all approved test cases.

For a given test case, the following variants are distinguished (if applicable):

- FDD: E-UTRA FDD mode; and UTRA FDD mode in case the test case is Inter-RAT with UTRA cell(s).
- TDD: E-UTRA TDD mode; and UTRA TDD mode in case the test case is Inter-RAT with UTRA cell(s).
- T/F: E-UTRA TDD mode and UTRA FDD mode; only applicable to Inter-RAT test cases with UTRA cell(s).

An "X" in columns FDD, TDD or T/F indicates the test case is approved for the respective variant.

An "-" in columns FDD, TDD or T/F indicates the test case is not applicable to the respective variant.

Table A.2: E-UTRA/EPS TTCN test cases

Test case	Description	FDD	TDD	T/F
6.1.1.1	PLMN selection of RPLMN, HPLMN/EHPLMN, UPLMN and OPLMN/Automatic mode	Χ	Χ	-
6.1.1.1a	PLMN selection / Automatic mode / between FDD and TDD	Χ	Χ	-
6.1.1.1b	PLMN selection of RPLMN, HPLMN/EHPLMN, UPLMN and OPLMN / Automatic mode / Single Frequency operation	Х	Χ	-
6.1.1.2	PLMN selection of "Other PLMN/access technology combinations" / Automatic mode	Х	Χ	-
6.1.1.2a	PLMN selection of "Other PLMN/access technology combinations" / Automatic mode / Single Frequency operation	Х	Х	-
6.1.1.3	Cell reselection of ePLMN in manual mode	Х	Х	-
6.1.1.3a	Cell reselection of ePLMN in manual mode / between FDD and TDD	Х	Χ	-
6.1.1.3b	Cell reselection of ePLMN in manual mode / Single Frequency operation	Χ	Χ	-
6.1.1.4	PLMN selection in shared network environment / Automatic mode	Х	Χ	-
6.1.1.4a	PLMN selection in shared network environment / Automatic mode / between FDD and TDD	Х	Χ	-
6.1.1.6	PLMN selection of RPLMN, HPLMN/EHPLMN, UPLMN and OPLMN / Automatic mode / User reselection	Х	Х	-
6.1.1.6a	PLMN selection of RPLMN, HPLMN/EHPLMN, UPLMN and OPLMN / Automatic mode /	Х	Χ	-
	User reselection / Single Frequency operation			
6.1.1.7	PLMN selection / Periodic reselection / MinimumPeriodicSearchTimer	Χ	Χ	-
6.1.1.7a	PLMN selection / Periodic reselection / MinimumPeriodicSearchTimer / Single Frequency	Χ	Χ	-

Test case	Description	FDD	TDD	T/F
	operation			
6.1.1.8	PLMN selection of RPLMN or (E)HPLMN / Automatic mode	Χ	Χ	-
6.1.1.9	PLMN selection of RPLMN or (E)HPLMN; Manual mode	X	X	-
6.1.2.2	Cell selection, Qrxlevmin	X	X	-
6.1.2.2a	Cell selection / Qqualmin	X	Χ	-
6.1.2.2b	Cell selection / UE Cat 0 not allowed	X	V	-
6.1.2.2.c	Cell selection / Qrxlevmin / Enhanced coverage	X	X	-
6.1.2.2.d	Cell selection / Qqualmin / Enhanced coverage	X		-
6.1.2.3 6.1.2.3a	Cell selection/Intra E-UTRAN/Serving cell becomes non-suitable (S<0 or barred) Cell selection / Intra E-UTRAN / Serving cell becomes non-suitable (Srxlev > 0 and Squal	X	X	-
0.1.2.3a	<0)	^	^	-
6.1.2.4	Cell reselection	Χ	Χ	-
6.1.2.5	Cell reselection for inter-band operation	Х	Χ	-
6.1.2.5a	Cell reselection for interband operation/ Power Class 2 UE operation/ Between FDD and TDD	Х	1	-
6.1.2.5b	Cell reselection for interband operation using Pcompensation / Between FDD and TDD	Х	-	-
6.1.2.5c	Inter-band cell reselection / Extended frequency list	Х	Χ	-
6.1.2.6	Cell reselection using Qhyst, Qoffset and Treselection	Х	Х	-
6.1.2.6a	Cell reselection using Treselection / Enhanced coverage	Х	Χ	-
6.1.2.7	Cell reselection/Equivalent PLMN	Х	Χ	-
6.1.2.7a	Cell reselection / Equivalent PLMN / Single Frequency operation	X	Χ	-
6.1.2.8	Cell reselection using cell status and cell reservations/Access control class 0 to 9	Х	X	-
6.1.2.8a	Cell reselection using cell status and cell reservations / Access control class 0 to 9 / Single Frequency operation	Х	Χ	-
6.1.2.9	Cell reselection using cell status and cell reservations/Access control class 11 to15	Х	Χ	-
6.1.2.9a	Cell reselection using cell status and cell reservations / Access control class 11 to 15 /	Х	Χ	-
	Single Frequency operation			
6.1.2.10	Cell reselection in shared network environment	Χ	Χ	-
6.1.2.11	Inter-frequency cell reselection	Х	X	-
6.1.2.11a	Inter-frequency cell reselection / Extended frequency list	Х	Χ	-
6.1.2.12	Cell reselection / Cell-specific reselection parameters provided by the network in a neighbouring cell list	Х	Х	-
6.1.2.13	Cell re-selection, Sintrasearch, Snonintrasearch	Х	Х	-
6.1.2.14	Speed-dependent cell reselection	Х	Χ	-
6.1.2.15	Inter-frequency cell reselection according to cell reselection priority provided by SIBs	Х	Χ	-
6.1.2.15a	Inter-frequency cell reselection according to cell reselection priority provided by SIBs / Between FDD and TDD	Х	Х	-
6.1.2.15b	Inter-band cell reselection according to cell reselection priority provided by SIBs	Х	Х	-
6.1.2.16	Cell reselection / interband operation / Between FDD and TDD	Х	Χ	-
6.1.2.17	Cell reselection for Squal to check against SIntraSearchQ and SnonIntraSearchQ	Х	Х	-
6.1.2.18	Inter-frequency cell reselection based on common priority information with parameters ThreshX, HighQ, ThreshX, LowQ and ThreshServing, LowQ	Х	Χ	-
6.1.2.19	Intra-frequency cell reselection / MFBI	Х	Χ	-
6.1.2.20	Inter-frequency cell reselection / MFBI	Х	Х	-
6.1.2.21	Inter-band cell reselection / MFBI	Х	Χ	-
6.1.2.22	Cell reselection / MFBI / UE does not support multiBandInfoList	X		-
6.1.2.23	Inter-Band cell reselection / MFBI frequency band priority adjustment/inter-band CA	Х		
6.2.1.1	Inter-RAT PLMN selection / Selection of correct RAT for OPLMN / Automatic mode	Χ	Χ	Χ
6.2.1.2	Inter-RAT PLMN selection / Selection of correct RAT for UPLMN / Automatic mode	Х	X	Х
6.2.1.3	Inter-RAT PLMN selection / Selection of correct PLMN and RAT in shared network environment / Automatic mode	Х	Χ	X
6.2.1.4	Inter-RAT PLMN selection / Selection of correct RAT from the OPLMN list / Manual mode	X	X	-
6.2.1.6	Inter-RAT background HPLMN search / Search for correct RAT for HPLMN / Automatic mode	Х	Х	-
6.2.2.1	Inter-RAT cell selection/From E-UTRA RRC_IDLE to UTRA_Idle/Serving cell becomes non-suitable	Х	Х	Х
6.2.2.2	Inter-RAT cell selection / From E-UTRA RRC_IDLE to GSM_Idle/GPRS Packet_idle / Serving cell becomes non-suitable	Х	Х	-
6.2.2.3	Inter-RAT cell selection / From E-UTRA RRC_IDLE to HRPD Idle / Serving cell becomes non-suitable	Х	Х	-
6.2.2.4	Inter-RAT cell selection / From E-UTRA RRC_IDLE to 1xRTT Dormant / Serving cell becomes non-suitable	Х	Х	-
6.2.2.5	Cell selection / No USIM	Х	Χ	Х
6.2.2.6	Inter-RAT Cell selection / From GSM_Idle/GPRS Packet_idle to E-UTRA RRC_IDLE /	Χ	Χ	-

Test case	Description	FDD	TDD	T/F
	Serving cell becomes non-suitable			
6.2.2.7	Inter-RAT Cell selection / From GSM_Idle/GPRS Packet_idle to E-UTRA RRC_IDLE / Serving cell is barred	Х	Х	-
6.2.2.8	Inter-RAT cell selection / From UTRA_Idle to E-UTRA RRC_IDLE / Serving cell becomes non-suitable	Х	X	Χ
6.2.3.1	Inter-RAT cell reselection / From E-UTRA RRC_IDLE to GSM_Idle/GPRS Packet_Idle	Х	Χ	-
6.2.3.1a	Inter-RAT cell reselection / From E-UTRA RRC_IDLE to GSM_Idle/GPRS Packet_Idle	X	X	_
0.2.0.14	(Squal < ThreshServing, LowQ, Srxlev > ThreshX, LowP and Srxlev > ThreshX, HighP)	^		
6.2.3.3	Inter-RAT cell reselection/From UTRA_Idle to E-UTRA RRC_IDLE	Х	Х	Х
6.2.3.3a	Inter-RAT cell reselection / From UTRA Idle to E-UTRA RRC IDLE (QqualminEUTRA,	Х	-	-
	SqualServingCell < Threshserving,low2, SqualnonServingCell,x > Threshx, low2 and SqualnonServingCell,x > Threshx, high2)			
6.2.3.4	Inter-RAT cell reselection / From UTRA CELL_PCH state to E-UTRA RRC_IDLE	Х	Χ	Χ
6.2.3.4a	Inter-RAT cell reselection / From UTRA_CELL_PCH state to E-UTRA RRC_IDLE based on	Х	Х	Х
	RSRQ+RSRP evaluation			
6.2.3.5	Inter-RAT cell reselection/From E-UTRA RRC_IDLE to UTRA_Idle	Х	Х	Х
6.2.3.5a	Inter-RAT cell reselection / From E-UTRA RRC_IDLE to UTRA_Idle (Squal > ThreshX,	Х	-	-
	HighQ, Squal < ThreshServing, LowQ, Squal > ThreshX, LowQ and SnonIntraSearchQ)			
6.2.3.6	Inter-RAT cell reselection / From E-UTRA RRC_IDLE to UTRA_Idle according to RAT	Х	Х	Χ
	priority provided by dedicated signalling			
6.2.3.7	Inter-RAT cell reselection / From E-UTRA RRC_IDLE to HRPD Idle / HRPD cell is higher	Х	X	-
	reselection priority than E-UTRA			
6.2.3.7a	Inter-RAT cell reselection / From E-UTRA RRC_IDLE to HRPD Idle / HRPD cell is higher	Χ	Χ	-
	reselection priority than E-UTRA (Srxlev > ThreshX, HighP)			
6.2.3.8	Inter-RAT cell reselection / From E-UTRA RRC_IDLE to HRPD Idle / HRPD cell is lower	Х	Χ	-
	reselection priority than E-UTRA		.,	
6.2.3.8a	Inter-RAT cell reselection / From E-UTRA RRC_IDLE to HRPD Idle / HRPD cell is lower	Х	Χ	-
	reselection priority than E-UTRA (Squal < ThreshServing, LowQ and Srxlev > ThreshX,			
2 2 2 2	LowP)			
6.2.3.9	Inter-RAT cell reselection / From E-UTRA RRC_IDLE to 1xRTT Dormant / 1xRTT cell is	Х	Χ	-
0.000	higher reselection priority than E-UTRA			
6.2.3.9a	Inter-RAT cell reselection / From E-UTRA RRC_IDLE to 1xRTT Dormant / 1xRTT cell is	Х	Χ	-
6.2.3.10	higher reselection priority than E-UTRA (Srxlev > ThreshX, HighP)	Х	Х	
0.2.3.10	Inter-RAT cell reselection / From E-UTRA RRC_IDLE to 1xRTT Dormant / 1xRTT cell is lower reselection priority than E-UTRA	^	^	-
6.2.3.10a	Inter-RAT cell reselection / From E-UTRA RRC IDLE to 1xRTT Dormant / 1xRTT cell is	Х	Х	-
0.2.3.10a	lower reselection priority than E-UTRA (Squal < ThreshServing, LowQ and Srxlev >	^	^	_
	ThreshX, LowP)			
6.2.3.13	Inter-RAT cell reselection / From UTRA_Idle to E-UTRA RRC_IDLE according to RAT	Х	Χ	Χ
0.2.0.10	priority provided by dedicated signalling	^	, ,	, ,
6.2.3.14	Inter-RAT cell reselection / From GSM_Idle/GPRS Packet_Idle to E-UTRA / Priority of E-	Х	Χ	-
0.2.0.11	UTRA cells are higher than the serving cell	^	, ,	
6.2.3.15	Inter-RAT cell reselection / From GSM_Idle/GPRS Packet_Idle to E-UTRA / Priority of E-	Х	Х	-
	UTRA cells are lower than the serving cell			
6.2.3.16	Inter-RAT cell reselection / From GSM_Idle to E-UTRAN /based on H_PRIO criteria	Х	X	-
6.2.3.17	Inter-RAT cell reselection / From GSM_Idle/GPRS Packet_Idle to E-UTRA / Priority E-	Х	Χ	-
	UTRA cells			
6.2.3.18	Inter-RAT cell reselection / From GSM_Idle/GPRS Packet_Idle to E-UTRA / Blacklisted E-	Х	Χ	-
	UTRA cells			
6.2.3.19	Inter-RAT cell redirection to E-UTRA cell from GSM TCH mode	Χ	Χ	-
6.2.3.21	Inter-RAT autonomous cell reselection GPRS Packet_transfer NC0 mode to E-UTRA	Χ	X	1
6.2.3.23	Inter-RAT cell reselection from GPRS Packet_transfer to E-UTRA in CCN mode / PACKET	Х	Χ	-
	CELL CHANGE CONTINUE			
6.2.3.24	Inter-RAT cell reselection from GPRS Packet_transfer to E-UTRA in CCN mode / PACKET	Х	Χ	-
	CELL CHANGE ORDER			
6.2.3.26	Inter-RAT autonomous cell reselection GPRS Packet_transfer NC1 mode to E-UTRA Cell	Х	X	-
6.2.3.27	Inter-RAT cell selection from GPRS Packet_transfer to E-UTRA (NC2 mode)	Х		-
6.2.3.28	Inter-RAT cell reselection from GPRS Packet_transfer to E-UTRA	Χ	Χ	-
6.2.3.29	Inter-RAT Cell Reselection from GPRS Packet_transfer NC1 mode to E-UTRA in CCN	Χ	Χ	-
	mode (PACKET MEASUREMENT ORDER)			
6.2.3.30	Inter-RAT cell reselection failure from GPRS Packet_transfer to E-UTRA	Х	X	-
6.2.3.31	Inter-RAT cell reselection / From UTRA_Idle (low priority) to E-UTRA RRC_IDLE (high	Х	Х	Х
0.00.00	priority) according to RAT priority provided by dedicated signalling			
6.2.3.32	Inter-RAT cell re-selection / From E-UTRA RRC_IDLE to UTRA_Idle, Snonintrasearch	X	X	X
6.2.3.33	Inter-RAT cell reselection / From E-UTRA RRC_IDLE to UTRA_Idle / Squal based cell	X	Χ	X

Test case	Description	FDD	TDD	T/F
	reselection parameters are broadcasted in E-UTRAN / UE does not support Squal based			-
0.0004	cell reselection in UTRAN			
6.2.3.34	Inter-RAT cell reselection from E-UTRA to UTRA / MFBI	X		
6.2.3.35	Inter-RAT cell reselection from UTRA to E-UTRA / MFBI	X		
6.2.4.1	Inter-RAT absolute priority based reselection in UTRA CELL_FACH to E-UTRA RRC_IDLE (Higher Priority Layers, Srxlev,x > Threshx,high and Srxlev,serv > Sprioritysearch1 and SqualServ > Sprioritysearch2)	Х	1	Х
6.2.4.2	Inter-RAT absolute priority based reselection in UTRA CELL_FACH (Higher Priority Layers, no cell reselection to E-UTRA RRC_IDLE when Srxlev,serv < Sprioritysearch1)	Х	ı	Х
6.2.4.3	Inter-RAT absolute priority based reselection in UTRA CELL_FACH to E-UTRA RRC_IDLE (Higher Priority Layers, Squal,x > Threshx,high2 and Srxlev,serv > Sprioritysearch1 and SqualServ > Sprioritysearch2)	Х	-	Х
6.2.4.4	Inter-RAT absolute priority based reselection in UTRA CELL_FACH (lower priority) to E-UTRA RRC_IDLE (higher priority) (All Layers, Srxlev,x > Threshx,high)	Х	1	Χ
6.2.4.5	Inter-RAT absolute priority based reselection in UTRA CELL_FACH (lower priority) to E-UTRA RRC_IDLE (higher priority) (All Layers, Squal,x >ThreshX,high2)	Х	1	Χ
6.2.4.6	Inter-RAT absolute priority based reselection in UTRA CELL_FACH (higher priority) to E-UTRA RRC_IDLE (lower priority) (All Layers, Srxlev,serv < Sprioritysearch1, Srxlev,serv < Thresh serv,low and Srxlev,x > ThreshX,low)	Х	-	Х
6.2.4.7	Inter-RAT absolute priority based reselection in UTRA CELL_FACH (higher priority) to E-UTRA RRC_IDLE (lower priority) (All Layers, Srxlev,serv < Sprioritysearch1, Squal,serv <thresh &&="" serv,low2="" squal,x=""> ThreshX,low2)</thresh>	Х	-	Х
6.3.1	Inter-frequency cell reselection / From E-UTRA RRC_IDLE non-CSG cell to E-UTRA RRC_IDLE CSG cell	Х	Х	
6.3.2	Inter-RAT cell reselection / From GSM_Idle/GPRS Packet_Idle to E-UTRA idle CSG cell	Х		-
6.3.3	Inter-RAT cell reselection / From UTRA_Idle to E-UTRA RRC_IDLE CSG cell	Х	Χ	Χ
6.3.4	Inter-RAT cell reselection / From UTRA CELL_PCH state to E-UTRA RRC_IDLE CSG cell	Х		
6.3.5	Manual support for CSG ID selection	Х	Χ	-
6.3.6	Ignoring CSG cells in cell selection/reselection when allowed CSG list is empty or not supported	Х	Х	-
6.3.7	Inter-RAT Cell reselection from E-UTRA idle non-CSG cell to a UTRA CSG cell	Χ	Χ	Χ
6.3.9	Manual CSG ID selection across PLMNs	Х	Χ	-
6.4.1	Manual CSG ID selection / Hybrid cell whose CSG ID is not in the Allowed CSG list nor Operator's list	Х	Х	-
6.4.2	Inter-frequency cell reselection / From E-UTRA RRC_IDLE non-CSG cell to E-UTRA RRC_IDLE member hybrid cell	Х	Х	-
6.4.3	Inter-RAT cell reselection / From E-UTRA RRC_IDLE non-CSG cell to UTRA_Idle member hybrid cell	Χ	Х	Х
6.4.4	Inter-RAT cell reselection / From E-UTRA RRC_IDLE non-member hybrid cell to UTRA_Idle member hybrid cell	Х		Χ
6.4.5	Inter-RAT cell reselection / From UTRA_Idle to E-UTRA RRC_IDLE member hybrid cell	Х	Χ	Χ
6.4.6	Inter-RAT cell reselection / From UTRA CELL_PCH to E-UTRA RRC_IDLE member hybrid cell	Х		
6.4.7	Inter-RAT cell reselection / From GSM_Idle/GPRS Packet_Idle to E-UTRA RRC_IDLE member hybrid cell	Х		-
7.1.1.1	CCCH mapped to UL SCH/ DL-SCH/Reserved LCID (Logical Channel ID)	Х	Χ	-
7.1.1.1a	CCCH mapped to UL SCH/ DL-SCH / UE Cat 0	Χ		-
7.1.1.2	DTCH or DCCH mapped to UL SCH/ DL-SCH/Reserved Logical Channel ID	X	X	-
7.1.2.1	Correct selection of RACH parameters/Random access preamble and PRACH resource explicitly signalled to the UE by RRC/Non-contention based random access procedure	Х	Х	-
7.1.2.2	Correct selection of RACH parameters/Random access preamble and PRACH resource explicitly signalled to the UE in PDCCH Order/Non-contention based random access procedure	Х	Χ	-
7.1.2.3	Correct selection of RACH parameters/Preamble selected by MAC itself/Contention based random access procedure	Х	Х	-
7.1.2.3a	Correct selection of RACH parameters / Preamble selected by MAC itself / Contention based random access procedure / Enhanced Coverage	Х	Х	-
7.1.2.4	Random access procedure/Successful	Χ	Χ	-
7.1.2.5	Random access procedure/MAC PDU containing multiple RARs	Χ	Χ	-
7.1.2.6	Maintenance of uplink time alignment	Χ	Χ	-
7.1.2.7	MAC contention resolution/Temporary C-RNTI	Χ	Χ	-
7.1.2.8	MAC contention resolution/C-RNTI	Х	Χ	-
7.1.2.9	MAC backoff indicator	Х	X	-
7.1.2.10.1	CA / Random access procedure / SCell / Intra-band Contiguous CA	Х	X	-
7.1.2.10.2	CA / Random access procedure / SCell / Inter-band CA	Х	Χ	-
7.1.2.10.3	CA / Random access procedure / SCell / Intra-band non-contiguous CA	X		-

Test case	· · · · · · · · · · · · · · · · · · ·	FDD	TDD	T/F
7.1.2.11.2	CA / Maintenance of uplink time alignment / Multiple TA / Inter-band CA	Χ	Χ	-
7.1.3.1	Correct handling of DL assignment/Dynamic case	Χ	Χ	-
7.1.3.2	Correct handling of DL assignment / Semi-persistent case	X	X	-
7.1.3.3	MAC PDU header handling	X	X	-
7.1.3.3a	MAC PDU header handling / UE with limited TB size	X	X	-
7.1.3.4	Correct HARQ process handling/DCCH and DTCH	X	Χ	-
7.1.3.4a	Correct HARQ process handling / DCCH and DTCH/ Enhanced Coverage / CE Mode A	X		-
7.1.3.5	Correct HARQ process handling/CCCH	X	X	-
7.1.3.5a	Correct HARQ process handling / CCCH/ Enhanced Coverage / CE Mode A	X	X	-
7.1.3.6	Correct HARQ process handling/BCCH	X	X	-
7.1.3.7	MAC padding	X	X	-
7.1.3.9 7.1.3.11.1	MAC reset DL  CA / Correct HARQ process handling / DCCH and DTCH / P cell and Scell / Intra-band Contiguous CA	X	X	-
7.1.3.11.2	CA / Correct HARQ process handling / DCCH and DTCH / P cell and Scell / Inter-band CA	Х	Χ	_
7.1.3.11.2	CA / Correct HARQ process handling / DCCH and DTCH / P cell and Scell / Intra-band non-Contiguous	X		-
	ICA			
7.1.3.11.4	FDD-TDD CA / Correct HARQ process handling / DCCH and DTCH / FDD PCell and TDD SCell	Χ		-
7.1.3.11.5	FDD-TDD CA / Correct HARQ process handling / DCCH and DTCH / TDD PCell and FDD SCell	Χ		-
7.1.3.12	TDD additional special subframe configuration / Special subframe pattern 9 with Normal Cyclic Prefix / CRS based transmission scheme	-	Х	-
7.1.3.12a	TDD additional special subframe configuration / Special subframe pattern 7 with Extended Cyclic Prefix / CRS based transmission scheme	-	X	-
7.1.3.13	TDD additional special subframe configuration / Special subframe pattern 9 with Normal Cyclic Prefix / UE-specific reference signals based transmission scheme	-	X	-
7.1.3.13a	TDD additional special subframe configuration / Special subframe pattern 7 with Extended Cyclic Prefix / UE-specific reference signals based transmission scheme	-	Χ	-
7.1.4.1	Correct handling of UL assignment/Dynamic case	Χ	Χ	-
7.1.4.1a	Correct handling of UL assignment / Dynamic case / Skip padding transmissions	Χ		-
7.1.4.2	Correct handling of UL assignment / Semi-persistent case	Χ	Χ	-
7.1.4.3	Logical channel prioritization handling	Χ	Χ	-
7.1.4.4	Correct handling of MAC control information/Scheduling requests and PUCCH	Χ	Χ	-
7.1.4.5	Correct handling of MAC control information/Scheduling requests and random access procedure	Χ	Χ	-
7.1.4.6	Correct handling of MAC control information/Buffer status/UL data arrive in the UE Tx buffer and retransmission of BSR/Regular BSR	Х	Χ	-
7.1.4.7	Correct handling of MAC control information/Buffer Status/UL resources are allocated/Padding BSR	Х	Х	-
7.1.4.7a	Correct handling of MAC control information / Buffer Status / UL resources are allocated / Cancellation of Padding BSR	Х	Х	-
7.1.4.8	Correct handling of MAC control information/Buffer status/Periodic BSR timer expires	Χ	Χ	-
7.1.4.10	MAC padding	Χ	Χ	-
7.1.4.11	Correct HARQ process handling	Χ	Χ	-
7.1.4.12	MAC reset UL	Χ	Χ	-
7.1.4.13	MAC PDU header handling	Χ	Χ	-
7.1.4.14	Correct HARQ process handling / TTI bundling	X	X	-
7.1.4.15	UE power headroom reporting/Periodic reporting	X	X	-
7.1.4.16	UE power headroom Reporting/DL pathloss change reporting	X	X	-
7.1.4.18	CA / Correct handling of MAC control information / Buffer Status / UL data arrive in the UE Tx buffer / Extended buffer size	X	X	-
7.1.4.19.1	CA / UE power headroom reporting / SCell activation and DL pathloss change reporting / Extended PHR / Intra-band Contiguous	Х	Х	-
7.1.4.19.2	CA / UE power headroom reporting / SCell activation and DL pathloss change reporting / Extended PHR / Inter-band CA	Х	Χ	-
7.1.4.19.3	CA / UE power headroom reporting / SCell activation and DL pathloss change reporting / Extended PHR / Intra-band non-Contiguous CA	Х	Χ	-
7.1.4.20.1	CA / Correct handling of MAC control information / Buffer status / Intra-band Contiguous CA	Χ	Χ	-
7.1.4.20.2	CA / Correct handling of MAC control information / Buffer status / Inter-band CA	Χ	Χ	-
7.1.4.20.3	CA / Correct handling of MAC control information / Buffer status / Intra-band non- Contiguous CA	Χ		-
7.1.4.21	CA / UE power headroom reporting / Extended PHR	Χ	Χ	-
7.1.4.23	Correct HARQ process handling / TTI bundling with enhanced HARQ pattern	Χ		-
7 4 4 0 4	Correct HARQ process handling / TTI bundling without resource allocation restriction	Χ	Χ	-
7.1.4.24 7.1.4.24b	Correct HARQ process handling / Enhanced Coverage / CE Mode A	X	/\	

Test case	Description	FDD	TDD	T/F
7.1.4a.1	Correct downlink reception and uplink transmission when specific valid subframes is signalled for BL UE	Х	Х	-
7.1.5.1	Inter-TTI PUSCH hopping by uplink grant	Х	Χ	-
7.1.5.2	Predefined intra-TTI PUSCH hopping (N_sb=1)	X	Х	-
7.1.5.3	Predefined intra-TTI PUSCH hopping (N_sb=2/3/4)	Χ	Χ	-
7.1.5.4	Predefined inter-TTI PUSCH hopping (N_sb=1)	X	Χ	-
7.1.5.5	Predefined inter-TTI PUSCH hopping (N_sb=2/3/4)	X	Χ	-
7.1.6.1	DRX operation/Short cycle not configured/Parameters configured by RRC	X	Χ	-
7.1.6.1a	DRX operation / Short cycle not configured / Parameters configured by RRC / Enhanced Coverage / CE Mode A	Х	Х	-
7.1.6.2	DRX operation/Short cycle not configured/DRX command MAC control element reception	X	Χ	-
7.1.6.3	DRX operation / Short cycle configured / Parameters configured by RRC	X	Χ	-
7.1.6.4	DRX Operation / Short cycle configured / DRX command MAC control element reception	X	Χ	-
7.1.6.5	eDRX operation / Long cycle configured / Parameters configured by RRC	Х	Χ	-
7.1.7.1.1	DL-SCH transport block size selection/DCI format 1/RA type 0	X	Χ	-
7.1.7.1.2	DL-SCH transport block size selection/DCI format 1/RA type 1	Х	Х	-
7.1.7.1.3	DL-SCH transport block size selection/DCI format 1A/RA type 2/Localised VRB	Х	Х	-
7.1.7.1.4	DL-SCH transport block size selection/DCI format 1A/RA type 2/Distributed VRB	X	X	-
7.1.7.1.5	DL-SCH transport block size selection / DCI format 2A / RA type 0 / Two transport blocks enabled / Transport block to codeword swap flag value set to 0	Х	Х	-
7.1.7.1.6	DL-SCH transport block size selection / DCI format 2A / RA type 1/ Two transport blocks enabled / Transport block to codeword swap flag value set to 1	Х	Х	-
7.1.7.1.6a	DL-SCH transport block size selection / DCl format 2A / RA type 0 and RA type 1 / Two transport blocks enabled / 3 and 4 Layer Spatial Multiplexing	X	Х	-
7.1.7.1.7	DL-SCH transport block size selection / DCI format 1 / RA type 0 / 256QAM	Х	Χ	-
7.1.7.1.8	DL-SCH transport block size selection / DCI format 1 / RA type 1 / 256QAM	Х	Χ	-
7.1.7.1.9	DL-SCH transport block size selection / DCI format 1B / RA type 2 / Localised VRB / 256QAM	Х	Χ	-
7.1.7.1.10	DL-SCH transport block size selection / DCI format 1B / RA type 2 / Distributed VRB / 256QAM	Х	Х	-
7.1.7.1.11	DL-SCH transport block size selection / DCI format 2A / RA type 0 / Two transport blocks enabled / Transport block to codeword swap flag value set to '0' / 256QAM	Х		-
7.1.7.1.12	DL-SCH Transport Block Size selection / DCI format 2A / RA type 1 / Two transport blocks enabled / Transport block to codeword swap flag value set to '1' / 256QAM	Х	Х	-
7.1.7.1.12a	DL-SCH transport block size selection / DCI format 2A / RA type 0 and RA type 1 / Two transport blocks enabled / 3 and 4 Layer Spatial Multiplexing / 256QAM	Х	Х	-
7.1.7.1.13	DL-SCH transport block size selection / DCI format 6-1A / RA type 2 / Localised VRB	Х	Χ	-
7.1.7.2.1	UL-SCH transport block size selection/DCI format 0	Х	Χ	-
7.1.7.2.2	UL-SCH transport block size selection / DCI format 6-0A	Х	Χ	-
7.1.8.1	Periodic RI reporting using PUCCH / Category 1 UE / Transmission mode 3/4	Х	Х	-
7.1.9.1.1	CA / Activation/Deactivation of SCells / Activation/Deactivation MAC control element reception / sCellDeactivationTimer/ Intra-band Contiguous CA	Х	Χ	-
7.1.9.1.2	CA / Activation/Deactivation of SCells / Activation/Deactivation MAC control element reception / sCellDeactivationTimer/ Inter-band CA	Х	Х	-
7.1.9.1.3	CA / Activation/Deactivation of SCells / Activation/Deactivation MAC control element reception / sCellDeactivationTimer / Intra-band non-Contiguous CA	Х	Х	-
7.1.10.1	Sending SR on PUCCH with DMRS generated by using virtual cell identity / nPUCCH-Identity	Х	×	_
7.1.10.1	7.1.10.2 Transmitting data on PUSCH with DMRS generated by using virtual cell identity / nPUSCH-Identity	X	X	-
7.1.11.1	LAA transmits common control information in PDCCH scrambled with CC-RNTI	Х		-
7.2.2.1	UM RLC/Segmentation and reassembly/5-bit SN/Framing info field	X	Χ	-
7.2.2.2	UM RLC/Segmentation and reassembly/10-bit SN/Framing info field	X	Х	-
7.2.2.3	UM RLC/Reassembly/5-bit SN/LI value > PDU size	X	X	-
7.2.2.4	UM RLC/Reassembly/10-bit SN/LI value > PDU size	X	Χ	-
7.2.2.5.1	UM RLC/5-bit SN/Correct use of sequence numbering	X	Χ	-
7.2.2.5.2	UM RLC/5-bit SN/Correct use of sequence numbering	X	Χ	-
7.2.2.6	UM RLC/Concatenation, segmentation and reassembly	Х	Χ	-
1	UM RLC/In sequence delivery of upper layer PDUs without residual loss of RLC	Х	Х	-
7.2.2.7			J	
7.2.2.7	PDUs/Maximum re-ordering delay below t-Reordering  UM RLC/In sequence delivery of upper layer PDUs without residual loss of RLC	X	Х	-
	PDUs/Maximum re-ordering delay below t-Reordering  UM RLC/In sequence delivery of upper layer PDUs without residual loss of RLC  PDUs/Maximum re-ordering delay exceeds t-Reordering  UM RLC/In sequence delivery of upper layer PDUs with residual loss of RLC	X	X	-
7.2.2.8	PDUs/Maximum re-ordering delay below t-Reordering  UM RLC/In sequence delivery of upper layer PDUs without residual loss of RLC PDUs/Maximum re-ordering delay exceeds t-Reordering			

Test case	Description	FDD	TDD	T/F
7.2.3.1	AM RLC/Concatenation and reassembly	Х	Х	-
7.2.3.2	AM RLC/Segmentation and reassembly/No PDU segmentation	Χ	Χ	-
7.2.3.3	AM RLC/Segmentation and reassembly/Framing info field	Χ	Χ	-
7.2.3.4	AM RLC/Segmentation and reassembly/Different numbers of length indicators	Χ	Χ	-
7.2.3.5	AM RLC/Reassembly/LI value > PDU size	X	X	-
7.2.3.6	AM RLC/Correct use of sequence numbering	X	X	-
7.2.3.7	AM RLC/Control of transmit window	X	X	
7.2.3.8	AM RLC/Control of receive window	X	X	-
7.2.3.9	AM RLC/Polling for status	X	X	-
7.2.3.10 7.2.3.13	AM RLC/Receiver status triggers  AM RLC/Reconfiguration of RLC parameters by upper layers	X	X	-
7.2.3.13	AM RLC/Reconliguration of RLC parameters by upper layers  AM RLC/In sequence delivery of upper layers PDUs	X	X	-
7.2.3.14	AM RLC/Re-ordering of RLC PDU segments	X	X	-
7.2.3.16	AM RLC/Re-transmission of RLC PDU without re-segmentation	X	X	_
7.2.3.17	AM RLC/Re-segmentation RLC PDU/SO, FI, LSF	X		_
7.2.3.18	AM RLC/Reassembly/AMD PDU reassembly from AMD PDU segments, Segmentation	X	X	-
	Offset and Last Segment Flag fields	,	, ,	
7.2.3.20	AM RLC/Duplicate detection of RLC PDUs	Χ	Χ	-
7.2.3.21	AM RLC/RLC re-establishment at RRC connection reconfiguration including	Х	Х	-
	mobilityControlInfo IE			
7.3.1.1	Maintenance of PDCP sequence numbers/User plane/RLC AM	Χ	Χ	-
7.3.1.2	Maintenance of PDCP sequence numbers/User plane/RLC UM/Short PDCP SN (7 bits)	Χ	X	-
7.3.1.3	Maintenance of PDCP sequence numbers/User plane/RLC UM/Long PDCP SN (12 bits)	Χ	Χ	-
7.3.3.1	Ciphering and deciphering/Correct functionality of EPS AS encryption algorithms/SNOW 3G	Χ	Χ	-
7.3.3.2	Ciphering and deciphering/Correct functionality of EPS UP encryption algorithms/SNOW 3G	Х	Х	-
7.3.3.3	Ciphering and deciphering/Correct functionality of EPS AS encryption algorithms/AES	Х	Х	-
7.3.3.4	Ciphering and deciphering/Correct functionality of EPS UP encryption algorithms/AES	X	X	-
7.3.3.5	Ciphering and deciphering / Correct functionality of EPS AS encryption algorithms / ZUC	X	X	-
7.3.3.6	Ciphering and deciphering / Correct functionality of EPS AS encryption algorithms / ZUC	Х	Х	-
7.3.4.1	Integrity protection/Correct functionality of EPS AS integrity algorithms/SNOW 3G	Χ	Χ	-
7.3.4.2	Integrity protection/Correct functionality of EPS AS integrity algorithms/AES	Х	Χ	-
7.3.4.3	Integrity protection / Correct functionality of EPS AS integrity algorithms / ZUC	Х	Х	-
7.3.5.2	PDCP handover/Lossless handover/PDCP sequence number maintenance	Х	X	-
7.3.5.3	PDCP handover/Non-lossless handover/PDCP sequence number maintenance	Χ	Χ	-
7.3.5.4	PDCP handover/Lossless handover/PDCP status report to convey the information on missing or acknowledged PDCP SDUs at handover	Х	Х	ı
7.3.5.5	PDCP handover/In-order delivery and duplicate elimination in the downlink	Χ	Χ	-
7.3.6.1	PDCP discard	Χ	Χ	-
8.1.1.1	RRC/Paging for connection in idle mode	Χ	Χ	-
8.1.1.1a	RRC / Direct Indication Information / Notification of BCCH modification in idle mode	Χ		-
8.1.1.2	RRC/Paging for notification of BCCH modification in idle mode	Χ	Χ	-
8.1.1.2a	RRC / Paging for notification of BCCH modification in idle mode / DRX cycle longer than the	Χ		-
0.4.4.0	modification period / eDRX cycle with eDRX Allowed / Not Allowed			<u> </u>
8.1.1.3	RRC / Paging for connection in idle mode / Multiple paging records	X	X	
8.1.1.4	RRC / Paging for connection in idle mode / Shared network environment	X	X	-
8.1.1.6 8.1.1.7	RRC/BCCH modification in connected mode		X	
8.1.2.2	RRC / Paging / EAB active RRC connection establishment/Reject with wait time	X	X	-
8.1.2.3	RRC connection establishment/Reject with wait time  RRC connection establishment/Return to idle state after T300 timeout	X	X	-
8.1.2.5	RRC connection establishment/0% access probability for MO calls, no restriction for MO	X	X	
0.1.2.3	signalling	^	^	_
8.1.2.6	RRC connection establishment / Non-zero percent access probability for MO calls, no restriction for MO signalling	Х	Х	-
8.1.2.7	RRC connection establishment/0% access probability for AC 0 to 9, AC 10 is barred, AC 11 to 15 are not barred, access for UE with access class in the range 11 to 15 is allowed	Х	Χ	-
8.1.2.8	RRC connection establishment / Range of access baring time	Χ	Χ	-
8.1.2.9	RRC Connection Establishment / 0% access probability for MO calls, non-zero percent access probability for MO signalling	Х	Х	-
8.1.2.11	RRC connection establishment of emergency call	Χ	Х	-
8.1.2.12	RRC connection establishment of emergency call / Limited Service	X	Χ	-
8.1.2.13	RRC connection establishment / 0% access probability for MO calls, 0% access probability for MO signalling	X	X	-
8.1.2.14	RRC connection establishment / High speed flag	Х	Χ	-
	U 1 - U			

Test case	Description	FDD	TDD	T/F
8.1.2.15	RRC connection establishment / Extended and spare fields in SI	Х		-
8.1.3.1	RRC connection release/Success	Χ	Χ	-
8.1.3.4	RRC connection release/Redirection to another E-UTRAN frequency	Χ	Χ	-
8.1.3.5	RRC connection release/Success/With priority information	Χ	Χ	-
8.1.3.5a	RRC connection release / Success / With extended priority information	Χ	Х	-
8.1.3.6	RRC connection release/Redirection from E-UTRAN to UTRAN	X	X	Χ
8.1.3.6a	RRC connection release / Redirection from E-UTRAN to UTRAN / Pre-redirection info	Х	Х	Χ
8.1.3.7	RRC connection release / Redirection from UTRAN to E-UTRAN	X	X	X
8.1.3.8	RRC connection release / Redirection from E-UTRAN to GERAN	X	X	-
8.1.3.9	RRC connection release / Redirection from E-UTRAN to HRPD	X	X	_
8.1.3.10	RRC connection release / Redirection from E-UTRAN to 1xRTT	X	X	-
8.1.3.11	RRC connection release / Redirection to another E-UTRAN band	X	X	
8.1.3.11a	RRC connection release / Redirection to another E-UTRAN band / Between FDD and TDD	X	X	-
8.1.3.12	RRC connection release / Success / With priority information / Inter-band	X	X	-
8.1.3.12a	RRC connection release / Success / With priority information / Inter-band / Between FDD and TDD	Х	Х	-
8.1.3.12b	RRC connection release / Success / With priority information / Inter-band(Single frequency	Х	Х	-
	operation in source band)			
8.2.1.1	RRC connection reconfiguration/Radio bearer establishment for transition from RRC_IDLE	Χ	Χ	-
	to RRC_CONNECTED/Success/Default bearer/Early bearer establishment			
8.2.1.3	RRC connection reconfiguration/Radio bearer establishment/Success/Dedicated bearer	Χ	Χ	-
8.2.1.5	RRC connection reconfiguration / Radio bearer establishment for transition from RRC_IDLE	Х	Х	-
	to RRC CONNECTED / Success / Latency check			
8.2.1.6	RRC connection reconfiguration / Radio bearer establishment for transition from RRC_IDLE	Χ	Χ	-
	to RRC CONNECTED / Success / Latency check / SecurityModeCommand and			
	RRCConnectionReconfiguration transmitted in the same TTI			
8.2.1.7	RRC connection reconfiguration/Radio bearer establishment/Success/SRB2	Χ	Χ	-
8.2.1.8	RRC connection reconfiguration / Radio bearer establishment / Success / Dedicated bearer	Χ	Χ	-
	/ ROHC configured			
8.2.2.1	RRC connection reconfiguration/Radio resource reconfiguration/Success	Χ	Χ	-
8.2.2.2	RRC connection reconfiguration/SRB/DRB reconfiguration/Success	Χ	Χ	-
8.2.2.3.1	CA / RRC connection reconfiguration / SCell addition/ modification/release / Success /	Χ	Χ	-
	Intra-band contiguous CA			
8.2.2.3.2	CA / RRC connection reconfiguration / SCell addition/ modification/release / Success /	Χ	Χ	-
	Inter-band CA			l
8.2.2.3.3	CA / RRC connection reconfiguration / SCell addition/ modification/release / Success /	Χ	Χ	-
	Intra-band non-contiguous CA			l
8.2.2.4.1	CA / RRC connection reconfiguration / SCell SI change / Success / Intra-band Contiguous	Χ	Χ	-
	CA			
8.2.2.4.2	CA / RRC connection reconfiguration / SCell SI change / Success / Inter-band CA	Χ	Χ	-
8.2.2.4.3	CA / RRC connection reconfiguration / SCell SI change / Success / Intra-band non-	Χ	Χ	-
	contiguous CA			
8.2.2.5.1	CA / RRC connection reconfiguration / SCell addition without UL / Success / Intra-band	Χ	Χ	-
	contiguous CA			l
8.2.2.5.2	CA / RRC connection reconfiguration / SCell addition without UL / Success / Inter-band CA	Χ	Χ	-
8.2.2.5.3	CA / RRC connection reconfiguration / SCell addition without UL / Success / Intra-band	Χ	Χ	-
	non-contiguous CA			
8.2.2.6.1	RRC connection reconfiguration/ UE Assistance Information/power preference indication	Χ	Χ	-
	setup and release			l
8.2.2.6.2	RRC connection reconfiguration/ UE Assistance Information/power preference indication	Χ	Χ	-
	release on connection re-establishment			
8.2.2.6.3	RRC connection reconfiguration/ UE Assistance Information/T340 running	Χ	Χ	-
8.2.2.7.1	CA / RRC connection reconfiguration / sTAG addition/ modification/release / Success /	Χ	Χ	Х
	Intra-band Contiguous CA			l
8.2.2.7.2	CA / RRC connection reconfiguration / sTAG addition/ modification/release / Success /	Χ	Χ	-
]	Inter-band CA			
8.2.2.7.3	CA / RRC connection reconfiguration / sTAG addition/ modification/release / Success /		Х	-
	Intra-band non-contiguous CA			
8.2.2.8	RRC connection reconfiguration / SIB1 information / Success	Χ	Χ	-
8.2.3.1	RRC connection reconfiguration/Radio bearer release/Success	X	X	-
8.2.4.1	RRC connection reconfiguration/Handover/Success/Dedicated preamble	X	X	
8.2.4.2	RRC connection reconfiguration/Handover/Success/Dedicated preamble	X	X	
		X	X	
8.2.4.3	RRC connection reconfiguration/Handover/Success/Intra-cell/Security reconfiguration			-
8.2.4.4	RRC connection reconfiguration/Handover/Failure/Intra-cell/Security reconfiguration	Χ	Χ	-

Test case	Description	FDD	TDD	T/F
8.2.4.5	RRC connection reconfiguration/Handover/All parameters included	Х	Χ	-
8.2.4.6	RRC connection reconfiguration/Handover/Success/Inter-frequency	X	Χ	-
8.2.4.7	RRC connection reconfiguration/Handover/Failure/Re-establishment successful	Χ	Χ	-
8.2.4.8	RRC connection reconfiguration / Handover / Failure / Re-establishment failure	Х	Х	-
8.2.4.9	RRC connection reconfiguration/Handover/Inter-band blind handover/Success	Х	Χ	-
8.2.4.10	RRC connection reconfiguration / Handover / Between FDD and TDD	Х	Х	-
8.2.4.12	RRC connection reconfiguration / Handover / Setup and release of MIMO	X	Χ	_
8.2.4.13	RRC connection reconfiguration / Handover / Success (with measurement) / Inter-band	X	X	_
8.2.4.13a	RRC connection reconfiguration / Handover / Success (with measurement) / Inter-band /	X	X	
	between FDD and TDD			
8.2.4.14	RRC connection reconfiguration / Handover / Failure / Re-establishment successful / Interband	Х	Х	-
8.2.4.14a	RRC connection reconfiguration / Handover / Failure / Re-establishment successful / Interband / between FDD and TDD	Х	Х	-
8.2.4.15	RRC connection reconfiguration / Handover / Failure / Re-establishment failure / Inter-band	X	Χ	-
8.2.4.15a	RRC connection reconfiguration / Handover / Failure / Re-establishment failure / Inter-band / Between FDD and TDD	Х	Х	-
8.2.4.16.1	CA / RRC connection reconfiguration / Setup and Change of MIMO / Intra-band Contiguous CA	Х	Х	-
8.2.4.16.2	CA / RRC connection reconfiguration / Setup and Change of MIMO / Inter-band CA	Х	Х	-
8.2.4.16.3	CA / RRC connection reconfiguration / Setup and Change of MIMO / Intra-band non-contiguous CA	X	X	-
8.2.4.17.1	CA / RRC connection reconfiguration / Handover / Success / PCell Change and SCell addition / Intra-band contiguous CA	Х	Х	-
8.2.4.17.2	CA / RRC connection reconfiguration / Handover / Success / PCell Change and SCell addition / Inter-band CA	Х	Х	-
8.2.4.17.3	CA / RRC connection reconfiguration / Handover / Success / PCell Change and SCell addition / Intra-band non-contiguous CA	Х	Х	-
8.2.4.18.1	CA / RRC connection reconfiguration / Handover / Success / SCell release / Intra-band contiguous CA	Х	Х	-
8.2.4.18.2	CA / RRC connection reconfiguration / Handover / Success / SCell release / Inter-band CA	Х	Х	_
	-	X	X	_
8.2.4.18.3	CA / RRC connection reconfiguration / Handover / Success / SCell release / Intra-band non-contiguous CA	^	Α	-
8.2.4.19.1	CA / RRC connection reconfiguration / Handover / Success / PCell Change/ Scell no Change / Intra-band contiguous CA	Х	Х	-
8.2.4.19.2	CA / RRC connection reconfiguration / Handover / Success / PCell Change/ Scell no Change / Inter-band CA	Х	Х	-
8.2.4.19.3	CA / RRC connection reconfiguration / Handover / Success / PCell Change/ Scell no Change / Intraband non-contiguous CA	Х	Х	-
8.2.4.20.1	CA / RRC connection reconfiguration / Handover / Success / Scell Change / Intra-band Contiguous CA	X	Χ	-
8.2.4.20.2	CA / RRC connection reconfiguration / Handover / Success / Scell Change / Inter-band CA	Χ	Χ	-
8.2.4.20.3	CA / RRC connection reconfiguration / Handover / Success / SCell Change / Intra-band non-Contiguous CAChange / Intra-band non-contiguous CA	Х	X	-
8.2.4.21.1	CA / RRC connection reconfiguration / Handover / Success / SCell release / Intra-band Contiguous CA	Х	Х	-
8.2.4.21.2	CA / RRC connection reconfiguration / Handover / Success / SCell release / Inter-band CA	Χ	Y	-
8.2.4.21.3	CA / RRC connection reconfiguration / Handover / Success / SCell release / Inter-band CA	X	X	<del>-</del> -
	non-contiguous CA			-
8.2.4.22	RRC connection reconfiguration / Handover / MFBI / Target cell broadcasting information disregarded by the UE	Х	Χ	-
8.2.4.23.1	CA / RRC connection reconfiguration / Handover / Failure / Re-establishment successful / Intra-band Contiguous CA	Х	Χ	-
8.2.4.23.2	CA / RRC connection reconfiguration / Handover / Failure / Re-establishment successful / Inter-band CA	Х	Х	-
8.2.4.23.3	CA / RRC connection reconfiguration / Handover / Failure / Re-establishment successful / Intra-band non-Contiguous CA	Х	Х	-
8.2.4.27	RRC connection reconfiguration / Handover / Success / Intra-frequency in Enhanced Coverage	Х	Х	-
8.3.1.1	Measurement configuration control and reporting/Intra E-UTRAN measurements/Event A1	Х	Х	-
8.3.1.2	Measurement configuration control and reporting/Intra E-UTRAN measurements/Event A2	X	X	_
8.3.1.3	Measurement configuration control and reporting/Intra E-UTRAN measurements/Two	X	X	-
	simultaneous events A3 (intra and inter-frequency measurements)			
8.3.1.3a	Measurement configuration control and reporting / Intra E-UTRAN measurements / Two	Χ	Χ	-

Test case	Description	FDD	TDD	T/F
	simultaneous events A3 (intra and inter-frequency measurements) / RSRQ based measurements			
8.3.1.4	Measurement configuration control and reporting/Intra E-UTRAN measurements/Periodic reporting (intra and inter-frequency measurements)	Х	X	ı
8.3.1.5	Measurement configuration control and reporting/Intra E-UTRAN measurements/Two simultaneous event A3 (intra-frequency measurements)	Х	Χ	•
8.3.1.6	Measurement configuration control and reporting / Intra E-UTRAN measurements / Two simultaneous events A2 and A3 (inter-frequency measurements)	Х	Χ	-
8.3.1.7	Measurement configuration control and reporting/Intra E-UTRAN measurements/Blacklisting	Х	Х	-
8.3.1.8	Measurement configuration control and reporting/Intra E-UTRAN measurements/Handover/IE measurement configuration present	Х	Χ	-
8.3.1.9	Measurement configuration control and reporting/Intra E-UTRAN measurements/Intra- frequency handover/IE measurement configuration not present	Х	Х	-
8.3.1.9a	Measurement configuration control and reporting / Intra E-UTRAN measurements / Intra- frequency handover / IE measurement configuration not present / Single Frequency operation	Х	Х	1
8.3.1.10	Measurement configuration control and reporting/Intra E-UTRAN measurements/Inter- frequency handover/IE measurement configuration not present	Х	Х	ı
8.3.1.11	Measurement configuration control and reporting/Intra E-UTRAN measurements/Continuation of the measurements after RRC connection re-establishment	Х	Χ	
8.3.1.11a	Measurement configuration control and reporting / Intra Frequency measurements / Continuation of the measurements after RRC connection re-establishment / Single Frequency operation	Х	Х	-
8.3.1.12	Measurement configuration control and reporting / Intra E-UTRAN measurements / Two simultaneous events A3 (Inter-band measurements)	Х	Х	-
8.3.1.12a	Measurement configuration control and reporting / Intra E-UTRAN measurements / Two simultaneous events A3 (inter-band measurements) / Between FDD and TDD	Х	Х	-
8.3.1.13	Measurement configuration control and reporting / Intra E-UTRAN measurements / Periodic reporting (intra-frequency and inter-band measurements)	Х	Χ	-
8.3.1.13a	Measurement configuration control and reporting / Intra E-UTRAN measurements / Periodic reporting (intra-frequency and inter-band measurements) / Between FDD and TDD	Х	Х	-
8.3.1.14	Measurement configuration control and reporting / Intra E-UTRAN measurements / Two simultaneous events A2 and A3 (Inter-band measurements)	Х	Х	-
8.3.1.14a	Measurement configuration control and reporting / Intra E-UTRAN measurements / Two simultaneous events A2 and A3 (inter-band measurements) / Between FDD and TDD	Х	Х	-
8.3.1.15	Measurement configuration control and reporting / Intra E-UTRAN measurements / Interband handover / IE measurement configuration not present	Х	Х	-
8.3.1.15a	Measurement configuration control and reporting / Intra E-UTRAN measurements / Interband handover / IE measurement configuration not present / Between FDD and TDD	Х	Х	-
8.3.1.16	Measurement configuration control and reporting / Intra E-UTRAN measurements / Continuation of the measurements after RRC connection re-establishment / Inter-band	Х	Х	-
8.3.1.16a	Measurement configuration control and reporting / Intra E-UTRAN measurements / Continuation of the measurements after RRC connection re-establishment / Inter-band / Between FDD and TDD	Х	Х	-
8.3.1.17.1	CA / Measurement configuration control and reporting / Intra E-UTRAN measurements / Event A6 / Intra-band contiguous CA	Х	Χ	-
8.3.1.17.2	CA / Measurement configuration control and reporting / Intra E-UTRAN measurements / Event A6 / Inter-band CA	Х	Х	-
8.3.1.17.3	CA / Measurement configuration control and reporting / Intra E-UTRAN measurements / Event A6 / Intra-band non-contiguous CA	Х	Х	-
8.3.1.18.1	CA / Measurement configuration control and reporting / Intra E-UTRAN measurements / Additional measurement reporting / Intra-band contiguous CA	Х	Х	-
8.3.1.18.2	CA / Measurement configuration control and reporting / Intra E-UTRAN measurements / Additional measurement reporting / Inter-band CA	Х	Х	-
8.3.1.18.3	CA / Measurement configuration control and reporting / Intra E-UTRAN measurements / Additional measurement reporting / Intra-band non-contiguous CA	Х	Х	-
8.3.1.19	elCIC / Measurement configuration control and reporting / CSI change	Х	Χ	-
8.3.1.21	elCiC / Measurement configuration control and reporting/Event A3 Handover / Neighbour RSRP measurement configuration change	X	X	-
8.3.1.22.1	CA / Measurement configuration control and reporting / Intra E-UTRAN measurements / Event A1 / Event A2 / Intra-band Contiguous CA	Х	Х	-
8.3.1.22.2	CA / Measurement configuration control and reporting / Intra E-UTRAN measurements / Event A1 / Event A2 / Inter-band CA	Х	Х	-
8.3.1.22.3	CA / Measurement configuration control and reporting / Intra E-UTRAN measurements /	Х	Χ	-

A5 (Inter-frequency measurements) / RSRQ based measurements 8.3.1.28   InciC / Measurement configuration control and reporting/Event A1 / RSRP and RSRQ	Test case	Description	FDD	TDD	T/F
A4 8.3.1.24 Measurement configuration control and reporting / Intra E-UTRAN measurements / Event X X - A5 8.3.1.25 Measurement configuration control and reporting / Intra E-UTRAN measurements / Event X X - A5 / RSRQ based measurements 8.3.1.26 Measurement configuration control and reporting / Intra E-UTRAN measurements / Event X X - A5 / RSRQ based measurements 8.3.1.27 Measurement configuration control and reporting / Intra E-UTRAN measurements / Event X X - A5 (Inter-frequency measurements) / RSRQ based measurements 8.3.1.29 eloCi / Measurement configuration control and reporting / Intra E-UTRAN measurements / Event X X - A5 (Inter-frequency measurements) / RSRQ based measurements 8.3.2.1 Measurement / Serving ABS 8.3.2.1 Measurement of GERAN cells 8.3.2.2 Measurement of GERAN cells 8.3.2.2 Measurement of GERAN cells 8.3.3.3 Measurement of GERAN cells 8.3.3.4 Measurement of GERAN cells 8.3.3.5 Measurement of GERAN cells 8.3.3.6 Measurement of GERAN cells 8.3.3.6 Measurement of GERAN cells 8.3.3.7 Measurement of GERAN cells 8.3.3.8 Measurement of GERAN cells 8.3.3.8 Measurement of GERAN cells 8.3.3.9 Measurement of GERAN cells 8.3.3.1 Measurement of GERAN cells 8.3.3.1 Measurement of GERAN cells 8.3.3.2 Measurement of GERAN cells 8.3.3.3 Measurement of GERAN cells 8.3.3.4 Measurement of GERAN cells 8.3.3.5 Measurement of GERAN cells 8.3.3.6 Measurement of GERAN cells 8.3.3.7 Measurement of GERAN cells 8.3.3.8 Measurement of GERAN cells 8.3.3.9 Measurement of GERAN cells 8.3.3.1 Measurement of GERAN cells 8.3.3.2 Measurement of GERAN cells 8.3.3.3 Measurement of GERAN cells 8.3.3.3 Measurement of GERAN cells 8.3.3.3 Measurement of GERAN cells 8.3.3.3 Measurement of GERAN cells 8.3.3.3 Measurement of GERAN cells 8.3.3.3 Measurement of GERAN cells 8.3.3.3 Measurement of GERAN cells 8.3.3.3 Measurement of GERAN cells 8.3.3.3 Measurement of GERAN cells 8.3.3.3 Measurement of GERAN cells 8.3.3.3 Measurement of GERAN cells 8.3.3.3 Measurement of GERAN cells 8.3.3.3 Measurement of GERAN cells 8.3.3.3 Measurement of GE		Event A1/Event A2 / Intra-band non-contiguous CA			
A5  Measurement configuration control and reporting/ Intra E-UTRAN measurements / Event X X - A5 / RSRO based measurements  8.3.1.26 Measurement configuration control and reporting / Intra E-UTRAN measurements / Event X X - A5 (Inter-frequency measurements)  8.3.1.27 Measurement configuration control and reporting / Intra E-UTRAN measurements / Event X X - A5 (Inter-frequency measurements) / RSRQ based measurements  8.3.1.28 eliCic / Measurement configuration control and reporting / Intra E-UTRAN measurements / Event B2 / X X - measurement / Serving ABS  8.3.2.1 Measurement of GERAN cells  8.3.2.2 Measurement of GERAN cells  8.3.2.2 Measurement of GERAN cells  8.3.2.3 Measurement of GERAN cells  8.3.2.3 Measurement of GERAN cells  8.3.2.3 Measurement of GERAN cells  8.3.2.4 Measurement of UTRAN cells  8.3.2.4 Measurement of UTRAN cells / RSRQ based measurements / Event B2 / X X X X Measurement of UTRAN cells / RSRQ based measurements / Event B2 / X X X X Measurement of UTRAN cells / RSRQ based measurements / Event B2 / X X X X Measurement of UTRAN cells / RSRQ based measurements / Periodic x X X X X X X Measurement of UTRAN cells / RSRQ based measurements / Periodic x X X X X X Measurement of UTRAN cells / RSRQ based measurements / Periodic x X X X X X X X X X Measurement of UTRAN cells / RSRQ based measurements / Periodic x X X X X X X X X X X X X X X X X X X	8.3.1.23	1.	Х	Х	-
8.3.1.25 Measurement configuration control and reporting / Intra E-UTRAN measurements / Event X X X	8.3.1.24	· · ·	Х	Х	-
8.3.1.26 Measurement configuration control and reporting / Intra E-UTRAN measurements / Event X X X - A (Inter-frequency measurements) 8.3.1.27 Measurement configuration control and reporting / Intra E-UTRAN measurements / Event X X X - A (Inter-frequency measurements) / RSRO based measurements / Event B2 / X X X - A (Inter-frequency measurements) / RSRO based measurements / Event B2 / X X X - A (Inter-frequency measurements) / RSRO based measurements / Event B2 / X X X - A (Inter-frequency measurements) / RSRO based measurements / Event B2 / X X X - A (Inter-frequency measurement) / RSRO based measurements / Event B2 / X X X - A (Inter-frequency meanurement of GERAN cells	8.3.1.25	Measurement configuration control and reporting / Intra E-UTRAN measurements / Event	Х	Х	-
8.3.1.27   Measurement configuration control and reporting / Intra E-UTRAN measurements / Event   X   X   S.	8.3.1.26	Measurement configuration control and reporting / Intra E-UTRAN measurements / Event	Х	Х	-
8.3.1.28 elCIC / Measurement configuration control and reporting/Event A1 / RSRP and RSRQ X X - measurement / Serving ABS	8.3.1.27	Measurement configuration control and reporting / Intra E-UTRAN measurements / Event	Х	Х	-
Measurement of GERAN cells   Assurement of UTRAN cells	8.3.1.28	elCIC / Measurement configuration control and reporting/Event A1 / RSRP and RSRQ	Х	Χ	-
Resourcement configuration control and reporting / Inter-RAT measurements / Periodic reporting / Measurement of LTRAN cells	8.3.2.1	Measurement configuration control and reporting / Inter-RAT measurements / Event B2 /	Х	X	-
Bassurement configuration control and reporting/Inter-RAT measurements/Event B2 / Wassurement of UTRAN cells   RSRQ based measurements / Event B2 / Wassurement of UTRAN cells / RSRQ based measurements / Event B2 / Wassurement of UTRAN cells / RSRQ based measurements / Periodic reporting / Measurement of UTRAN cells / RSRQ based measurements / Periodic reporting / Measurement of UTRAN cells / RSRQ based measurements / Periodic reporting / Measurement of UTRAN cells / RSRQ based measurements / Periodic reporting / Measurement of UTRAN cells / RSRQ based measurements / Periodic reporting / Measurement of UTRAN cells / RSRQ based measurements / Periodic reporting / Measurement of UTRAN cells / RSRQ based reporting / Inter-RAT measurements / Periodic reporting / Measurement of rofiguration control and reporting / Inter-RAT measurements / Simultaneous A2 and two B2 / Measurement of and reporting / Inter-RAT measurements / Periodic reporting / Measurement of IRPD cells   RSQ   Measurement configuration control and reporting / Inter-RAT measurements / Periodic reporting / Measurement of IRPD cells   RSQ   Measurement of IRPD cells   RSQ   Measurement of IRPD cells   RSQ   Measurement of IRPD cells   RSQ   Measurement of IRPD cells   RSQ   Measurement of IRPD cells   RSQ   Measurement of IRPD cells   RSQ   Measurement of IRPD cells   RSQ   R	8.3.2.2	Measurement configuration control and reporting / Inter-RAT measurements / Periodic	X	Χ	-
8.3.2.3a   Measurement configuration control and reporting / Inter-RAT measurements / Event B2 / X	8.3.2.3	Measurement configuration control and reporting/Inter-RAT measurements/Event	X	Х	Х
8.3.2.4 Measurement configuration control and reporting / Inter-RAT measurements / Periodic reporting / Measurement of UTRAN cells 8.3.2.5 Measurement configuration control and reporting / Inter-RAT measurements / Periodic reporting / Measurement configuration control and reporting / Inter-RAT measurements / Periodic X X X X As and two B2 / Measurements of E-UTRAN, UTRAN and GERAN cells 8.3.2.6 Measurement configuration control and reporting / Inter-RAT measurements / Simultaneous X X X As and two B2 / Measurements of E-UTRAN, UTRAN and GERAN cells 8.3.2.7 Measurement configuration control and reporting / Inter-RAT measurements / Event B2 / B2/Measurement of HRPD cells 8.3.2.8 Measurement configuration control and reporting / Inter-RAT measurements / Periodic reporting / Measurement of HRPD cells 8.3.2.9 Measurement configuration control and reporting / Inter-RAT measurements / Periodic reporting / Measurement of HRPD cells 8.3.2.10 Measurement of HRPD cells 8.3.2.11 Measurement configuration control and reporting / Inter-RAT measurements / Periodic reporting / Measurement of HRPD cells 8.3.2.11 Measurement configuration control and reporting / Inter-RAT Measurements / Event B1 / X X X - reporting / Measurement of HRPD cells 8.3.3.1 Measurement configuration control and reporting / Inter-RAT Measurements / Event B1 / X X X - Results of A Measurement of UTRAN cells 8.3.3.2 Measurement configuration control and reporting / SON / ANR / CGI reporting of UTRAN X X - Results of A Measurement configuration control and reporting / SON / ANR / CGI reporting of UTRAN X X X - Results of A Measurement configuration control and reporting / SON / ANR / CGI reporting of HRPD cell X X X - Results of A Measurement configuration control and reporting / SON / ANR / CGI reporting of HRPD cell X X X - Results of A Measurement configuration control and reporting / SON / ANR / CGI reporting of HRPD cell X X X - Results of A Measurement configuration / Measurement / SON / ANR / CGI reporting of HRPD cell X X X - Results of A Measureme	8.3.2.3a	Measurement configuration control and reporting / Inter-RAT measurements / Event B2 /	Х	Χ	Х
Basurement configuration control and reporting / Inter-RAT measurements / Periodic reporting / Measurements of E-UTRAN, UTRAN and GERAN cells	8.3.2.4	Measurement configuration control and reporting / Inter-RAT measurements / Periodic	Х	Х	Х
8.3.2.6   Measurement configuration control and reporting / Inter-RAT measurements / Simultaneous   X   X   X   A2 and two B2 / Measurements of E-UTRAN, UTRAN and GERAN cells   S.3.2.7   Measurement configuration control and reporting/Inter-RAT measurements/Event   X   X   - B2/Measurement of HRPD cells   Resurement configuration control and reporting / Inter-RAT measurements / Periodic   X   X   - Reporting / Measurement of HRPD cells   Resurement of HRPD cells   Resurement of Inter-RAT measurements / Periodic   X   X   - Reporting / Measurement of HRPD cells   Resurement of Inter-RAT measurements / Periodic   X   X   - Resurement of Inter-RAT cells   Resurement of Inter-RAT cells   Resurement of Inter-RAT cells   Resurement of Inter-RAT measurements / Periodic   X   X   X   Resurement of Inter-RAT cells   Resurement of Inter-RAT dells   Resurement of Inter-RAT cells   Resurement of Inter-RAT cells   Inter-RAT Measurement of Inter-RAT cells   X   X   X   Resurement configuration control and reporting / Inter-RAT Measurement / Inter-RAT cell   X   X   X   Resurement configuration control and reporting / SON / ANR / CGI reporting of UTRAN   X   X   Cell   Resurement configuration control and reporting / SON / ANR / CGI reporting of GERAN   X   X   Cell   Resurement configuration control and reporting / SON / ANR / CGI reporting of RAT   X   X   Cell   Resurement configuration control and reporting / SON / ANR / CGI reporting of RAT   X   X   Cell   Resurement configuration control and reporting / SON / ANR / CGI reporting of RAT   X   X   Cell   Resurement configuration control and reporting / SON / ANR / CGI reporting of RAT   X   X   Cell   Resurement configuration control and reporting / SON / ANR / CGI reporting of RAT   X   X   Cell   Resurement configuration / Resurement reporting / SON / ANR / CGI reporting of RAT   Resurement configuration / Resurement reporting / SON / ANR / CGI reporting of RAT   Resurement reporting / SON / ANR / CGI reporting of RAT   Resurement reporting / SON / ANR / CGI reportin	8.3.2.5	Measurement configuration control and reporting / Inter-RAT measurements / Periodic	X	Χ	Х
8.3.2.7   Measurement configuration control and reporting/Inter-RAT measurements/Event B2/ Measurement of HRPD cells	8.3.2.6	Measurement configuration control and reporting / Inter-RAT measurements / Simultaneous	Х	X	Х
Bassurement configuration control and reporting / Inter-RAT measurements / Periodic reporting / Measurement of HRPD cells   X	8.3.2.7	Measurement configuration control and reporting/Inter-RAT measurements/Event	X	Х	-
Measurement configuration control and reporting / Inter-RAT measurements / Event B2 / X	8.3.2.8	Measurement configuration control and reporting / Inter-RAT measurements / Periodic	Х	Х	-
8.3.2.10 Measurement configuration control and reporting / Inter-RAT measurements / Periodic reporting / Measurement of 1xRTT cells 8.3.2.11 Measurement configuration control and reporting / Inter-RAT Measurements / Event B1 / Measurement configuration control and reporting/SON/ANR/CGI reporting of E-UTRAN cell X X - Measurement configuration control and reporting/SON/ANR/CGI reporting of UTRAN cell X X - Sa.3.2 Measurement configuration control and reporting / SON / ANR / CGI reporting of UTRAN X X cell Measurement configuration control and reporting / SON / ANR / CGI reporting of UTRAN X X - Cell Measurement configuration control and reporting / SON / ANR / CGI reporting of GERAN X X - Cell Measurement configuration control and reporting / SON / ANR / CGI reporting of HRPD cell X X X - Cell Measurement configuration control and reporting / SON / ANR / CGI reporting of HRPD cell X X X - Cell Inter-freq SI acquisition / CSG cell and non-CSG cell X X X - Sa.4.2 Inter-freq SI acquisition / Member hybrid cell X X X - Sa.4.2 Inter-freq SI acquisition / Member hybrid cell X X X - Sa.4.4 Inter-RaT SI acquisition / Member hybrid cell X X X X - Sa.4.5 Inter-frequency E-UTRAN FDD - FDD / CSG Proximity Indication X X X X X X X X X X X X X X X X X X X	8.3.2.9	Measurement configuration control and reporting / Inter-RAT measurements / Event B2 /	Х	Х	-
8.3.2.11 Measurement configuration control and reporting / Inter-RAT Measurements / Event B1 / X X X Measurement of UTRAN cells 8.3.3.1 Measurement configuration control and reporting/SON/ANR/CGI reporting of E-UTRAN cell X X cell 8.3.3.2 Measurement configuration control and reporting / SON / ANR / CGI reporting of UTRAN X cell 8.3.3.3 Measurement configuration control and reporting / SON / ANR / CGI reporting of GERAN X X cell 8.3.3.4 Measurement configuration control and reporting / SON / ANR / CGI reporting of HRPD cell X X X cell 8.3.4.1 Intra-frequencySI acquisition / CSG cell and non-CSG cell X X X 2 cell and ther-freq SI acquisition / Non-member hybrid cell X X X cell Inter-freq SI acquisition / Member hybrid cell X X X cell Inter-freq SI acquisition / Member hybrid cell X X X cell Inter-freq SI acquisition / RRC_CONNECTED / UMTS member CSG cell X X X X cell Inter-freq SI acquisition / RRC_CONNECTED / UMTS member CSG cell X X X X x x X x x x x x x x x x x x x	8.3.2.10	Measurement configuration control and reporting / Inter-RAT measurements / Periodic	Х	Х	-
8.3.3.1 Measurement configuration control and reporting/SON/ANR/CGI reporting of E-UTRAN cell X X Cell 8.3.3.2 Measurement configuration control and reporting / SON / ANR / CGI reporting of UTRAN Cell Reporting of UTRAN cell 8.3.3.3 Measurement configuration control and reporting / SON / ANR / CGI reporting of GERAN Cell 8.3.3.4 Measurement configuration control and reporting / SON / ANR / CGI reporting of HRPD cell X X Cell 8.3.3.4 Measurement configuration control and reporting / SON / ANR / CGI reporting of HRPD cell X X X Cell 8.3.4.1 Intra-frequencySI acquisition / CSG cell and non-CSG cell X X X Cell 8.3.4.2 Inter-freq SI acquisition / Non-member hybrid cell X X X Cell 8.3.4.3 Inter-freq SI acquisition / Member hybrid cell X X X X Cell 8.3.4.4 Inter-RAT SI acquisition / RRC_CONNECTED / UMTS member CSG cell X X X X X X X X X X X X X X X X X X	8.3.2.11	Measurement configuration control and reporting / Inter-RAT Measurements / Event B1 /	X	Х	Х
8.3.3.2 Measurement configuration control and reporting / SON / ANR / CGI reporting of UTRAN cell 8.3.3.3 Measurement configuration control and reporting / SON / ANR / CGI reporting of GERAN cell 8.3.3.4 Measurement configuration control and reporting / SON / ANR / CGI reporting of HRPD cell X X X - Sa.4.1 Intra-frequencySI acquisition / CSG cell and non-CSG cell X X X - Sa.4.2 Inter-freq SI acquisition / Non-member hybrid cell X X X - Sa.4.2 Inter-freq SI acquisition / Member hybrid cell X X X - Sa.4.4 Inter-RAT SI acquisition / Member hybrid cell X X X X - Sa.4.5 Inter-freq SI acquisition / RRC_CONNECTED / UMTS member CSG cell X X X X X X Sa.4.5 Inter-freq SI acquisition / RRC_CONNECTED / UMTS member CSG cell X X X X X Sa.4.5 Inter-Frequency E-UTRAN FDD - FDD / CSG Proximity Indication X X X X X Sa.4.1 Inter-RAT handover / From E-UTRA to UTRA PS / Data X X X X X Sa.4.1 Inter-RAT handover / From E-UTRA to UTRA HSPA / Data X X X X X Sa.4.1 Inter-RAT handover / From E-UTRA to UTRA HSPA / Data X X X X X Sa.4.2 Inter-RAT handover / From UTRA PS to E-UTRA / Data X X X X X X X Sa.4.2 Inter-RAT handover / From UTRA HSPA to E-UTRA / Data X X X X X X X X X X X X X X X X X X	0331		Y	Y	_
8.3.3.3 Measurement configuration control and reporting / SON / ANR / CGI reporting of GERAN cell  8.3.3.4 Measurement configuration control and reporting / SON / ANR / CGI reporting of HRPD cell X X X - 8.3.4.1 Intra-frequencySI acquisition / CSG cell and non-CSG cell X X X - 8.3.4.2 Inter-freq SI acquisition / Non-member hybrid cell X X X - 8.3.4.3 Inter-freq SI acquisition / Member hybrid cell X X X - 8.3.4.4 Inter-Freq SI acquisition / RRC_CONNECTED / UMTS member CSG cell X X X X S.3.4.5 Inter-frequency E-UTRAN FDD - FDD / CSG Proximity Indication X		Measurement configuration control and reporting / SON / ANR / CGI reporting of UTRAN		^	
8.3.3.4 Measurement configuration control and reporting / SON / ANR / CGI reporting of HRPD cell X X - 8.3.4.1 Intra-frequencySI acquisition / CSG cell and non-CSG cell X X X - 8.3.4.2 Inter-freq SI acquisition / Non-member hybrid cell X X X - 8.3.4.3 Inter-freq SI acquisition / Member hybrid cell X X X - 8.3.4.3 Inter-RAT SI acquisition / RRC_CONNECTED / UMTS member CSG cell X X X X 8.3.4.5 Inter-RAT SI acquisition / RRC_CONNECTED / UMTS member CSG cell X X X X X 8.3.4.5 Inter-RAT handover / From E-UTRA to UTRA PS / Data X X X X X X 8.4.1.2 Inter-RAT handover / From E-UTRA to UTRA HSPA / Data X X X X X X X X X X X X X X X X X X	8.3.3.3	Measurement configuration control and reporting / SON / ANR / CGI reporting of GERAN	Х	Х	-
8.3.4.1 Intra-frequencySI acquisition / CSG cell and non-CSG cell X X X - 8.3.4.2 Inter-freq SI acquisition / Non-member hybrid cell X X X - 8.3.4.3 Inter-freq SI acquisition / Member hybrid cell X X X - 8.3.4.4 Inter-freq SI acquisition / Member hybrid cell X X X - 8.3.4.4 Inter-RAT SI acquisition / RRC_CONNECTED / UMTS member CSG cell X X X X SI.4.5 Inter-frequency E-UTRAN FDD - FDD / CSG Proximity Indication X 8.3.4.5 Inter-RAT handover / From E-UTRA to UTRA PS / Data X X X X SI.4.1.4 Inter-RAT handover / From E-UTRA to UTRA HSPA / Data X X X X SI.4.1.5 Inter-RAT handover / From E-UTRA to UTRA HSUPA/HSDPA / Data X X X X SI.4.2.2 Inter-RAT handover / From UTRA PS to E-UTRA / Data X X X X X SI.4.2.4 Inter-RAT handover / From UTRA HSPA to E-UTRA / Data X X X X X X SI.4.2.7.1 CA / RRC connection reconfiguration / Handover UTRAN to E-UTRAN/ Success / SCell X X X X X X X X X X X X X X X X X X	8334		X	Χ	_
8.3.4.2 Inter-freq SI acquisition / Non-member hybrid cell X X X - 8.3.4.3 Inter-freq SI acquisition / Member hybrid cell X X X - 8.3.4.4 Inter-RAT SI acquisition / RRC_CONNECTED / UMTS member CSG cell X X X X 8.3.4.5 Inter-frequency E-UTRAN FDD - FDD / CSG Proximity Indication X 8.4.1.2 Inter-RAT handover / From E-UTRA to UTRA PS / Data X X X X 8.4.1.4 Inter-RAT handover / From E-UTRA to UTRA HSPA / Data X X X X 8.4.1.5 Inter-RAT handover / from E-UTRA to UTRA HSPA / Data X X X X 8.4.2.2 Inter-RAT handover / From UTRA PS to E-UTRA / Data X X X X 8.4.2.2 Inter-RAT handover / From UTRA PS to E-UTRA / Data X X X X 8.4.2.7.1 CA / RRC connection reconfiguration / Handover UTRAN to E-UTRAN/ Success / SCell Addition / Intra-band Contiguous CA X X X X X X X X X X X X X X X X X X					
B.3.4.3   Inter-freq SI acquisition / Member hybrid cell					_
8.3.4.4 Inter-RAT SI acquisition / RRC_CONNECTED / UMTS member CSG cell X X X 8.3.4.5 Inter-frequency E-UTRAN FDD – FDD / CSG Proximity Indication X					-
8.3.4.5 Inter-frequency E-UTRAN FDD – FDD / CSG Proximity Indication X 8.4.1.2 Inter-RAT handover / From E-UTRA to UTRA PS / Data X X X X X 8.4.1.4 Inter-RAT handover / From E-UTRA to UTRA HSPA / Data X X X X X 8.4.1.5 Inter-RAT handover / from E-UTRA to UTRA HSUPA/HSDPA / Data X X X X 8.4.2.2 Inter-RAT handover / From UTRA PS to E-UTRA / Data X X X X 8.4.2.4 Inter-RAT handover / From UTRA HSPA to E-UTRA / Data X X X X X 8.4.2.7.1 CA / RRC connection reconfiguration / Handover UTRAN to E-UTRAN/ Success / SCell Addition / Intra-band Contiguous CA Addition / Inter-band CA Addition / Inter-band CA Addition / Intra-band non-contiguous CA Addition / Intra-band non-contiguous CA Inter-RAT cell change order / From E-UTRA data RRC_CONNECTED to GPRS / Without X X X Addition / Inter-RAT cell change order / From E-UTRA data to GPRS / With NACC X X X NACC Re-registration at 1xRTT and inter-RAT handover / CS fallback from E-UTRA RRC_IDLE X X X 1xRTT				Х	Х
8.4.1.2 Inter-RAT handover / From E-UTRA to UTRA PS / Data	8.3.4.5	Inter-frequency E-UTRAN FDD – FDD / CSG Proximity Indication	Χ	-	-
8.4.1.4 Inter-RAT handover / From E-UTRA to UTRA HSPA / Data	8.4.1.2	Inter-RAT handover / From E-UTRA to UTRA PS / Data	Х	Χ	Х
8.4.2.2Inter-RAT handover / From UTRA PS to E-UTRA / DataXX8.4.2.4Inter-RAT handover / From UTRA HSPA to E-UTRA / DataXXX8.4.2.7.1CA / RRC connection reconfiguration / Handover UTRAN to E-UTRAN/ Success / SCell addition / Intra-band Contiguous CAXXX8.4.2.7.2CA / RRC connection reconfiguration / Handover UTRAN to E-UTRAN/ Success / SCell addition / Inter-band CAXXX8.4.2.7.3CA / RRC connection reconfiguration / Handover UTRAN to E-UTRAN/ Success / SCell addition / Intra-band non-contiguous CAXXX8.4.3.2Inter-RAT cell change order / From E-UTRA data RRC_CONNECTED to GPRS / Without NACCXX-8.4.3.3Inter-RAT cell change order / From E-UTRA data to GPRS / With NACCXX-8.4.7.3Pre-registration at 1xRTT and inter-RAT handover / CS fallback from E-UTRA RRC_IDLEXX-	8.4.1.4	Inter-RAT handover / From E-UTRA to UTRA HSPA / Data	Х	Χ	X
8.4.2.2Inter-RAT handover / From UTRA PS to E-UTRA / DataXX8.4.2.4Inter-RAT handover / From UTRA HSPA to E-UTRA / DataXXX8.4.2.7.1CA / RRC connection reconfiguration / Handover UTRAN to E-UTRAN/ Success / SCell addition / Intra-band Contiguous CAXXX8.4.2.7.2CA / RRC connection reconfiguration / Handover UTRAN to E-UTRAN/ Success / SCell addition / Inter-band CAXXX8.4.2.7.3CA / RRC connection reconfiguration / Handover UTRAN to E-UTRAN/ Success / SCell addition / Intra-band non-contiguous CAXXX8.4.3.2Inter-RAT cell change order / From E-UTRA data RRC_CONNECTED to GPRS / Without NACCXX-8.4.3.3Inter-RAT cell change order / From E-UTRA data to GPRS / With NACCXX-8.4.7.3Pre-registration at 1xRTT and inter-RAT handover / CS fallback from E-UTRA RRC_IDLEXX-	8.4.1.5	Inter-RAT handover / from E-UTRA to UTRA HSUPA/HSDPA / Data	Х		Х
8.4.2.4       Inter-RAT handover / From UTRA HSPA to E-UTRA / Data       X       X       X         8.4.2.7.1       CA / RRC connection reconfiguration / Handover UTRAN to E-UTRAN/ Success / SCell addition / Intra-band Contiguous CA       X       X       X         8.4.2.7.2       CA / RRC connection reconfiguration / Handover UTRAN to E-UTRAN/ Success / SCell addition / Inter-band CA       X       X       X         8.4.2.7.3       CA / RRC connection reconfiguration / Handover UTRAN to E-UTRAN/ Success / SCell addition / Intra-band non-contiguous CA       X       X       X         8.4.3.2       Inter-RAT cell change order / From E-UTRA data RRC_CONNECTED to GPRS / Without NACC       X       X       -         8.4.3.3       Inter-RAT cell change order / From E-UTRA data to GPRS / With NACC       X       X       -         8.4.7.3       Pre-registration at 1xRTT and inter-RAT handover / CS fallback from E-UTRA RRC_IDLE       X       X       -         to 1xRTT			Х		Х
8.4.2.7.1   CA / RRC connection reconfiguration / Handover UTRAN to E-UTRAN/ Success / SCell   X   X   X   addition / Intra-band Contiguous CA     8.4.2.7.2   CA / RRC connection reconfiguration / Handover UTRAN to E-UTRAN/ Success / SCell   X   X   X   Addition / Inter-band CA     8.4.2.7.3   CA / RRC connection reconfiguration / Handover UTRAN to E-UTRAN/ Success / SCell   X   X   X   X   Addition / Intra-band non-contiguous CA     8.4.3.2   Inter-RAT cell change order / From E-UTRA data RRC_CONNECTED to GPRS / Without   X   X   A   X   X   X   X   X   X   X			Х		
addition / Inter-band CA  8.4.2.7.3	8.4.2.7.1		Χ	Х	Х
8.4.2.7.3 CA / RRC connection reconfiguration / Handover UTRAN to E-UTRAN/ Success / SCell X X Addition / Intra-band non-contiguous CA  8.4.3.2 Inter-RAT cell change order / From E-UTRA data RRC_CONNECTED to GPRS / Without X X - NACC  8.4.3.3 Inter-RAT cell change order / From E-UTRA data to GPRS / With NACC X X - 8.4.7.3 Pre-registration at 1xRTT and inter-RAT handover / CS fallback from E-UTRA RRC_IDLE X X - to 1xRTT	8.4.2.7.2	addition / Inter-band CA			
8.4.3.2 Inter-RAT cell change order / From E-UTRA data RRC_CONNECTED to GPRS / Without X	8.4.2.7.3	CA / RRC connection reconfiguration / Handover UTRAN to E-UTRAN/ Success / SCell addition / Intra-band non-contiguous CA	Х	Х	Х
8.4.3.3 Inter-RAT cell change order / From E-UTRA data to GPRS / With NACC X X - 8.4.7.3 Pre-registration at 1xRTT and inter-RAT handover / CS fallback from E-UTRA RRC_IDLE X X - to 1xRTT	8.4.3.2	Inter-RAT cell change order / From E-UTRA data RRC_CONNECTED to GPRS / Without	Х	Х	-
8.4.7.3 Pre-registration at 1xRTT and inter-RAT handover / CS fallback from E-UTRA RRC_IDLE X X - to 1xRTT	8.4.3.3		Х	Χ	-
		Pre-registration at 1xRTT and inter-RAT handover / CS fallback from E-UTRA RRC_IDLE		Х	-
	8.4.7.4		Χ	Χ	-

Test case	Description	FDD	TDD	T/F
	service / From E-UTRA Data to 1xRTT			
8.4.7.5	Pre-registration at 1xRTT and inter-RAT handover / Enhanced CS fallback from E-UTRA RRC_IDLE to 1xRTT / MT call	Х		
8.4.7.6	Pre-registration at 1xRTT and inter-RAT handover / Enhanced CS fallback from E-UTRA	Х	Х	-
8.4.7.7	RRC_CONNECTED to 1xRTT / MO call Pre-registration at 1xRTT and inter-RAT handover / Enhanced CS fallback from E-UTRA	Х	Х	-
8.4.7.8	RRC_CONNECTED to e1XCSFB ECAM-based 1xRTT / MO call Pre-registration at 1xRTT and inter-RAT Handover / Enhanced CS fallback from E-UTRA	X	X	-
8.4.7.9	RRC_CONNECTED to 1xRTT / ECAM-based MT call  Pre-registration at 1xRTT and inter-RAT Handover / Enhanced CS fallback from E-UTRA	Х	Х	-
8.4.7.10	RRC_CONNECTED to 1xRTT / Extended Service Reject / MO call Pre-registration at 1xRTT and inter-RAT Handover / Enhanced CS fallback from E-UTRA	Х	X	
8.5.1.1	call failure – GCSNA with Reorder Order  Radio link failure/RRC connection re-establishment Success	X	X	
		X	X	-
8.5.1.2	Radio link failure/T301 expiry			-
8.5.1.3	Radio link failure/T311 expiry	X	X	-
8.5.1.4	Radio link failure / RRC connection re-establishment reject	X	X	-
8.5.1.5	Radio link failure/Radio link recovery while T310 is running	Χ	Χ	-
8.5.1.6	Radio link failure / T311 expiry / Dedicated RLF timer	X	Χ	-
8.5.1.7.1	CA / No Radio link failure on Scell/ RRC Connection Continues on PCell / Intra-band Contiguous CA	Х	Χ	-
8.5.1.7.2	CA / No Radio link failure on Scell/ RRC Connection Continues on PCell / Inter-band CA	Χ	Χ	-
8.5.1.7.3	CA / No Radio link failure on Scell/ RRC Connection Continues on PCell / Intra-band non-contiguous CA	Х	Х	-
8.5.2.1	Redirection to E-UTRAN / From UTRAN upon reception of RRC CONNECTION REJECT	Х	Х	Х
8.5.4.1	UE capability transfer/Success	X	X	
8.5.4.2	Network-requested CA Band Combination Capability Signalling / Number of UE supported	X	X	-
8.5.4.3	CA band combinations less than or equal to 128  Network-requested CA Band Combination Capability Signalling / Number of UE supported	Х	Х	-
	CA band combinations exceeds 128			
8.5.4.4	UE Capability Transfer/ Success/ UE Cat 0/ UE Paging Info	Χ		-
8.6.1.1	Immediate MDT / Reporting / Location information	Χ	Χ	-
8.6.1.2	Immediate MDT / Reporting / Location information / Request from eNB / Event A2	Χ	X	-
8.6.1.3	Immediate MDT / Measurement / Latency metrics for UL PDCP Packet Delay per QCI	Χ	Χ	-
8.6.2.1	Logged MDT / Intra-frequency measurement, logging and reporting	Χ	Χ	-
8.6.2.2	Logged MDT / Inter-frequency measurement, logging and reporting	Х	Χ	-
8.6.2.3	Logged MDT / Logging and reporting / Limiting area scope	Χ	Χ	-
8.6.2.3a	Logged MDT / Logging and reporting / Limiting area scope / TAC list with PLMN identity	Х	Х	
8.6.2.4	Logged MDT / Logging and reporting / Indication of logged measurements at E-UTRA handover	Х	Х	-
8.6.2.5	Logged MDT / Logging and reporting / Indication of logged measurements at E-UTRA re- establishment	Х	Х	-
8.6.2.6	Logged MDT / Release of logged MDT measurement configuration / Expire of duration timer	Х	Х	-
8.6.2.7	Logged MDT / Release of logged MDT measurement configuration / Reception of new logged measurement configuration, Detach or UE power off	Х	Х	-
8.6.2.8	Logged MDT / Maintaining logged measurement configuration / UE state transitions and mobility	Х	Х	-
8.6.2.9	Logged MDT / Location information	Х	Χ	_
8.6.2.10	Logged MDT / Logging and reporting / Reporting at RRC connection establishment / PLMN list	X	X	-
8.6.2.11	Logged MDT / Logging and reporting / Reporting at intra LTE handover / PLMN list	Y	Y	
8.6.2.12	Logged MDT / Logging and reporting / Reporting at RRC connection re-establishment /	X	X	-
0.004	PLMN list	. V		
8.6.3.1	Logged MDT / UTRAN Inter-RAT measurement, logging and reporting	X		X
8.6.3.4	Logged MDT / Logging and reporting / Reporting at UTRAN Inter-RAT handover / PLMN list	X		Χ
8.6.4.1	Radio Link Failure logging / Reporting of Intra-frequency measurements	X	X	-
8.6.4.2	Radio Link Failure logging / Reporting of Inter-frequency measurements	X	X	-
8.6.4.3	Radio Link Failure logging / Reporting at RRC connection establishment and reestablishment	Х	Х	-

Test case	Description	FDD	TDD	T/F
8.6.4.4	Radio Link Failure logging / Reporting at E-UTRA handover	X	X	-
8.6.4.5	Radio Link Failure logging / Reporting of ECGI of the PCell	Х	Х	-
8.6.4.7	Radio Link Failure logging / Location information	Х	Х	-
8.6.4.8	Radio Link Failure logging / Logging and reporting / Reporting at RRC connection	Χ	Х	-
8.6.4.9	establishment / PLMN list Radio Link Failure logging / Logging and reporting / Reporting at intra LTE handover /	Х	Х	-
8.6.4.10	PLMN list Radio Link Failure logging / Logging and reporting / Reporting at RRC connection re-	Х	Х	-
8.6.4.11	establishment / PLMN list  Radio Link Failure logging / Logging and reporting / Dropped QCI	X	X	-
8.6.5.1	Radio Link Failure logging / Logging and reporting / Dropped QCI  Radio Link Failure logging / Reporting at UTRAN Inter-RAT handover	X	X	X
8.6.5.1a	Radio Link Failure logging / Reporting at UTRAN Inter-RAT handover / PLMN list	X	^	X
8.6.5.4	Radio Link Failure logging / Reporting at OTRAN Intel-RAT Handover / FEMIN list	X	Х	X
8.6.6.1	Handover Failure logging / Reporting of Intra-frequency measurements	X	X	
8.6.6.2	Handover Failure logging / Reporting of Intra-frequency measurements	X	X	-
8.6.6.4			X	
8.6.6.5	Handover Failure logging / Location information Handover Failure logging / Logging and reporting / Reporting at RRC connection	X	X	-
	establishment / PLMN list			
8.6.6.6	Handover Failure logging / Logging and reporting / Reporting at intra LTE handover / PLMN list	Х	Х	-
8.6.6.7	Handover Failure logging / Logging and reporting / Reporting at RRC connection reestablishment / PLMN list	Х	Х	-
8.6.7.1	Handover Failure logging / Reporting of UTRAN Inter-RAT measurements	X	X	Χ
8.6.7.2	Handover Failure logging / Reporting of GERAN Inter-RAT measurements	Χ	Χ	-
8.6.7.3	Handover Failure logging / Reporting of CDMA2000 Inter-RAT measurements	Χ		-
8.6.7.4	Handover Failure logging / Reporting at UTRAN Inter-RAT handover / PLMN list	Χ	Χ	
8.6.8.1	Connection Establishment Failure logging / Logging and reporting / T300 expiry	Χ	Χ	-
8.6.8.2	Connection Establishment Failure logging / Logging and reporting / Reporting at intra-LTE handover	Х	Х	-
8.6.8.3	Connection Establishment Failure logging / Logging and reporting / Reporting at RRC connection re-establishment	Х	Х	-
8.6.8.4	Connection Establishment Failure logging / Logging and reporting / Location Information	Χ	Х	-
8.6.8.5	Connection Establishment Failure logging / Logging and reporting / Reporting of Intra- frequency measurements	X	X	-
8.6.8.6	Connection Establishment Failure logging / Logging and reporting / Reporting of Inter- frequency measurements	Х	Х	-
8.6.9.1	Connection Establishment Failure logging / Logging and reporting / Reporting at UTRAN Inter-RAT handover	Х	Х	Х
8.6.9.2	Connection Establishment Failure logging / Logging and reporting / Reporting of UTRAN Inter-RAT measurements	Х	X	Х
8.6.9.3	Connection Establishment Failure logging / Logging and reporting / Reporting of GERAN Inter-RAT measurements	Х	X	-
8.6.10.1	Inter-RAT Immediate MDT / Reporting / Location information / Event B2	Χ	Χ	Х
8.6.11.1	RACH Optimisation	X	X	-
8.7.1	Inter-RAT / ANR measurement, logging and reporting / E-UTRAN cell	X	-,	
9.1.2.1	Authentication accepted	X	Χ	-
9.1.2.3	Authentication not accepted by the network, GUTI used, authentication reject and reauthentication	X	X	-
9.1.2.4	Authentication not accepted by the UE/MAC code failure	Χ	X	_
9.1.2.5	Authentication not accepted by the UE/SQN failure	X	X	-
9.1.2.6	Abnormal cases/Network failing the authentication check	X	X	_
9.1.2.7	Authentication not accepted by the UE/ non-EPS authentication unacceptable	X	X	-
9.1.3.1	NAS security mode command accepted by the UE	X	X	-
9.1.3.1	NAS security mode command not accepted by the UE	X	X	-
9.1.3.3	No emergency bearer service / NAS security mode command with EIA0 not accepted by	X	X	-
9.1.4.2	the UE Identification procedure/IMEI requested	Х	X	-
9.1.5.1	EMM information procedure	Х	Χ	-
9.2.1.1.1	Attach Procedure/Success/Valid GUTI	X	X	-
9.2.1.1.1a	Attach/Success/Last visited TAI, TAI list and equivalent PLMN list handling	X	X	-
9.2.1.1.1b	Attach Procedure / Success / Last visited TAI, TAI list and equivalent PLMN list handling / Single Frequency operation	X	X	-
9.2.1.1.2	Attach Procedure/Success/With IMSI/GUTI reallocation	Х	Х	_
9.2.1.1.2 9.2.1.1.2a	AttachWithIMSI configured / Selected PLMN is neither the registered PLMN nor in the list of	X	X	_
3.2.1.1.2d	equivalent PLMNs / Success	^	^	

Test case	Description	FDD	TDD	T/F
9.2.1.1.7	Attach/Success/List of equivalent PLMNs in the ATTACH ACCEPT message	X	X	-
9.2.1.1.7a	Attach Procedure / Success / List of equivalent PLMNs in the ATTACH ACCEPT message /	Χ	Χ	-
9.2.1.1.7b	Single Frequency operation Attach / Success / native GUMMEI	Х	Χ	-
	Attach / Success / PSM	X	X	-
9.2.1.1.76	Attach/Rejected/IMSI invalid	X	X	-
	Attach/Rejected/Illegal ME	X	X	-
	Attach / Rejected / EPS services and non-EPS services not allowed	X	X	X
	Attach / Rejected / EPS services not allowed	X	X	X
	Attach/Rejected/PLMN not allowed	X	X	-
	Attach / Rejected / PLMN not allowed / Single Frequency operation	X	X	-
	Attach/Rejected/Tracking area not allowed	X	X	-
	Attach/Rejected/Roaming not allowed in this tracking area	X	X	-
	Attach / Rejected / Roaming not allowed in this tracking area / Single Frequency operation	X	Χ	-
	Attach/Rejected/EPS services not allowed in this PLMN	X	X	-
	Attach / Rejected / EPS services not allowed in this PLMN / Single Frequency operation	X	X	
	Attach/Rejected/No suitable cells in tracking area	Х	Х	-
	Attach / Rejected / Not authorized for this CSG	Х	Χ	-
	Attach/Abnormal case/Failure due to non integrity protection	Х	Х	-
9.2.1.1.20	Attach/Abnormal case/Access barred because of access class barring or NAS signalling	Х	Х	-
	connection establishment rejected by the network			
9.2.1.1.21	Attach/Abnormal case/Success after several attempts due to no network response	Х	Χ	-
9.2.1.1.22	Attach/Abnormal case/Unsuccessful attach after 5 attempts	Χ	Χ	•
9.2.1.1.23	Attach/Abnormal case/Repeated rejects for network failures	Χ	Χ	-
	Attach/Abnormal case/Change of cell into a new tracking area	Χ	Χ	-
9.2.1.1.25	Attach/Abnormal case/Mobile originated detach required	Χ	Χ	ı
	Attach/Abnormal case/Detach procedure collision	Χ	Χ	-
	Attach / Abnormal case / Network reject with Extended Wait Timer	Х	Χ	-
	Attach Procedure / EAB broadcast handling / ExtendedAccessBarring configured in the UE	Χ	Χ	-
9.2.1.1.28	Attach / Success / IMS	Χ	Χ	-
	Attach / Success / IMS / Second PDN	Χ	Χ	-
	Attach / Rejected / IMEI not accepted	Χ	Χ	-
9.2.1.1.30	Attach / Abnormal case / ESM failure	X	X	-
9.2.1.2.1	Combined attach/Success/EPS and non-EPS services	X	X	-
9.2.1.2.1b	Combined attach / Success / SMS only	X	X	X
9.2.1.2.1c	Combined attach procedure / Success / CS Fallback not preferred	X	X	X
9.2.1.2.1d	Combined attach procedure / Success / EPS and CS Fallback not preferred / data centric UE	Х	Χ	Χ
9.2.1.2.2	Combined attach / Success / EPS services only / IMSI unknown in HSS	Х	Х	-
9.2.1.2.3	Combined attach / Success / EPS services only / MSC temporarily not reachable	Х	Х	-
9.2.1.2.4	Combined attach/Success/EPS services only/CS domain not available	Χ	Χ	-
9.2.1.2.4a	Successful combined attach procedure / EPS service only / congestion	Χ	Χ	-
9.2.1.2.5	Combined attach / Rejected / IMSI invalid	Х	Х	Х
9.2.1.2.6	Combined attach / Rejected / Illegal ME	Χ	Χ	Χ
9.2.1.2.7	Combined attach / Rejected / EPS services and non-EPS services not allowed	Χ	Χ	Χ
9.2.1.2.8	Combined attach / Rejected / EPS services not allowed	Χ	Χ	Χ
9.2.1.2.9	Combined attach / Rejected / PLMN not allowed	Х	Χ	Χ
9.2.1.2.10	Combined attach / Rejected / Tracking area not allowed	Х	Χ	-
9.2.1.2.11	Combined attach / Rejected / Roaming not allowed in this tracking area	Χ	Χ	Χ
9.2.1.2.12	Combined attach / Rejected / EPS services not allowed in this PLMN	Χ	Χ	-
9.2.1.2.13	Combined attach / Rejected / No suitable cells in tracking area	Χ	Χ	Χ
9.2.1.2.14	Combined attach / Rejected / Not authorized for this CSG	Χ	Χ	-
9.2.1.2.15	Combined attach / Abnormal case / Handling of the EPS attach attempt counter	Χ	Χ	Χ
9.2.2.1.1	UE initiated detach/UE switched off	X	X	-
9.2.2.1.2	UE initiated detach/USIM removed from the UE	X	X	-
9.2.2.1.3	UE initiated detach/EPS capability of the UE is disabled	X	X	Χ
9.2.2.1.4	UE initiated detach / detach for non-EPS services	X	X	-
9.2.2.1.6	UE initiated detach/Abnormal case/Local detach after 5 attempts due to no network response	Х	Х	-
9.2.2.1.7	UE initiated detach/Abnormal case/Detach procedure collision	Χ	Х	-
9.2.2.1.8	UE initiated detach/Abnormal case/Detach and EMM common procedure collision	Х	Χ	-
9.2.2.1.9	UE initiated detach/Abnormal case/Change of cell into a new tracking area	Х	Χ	-
9.2.2.1.10	UE initiated detach / Mapped security context	Χ	Χ	Χ

Test case	Description	FDD	TDD	T/F
	NW initiated detach/Re-attach required	Х	Х	-
	NW initiated detach/IMSI detach	Х	Χ	-
	NW initiated detach/Abnormal case/EMM cause not included	Х	Х	-
	Normal tracking area update/Accepted	Χ	Χ	-
	Normal tracking area update / Accepted / PSM	Х	X	-
9.2.3.1.4	Normal tracking area update/List of equivalent PLMNs in the TRACKING AREA UPDATE ACCEPT message	Х	Х	-
	Periodic tracking area update/Accepted	Х	Х	-
	Periodic tracking area update / Accepted / Per-device timer	Х	Χ	-
	Periodic tracking area update / Accepted / PSM / T3312 Extended Value	X	X	-
	Normal tracking area update / UE with ISR active moves to E-UTRAN	X	X	Χ
	UE receives an indication that the RRC connection was released with cause "load balancing TAU required"	Х	Х	-
	Normal tracking area update / low priority override	Χ	Χ	-
	Normal tracking area update / EAB active	Х	X	-
	Normal tracking area update / Correct handling of CSG list	X	X	-
	Normal tracking area update/NAS signalling connection recovery	Х	X	-
	Normal tracking area update / Rejected / IMSI invalid	X	X	X
	Normal tracking area update / Rejected / Illegal ME	X	X	X
	Normal tracking area update / Rejected / EPS service not allowed	X	X	Χ
	Normal tracking area update/Rejected/UE identity cannot be derived by the network	X	X	-
	Normal tracking area update/Rejected/UE implicitly detached	X	X	- V
	Normal tracking area update / Rejected / PLMN not allowed	X	X	X
	Normal tracking area update / Rejected / PLMN not allowed / Single Frequency operation	X	X	-
	Normal tracking area update/Rejected/Tracking area not allowed  Normal tracking area update / Rejected / Roaming not allowed in this tracking area	X	X	X
	Normal tracking area update / Rejected / Roaming not allowed in this tracking area  Normal tracking area update / Rejected / EPS services not allowed in this PLMN	X	X	X
	Normal tracking area update / Rejected / EPS services not allowed in this PLMN / Single	X	X	X
	Frequency operation			
	Normal tracking area update/Rejected/No suitable cells in tracking area	Χ	Χ	-
	Normal tracking area update / Rejected / Not authorized for this CSG	Х	X	-
	Normal tracking area update / Rejected / Congestion	Х	Х	-
	Normal tracking area update / Abnormal case / access barred due to access class control or NAS signalling connection establishment rejected by the network	Х	Х	-
	Normal tracking area update/Abnormal case/Success after several attempts due to no network response/TA belongs to TAI list and status is UPDATED	Х	Х	-
9.2.3.1.25	Normal tracking area update/Abnormal case/Failure after 5 attempts due to no network response	Х	Х	-
9.2.3.1.26	Normal tracking area update/Abnormal case/TRACKING AREA UPDATE REJECT	Х	Х	-
	Normal tracking area update/Abnormal case/Change of cell into a new tracking area	Х	Х	-
9.2.3.1.28	Normal tracking area update/Abnormal case/Tracking area updating and detach procedure collision	Х	Х	-
9.2.3.2.1	Combined tracking area update/Successful	Х	Χ	-
9.2.3.2.1a	Combined tracking area update / Successful / Check of last visited TAI and handling of TAI list, LAI and TMSI	Х	Х	Х
	Combined tracking area update / Success / SMS only	Х	Χ	Χ
	Combined tracking area update / Success / CS Fallback not preferred	X	X	X
9.2.3.2.2	Combined tracking area update / Successful for EPS services only / IMSI unknown in HSS	X	X	-
9.2.3.2.3	Combined tracking area update / Successful for EPS services only / MSC temporarily not reachable	X	X	Х
9.2.3.2.4	Combined tracking area update / Successful for EPS services only / CS domain not available	Х	Х	-
9.2.3.2.4a	Combined tracking area update / Successful for EPS services only / congestion	Х	Χ	-
9.2.3.2.5	Combined tracking area update / Rejected / IMSI invalid	Х	Х	Х
9.2.3.2.6	Combined tracking area update / Rejected / Illegal ME	Х	Χ	Х
9.2.3.2.7	Combined tracking area update / Rejected / EPS services and non-EPS services not allowed	Х	Х	Х
9.2.3.2.8	Combined tracking area update / Rejected / EPS services not allowed	Х	Х	Х
9.2.3.2.9	Combined tracking area update / Rejected / UE identity cannot be derived by the network	Х	Х	Х
9.2.3.2.10	Combined tracking area update / Rejected / UE implicitly detached	Х	Χ	-
	Combined tracking area update / Rejected / PLMN not allowed	Х	X	Х
9.2.3.2.12	Combined tracking area update / Rejected / Tracking area not allowed	Х	Х	-
9.2.3.2.13	Combined tracking area update / Rejected / Roaming not allowed in this tracking area	Х	Χ	Χ
9.2.3.2.14	Combined tracking area update / Rejected / EPS services not allowed in this PLMN	X	Х	Χ

Test case	Description	FDD	TDD	T/F
	Combined tracking area update / Rejected / No suitable cells in tracking area	X	X	-
	Combined tracking area update / Rejected / Not authorized for this CSG	Х	Х	-
	Combined tracking area update / Abnormal case / handling of the EPS tracking area	Х	Х	-
	updating attempt counter			
9.2.3.3.1	First Iu mode to S1 mode inter-system change after attach	X	X	Χ
9.2.3.3.2	lu mode to S1 mode intersystem change / ISR is active / Expiry of T3312 in E-UTRAN or	Х	Х	Χ
	T3412 in UTRAN and further intersystem change			
9.2.3.3.3	Iu mode to S1 mode intersystem change / Periodic TAU and RAU / ISR activated, T34xx	Χ	Х	Χ
0.0.0.0.4	expired	V	V	
9.2.3.3.4 9.2.3.3.5	First S1 mode to lu mode inter-system change after attach	X	X	X
	Periodic routing area update Periodic location update	X	X	X
9.2.3.4.1	TAU/RAU procedure for inter-system cell reselection between A/Gb and S1 modes	X	X	
9.2.4.1.1	Attach and Normal tracking area update Procedure / Success / With and without Idle eDRX	X	X	-
3.2.7.1.1	parameters		^	
9.2.4.1.2	Attach & Normal tracking area update Procedure / Success / With and without Idle eDRX	Х	Х	-
	and PSM parameters			
9.3.1.1	Service request initiated by UE for user data	Х	Х	-
9.3.1.3	Service request / Mobile originating CS fallback	Х	Х	-
9.3.1.4	Service request / Rejected / IMSI invalid	Х	Х	Х
9.3.1.5	Service request / Rejected / Illegal ME	Х	Χ	Х
9.3.1.6	Service request / Rejected / EPS services not allowed	X	Χ	Х
9.3.1.7	Service request/Rejected/UE identity cannot be derived by the network	Χ	Χ	-
9.3.1.7a	Service request/Rejected/UE implicitly detached	Χ	Χ	-
9.3.1.12a	Extended service request / Rejected / CS domain temporarily not available	X	Χ	-
9.3.1.16	Service request/Abnormal case/Switch off	Х	Χ	-
9.3.1.17	Service request/Abnormal case/Procedure collision	Χ	Χ	-
9.3.1.18	Service request / Rejected / Not authorized for this CSG	Χ	Χ	-
9.3.2.1	Paging procedure	Х	Х	-
9.3.2.2	Paging for CS fallback/Idle mode	X	X	-
9.3.2.2a	Paging for CS fallback/Connected mode	X	X	-
9.4.1	Integrity protection/Correct functionality of EPS NAS integrity algorithm/SNOW3G	X	X	-
9.4.2	Integrity protection/Correct functionality of EPS NAS integrity algorithm/AES	X	X	-
9.4.3	Ciphering and deciphering/Correct functionality of EPS NAS encryption algorithm/SNOW3G	X	X	-
9.4.4	Ciphering and deciphering/Correct functionality of EPS NAS encryption algorithm/AES	X	X	-
9.4.5 9.4.6	Integrity protection / Correct functionality of EPS NAS integrity algorithm / ZUC	X	X	-
10.2.1	Ciphering and deciphering / Correct functionality of EPS NAS encryption algorithm / ZUC		X	
10.2.1	Dedicated EPS bearer context activation/Success  EPS bearer context modification/Success	X	X	-
10.4.1	EPS bearer context deactivation/Success	X	X	-
10.4.1	EPS bearer context deactivation / Re-establishment	X	X	
10.5.1	UE requested PDN connectivity procedure accepted by the network	X	X	
10.5.1a	UE requested PDN connectivity procedure accepted by the network  UE requested PDN connectivity accepted / Dual priority / T3396 override	X	X	
10.5.1b	UE requested PDN connectivity accepted / Dual priority / T3346 override	X	X	
10.5.3	UE requested PDN connectivity procedure not accepted	X	X	-
10.5.4	UE requested PDN connectivity not accepted / Network reject with Extended Wait Timer	X	X	-
10.6.1	UE requested PDN disconnect procedure accepted by the network	Χ	X	-
10.7.1	UE requested bearer resource allocation, accepted by the network/New EPS bearer context	Χ	Χ	-
10.7.2	UE requested bearer resource allocation accepted by the network/Existing EPS bearer	Х	Х	-
	context			
10.7.3	UE requested bearer resource allocation not accepted by the network	Χ	Χ	-
10.7.4	UE requested bearer resource allocation/Expiry of timer T3480	Χ	Χ	-
10.7.5	UE requested bearer resource allocation / BEARER RESOURCE ALLOCATION REJECT	Х	Χ	-
	message including cause #43 "unknown EPS bearer context"			
10.8.1	UE requested bearer resource modification accepted by the network/New EPS bearer	Χ	Х	-
10.00	context	.,		
10.8.2	UE requested bearer resource modification accepted by the network/Existing EPS bearer	X	Χ	-
40.00	context	\ <u>'</u>	V/	
10.8.3	UE requested bearer resource modification not accepted by the network	X	X	-
10.8.4	UE requested bearer resource modification / Cause #36 "regular deactivation"	X	X	-
	UE requested bearer resource modification / BEARER RESOURCE MODIFICATION	Χ	Χ	-
10.8.5	DE IECT message including cause #43 "unknown EDS hoorer contoxt"			
10.8.5	REJECT message including cause #43 "unknown EPS bearer context"  UE requested bearer resource modification / Collision of a UE requested bearer resource	Х	Х	_

Test case	Description	FDD	TDD	T/F
10.8.7	UE requested bearer resource modification / Expiry of timer T3481	Χ	Χ	-
10.8.8	UE requested bearer resource modification / Dual priority / low priority override	Χ	Χ	-
10.9.1	UE routing of uplinks packets	Χ	Χ	-
11.1.1	MT-SMS over SGs/Idle mode	Х	Х	-
11.1.2	MT-SMS over SGs/Active mode	X	Χ	-
11.1.3	MO-SMS over SGs/Idle mode	Χ	Χ	-
11.1.4	MO-SMS over SGs/Active mode	Χ	Χ	-
11.1.5	Multiple MO-SMS over SGs / Idle mode	Χ	Χ	-
11.1.6	Multiple MO-SMS over SGs / Active mode	Χ	Χ	-
11.2.1	Emergency bearer services / Normal cell / NORMAL-SERVICE / Local Emergency Numbers List sent in the Attach / PDN connect new emergency EPS bearer context / Service request / Emergency PDN disconnect	Х	Χ	-
11.2.2	Emergency bearer services / Normal cell / LIMITED-SERVICE / Attach / PDN connect / Service request / PDN disconnect / Detach / Temporary storage of EMM information	Х	Х	-
11.2.3	Emergency bearer services / CSG cell / LIMITED-SERVICE / Attach / Security mode control procedure without prior authentication / PDN connect / Service request / PDN disconnect / Detach upon UE switched off / Temporary storage of EMM information	Х	X	-
11.2.4	Emergency bearer services / Normal cell / NO-IMSI / Attach / No EPS security context / PDN connect / Service request / Timer T3412 expires	Х	Х	-
11.2.5	Emergency bearer services / Normal cell / NORMAL-SERVICE / Local Emergency Numbers List NOT sent in the Attach / PDN connect new emergency EPS bearer context / Authentication SQN code failure – MME aborts authentication continues using current security context / Service request / Emergency PDN disconnect	X	X	-
11.2.6	Handling of Local Emergency Numbers List provided during Attach and Normal tracking area update procedures	Х	Х	-
11.2.7	UE has PDN connection only for emergency bearer services / Normal tracking area update / Accepted / Local Emergency Numbers List is not sent by the network / Handling of the lists of forbidden tracking areas	Х	Х	-
11.2.8	Attach for emergency bearer services / Rejected / No suitable cells in tracking area / Emergency call using the CS domain / UTRA or GERAN	Х	Х	Х
11.2.10	LIMITED-SERVICE / EPS does not support IMS Emergency / Emergency call using the CS domain	Х	Х	Х
11.2.11	LIMITED-SERVICE / Inter-system mobility / E-UTRA to UTRA CS / SRVCC Emergency Call Handover to UTRAN	Х	Х	Х
11.2.12	LIMITED-SERVICE / Inter-system mobility / E-UTRA to GSM CS / SRVCC Emergency Call Handover to GERAN	Х	Х	-
12.2.1	Data transfer of E-UTRA radio bearer combinations 1, 3, 6 and 9	Χ	Χ	-
12.2.2	Data transfer of E-UTRA radio bearer combinations 2, 4, 7 and 10	Χ	Χ	-
12.2.3	Data transfer of E-UTRA radio bearer combinations 5, 6, 8, 11 and 12	Χ	Χ	-
12.2.4	Data transfer of E-UTRA radio bearer combination 13	Х	Х	-
12.3.1	Data transfer of E-UTRA radio bearer combinations 1, 3, 6 and 9 / MIMO	Χ	Х	-
12.3.2	Data transfer of E-UTRA radio bearer combinations 2, 4, 7 and 10 / MIMO	Χ	Χ	-
12.3.3	Data transfer of E-UTRA radio bearer combinations 5, 6, 8, 11 and 12 / MIMO	X	Χ	-
12.3.4	Data transfer of E-UTRA radio bearer combination 13 / MIMO	X	Χ	-
13.1.1	Activation and deactivation of additional data radio bearer in E-UTRA	X	Χ	-
13.1.2	Call setup from E-UTRAN RRC_IDLE / CS fallback to UTRAN with redirection / MO call	X	Χ	Х
13.1.2a	Call setup from E-UTRAN RRC_IDLE / CS fallback to UTRAN with redirection including System Information / MO call	Х	Х	Х
13.1.3	Call setup from E-UTRAN RRC_CONNECTED / CS fallback to UTRAN with redirection / MT call	Х	Х	Х
13.1.4	Call setup from E-UTRAN RRC_IDLE / CS fallback to UTRAN with handover / MT call	X	X	X
13.1.5	Call setup from E-UTRAN RRC_CONNECTED / CS fallback to UTRAN with handover / MO call	Х	Х	Х
13.1.7	Call setup from E-UTRA RRC_IDLE / CS fallback to GSM with redirection / MT call	Χ	Х	-
13.1.8	Call setup from E-UTRA RRC_CONNECTED / CS fallback to GSM with redirection / MO call	Х	Х	-
13.1.9	Call setup from E-UTRA RRC_IDLE / CS fallback to GSM with CCO without NACC / MO call	Х	Х	-
13.1.10	Call setup from E-UTRA RRC_CONNECTED / CS fallback to GSM with CCO without NACC / MT call	Х	Х	-
13.1.15	Call setup from E-UTRAN RRC_IDLE / CS fallback to UTRAN with redirection / MT call / UTRAN cell is barred	Х	Х	Х
13.1.16	Emergency call setup from E-UTRAN RRC_IDLE / CS fallback to UTRAN with handover	Χ	Χ	Х
13.1.17	Call setup from E-UTRAN RRC_IDLE / mobile originating 1xCS fallback emergency call to	Χ	Χ	-
	1xRTT			

Test case	Description	FDD	TDD	T/F
13.1.18	Call setup from E-UTRAN RRC_IDLE / mobile originating enhanced 1xCS fallback emergency call to 1xRTT	Х	Х	-
13.1.19	Emergency call setup from E-UTRAN RRC_IDLE / IMS VoPS supported / EMC BS not supported / CS fallback to UTRAN or GERAN with redirection	Х	Х	Х
13.1.20	Emergency call setup from E-UTRAN RRC_IDLE / IMS VoPS not supported / EMC BS supported / CS fallback to UTRAN or GERAN with redirection	Х	Х	Х
13.2.1	RRC connection reconfiguration/E-UTRA to E-UTRA	Х	Χ	-
13.3.1.1	Intra-system connection re-establishment/Radio link recovery while T310 is running	Х	Χ	-
13.3.1.2	Intra-system connection re-establishment/Re-establishment of a new connection when further data is to be transferred	Х	Х	-
13.3.1.3	RRC connection reconfiguration / Full configuration / DRB establishment	Х	Χ	-
13.3.2.1	Inter-system connection re-establishment / E-UTRAN to UTRAN / Further data are to be transferred	Х	Х	Х
13.3.2.2	Inter-system connection re-establishment / E-UTRAN to GPRS / Further data are to be transferred	Х	Х	-
13.4.1.2	Inter-frequency mobility/E-UTRA to E-UTRA packet	Х	Х	-
13.4.1.3	Intra-system mobility / E-UTRA FDD to E-UTRA TDD to E-UTRA FDD packet	Х	X	-
13.4.1.4	Inter-band mobility / E-UTRA to E-UTRA packet	Х	Χ	-
13.4.1.5	RRC connection reconfiguration / Handover / Full configuration / DRB establishment	Х	Χ	-
13.4.2.1	Inter-system mobility / E-UTRA to UTRA packet	Х	Χ	Х
13.4.2.4	Inter-system mobility / Service based redirection from UTRA to E-UTRA	Х	Χ	Х
13.4.2.5	Inter-system mobility / Service based redirection from GSM/GPRS to E-UTRA	Х	Χ	-
13.4.3.1	Inter-system mobility / E-UTRA voice to UTRA CS voice / SRVCC	Х		

Test case	Description	FDD	TDD	T/F
	Inter-system mobility / E-UTRA PS voice + PS data to UTRA CS voice + PS data / SRVCC	Χ		
	Inter-system mobility / E-UTRA voice to GSM CS voice / SRVCC	X	Χ	-
	Inter-system mobility / E-UTRA voice to UTRA CS voice / Unsuccessful case / Retry on old cell / SRVCC	Х		
	Inter-system mobility / E-UTRA voice to GSM CS voice / Unsuccessful case / Retry on old cell / SRVCC	X	Х	-
13.4.3.6	Inter-system mobility / E-UTRA PS voice + PS Data / HO cancelled / Notification procedure / SRVCC	Х		Χ
	Inter-system mobility / E-UTRA voice to UTRA CS voice / aSRVCC / MO call	Χ		Χ
13.4.3.8	Inter-system mobility / E-UTRA voice to UTRA CS voice / aSRVCC / MO call / Forked responses	Х		Χ
	Inter-system mobility / E-UTRA voice to UTRA CS voice / aSRVCC / MO call / SRVCC HO failure	Х	Х	Х
13.4.3.10	Inter-system mobility / E-UTRA voice to UTRA CS voice / aSRVCC / MT call	Х		Χ
	Inter-system mobility / E-UTRA voice to UTRA CS voice / aSRVCC / MT call / SRVCC HO failure	Х	Х	Χ
	Inter-system mobility / E-UTRA voice to UTRA CS voice / aSRVCC / MT call / User answers in PS domain / SRVCC HO cancelled	X	Х	Х
	Inter-system mobility / E-UTRA PS voice + PS data to UTRA CS voice + PS data / aSRVCC / MO call	X		Х
13.4.3.15	Inter-system mobility / E-UTRA PS voice + PS data to UTRA CS voice + PS data / aSRVCC / MO call / SRVCC HO cancelled	Х		Χ
	Inter-system mobility / E-UTRA PS voice + PS data to UTRA CS voice + PS data / aSRVCC / MT call	Х		Х
	Inter-system mobility / E-UTRA PS voice + PS data to UTRA CS voice + PS data / bSRVCC / MO call	Х		
13.4.3.19	Inter-system mobility / E-UTRA PS voice + PS data to UTRA CS voice + PS data / bSRVCC / MO call / SRVCC HO cancelled	Х		Х
13.4.3.20	Inter-system mobility / E-UTRA voice to UTRA CS voice / bSRVCC / MO call / SRVCC HO failure	Х		Χ
	Inter-system mobility / E-UTRA PS voice to GSM CS voice / bSRVCC / MO call	Χ	Χ	-
13.4.3.22	Inter-system mobility / E-UTRA PS voice to GSM CS voice / bSRVCC / MO call / SRVCC HO cancelled	Х	Χ	-
	Inter-system mobility / E-UTRA voice to GSM CS voice / bSRVCC / MO call / SRVCC HO failure	Х	Х	-
13.4.3.24	Inter-system mobility / E-UTRA voice to GSM CS voice / aSRVCC / MO call	Х	Χ	-
	Inter-system mobility / E-UTRA voice to GSM CS voice / aSRVCC / MO call / Forked responses	Χ	Х	-
	Inter-system mobility / E-UTRA voice to GSM CS voice / aSRVCC / MO call / SRVCC HO failure	Х	Χ	-
13.4.3.27	Inter-system mobility / E-UTRA voice to GSM CS voice / aSRVCC / MT call	Χ	Χ	-
	Inter-system mobility / E-UTRA voice to GSM CS voice / aSRVCC / MT call / SRVCC HO failure	Χ	Х	-
	Inter-system mobility / E-UTRA voice to GSM CS voice / aSRVCC / MT call / User answers in PS domain/ SRVCC HO cancelled	Х	Х	-
	Inter-system mobility / UTRA CS voice to E-UTRA voice / rSRVCC	Χ		
	Inter-system mobility / UTRA CS voice to E-UTRA voice / alerting / rSRVCC / MO call	Χ		
	Inter-system mobility / E-UTRA PS voice to GSM CS voice / HO cancelled / Notification procedure / SRVCC	X	X	-
	Pre-registration at 1xRTT and Cell reselection / 1x Zone Registration	X	Χ	-
	Pre-registration at 1xRTT and Cell reselection / 1x Ordered Registration  Pre-Registration at 1xRTT / Power Down Registration	X	Х	
	MTSI MO speech call / SSAC / 0% access probability for MTSI MO speech call	X	X	
13.5.1a	MTSI MO speech call / SSAC in Connected mode / 0% access probability for MTSI MO speech call	X	X	-
	MTSI MO video call / SSAC / 0% access probability for MTSI MO video call	Х	Χ	-
13.5.2a	MTSI MO video call / SSAC in connected mode / 0% access probability for MTSI MO video call	X	Х	-
	Emergency call / Success / SSAC / 0% access probability for MTSI MO speech call	Χ	Χ	-
13.5.3a	Emergency call / Success / SSAC in connected mode / 0% access probability for MTSI MO speech call	Х	Х	-
	MTSI MO speech call / SCM / 0% access probability skip for MTSI MO speech call	Χ	Χ	-
13.5.5	MTSI MO video call / SCM / 0% access probability skip for MTSI MO video call	Х	Χ	-
13.5.6	MTSI MO SMS / SCM / 0% access probability skip for MTSI MO SMS over IP	Χ	Χ	-
14.1	ETWS reception in RRC_IDLE state / Duplicate detection	Χ		-

ETWS reception in RRC_CONNECTED state / Duplicate detection	Test case	Description	FDD	TDD	T/F
17.1.1 MCCH information acquisition/UE cell reselection to a cell in a new MBSFN area	14.2		Х		-
17.1.1 MCCH information acquisition/UE cell reselection to a cell in a new MBSFN area	17.1.1		Χ	Х	-
17.1.1 MCCH information acquisition/UE is receiving an MBMS service	17.1.2		Χ		-
17.1.5 MCCH information acquisition/UE is not receiving MBMS data 17.2.1 Use acquire the MBMS data based on the SIB13 and MCCH message / MCCH and MTCH are on the same MCH 17.2.2 Use acquire the MBMS data based on the SIB13 and MCCH message / MCCH and MTCH are on the same MCH 17.2.3 Use receives the MBMS data based on the SIB13 and MCCH message / MCCH and MTCH are on different MCHs 17.2.4 Reception of PDCCH DCI format 0 and PHICH in MBSFN subframes. 17.2.5 V	17.1.3	MCCH information acquisition/UE handover to a cell in a new MBSFN area	Χ	Χ	-
17.1.5 MCCH information acquisition/UE is not receiving MBMS data 17.2.1 Use acquire the MBMS data based on the SIB13 and MCCH message / MCCH and MTCH are on the same MCH 17.2.2 Use acquire the MBMS data based on the SIB13 and MCCH message / MCCH and MTCH are on the same MCH 17.2.3 Use receives the MBMS data based on the SIB13 and MCCH message / MCCH and MTCH are on different MCHs 17.2.4 Reception of PDCCH DCI format 0 and PHICH in MBSFN subframes. 17.2.5 V	17.1.4	MCCH information acquisition/ UE is receiving an MBMS service	Χ	Χ	-
17.2.1 UE acquire the MBMS data based on the SIB13 and MCCH message / MCCH and MTCH x x x .  17.2.2 UE acquire the MBMS data based on the SIB13 and MCCH message / MCCH and MTCH x x x .  17.2.3 UE receives the MBMS data when this data is in the beginning of the MSAP x x x .  17.2.4 Reception of PDCCH DCI format 0 and PHICH in MBSFN subfarmes. x x x .  17.3.1 MBMS Counting / UE not receiving MBMS service x x x x .  17.3.2 MBMS Counting / UE receiving MBMS service x x x x .  17.4.1 Cell reselection to intra-frequency cell to start MBMS service x x x x .  17.4.1 Cell reselection to intra-frequency cell to start MBMS service x x x x .  17.4.2 Cell reselection to intra-frequency cell to start MBMS service x x x x .  17.4.3 Cell reselection to inter-band cell to start MBMS service reception / Single x x x .  17.4.3 Cell reselection to inter-band cell to start MBMS service reception x x x .  17.4.3 Handover to inter-frequency cell to start MBMS service reception x x x x .  17.4.3 Handover to inter-frequency cell to start MBMS service reception x x x x .  17.4.3 Handover to inter-band cell to start MBMS service reception x x x x .  17.4.4 MBMS service continuity / Handover to inter-frequency cell / MBMS Interest Indication on x cell not broadcasting SIB15 x .  17.4.5 Conditional retransmission of MBMS Interest Indication after handover x x x x .  17.4.9.1 Cell reselection to inter-band cell to start MBMS service reception x x x x .  17.4.9.1 Cell reselection to reception on x x x x .  17.4.9.1 Cell reselection x x x x .  17.4.10 Cell reselection x x x x .  17.4.10 Cell reselection x x x x .  17.4.10 Cell reselection x x x x .  17.4.10 Cell reselection x x x x .  17.4.10 Cell reselection x x x x .  17.4.10 Cell reselection x x x x .  17.4.10 Cell reselection x x x x .  17.4.10 Cell reselection x x x x .  17.4.10 Cell reselection x x x x .  17.4.10 Cell reselection x x x x .  17.4.10 Cell reselection x x x x .  17.4.10 Cell reselection x x x x .  17.4.10 Cell reselection x x x x .  17.4.10 Cell reselection x x x x .  17.	17.1.5		Χ	Χ	-
17.2.2 UE acquire the MBMS data based on the SIB13 and MCCH message / MCCH and MTCH x x x x are on different MCHs 17.2.3 UE receives the MBMS data when this data is in the beginning of the MSAP x x x x . 17.3.1 MBMS Counting / UE not receiving MBMS service x x x x x . 17.3.1 MBMS Counting / UE receiving MBMS service x x x x x . 17.3.1 MBMS Counting / UE receiving MBMS service x x x x x . 17.3.1 MBMS Counting / UE receiving MBMS service x x x x x . 17.3.2 MBMS Counting / UE receiving MBMS service x x x x x . 17.4.1 Cell reselection to intra-frequency cell to start MBMS service x x x x x . 17.4.1 Cell reselection to intra-frequency cell to start MBMS service x x x x . 17.4.2 Cell reselection to intra-frequency cell to start MBMS service x x x x . 17.4.2 Cell reselection to inter-frequency cell to start MBMS service reception / Single x x x x . 17.4.2 Cell reselection to inter-frequency cell to start MBMS service reception x x x x . 17.4.2 Cell reselection to inter-frequency cell to start MBMS service reception x x x x . 17.4.3 Handover to inter-frequency cell to start MBMS service reception x x x x . 17.4.4 Handover to inter-frequency cell to start MBMS service reception x x x x . 17.4.5 Handover to inter-frequency cell to start MBMS service reception x x x x . 17.4.5 Conditional retransmission of MBMS interest indication after handover x x x x . 17.4.6 MBMS service continuity / Furral release of unicast bearer x x x x . 17.4.7 MBMS interest Indication after Radio Link Failure x x x x . 17.4.9 Conditional retransmission of MBMS interest indication after handover x x x x . 17.4.9 Conditional retransmission of MBMS reception on Non-Serving after Scell x saddler / Inter-band Continuous MBMS reception on Non-Serving Cell / Continue MBMS reception on Scell after Scell x x should be a continue from the frequency cell / Continue MBMS reception on Scell after Scell x x x x . 17.4.1.1 Cell reselection / Continue MBMS reception on Non-Serving after Scell release / x x x . 17.4.1.2 Cell reselection / Cell / Continue MBMS re	17.2.1	UE acquire the MBMS data based on the SIB13 and MCCH message / MCCH and MTCH		Χ	-
are on different MCHs  17.2.3 U Ereceives the MBMS data when this data is in the beginning of the MSAP X X  17.2.4 Receition of PDCCH DCI format 0 and PHICH in MBSFN subframes. X X X  17.3.1 MBMS Counting / UE receiving MBMS service X X X  17.3.2 MBMS Counting / UE receiving MBMS service X X X  17.3.2 MBMS Counting / UE receiving MBMS service X X X  17.4.1 Cell reselection to intra-frequency cell to start MBMS service reception / Single X X  17.4.1 Cell reselection to intra-frequency cell to continue MBMS service reception / Single X X  17.4.2 Cell reselection to inter-band neighbouring cell  17.4.2 Cell reselection to inter-band cell to start MBMS service reception X X X  17.4.3 Handover to inter-frequency cell to start MBMS service reception X X X  17.4.3 Handover to inter-frequency cell to start MBMS service reception X X X  17.4.3 Handover to inter-band cell to start MBMS service reception X X X  17.4.3 Handover to inter-band cell to start MBMS service reception X X X  17.4.4 MBMS service continuity / Handover to inter-frequency cell / MBMS interest Indication on X X  17.4.5 Conditional retransmission of MBMS Interest Indication after handover X X X  17.4.6 MBMS service continuity / E-UTRAN release of unicast bearer X X X  17.4.7 MBMS Interest Indication after Raido Link Faiture X X X  17.4.9.1 Ca/ Start MBMS service reception on Mark Start Reception on Scell after Scell X  17.4.9.2 Ca/ Start MBMS service preception on Serving Cell / Continue MBMS reception on Scell after Scell X  17.4.10.1 Ca/ Start MBMS reception on Non-Serving Cell / Continue MBMS reception on Scell after Scell X  17.4.10.2 Ca/ Start MBMS reception on Scell / Continue MBMS reception on Scell after Scell X  17.4.10.1 Ca/ Start MBMS reception on Scell / Continue MBMS reception on Scell after Scell X  17.4.11.1 Ca/ Start MBMS reception on Scell / Continue MBMS reception on Scell after Scell Reselection / Scell Reselection / Reception scelection / Recepti	47.0.0		V	V	
17.2.4 Reception of PDCOH DCI format of and PHICH in MSSFN subframes. X X X . 17.3.1 MBMS Counting / UE near receiving MBMS service X X X . 17.3.1 MBMS Counting / UE near receiving MBMS service X X X . 17.3.2 MBMS Counting / UE receiving MBMS service X X X . 17.4.1 Cell reselection to intra-frequency cell to start MBMS service X X X . 17.4.1 Cell reselection to intra-frequency cell to start MBMS service X X X . 17.4.1.1 Cell reselection to intra-frequency cell to start MBMS service X X X . 17.4.2.2 Cell reselection to intra-frequency cell to start MBMS service X X X . 17.4.2.2 Cell reselection to intra-frequency cell to start MBMS service X X X . 17.4.2.3 Cell reselection to intra-frequency cell to start MBMS service reception / Single Frequency operation (inter-band neighbouring cell) 17.4.2 Cell reselection to inter-band cell to start MBMS service reception X X X . 17.4.2 Cell reselection to inter-band cell to start MBMS service reception X X X . 17.4.3 Handover to inter-band cell to start MBMS service reception X X X . 17.4.4 Handover to inter-band cell to start MBMS service reception X X X . 17.4.5 Conditional retransmission of MBMS Interest Indication after handover X X . 17.4.6 MBMS service continuity / Handover to inter-frequency cell / MBMS Interest Indication on X X X . 17.4.7 MBMS Interest Indication after Radio Link Failure X X X . 17.4.9 Conditional retransmission of MBMS Interest Indication after handover X X X . 17.4.9 Conditional retransmission of MBMS reception on Non-Serving Cell / Continue MBMS reception on SCell after SCell X start MBMS reception on Non-Serving Cell / Continue MBMS reception on SCell after SCell X . 17.4.10.2 Continue MBMS reception on Non-Serving Cell / Continue MBMS reception on SCell after SCell X . 17.4.10.2 Continue MBMS reception on Non-Serving Cell / Continue MBMS reception on SCell after SCell X . 17.4.10.2 Continue MBMS reception on SCell / Continue MBMS reception on Non-Serving after SCell release / X X . 17.4.10.2 Continue MBMS reception on SCell / Continue MBMS re	17.2.2		^	^	-
17.3.1 MBMS Counting / UE receiving MBMS service	17.2.3		Χ	Χ	-
MBMS Counting / UE receiving MBMS service   X	17.2.4	Reception of PDCCH DCI format 0 and PHICH in MBSFN subframes.			-
17.4.1 Cell reselection to intra-frequency cell to start MBMS service reception / Single	17.3.1	MBMS Counting / UE not receiving MBMS service			-
17.4.1 Cell reselection to intra-frequency cell to continue MBMS service reception / Single Frequency operation (inter-band neighbouring cell) 17.4.2 Cell reselection to inter- frequency cell to start MBMS service (17.4.2 Cell reselection to inter- frequency cell to start MBMS service reception (17.4.3 Handover to inter-band cell to start MBMS service reception (17.4.3 Handover to inter-frequency cell to start MBMS service reception (17.4.3 Handover to inter-frequency cell to start MBMS service reception (17.4.4 MBMS service continuity / Handover to inter-frequency cell / MBMS Interest Indication on cell not broadcasting SIB15 (17.4.4 MBMS service continuity / E-UTRAN release of unicast bearer (17.4.5 Conditional retransmission of MBMS interest Indication after handover (17.4.5 Conditional retransmission of MBMS interest Indication after handover (17.4.7 MBMS Interest Indication after Radio Link Failure (17.4.7 MBMS Interest Indication after Radio Link Failure (17.4.9 Continue MBMS service reception after E-UTRAN release of unicast bearer (17.4.9.1 Cal Start MBMS reception on Non-Serving Cell / Continue MBMS reception on SCell after SCell addition / Inter-band Continuous CA (17.4.9.2 Cal Start MBMS reception on Non-Serving Cell / Continue MBMS reception on SCell after SCell addition / Inter-band CA (17.4.10.1 Cal Start MBMS reception on SCell / Continue MBMS reception on SCell after SCell inter-band CA (17.4.10.2 Cal Start MBMS reception on SCell / Continue MBMS reception on Non-Serving after SCell release / Inter-band CA (17.4.10.2 Cal Start MBMS reception on SCell / Continue MBMS reception after swap of SCell and PCell / Inter-band CA (17.4.10.2 Cal Start MBMS reception on SCell / Continue MBMS reception after swap of SCell and PCell / Inter-band CA (17.4.10.2 Cal Start MBMS reception in RRC (17.4.10.2 Cal Start MBMS reception after swap of SCell and PCell / Inter-band CA (17.4.10.2 Cal Start MBMS reception in RRC (17.4.10.2 Cal Start MBMS reception after swap of SCell and PCell / Inter-band CA (17.4.10.2 Cal	17.3.2	MBMS Counting / UE receiving MBMS service			-
Frequency operation (inter-band neighbouring cell)  17.4.2 Cell reselection to inter-frequency cell to start MBMS service 17.4.2a Cell reselection to inter-frequency cell to start MBMS service reception  X X - 17.4.3a Handover to inter-band cell to start MBMS service reception  X X - 17.4.4 MBMS service continuity / Handover to inter-band cell to start MBMS service reception  X X - 17.4.4 MBMS service continuity / Handover to inter-frequency cell / MBMS Interest Indication on cell not broadcasting SIB15  17.4.5 Conditional retransmission of MBMS Interest Indication after handover  X X - 17.4.7 MBMS interest indication after Radio Link Failure  17.4.8 Continue MBMS service reception after E-UTRAN release of unicast bearer  X X - 17.4.9 MBMS Interest Indication after Radio Link Failure  17.4.9.1 Cell Start MBMS reception on Non-Serving Cell / Continue MBMS reception on SCell after SCell addition / Inter-band Cell guidus Cell / Continue MBMS reception on SCell after SCell Addition / Inter-band Cell guidus Cell / Continue MBMS reception on SCell after SCell Addition / Inter-band Cell (Start MBMS reception on Non-Serving Cell / Continue MBMS reception on SCell after SCell addition / Inter-band Cell / Continue MBMS reception on Non-Serving after SCell release / Inter-band Cell / Start MBMS reception on SCell / Continue MBMS reception on Non-Serving after SCell release / Inter-band Cell / Start MBMS reception on SCell / Continue MBMS reception on Non-Serving after SCell release / Inter-band Cell / Start MBMS reception on PCell / Continue MBMS reception after swap of SCell and PCell / Inter-band Cell / Start MBMS reception on PCell / Continue MBMS reception after swap of SCell and PCell / Inter-band Cell / Start MBMS reception on PCell / Continue MBMS reception after swap of SCell and PCell / Inter-band Cell / Start MBMS reception on PCell / Continue MBMS reception after swap of SCell and PCell / Inter-band Cell / Start MBMS reception in RRC_CINECTED State/ PCell reselection  X - Start MBMS reception in RRC_CINECTED St	17.4.1	Cell reselection to intra-frequency cell to start MBMS service	Χ		-
17.4.2 Cell reselection to inter- frequency cell to start MBMS service	17.4.1a		Χ	Χ	-
17.4.2a Cell reselection to inter- band cell to start MBMS service reception X X X - 17.4.3a Handover to inter-frequency cell to start MBMS service reception X X X - 17.4.3a Handover to inter-band cell to start MBMS service reception X X X - 2.4 MBMS service continuity / Handover to inter-band cell to start MBMS service reception X X X - 2.4 MBMS service continuity / Handover to inter-frequency cell / MBMS Interest Indication on cell and to read-casting SIB15 Conditional retransmission of MBMS interest Indication after handover X X - 2.4 Conditional retransmission of MBMS interest Indication after handover X X - 2.4 Conditional retransmission of MBMS interest Indication after handover X X - 2.4 MBMS interest Indication after Radio Link Failure X X - 2.4 MBMS interest Indication after Radio Link Failure X X - 2.4 MBMS interest Indication after Radio Link Failure X X - 2.4 MBMS interest Indication after Radio Link Failure X X - 2.4 Start MBMS reception on Non-Serving Cell / Continue MBMS reception on SCell after SCell Act Start MBMS reception on Non-Serving Cell / Continue MBMS reception on SCell after SCell Act Start MBMS reception on SCell / Continue MBMS reception on SCell after SCell release / 2.4 Start MBMS reception on SCell / Continue MBMS reception on Non-Serving after SCell release / 2.4 Start MBMS reception on SCell / Continue MBMS reception on Non-Serving after SCell release / 2.4 Start MBMS reception on PCell / Continue MBMS reception after swap of SCell and PCell / Inter-band Continue SCA					
17.4.3					-
17.4.3a Handover to inter-band cell to start MBMS service reception					-
17.4.1 MBMS service continuity / Handover to inter-frequency cell / MBMS Interest Indication on cell not broadcasting SIB15 / Conditional retransmission of MBMS Interest Indication after handover					-
cell not broadcasting SiB15 Conditional retransmission of MBMS Interest Indication after handover X X X - 17.4.6 MBMS service continuity / E-UTRAN release of unicast bearer X X X - 17.4.7 MBMS Interest Indication after Radio Link Failure X X X - 17.4.9 Continue MBMS service ceception after E-UTRAN release of unicast bearer X X X - 17.4.9.1 Continue MBMS service reception after E-UTRAN release of unicast bearer X X X - 17.4.9.1 Continue MBMS service reception after E-UTRAN release of unicast bearer X X X - 17.4.9.1 CoA / Start MBMS reception on Non-Serving Cell / Continue MBMS reception on SCell after SCell addition / Inter-band Continuous CA A / Start MBMS reception on Non-Serving Cell / Continue MBMS reception on SCell after SCell addition / Inter-band CA A / Start MBMS reception on SCell / Continue MBMS reception on Non-Serving after SCell release / Inter-band CA A / Start MBMS reception on SCell / Continue MBMS reception on Non-Serving after SCell release / Inter-band CA A / Start MBMS reception on SCell / Continue MBMS reception on Non-Serving after SCell release / Inter-band CA A / Start MBMS reception on PCell / Continue MBMS reception after swap of SCell and PCell / Inter-band CA A / Start MBMS reception on PCell / Continue MBMS reception after swap of SCell and PCell / Inter-band CA A / Start MBMS reception in RRC_IDLE state / Duplicate detection X 18.1.1 PWS reception in RRC_CONNECTED State / Duplicate detection X 18.1.2 PWS reception in RRC_CONNECTED State / Duplicate detection X 22.1.1.1.1 NB-IoT / Control Plane CloT EPS optimisation for EPS services - Module 3 X 22.2.1 NB-IoT / PLMN selection of RPLMN, HPLMNEHPLMN, UPLMN and OPLMN / Automatic mode X 22.2.2 NB-IoT / Cell reselection of RPLMN, HPLMNEHPLMN, UPLMN and OPLMN / Manual mode X 22.2.2 NB-IoT / Cell reselection / Principle reselection / MinimumPeriodicSearchTimer X 22.2.2 NB-IoT / Cell reselection in shared network environment X 22.2.2 NB-IoT / Cell reselection wing cell status and cell reservations /					-
17.4.5 Conditional retransmission of MBMS Interest Indication after handover 17.4.6 MBMS service continuity / E-UTRAN release of unicast bearer 17.4.7 MBMS Interest indication after Radio Link Failure 17.4.8 Continue MBMS service reception after E-UTRAN release of unicast bearer 17.4.9.1 Ca/ Start MBMS reception on Non-Serving Cell / Continue MBMS reception on SCell after SCell 17.4.9.1 Ca/ Start MBMS reception on Non-Serving Cell / Continue MBMS reception on SCell after SCell 17.4.9.2 Ca/ Start MBMS reception on Non-Serving Cell / Continue MBMS reception on SCell after SCell addition / Inter-band Ca/ 17.4.10.1 Ca/ Start MBMS reception on Non-Serving Cell / Continue MBMS reception on SCell after SCell release / Inter-band Ca/ 17.4.10.2 Ca/ Start MBMS reception on SCell / Continue MBMS reception on Non-Serving after SCell release / Inter-band Ca/ 17.4.11.1 Ca/ Start MBMS reception on SCell / Continue MBMS reception on Non-Serving after SCell release / Inter-band Ca/ 17.4.11.1 Ca/ Start MBMS reception on PCell / Continue MBMS reception after swap of SCell and PCell / Intra-band Contiguous CA 17.4.11.1 Ca/ Start MBMS reception on PCell / Continue MBMS reception after swap of SCell and PCell / Intra-band Ca/ 18.1.1 PWS reception in RRC_IDLE state / Duplicate detection 18.1.2 PWS reception in RRC_CONNECTED State / Duplicate detection 18.1.3 PWS reception in RRC_CONNECTED State / Duplicate detection 18.1.4 PWS reception in RRC_CONNECTED State / Duplicate detection 18.1.5 PWS reception in RRC_CONNECTED State / Duplicate detection 18.1.6 PWS reception in RRC_CONNECTED State / Duplicate D	17.4.4		Χ	Х	-
17.4.6 MBMS service continuity / E-UTRAN release of unicast bearer	47.4.5		V	V	
17.4.7 MBMS Interest Indication after Radio Link Failure 17.4.8 Continue MBMS service reception after E-UTRAN release of unicast bearer 17.4.9.1 CA / Start MBMS reception on Non-Serving Cell / Continue MBMS reception on SCell after SCell 17.4.9.1 CA / Start MBMS reception on Non-Serving Cell / Continue MBMS reception on SCell after SCell 17.4.9.1 CA / Start MBMS reception on Non-Serving Cell / Continue MBMS reception on SCell after SCell 17.4.10.1 CA / Start MBMS reception on SCell / Continue MBMS reception on SCell release / Intra-band Contiguous CA 17.4.10.2 CA / Start MBMS reception on SCell / Continue MBMS reception on Non-Serving after SCell release / Intra-band Contiguous CA 17.4.11.2 CA / Start MBMS reception on PCell / Continue MBMS reception on Non-Serving after SCell release / Inter-band CA 17.4.11.1 CA / Start MBMS reception on PCell / Continue MBMS reception after swap of SCell and PCell / Intra-band Contiguous CA 17.4.11.1 PWS reception in RRC_IDLE state / Duplicate detection 18.1.1 PWS reception in RRC_IDLE state / Duplicate detection 18.1.2 PWS reception in RRC_CONNECTED State / Duplicate detection 18.1.3 PWS reception in RRC_CONNECTED State / Duplicate detection 18.1.2 PWS reception in RRC_CONNECTED State / Duplicate detection 18.1.3 PWS reception in RRC_CONNECTED State / Duplicate detection 18.1.4 NB-IoT / Control Plane CloT EPS optimisation for EPS services - Module 3 18.1.2 NB-IoT / Cell reselection / RPLMN, HPLMN/EHPLMN, UPLMN and OPLMN / Automatic mode 18.1.1 NB-IoT / PLMN selection of RPLMN, HPLMN/EHPLMN, UPLMN and OPLMN / Manual mode 18.1.2 NB-IoT / PLMN selection of RPLMN, HPLMN/EHPLMN, UPLMN and OPLMN / Manual mode 18.1.2 NB-IoT / Cell reselection / Periodic reselection / MinimumPeriodicSearchTimer 18.1.3 NB-IoT / Cell reselection in Shared network environment 18.1.4 NB-IoT / Cell reselection in Shared network environment 18.1.5 NB-IoT / Cell reselection in Shared network environment 18.1.6 NB-IoT / Cell reselection / MFBI 18.1.7 NB-IoT / Cell reselection / MFBI 18.1.8 NB-IoT / NB-IoT /					
17.4.9.1 CA / Start MBMS reception on Non-Serving Cell / Continue MBMS reception on Scell after Scell X addition / Inter-band Contiguous CA 17.4.9.2 CA / Start MBMS reception on Non-Serving Cell / Continue MBMS reception on Scell after Scell addition / Inter-band Contiguous CA 17.4.9.1 CA / Start MBMS reception on Non-Serving Cell / Continue MBMS reception on Scell after Scell X addition / Inter-band Contiguous CA 17.4.1.0 CA / Start MBMS reception on Scell / Continue MBMS reception on Non-Serving after Scell release / Inter-band CA 17.4.1.1.2 CA / Start MBMS reception on Scell / Continue MBMS reception on Non-Serving after Scell release / Inter-band CA 17.4.1.1.1 CA / Start MBMS reception on PCell / Continue MBMS reception after swap of SCell and PCell / Inter-band CA 17.4.1.1.2 CA / Start MBMS reception on PCell / Continue MBMS reception after swap of SCell and PCell / Inter-band CA 17.4.1.1.2 CA / Start MBMS reception on PCell / Continue MBMS reception after swap of SCell and PCell / Inter-band CA 18.1.1 PWS reception in RRC _IDLE state / Duplicate detection 2					
17.4.9.1   CA / Start MBMS reception on Non-Serving Cell / Continue MBMS reception on SCell after SCell   X   addition / Intra-band Contiguous CA   17.4.9.2   CA / Start MBMS reception on Non-Serving Cell / Continue MBMS reception on SCell after SCell   X   addition / Intra-band CA   17.4.10.1   CA / Start MBMS reception on SCell / Continue MBMS reception on Non-Serving after SCell release / Intra-band Contiguous CA   Intra-band Contiguous CA   CA / Start MBMS reception on SCell / Continue MBMS reception on Non-Serving after SCell release / Intra-band CA   Intra-band CA   Intra-band CA   Intra-band CA   Intra-band CA   Intra-band CA   Intra-band CA   Intra-band CA   Intra-band CA   Intra-band CA   Intra-band CA   Intra-band CONTIGUOUS CA   Inter-band CA   Intra-band CA   In					
addition / Intra-band Contiguous CA  CA / Start MBMS reception on Non-Serving Cell / Continue MBMS reception on SCell after SCell x addition / Inter-band CA  17.4.10.1 CA / Start MBMS reception on SCell / Continue MBMS reception on Non-Serving after SCell release / Intra-band Contiguous CA  17.4.10.2 CA / Start MBMS reception on SCell / Continue MBMS reception on Non-Serving after SCell release / X X - Intra-band Contiguous CA  17.4.1.1 CA / Start MBMS reception on SCell / Continue MBMS reception on Non-Serving after SCell release / X X - Inter-band CA  17.4.1.1.2 CA / Start MBMS reception on PCell / Continue MBMS reception after swap of SCell and PCell / Intra-band Cantiguous CA  17.4.1.1.2 CA / Start MBMS reception on PCell / Continue MBMS reception after swap of SCell and PCell / Inter-band CA  18.1.1 PWS reception in RRC_IDLE state / Duplicate detection  X Inter-band CA  18.1.2 PWS reception in RRC_CONNECTED State / Duplicate detection  X Inter-band CA  18.1.3 PWS reception in RRC_CONNECTED State / Duplicate detection  X Inter-band CA  22.2.1 NB-IoT / PLMN selection of RPLMN, HPLMNEHPLMN, UPLMN and OPLMN / Automatic mode  X Inter-band CA  22.2.2 NB-IoT / PLMN selection of RPLMN, HPLMNEHPLMN, UPLMN and OPLMN / Automatic mode  X Inter-band CA  3. NB-IoT / Cell reselection / Qryleymin and Qqualmin / Serving cell becomes non-suitable (S<0)  3. V Inter-band CA  3. V Inter-band CA  3. V Inter-band CA  3. V Inter-band CA  4. NB-IoT / Cell reselection / Qryleymin and Qqualmin / Serving cell becomes non-suitable (S<0)  3. V Inter-band CA  4. NB-IoT / Cell reselection / State / Duplicate detection and Cell-specific reselection  3. V Inter-band CA  4. NB-IoT / Cell reselection using cell status and cell reservations / Access control class 11 to 15  3. V Inter-band CA  4. NB-IoT / Cell reselection in shared network environment  4. V Inter-band CA  4. NB-IoT / Cell reselection / MFBI  5. NB-IoT / Cell reselection / MFBI  6. NB-IoT / Cell reselection / MFBI  7. NB-IoT /				Х	-
17.4,9.2 CA / Start MBMS reception on Non-Serving Cell / Continue MBMS reception on SCell after SCell X addition / Inter-band CA addition / Inter-band CA intra-band Contiguous CA 17.4,10.1 CA / Start MBMS reception on SCell / Continue MBMS reception on Non-Serving after SCell release / X X - Intra-band Contiguous CA 17.4,10.2 CA / Start MBMS reception on SCell / Continue MBMS reception on Non-Serving after SCell release / X X - Inter-band CA   Start MBMS reception on PCell / Continue MBMS reception after swap of SCell and PCell / Intra-band Contiguous CA   CA / Start MBMS reception on PCell / Continue MBMS reception after swap of SCell and PCell / Intra-band Contiguous CA   Start MBMS reception on PCell / Continue MBMS reception after swap of SCell and PCell / Inter-band CA   Start MBMS reception on PCell / Continue MBMS reception after swap of SCell and PCell / Inter-band CA   Start MBMS reception in RRC_IDLE state / Duplicate detection   X	17.4.9.1		Х		-
Intra-band Contiguous CA	17.4.9.2	CA / Start MBMS reception on Non-Serving Cell / Continue MBMS reception on SCell after SCell	Х		-
17.4.10.2   CA / Start MBMS reception on SCell / Continue MBMS reception on Non-Serving after SCell release / Inter-band CA   CA / Start MBMS reception on PCell / Continue MBMS reception after swap of SCell and PCell / Intraband Contiguous CA   CA / Start MBMS reception on PCell / Continue MBMS reception after swap of SCell and PCell / Intraband Contiguous CA   CA / Start MBMS reception on PCell / Continue MBMS reception after swap of SCell and PCell / Interband CA   CA / Start MBMS reception in PCell / Continue MBMS reception after swap of SCell and PCell / Interband CA   Start MBMS reception in RRC_IDLE state / Duplicate detection   X	17.4.10.1		Χ	Χ	-
17.4.11.1 CA/ Start MBMS reception on PCell / Continue MBMS reception after swap of SCell and PCell / Intraband Contiguous CA  17.4.11.2 CA / Start MBMS reception on PCell / Continue MBMS reception after swap of SCell and PCell / Interband CA  18.1.1 PWS reception in RRC_IDLE state / Duplicate detection  18.1.2 PWS reception in RRC_CONNECTED state / Duplicate detection  18.1.3 PWS reception in RRC_CONNECTED State / Duplicate detection  18.1.3 PWS reception in RRC_CONNECTED State / Duplicate detection  18.1.3 PWS reception in RRC_CONNECTED State / Duplicate detection  18.1.4 PWS reception in RRC_CONNECTED State / Duplicate detection  18.1.5 PWS reception in RRC_CONNECTED State / Duplicate detection  18.1.6 PWS reception in RRC_CONNECTED State / Duplicate detection  18.1.7 PWS reception in RRC_CONNECTED State / Duplicate detection  18.1.8 PWS reception in RRC_CONNECTED State / Duplicate detection  18.1.9 PWS reception in RRC_CONNECTED State / Duplicate detection  18.1.1 PWS reception in RRC_CONNECTED State / Duplicate detection  18.1.1 PWS reception in RRC_CONNECTED State / Duplicate detection  18.1.2 PWS reception in RRC_CONNECTED State / Duplicate detection  18.1.2 PWS reception in RRC_CONNECTED State / Duplicate detection  18.1.2 PWS reception in RRC_CONNECTED State / Duplicate detection reception in RRC_CONNECTED State / Duplicate detection reception reception represented and reception related for reception rec	17.4.10.2	CA / Start MBMS reception on SCell / Continue MBMS reception on Non-Serving after SCell release /	Х	Х	-
17.4.11.2   CA / Start MBMS reception on PCell / Continue MBMS reception after swap of SCell and PCell / Interband CA	17.4.11.1	CA / Start MBMS reception on PCell / Continue MBMS reception after swap of SCell and PCell / Intra-	Х	Х	-
18.1.1   PWS reception in RRC_IDLE state / Duplicate detection   X	17.4.11.2	CA / Start MBMS reception on PCell / Continue MBMS reception after swap of SCell and PCell / Inter-	Х	Х	-
18.1.2   PWS reception in RRC_CONNECTED state / Duplicate detection	18 1 1		X	_	_
18.1.3 PWS reception in RRC_CONNECTED State/Power On 22.1.1.M3 NB-IoT / Control Plane CloT EPS optimisation for EPS services - Module 3 X 22.1.1.M3 NB-IoT / Control Plane CloT EPS optimisation for EPS services - Module 3 X 22.2.1 NB-IoT / PLMN selection of RPLMN, HPLMN/EHPLMN, UPLMN and OPLMN / Automatic mode X 22.2.2 NB-IoT / PLMN selection for RPLMN, HPLMN/EHPLMN, UPLMN and OPLMN / Manual mode X 22.2.2 NB-IoT / PLMN selection / Periodic reselection / MinimumPeriodicSearchTimer X 22.2.3 NB-IoT / Cell selection / Qrxlevmin and Qqualmin / Serving cell becomes non-suitable (S<0 X or barred or Srxlev > 0 and Squal < 0) 22.2.5 NB-IoT / Cell reselection / Qhyst, Qoffset, Treselection and Cell-specific reselection X parameters 22.2.6 NB-IoT / Cell reselection using cell status and cell reservations / Access control class 0 to 9 X 22.2.7 NB-IoT / Cell reselection in shared network environment X 22.2.8 NB-IoT / Cell reselection in shared network environment X 22.2.9 NB-IoT / Inter-frequency cell reselection				_	
22.1.1.M3 NB-IoT / Control Plane CloT EPS optimisation for EPS services - Module 3					
NB-IoT / PLMN selection of RPLMN, HPLMN/EHPLMN, UPLMN and OPLMN / Automatic mode   X					
22.2.2   NB-IoT / PLMN selection of RPLMN, HPLMN/EHPLMN, UPLMN and OPLMN / Manual mode   X   22.2.3   NB-IoT / PLMN selection / Periodic reselection / MinimumPeriodicSearchTimer   X   22.2.4   NB-IoT / Cell selection / Qrxlevmin and Qqualmin / Serving cell becomes non-suitable (S<0   X   or barred or Srxlev > 0 and Squal < 0)					
NB-IoT / PLMN selection / Periodic reselection / MinimumPeriodicSearchTimer					
NB-IoT / Cell selection / Qrxlevmin and Qqualmin / Serving cell becomes non-suitable (S<0				_	
or barred or Srxlev > 0 and Squal < 0)  22.2.5 NB-IoT / Cell reselection / Qhyst, Qoffset, Treselection and Cell-specific reselection parameters  22.2.6 NB-IoT / Cell reselection using cell status and cell reservations / Access control class 0 to 9  22.2.7 NB-IoT / Cell reselection using cell status and cell reservations / Access control class 11 to 15  22.2.8 NB-IoT / Cell reselection in shared network environment  22.2.9 NB-IoT / Inter-frequency cell reselection  22.2.10 NB-IoT / Cell reselection / MFBI  22.3.1.1 NB-IoT / RACH Procedure/Preamble Selected by MAC/Temporary C-RNTI  22.3.1.2 NB-IoT / Correct Handling of DL MAC PDU/Assignment/HARQ process / TimeAlignmentTimer expiry  22.3.1.3 NB-IoT / Correct Handling of WAC control information / Buffer status  22.3.1.4 NB-IoT / DRX operation / DRX cycle configured / Parameters configured by RRC/ DRX command MAC control element reception  22.3.1.6 NB-IoT / DL-SCH /UL-SCH transport block size selection / DCI format N1/ N0 / Category X -	22.2.3			-	-
parameters  22.2.6 NB-IoT / Cell reselection using cell status and cell reservations / Access control class 0 to 9 X 22.2.7 NB-IoT / Cell reselection using cell status and cell reservations / Access control class 11 to 15 X 22.2.8 NB-IoT / Cell reselection in shared network environment X 22.2.9 NB-IoT / Inter-frequency cell reselection X 22.2.10 NB-IoT / Cell reselection / MFBI X 22.3.1.1 NB-IoT / Cell reselection / MFBI X 22.3.1.1 NB-IoT / Correct Handling of DL MAC PDU/Assignment/HARQ process / X TimeAlignmentTimer expiry X 122.3.1.2 NB-IoT / Correct Handling of UL MAC PDU/Assignment/HARQ process/Padding X 22.3.1.3 NB-IoT / Correct handling of MAC control information / Buffer status X 22.3.1.4 NB-IoT / Correct handling of MAC control information / Buffer status X 22.3.1.5 NB-IoT / DRX operation / DRX cycle configured / Parameters configured by RRC/DRX command MAC control element reception NB-IoT / DL-SCH /UL-SCH transport block size selection / DCI format N1/N0 X 22.3.1.6 NB-IoT / DL-SCH /UL-SCH transport block size selection / DCI format N1/N0 / Category X	22.2.5		~		
22.2.6 NB-IoT / Cell reselection using cell status and cell reservations / Access control class 0 to 9	۷.۷.۵		^		_
22.2.7   NB-IoT / Cell reselection using cell status and cell reservations / Access control class 11 to 15   X   22.2.8   NB-IoT / Cell reselection in shared network environment   X   22.2.9   NB-IoT / Inter-frequency cell reselection   X   22.2.10   NB-IoT / Cell reselection / MFBI   X   22.3.1.1   NB-IoT / RACH Procedure/Preamble Selected by MAC/Temporary C-RNTI   X   22.3.1.2   NB-IoT / Correct Handling of DL MAC PDU/Assignment/HARQ process / X   22.3.1.3   NB-IoT / Correct Handling of UL MAC PDU/Assignment/HARQ process/Padding   X   22.3.1.4   NB-IoT / Correct handling of MAC control information / Buffer status   X   22.3.1.5   NB-IoT / DRX operation / DRX cycle configured / Parameters configured by RRC/DRX   X   22.3.1.6   NB-IoT / DL-SCH /UL-SCH transport block size selection / DCI format N1/N0 / Category   X   22.3.1.6   NB-IoT / DL-SCH /UL-SCH transport block size selection / DCI format N1/N0 / Category   X   22.3.1.6   NB-IoT / DL-SCH /UL-SCH transport block size selection / DCI format N1/N0 / Category   X   22.3.1.6   NB-IoT / DL-SCH /UL-SCH transport block size selection / DCI format N1/N0 / Category   X   22.3.1.6   NB-IoT / DL-SCH /UL-SCH transport block size selection / DCI format N1/N0 / Category   X   22.3.1.6   NB-IoT / DL-SCH /UL-SCH transport block size selection / DCI format N1/N0 / Category   X   22.3.1.6   NB-IoT / DL-SCH /UL-SCH transport block size selection / DCI format N1/N0 / Category   X   22.3.1.6   NB-IoT / DL-SCH /UL-SCH transport block size selection / DCI format N1/N0 / Category   X   22.3.1.6   NB-IoT / DL-SCH /UL-SCH transport block size selection / DCI format N1/N0 / Category   X   22.3.1.6   NB-IoT / DL-SCH /UL-SCH /U	22.2.6		Х	-	-
NB-IoT / Cell reselection in shared network environment	22.2.7		Х	-	-
22.2.9   NB-IoT / Inter-frequency cell reselection   X				-	-
22.2.10   NB-IoT / Cell reselection / MFBI   X   -   -				-	-
22.3.1.1 NB-IoT / RACH Procedure/Preamble Selected by MAC/Temporary C-RNTI X 22.3.1.2 NB-IoT / Correct Handling of DL MAC PDU/Assignment/HARQ process / X TimeAlignmentTimer expiry					-
22.3.1.2 NB-IoT / Correct Handling of DL MAC PDU/Assignment/HARQ process / TimeAlignmentTimer expiry  22.3.1.3 NB-IoT / Correct Handling of UL MAC PDU/Assignment/HARQ process/Padding  X 22.3.1.4 NB-IoT / Correct handling of MAC control information / Buffer status  X 22.3.1.5 NB-IoT / DRX operation / DRX cycle configured / Parameters configured by RRC/ DRX					_
22.3.1.3 NB-IoT / Correct Handling of UL MAC PDU/Assignment/HARQ process/Padding  X	22.3.1.2	NB-IoT / Correct Handling of DL MAC PDU/Assignment/HARQ process /	X		-
22.3.1.4 NB-IoT / Correct handling of MAC control information / Buffer status X 22.3.1.5 NB-IoT / DRX operation / DRX cycle configured / Parameters configured by RRC/ DRX X command MAC control element reception X 22.3.1.6 NB-IoT / DL-SCH /UL-SCH transport block size selection / DCI format N1/ N0 X 22.3.1.6a NB-IoT / DL-SCH /UL-SCH transport block size selection / DCI format N1/ N0 / Category X	22.3.1.3		Х	-	-
22.3.1.5 NB-IoT / DRX operation / DRX cycle configured / Parameters configured by RRC/ DRX X - command MAC control element reception  22.3.1.6 NB-IoT / DL-SCH /UL-SCH transport block size selection / DCI format N1/ N0 X - 22.3.1.6a NB-IoT / DL-SCH /UL-SCH transport block size selection / DCI format N1/ N0 / Category X	22.3.1.4		Χ	-	-
22.3.1.6 NB-IoT / DL-SCH /UL-SCH transport block size selection / DCI format N1/ N0 X 22.3.1.6a NB-IoT / DL-SCH /UL-SCH transport block size selection / DCI format N1/ N0 / Category X	22.3.1.5	NB-IoT / DRX operation / DRX cycle configured / Parameters configured by RRC/ DRX	Х	-	-
,	22.3.1.6		Χ	-	-
,			X	-	-

Test case	Description	FDD	TDD	T/F
22.3.1.7	NB-IoT / RACH Procedure / Contention free random access (CFRA)	Χ	-	-
22.3.1.8	NB-IoT / RACH Procedure / Non-anchor carriers	Χ	-	-
22.3.1.9	NB-IoT / Correct HARQ process / 2 HARQ processes	Χ	-	-
22.3.1.10	NB-IoT / RACH Procedure / Early contention resolution	X	-	-
22.3.2.1	NB-IoT / AM RLC / Correct use of sequence numbering / Concatenation and reassembly	Х	-	-
	/Polling for status			
22.3.2.2	NB-IoT / AM RLC / Receiver status triggers	Χ	-	-
22.3.2.3	NB-IoT / AM RLC / In sequence delivery of upper layers PDUs/ Different numbers of length	Х	-	-
	indicators			
22.3.2.4	NB-IoT / AM RLC / Re-segmentation RLC PDU / SO, FI, LSF/ Re-transmission of RLC PDU	Χ	-	-
22.3.2.5	NB-IoT / AM RLC / Segmentation and Reassembly / AMD PDU reassembly Re-ordering,	Χ	-	-
	from AMD PDU segments / FI, SO and LSF			
22.3.2.7	NB-IoT / AM RLC / Receiver status triggers / Non-zero t-Reordering configured	Х	-	-
22.3.3.1	NB-IoT / Maintenance of PDCP sequence numbers / User plane / RLC AM	Х	-	-
22.3.3.2	NB-IoT / Integrity protection / Ciphering and deciphering / Correct functionality of EPS AS	Х	-	-
	and UP encryption algorithms / SNOW3G	, ,		
22.3.3.3	NB-IoT / Integrity protection / Ciphering and deciphering / Correct functionality of EPS AS	Х	-	-
	and UP encryption algorithms / AES			
22.3.3.4	NB-IoT / Integrity protection / Ciphering and deciphering / Correct functionality of EPS AS	Х	-	-
	and UP encryption algorithms / ZUC	, ,		l
22.3.3.5	NB-IoT / PDCP re-establishment / stored UE AS context is used and drb-ContinueROHC is	Х	_	_
22.0.0.0	configured			l
22.3.3.6	NB-IoT / PDCP discard	X	_	_
22.4.1	NB-IoT / Notification of BCCH modification in idle mode / eDRX cycle longer than the	X	_	_
22.7.1	modification period			
22.4.2	NB-IoT / Paging for connection in idle mode / Multiple paging records	Χ	-	-
22.4.4	NB-IoT / RRC connection establishment / Paging / Access Barring for UE with AC 0 to 9 /	X	-	_
22.4.4	ab-Category a, b and c	^	_	_ 
22.4.5	NB-IoT / RRC connection establishment / Paging / Access Barring for UE with AC 11 to 15 /	Х		
22.4.5	ab-Category a, b and c	^	_	_ 
22.4.6	NB-IoT / Paging for notification of BCCH modification in idle mode / Direct indication for SI	Х	_	
22.4.0	update	^	-	-
22.4.7	NB-IoT / RRC connection release with extendedWait/extendedWait ignored/ RRC	Х		
22.4.1	connection establishment / Reject with extendedWait	^	_	_ 
22.4.8	NB-IoT / RRC connection establishment / Access Barring for UE with AC 0 to 9 / MO	Х	_	_
22.4.0	exception data	^	-	
22.4.9	NB-IoT / RRC connection establishment / Access Barring for UE with AC 11 to 15 / MO	Х	-	
22.4.3	exception data / ab-Category a, b and c	^	_	_ 
22.4.11	NB-IoT / RRC connection release / Redirection to another NB-IoT frequency	Х	_	-
22.4.11	NB-IoT / RRC connection release / Redirection to another NB-IoT band	X		
22.4.12				
	NB-IoT / UE capability transfer / Success	X	-	-
22.4.14	NB-IoT / RRC Connection Establishment / Multi-Carrier	X	-	-
22.4.15	NB-IoT / RRC connection suspend-resume / Success / different cell	X	-	
22.4.16	NB-loT / RRC connection suspend-resume / Failure / Network reject	X	-	-
22.4.18	NB-IoT / RRC connection reconfiguration / SRB reconfiguration / Success	X	-	-
22.4.19	NB-IoT / Radio link failure / T301 expiry/ T311 expiry	Χ	-	-
22.4.19a	NB-IoT / Radio link failure / T301 expiry / T311 expiry / RRC connection re-establishment	Χ	-	-
22.4.20	NB-IoT / Radio link failure / RRC connection re-establishment reject	X	-	-
22.4.20a	NB-IoT / Radio link failure / RRC connection re-establishment reject / RRC connection re-	Х	-	-
	establishment			
22.4.21	NB-IoT / Radio link failure / Radio link recovery while T310 is running	Χ	-	-
22.4.22	NB-IoT / Radio link failure / T311 expiry / Dedicated RLF timer (UP CIoT)	Χ	-	1
22.4.23	NB-IoT / Radio link failure / T310 expiry / Dedicated RLF timer (CP CIoT)	Χ	-	-
22.4.24	NB-IoT / RRC / Paging for connection in idle mode / Non-anchor carriers	Х	-	-
22.5.1	NB-IoT / Authentication not accepted by the network, GUTI used / Authentication not	Х	-	-
	accepted by the UE, SQN failure / Authentication not accepted by the UE, non-EPS			l
	authentication unacceptable / Network failing the authentication check			l
22.5.2	NB-IoT / NAS Security / Handling of null integrity protection and null ciphering algorithms /	Х	-	-
	NAS count reset to zero / Security mode command with not matching replayed security			l
	capabilities / Provision of IMEISV and IMEI			I
22.5.3	NB-IoT / NW initiated detach Re-attach required / UE initiated detach Abnormal case EMM	Χ	-	-
	common procedure collision / UE initiated detach Abnormal case Local detach after 5			l
	attempts due to no network response			I
22.5.4	NB-IoT / Attach to new PLMN GUTI reallocation / Network reject with Extended Wait Timer /	Χ	-	-
	The state of the s			

Test case	· · · · · · · · · · · · · · · · · · ·	FDD	TDD	T/F
	Paging with IMSI / Attach Rejected Illegal ME/UE / Detach upon switch-off			
22.5.5	NB-IoT / Attach Procedure / Success / List of equivalent PLMNs in the ATTACH ACCEPT message / Attach / Rejected / PLMN not allowed	Х	-	-
22.5.6	NB-IoT / UE in NB-S1 mode supporting CloT Optimizations / Attach Abnormal cases / EPS	Χ	-	-
	services not allowed / Failure due to non integrity protection / Unsuccessful attach after 5			
	attempts / Repeated rejects for network failures / Change of cell into a new tracking area /			
	Detach procedure collision / UE initiated detach USIM removed from the UE			
22.5.7a	NB-IoT / Periodic tracking area update Accepted / Normal tracking area update List of	X	-	-
	equivalent PLMNs in the TRACKING AREA UPDATE ACCEPT message / Normal tracking			
	area update Rejected (IMSI invalid / Illegal ME / UE identity cannot be derived by the			
	network / UE implicitly detached / PLMN not allowed			
22.5.7b	NB-IoT / Normal tracking area update Rejected (Tracking area not allowed / No suitable	Χ	-	-
	cells in tracking area / Roaming not allowed in this tracking area / Congestion) / UE initiated			
	detach Abnormal case Change of cell into a new tracking area			
22.5.8	NB-IoT / Normal tracking area update Abnormal case / Success or fail after several	Χ	-	-
	attempts due to no network response / TA belongs to TAI list and status is UPDATED /			
	TRACKING AREA UPDATE REJECT / Change of cell into a new tracking area / Tracking			
	area updating and detach procedure collision			
22.5.9	NB-IoT / UE in NB-S1 mode supporting CloT Optimizations / Paging with not matching	Χ	-	-
	identity / Control Plane Service request Rejected (IMSI invalid / Illegal ME / EPS services			
	not allowed / UE identity cannot be derived by the network / UE implicitly detached)			
22.5.10	NB-IoT / EPS NAS integrity and encryption / SNOW 3G	Χ	-	-
22.5.11	NB-IoT / EPS NAS integrity and encryption / AES	Χ	-	-
22.5.12	NB-IoT / EPS NAS integrity and encryption / ZUC	Χ	1	1
22.5.13	NB-IoT / Attach Procedure / Success / Last visited TAI, TAI list and equivalent PLMN list handling	Χ	-	-
22.5.14	NB-IoT / Attach / Rejected / Tracking Area not allowed / Roaming not allowed in this	Χ	-	-
	tracking area / No suitable cells in tracking area			
22.5.15	NB-IoT / Normal tracking area update / low priority override	Χ	-	-
22.5.16	NB-IoT / Normal tracking area update / Rejected / EPS service not allowed /EPS services not allowed	Χ	-	-
	in this PLMN			
22.5.17	NB-IoT / Attach Success /Normal tracking area update accepted / Periodic tracking area	X	-	-
	update T3412 Extended Value / PSM			
22.5.18	NB-IoT / Attach & Normal tracking area update Procedure / Success / without Idle eDRX	Χ	-	-
	parameters / With Idle eDRX parameters/ With and without Idle eDRX and PSM parameters			
22.5.20	NB-IoT/ UE in NB-S1 mode supporting control plane data back-off timer/ Service reject with	X	-	-
	extended wait time CP data/ Release with extended wait time CP data/ Attach accept with			
	extended wait time CP data			
22.5.21	NB-IoT / APN rate control for MO exception data	Χ	-	-
22.6.1	NB-IoT / UE routing of uplinks packets / User Plane / UE requested PDN disconnect	Χ	-	-
	procedure accepted by the network			
22.6.1a	NB-IoT / UE routing of uplinks packets / Control Plane	Χ	•	-
22.6.2	NB-IoT / UE requested bearer resource modification accepted by the network / Default EPS	Χ	-	-
	bearer context			
22.6.3	NB-IoT / UE requested bearer resource modification error handling (Resource modification	X	-	-
	not accepted by the network) / Expiry of timer T3481/ Default EPS bearer context			
22.6.5	NB-IoT / UE requested PDN connectivity procedure not accepted / UE requested PDN	X	-	-
	connectivity accepted Dual priority T3396 override UE requested PDN connectivity			
	accepted / Dual priority / T3346 override			
23.1.1	CloT / Control Plane MO and MT IP and non-IP Data Transfer / Serving PLMN Rate Control	X		-
	/ APN Rate Control			
23.1.2	CloT Optimization / Control Plane / MT and MO SMS Data Transfer	Χ		-
24.1.2	V2X Sidelink Communication / Pre-configured authorisation / Utilisation of the pre-	-	Χ	-
	configured resources / Transmission			
24.1.4	V2X Sidelink Communication/ Pre-configured authorisation / Utilisation of the pre-	-	Χ	-
	configured resources / Reception			
24.1.16	V2X Sidelink Communication/ Pre-configured authorisation / Utilisation of the pre-	-	Χ	-
	configured resources / CBR measurement			
24.1.19	V2X Sidelink Communication/ Pre-configured authorisation / Utilisation of the pre-	-	Χ	-
	configured resources / CBR measurement/Transmission based on CR limit			

The Test Suite in TTCN-3 is contained in multiple ASCII files which accompany the present document.

# Annex B (informative): Style Guides

#### B.1 Introduction

This annex is based on the style guide given in TS 34.123-3 [7], annex E but the language for UE conformance tests is TTCN-3.

# B.2 General Requirements for TTCN-3 Implementations

The TTCN-3 implementation for UE conformance tests shall be based on the following general design considerations:

- Even though it is not reflected in TTCN-3 anymore in UE conformance tests ASPs and PDUs will still be distinguished. This has impact on type definitions and naming conventions.
- In general, templates for UE conformance tests shall be separated for sending and receiving.
- Modified templates shall not be modified again.
- All local variables shall be declared at the beginning of a function;
   the order of declarations is:
  - local constants
  - local variables
  - local timers
- The purpose of the test case implementation is conformance testing.
- The common RAN5 approval process needs to be considered.

The TTCN-3 implementation for UE conformance tests shall fulfil the following requirements.

#### The implementation shall:

- follow ES 201 873-1 [13] (TTCN-3 Core Language) and ES 201 873-4 [27] (TTCN-3 Operational Semantics);
- be independent from interface specifications like TRI (ES 201 873-5 [28]) and TCI (ES 201 873-6 [29]) as well as from proprietary approaches;
- not use or rely on tool dependent features;
- support maintainability and extendibility;
- follow the naming conventions as defined below.

#### Further requirements:

- Usage of external functions should be avoided.
- Type definitions:
  - Existing ASN.1 type definitions contained in protocol specifications are imported from the respective standards. All other type definitions shall be done within TTCN-3.

# **B.3** Naming Conventions

Even though these are being used for TTCN-3 the naming conventions provided in the present document are mainly backward compatible to TTCN-2 as defined in TS 34.123-3 [7].

## B.3.1 Prefixes and Restrictions for TTCN-3 Objects

Table B.3.1: Prefixes used for TTCN-3 objects

TTCN object	Initial Letter	Prefix/ Postfix	Comment
TTCN module	upper case	(none)	
TTCN group	upper case	(none)	
function parameter	upper case	p_	
function running on a component	upper case	f	
local function (tree) not to be used by other modules	upper case	fl_	local function not to be used by other modules
external function	upper case	fx_	
altstep	upper case	a_	(including defaults)
test case selection expression			name as specified in TS 36.523-2 [2] shall be used
global constant	upper case	tsc_	(see note 1)
local constant	upper case	const_	local constant being defined in a function
Enumerated		(none)	there are no restrictions regarding enumerated types
type definition	upper case	_Type	(see note 7)
local variable	upper case	V_	(see note 6)
global (component) variable	upper case	VC_	(see note 2)
port type	upper case		
port name	upper case		
local timer	upper case	t_	
ASP template	upper case	cas_ cads_ car_ cadr_	send ASP modified (derived) send ASP receive ASP modified (derived) receive ASP
PDU template	upper case	cs_ cds_ cr_ cdr_	send PDU modified (derived) send PDU receive PDU modified (derived) receive PDU (see note 3)
CM template	upper case	cms_ cmr	send coordination message receive coordination message
Template (neither ASP nor PDU nor CM)	upper case	cs_ cds_ cr_ cdr_ crs_	send template modified (derived) send template receive template modified (derived) receive template templates for IEs used in both directions (see note 5)
test suite parameter (PICS)	upper case	pc_	(see note 8)
test suite parameter (PIXIT)	upper case	px_	(see note 8)
test case		TC_	(see note 4)

- NOTE 1: Global constants may be defined differently in imported modules (e.g. without any prefix and with lower case initial letter).
- NOTE 2: Global variables or timers are those defined within the TTCN-3 components. They are visible to all the functions run in the component.
- NOTE 3: Base template may have a second prefix:
  - 508: PDU as defined in TS 36.508 [3];
  - 108: PDU as defined in TS 34.108 [8].
- NOTE 4: Test case names will correspond to the clause in the prose that specifies the test purpose. E.g. TC\_8\_1.
- NOTE 5: Applicable only in case of "quasi-constant" definitions, e.g. to define a (constant) random pattern to be used for sending and receiving when the UE is configured in loopback mode.
- NOTE 6: Counter variables do not need to have a prefix.
- NOTE 7: Exceptions for type definitions:
  - ASP names are fully upper case letters and typically have postfix "\_REQ", "\_CNF" or "\_IND".
  - RRC protocol type definitions are extracted and imported from TS 36.331 [19]/TS 25.331 [36] and are therefore out of scope.
  - NAS protocol type definitions follow the names provided in the tabular notion of the standards and therefore do not have a "\_Type" postfix.
- NOTE 8: For clarification an additional postfix \_FDD/\_TDD can be added.
- B.3.2 Void
- B.3.3 Void

## B.3.4 Identifiers consisting of more than one Name

When identifiers are a concatenation of several words the words shall start with capital letters:

Further details are described in TS 34.123-3 [7], clause E.2.1.

## B.4 Implementation Issues

## B.4.1 Control part

Even though the control part may not be used in a test campaign but be overruled by the test management system it is used to provide the following information:

- All test cases contained in the test suite.
- For each test case:
  - Test case selection expression.

For maintenance reasons it shall be possible to generate the control part automatically by an appropriate tool.

## B.4.2 Top Level Test Case Definitions

The top level test case definitions run on the MTC exclusively. The tasks of these test case definitions are generally the same for each test case:

- Start guard timer.
- Create PTCs.
- Connect PTCs.

- Start PTCs.
- Wait for PTCs having finished.

Additionally the MTC may host the upper tester but this is left open to implementation.

For maintenance reasons it shall be possible to generate the top level test case definitions defined for the MTC automatically by an appropriate tool. To achieve this, the name of a function to be started on particular PTC need derived from the test case name:

e.g. the function for PTC\_A in test case TC\_XX\_YY\_ZZ shall be f\_TC\_XX\_YY\_ZZ\_A.

Cells are created in an off-state in the preambles of the corresponding PTCs while UE is in the switched off-state.

### **B.4.3** Inter Component Communication

Communication between PTCs or PTCs and the MTC can be done by messages or by build-in mechanisms as *done* and *kill*. For maintenance reasons and extendibility the inter component communication shall be encapsulated by TTCN-3 implementation.

## B.4.4 Encoding Information

See clause 8.1.

Encoding information may be provided and supported in TTCN-3 by grouping of type definitions and using the *encode* attribute.

## B.4.5 Verdict Assignment

In general the following rules shall be applied.

Table B.4.5-1: Rules for verdict assignment

Verdict	Rule
Pass	shall be assigned for each step defined in the prose of the test case
Fail	shall be assigned when there is a non-conformant signalling by the UE within the test body
Inconc	shall be assigned outside the test body and when it is not unequivocal whether a misbehaviour is
IIICOIIC	caused by non-conformity of the UE signalling
Error	In case of obvious programming or parameterisation errors (e.g. missing case in a select statement)

## B.4.5.1 PASS verdict assignment

The PASS verdicts are assigned by test cases or test case specific functions.

For generic test procedures as specified in 36.508 cl. 6.4.2, the preliminary pass is assigned directly after the procedure if all described in the procedure UL messages have been successfully received; this allows re-usage of these procedures for other purposes.

## B.4.5.2 FAIL or INCONC verdict assignment

The verdict FAIL or INCONC can be assigned in test cases, in the test case-specific function, in the common functions and in the default behaviour.

Test case or test case-specific function:

In normal cases the common function f\_EUTRA\_SetVerdictFailOrInconc or f\_UTRAN\_SetVerdictFailOrInconc shall be used to assign FAIL or INCONC depending on whether it is in the test body or outside of the body.

An exception is made in the NITZ test cases: TC 9.1.5.1 in 3GPP TS 36.523-1 [1], TC 9.4.10, TC 12.2.1.13, TC 12.2.1.14, TC 12.2.1.15 in 3GPP TS 34.123-1 [2], in the UE capability test cases: TC 8.4.5.1 in 3GPP TS 36.523-1 [1] and TC 8.1.5.7 in 3GPP TS 34.123-1 [2]: the function f\_SetVerdict is used in the test body to assign a FAIL verdict without stopping the execution of the test case.

If in test cases a verdict FAIL shall be assigned for watchdog timer timeouts this needs to be done explicitly.

#### **Common Functions:**

The majority of the common functions have no verdict assignment. If a verdicts assignment is required in some common functions, the common function f\_EUTRA\_SetVerdictFailOrInconc or f\_UTRAN\_SetVerdictFailOrInconc shall be used to assign FAIL or INCONC.

As an exception in the altstep a\_EUTRA\_RacingCond\_AwaitRrcMessage an INCONC is assigned when the RRC message and the L1/MAC indication are in the wrong order.

#### B.4.5.3 Verdict assignment in default behaviour

The default behaviour handles all events not being handled in test cases or functions. Whether the verdict FAIL or INCONC to be assigned in the default behaviour it depends very much on the port where the event occurs.

Table B.4.5.3-1: Verdict assignment in default behaviour upon test ports

Test port	Message	Comment	Verdict
SYS	SYSTEM_CTRL_CNF	unexpected confirmation	INCONC
SYSIND	SYSTEM_IND:	unspecific error at SS	INCONC
	Error indication		
	SYSTEM_IND:	(see note 1)	FAIL in the test body INCONC
	MAC indication		outside the test body
	SYSTEM_IND:	RachPreamble, SchedReq, UL_HARQ may	INCONC
	L1 indication	be repeated by the UE in case of transmission	
		errors	
		(see note 1)	
SRB	SRB_COMMON_IND	Any unexpected L3 signalling (see note 3)	FAIL in the test body INCONC
			outside the test body
NASCTRL	NAS_CTRL_CNF	unexpected confirmation	INCONC
DRB	DRB_COMMON_IND	L2 and combined tests (see note 2)	FAIL in the test body INCONC
			outside the test body
		pure signalling tests (see note 2)	INCONC
UT	UT_COMMON_CNF	unexpected confirmation	INCONC

NOTE 1: L1/MAC indications need to be enabled by the test case therefore they occur only when being relevant for the test case.

NOTE 2: L2 and combined tests can be distinguished from pure signalling tests by additional global information controlled by f\_EUTRA\_TestBody\_Set.

NOTE 3: Layer 3 signalling by definition covers NAS and RRC signalling i.e. in general unexpected RRC messages will cause a FAIL in the body of any NAS test case as well as unexpected NAS messages will cause a FAIL in the body of any RRC test case.

Table B.4.5.3-2: Verdict assignment in default behaviour when time-out

Timeout	Comment	Verdict		
any timer	unspecific timeout (see note)	INCONC		
NOTE: Local timers of test	Local timers of test cases or functions cannot be distinguished in the default behaviour.			

#### B.4.6 Default Behaviour

As experience from UMTS conformance tests there shall be one standard default behaviour for each component.

The following rules shall be applied:

- The standard default behaviour is activated during initialisation of the respective component. In normal cases a TTCN writer does not need to care about the default.

- In general there is only one default behaviour activated (i.e. the standard default behaviour).
- The standard default behaviour shall cover all ports and timers of the component.
- Whenever possible deviations from the standard default behaviour shall be implemented locally rather than by introducing a new default behaviour.

If for exceptional cases the standard default behaviour needs to be replaced by another default behaviour or another default behaviour needs to be activated on top, the TTCN writer is responsible:

- to avoid side effects;
- to restore the standard behaviour.

## B.4.7 Templates for Sending and Receiving

Templates used for sending and receiving shall be separated in general:

- A template shall be either for sending or for receiving; this shall be reflected in the prefix of the identifier.
- Send templates shall use no receive templates and vice versa.
- All parameters of a send template shall be restricted to:
  - values;
  - template (value);
  - template (omit).
- Parameters of receive templates may allow wildcards. They can be:
  - values;
  - unrestricted template parameters;
  - template parameters restricted to be present.
- The only exception to the above rule is for "quasi-constant" definitions, as described in note 5 of table B.3.1. Otherwise, even when the same data is expected for sending and receiving templates, there shall be different templates and the following rule shall be applied.
- The receive template is assigned the send template e.g.:
  - template My\_Type cr\_Template := cs\_Template
- This results in separate definitions for sending and receiving and improves maintainability.
- NOTE 1: For maintenance reasons, a send template shall never be derived from a receive template; and also a receive template shall never be assigned to a send template.
- NOTE 2: When a send template is assigned to a receive template, the formal parameters of the receive template must follow the rules of send templates (i.e. it shall only contain 'template (value)', 'template (omit)' or values only).

## B.4.8 Logging

In general no explicit log statements shall be used. As an exception log may be used to report unexpected situations in TTCN-3 like fatal programming error.

## B.4.8.1 Prose Step Numbers

Informative comments containing the prose steps defined in 36.523-1 should be implemented according to the following guidelines:

- They relate to the Expected Sequence steps in the prose
- They should not be placed in common functions
- They should only be placed in functions containing the test case body
- They should always start with //@siclog
- They should always finish with siclog@
- For single steps they should be in the form //@siclog "Step 1" siclog@
- For multiple steps (where several steps are completed in a common function), they should be in the form //@siclog "Steps 1 3" siclog@ i.e. Steps, space, first number, space, dash, space, second number
- They should be placed as close as possible, but always BEFORE, the line send/receive/function call
- The step number should also be included in any pass/fail verdict specified in the test case body
- If the step is listed as Void (or a group of steps) in the expected sequence, include the word Void in the comment.

Therefore the format of the comment should be:

//@siclog "Step[s] X [- Y] [Void]" siclog@

### B.4.9 Top level comments

No restriction is specified for the top level comments.

## B.4.10 Mapping of DRBs

LTE DRBs are mapped in TTCN according to the following rules:

- DRB1 is exclusively reserved for the default DRB and hence is always AM
- additional DRBs (AM or UM) may be assigned from DRB2 onward in any order
- there shall be no reconfiguration of a DRB from AM to UM or vice versa (unless a test case explicitly requires this); this especially means that DRB1 is never reconfigured to UM
- in general at the SS all DRBs needed by a test case may be configured at the beginning of the test case.

## B.5 Modularisation

Even though there are no specific rules how to apply modularisation in general some principles can be defined:

- Maintainability and extendibility:
  - Maintainability and extendibility are essential for definition of the modular structure.
- Granularity of modules:
  - Cyclic imports are forbidden in TTCN-3; this has impact on the extendibility:
    - The granularity of modules shall not be too small.
  - Too big modules are hard to handle and may cause increase of compilation time:
    - The granularity of modules shall not be too rough.

NOTE: These are only vague principles since there is no way to define what small or huge modules are.

- General module structure:
  - The following modularisation can be applied independent from the internal structure:
    - Type definitions: TTCN-3, ASN.1.
    - Component definitions.
    - Common Templates: component dependent, component independent.
    - Common behaviour: MTC, PTCs.
    - Test case specific templates.
    - Test case specific behaviour.
- Whether or how these module groups can further be sub-divided is implementation dependent and therefore out of scope of the present document.

# Annex C (informative): Design Principles

## C.1 ASP Design

All ASPs consist of a common part (defined as a TTCN-3 type) and a specific part.

All ASPs sent by the SS include timing information (SFN, subframe number) in the common part.

Only one ASP is defined per direction per port, but this ASP may contain a union of several sub-ASPs in the specific part.

In general a small number of common ASPs cover all functionality, although other ASPs may be introduced to simplify TTCN-3 implementation and improve readability. Recurrent SS changes, such as power level changes, security activation and MAC scheduling are handled in dedicated ASPs. In addition, special purpose ASPs are used to control special behaviour, for example in L2 tests.

Configuration ASPs re-use ASN.1 definitions defined in the core specs.

No encoding rules are specified for the configuration ASPs; how they are encoded is left up to the SS implementation.

Configuration ASPs are 'procedure-based', rather than 'protocol layer-based' and reflect the state transitions of the SS. The same ASPs are used for reconfiguration and for initial configuration. In the case of reconfiguration the semantics of omit is to keep the configuration as it is; therefore when an IE in a configuration may be left out this is done e.g. by setting the respective field to a special value "None".

Data ASPs for sending/receiving peer-to-peer PDUs and user data all have different ASPs for the different SAPs.

The common part includes (at least):

- Timing Info:
  - SFN.
  - Subframe number (optional).
  - Which timing to use will depend on the test procedure and ASP purpose.
- Control Info:
  - Confirmation Flag.

The RRC ASN.1 IEs used in the specific part of the configuration ASPs:

- are imported using the granularity at the channel structure level or below;
- allow the ASP to be organised according to SS requirements;
- have a name that relates to SS configuration.

The SS specific IEs used in the specific part of the configuration ASPs (i.e. those elements not imported from the RRC ASN.1):

- use a naming convention such that they are easily distinguishable from the RRC ASN.1 IEs;
- are defined in TTCN-3 (i.e. not in ASN.1).

## C.2 SS State Model

Figure C.2 shows the basic SS state model. It is basic in the sense that internally the SS may have more states; however, (re)configuration actions (state transitions in the model) should cause the SS to transit between the states defined below.

The following assumptions have been made about this state model:

- It presents a model of states in scope of a single cell. Hence, all configuration activities shall be performed in scope of a single cell.
- It depicts only SS states and SS (re)configuration actions between these states:
  - It does not show events which may trigger state transitions, e.g. L3 messages or procedures i.e. it is test case and L3 procedure agnostic.
  - It does not show any peer-to-peer (i.e. between SS and UE) messages.
- Triggers for state transitions are always SS configuration messages (ASPs) coming from the test suite:
  - L2 messages coming from the UE can only trigger internal SS sub-state transitions and semi-autonomous procedures.
- L1 and L2 procedures (e.g. random access procedure, scheduling, security activation steps) are semi-autonomously handled by the SS and after being pre-configured do not require interaction with the test case:
  - The majority of test cases do not need to worry about e.g. RA procedure and letting the SS handle it would greatly simplify test case definition and implementation.
  - There may be stringent time requirements in case of some procedures that can be hard to meet in a generic way in the test suite.
  - Semi-autonomous procedures should be flexibly configurable and should have a "manual" mode in which they are handled by the test suite in order to enable testing them. What is the desired level and way of control is FFS.

Most states are stationary states, i.e. the SS can stay in them for a long time or, after performing some procedures, returns to these states. However, there is one state (indicated by dashed lines) which is part of the AS security activation procedure and is transitional, i.e. the SS can only stay in it for a short time until a transition the next stationary state is triggered.

To make the diagram more readable, a separate state called *ANY\_STATE* has been introduced, together with some transitions. It shows which transitions are allowed at any point of time in any state.

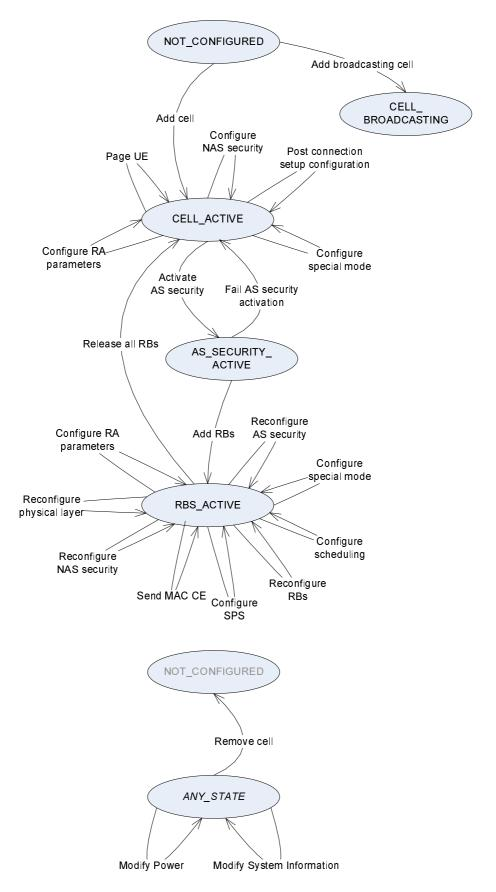


Figure C.2-1: Basic SS state model

Description of states.

Table C.2-1: Description of states

State	Description		
NOT_CONFIGURED	The cell does not exist (is not configured) in the SS		
CELL_BROADCASTING	Physical DL channels and signals configured		
	Initial cell configuration done: freq, BW, antennas, MIMO mode, power, etc.		
	Transport and logical channels configured for SI broadcast		
	Cell is broadcasting SI and downlink signals		
	NOTE 1: This type of cell is needed only to serve as a neighbouring cell for		
	measurement purposes, where full cell configuration does not need to be		
	specified. There is no need to be able to promote a broadcasting cell to a		
	full cell.		
	NOTE 2: It is currently open whether a separate cell type with limited		
	PRACH/RACH Rx capability is needed - this depends on whether a		
	justified use case is defined for such a cell type.		
CELL_ACTIVE	Cell configured to send and receive data from UE (fully functional)		
	SRB0 defined (default configuration specified in TS 36.508 [3])		
	SRB1 defined (default configuration specified in TS 36.508 [3])		
AS_SECURITY_ACTIVE	The SS has AS security (integrity protection and ciphering) active		
	NOTE 3: The SS needs to autonomously take care of a temporary state in which		
	integrity protection is applied to an outgoing SMC message, but ciphering		
	is not.		
RBS_ACTIVE	SRB2 and/or DRBs are configured for the UE (in addition to SRB0 and SRB1)		
ANY_STATE Represents any of the above states (except NOT_CONFIGURED)			

# Annex D (informative) TTCN-3 Definitions

## D.1 EUTRA\_ASP\_TypeDefs

Type definitions for configuration of the system simulator;

Common design principles:

Semantics of OMIT: for all TTCN-3 type definitions used in ASPs omit means "keep as it is" =>

- on initial configuration in general all fields shall be provided
- no default values for fields are foreseen
- if necessary non-existence of information shall be explicitly configured (e.g. with a union of "no configuration" and "configuration parameters"
- fields within structures imported from the core spec are excepted from this rule

### D.1.1 ASN1\_Container

Definitions containing ASN.1 types for backward compatibility;

NOTE 1: PCCH\_Message and BCCH\_DL\_SCH\_Message already have a critical extension mechanism by RRC type definition

NOTE 2: BCCH\_BCH\_Message contains the MIB and therefore is considered to be not extendable

NOTE 3: "simple types" are not considered: C\_RNTI, PhysCellId, CellIdentity, ARFCN\_ValueEUTRA

#### AntennaInfoDedicated\_R8andLater\_Type

TTCN-3 Record Type			
Name	AntennalnfoDedicated_R8andLater_Type		
Comment			
antennalnfo	AntennaInfoDedicated		
antennalnfo_v9	AntennaInfoDedicated_v92	opt	
20	0		

#### AntennalnfoDedicated\_R10andLater\_Type

TTCN-3 Record Type			
Name	AntennalnfoDedicated_R10andLater_Type		
Comment			
antennalnfo	AntennaInfoDedicated_r10		
antennalnfoUL	AntennaInfoUL_r10	opt	
antennalnfoDe	AntennaInfoDedicated_v10i	opt	
dicated_v10i0	0		
antennaInfoDe	AntennalnfoDedicated_v12	opt	
dicated_v1250	50		
antennalnfoDe	AntennaInfoDedicated_v14	opt	
dicated_v1430	30		

#### CQI\_ReportConfig\_R8andLater\_Type

TTCN-3 Record Type			
Name	CQI_ReportConfig_R8andLater_Type		
Comment			
cqi_ReportConf	CQI_ReportConfig		
ig			
cqi_ReportConf	CQI_ReportConfig_v920	opt	
ig v920			

# CQI\_ReportConfig\_R10andLater\_Type

TTCN-3 Record Type				
Name	CQI_ReportConfig_R10and	CQI_ReportConfig_R10andLater_Type		
Comment				
cqi_ReportConf	CQI_ReportConfig_r10		NOTE: field 'csi-SubframePatternConfig-r10' is not relevant as	
ig_r10			long as a cell is configured as SCell	
cqi_ReportConf ig_v1130	CQI_ReportConfig_v1130	opt		
cqi_ReportConf	CQI_ReportConfig_v1250	opt		

# PUCCH\_ConfigDedicated\_R8andLater\_Type

TTCN-3 Record	TTCN-3 Record Type			
Name	PUCCH_ConfigDedicated_R8andLater_Type			
Comment				
pucch_ConfigD edicated	PUCCH_ConfigDedicated			
pucch_ConfigD edicated_v102 0	PUCCH_ConfigDedicated_ v1020	opt		
pucch_ConfigD edicated_v113 0	PUCCH_ConfigDedicated_ v1130	opt		
pucch_ConfigD edicated_v125 0	PUCCH_ConfigDedicated_ v1250	opt		

# PUSCH\_ConfigDedicated\_R8andLater\_Type

TTCN-3 Record	TTCN-3 Record Type			
Name	PUSCH_ConfigDedicated_R8andLater_Type			
Comment				
pusch_ConfigD edicated	PUSCH_ConfigDedicated		in case of CA beta offset shall be the same for the PCell and the associated SCells	
pusch_ConfigD edicated_v102 0	PUSCH_ConfigDedicated_ v1020	opt	optionally present for Rel 10 cells (normal or CA); in case of CA beta offset shall be the same for the PCell and the associated SCells	
pusch_ConfigD edicated_v113 0	PUSCH_ConfigDedicated_ v1130	opt		
pusch_ConfigD edicated_v125 0	PUSCH_ConfigDedicated_ v1250	opt		

#### UplinkPowerControlCommon\_R8andLater\_Type

TTCN-3 Record	TTCN-3 Record Type			
Name	UplinkPowerControlCommon_R8andLater_Type			
Comment				
uplinkPowerCo ntrolCommon	UplinkPowerControlCommo n			
uplinkPowerCo ntrolCommon_ v1020	UplinkPowerControlCommo n_v1020	opt	optionally present for Rel 10 cells (normal or CA); NOTE: 'p0-NominalPUCCH', 'deltaFList-PUCCH', 'deltaPreambleMsg3' and 'UplinkPowerControlCommon-v1020' are not relevant as long as a cell is configured as SCell	
uplinkPowerCo ntrolCommonS Cell_v1130	UplinkPowerControlCommo nSCell_v1130	opt	only present when cell is configured as Rel 11 or later Scell	
uplinkPowerCo ntrolCommonP SCell_r12	UplinkPowerControlCommo nPSCell_r12	opt		

# UplinkPowerControlDedicated\_R8andLater\_Type

TTCN-3 Record	TTCN-3 Record Type			
Name	UplinkPowerControlDedicated_R8andLater_Type			
Comment				
uplinkPowerCo ntrolDedicated	UplinkPowerControlDedicat ed			
uplinkPowerCo ntrolDedicated_ v1020	UplinkPowerControlDedicat ed_v1020	opt	optionally present for Rel 10 cells (normal or CA); NOTE: field 'p0-UE-PUCCH' is not relevant as long as a cell is configured as SCell	
pathlossRefere nceLinking	SCellPathlossReferenceLinking Type	opt	NOTE: relevant only as long as a cell is configured as SCell	
uplinkPowerCo ntrolDedicated_ v1130	UplinkPowerControlDedicat ed_v1130	opt		
uplinkPowerCo ntrolDedicated_ v1250	UplinkPowerControlDedicat ed_v1250	opt		

# $Sounding RS\_UL\_Config Dedicated\_R8 and Later\_Type$

TTCN-3 Record	TTCN-3 Record Type			
Name	SoundingRS_UL_ConfigDedicated_R8andLater_Type			
Comment				
soundingRS_U L_ConfigDedic ated	SoundingRS_UL_ConfigDe dicated	opt		
soundingRS_U L_ConfigDedic ated_v1020	SoundingRS_UL_ConfigDe dicated_v1020	opt		
soundingRS_U L_ConfigDedic atedAperiodic_r 10	SoundingRS_UL_ConfigDe dicatedAperiodic_r10	opt		

#### SchedulingRequestConfig\_R8andLater\_Type

TTCN-3 Record	TTCN-3 Record Type			
Name	SchedulingRequestConfig_	R8and	ILater_Type	
Comment				
schedulingReq uestConfig	SchedulingRequestConfig			
schedulingReq uestConfig_v10 20	SchedulingRequestConfig_ v1020	opt		

#### TDD\_Config\_R8andLater\_Type

TTCN-3 Record	Туре		
Name	TDD_Config_R8andLater_T	уре	
Comment			
R8	TDD_Config		
tdd_Config_v11 30	TDD_Config_v1130	opt	

# RACH\_ConfigCommon\_R8andLater\_Type

TTCN-3 Record	TTCN-3 Record Type			
Name	RACH_ConfigCommon_R8andLater_Type			
Comment				
rach_ConfigCo mmon	RACH_ConfigCommon		All parameters in RACH_ConfigCommonScell_r11 are covered by RACH_ConfigCommon; RACH_ConfigCommon will be used in Scell also for a complete set of RACH parameters both when configured as a Scell or normal RACH procedure when it seazes to exist as Scell; when cell is configured as Scell, additional parameters shall be ignored by SS	
rach_ConfigCo mmon_v1250	RACH_ConfigCommon_v1 250	opt		

#### TDD\_Config\_Type

TTCN-3 Union T	уре
Name	TDD_Config_Type
Comment	
R8andLater	TDD Config R8andLater Type

#### AntennalnfoCommon\_Type

TTCN-3 Union T	ype	
Name	AntennalnfoCommon_Type	
Comment		
R8	AntennaInfoCommon	

# AntennalnfoDedicated\_Type

TTCN-3 Union 1	Гуре
Name	AntennalnfoDedicated_Type
Comment	NOTE: acc. to Cond Al-r8/Al-r10 of PhysicalConfigDedicated 'antennalnfo'/'antennalnfo-v920' and 'antennalnfo-r10' are mutual exclusive
R8andLater	AntennalnfoDedicated_R8andLat er_Type
R10andLater	AntennaInfoDedicated R10andLa ter Type

#### PHICH\_Config\_Type

TTCN-3 Union T	уре
Name	PHICH_Config_Type
Comment	
R8	PHICH_Config

#### PRACH\_Config\_Type

TTCN-3 Union Type		
Name	PRACH_Config_Type	
Comment		
R8andLater	PRACH Config R8andLater Typ	
	<u>e</u>	

# PRACH\_Config\_R8andLater\_Type

TTCN-3 Record	Туре		
Name	PRACH_Config_R8andLate	r_ <b>Typ</b>	e
Comment	SS shall ignore IE PRACH_C	onfig i	f PRACH_Config_v1430 is present and preamble set to be used
	as per parameters in PRACH	_Confi	g_v1430
prach_Config	PRACH_Config		
prach_Config_v	PRACH_Config_v1310	opt	
1310			
prach_Config_v	PRACH_Config_v1430	opt	
1430	-		

#### PUCCH\_ConfigCommon\_Type

TTCN-3 Union Type		
Name	PUCCH_ConfigCommon_Type	
Comment		
R8andLater	PUCCH ConfigCommon R8andL ater Type	

# PUCCH\_ConfigCommon\_R8andLater\_Type

TTCN-3 Record	TTCN-3 Record Type		
Name	PUCCH_ConfigCommon_R8andLater_Type		
Comment			
pucch_ConfigC	PUCCH_ConfigCommon		
ommon			
pucch_ConfigC	PUCCH_ConfigCommon_v	opt	
ommon_v1310	1310		

#### PUCCH\_ConfigDedicated\_Type

TTCN-3 Union Type		
Name	PUCCH_ConfigDedicated_Type	
Comment		
R8andLater	PUCCH_ConfigDedicated_R8and	
	Later_Type	
R13andLater	PUCCH ConfigDedicated R13an	
	dLater_Type	

#### PUCCH\_ConfigDedicated\_R13andLater\_Type

TTCN-3 Record Type			
Name	PUCCH_ConfigDedicated_R	13and	ILater_Type
Comment			
pucch_ConfigD	PUCCH_ConfigDedicated_r		E-UTRAN configures pucch-ConfigDedicated-r13 only if pucch-
edicated_r13	13		ConfigDedicated is not configured

#### PUSCH\_ConfigCommon\_Type

TTCN-3 Union Type		
Name	PUSCH_ConfigCommon_Type	
Comment		
R8andLater	PUSCH ConfigCommon R8andL ater_Type	

#### PUSCH\_ConfigCommon\_R8andLater\_Type

TTCN-3 Record	TTCN-3 Record Type		
Name	PUSCH_ConfigCommon_R	8andL	ater_Type
Comment			
pusch_ConfigC	PUSCH_ConfigCommon		
ommon	-		
pusch_ConfigC	PUSCH_ConfigCommon_v	opt	
ommon_v1270	1270		
pusch_ConfigC	PUSCH_ConfigCommon_v	opt	
ommon_v1310	1310	,	

#### PUSCH\_ConfigDedicated\_Type

TTCN-3 Union T	TTCN-3 Union Type	
Name	PUSCH_ConfigDedicated_Type	
Comment		
R8andLater	PUSCH_ConfigDedicated_R8and Later_Type	
R13andLater	PUSCH ConfigDedicated R13an dLater_Type	

#### PUSCH\_ConfigDedicated\_R13andLater\_Type

TTCN-3 Record	TTCN-3 Record Type			
Name	PUSCH_ConfigDedicated_R13andLater_Type			
Comment				
pusch_ConfigD edicated_r13	PUSCH_ConfigDedicated_r 13		E-UTRAN configures pusch-ConfigDedicated-r13 only if pusch-ConfigDedicated is not configured	
pusch_ConfigD edicated_v143 0	PUSCH_ConfigDedicated_ v1430	opt		

#### $Sounding RS\_UL\_Config Common\_Type$

TTCN-3 Union T	уре
Name	SoundingRS_UL_ConfigCommon_Type
Comment	
R8	SoundingRS_UL_ConfigCommon

# $Sounding RS\_UL\_Config Dedicated\_Type$

TTCN-3 Union T	TTCN-3 Union Type	
Name	SoundingRS_UL_ConfigDedicated_Type	
Comment		
R8andLater	SoundingRS UL ConfigDedicate	
	d R8andLater Type	

#### SchedulingRequestConfig\_Type

TTCN-3 Union Type	
Name	SchedulingRequestConfig_Type
Comment	
R8andLater	SchedulingRequestConfig R8and Later_Type

#### CQI\_ReportConfig\_Type

TTCN-3 Union T	TTCN-3 Union Type	
Name	CQI_ReportConfig_Type	
Comment	NOTE: acc. to Cond CQI-r8/CQI-r10 of PhysicalConfigDedicated 'cgi-ReportConfig'/'cqi-ReportConfig-	
	v920' and 'cqi-ReportConfig-r10' are mutual exclusive	
R8andLater	CQI ReportConfig R8andLater T	
	<u>ype</u>	
R10andLater	CQI ReportConfig R10andLater	
	<u>Type</u>	

# RACH\_ConfigCommon\_Type

TTCN-3 Union Type	
Name	RACH_ConfigCommon_Type
Comment	
R8andLater	RACH_ConfigCommon_R8andLa ter_Type

#### RACH\_ConfigDedicated\_Type

TTCN-3 Union T	TTCN-3 Union Type	
Name	RACH_ConfigDedicated_Type	
Comment		
R8	RACH_ConfigDedicated	

# MeasGapConfig\_R8andLater\_Type

TTCN-3 Record Type			
Name	MeasGapConfig_R8andLater_Type		
Comment			
measGapConfi g	MeasGapConfig		
mgta	boolean	opt	measurement gap timing advance for ENDC according to TS 36.331: omit means false at initial configuration and "keep as it is" otherwise

# MeasGapConfig\_Type

TTCN-3 Union T	TTCN-3 Union Type	
Name	MeasGapConfig_Type	
Comment		
R8andLater	MeasGapConfig R8andLater Ty	
	<u>pe</u>	

#### PDCP\_Config\_Type

TTCN-3 Union Type		
Name	PDCP_Config_Type	
Comment		
R8	PDCP_Config	

#### UL\_AM\_RLC\_Type

TTCN-3 Union T	ype	
Name	UL_AM_RLC_Type	
Comment		
R8	UL_AM_RLC	

#### DL\_AM\_RLC\_Type

TTCN-3 Union T	уре
Name	DL_AM_RLC_Type
Comment	
R8	DL_AM_RLC

#### UL\_UM\_RLC\_Type

TTCN-3 Union Type	
Name	UL_UM_RLC_Type
Comment	
R8	UL_UM_RLC

#### DL\_UM\_RLC\_Type

TTCN-3 Union T	уре
Name	DL_UM_RLC_Type
Comment	
R8	DL UM RLC

# TTI\_BundlingConfig\_R8andLater\_Type

TTCN-3 Record Type			
Name	TTI_BundlingConfig_R8and	Later	_Туре
Comment			
TTI_BundlingE nabled	TTI_Bundling_Type		
E_HARQ_Patte	E HARQ Pattern r12 Typ	opt	

# TTI\_BundlingConfig\_Type

TTCN-3 Union Type		
Name	TTI_BundlingConfig_Type	
Comment		
R8	boolean	
R8andLater	TTI BundlingConfig R8andLater	
	Type	

#### DRX\_Config\_R8andLater\_Type

TTCN-3 Record Type			
Name	DRX_Config_R8andLater_T	уре	
Comment			
R8	DRX_Config	opt	
R13	DRX_Config_r13_Type	opt	
EDRX_CycleSt	EDRX_CycleStartOffset_r1	opt	
artOffset_r13	3 Type		

# DRX\_Config\_Type

TTCN-3 Union Type		
Name	DRX_Config_Type	
Comment		
R8andLater	DRX_Config_R8andLater_Type	

#### SpsConfigurationDL\_Type

TTCN-3 Union Type		
Name	SpsConfigurationDL_Type	
Comment		
R8	SPS_ConfigDL.setup	

# SpsConfigurationUL\_Type

TTCN-3 Union Type		
Name	SpsConfigurationUL_Type	
Comment		
R8	SPS_ConfigUL.setup	

#### UplinkPowerControlCommon\_Type

TTCN-3 Union Type		
Name	UplinkPowerControlCommon_Type	
Comment		
R8andLater	UplinkPowerControlCommon_R8 andLater Type	

#### UplinkPowerControlDedicated\_Type

TTCN-3 Union Type		
Name	UplinkPowerControlDedicated_Type	
Comment		
R8andLater	UplinkPowerControlDedicated_R8 andLater Type	

# D.1.2 System\_Configuration

Formal ASP Definitions for system configuration

# SystemRequest\_Type

TTCN-3 Union T	уре	
Name	SystemRequest_Type	
Comment		
Cell	CellConfigRequest Type	configure/release a cell
CellAttenuation	CellAttenuationList Type	power attenuation for one or several cells;
List		all cells included in the list shall be changed at the same time;
		all cells in the list shall reach the new cell power within a
		maximum of 100ms (10 frames) acc. to the tolerances given in TS 36.508
		NOTE: In the common ASP part the Cellid shall be set
		- to the cell the timing information refers to if activation time shall
		be applied
		- to eutra_Cell_NonSpecific when there is no activation time
RadioBearerLis	RadioBearerList_Type	configure/release one or several SRBs and/or DRBs
t		NOTE: RBs are not configured in an SCell
EnquireTiming	Null Type	get SFN and sub-frame number for this cell
AS_Security	AS Security Type SpsConfig Type	StartRestart/Release of AS security
Sps	PagingTrigger_Type	to configure/activate or release semi-persistent scheduling to trigger SS to send paging at the given paging occasion (as
Paging	<u>r aging mgger Type</u>	calculated in TTCN)
L1MacIndCtrl	L1Mac_IndicationControl_Type	to configure SS to generate indications for L1/MAC events
RlcIndCtrl	Rlc IndicationControl Type	to configure SS to generate indications for RLC events
PdcpCount	PDCP_CountReq_Type	to set or enquire PDCP COUNT for one ore more RBs
PdcpHandover	PDCP HandoverControlReq Typ	to inform the target cell about the handover
Control	<u>e</u>	
L1_TestMode	L1 TestMode Type	To Set L1/MAC in special Test modes e.g. DL CRC, PHICH etc
PdcchOrder	RA_PDCCH_Order_Type	to configure SS to transmit a PDCCH order with configured C-
		RNTI to the UE to trigger RA procedure;
		result in DCI Format 1A transmission as in TS 36.212, clause
		5.3.3.1.3
ActivateScell	ActivateScell Type	to configure SS to transmit a MAC control Element to activate an
		Scell
MbmsConfig	MBMS_Config_Type	Configuration of PMCH/MCCH/MTCH for eMBMS
PDCCH_MCC	PDCCH MCCH ChangeNotificati	To trigger SS to send MCCH change notification at the given
H_ChangeNotif ication	on Type	SFN/subframe (as calculated in TTCN)
MSI_Config	MSI Config Type	Configuration of MSI in MBMS normal mode to be included by
Wol_ooning	Mor Coming Type	the SS in the first subframe allocated to the MCH within the MCH
		scheduling period;
		uses MRB_ID option in routing info and logical channel ID is
		omitted
UE_Cat_Info	UE CategoryInfo Type	provides UE category info to SS; to be used e.g. for
		determination of Nsoft bits for rate matching
OCNG_Config	OCNG Config Type	To be configured in SS after preamble in MAC TBS test cases  Provides SS Mode for Activating/Releasing OCNG configuration
OCING_Coming	OCING Corning Type	in the cell
PdcchTddConfi	PDCCH TDD ConfigOrder Type	To trigger SS to send DCI 1C message(s) from a given
gOrder		SFN/subframe (as calculated in TTCN) over PDCCH with CRC
		scrambled by the eIMTA-RNTI,
		to indicate the eIMTA-UL/DL-configuration.
		The SS shall set the DCI 1C content according to
Directledication	Directly direction lefe Trigger Trigg	eimta_UL_DL_ConfigIndex_r12 provided in EIMTA_Config
DirectIndication Info	<u>DirectIndicationInfoTrigger Type</u>	To Trigger SS to transmit a Direct Indication information using DCI command 6_2 and including the 8 bits in the DCI command
LAA_Subframe	LAA_SubframeConfiguration_Typ	to trigger transmission of DCI format 1C transmitted for CC-RNTI
Configuration	e	to configure subframe configuration for frame structure type 3
MultipleUlSps	MultipleUISpsConfig Type	to configure/activate or release multiple semi-persistent
·		scheduling

# SystemConfirm\_Type

TTCN-3 Union T	TTCN-3 Union Type			
Name	SystemConfirm_Type			
Comment	confirmations for system configuration;			
	in general to be sent after the configuration has been done			
Cell	Null Type	(no further parameters from SS)		
CellAttenuation	Null_Type	(no further parameters from SS)		
List		NOTE 1:		
		the confirmation shall be sent when all cells have changed power		
		levels		
		NOTE 2:		
		for the CellId in the common ASP part the same rules are applied		
D !! D !!	N. II -	as for the SYSTEM REQ		
RadioBearerLis	Null Type	(no further parameters from SS)		
t	N. H. T.	OFN		
EnquireTiming	Null Type	SFN and sub-frame number are included in the TimingInfo		
AS_Security	Null_Type	(no further parameters from SS)		
Sps	Null Type	(no further parameters from SS)		
Paging	Null_Type	normally not needed but defined for completeness		
L1MacIndCtrl	Null_Type	(no further parameters from SS)		
RIcIndCtrl	Null_Type	(no further parameters from SS)		
PdcpCount	PDCP CountCnf Type	as response to 'Get' a list is returned containing COUNT		
D	N. II T	information for the requested RBs		
PdcpHandover	Null Type	confirmation for PDCP handover control		
Control L1 TestMode	Null Type	confirmation for L1 test mode		
PdcchOrder	Null Type	confirmation for PDCCH Order		
	Null_Type			
ActivateScell	Null Type	confirmation for ActivateScell		
MbmsConfig	Null_Type	confirmation for MbmsConfig		
PDCCH_MCC	Null Type	normally not needed but defined for completeness		
H_ChangeNotif ication				
MSI_Config	Null_Type	confirmation for explicit MSI Configuration		
UE_Cat_Info	Null_Type	confirmation for UE CAT info		
OCNG_Config	Null_Type	Confirmation of OCNG configuration		
DirectIndication	Null Type	Confirmation of Ocing configuration  Confirmation of DirectIndicationInfo		
Info	<u>INUII TYPE</u>	Committation of Directificationiffic		

# SystemIndication\_Type

TTCN-3 Union T	- уре	
Name	SystemIndication_Type	
Comment		
Error	charstring	indicates an error situation in SS; is not explicitly handled in TTCN but causes an INCONC due to default behaviour; an additional error code can be signalled in the common part of the ASP; SS shall raise an error in case of - Invalid TimingInfo for TDD - Contradiction of periodic UL grants and TDD configuration - Data scheduled for the same TTI does not fit into an available transport block (NOTE: additional cases may occur)
RachPreamble	RachPreamble Type	RACH preamble being sent by the UE In case of Preamble repetition (BL/CE UE under test) the SS sends one indication after reception of all preamble repetitions of a preamble attempt based on the CE level of UE.
SchedReq	Null Type	indication for scheduling request sent by the UE In case of HARQ repetition (PUCCH Repetition of BL/CE UE under test) the SS sends one SI indication after reception of all PUCCH repetitions based on the CE level of UE
BSR	BSR_Type	to report the Buffer/Extended Buffer status report, Sidelink Buffer Status Report or Truncated Sidelink Buffer Status Report being received
UL_HARQ	HARQ Type	to report the UL HARQ as received on PUCCH[TTI] for corresponding DL transmission in TTI-x, where x is normally 4.  In case of HARQ repetition (PUCCH/PUSCH Repetition of BL/CE UE under test) the SS sends one HARQ indication after reception of all PUCCH/PUSCH repetitions based on the CE level of UE
C_RNTI	C_RNTI	indicates C-RNTI being contained in a MAC PDU sent by the UE
PHR	PHR Type	to report the Power headroom report received
HarqError	HarqError Type	indicates detection of HARQ error:  1. HARQ CRC error for UL data  2. HARQ NACK from the UE unless SS is configured to report HARQ ACK/NACK In case of HARQ repetition (PUCCH/PUSCH Repetition of BL/CE UE under test) the SS sends one HARQ indication after reception of all PUCCH/PUSCH repetitions based on the CE level of UE
RlcDiscardInd	RlcDiscardInd Type	indicates e.g. discarded PDUs
PeriodicRI	RI_Type	indicates periodic Rank Indicator (RI) reported by the UE on PUCCH or PUSCH; periodic CQI/PMI/RI Reporting is semi-statically configured at the UE by higher layers (see TS 36.213 clause 7.2.2); aperiodic reporting acc. to TS 36.213 clause 7.2.1 shall not be indicated NOTE:  Acc. to TS 36.213 clause 7.2 aperiodic reporting has higher precedence than periodic reporting;  => as working assumption the CQI request field in DCI format 0 is expected to be 0 for UL grants assigned by the SS i.e. aperiodic reporting acc. to TS 213 clause 7.2.1 does not happen In case of RI repetition (PUCCH/PUSCH Repetition of BL/CE UE under test) the SS sends one RI indication after reception of all PUCCH/PUSCH repetitions based on the CE level of UE
EPHR	MAC CTRL ExtPowerHeadRoo m_Type	indicates Extended Power headroom report reported by the UE
CqiInd SrsInd	Null Type  SRSInd Type	indicates periodic CQI reported by the UE - NOTE: Report CQI value is currently not required  Indicates start or stop of Type 0 SRS reception on configured
		periodic SRS resources
DC_PHR	MAC_CTRL_DC_PowerHeadRoo m_Type	indicates Dual Connectivity Power headroom report reported by the UE

# D.1.3 Cell\_Configuration

Specific Info for Cell Configuration Primitive

# D.1.3.1 Cell\_Configuration\_Common

#### **Cell\_Configuration\_Common: Basic Type Definitions**

TTCN-3 Basic Types				
EUTRA_FDD_Info_Type	Null_Type	no further parameters defined for FDD		
CfiValue_Type	integer (13)			

#### CellConfigRequest\_Type

TTCN-3 Union T	TTCN-3 Union Type		
Name	CellConfigRequest_Type		
Comment			
AddOrReconfig ure	CellConfigInfo_Type	for cell configuration: CellId: identifier of the cell to be configured RoutingInfo: None TimingInfo: Now (for initial configuration and for reconfiguration in general) ControlInfo: CnfFlag:=true; FollowOnFlag:=false (in general)	
Release	Null Type	to remove a cell completely - CellId: identifier of the cell to be released; eutra_Cell_NonSpecific, in case all cells shall be released RoutingInfo: None TimingInfo: Now ControlInfo: CnfFlag:=true; FollowOnFlag:=false (in general)	

#### CellConfigInfo\_Type

TTCN-3 Record Type			
Name	CellConfigInfo_Type		
Comment			onfiguration or reconfiguration; ans 'keep configuration as it is'
Basic	BasicCellConfig_Type	opt	basic information for a cell (e.g. broadcasting)
Active	ActiveCellConfig Type	opt	add. configuration for active cell (i.e. cell being capable to receive RACH preamble)

#### CellConfigCapability\_Type

TTCN-3 Enumerated Type				
Name	CellConfigCapability_Type			
Comment	capabilities of a cell acc. to the initial condition of a test case			
broadcastOnlyCell	no detection of RACH preambles required; cell is only broadcasting			
minimumUplinkCell	detection of RACH preambles required but not any further RX capability			
fullCell	full TX and RX capabilities			

# CA\_CellInitialConfig\_Type

TTCN-3 Enumerated 1	TTCN-3 Enumerated Type				
Name	CA_CellInitialConfig_Type				
Comment					
PCell	The cell when added as a component carrier (CC) in CA scenario for first time will be configured as an PCell				
Scell_Active	The cell when added as a component carrier (CC) in CA scenario for first time will be configured as an SCell, and when configured as Scell, it may be activated, 36.508 clause 6.3.4				
Scell_Inactive	The cell when added as a component carrier (CC) in CA scenario for first time will be configured as an SCell, and when configured as Scell, it will never be activated, 36.508 clause 6.3.4				
PScell	The cell when added as a component carrier (CC) in CA-Dual connectivity scenario for first time will be configured as a PSCell. PSCell is always active like PCell				

# BasicCellConfig\_Type

TTCN-3 Record	Type		
Name	BasicCellConfig_Type		
Comment			
ConfigCapabilit y	CellConfigCapability_Type	opt	mandatory for the initial configuration; to be omitted afterwards
StaticCellInfo	StaticCellInfo Type	opt	Common information which does not change during a test
PhysicalLayerC	PhysicalLayerConfigDL Ty	opt	default settings regarding physical control channels: PCFICH,
onfigDL	pe	•	PHICH, PDCCH
InitialCellPower	InitialCellPower_Type	opt	reference cell power for the RS of each antenna in DL NOTE 1:
			the power of the RS of an antenna may be reduced by antenna specific configuration NOTE 2:
			in general the power may be adjusted on a per resource element basis
			=> all physical channel/signal power settings shall be adjusted relatively to the RS;
			if there are more than one TX antennas each one may have its
			own attenuation;
			independently from those relative power settings the cell power can easily be adjusted by just changing the reference power
BcchConfig	BcchConfig Type	opt	configuration of BCCH/BCH; SS is triggered to configure
Beencoming	Beenconing Type	Opt	RLC/MAC regardingly;
			BCCH data on the PDSCH is distinguished by the SI-RNTI PBCH: MIB:
			PDSCH: scheduling and resource allocation; SIBs
PcchConfig	PcchConfig Type	opt	configuration of PCCH/PCH; SS is triggered to configure RLC/MAC regardingly;
			PCCH data on the PDSCH is distinguished by the P-RNTI
			(needed even to modify SI => shall be configured for
			ČELL_BROADCASTING)
CA_CellInitialC	CA CellInitialConfig Type	opt	capability of a cell when added as a CC in CA scenario.
onfig			1. Provided at the initial configuration of a cell in CA test cases;
			to be omitted afterwards;
DDD och Config	Bcch_BRConfig_Type	ont	Always omit for a cell which remains normal non CA cell configuration of BCCH_BR/BCH; SS is triggered to configure
BRBcchConfig	BCCH BRCOHIG Type	opt	RLC/MAC regardingly;
			BCCH_BR data on the PDSCH is follows fixed schedule hence
			no SI-RNTI DCI sent
			PBCH: MIB;
			PDSCH: scheduling and resource allocation; SIBs
LAA_SCellConf	LAA_SCellConfiguration_r1	opt	LAA specific information provided if the cell is being configured
iguration	3		as Scell with frame structure 3 i.e. in Unlicensed band
LAA_SCellConf	LAA_SCellConfiguration_v1	opt	LAA specific information provided if the cell is being configured
iguration_v143	430		as Scell with frame structure 3 i.e. in Unlicensed band
0			with ULLAA . It is optionally present if CrossCarrierScheduledCellsList_Type is not present or
			configured as own, other wise not present
		l	Configured as Own, Other wise not present

# ActiveCellConfig\_Type

TTCN-3 Record	TTCN-3 Record Type			
Name	ActiveCellConfig_Type			
Comment				
C_RNTI	C_RNTI	opt	(pre-)configured C-RNTI;	
			affects scrambling of PDSCH/PUSCH and CRC of PDCCH(s); shall be used implicitly in RACH procedure (i.e. as CE in RAR)	
PhysicalLayerC	PhysicalLayerConfigUL Ty	opt	parameters for PRACH, PUCCH, PUSCH	
onfigUL	<u>pe</u>	-	Omitted when no UL frequency is applied to the band	
RachProcedure	RachProcedureConfig Typ	opt	to configure the SS's behaviour for the RACH procedure	
Config	<u>e</u>		Omitted when no UL frequency is applied to the band	
CcchDcchDtch	CcchDcchDtchConfig_Type	opt	Parameters related to CCCH/DCCH/DTCH in UL and DL	
Config				
ServingCellCon	ServingCellConfig Type	opt	not present as long as the cell is 'normal' cell (i.e. does not act as	
fig			a carrier component in CA);	
			present to configure cell for CA (Pcell or SCell);	
			in general at initial configuration 'ServingCellInfo' is omit;	
			after sending/scheduling the RRCConnectionReconfiguration	
			adding 1 or more cells for CA 'ServingCellInfo' is provided for the	
			cell which gets Pcell and for the cell which gets SCell	
SciScheduling	SciSchedulingConfig_Type	opt	Parameters related to SideLink scheduling SCI format 0	
Config				
EIMTA_Config	EIMTA Config Type	opt	Parameters related to eIMTA in UL and DL	
CE_Mode	CE Mode r13 Type	opt	Indicates the CE mode as specified in TS 36.213 It is FFS if this can be ignored by SS	

# StaticCellInfo\_Type

TTCN-3 Reco	TTCN-3 Record Type			
Name	StaticCellInfo_Type	StaticCellInfo_Type		
Comment	Common information which (in therefore all fields are manda		lly) does not change during a test;	
Common	CommonStaticCellInfo_Typ e			
Downlink	DownlinkStaticCellInfo Typ			
Uplink	UplinkStaticCellInfo_Type	opt	NOTE: for TDD UL and DL are using the same parameters Omitted when no UL frequency is applied to the band	

# CommonStaticCellInfo\_Type

TTCN-3 Record	TTCN-3 Record Type			
Name	CommonStaticCellInfo_Ty	CommonStaticCellInfo_Type		
Comment	information common for UL	and DL	; all fields are mandatory	
RAT	EUTRA RAT Type		FDD or TDD; FDD/TDD specific parameters	
PhysicalCellId	PhysCellId		N(cell, ID): imported from core spec; -> cell specific reference signals (non-MBSFN) -> scrambling of all DL physical channels: PBCH, PCFICH, PDCCH, PHICH and PDSCH (together with nRNTI)	
eNB_CellId	CellIdentity	opt	Placeholder for Cell identity (28 bits): eNB (20bits) and cell identity (8bits). The use of that field is for future usage and omit for the time being	
EutraBand	integer		NOTE: in 3G there are overlapping bands therefore the band needs to be provided; in EUTRA it is provided as well to be extendable in the future	
CellTimingInfo	CellTimingInfo_Type			

# EUTRA\_TDD\_Info\_Type

TTCN-3 Record	Туре	
Name	EUTRA_TDD_Info_Type	
Comment		
Configuration	TDD Config Type	TDD_Config acc. to RRC ASN.1 (acc. TS 36.331, clause 6.3.2)

#### EUTRA\_HalfDuplexFDD\_Info\_Type

TTCN-3 Record	TTCN-3 Record Type				
Name	EUTRA_HalfDuplexFDD_Info_Type				
Comment	NOTE: No specific elements required				
	When UE is FDD Type B Half-Duplex				
	SS shall restrict non-explicitly scheduled UL data transmission in subframe 2 and DL transmission in subframe 8. This results in				
	UL HARQ feedback in subframe 2, DL HARQ feedback in subframe 6, UL grant allocation in subframe				
	8.				
	SS shall obey explicit scheduling.				

### EUTRA\_RAT\_Type

TTCN-3 Union T	TTCN-3 Union Type		
Name	EUTRA_RAT_Type		
Comment	specifies RAT type and frame struct	ure (TS 36.211, clause 4)	
FDD	EUTRA FDD Info Type		
TDD	EUTRA TDD Info Type		
HalfDuplexFDD	EUTRA HalfDuplexFDD Info Ty		
	<u>pe</u>		

# DownlinkStaticCellInfo\_Type

TTCN-3 Record Type			
Name	DownlinkStaticCellInfo_Type		
Comment	DL Static Info		
Earfcn	integer	DL-EARFCN as defined in TS 36.101	
Bandwidth	DI_Bandwidth_Type	N(DL, RB) = 6110 (6, 15, 25, 50, 75, 100)	
RBSize	EUTRA_RBSize_Type	may be skipped assuming normal sub-carrier spacing => N(RB, SC) = 12	
CyclicPrefix	EUTRA CyclicPrefix Type		

#### UplinkStaticCellInfo\_Type

TTCN-3 Record Type			
Name	UplinkStaticCellInfo_Type		
Comment	UL Static Info		
Earfcn	integer	UL-EARFCN as defined in TS 36.101	
Bandwidth	Ul Bandwidth Type	N(DL, RB) = 6110 (6, 15, 25, 50, 75, 100)	
CyclicPrefix	EUTRA CyclicPrefix Type		

#### EUTRA\_RBSize\_Type

TTCN-3 Enumerated T	TTCN-3 Enumerated Type		
Name	EUTRA_RBSize_Type		
Comment	Resource Block Size in freq domain; N(RB,SC) is 12 for normal sub-carrier spacing		
n_RB_SC_12			
n_RB_SC_24			

#### Modulation\_Type

TTCN-3 Enumerated	TTCN-3 Enumerated Type		
Name	Modulation_Type		
Comment	'unused' e.g. for 2nd codeword when there is no spatial multiplexing		
unused			
qpsk			
qam16			
qam64			

#### ToRS\_EPRE\_Ratios\_Type

TTCN-3 Record Type			
Name	ToRS_EPRE_Ratios_Type		
Comment	RA and RB ratios according to see TS 36.213, clause 5.2		
RA	ToRS EPRE Ratio Type	opt	
RB	ToRS EPRE Ratio Type	opt	

#### UE\_CategoryInfo\_Type

TTCN-3 Record	TTCN-3 Record Type			
Name	UE_CategoryInfo_Type			
Comment				
ue_Category	UE Category Type			
ue_Category_V 1020	UE Category v1020 Type	opt		
ue_Category_v 1170	UE_Category_v1170_Type	opt		
ue_Category_v 11a0	UE Category v11a0 Type	opt		
ue_Category_v 1250	UE_Category_v1250_Type	opt	If UE category is 0 then  1. SS shall forward UL CCCH SDU only when indicated with	
			LCHID '01011'B.	
			2. SS shall restrict DL UE-dedicated MAC TBS to 1000.	
ue_CategoryDL	UE CategoryDL r12 Type	opt		
_r12	HE O ( B) 1000 T			
ue_CategoryDL _v1260	UE CategoryDL v1260 Ty pe	opt		
ue_CategoryDL	UE_CategoryDL_v1310_Ty	opt		
_v1310	<u>pe</u>			
ue_CategoryDL _v1330	UE CategoryDL v1330 Ty pe	opt		
ue_CategoryDL	UE_CategoryDL_v1350_Ty	opt		
_v1350	<u>pe</u>			
ue_CategoryDL	UE CategoryDL v1450 Ty	opt		
_v1450	<u>pe</u>			
ue_CategoryDL	UE_CategoryDL_v1460_Ty	opt		
_v1460	<u>pe</u>			

# D.1.3.2 Downlink\_Physical\_Layer\_Configuration

Downlink physical layer configuration:

- DL antenna configuration
- control region (PCFICH, PHICH, PDCCH)
- primary/secondary sync signals
- power control for physical channels and signals

# PhysicalLayerConfigDL\_Type

TTCN-3 Record	TTCN-3 Record Type			
Name	PhysicalLayerConfigDL_Type			
Comment	all fields are declared as optional to allow single reconfigurations; in this case omit means "keep as it is"			
AntennaGroup	DownlinkAntennaGroupCon fig Type	opt		
Pbch	PbchConfig Type	opt		
Pcfich	PcfichConfig Type	opt		
Phich	PhichConfig Type	opt		
Pdcch	PdcchConfig Type	opt		
Pdsch	PdschConfig Type	opt		
Pss	PrimarySyncSignal Type	opt		
Sss	SecondarySyncSignal Typ e	opt		
CSI_RS_Confi	CSI_RS_Config_Type	opt		
g				
Pmch	PmchConfig Type	opt	Same power offset for all PMCH carrying MCCH or MTCH	
Epdcch	EpdcchConfig Type	opt		
DS_RS_Config	DS RS Config Type	opt		

# D.1.3.2.1 Antenna\_Configuration

### **Antenna\_Configuration: Basic Type Definitions**

TTCN-3 Basic Types	
AntennaPortId_Type integer (	Antenna port 03: Cell specific reference signals Antenna port 4: MBSFN reference signals Antenna port 5: UE specific reference signals Antenna port 6: Positioning reference signals Antenna port 7: UE specific reference signals Antenna port 7: UE specific reference signals for dual layer beamforming Antenna port 8: UE specific reference signals for dual layer beamforming (Antenna ports in DL acc. to 36.211 cl. 6.2.1)

# AntennaPortInfo\_Type

TTCN-3 Record	TTCN-3 Record Type			
Name	AntennaPortInfo_Type			
Comment		be necessary to consider propagation pathes for different antennas; are used as place holders for future usage and are of		
PowerAttenuati on	Dummy_Type	even though eNb shall send with the same power on all antennas at the UE there may be different signal strength => RS will have reduced power NOTE: the EPRE ratios (e.g. PDSCH-to-RS ratio) are assumed to be equal for all antennas		
PropagationDel ay	Dummy Type	signal from different antennas may have different propagation delay		

#### AntennaPortConfig\_Type

TTCN-3 Union T	TTCN-3 Union Type			
Name	AntennaPortConfig_Type			
Comment				
AddOrReconfig	AntennaPortInfo Type	add / re-configure antenna port		
ure				
Release	Null_Type	release antenna port		

#### AntennaPort\_Type

TTCN-3 Record Type			
Name	AntennaPort_Type		
Comment			
ld	AntennaPortId Type		
Config	AntennaPortConfig_Type		

#### DownlinkAntennaGroupConfig\_Type

TTCN-3 Record Type			
Name	DownlinkAntennaGroupConfig_Type		
Comment			
AntennalnfoCo mmon	AntennalnfoCommon Type	acc. to TS 36.331, clause 6.3.2; contains antennaPortsCount = an1, an2, an4; static parameter; will (normally) not be modified whilst a test; NOTE: information is redundant since number of antenna ports may implicitly be determined by the number of ports being configured	
AntennaPort	record length (14) of <u>AntennaPort_Type</u>	1, 2 or 4 antennas; from the UE's point of view each antenna may have a different power level and a different propagation delay	

# D.1.3.2.2 Physical\_Channels

# PbchConfig\_Type

TTCN-3 Record Type			
Name	PbchConfig_Type		
Comment			
RelativeTxPow	ToRS EPRE Ratios Type	opt	power ratio for PBCH's resource elements relative to the RS
er			

#### PcfichConfig\_Type

TTCN-3 Record Type				
Name	PcfichConfig_Type	PcfichConfig_Type		
Comment				
CfiValue	CfiValue_Type	opt	control format indicator signalled on PCFICH	
RelativeTxPow	ToRS EPRE Ratios Type	opt	power ratio for PFCICH's resource elements relative to the RS	
er				

# PhichConfig\_Type

TTCN-3 Record	TTCN-3 Record Type			
Name	PhichConfig_Type			
Comment				
PhichConfig	PHICH Config Type	opt	parameters acc. TS 36.331, clause 6.3.2: phich-Duration, phich-Resource; may have impact on Cfi	
RelativeTxPow er	ToRS EPRE Ratios Type	opt	power ratio for PHICH's resource elements relative to the RS	

# CCE\_StartIndex\_DL\_UL\_Type

TTCN-3 Record Type			
Name	CCE_StartIndex_DL_UL_Type		
Comment	CCE_St_Ind' or CCE_St_Ind'	acc. t	to table 7.1.1-1 in TS 36.523-3
CCE_StartInde	integer		
x_DL CCE_StartInde	integer		
x_UL	921		

# CCE\_StartIndexList\_Type

TTCN-3 Record of Type			
Name	CCE_StartIndexList_Type		
Comment	describes PDCCH candidates for all sub-frames		
record length(10) of CCE_StartIndex_DL_UL_Type			

# PdcchCandidate\_Type

TTCN-3 Record Type				
Name	PdcchCandidate_Type			
Comment	CCE start indeces for a given RNTI value acc. to table 7.1.1-1 in TS 36.523-3			
RNTI	C_RNTI		RNTI value as per table 7.1.1-1	
CCE_StartInde	CCE StartIndexList Type		CCE Start Indices corresponding to the RNTI	
xList				

# PdcchCandidateList\_Type

TTCN-3 Record of Type					
Name	PdcchCandidateList_Type				
Comment	list of RNTIs and their corresponding CCE Start Indices				
record of PdcchCandidate Type					

# PdcchConfig\_Type

TTCN-3 Record	TTCN-3 Record Type			
Name	PdcchConfig_Type			
Comment	UE performs blind detection for common and UE specific search spaces for different aggregation levels (PDCCH formats acc. TS 36.211, clause 6.8.1) content of the PDCCHs (DCI formats acc. TS 36.212, clause 5.3.3) shall be controlled together with scheduling and resource allocation			
CommonSearc hSpaceFormat	integer (2, 3)	opt	PDCCH format for common search space; acc. to TS 36.213, clause 9.1.1 only aggregation level 4 and 8 are allowed (i.e. PDCCH format 2 and 3	
UeSpecificSear chSpaceForma t	integer (0, 1, 2, 3)	opt	UE specific search space: corresponding aggregation levels 1, 2, 4, 8	
PdcchCandidat eList	PdcchCandidateList Type	opt	PDCCH candidate list acc. to table 7.1.1-1 in TS 36.523-3	
RelativeTxPow er	ToRS EPRE Ratios Type	opt	power ratio for PDCCH's resource elements relative to the RS	

# PdschRelativeTxPower\_Type

TTCN-3 Record	TTCN-3 Record Type			
Name	PdschRelativeTxPower_Type			
Comment	to TS 36.323; nevertheless for different cha settings; NOTE 2:	nnels a the El gnals;	assumed to be (semi-)static for signalling conformance tests acc. and purposes with the PDSCH there may be different power PRE ratio is different in time domain for OFDM symbols containing	
RachResponse	ToRS_EPRE_Ratios_Type	opt		
BcchOnPdsch	ToRS EPRE Ratios Type	opt		
PcchOnPdsch	ToRS_EPRE_Ratios_Type	opt		
CcchOnPdsch	ToRS EPRE Ratios Type	opt		
DcchDtchOnPd sch	Tors Epre Ratios Type	opt		
OcngOnPdsch	ToRS_EPRE_Ratios_Type	opt	the power offset used for modeling allocations to virtual UE's (different from the UE under test)	

# PdschConfig\_Type

TTCN-3 Record Type			
Name	PdschConfig_Type		
Comment			
RelativeTxPow	PdschRelativeTxPower Ty	opt	
er	<u>pe</u>		
PDSCH_Config	PDSCH_ConfigCommon_v	opt	
Common	1310		

# EpdcchConfig\_Type

TTCN-3 Record	TTCN-3 Record Type			
Name	EpdcchConfig_Type			
Comment				
RelativeTxPow er	ToRS EPRE Ratios Type	opt	power ratio for ePDCCH's/MPDCCH(if configured) resource elements relative to the RS	
ePdcchCandid ateList	PdcchCandidateList_Type	opt	ePDCCH candidate list acc. to tables in TS 36.523-3 clause 7.1.2	
EPDCCH_Conf ig	EPDCCH_Config_r11	opt	If present with choice 'setup' SS starts using ePDCCH in subframes reserved for ePDCCH for UL/DL grant transmission on C-RNTI/SPS-RNTI and PDCCH in non reserved sub framesor MPDCCH (if present) in all sub frames when using DCI formats 6-xx  If present with choice 'release' SS releases ePDCCH/MPDCCH configuration and uses PDCCH for UL/DL grant transmission in all sub frames 'omit' is no change from previous configuration	
mPDCCH_Freq HoppingParam eters_r13	FreqHoppingParameters_r1 3	opt	Provides frequency hopping parameters for MPDCCH/PDSCH/PUSCH/PUSCH. It is optional present conditional to MPDCCH is configured in EPDCCH_Config otherwise it shall not be present.	

# D.1.3.2.3 Physical\_Signals

# PrimarySyncSignal\_Type

TTCN-3 Record Type			
Name	PrimarySyncSignal_Type		
Comment			
RelativeTxPow	ToRS EPRE Ratios Type	opt	power ratio for PSS's resource elements relative to the RS
er			

# SecondarySyncSignal\_Type

TTCN-3 Record Type			
Name	SecondarySyncSignal_Type	9	
Comment			
RelativeTxPow	ToRS_EPRE_Ratios_Type	opt	power ratio for SSS's resource elements relative to the RS
er			

#### SRS\_UL\_Config\_Type

TTCN-3 Reco	TTCN-3 Record Type		
Name	SRS_UL_Config_Type		
Comment			
Common	SoundingRS UL ConfigCo		
	mmon Type		
Dedicated	SoundingRS_UL_ConfigDe		
	dicated_Type		

#### CSI\_RS\_Config\_Type

TTCN-3 Record	TTCN-3 Record Type			
Name	CSI_RS_Config_Type			
Comment				
CSI_RS_Confi	CSI_RS_Config_r10	opt	The IE is used for TM1-9	
GSI_RS_Confi gNZPToAddMo dList	CSI_RS_ConfigNZPToAdd ModList_r11	opt	The IE is to configure the non-zero power CSI-RS resource configuration	
CSI_RS_Confi gNZPToReleas eModList	CSI_RS_ConfigNZPToRele aseList_r11	opt	The IE is to release the non-zero power CSI-RS resource configuration	
CSI_RS_Confi gZPToAddMod List	CSI_RS_ConfigZPToAddM odList_r11	opt	The IE is to configure the zero power CSI-RS resource configuration	
CSI_RS_Confi gZPToRelease ModList	CSI_RS_ConfigZPToRelea seList_r11	opt	The IE is to release the zero power CSI-RS resource configuration	
RelativeTxPow er	Tors Epre Ratios Type	opt	power ratio for CSI-RS resource elements relative to the CRS	

#### DS\_RS\_Config\_Type

TTCN-3 Record Type			
Name	DS_RS_Config_Type		
Comment	transmit discovery signals onl DS_OccasionDuration. The S	y in th S sha	e timing enabled by the IE's DMTC_PeriodOffset and II stop transmitting discovery signal in other periods in the cell. hissions (like SysInfo) are not restricted.
DMTC_Period Offset	DMTC PeriodOffset r12 T opt Indicates the discovery signals measurement timing configuration (DMTC) periodicity (dmtc-Periodicity) and offset (dmtc-Offset)		
DS_OccasionD uration_r12	DS OccasionDuration r12 Type	opt	Indicates the duration of discovery signal occasion

# D.1.3.3 Uplink\_Physical\_Layer\_Configuration

Uplink physical channel configuration: PRACH, PUCCH, PUSCH and UL RS

# PUCCH\_Configuration\_Type

TTCN-3 Record	TTCN-3 Record Type		
Name	PUCCH_Configuration_Type		
Comment			
Common	PUCCH_ConfigCommon_T	opt	
	<u>ype</u>		
Dedicated	PUCCH ConfigDedicated	opt	
	<u>Type</u>		

#### PUSCH\_Configuration\_Type

TTCN-3 Record Type			
Name	PUSCH_Configuration_Typ	PUSCH_Configuration_Type	
Comment			
Common	PUSCH ConfigCommon T	opt	
Dedicated	PUSCH_ConfigDedicated_ Type	opt	

#### PhysicalLayerConfigUL\_Type

TTCN-3 Record	TTCN-3 Record Type			
Name	PhysicalLayerConfigUL_Type			
Comment	NOTE: For the time being there is no requirement to configure the SS with TPC-PDCCH-Config; In general SS is required to keep the UE's UL power constant			
Prach	PRACH Config Type	opt	parameters acc. TS 36.331, clause 6.3.2; in general depending on FDD/TDD (see TS 36.211, clause 5.7)	
Pucch	PUCCH Configuration Type	opt	parameters acc. TS 36.331, clause 6.3.2	
Pusch	PUSCH Configuration Type	opt	parameters acc. TS 36.331, clause 6.3.2 (including configuration of RS)	
TimingAdvance	SS TimingAdvanceConfig Type	opt	to adjust timing advance; normally timing advance is configured as 0 at the beginning and never changed during the test case; in some MAC test cases timing advance may be configured to a non-zero (11 bit value) at the beginning and modified by (6 bit) timing advance commands during the test	
SRS_UL_Confi	SRS UL Config Type	opt	sounding reference symbol (SRS); -> TS 36.213, clause 8.2, TS 36.211, clause 5.5.3	
SR_Config	SchedulingRequestConfig_Type	opt	PUCCH resources for scheduling requests acc. to TS 36.213 table 10.15; as signalled to the UE acc. to TS 36.331, clause 6.3.2	
CQI_ReportCo nfig	CQI_ReportConfig_Type	opt		
UplinkPowerCo ntrolCommon	UplinkPowerControlCommo n Type	opt		
UplinkPowerCo ntrolDedicated	UplinkPowerControlDedicat ed_Type	opt		

# D.1.3.4 Common\_MAC\_Configuration

Transport channel and MAC related procedures and configuration

#### Common\_MAC\_Configuration: Basic Type Definitions

TTCN-3 Basic Types		
ImcsValue_Type	integer (031)	Modulation and coding scheme index coding
RepetitionNumber_Type	integer (07)	DCI Format 6-0A, value 03 as per 36.213 table 8.2b DCI Format 6-0B, value 07 as per 36.213 table 8.2c DCI Format 6-1A, value 03 as per 36.213 table 7.1.11-1 DCI Format 6-1B, 6_2, value 07 as per 36.213 table 7.1.11-2
DCISubframeRepetitionN umber_Type	integer (03)	36.213 clause as defined in section 9.1.5

#### RedundancyVersionListDL\_Type

TTCN-3 Record of Type	TTCN-3 Record of Type			
Name	RedundancyVersionListDL_Type			
Comment	NOTE:			
	in general the list shall contain maxHARQ-Tx elements;			
	if there are not enough elements specified SS shall raise an error;			
	per default the list is configured to 0,2,3,1,0 (TS 36.321, clause 5.4.2.2)			
record length (128) of RedundancyVersion Type				

# **UL\_TransRetransmission\_Type**

TTCN-3 Union T	уре	
Name	UL_TransRetransmission_Type	
Comment		
NewTransmissi on	Null Type	new transmission of data with redundancy version RV=0 (acc. to TS 36.321 clause 5.4.2.2); NDI is toggled
ReTransmissio nAdaptive	RedundancyVersion_Type	SS assigns grant to request retransmission of data with given redundancy version; NDI is not toggled
ReTransmissio nNonAdaptive	Null Type	non-adaptive retransmission; SS does not send any grant; SS shall use redundancy version acc. to sequence in TS 36.321 clause 5.4.2.2
ReTransmissio nNonAdaptiveF ixedRV	Null_Type	non-adaptive retransmission; SS does not send any grant; SS shall use redundancy version RV=0
Retransmission Asynchronous	RetransmissionAsynchronous_Ty pe	Used to schedule time controlled asynchronous UL grant for BL/CE UEs

# RetransmissionAsynchronous\_Type

TTCN-3 Record Type			
Name	RetransmissionAsynchronous_Type		
Comment			
RedundencyVe r	RedundancyVersion Type	SS assigns grant to request retransmission of data with given redundancy version; NDI is not toggled	
SubframeOffset	integer	the subframe offset since previous grant in the list, shall include all repetitions	
RepetitionNum ber	RepetitionNumber Type		
DCISubframeR epetitionNumbe r	DCISubframeRepetitionNu mber_Type		

### **UL\_TransRetransmissionList\_Type**

TTCN-3 Record of Typ	pe e	
Name	UL_TransRetransmissionList_Type	
Comment	list of transmission and subsequent retransmissions:	
	in UL retransmissions are synchronous (every 8 TTIs for FDD);	
	independent from the HARQ_ModeList SS shall send grants for every adaptive retransmissions;	
	in case of non-adaptive retransmissions SS simply does not sent a grant (i.e.	
	ReTransmissionNonAdaptive elements are used to adjust timing of the adaptive retransmissions	
	only)	
record length (128) of	UL TransRetransmission Type	

### Imcs\_Type

TTCN-3 Union Type		
Name	Imcs_Type	
Comment		
Value	ImcsValue_Type	
NotUsed	Null Type	

# ${\bf FreqDomain Schedul Common\_Type}$

TTCN-3 Record	d Type	
Name	FreqDomainSchedulCommon_Ty	/pe
Comment	common type to specify restrictions for frequency domain scheduling by a start index and a maximum range of RBs; in general the resource allocation refers to virtual resource blocks: - format 1A (localised): FirstRbIndex refers to the first physical RB; the RBs are subsequent (upto MaxRbCnt RBs); may be applied for all kind of channels - format 1C (distributed): FirstRbIndex refers to the first virtual RB; the virtual RBs are subsequent (upto MaxRbCnt RBs) but mapped (distributed) to physical resource; typically applied on BCCH, PCCH and RAR - format 1 (localised): FirstRbIndex refers to the first physical RB; RBs are not consecutive; SS needs to provided bitmap of RBs (see TS 36.523-3) to cope with mapping of virtual resource allocation (format 1C) applied on other channels; typically there are either - all channels having format 1A (localised) - BCCH, PCCH and RAR having format 1C (distributed) + DTCH/DCCH having format 1	
FirstRbIndex	integer	index of the first (vitual) resource block in frequency domain;  0 N(UL/DL, RB) - 1;  NOTE:  DCI format 1C refers to a virtual RB allocation i.e. the resource block index;  differs from the physical resource allocation  where the RBs are distributed over the whole frequency bandwidth (TS 36.213, clause 7.1.6.3)
MaxRbCnt	integer	max. number of resource blocks to be assigned; FirstRbIndex + MaxRbCnt <= N(UL/DL, RB); SS shall not assigned more than the given resource blocks to the respective channel (i.e. MaxRbCnt is the upper bound); if the the configuration for a channel exceeds the total bandwidth this is a TTCN error (=> SS shall raise an error)

# $FreqDomain Schedul Explicit\_Type$

TTCN-3 Record	TTCN-3 Record Type			
Name	FreqDomainSchedulExplicit_Type			
Comment	type used for explicit DL scheduling; Nprb is the exact number of RBs whereas in FreqDomainSchedulCommon_Type MaxRbCnt is the upper bound			
FirstRbIndex	integer		index of the first resource block in frequency domain; 0 N(UL/DL, RB) - 1	
Nprb	integer		number of resource blocks to be assigned;	

# PdcchDciFormat\_Type

TTCN-3 Enumerated	Гуре
Name	PdcchDciFormat_Type
Comment	DCI format acc. to TS 36.212, clause 5.3.3.1;
	SS shall apply physical parameters accordingly as specified in TS 36.508, clause 4.3.6
dci_0	physical layer parameters acc. TS 36.508 Table 4.3.6.1.1-1
dci_0A	physical layer parameters acc. TS 36.508 Table 4.3.6.1.1B-1
dci_0B	physical layer parameters acc. TS 36.508 Table 4.3.6.1.1C-1
dci_1	physical layer parameters acc. TS 36.508 Table 4.3.6.1.2-1
dci_1A	physical layer parameters acc. TS 36.508 Table 4.3.6.1.3-1
dci_1B	
dci_1C	physical layer parameters acc. TS 36.508 Table 4.3.6.1.4-1
dci_1D	
dci_2	physical layer parameters acc. TS 36.508 Table 4.3.6.1.5-1
dci_2A	physical layer parameters acc. TS 36.508 Table 4.3.6.1.6-1
dci_2B	
dci_2C	
dci_2D	
dci_3	
dci_3A	
dci_4	
dci_4A	
dci_4B	
dci_6_0A	DCI format 6-0A is used for the scheduling of PUSCH in one UL cell
dci_6_0B	DCI format 6-0B is used for the scheduling of PUSCH in one UL cell
dci_6_1A	DCI format 6-1A is used for the compact scheduling of one PDSCH codeword in one cell and
	random access procedure initiated by a PDCCH order. The DCI corresponding to a PDCCH
	order can be carried by MPDCCH
dci_6_1B	DCI format 6-1B is used for the scheduling of one PDSCH codeword in one cell
dci_6_2	DCI format 6-2 is used for for paging and direct indication

# PdcchResourceAllocation\_Type

TTCN-3 Enumerated Type			
Name PdcchResourceAllocation_Type			
Comment	Resource allocation acc. TS 36.213, clause 7.1.6		
ra_0			
ra_1			
ra_2_Localised	=> physical and virtual RB index are identical		
ra_2_Distributed	=> virtual resource allocation		
ra_Unspecified	=> None of above resource allocations and as specified by DCI format in 36.211. For example used for DCI 6.1B		

# MIMO\_PrecodingBits\_Type

TTCN-3 Union Type			
Name	MIMO_PrecodingBits_Type		
Comment	Number of bits for precoding inform	ation acc. TS 36.212, table 5.3.3.1.5-3 and 5.3.3.1.5A-1	
None	Null Type	DCI 2A: 2 antenna ports at eNodeB (table 5.3.3.1.5A-1)	
Bit2	B2 Type	DCI 2A: 4 antenna ports at eNodeB (table 5.3.3.1.5A-1)	
Bit3	B3 Type	DCI 2: 2 antenna ports at eNodeB (table 5.3.3.1.5-3)	
Bit6	B6 Type	DCI 2: 4 antenna ports at eNodeB (table 5.3.3.1.5-3)	

# MIMO\_DciDlInfo\_Type

TTCN-3 Record Type			
Name	MIMO_DciDlInfo_Type		
Comment	additional information for DL I	OCI in	case of MIMO (i.e. when a 2nd CW is specified)
RedundancyVe rsionList_2ndC W	RedundancyVersionListDL Type	opt	list of Redundancy version for 2nd code word; shall have the same length as RedundancyVersionList_1stCW; if omit, for the 2nd CW the same RedundancyVersionList shall be applied as for the 1st CW
CodeWordSwa pFlag	B1 Type		transport block to codeword mapping acc. to TS 36.212 Table 5.3.3.1.5-1
PrecodingBits	MIMO PrecodingBits Type		precoding information acc. TS 36.212, table 5.3.3.1.5-3 and 5.3.3.1.5A-1

#### NumSchedSubframes\_Type

TTCN-3 Union T	TTCN-3 Union Type			
Name	NumSchedSubframes_Type			
Comment				
MaxTwoSubfra	B1 Type	when maxNumberOfSchedSubframes-Format0B/4B-r14 is		
mes		configured by higher layers to two		
MaxFourSubfra	B2_Type	otherwise		
mes				

# DciDlInfoCommon\_Type

TTCN-3 Record Type			
Name	DciDlInfoCommon_Type		
Comment	used for normal DL scheduling acc. to TS 36.523-3, clause 7.3		
Format	PdcchDciFormat_Type		BCCH, PCCH and RACH Response: 1A or 1C (TS 36.213, clause 7.1) CCCH: 1A since transmission mode is not (may not be) configured at the UE yet (TS 36.213, clause 7.1) DTCH/DCCH: depending on transmission mode
ResourceAlloc Type	PdcchResourceAllocation_ Type		depends on DCI format, e.g. ra_2_Localised or ra_2_Distributed for DCI format 1A
Modulation_1st CW	Modulation Type		max. modulation scheme for the 1st code word; depending on the amount of data a lower modulation scheme may be by SS but not a higher one; BCCH, PCCH and RACH Response: QPSK only
Modulation_2n dCW	Modulation Type		modulation scheme for 2nd code word in case of spatial multiplexing; can be different than 1st code word (see TS 36.211, clause 6.3.2; TS 36.212, clause 5.3.3.1.5); 'unused' when there is no spatial multiplexing; NOTE: Acc. to 36.523-3 cl. 7.3.3.4 in normal mode MIMO shall not be used => for the time being Modulation_2ndCW is always "unused"
FreqDomainSc hedul	FreqDomainSchedulComm on_Type		index of 1st RB; max. number of RBs per TTI; NOTE: in case of DCI format 1C the first RB index has no meaning since distributed virtual resource blocks assigned in this case (TS 36.213, clause 7.1.6.3) NOTE: For DCI formats used for BL/CE UEs i.e DCIs 6_X, this IE identifies the Narrow band of 6 PRBs
RedundancyVe rsionList	RedundancyVersionListDL Type		list of Redundancy version to be used in case of retransmission; the number of elements in the list provides the maxHARQ-Tx
RepetitionNum ber	RepetitionNumber Type	opt	used only for DCI format 6_X for BL/CE UEs
DCISubframeR epetitionNumbe r	DCISubframeRepetitionNumber Type	opt	used only for DCI format 6_X for BL/CE UEs

# DciDlInfoExplicit\_Type

TTCN-3 Record Type			
Name	DciDlInfoExplicit_Type		
Comment	used for explicit DL schedulin	g acc.	to TS 36.523-3, clause 7.3
Imcs_1stCW	Imcs Type		MCS index of table 7.1.7.1-1 of TS 36.213
Imcs_2ndCW	Imcs Type		MCS index for the 2nd code word in case of MIMO; 'NotUsed' when MIMO is not used
Format	PdcchDciFormat_Type		
ResourceAlloc Type	PdcchResourceAllocation_ Type		
FreqDomainSc hedul	FreqDomainSchedulExplicit _Type		For DCI formats used for BL/CE UEs i.e DCIs 6_X, this IE identifies the resources in Narrow band of 6 PRBs
RedundancyVe rsionList	RedundancyVersionListDL_ Type		list of Redundancy version to be used in case of retransmission the number of elements in the list provides the maxHARQ-Tx
MimoInfo	MIMO DciDlInfo Type	opt	shall be present when Imcs_2ndCW specifies a 2nd CW to be used; shall be omit when Imcs_2ndCW is 'NotUsed'
RepetitionNum ber	RepetitionNumber Type	opt	used only for DCI format 6_X for BL/CE UEs
DCISubframeR epetitionNumbe r	DCISubframeRepetitionNumber_Type	opt	used only for DCI format 6_X for BL/CE UEs

# DciDlInfo\_Type

TTCN-3 Union Type			
Name	DciDlInfo_Type		
Comment			
Auto	DciDlInfoCommon Type	SS shall chose the appropriate TBS up to the maximum number of resource blocks	
Explicit	DciDlInfoExplicit_Type	used in MAC or RAB tests where exact TBS needs to be specified	

# DciUlInfo\_Type

TTCN-3 Record	TTCN-3 Record Type			
Name	DciUlInfo_Type			
Comment	= ••			
Imcs	Imcs_Type		MCS index of table 8.6.1-1 of TS 36.213	
TransRetransm issionList	UL TransRetransmissionList_Type		list of possible retransmissions and their redundancy versions (depending on being adapive or non-adaptive); the list shall - start with - "New Transmission" (normal case) or - "Adaptive Retransmission" (e.g. to request a retransmission even when the data has been acknowledged with a HARQ ACK) - end with "Adaptive Retransmission" (if there are retransmissions) NOTE1: TTCN implementation shall ensure that a reconfiguration is done not before the previous list has been fully processed NOTE2: for normal operation the list contains only one NewTransmission element (i.e. possible retransmissions are non-adaptive)	
FreqDomainSc	FreqDomainSchedulExplicit		For DCI formats used for BL/CE UEs i.e DCIs 6_0X, this IE	
hedul	<u>Type</u>		identifies the resources in Narrow band of 6 PRBs	
Format	PdcchDciFormat Type	opt	If omit, default DCI format 0 will be applied; for BL/CE UEs 6_0X shall be specified	
HarqProcessId	integer	opt	Can be present in DCI format is not 6_0X; If present SS Uses the specified HARQ process for all UL transmissions/retransmissions;	
RepetitionNum ber	RepetitionNumber_Type	opt	used only for DCI format 6_X for BL/CE UEs	
DCISubframeR epetitionNumbe r	DCISubframeRepetitionNumber Type	opt	used only for DCI format 6_X for BL/CE UEs	
PUSCH_Trigge rA	B1_Type	opt	used in DCI formats 0A/0B/4A/4B	
TimingOffset	B4 Type	opt	used in DCI formats 0A/0B/4A/4B	
NumberOfSche duledSubframe s	NumSchedSubframes Typ e	opt	used in DCI formats 0B/4B	

# D.1.3.5 Random\_Access\_Procedure

# UplinkGrant\_Type

TTCN-3 Record Type			
Name	UplinkGrant_Type		
Comment	TS 36.213, clause 6.2		
HoppingFlag	B1 Type	Hopping flag	
RB_Allocation	B10 Type	Fixed size resource block assignment	
ModAndCodSc	B4 Type	Truncated modulation and coding scheme	
heme			
TPC_Comman	B3_Type	TPC command for scheduled PUSCH	
d			
UL_Delay	B1 Type	UL delay	
CQI_Req	B1_Type	CQI request	

# ${\tt CRNTI\_ContentionResolutionCtrl\_Type}$

TTCN-3 Union Type		
Name	CRNTI_ContentionResolutionCtrl_Type	
Comment	configuration for Random Access Procedure in RRC_CONNECTED (see TS 36.300, clause 10.1.5.1); when SS receives C-RNTI MAC element sent by the UE after Random Access Response, SS shall deal with the C-RNTI as specified in this structure	
AutomaticGrant	DciUlInfo Type	before expiry of the contention resolution timer SS shall automatically address PDCCH using C-RNTI as sent by the UE; the UL grant is specified acc. to DciUlInfo_Type
None	Null Type	Used in case of dedicated preamble transmission (Noncontention based random access procedure, see TS 36.300 clause 10.1.5.2) or to simulate failure cases for contention based random access procedure;  SS shall not address PDCCH using C-RNTI  => in case of contention based random access procedure: expiry of contention resolution timer on UE side

# ContentionResolutionCtrl\_Type

TTCN-3 Union T	TTCN-3 Union Type		
Name	ContentionResolutionCtrl_Type		
Comment	NOTE: SS only needs to consider one kind of contention resolution at one time; in the initial configuration of a cell TCRNTI_Based shall be configured and the common assuption is that in RRC_CONNECTED normally there are no RACH procedures (i.e. no CRNTI_Based configuration needed) whereas e.g. in case of handover scenarios CRNTI_Based shall be configured		
TCRNTI_Base d	TCRNTI ContentionResolutionCtr L_Type	TCRNTI based contention resolution (e.g. initial access), hence involves inclusion contention resolution identity in DL message 4 of RACH procedure	
CRNTI_Based	CRNTI ContentionResolutionCtrl Type	CRNTI based contention resolution (e.g. in case UE is being in RRC_CONNECTED) or non-contention based random access procedure: in case of CRNTI based contention resolution the uplink message in step 3 (of RACH procedure) is followed by PDCCH transmission with UE C-RNTI to end procedure	

# $Random Access Response Parameters\_Type$

TTCN-3 Record	Type		
Name	RandomAccessResponseParameters_Type		eters_Type
Comment	paramenters to control content of RAR sent to the UE		AR sent to the UE
Rapld	RAR RapidCtrl Type		to control Random Access Preamble Id to be sent back to the UE; used in RAR MAC sub-header
InitialGrant	UplinkGrant_Type		initial UL grant; May be ignored if UplinkGrantCE_Mode_Type is configured
TimingAdvance	RACH TimingAdvance Ty pe		timing advance: granularity of 0.52 micro sec (16*Ts); see TS 36.300, clause 5.2.7.3, TS 36.321, clause 6.1.3.5; NOTE: timing advance has impact not only on the RA procedure; SS in general needs to adjust its timing accordingly
TempC_RNTI	TempC_RNTI_Type		NOTE: For initial Random Access Procedure at network (SS) side there is no temporary C-RNTI: network assigns the C-RNTI which is used by any UE as being temporary; the UE which 'wins' the contention resolution keeps the (temporary) C-RNTI; other UEs need to repeat the RACH procedure; => at the SS the TempC_RNTI shall be 'SameAsC_RNTI' For Random Access Procedure in RRC_CONNECTED state the NW assigns a temporary C-RNTI which is replaced by the one stored at the UE; => TempC_RNTI may be 'SameAsC_RNTI' (in this case temp. C-RNTI and C-RNTI are equal what is not likely in a real network), or there is an explicit temp. C-RNTI what is used during RA procedure only (as in a real network)
InitialGrantCE	UplinkGrantCE Mode Typ	opt	used by SS based on PRACH coverage enhancement levels
Mode	<u>e</u>	٠,٠	2222, 22 22304 0

#### RarList\_Type

TTCN-3 Record of Type		
Name	RarList_Type	
Comment	in general MAC PDU may contain one or several RARs;	
normally only one RAR is contained		
record of RandomAccessResponseParameters Type		

# UplinkGrantCE\_ModeA\_Type

TTCN-3 Record	TTCN-3 Record Type		
Name	UplinkGrantCE_ModeA_Type		
Comment	TS 36.213, clause 6.2 table 6-2		
Msg3_PUSCH _NB_Index	B4 Type	Msg3 PUSCH narrowband index	
Msg3_PUSCH _ResAllocation	B4 Type	Msg3 PUSCH Resource allocation	
Msg3_PUSCH _Repetitions	B2 Type	Number of Repetitions for Msg3 PUSCH	
MCS	B3_Type		
TPC_Comman d	B3 Type	TPC command for scheduled PUSCH	
CSI_Req	B1 Type	CSI request	
UL_Delay	B1_Type	UL delay	
Msg3_4_MPD CCH_NB_Inde x	B2_Type	Msg3/4 MPDCCH narrowband index	

# UplinkGrantCE\_ModeB\_Type

TTCN-3 Record Type		
Name	UplinkGrantCE_ModeB_Type	
Comment	TS 36.213, clause 6.2 table 6-2	
Msg3_PUSCH _NB_Index	B2 Type	Msg3 PUSCH narrowband index
Msg3_PUSCH _ResAllocation	B3_Type	Msg3 PUSCH Resource allocation
Msg3_PUSCH _Repetitions	B3 Type	Number of Repetitions for Msg3 PUSCH
TBS	B2 Type	TBS
Msg3_4_MPD CCH_NB_Inde x	B2_Type	Msg3/4 MPDCCH narrowband index

# UplinkGrantCE\_Mode\_Type

TTCN-3 Record Type		
Name	UplinkGrantCE_Mode_Type	
Comment		
CE_ModeA	UplinkGrantCE ModeA Ty pe	If the most recent PRACH coverage enhancement level for the UE is 0 or 1, the contents of the Random Access Response Grant are interpreted according to CEModeA.
CE_ModeB	UplinkGrantCE ModeB Ty pe	If the most recent PRACH coverage enhancement level for the UE is 2 or 3, the contents of the Random Access Response Grant are interpreted according to CEModeB

#### $Random Access Response\_Type$

TTCN-3 Union Type		
Name	RandomAccessResponse_Type	
Comment		
None	Null_Type	used for unsuccessful RA procedure
List	RarList_Type	normally one RAR to be sent to the UE; in general there can be more than one RAR

# RandomAccessResponseCtrl\_Type

TTCN-3 Record Type			
Name	RandomAccessResponseCtrl_Type		
Comment	configuration for Random Acc	ess Res	sponse mapped to DL-SCH mapped to PDSCH
	TransmissionMode: single ant	enna m	ode when there is only one antenna configured, transmit
	diversity else;		
	RNTI: RA-RNTI (TS 36.321, c		
	if both RAR msg and backoff indicator are 'None' SS shall not respond on random access preamble		
Dcilnfo	DciDlInfoCommon_Type		DCI format: 1A or 1C (TS 36.213, clause 7.1)
			ResourceAllocType: 2 (acc. to DCI format)
			Modulation: QPSK
			Frequency domain schedule: index of 1st RB; max. number of
			RBs per TTI
Rar	<u>RandomAccessResponse</u>		RAR to be sent to the UE
	<u>Type</u>		
BackoffInd	RandomAccessBackoffIndic		possible backoff indicator; 'None' for normal cases
	ator Type		

# RandomAccessResponseConfig\_Type

TTCN-3 Union Type		
Name	RandomAccessResponseConfig_Type	
Comment		
Ctrl	RandomAccessResponseCtrl Ty	contains information to control sending of RAR
	<u>pe</u>	
Ctrl_CRC_Erro	RandomAccessResponseCtrl_Ty	same as Ctrl (see above), but MAC PDU transmitted will contain
r	<u>pe</u>	CRC bits (0-3) being toggled;
		no retransmissions shall be made as UE shall not send a NACK
None	Null Type	to be used when there is no RAR to be sent at all

# RachProcedure\_Type

TTCN-3 Record	TTCN-3 Record Type		
Name	RachProcedure_Type		
Comment			
RAResponse	RandomAccessResponseC onfig_Type	control of how the SS shall react on RA preamble; this may be - the RAP id as expected by the UE - a RAP id not matching to the UE's RAP - a backoff indicator - nothing at all	
ContentionRes olutionCtrl	ContentionResolutionCtrl T ype		

# RachProcedureList\_Type

#### RachProcedureConfig\_Type

TTCN-3 Record Type			
Name	RachProcedureConfig_Type		
Comment	parameters to control the random access procedure; TS 36.321, clause 5.1		
RACH_ConfigC	RACH ConfigCommon Ty	opt	acc. TS 36.331, clause 6.3.2; may not be necessary for SS; omit: "keep as it is"
ommon RACH_ConfigD edicated	RACH_ConfigDedicated_Ty_pe	opt	acc. TS 36.331, clause 6.3.2; when random access preamble sent by the UE matches with the configured one, SS shall assume the random access procedure being non-contention based; initial configuration: no RACH_ConfigDedicated are configured; omit means "keep as it is"
RachProcedure List	RachProcedureList Type	opt	in normal cases there is one element which is used for any RA procedure; special cases are used in MAC test cases; omit means "keep as it is" If the cell is an Active Scell, the RACH procedure configuration in the Active Scell controls the RAR transmission in the associated Pcell, for received PRACH preamble in Scell

# D.1.3.6 System\_Information\_Control

Primitive to configuration BCCH/BCH

# System\_Information\_Control: Basic Type Definitions

TTCN-3 Basic Types			
BcchToPbchConfig_Type	Null_Type	place holder for BCCH mapped to BCH mapped to PBCH: MIB using fixed scheduling (periodicity: 40ms); transmission mode: single antenna port configuration (layer mapping acc. TS 36.211, clause 6.3.3.1) or transmit diversity (layer mapping acc. TS 36.211, clause 6.3.3.3) depending on antenna configuration	

#### Sib1Schedul\_Type

TTCN-3 Record Type			
Name	Sib1Schedul_Type		
Comment	SIB1: fixed scheduling in time domain acc. TS 36.331, clause 5.2.1.2 (periodicity: 80ms; repetitions every 20ms)		
DciInfo	DciDlInfoCommon Type	opt	DCI format: 1A or 1C (TS 36.213, clause 7.1) ResourceAllocType: 2 (acc. to DCI format) Modulation: QPSK Frequency domain schedule: index of 1st RB; max. number of RBs per TTI

# SingleSiSchedul\_Type

TTCN-3 Record Type			
Name	SingleSiSchedul_Type		
Comment	specifies scheduling for a single SI in freq and time domain		
Dcilnfo	DciDlInfoCommon Type	opt	DCI format: 1A or 1C (TS 36.213, clause 7.1) ResourceAllocType: 2 (acc. to DCI format) Modulation: QPSK Frequency domain schedule: index of 1st RB; max. number of RBs per TTI
SubframeOffset	integer	opt	offset within the SI-window; NOTE: SI-window may span more than one frame

# SiSchedul\_Type

TTCN-3 Record Type				
Name	SiSchedul_Type			
Comment	specifies for a specific SI so	specifies for a specific SI scheduling and repetitions within an SI window		
Periodicity	SI_Periodicity_r12	opt		
Window	record of SingleSiSchedul Type	opt	NOTE: acc. to TS 36.331, clause 5.2.1.2 the same SI may occur more than once in an SI-window; to allow this there is a "record of" even though acc. to TS 36.508, clause 4.4.3.3 all SIs are sent only once within the window	

# SiSchedulList\_Type

TTCN-3 Record of Type			
Name	SiSchedulList_Type		
Comment			
record length(1maxSI_Message) of SiSchedul_Type			

#### AllSiSchedul\_Type

TTCN-3 Record Type			
Name	AllSiSchedul_Type		
Comment			
WindowLength	SiWindowLength Type	opt	to calculate start of each SI window acc. TS 36.331, clause 5.2.3
SiList	SiSchedulList_Type	opt	list of scheduling info for the SIs containing one ore more SIBs
SegmentedSiLi st	SiSchedulList Type	opt	list of scheduling info for segmented SIs (e.g. SI containing SIB11); corresponds to SegmentedSIs in BcchInfo_Type: SS shall subsequently schedule the elements of the corresponding SegmentedSIs (BcchInfo_Type); e.g. SegmentedSiList[i] provided scheduling info for BcchInfo_Type's SegmentedSIs[i] and the kth element of SegmentedSIs[i] is sent at     T0 + ((K * N) + k) * periodicity with     K: number for segments     k = 0 K-1     N = 0, 1, 2, T0, periodicity: scheduling info as given by SegmentedSiList[i]

# BcchToPdschConfig\_Type

TTCN-3 Record	d Type			
Name	BcchToPdschConfig_Type			
Comment	configuration for BCCH mapped to	configuration for BCCH mapped to DL-SCH mapped to PDSCH		
	TransmissionMode: single antenn	TransmissionMode: single antenna mode when there is only one antenna configured, transmit		
	diversity else;			
	RNTI: SI-RNTI (TS 36.321, clause	se 7.1)		
Sib1Schedul	Sib1Schedul Type opt	pt scheduling of SIB1 in frequency domain		
SiSchedul	AllSiSchedul Type opt	pt scheduling of SIs in frequency and time domain		

# SI\_List\_Type

TTCN-3 Record of Type			
Name	SI_List_Type		
Comment	TS 36.331, clause 6.2.1 BCCH-DL-SCH-Message and clause 6.2.2 SystemInformation		
record of BCCH_DL_SCH_Message			

## SegmentedSI\_List\_Type

TTCN-3 Record of Type		
Name	SegmentedSI_List_Type	
Comment	Each element is a list of segments; used for SIB11/12 segmentation	
record of SI List Type		

# BcchInfo\_Type

TTCN-3 Record	TTCN-3 Record Type			
Name	Bcchlnfo_Type			
Comment		.1.1 "F 5.";	allow modification of single field; RRC will perform padding, if required due to the granularity of the the system simulator	
MIB	BCCH_BCH_Message	opt	TS 36.331, clause 6.2.1 BCCH-BCH-Message and clause 6.2.2 MasterInformationBlock; NOTE: the sequence number included in MIB needs to be handled and maintained by the system simulator; that means that the sequence number being setup by TTCN will be overwritten by SS	
SIB1	BCCH_DL_SCH_Message	opt	TS 36.331, clause 6.2.1 BCCH-DL-SCH-Message and clause 6.2.2 SystemInformationBlockType1	
SIs	SI List Type	opt	list of SIs corresponding to SiList of AllSiSchedul_Type (i.e. element i of AllSiSchedul_Type's SiList specifies the scheduling for SIs[i])	
SegmentedSIs	SegmentedSI List Type	opt	list of SIs containing segmented SIBs; corresponds to SegmentedSiList in AllSiSchedul_Type	

# BcchConfig\_Type

TTCN-3 Record	TTCN-3 Record Type			
Name	BcchConfig_Type			
Comment	all fields are optional to allow	single	modifications;	
	activation time may be applied	d in th	e common part of the ASP;	
	NOTE 1:			
		.1.1 th	ere is no PDCP and RLC/MAC are in TM	
	NOTE 2:			
			f the System Information in general is done in one go	
	(i.e. there are no separate po	rts for	SIB data and configuration)	
Pbch	BcchToPbchConfig Type	opt		
Pdsch	BcchToPdschConfig_Type	opt		
BcchInfo	Bcchlnfo_Type	opt		
StopSib1Trans	Null_Type	opt	if omitted:	
mission			SS transmits SIB1 last provided in BcchInfo and associated	
			DCI.	
			· .	
			if set:	
			SS shall stop transmission of SIB1 and associated DCI.	
			To resume SIB1 transmission, this flag shall be omitted and SIB1 shall be provided in BcchInfo.	

# Bcch\_BRConfig\_Type

TTCN-3 Record	Туре		
Name	Bcch_BRConfig_Type		
Comment	all fields are optional to allow	single	modifications;
	activation time may be applied	d in the	e common part of the ASP;
	NOTE 1:		
	•	.1.8 th	ere is no PDCP and RLC/MAC are in TM
	NOTE 2:		
			f the System Information in general is done in one go
	(i.e. there are no separate por		SIB data and configuration)
Pbch	Bcch BRToPbchConfig Ty	opt	
	<u>pe</u>		
Pdsch	Bcch_BRToPdschConfig_T	opt	
	<u>ype</u>		
BcchInfo	Bcch BRInfo Type	opt	
StopSib1Trans	Null Type	opt	if omitted:
mission			SS transmits SIB1 last provided in BcchInfo and associated
			DCI.
			if set:
			SS shall stop transmission of SIB1 and associated DCI.
			33 Shall Stop transmission of SIBT and associated DCI.
			To resume SIB1 transmission, this flag shall be omitted and SIB1
			shall be provided in BcchInfo.

## Bcch\_BRToPbchConfig\_Type

TTCN-3 Record	TTCN-3 Record Type		
Name	Bcch_BRToPbchConfig_Ty	уре	
Comment	BCCH_BL mapped to BCH mapped to PBCH:		
	MIB using fixed scheduling (p	periodicity: 40ms);	
	transmission mode:		
	single antenna port configuration (layer mapping acc. TS 36.211, clause 6.3.3.1)		
	or transmit diversity (layer mapping acc. TS 36.211, clause 6.3.3.3) depending on antenna		
	configuration		
EnableMIB_Re	boolean	If true MIB transmission shall be repeated in subframe#9 of the	
petition		previous radio frame for FDD and subframe #5 of the same radio	
		frame for TDD	

# SI\_SubframeOffsetList\_Type

TTCN-3 Record of Type			
Name	SI_SubframeOffsetList_Type		
Comment			
record of integer			

#### Bcch\_BRToPdschConfig\_Type

TTCN-3 Record	Туре		
Name	Bcch_BRToPdschConfig_T	уре	
Comment	Configuration for BCCH_BR mapped to DL-SCH mapped to PDSCH TransmissionMode: single antenna mode when there is only one antenna configured, transmit diversity else; RNTI: No RNTI as BR SIs are sent without DCI info and scheduling for SIB-1 is provided in MIB and for other SIBs in SIB 1		
Sib1_BRSched ul	Sib1_BRSchedul_Type	opt	scheduling of SIB1 in frequency & time domain
SiSchedul	BandwidthReducedAccess RelatedInfo_Type	opt	scheduling of SIs in frequency and time domain. SS shall ignore si-ValidityTime-r13 and systemInfoValueTagList-r13 and TTCN shall omit them.  SS shall restrict all non-explicitly scheduled DL transmissions (TimingInfo = now) respecting subframe restriction configured by IE fdd-DownlinkOrTddSubframeBitmapBR-r13. SS shall allocate autonomous UL grants (not explicitly scheduled, eg. On SR reception) for UL transmission respecting subframe restriction configured by IEs fdd-DownlinkOrTddSubframeBitmapBR-r13 & fdd-UplinkSubframeBitmapBR-r13.
SubframeOffset List	SI SubframeOffsetList Typ e	opt	offset within the SI-window; NOTE: SI-window may span more than one frame. There shall be 1 to 1 mapping with BandwidthReducedAccessRelatedInfo_Type.schedulingInfoList_BR_r13 elements

## Sib1\_BRSchedul\_Type

TTCN-3 Record	Туре		
Name	Sib1_BRSchedul_Type		
Comment	For a BL/CE UE, the resource SI messages is a set of six co	alloca Intiguo	ain acc. TS 36.331, clause 5.2.1.2 (periodicity: 80ms) ation for PDSCH carrying SystemInformationBlockType1-BR and busly allocated localized virtual resource blocks within a x used for a transmission is as per 36.211 clause 6.4.1
SchedulingInfo	SchedulingInfoSIB1_BR_r1		TBS for SystemInformationBlockType1-BR and the repetitions
SIB1_BR_r13	3 Type		made within 80ms as indicated in MIB

## BR\_SI\_List\_Type

TTCN-3 Record of Type		
Name	BR_SI_List_Type	
Comment	TS 36.331, clause 6.2.1 BCCH-DL-SCH-Message-BR and clause 6.2.2 SystemInformation	
record of BCCH_DL_SCH_Message_BR		

## BR\_SegmentedSI\_List\_Type

TTCN-3 Record of Type		
Name	BR_SegmentedSI_List_Type	
Comment	Each element is a list of segments;	
	used for SIB11/12 segmentation	
record of BR SI List Type		

#### Bcch\_BRInfo\_Type

TTCN-3 Record	TTCN-3 Record Type			
Name	Bcch_BRInfo_Type			
Comment	all fields are declared as optional to allow modification of single field; acc. to TS 36.331, clause 9.1.1.1 "RRC will perform padding, if required due to the granularity of the TF signalling, as defined in 8.5."; therefore this needs to be done by the system simulator			
MIB	BCCH_BCH_Message	opt	The MIB shall not be present if transmission of MIB is configured by BcchInfo_Type. TS 36.331, clause 6.2.1 BCCH-BCH-Message and clause 6.2.2 MasterInformationBlock; NOTE: the sequence number included in MIB needs to be handled and maintained by the system simulator; that means that the sequence number being setup by TTCN will be overwritten by SS	
SIB1	BCCH_DL_SCH_Message _BR	opt	TS 36.331, clause 6.2.1 BCCH-DL-SCH-Message-BR and clause 6.2.2 SystemInformationBlockType1	
SIs	BR SI List Type	opt	list of SIs corresponding to SiList of AllSiSchedul_Type (i.e. element i of AllSiSchedul_Type's SiList specifies the scheduling for SIs[i])	
SegmentedSIs	BR SegmentedSI List Typ e	opt	list of SIs containing segmented SIBs; corresponds to SegmentedSiList in AllSiSchedul_Type	

# D.1.3.7 Paging\_Control

Primitive to configuration PCCH/PCH

## PcchConfig\_Type

TTCN-3 Record	TTCN-3 Record Type			
Name	PcchConfig_Type			
Comment	diversity else; RNTI: P-RNTI (TS 36.321, cla	enna use 7	mode when there is only one antenna configured, transmit	
DciInfo	DciDlInfoCommon Type	opt	DCI format: 1A or 1C (TS 36.213, clause 7.1) ResourceAllocType: 2 (acc. to DCI format) Modulation: QPSK Frequency domain schedule: index of 1st RB; max. number of RBs per TTI	
PCCH_Config_ v13	PCCH_Config_v1310	opt	provides MPDCCH repetition for PCCH etc	

# D.1.3.8 UE\_Specific\_Channel\_Configuration

#### **UE\_Specific\_Channel\_Configuration: Basic Type Definitions**

TTCN-3 Basic Types				
N_PSCCH_Type	B6_Type			
Itrp_Type	integer (0127)			

# DrxCtrl\_Type

TTCN-3 Union Type			
Name	DrxCtrl_Type		
Comment	DRX configuration for connected me	ode (TS 36.321, clause 5.7)	
None	Null Type	DRX not configured	
Config	DRX Config Type	DRX is configured as signalled to the UE; NOTE: the release branch of DRX-Config in general is not used for configuration of the SS	

## MeasGapCtrl\_Type

TTCN-3 Union Type			
Name	MeasGapCtrl_Type		
Comment	support of measurement gap config	uration	
None	Null Type	no measurement gap configuration	
Config	MeasGapConfig_Type	measurement gap configuration acc. to TS 36.331, clause 6.3.5 and gap pattern acc. TS 36.133 Table 8.1.2.1-1; NOTE: the release branch of MeasGapConfig in general is not used for configuration of the SS	

# CcchDcchDtchConfig\_Type

TTCN-3 Record	TTCN-3 Record Type			
Name	CcchDcchDtchConfig_Type			
Comment				
MeasGapCtrl	MeasGapCtrl Type	opt	to tell the SS when no assignments/grants shall be assigned to the UE	
DL	CcchDcchDtchConfigDL Ty pe	opt	Scheduling, parameters related to CCCH, DCCH and DTCH in DL	
UL	CcchDcchDtchConfigUL Ty pe	opt	Scheduling, parameters related to CCCH, DCCH and DTCH in UL	
DrxCtrl	<u>DrxCtrl Type</u>	opt	DRX configuration as sent to the UE (or 'None' when the UE does not support connected mode DRX)	
TtiBundling	TTI_BundlingConfig_Type	opt	TTI bundling as configured at the UE	
CifPresence	boolean	opt	corresponds to PhysicalConfigDedicated.cif_Presence_r10: The CIF field is applied for dedicated search space scheduling i.e. DCCH/DTCH. Not present for common search space scheduling. CIF indicator as true may be configured even in non CA cell, to facilitate the future false: no serving cell is cross scheduled by this cell true: carrier indicator field is present when the PDCCH CRC is scrambled by C-RNTI or SPS C-RNTI omit means "keep as it is"	

# ${\bf SciSchedulingConfig\_Type}$

TTCN-3 Union Type			
Name	SciSchedulingConfig_Type		
Comment			
SCI0	Sci0SchedulingConfig Type		
SCI1	Sci1SchedulingConfig Type		

#### Sci0SchedulingConfig\_Type

TTCN-3 Record Type			
Name	Sci0SchedulingConfig_Typ	е	
Comment	Scheduling for STCH mapped to SL-SCH mapped to PSSCH		
	DPCCH DCI format 5 (TS 36	i.213, d	clause 14.2)
	UL grant allocation to be applied: On SL-BSR Reception		
	For the time being there is no requirement to configure the SS with TPC-PDCCH-Config;		
	In general SS is required to keep the UE's UL power constant		
SL_RNTI_r12	C_RNTI	opt	
N_PSCCH	N_PSCCH_Type	opt	Resource for PSCCH - 6 bits
SL_Sheduling	SL Sci0Config Type	opt	SCI format 0 configuration

#### SL\_Sci0Config\_Type

TTCN-3 Record Type			
Name	SL_Sci0Config_Type		
Comment	ResourceAllocType: 0 (36.213	dex of 1st RB; max. number of RBs per TTI	
Hopping	UplinkHoppingControl_Typ e	Frequency hopping flag - bit	
FreqDomainSc hedul	FreqDomainSchedulExplicit _Type	Resource block assignment	
Itrp	Itrp_Type	Time resource pattern of 14.1.1.1.1 of TS 36.213	

## Sci1SchedulingConfig\_Type

TTCN-3 Record	TTCN-3 Record Type			
Name	Sci1SchedulingConfig_Type			
Comment	Scheduling for STCH mapped to SL-SCH mapped to PSSCH DPCCH DCI format 5A (TS 36.213 clause 14.2, TS 36.212 clause 5.3.3.1.9A)			
	UL grant allocation to be appl			
SL_V_RNTI_r1 2	C_RNTI	opt	Set to SL-V-RNTI or SL-SPS-V-RNTI when SL-SPS is configured	
CarrierIndicator	B3 Type	opt		
LowestIndexOf	bitstring	opt	Lowest index of the subchannel allocation to the initial	
ChannelAllocati			transmission	
on				
SL_Index	B2 Type	opt	For TDD	
SL_SPS_Confi	B3_Type	opt	Applied for SL-SPS	
gurationIndex				
SL_SPS_Activ	B1 Type	opt	Applied for SL-SPS - Activation/release indication as defined in	
ationRelease	section 14.2.1 of TS 36.213			
SL_SCI1_Sche duling	SL_Sci1Config_Type	opt	SCI format 1 configuration	
uuiiig				

#### SL\_Sci1Config\_Type

TTCN-3 Record Type			
Name	SL_Sci1Config_Type		
Comment	SCI format 1 parameters (TS 36.213 clause 14.2.1, TS 36.212 clause 5.3.3.1.9A)		
FreqResourceA	bitstring	Frequency resource location of initial transmission and	
llocation	-	retransmission	
TimeGap	B4 Type	Time gap between initial transmission and retransmission	

# D.1.3.8.1 UE\_Specific\_Channel\_Configuration\_DL

Scheduling and other information for CCCH/DCCH/DTCH mapped to DL-SCH mapped to PDSCH

## HarqProcessConfigDL\_Type

TTCN-3 Union T	TTCN-3 Union Type			
Name	HarqProcessConfigDL_Type			
Comment	HARQ processes to be used automatically for DL assignments			
AllProcesses	Null Type	all HARQ processes shall be used for automatic assignment; this is the normal case		
SpecificSubset	HarqProcessList_Type	only the HARQ processes of this list shall be used automatically, other processes are excluded from automatic assignments; nevertheless all HARQ processes may be addressed explicitly by DRB_DataPerSubframe_DL_Type.HarqProcess		

## CcchDcchDtchConfigDL\_Type

TTCN-3 Record Type			
Name	CcchDcchDtchConfigDL_Type		
Comment	configuration for CCCH/DCCH/DTCH mapped to DL-SCH mapped to PDSCH TransmissionMode: as signalled to the UE (AntennaInfoDedicated in RRCConnectionSetup); RNTI: C-RNTI (TS 36.321, clause 7.1); all fields optional (omit = "keep as it is") since DCI format and modulation may be changed during a test; for initial configuration all fields are mandatory		
Dcilnfo	DciDlInfo_Type	opt	DCI format: 1A per default since for CCCH mimo cannot be applied in general ResourceAllocType: (depending on DCI format) Modulation: QPSK for signalling Frequency domain schedule: index of 1st RB; max. number of RBs per TTI; in case of spatial multiplexing if there are 2 code words FreqDomainSchedul shall be applied to both
Antennalnfo	AntennaInfoDedicated Typ e	opt	as signalled to the UE (TS 36.331, clause 6.3.2): transmissionMode, codebookSubsetRestriction
HarqProcessC onfig	HarqProcessConfigDL_Typ e	opt	HARQ processes automatically used by the SS in DL

# D.1.3.8.2 UE\_Specific\_Channel\_Configuration\_UL

Scheduling information for CCCH/DCCH/DTCH mapped to UL-SCH mapped to PUSCH

#### PucchHoppingBits\_Type

TTCN-3 Union Type			
Name	PucchHoppingBits_Type		
Comment	Number of hopping bits acc. to TS 3	36.213 table 8.4-2	
OneBit	B1_Type	N(UL, RB) = 649 i.e. default system bandwid this less than 10 MHz (does not include 10 MHz)	
TwoBits	B2 Type	N(UL, RB) = 50110 i.e. default system bandwidth is 10 MHz or above	

## UplinkHoppingResourceParameters\_Type

TTCN-3 Record Type			
Name	UplinkHoppingResourceParameters_Type		
Comment			
PucchHopping	PucchHoppingBits Type	to control hopping resource allocation as signalled in DCI format 0 (TS 36.212, clause 5.3.3.1.1)	

# UplinkHoppingControl\_Type

TTCN-3 Union Type			
Name	UplinkHoppingControl_Type		
Comment	shall be considered by SS to fill in the information needed for DCI format 0 (TS 36.213, clause 7.1)		
Deactivated	Null Type		
Activated	<u>UplinkHoppingResourceParamete</u>		
	rs_Type		

## CcchDcchDtchConfigUL\_Type

TTCN-3 Record	TTCN-3 Record Type			
Name	CcchDcchDtchConfigUL_Type			
Comment	scheduling for CCCH/DCCH/DTCH mapped to UL-SCH mapped to PUSCH NOTE 1:			
	for definition of the possible UL grants the location of the PUCCH (TS 36.211, clause 5.4.3) and the PRACH (TS 36.211, clause 5.7.3) need to be taken into account; NOTE 2:			
		UL th	• . ,	
Dcilnfo	DciUlInfo_Type	opt	DCI format: 0 (TS 36.213, clause 7.1) ResourceAllocType: 2 (acc. to DCI format) Modulation: QPSK per default Frequency domain schedule: index of 1st RB; max. number of RBs per TTI (upper bound up to which SS may assign grants to the UE)	
Hopping	UplinkHoppingControl_Typ e	opt	when Hopping = 'Activated' SS shall set hopping flag in DCI format 0	
PUCCH_Synch	UplinkTimeAlignment_Sync h_Type	opt	parameters to control automatic control of timing advance	
UL_GrantConfi g	UL_GrantConfig_Type	opt	UL grant allocation to be applied	

# D.1.3.9 Carrier\_Aggregation

# ActivateScell\_Type

TTCN-3 Record Type			
Name	ActivateScell_Type		
Comment			
ScellActivation	ScellBitMap Type	36.321 clause 6.1.3.8; B0=C7, B1=C6 B6=C1, B7 is reserved.	
		B0 to B6, 1 means Activate associated Scell	
SendMCE	boolean	If true the SS sends a MAC Control Element to the UE	

# Scell\_Capability\_Type

TTCN-3 Enumerated Type			
Name	Scell_Capability_Type		
Comment			
DIOnly	the CC is configured in DL only, no aggregation in this cell in UL		
UL_DL	the aggregation is configured in both UL and DL		

## ScellDeactivationTimer\_Type

TTCN-3 Union T	TTCN-3 Union Type			
Name	ScellDeactivationTimer_Type			
Comment	NOTE: this type is a union to allow s	semantic of "keep as it is" for optional fields of this type		
NumberOfRadi	MAC MainConfig ScellDeactivati	SCell deactivation timer acc. to TS 36.321		
oFrames	onTimer_Type			
Infinity	Null_Type	infinity as when 'sCellDeactivationTimer' is omitted in 'MAC-		
		MainConfig' sent to the UE		

## ${\bf CrossCarrierScheduledCellsList\_Type}$

TTCN-3 Record Type			
Name	CrossCarrierScheduledCellsList_Type		
Comment			
crossCarrierSc hedulingConfig _r10	CrossCarrierSchedulingCon fig_r10	opt	present if cross carrier scheduling needs to be configured and CrossCarrierSchedulingConfig_r13 is not present
crossCarrierSc hedulingConfig _r13	CrossCarrierSchedulingCon fig_r13	opt	present if cross carrier scheduling needs to be configured and CrossCarrierSchedulingConfig_r10 is not present

# SchedulingCarrierConfig\_Type

TTCN-3 Union T	TTCN-3 Union Type			
Name	SchedulingCarrierConfig_Type			
Comment				
Own	CrossCarrierScheduledCellsList_	Cell is scheduled by itself and possible cross schedules other		
	Type	Scells		
CrossSchedule	CrossSchedulingCarrierInfo_Type	Cell is cross Scheduled by other carrier; the CIF field shall be		
d		configured in the serving cell scheduling this scell		

# CrossCarrierSchedulingConfig\_Type

TTCN-3 Union Type			
Name	CrossCarrierSchedulingConfig_Type		
Comment			
Config	SchedulingCarrierConfig Type	When cross carrier scheduling is enabled then the CIF field shall be configured in the serving cell scheduling this scell	
None	Null Type		

## PrimaryCellInfo\_Type

TTCN-3 Record Type			
Name	PrimaryCellInfo_Type		
Comment			
AssociatedScel IList	EUTRA CellIdList Type		List of Scells associated with the Pcell/PScells (needs to be consistent with AssociatedPcellId in Scell/PScell)
MeasSubframe PatternPCell	MeasSubframePatternPCell _r10	opt	
CrossCarrierSc heduledCellsLi st	CrossCarrierScheduledCell sList_Type	opt	Information of possible Cells Cross Scheduled by this cell

# Pcell\_Mode\_Type

TTCN-3 Union Type		
Name	Pcell_Mode_Type	
Comment		
FDD	Null Type	
TDD	TDD SubframeAssignment Type	

# SecondaryCellInfo\_Type

TTCN-3 Record	TTCN-3 Record Type			
Name	SecondaryCellInfo_Type			
Comment				
AssociatedPcel IId	EUTRA CellId Type		cell ID of associated Pcell/PSCell (eutra_Cell_NonSpecific is not allowed)	
SCellIndex	SCellIndex_r10			
Scell_Capabilit y	Scell_Capability_Type	opt	if DL only or both UL and DL (omit means "keep as it is")	
ScellDeactivati onTimer	ScellDeactivationTimer Typ e	opt	SCell deactivation timer; omit means "keep as it is"; when there is more than one SCell associated to the same PCell this field shall be set to the same value for each SCell	
CrossCarrierSc hedulingConfig	CrossCarrierSchedulingCon fig Type	opt	omit means "keep as it is"	
STAG_ld	STAG_ld_r11	opt	if IE is never configured then scell is part of PTAG. Uses the STAG_ID or PTAG in Auto PUCCH synchronization when transmitting periodically Timing Advance MCE	
Pcell_Mode	Pcell Mode Type	opt	omit means Pcell/PScell and Scell mode are same. To be provide for FDD-TDD mixed mode CA/Dual connectivity configurations	

# ServingCellConfig\_Type

TTCN-3 Union	TTCN-3 Union Type			
Name	ServingCellConfig_Type			
Comment				
PCell	PrimaryCellInfo Type	cell shall become PCell		
SCell	SecondaryCellInfo_Type	cell shall become SCell		
PSCell	PSCellInfo Type	cell shall become PSCell		
Release	Null Type	cell is changed back to normal non CA cell		

## PSCellInfo\_Type

TTCN-3 Record Type			
Name	PSCellInfo_Type		
Comment			
AssociatedPcel	EUTRA CellId Type		cell ID of associated Pcell (eutra_Cell_NonSpecific is not
lld			allowed)
SCellIndex	SCellIndex_r10		
AssociatedScel	EUTRA_CellIdList_Type List of Scells associated with the PScell (needs to be consistent		
IList			with AssociatedPcellId in Scell)
CrossCarrierSc	CrossCarrierSchedulingCon opt omit means "keep as it is"		
hedulingConfig	fig Type		
Pcell_Mode	Pcell Mode Type	opt	omit means PCell and PSCell mode are same. To be provide for FDD-TDD mixed mode Dual connectivity configurations

# D.1.3.10 OCNG\_Config

#### OCNG\_Config\_Type

TTCN-3 Union	TTCN-3 Union Type			
Name	OCNG_Config_Type			
Comment				
Activate	OCNG ActivateInfo Type	CellId: identifier of the cell where the OCNG needs to be activated RoutingInfo: None TimingInfo: activation time from when the SS starts transmission of uncorrelated pseudo random MAC TB's addressed to Virtual UE's in non ABS subframes. ControlInfo: CnfFlag:=false; FollowOnFlag:=false		
Deactivate	Null Type	CellId: identifier of the cell where the OCNG needs to be deactivated RoutingInfo: None TimingInfo: activation time from when the SS stops transmission of MAC TB's addressed to Virtual UE's in non ABS subframes. ControlInfo: CnfFlag:=false; FollowOnFlag:=false		

#### OCNG\_ActivateInfo\_Type

TTCN-3 Record Type			
Name	OCNG_ActivateInfo_Type		
Comment	OFDMA Channel Noise Generator (OCNG): SS for transmitting uncorrelated pseudo random data in MAC TB's addressed to Virtual UE's, will not do any retransmissions due to no HARQ ACK/NACK reception being considered as NACK.		
MeasSubFram ePattern	MeasSubframePattern_r10	provides the bit string for x (size of bit string divided by 10) frames to be repeated continuously from provided timing info; 1 represents ABS subframe hence no pseudo random MAC TB is scheduled 0 represent non-ABS subframe and SS automatically transmits MAC TB's consisting of pseudo random data in each non-ABS subframe	

# D.1.3.11 EIMTA\_Config

## EIMTA\_Config\_Type

TTCN-3 Record	TTCN-3 Record Type			
Name	EIMTA_Config_Type			
Comment				
EIMTA_MainC onfig_r12	EIMTA_MainConfig_r12	The IE EIMTA-MainConfig is used to specify the eIMTA-RNTI used for eIMTA and the subframes used for PDCCH monitoring by the UE with eIMTA-RNTI		
EIMTA_MainC onfigServCell_r 12	EIMTA_MainConfigServCell _r12	The IE EIMTA-MainConfigServCell is used to specify the eIMTA related parameters applicable for the cell		

#### PeriodicTransmission\_Type

TTCN-3 Record Type			
Name	PeriodicTransmission_Type		
Comment			
Period	integer (1infinity)	DCI 1C transmission period (TTI=1ms); the starting time, Period and NumRepetitions need to be chosen in TTCN so that the DCI 1C transmissions are assigned at valid subframes according to EIMTA_MainConfig_r12 settings; otherwise SS shall raise an error	
NumRepetition s	TransmissionRepetition Ty pe	number of DCI 1C repetitions to be automatically transmitted or 'Continuous'	

#### PDCCH\_TDD\_ConfigOrder\_Type

TTCN-3 Union Type			
Name	PDCCH_TDD_ConfigOrder_Type		
Comment			
OnlyOnce	Null_Type	DCI 1C is sent out on PDCCH with CRC scrambled by eIMTA-RNTI only once; no period	
Periodic	PeriodicTransmission_Type	SS transmits DCI 1C periodically as configured by EIMTA_MainConfig_Type	
None	Null Type	stop DCI 1C transmission	

# D.1.4 Cell\_Power\_Attenuation

## CellAttenuationConfig\_Type

TTCN-3 Record Type			
Name	CellAttenuationConfig_Type		
Comment			
CellId	EUTRA CellId Type		
Attenuation	Attenuation Type		
TimingInfo	TimingInfo_Type	opt	

#### CellAttenuationList\_Type

TTCN-3 Record of Type		
Name	CellAttenuationList_Type	
Comment		
record length(1tsc_EUTRA_MaxNumberOfCells) of CellAttenuationConfig_Type		

# D.1.5 Radio\_Bearer\_Configuration

Radio Bearer Configuration: SRBs/DRBs

#### Radio\_Bearer\_Configuration: Basic Type Definitions

TTCN-3 Basic Types				
TestLogicalChannelld_Ty	integer (031)	To be used in MAC test mode for reserved		
pe		values of Logical channels;		

# RadioBearerConfigInfo\_Type

TTCN-3 Record	TTCN-3 Record Type			
Name	RadioBearerConfigInfo_Type			
Comment	semantics of omit: "keep as it is"			
Pdcp	PDCP Configuration Type	opt	for SRB0: "Pdcp.None:=true" mandatory for initial configuration; omit means "keep as it is"	
Rlc	RLC_Configuration_Type	opt	mandatory for initial configuration; omit means "keep as it is"	
LogicalChannel Id	LogicalChannelld_Type	opt	DRBs: DTCH-LogicalChannelIdentity as for rb-MappingInfo in DRB-ToAddModifyList; SRBs: for SRBs specified configurations acc. to TS 36.331, clause 9.1.2 shall be applied: SRB1: ul-LogicalChannel-Identity = dl-LogicalChannel-Identity = 1 SRB2: ul-LogicalChannel-Identity = dl-LogicalChannel-Identity = 2 for SRB0 being mapped to CCCH the LCID is '00000'B acc. to TS 36.321, clause 6.2.1; mandatory for initial configuration; omit means "keep as it is"	
Mac	MAC_Configuration_Type	opt	-	
DiscardULData	boolean	opt	if omitted: initial configuration: data is handed over to TTCN as usual re-configuration: "keep as it is" if set: true - SS shall discard any data in UL for this radio bearer false - (re)configuration back to normal mode NOTE: typically applicable for UM DRBs only	

# RadioBearerConfig\_Type

TTCN-3 Union T	TTCN-3 Union Type		
Name	RadioBearerConfig_Type		
Comment			
AddOrReconfig	RadioBearerConfigInfo Type	add / re-configure RB -	
ure		CellId: identifier of the cell being configured	
		RoutingInfo : None	
		TimingInfo : 'Now' in common cases	
		ControlInfo : CnfFlag:=true; FollowOnFlag:=false (in general)	
Release	Null_Type	release RB -	
		CellId: identifier of the cell being configured	
		RoutingInfo : None	
		TimingInfo : 'Now' in common cases	
		ControlInfo: CnfFlag:=true; FollowOnFlag:=false (in general)	

# RadioBearer\_Type

TTCN-3 Record Type			
Name	RadioBearer_Type		
Comment			
Id	RadioBearerId Type		either for SRB or DRB
Config	RadioBearerConfig Type		

# RadioBearerList\_Type

TTCN-3 Record of Type		
Name	RadioBearerList_Type	
Comment	omment array of SRBs and/or DRBs (DRBs + 3 SRBs)	
record length (1tsc MaxRB) of RadioBearer Type		

# D.1.5.1 PDCP\_Configuration

#### PDCP\_SNLength\_Type

TTCN-3 Enumerated Type		
Name	PDCP_SNLength_Type	
Comment	PDCP Sequence Number	
PDCP_SNLength5	TS 36.323 clause 6.2.2	
PDCP_SNLength7	TS 36.323 clause 6.2.3	
PDCP_SNLength12	TS 36.323 clause 6.2.4	
PDCP_SNLength16	TS 36.323 clause 6.2.10	

## PDCP\_ROHC\_Mode\_Type

TTCN-3 Record Type		
Name	PDCP_ROHC_Mode_Type	
Comment		
SN_Size	PDCP SNLength Type	

## PDCP\_NonROHC\_Mode\_Type

TTCN-3 Record Type		
Name	PDCP_NonROHC_Mode_Type	
Comment		
SN_Size	PDCP SNLength Type	

## PDCP\_TestModeInfo\_Type

TTCN-3 Union T	TTCN-3 Union Type		
Name	PDCP_TestModeInfo_Type		
Comment			
PDCP_ROHC_ Mode	PDCP ROHC Mode Type	ROHC test mode acc. to TS 36.523-3, clause 4.2.1.3.1; requires PDCP to be configured for this RB => - SS applies ciphering in UL and DL - SS maintains PDCP sequence numbers and state variables Furthermore in this mode - SS does not add/remove PDCP headers (in UL the PDCP PDUs are decoded depending on SN_Size) - SS applies ROHC in DL only	
PDCP_NonRO HC_Mode	PDCP NonROHC Mode Type	PDCP test mode acc. to TS 36.523-3, clause 4.2.1.3.2 (non-ROCH test mode); requires PDCP to be configured as transparent => - SS does not apply ciphering in UL and DL - SS does not interpret, insert or remove PDCP headers (in UL PDCP PDUs are decoded depending on SN_Size) - SS does not maintain PDCP sequence numbers and state variables	

#### PDCP\_TestModeConfig\_Type

TTCN-3 Union Type		
Name	PDCP_TestModeConfig_Type	
Comment		
None	Null Type	
Info	PDCP_TestModeInfo_Type	

## PDCP\_RbConfig\_Type

TTCN-3 Union	TTCN-3 Union Type			
Name	PDCP_RbConfig_Type			
Comment				
Srb	Null Type	for SRB1/2 there are no PDCP_Parameters;		
Drb	PDCP_Config_Type	SN is always 5 bits  PDCP-Configuration acc. to TS 36.331, clause 6.3.2; among others for UM here pdcp-SN-Size is configured to be either len7bits or len12bits; for AM it always is 12bit		
Transparent	Null Type	used for PDCP tests (TS 36.523-3, clause 4.2.1.3.2): the SS does not apply ciphering and does not maintain PDCP sequence numbers and state variables; in UL the PDCP PDUs are decoded acc. to the TestMode; Note: a reconfiguration of a RB from transparent mode to 'normal' mode is not foreseen (i.e. there is no mechanism to restore Ciphering, PDCP sequence numbers and state variables at the SS)		

## PDCP\_ConfigInfo\_Type

TTCN-3 Record Type			
Name	PDCP_ConfigInfo_Type		
Comment			
Rb	PDCP RbConfig Type	opt	mandatory for initial configuration; omit means "keep as it is"
TestMode	PDCP_TestModeConfig_Ty	opt	mandatory for initial configuration; omit means "keep as it is"
	<u>pe</u>		

## PDCP\_Configuration\_Type

TTCN-3 Union Type			
Name	PDCP_Configuration_Type		
Comment			
None	Null Type	for SRB0 no PDCP is configured; furthermore the PDCP may not	
		be configured e.g. for DRBs tested in MAC test cases	
Config	PDCP ConfigInfo Type	4G PDCP configuration	
NR_PDCP	NR_PDCP_RBTerminating_Type	5G PDCP configuration	
Proxy	NR_PDCP_Proxy_Type	PDCP Proxy to be used for (MR)-DC	

# D.1.5.2 RLC\_Configuration

RLC configuration: radio bearer specific

## **RLC\_Configuration: Basic Type Definitions**

TTCN-3 Basic Types		
RLC_AM_SequenceNumb	integer (01023)	RLC AM sequence number
er_Type		·
SS_RLC_TM_Type	Null Type	TM to configure SRB0; no parameters to be
		defined

#### RLC\_ACK\_Prohibit\_Type

TTCN-3 Enumerated Type				
Name	RLC_ACK_Prohibit_Type			
Comment				
Prohibit	cause SS RLC layer to stop any ACK transmission for UL PDU's received from UE			
Continue	bring back the SS RLC in normal mode, where ACK/NACK are transmitted at polling			

## RLC\_NotACK\_NextRLC\_PDU\_Type

TTCN-3 Enumerated Type				
Name	RLC_NotACK_NextRLC_PDU_Type			
Comment				
Start	cause SS RLC layer not to ACK the next received RLC PDU; this is done regardless of whether the poll bit is set or not; Example [from UMTS]: when the UE gets new security information in a SECURITY MODE COMMAND the response (SECURITY MODE COMPLETE) sent by the UE is not acknowledged at the RLC level; this causes the UE to continue using the "old" security information			

## RLC\_TestModeInfo\_Type

TTCN-3 Union T	TTCN-3 Union Type			
Name	RLC TestModeInfo Type			
Comment				
AckProhibit	RLC_ACK_Prohibit_Type	valid only when the RLC is configured in AM		
NotACK_NextR	RLC_NotACK_NextRLC_PDU_Ty	valid only when the RLC is configured in AM		
LC_PDU	<u>pe</u>			
ModifyVTS	RLC_AM_SequenceNumber_Typ	to modify the VT(S) at SS: VT(S) at the SS side is set to this		
	<u>e</u>	(absolute) value;		
		valid only when the RLC is configured in AM		
TransparentMo	Null_Type	shall be set when TTCN expects RLC PDUs as UMD in UL with		
de_UMDwith5B		an SN of 5 bits;		
itSN		valid only when the RLC is configured in TM		
TransparentMo	Null Type	shall be set when TTCN expects RLC PDUs as UMD in UL with		
de_UMDwith10		an SN of 10 bits;		
BitSN		valid only when the RLC is configured in TM		
TransparentMo	Null Type	shall be set when TTCN expects RLC PDUs as AMD in UL;		
de_AMD		valid only when the RLC is configured in TM		

#### RLC\_TestModeConfig\_Type

TTCN-3 Union Type		
Name	RLC_TestModeConfig_Type	
Comment		
None	Null_Type	
Info	RLC_TestModeInfo_Type	

## SS\_RLC\_AM\_Type

TTCN-3 Recor	TTCN-3 Record Type			
Name	SS_RLC_AM_Type			
Comment				
Tx	UL_AM_RLC_Type	opt	the UE's UL setting to be used in SS's tx direction	
Rx	DL_AM_RLC_Type	opt	the UE's DL setting to be used in SS's rx direction	
ExtendedLI	RLC_Config_v1250	opt	Indicates the RLC LI field size. Value TRUE means that 15 bit LI length shall be used,	
			otherwise 11 bit LI length shall be used	

## SS\_RLC\_UM\_Bi\_Directional\_Type

TTCN-3 Record Type				
Name	SS_RLC_UM_Bi_Directional_Type			
Comment				
Tx	UL UM RLC Type	opt	the UE's UL setting to be used in SS's tx direction	
Rx	DL_UM_RLC_Type	opt	the UE's DL setting to be used in SS's rx direction	

#### SS\_RLC\_UM\_Uni\_Directional\_UL\_Type

TTCN-3 Record	Туре		
Name	ame SS_RLC_UM_Uni_Directional_UL_Type		
Comment			
Rx	DL UM RLC Type opt the UE's DL setting to be used in SS's rx direction		

#### SS\_RLC\_UM\_Uni\_Directional\_DL\_Type

TTCN-3 Record Type			
Name	SS_RLC_UM_Uni_Directional_DL_Type		
Comment			
Tx	UL UM RLC Type	opt	the UE's UL setting to be used in SS's tx direction

#### RLC\_RbConfig\_Type

TTCN-3 Union T	TTCN-3 Union Type			
Name	RLC_RbConfig_Type			
Comment				
AM	SS RLC AM Type			
UM	SS_RLC_UM_Bi_Directional_Typ			
	<u>e</u>			
UM_OnlyUL	SS RLC UM Uni Directional UL			
	<u>Type</u>			
UM_OnlyDL	SS_RLC_UM_Uni_Directional_DL			
	<u>Type</u>			
TM	SS RLC TM Type	normally SRB0 only; may be used for test purposes also		

#### **RLC\_Configuration\_Type**

TTCN-3 Record Type			
Name	RLC_Configuration_Type		
Comment			
Rb	RLC RbConfig Type	opt	mandatory for initial configuration; omit means "keep as it is"
TestMode	RLC TestModeConfig Typ	opt	mandatory for initial configuration; omit means "keep as it is"
	е		

# D.1.5.3 MAC\_Configuration

MAC configuration: radio bearer specific configuration

#### **EUTRA\_ASP\_TypeDefs: Constant Definitions**

TTCN-3 Basic Types			
tsc_MaxHarqRetran smission	integer	28	maximum value for maxHARQ- Msg3Tx as being signalled to the UE

#### MAC\_Test\_DLLogChID\_Type

TTCN-3 Union	Туре	
Name	MAC_Test_DLLogChID_Type	
Comment		
LogChld	TestLogicalChannelld Type	Specifies to over write the logical channel ID in MAC header in all the DL messages sent on the configured logical channel
ConfigLchId	Null_Type	Specifies that the normal mode of correct logical channel ID to be used in DL MAc header.  This will be the default mode, when SS is initially configured.

## MAC\_Test\_DL\_SCH\_CRC\_Mode\_Type

TTCN-3 Enumerated Type		
Name	MAC_Test_DL_SCH_CRC_Mode_Type	
Comment		
Normal	default mode, the CRC generation is correct	
Erroneous	SS shall generate CRC error by toggling CRC bits; the CRC error shall be applied for all PDUs of the given RNTI and their retransmission until SS is configured back to 'normal' operation	
Error1AndNormal	the SS generates wrong CRC for first transmission and correct CRC on first retransmission.  Later SS operates in normal mode. The retransmission is automatically triggered by reception of HARQ NACK	

## ${\tt MAC\_Test\_SCH\_NoHeaderManipulation\_Type}$

TTCN-3 Enumerated T	TTCN-3 Enumerated Type		
Name	MAC_Test_SCH_NoHeaderManipulation_Type		
Comment			
NormalMode	MAC header is fully controlled by the SS		
DL_SCH_Only	TTCN can submit a final MAC PDU including header and payloads;		
	SS does not do anything with this MAC PDU i.e. no header is added for the DL SCH transport channel.		
	It is possible that data belonging to multiple DRBs is sent in one MAC PDU and from one special RB configured.		
	NOTE: SRBs shall work as in normal mode and data can be sent/received on SRBs but sending on SRBs shall be in different TTIs than sending data PDUs.		
DL_UL_SCH	In UL and DL the SS' MAC layer is transparent i.e. SS does not add or remove any MAC header		

## HARQ\_ModeList\_Type

TTCN-3 Record of Type			
Name HARQ_ModeList_Type			
Comment			
record length (1tsc MaxHargRetransmission) of HARQ Type			

#### PhichTestMode\_Type

TTCN-3 Union Type		
Name	PhichTestMode_Type	
Comment		
NormalMode	Null Type	PHICH is configured to operate in normal mode
ExplicitMode	HARQ ModeList Type	the number of elements in explicit list shall match the number of retransmissions being expected

## MAC\_TestModeInfo\_Type

TTCN-3 Record Type			
Name	MAC_TestModeInfo_Type		
Comment	Parameters/Configuration for MA	AC tests	
DiffLogChld	MAC Test DLLogChID Ty	to be used in test cases 7.1.1.1 and 7.1.1.2 for using a different	
-	<u>pe</u>	logical channel ID in MAC-header on DL-SCH channel	
No_HeaderMa	MAC_Test_SCH_NoHeade	to configure mode for no header manipulation in SS MAC layer	
nipulation	rManipulation Type	for DL/UL SCH	

## MAC\_TestModeConfig\_Type

TTCN-3 Union Type		
Name	MAC_TestModeConfig_Type	
Comment		
None	Null Type	
Info	MAC TestModeInfo Type	

# MAC\_LogicalChannelConfig\_Type

TTCN-3 Record Type			
Name	MAC_LogicalChannelConfig_Type		
Comment			
Priority	integer		logical channel priority for the DL as described in TS 36.321,
	_		clause 5.4.3.1 for the UL
PrioritizedBitRa	PrioritizedBitRate_Type		PBR as described for the UL; probably not needed at SS
te			·
LAA_UL_Allow	LAA UL Allowed Type	opt	Indicates whether the data of a logical channel is allowed to be
ed			transmitted via UL of LAA SCells

## MAC\_Configuration\_Type

TTCN-3 Record Type			
Name	MAC_Configuration_Type		
Comment			
LogicalChannel	MAC LogicalChannelConfi	opt	mandatory for initial configuration; omit means "keep as it is"
	g_Type		
TestMode	MAC_TestModeConfig_Typ	opt	mandatory for initial configuration; omit means "keep as it is";
	<u>e</u>		for none MAC tests "TestMode.None:=true"

# D.1.6 AS\_Security

Primitive for control of AS security

#### PdcpSQN\_Type

TTCN-3 Record Type		
Name	PdcpSQN_Type	
Comment		
Format	PdcpCountFormat Type	5 bit, 7 bit or 12 bit SQN
Value	integer	SQN value (5 bit, 7 bit or 12 bit SQN) NOTE: in TTCN the test case writer is responsible to deal with potential overflows (e.g. there shall be a "mod 32", "mod 128" or "mod 4096" according to the format)

## PDCP\_ActTime\_Type

TTCN-3 Union Type				
Name	PDCP_ActTime_Type	PDCP_ActTime_Type		
Comment	Ciphering starts in UL and	The sequence number in UL and DL for SRB1 should be one more than the present SQN, as Ciphering starts in UL and DL soon after SMC and SMComp; For other SRB/DRB it should be the present SQN.		
None	Null_Type	No Activation time; to be used if Ciphering is not applied		
SQN	PdcpSQN_Type	PDCP sequence number		

# SecurityActTime\_Type

TTCN-3 Record Type		
Name	SecurityActTime_Type	
Comment		
RadioBearerId	RadioBearerId Type	
UL	PDCP ActTime Type	
DL	PDCP_ActTime_Type	

# SecurityActTimeList\_Type

TTCN-3 Record of Type		
Name SecurityActTimeList_Type		
Comment		
record length (1tsc MaxRB) of SecurityActTime Type		

# AS\_IntegrityInfo\_Type

TTCN-3 Record	TTCN-3 Record Type			
Name	AS_IntegrityInfo_Type			
Comment	security activation are integrit this means this ASP is invoke	y prote d befo in UL s ty.Pdc	ore transmission of Security mode command; SS shall set the IndicationStatus in the common ASP part to flag  p := true);	
Algorithm	IntegrityProtAlgorithm_Type		IntegrityProtAlgorithm_Type being defined in RRC ASN.1	
KRRCint	B128 Key Type			
ActTimeList	SecurityActTimeList_Type	opt	omit for initial configuration (i.e. all SRBs to be integrity protected immediately); in HO scenarios activation time may be needed e.g. for SRB1	

# AS\_CipheringInfo\_Type

TTCN-3 Record Type			
Name	AS_CipheringInfo_Type		
Comment			
Algorithm	CipheringAlgorithm_r12	CipheringAlgorithm_Type being defined in RRC ASN.1	
KRRCenc	B128 Key Type		
KUPenc	B128 Key Type	KUPenc is mandatory; and SS uses it when DRB are configured	
ActTimeList	SecurityActTimeList Type		

## AS\_SecStartRestart\_Type

TTCN-3 Record	TTCN-3 Record Type			
Name	AS_SecStartRestart_Type			
Comment				
Integrity	AS IntegrityInfo Type	opt	optional to allow separated activation of integrity and ciphering; omit: keep as it is	
Ciphering	AS_CipheringInfo_Type	opt	optional to allow separated activation of integrity and ciphering; omit: keep as it is	

#### AS\_Security\_Type

TTCN-3 Union	Гуре			
Name	AS_Security_Type			
Comment	Security mode command procedure	e (TS 36.331, clause 5.3.4):		
	both SMC and SMComp are integrif	both SMC and SMComp are integrity protected		
	(nevertheless SS shall be able to cope with unprotected SM reject);			
	ciphering is started just after SMCo	mp (acc. to TS 36.331, clause 5.3.4.3 and 5.3.1.1)		
StartRestart	AS SecStartRestart Type	information to start/restart AS security protection in the PDCP		
Release	Null Type	to release AS security protection in the PDCP		

# D.1.7 Semi\_Persistent\_Scheduling

Semi-persistent scheduling (SPS)

NOTE 1:

configuration of SPS cannot be done completely in advance but needs to be activated by PDCCH signalling => SPS is configured/activated in an own primitive which may be sent to SS during RBs are being configured NOTE 2:

semi-persistent (configured) scheduling is per UE (as well as 'normal' scheduling; see e.g. TS 36.300, clause 11.1)

#### SpsAssignmentUL\_Type

TTCN-3 Record	TTCN-3 Record Type			
Name	SpsAssignmentUL_Type			
Comment	information to assign semi-pe	rsister	nt scheduls in UL	
Dcilnfo	DciUlInfo Type	opt	to apply a grant	
SchedulInterval	SpsConfigurationUL Type	opt	as in TS 36.331, clause 6.3.2 SPS-ConfigUL	
SetNDI_1	Null_Type	opt	if present then NDI is set as 1 indicating a retransmission; If	
			absent then NDI is set as 0 indicating a new transmission	

#### SpsAssignmentDL\_Type

TTCN-3 Record	TTCN-3 Record Type			
Name	SpsAssignmentDL_Type			
Comment	information to assign semi-pe	rsister	nt scheduls in DL	
Dcilnfo	DciDlInfo Type	opt	to apply a assignment	
SchedulInterval	SpsConfigurationDL_Type	opt	as in TS 36.331, clause 6.3.2 SPS-ConfigDL	
SetNDI_1	Null_Type	opt	if present then NDI is set as 1 indicating a retransmission; If	
			absent then NDI is set as 0 indicating a new transmission	

# SpsActivateInfo\_Type

TTCN-3 Record	TTCN-3 Record Type			
Name	SpsActivateInfo_Type			
Comment	>RadioResourceConfiguration => SS shall 'activate' SPS by with an activation time. If SPS is already configured a deactivates old SPS configura locally activates new SPS cor In DL, in addition to SS SPS a schedule a DL MAC PDU with general it is an error when TT this case).	gured n->MA sendir and ne ation, s ofigura assign n same CN do	at the UE (e.g. RRCConnectionSetup- C_MainConfig) it needs to be activated by L1 signalling ng appropriate assignments/grants to the UE; this shall be done w Activate command is received, at the activation time SS locally sends UE an PDCCH assignment for new SPS assignment and attion. ment configuration with activation time 'T', TTCN writer shall also a activation time 'T' and at every SPS ScheduleInterval (NOTE: in the sender provide data for a SchedulInterval; SS shall send no data in attiated as per table 9.2-1 of 36.213	
SPS_C_RNTI	C_RNTI		SPS C-RNTI as signalled to UE	
UplinkGrant	SpsAssignmentUL Type	opt		
DownlinkAssig nment	SpsAssignmentDL Type	opt		

# SpsPdcchRelease\_Type

TTCN-3 Record	TTCN-3 Record Type			
Name	SpsPdcchRelease_Type			
Comment	indicated DCI format (0 or 1A)	at the	shall send an SPS release indicated by PDCCH transmission with e activation time. It are filled as per table 9.2-1A of 36.213	
SPS_C_RNTI	C_RNTI			
DCI_Format	PdcchDciFormat Type		only formats 0 (UL release) and 1A (DL release) are applicable. It is a TTCN error if any other formats are used.	

## ${\bf SpsDeactivateInfo\_Type}$

TTCN-3 Union T	TTCN-3 Union Type			
Name	SpsDeactivateInfo_Type			
Comment				
LocalRelease	Null Type	SPS configuration shall be released at the SS, that means as well that the SS shall not address SPS_C_RNTI anymore from the given TimingInfo onward; NOTE: there is no SPS release to be signalled on PDCCH (this is done with PdcchExplicitRelease - see below)		
PdcchExplicitR elease	SpsPdcchRelease Type	SS transmits PDCCH content indicating SPS release but holds the local SPS configuration until it is locally released		

# SpsConfig\_Type

TTCN-3 Union Type			
Name	SpsConfig_Type		
Comment			
Activate	SpsActivateInfo Type	CellId: identifier of the cell where the UE is active RoutingInfo: None TimingInfo: activation time for SPS assignment/grant transmission; NOTE: the first SPS DL data packet shall be sent with the same timing information ControlInfo: CnfFlag:=false; FollowOnFlag:=false	
Deactivate	SpsDeactivateInfo Type	CellId: identifier of the cell where the UE is active RoutingInfo: None TimingInfo: activation time for SPS release indicated by PDCCH transmission or SS local deactivation ControlInfo: CnfFlag:=false; FollowOnFlag:=false	

# D.1.8 Paging\_Trigger

## SubframeOffsetList\_Type

TTCN-3 Record of Type		
Name	SubframeOffsetList_Type	
Comment		
record length (1infinity) of integer		

# PagingTrigger\_Type

TTCN-3 Record	TTCN-3 Record Type			
Name	PagingTrigger_Type			
Comment	clause 7); the paging occasion is calcula	g occa Follow on of a ated by 36.331 g, as d	asion OnFlag:=false a paging on the PCCH at a calculated paging occasion (TS 36.304, by TTCN and activation time is applied; 1, clause 9.1.1.3 "RRC will perform padding, if required due to the defined in 8.5.";	
Paging	PCCH_Message		paging to be send out at paging occasion and being announced on PDCCH using P-RNTI	
SubframeOffset List	SubframeOffsetList Type	opt	list of subframe offsets relative to the absolute timing information given in the common part of the ASP; if present, multiple pagings are sent out at all occasions given by the list; if omitted only a single paging is sent at the occasion given by the timing information in the common part of the ASP	

# D.1.9 L1\_MAC\_Indication\_Control

Primitive for control of L1/MAC indication for special purposes

## L1Mac\_IndicationControl\_Type

TTCN-3 Record	Туре		
Name	L1Mac_IndicationControl_T	уре	
Comment	NOTE:		
	Initially all indications are disabled in SS (i.e. it shall not be necessary in 'normal' test cases to use this		
			tion is needed); omit means indication mode is not changed
RachPreamble	<u>IndicationAndControlMode</u>	opt	To enable/disable reporting of PRACH preamble received.
	<u>Type</u>		
SchedReq	<u>IndicationAndControlMode</u>	opt	To enable/disable reporting of reception of Scheduling Request
	<u>Type</u>		on PUCCH.
BSR	<u>IndicationAndControlMode_</u>	opt	To enable/disable reporting of Buffer/Extended Buffer Status
	<u>Type</u>		Report, Sidelink Buffer Status report or Truncated Sidelink Buffer
			Status Report.
			NOTE:
			this is applicable only when MAC is configured in normal mode in
			UL;
111 114 00	La dia dia a Canta IMa da		MAC configured in test mode, results in over writing the report.
UL_HARQ	IndicationAndControlMode Type	opt	To enable/disable reporting of reception of HARQ ACK/NACK.
C_RNTI	IndicationAndControlMode_	opt	To enable/disable reporting of C-RNTI sent by the UE within
C_KINTI	Type	opt	MAC PDU
PHR	IndicationAndControlMode_	opt	To enable/disable reporting of Power Headroom Report.
	Type	Opt	NOTE:
	<u>.,,,,,,,,,,,,,,,,,,,,,,,,,,,,,,,,,,,,</u>		this is applicable only when MAC is configured in normal mode in
			UL;
			MAC configured in test mode, results in over writing the report.
HarqError	IndicationAndControlMode_	opt	To enable/disable reporting of HARQ errors
	<u>Type</u>		
PeriodicRI	<u>IndicationAndControlMode</u>	opt	To enable/disable reporting of reception of periodic Rank
	Type		Indicators
EPHR	IndicationAndControlMode_	opt	To enable/disable reporting of Extended Power Headroom
	<u>Type</u>		Report.
			NOTE:
			this is applicable only when MAC is configured in normal mode
			for UL;  MAC configured in test mode, results in overwriting the report.
PeriodicCQI	IndicationAndControlMode_	opt	To enable/disable reporting of reception of periodic CQI
1 enouicogi	Type	Opt	To enable/disable reporting of reception of periodic out
SRS	IndicationAndControlMode_	opt	To enable/disable reporting of start and stop of reception of Type
O. to	Type	op.	0 (Configured by Higher Layer) SRS in frames meant for periodic
	-74		SRS transmission by UE.
			SS reports an indication every time when SRS reception from UE
			has toggled in the frames configured for periodic SRS reception
			i.e.
			'No periodic SRS' reception -> 'periodic SRS' reception or
			'periodic SRS' reception -> 'No periodic' SRS reception.
DC_PHR	IndicationAndControlMode_	opt	To enable/disable reporting of Dual Connectivity Power
	<u>Type</u>		Headroom Report.
			NOTE: this is applicable only when MAC is configured in normal
			mode for UL;
			MAC configured in test mode, results in overwriting the report.

# D.1.10 Rlc\_Indication\_Control

Primitive for control of RLC indication for special purposes

#### RIc\_IndicationMode\_Type

TTCN-3 Enumerated Type		
Name	RIc_IndicationMode_Type	
Comment		
enable		
disable		

# RIc\_IndicationControl\_Type

TTCN-3 Record	Туре		
Name	RIc_IndicationControl_Type	•	
Comment			
Discard	Rlc IndicationMode Type	opt	To enable/disable reporting of discarded RLC PDUs

# D.1.11 PDCP\_Count

Primitives to enquire PDCP COUNT

# PdcpCountFormat\_Type

TTCN-3 Enumerated Type		
Name	PdcpCountFormat_Type	
Comment		
PdcpCount_Srb	27 bit HFN; 5 bit SQN	
PdcpCount_DrbLong SQN	20 bit HFN; 12 bit SQN	
PdcpCount_DrbShort SQN	25 bit HFN; 7 bit SQN	
NrPdcpCount_Srb	20 bit HFN; 12 bit SQN	
NrPdcpCount_DrbSQ N12	20 bit HFN; 12 bit SQN	
NrPdcpCount_DrbSQ N18	14 bit HFN; 18 bit SQN	

## PdcpCount\_Type

TTCN-3 Record Type		
Name	PdcpCount_Type	
Comment		
Format	PdcpCountFormat Type	
Value	PdcpCountValue Type	

# PdcpCountInfo\_Type

TTCN-3 Record	TTCN-3 Record Type			
Name	PdcpCountInfo_Type			
Comment				
RadioBearerId	RadioBearerId_Type			
UL	PdcpCount Type	opt	omit: keep as it is	
DL	PdcpCount_Type	opt	omit: keep as it is	

## PdcpCountInfoList\_Type

TTCN-3 Record of Type		
Name	PdcpCountInfoList_Type	
Comment		
record length (1tsc_MaxRB) of PdcpCountInfo_Type		

## PdcpCountGetReq\_Type

TTCN-3 Unio	п Туре	
Name	PdcpCountGetReq_Type	
Comment		
AllRBs	Null Type	return COUNT values for all RBs being configured on this PTC NOTE: in case of multi-RAT dual connectivity RBs may be configured by different PTCs
SingleRB	RadioBearerId Type	

# PDCP\_CountReq\_Type

TTCN-3 Union	TTCN-3 Union Type		
Name	PDCP_CountReq_Type		
Comment			
Get	PdcpCountGetReq_Type	Request PDCP count for one or all RBs being configured at the PDCP	
Set	PdcpCountInfoList Type	Set PDCP count for one or all RBs being configured at the PDCP; list for RBs which's COUNT shall be manipulated	

## PDCP\_CountCnf\_Type

TTCN-3 Union Type			
Name	PDCP_CountCnf_Type		
Comment			
Get	PdcpCountInfoList_Type	RBs in ascending order; SRBs first	
Set	Null Type		

# D.1.12 PDCP\_Handover

Primitives to control PDCP regarding handover

#### PDCP\_HandoverInit\_Type

TTCN-3 Record	Туре
Name	PDCP_HandoverInit_Type
Comment	
SourceCellId	EUTRA Cellid Type

#### PDCP\_HandoverControlReq\_Type

TTCN-3 Union T	TTCN-3 Union Type		
Name	PDCP_HandoverControlReq_Type		
Comment			
HandoverInit	PDCP HandoverInit Type	to inform SS that a handover will follow: in the common ASP part the CellId shall be set to the id of the target cell	
HandoverComp lete	Null Type	to inform SS that the handover has successfully been performed by the UE; this shall trigger the SS to sent a PDCP Status Report to the UE; in the common ASP part the CellId shall be set to the id of the target cell	

# D.1.13 L1\_MAC\_Test\_Mode

Primitive for control of L1/MAC Test Modes

#### L1\_TestMode\_Type

TTCN-3 Record Type			
Name	L1_TestMode_Type		
Comment	L1 test mode; in general RACH is handled separately		
DL_SCH_CRC	DL_SCH_CRC_Type		
Phich	PhichTestMode_Type		HARQ feedback mode on the PHICH

#### DL\_SCH\_CRC\_Type

TTCN-3 Union	TTCN-3 Union Type		
Name	DL_SCH_CRC_Type		
Comment	NOTE:		
	CRC error mode for RA_RNTI is no	t addressed as it will be configured in RACHProcedureConfig	
C_RNTI	MAC Test DL SCH CRC Mode	to configure mode for CRC bit for all MAC PDU's for which C-	
	<u>Type</u>	RNTI is used in PDCCH transmission	
SI_RNTI	MAC_Test_DL_SCH_CRC_Mode	to configure mode for CRC bit for all MAC PDU's for which SI-	
	_Type	RNTI is used in PDCCH transmission	
SPS_RNTI	MAC Test DL SCH CRC Mode	to configure mode for CRC bit for all MAC PDU's for which SPS-	
	<u>Type</u>	RNTI is used in PDCCH transmission	

# D.1.14 PDCCH\_Order

Primitive to trigger SS to send PDCCH order to initiate RA procedure (TS 36.321, clause 5.1.1)

#### PDCCH\_Order: Basic Type Definitions

TTCN-3 Basic Types				
PrachPreambleIndex_Typ	Ra PreambleIndex Type			
е				
PrachMaskIndex_Type	integer (015)	TS 36.321, clause 7.3		

#### RA\_PDCCH\_Order\_Type

TTCN-3 Record Type			
Name	RA_PDCCH_Order_Type		
Comment	see also TS 36.212, clause 5.	3.3.1.	3
PreambleIndex	PrachPreambleIndex_Type	PrachPreambleIndex_Type naming acc. TS 36.212, clause 5.3.3.1.3	
PrachMaskInde	PrachMaskIndex_Type naming acc. TS 36.212, clause 5.3.3.1.3		
Х			

# D.1.15 System\_Indications

Primitives for System indications

#### System\_Indications: Basic Type Definitions

TTCN-3 Basic Types	TTCN-3 Basic Types		
PRTPower_Type	<u>Dummy Type</u>	needs to define appropriately the power level report of PREAMBLE_RECEIVED_TARGET_POWER; NOTE: for the time being this is just a place holder for enhancements in the future.	
LogicalChannelGroup_Ty	integer (03)		
pe			
BSR_Value_Type	integer (063)		
PHR_Type	integer (063)		
RI_Type	integer (14)	Rank indicator reported acc. to TS 36.212 Table 5.2.2.6-6	

#### HarqProcessInfo\_Type

TTCN-3 Record	TTCN-3 Record Type			
Name	HarqProcessInfo_Type			
Comment				
Id	HarqProcessId_Type			
CURRENT_TX _NB	integer	acc. to TS 36.321 clause 5.4.2.2		

## HarqError\_Type

TTCN-3 Union T	TTCN-3 Union Type			
Name	HarqError_Type			
Comment				
UL	HarqProcessInfo Type	indicates HARQ error detected at the SS side (error at UL transmission)		
DL	HarqProcessInfo Type	indicates HARQ NACK sent by the UE (error at DL transmission)		

#### RachPreamble\_Type

TTCN-3 Record	TTCN-3 Record Type			
Name	RachPreamble_Type			
Comment				
RAPID	PrachPreambleIndex_Type		indicates the RAPID of the preamble used (integer (063))	
PRTPower	PRTPower_Type		represents the PREAMBLE_RECEIVED_TARGET_POWER	
RepetitionsPer	integer	opt	Applicable when numRepetitionPerPreambleAttempt-r13 is	
PreambleAttem			configured	
pt				

#### Short\_BSR\_Type

TTCN-3 Record Type			
Name	Short_BSR_Type		
Comment			
LCG	LogicalChannelGroup Type	Logical channel Group	
Value	BSR Value Type	BSR or Extended BSR value	

# Long\_BSR\_Type

TTCN-3 Record	TTCN-3 Record Type		
Name	Long_BSR_Type		
Comment			
Value_LCG1	BSR Value Type	BSR or Extended BSR value for LCG 1	
Value_LCG2	BSR Value Type	BSR or Extended BSR value for LCG 2	
Value_LCG3	BSR Value Type	BSR or Extended BSR value for LCG 3	
Value_LCG4	BSR Value Type	BSR or Extended BSR value for LCG 4	

# BSR\_Type

TTCN-3 Union T	TTCN-3 Union Type		
Name	BSR_Type		
Comment			
Short	Short BSR Type		
Truncated	Short BSR Type		
Long	Long BSR Type		
Sidelink	SL BSR MACHeader Type		

# RIcDiscardInd\_Type

TTCN-3 Record	TTCN-3 Record Type			
Name	RlcDiscardInd_Type			
Comment	SS shall send this indication if it discards a received RLC AMD PDU as specified in TS 36.322 cl.			
	5.1.3.2.2.			
SequenceNum	integer		sequence number of the PDU being discarded	
ber				

# SRSInd\_Type

TTCN-3 Enumerated Type		
Name	SRSInd_Type	
Comment		
SRS_Start	SS was not receiving SRS in the frames configured for periodic SRS, and SS has started reception of higher layer configured SRS in frame meant for periodic SRS transmission	
SRS_Stop	SS was receiving SRS in the frames configured for periodic SRS, and SS has stopped reception of higher layer configured SRS in frame meant for periodic SRS transmission	

## SL\_BSR\_Value\_Type

TTCN-3 Record	TTCN-3 Record Type		
Name	SL_BSR_Value_Type		
Comment	According to TS 36.5321 clau	ise 6.1	.3.1a
DestinationInde	<u>B4 Type</u>		
X			
LCG_ID	B2 Type		
BufferSize	B6 Type		

## SL\_BSR\_ValueList\_Type

TTCN-3 Record of Type		
Name	SL_BSR_ValueList_Type	
Comment		
record of <u>SL BSR Value Type</u>		

# SL\_BSR\_MACHeader\_Type

TTCN-3 Record Type		
Name	SL_BSR_MACHeader_Type	
Comment		
HeaderFieldLCI	B5 Type	Sidelink BSR LCID='10111' Truncated Sidelink BSR
D		LCID='10110'
HeaderFieldE	B1_Type	E field in the MAC subheader
HeaderFieldF	B1_Type	F field in the MAC subheader
SL_BSR_Value	SL_BSR_ValueList_Type	

# D.1.16 System\_Interface

## ${\bf SYSTEM\_CTRL\_REQ}$

TTCN-3 Reco		
Name	SYSTEM_CTRL_REQ	
Comment		
Common	ReqAspCommonPart_Type	CellId: identifier of the cell RoutingInfo: 'none' TimingInfo: depends on respective primitive (see below) ControlInfo: CnfFlag depends on use case; in general 'false' when for scheduled configuration, 'true' for 'now' FollowOnFlag 'false' RIcBearerRouting: omit
Request	SystemRequest Type	- Cell TimingInfo: 'now' (in general) - CellAttenuationList TimingInfo: 'now' (in general, but activation time may be used also) - RadioBearerList TimingInfo: 'now' in general; activation time may be used in special case for release and/or reconfiguration of one or several RBs; the following rules shall be considered: - release/Reconfiguration of an RB shall not be scheduled ealier than 5ms after a previous data transmission on this RB - subsequent release and reconfiguration(s) shall be scheduled with an interval of at least 5ms - a subsequent data transmission on an RB shall not be scheduled ealier than 5ms after the last reconfiguration of the RI the configuration shall be performed exactly at the given time - EnquireTiming TimingInfo: 'now' - AS_Security TimingInfo: 'now'; NOTE: "activation time" may be specified in the primitive based on PDCP SQN - Sps TimingInfo: cativation time for SPS assignment transmission - Paging TimingInfo: Calculated paging occasion - L1MacIndCtrl TimingInfo: 'now' (in general) - PdcpCount TimingInfo: 'now' (in general) activation time may be used in case of CA inter cell handover to set the PdcpCount - L1_TestMode TimingInfo: depends on the test mode; activation time is used e.g. for manipulation of the CRC - PdcchOrder TimingInfo: 'now' (in general)

## SYSTEM\_CTRL\_CNF

TTCN-3 Record Type			
Name	SYSTEM_CTRL_CNF		
Comment			
Common	CnfAspCommonPart Type	TimingInfo is ignored by TTCN (apart from EnquireTiming) => SS may set TimingInfo to "None"	
Confirm	SystemConfirm_Type		

#### SYSTEM\_IND

TTCN-3 Reco	rd Type	
Name	SYSTEM_IND	
Comment		
Common	IndAspCommonPart Type	CellId identifier of the cell RoutingInfo 'none' TimingInfo The SS shall provide TimingInfo (HSFN + SFN + subframe number) depending on the respective indication (see below) RIcBearerRouting not checked
Indication	SystemIndication Type	- Error/HarqError TimingInfo: related to the error (if available) - RachPreamble TimingInfo: shall indicate start of the RACH preamble. In case of Preamble repetition (BL/CE UE under test), indicates the timing of the first Preamble transmission SchedReq TimingInfo: subframe containing the SR. In case of SR repetition (BL/CE UE under test), indicates the timing of the first SR transmission - BSR TimingInfo: subframe in which the MAC PDU contains the BSR - UL_HARQ/HARQ Error TimingInfo: subframe containing the UL HARQ. In case of HARQ repetition (BL/CE UE under test), indicates the timing of the first HARQ transmission - C_RNTI TimingInfo: subframe in which the MAC PDU contains the C_RNTI - PHR TimingInfo: subframe in which the MAC PDU contains the PHR - Periodic RI TimingInfo: subframe containing the RI. In case of RI repetition (BL/CE UE under test), indicates the timing of the first RI transmission

## EUTRA\_SYSTEM\_PORT

TTCN-3 Port Type		
Name	EUTRA_SYSTEM_PORT	
Comment	EUTRA PTC: Port for system configuration	
out	SYSTEM CTRL REQ	
in	SYSTEM_CTRL_CNF	

# EUTRA\_SYSIND\_PORT

TTCN-3 Port Type		
Name	EUTRA_SYSIND_PORT	
Comment	EUTRA PTC: Port for system indications	
in	SYSTEM_IND	

# D.1.17 MBMS\_Configuration

## **EUTRA\_ASP\_TypeDefs: Constant Definitions**

TTCN-3 Basic Types				
tsc_MaxMRB	integer	32	maximum MRB used in test cases - Value arbitrarily set to 32 (5bits) Theorically the maximum value is maxPMCH-PerMBSFN * maxSessionPerPMCH i.e. 15*29	

## MBMS\_Config\_Type

TTCN-3 Record	TTCN-3 Record Type			
Name	MBMS_Config_Type			
Comment	all fields are optional to allow	single	modifications;	
	activation time is applied in the common part of the ASP			
Mbsfn_Subfra	MBSFN_SubframeConfigLi	opt	Configure subframes reserved for MBSFN	
meConfigList	st			
MbsfnAreaList	MbsfnAreaList Type	opt	Configure all MBSFN areas	
ScptmConfig	SCPTM Config Type	opt	If this IE is present, MBMS services are provided via SC-PTM	

## MbsfnAreaList\_Type

TTCN-3 Record of Type		
Name	me MbsfnAreaList_Type	
Comment		
record length(1maxMBSFN_Area) of MbsfnArea Type		

#### MbsfnArea\_Type

TTCN-3 Record Type			
Name	MbsfnArea_Type		
Comment			
Mbsfn_AreaInf o	MBSFN_AreaInfo_r9	opt	Configure MCCH scheduling acc. to TS 36. 331 cl 9.1.1.4 there is no PDCP and MCCH use the RLC-UM mode configuration/scheduling and contents of the MCCH Information is done in one go (i.e. there are no separate ports for MCCH data and configuration)
McchData	MCCH Data Type	opt	MCCH information to be broadcasted
MbsfnAreaConf	MBSFNAreaConfiguration_r	opt	Configuration parameters for CommonCSA/PMCH/MTCH
iguration	9		
MRB_List	MRB List Type	opt	Configure/release MTCH MRBs

## MCCH\_Data\_Type

TTCN-3 Record Type			
Name	MCCH_Data_Type		
Comment			
Mbsfn_Areald	MBSFN_Areald_r12	opt	Used only for modification of MCCH info. Omitted if Mbsfn_AreaInfo is present and mandatory present otherwise
MsgList	MCCH MessageList Type		

# MCCH\_MessageList\_Type

TTCN-3 Record of Type		
Name	MCCH_MessageList_Type	
Comment	mment Includes mbsfnAreaConfiguration-r9 and optionally mbmsCountingRequest-r10.	
record length(12) of MCCH_Message		

## MRB\_List\_Type

TTCN-3 Record of Type		
Name	MRB_List_Type	
Comment		
record length(1 tsc MaxMRB) of MRB Type		

# MRB\_Type

TTCN-3 Record	TTCN-3 Record Type			
Name	MRB_Type			
Comment				
PmchLogicalCh annel	PmchLogicalChannel Type			
Config	MTCH Config Type	opt	present for MRB_COMMON_REQ for MTCH data scheduling; not present for SystemRequest_Type MSI_Conf	

## MSI\_Config\_Type

TTCN-3 Union Type			
Name	MSI_Config_Type		
Comment			
None	Null_Type	no MSI MCE included	
Auto	MSI_MCE_Type	SS automatically includes configured MSI in the first subframes allocated to the MCH within the MCH scheduling period	

# MSI\_Type

TTCN-3 Record Type			
Name	MSI_Type		
Comment	36.321 clause 6.1.3.7		
LchID	integer (031)	MRB Logical Channel ID	
StopMTCH	integer (02047)	Stop MTCH	

#### MSI\_MCE\_Type

TTCN-3 Record of Type		
Name	MSI_MCE_Type	
Comment		
record of MSI Type		

# MTCH\_Config\_Type

TTCN-3 Union T	TTCN-3 Union Type		
Name	MTCH_Config_Type		
Comment			
AddOrReconfig	MTCH ConfigInfo Type	Add/re-configure RB -	
ure		CellId: identifier of the cell being configured	
		RoutingInfo : none	
		TimingInfo: 'Now' in common cases	
		Controllnfo : CnfFlag:=true; FollowOnFlag:=false (in general)	
Release	Null_Type	release RB -	
		CellId: identifier of the cell being configured	
		RoutingInfo : none	
		TimingInfo: 'Now' in common cases	
		Controllnfo: CnfFlag:=true; FollowOnFlag:=false (in general)	

## MTCH\_ConfigInfo\_Type

TTCN-3 Record	TTCN-3 Record Type			
Name	MTCH_ConfigInfo_Type			
Comment	Acc. to TS 36. 331 cl 9.1.1.4 t	here is	s no PDCP and MTCH use the RLC-UM mode	
Rlc	RLC Configuration Type	opt	Mandatory for initial configuration; omit means "keep as it is"	
			Note RLC DL only UM mode with SN 5 bits is only valid	
Mac	MAC_MCH_TestModeConfi	opt		
	g Type			

## MAC\_MCH\_TestModeConfig\_Type

TTCN-3 Union Type			
Name	MAC_MCH_TestModeConfig_Type		
Comment			
None	Null Type	MAC operation in normal mode for MCH	
Config	Null Type	MAC is configured in no header manipulation in DL [MTCH is DL	
		only channel]	

## PDCCH\_MCCH\_ChangeNotification\_Type

TTCN-3 Record	TTCN-3 Record Type			
Name	PDCCH_MCCH_ChangeNotification_Type			
Comment				
NotificationIndi cator_r9	NotificationIndicator r9 Typ e	opt	MCCH change notification: shall be present, PDCCH shall be scrambled with M-RNTI SC-MCCH change notification: shall be omitted. PDCCH shall be scrambled with SC-N-RTNI	
SubframeOffset List	SubframeOffsetList_Type	opt	list of subframe offsets relative to the absolute timing information given in the common part of the ASP, this IE is MCCH-relevant and may be present only if NotificationIndicator_r9 is present; if present, multiple MCCH Change Notifications are sent out at all occasions given by the list; if omitted only a single MCCH Change Notifications is sent at the occasion given timing information given in the common part of the ASP	

## PmchConfig\_Type

TTCN-3 Record Type			
Name	PmchConfig_Type		
Comment			
RelativeTxPow er	Tors Epre Ratios Type	opt	power ratio for MBSFN-RS and PMCH's resource elements relative to the CRS

# D.1.18 SCPTM\_Configuration

# **EUTRA\_ASP\_TypeDefs: Constant Definitions**

TTCN-3 Basic Types					
tsc_MaxSC_MRB	integer	1023	maximum SC-MRBs used in test cases arbitrarly set to 32 (5bits), but can set to max number of SC-MTCHs in one cell that is 1023(10bits)		

## SCPTM\_Config\_Type

TTCN-3 Record	TTCN-3 Record Type			
Name	SCPTM_Config_Type			
Comment	all fields are optional to allow single modifications; if IE is set to "omit" - no change from previous configuration			
	activation time is applied in th	e com	mon part of the ASP	
ScMcchSchedu ling	SC MCCH Scheduling Ty pe	opt	SC-MCCH scheduling configuration on PDCCH as per SystemInformationBlockType20 acc. to TS 36. 331 cl 9.1.1.4 there is no PDCP and SC-MCCH uses the RLC-UM mode configuration/scheduling and contents of the SC-MCCH Information is done in one go (i.e. there are no separate ports for SC-MCCH data and configuration)	
ScptmConfigur ation	SCPTMConfiguration_r13	opt	Message containing SC-MTCH configuration to be broadcasted on SC-MCCH	
ScMrbList	SC_MRB_List_Type	opt	Configure/release SC-MTCH SC-MRB	

#### SC\_MCCH\_Scheduling\_Type

TTCN-3 Record	TTCN-3 Record Type			
Name	SC_MCCH_Scheduling_Type			
Comment				
ScMcchRepetiti	SC MCCH RepetitionPerio			
onPeriod	d_Type			
ScMcchOffset	SC MCCH Offset Type			
ScMcchFirstSu	SC_MCCH_FirstSubframe_			
bframe	Type			
ScMcchDuratio	SC MCCH Duration Type	opt		
n				
ScMcchModific	SC_MCCH_ModificationPer			
ationPeriod	iod_Type			

#### SC\_MCCH\_ModificationPeriod\_Type

TTCN-3 Union Type			
Name	SC_MCCH_ModificationPeriod_Type		
Comment			
ScMcchModific	SC MCCH ModificationPeriod r1		
ationPeriod_r1	3_Type		
3			
ScMcchModific	SC MCCH ModificationPeriod v		
ationPeriod_v1	1470 Type		
470			

## SC\_MCCH\_RepetitionPeriod\_Type

TTCN-3 Union T	TTCN-3 Union Type		
Name	SC_MCCH_RepetitionPeriod_Type		
Comment			
ScMcchRepetiti	SC MCCH RepetitionPeriod r13		
onPeriod_r13	Type		
ScMcchRepetiti	SC_MCCH_RepetitionPeriod_v14		
onPeriod_v147	70 Type		
0			

## SC\_MRB\_List\_Type

TTCN-3 Record of Type		
Name	SC_MRB_List_Type	
Comment		
record length(1 tsc MaxSC MRB) of SC MRB Type		

## SC\_MRB\_Type

TTCN-3 Record Type			
Name	SC_MRB_Type		
Comment			
ScMrbId	SC MRB Identity Type		
Config	SC MTCH Config Type		

## SC\_MTCH\_Config\_Type

TTCN-3 Record Type			
Name	SC_MTCH_Config_Type		
Comment			
GRnti	B16 Type		
ScMtchConfig	MTCH Config Type		
ScMtchSchedul	SC_MTCH_SchedulingInfo	opt	
inalnfo	r13		

# D.1.19 DirectIndicationInfo\_Trigger

## DirectIndicationInfoTrigger\_Type

TTCN-3 Record Type			
Name	DirectIndicationInfoTrigger_Type		
Comment	CellId: identifier of the cell wh	nere th	e UE is active
	RoutingInfo : None		
	TimingInfo : Calculated paging occasion		
	ControlInfo : CnfFlag:=false; F		
	primitive to trigger transmission of a Direct Indication Information on MPDCCH at a calculated paging		
	occasion (TS 36.304, clause 7)		
	using DCI command 6_2 with Flag=0 and including the 8 bits in the DCI command (TS 36.212 clause		
	5.3.3.1.14);		
	the paging occasion is calculated by TTCN and activation time is applied;		
DirectIndication	B8 Type		Direct Indication Information
Info			
SubframeOffset	SubframeOffsetList Type	opt	list of subframe offsets relative to the absolute timing information
List			given in the common part of the ASP;
			if present, multiple direct indications are sent out at all occasions
			given by the list;
			if omitted only a single direct indication is sent at the occasion
			given timing information given in the common part of the ASP

# D.1.20 Multiple\_Uplink\_Sps

## MultipleUISpsConfig\_Type

TTCN-3 Union Type		
Name	MultipleUISpsConfig_Type	
Comment		
Activate	MultipleUISpsActivateInfoList Typ e	CellId: identifier of the cell where the UE is active RoutingInfo: None TimingInfo: activation time for SPS assignment/grant transmission ControlInfo: CnfFlag:=false; FollowOnFlag:=false
Deactivate	MultipleUISpsDeactivateInfoList_ Type	CellId: identifier of the cell where the UE is active RoutingInfo: None TimingInfo: activation time for SPS release indicated by PDCCH transmission or SS local deactivation ControlInfo: CnfFlag:=false; FollowOnFlag:=false

#### MultipleUISpsActivateInfoList\_Type

TTCN-3 Record of Type			
Name MultipleUISpsActivateInfoList_Type			
Comment			
record of MultipleUISpsActivateInfo Type			

### MultipleUISpsActivateInfo\_Type

TTCN-3 Record Type			
Name	MultipleUISpsActivateInfo_Type		
Comment	UL Semi-persistent scheduling	g (SPS	S):
	Even though SPS is pre-confi	gured	at the UE (e.g. RRCConnectionSetup-
	>RadioResourceConfiguration	า->sps	-ConfigUL-ToAddModList-r14) it needs to be activated by L1
	signalling		
			ng appropriate assignments/grants with the appropriate UL SPS
	index to the UE; this shall be done with an activation time.		
	If SPS with the same index is already configured and new Activate command is received, at the		
	activation time SS locally deactivates old SPS configuration, sends UE an PDCCH assignment for		
	new SPS assignment and locally activates new SPS configuration.		
	Special fields of PDCCH assignment are filled as per table 9.2-1 of 36.213		
UISpsConfigura	B3_Type		Indicates the SPS configuration indicated by the UL SPS
tionIndex	configuration index field - included in DCI format 0		
UL_SPS_V_R	C_RNTI ul-SPS-V-RNTI as signalled to UE		
NTI			
UplinkGrant	SpsAssignmentUL_Type		

## ${\bf Multiple UlSpsDeactivateInfoList\_Type}$

TTCN-3 Record of Type			
Name MultipleUISpsDeactivateInfoList_Type			
Comment			
record of MultipleUISpsDeactivateInfo Type			

### MultipleUISpsDeactivateInfo\_Type

TTCN-3 Union Type		
Name	MultipleUISpsDeactivateInfo_Type	
Comment	SS transmits PDCCH content indicating SPS release but holds the local SPS configuration until it is locally released	
UISpsConfigura tionIndex	B3 Type	Indicates the SPS configuration indicated by the UL SPS configuration index field - included in DCI format 0
UL_SPS_V_R NTI	C_RNTI	ul-SPS-V-RNTI as signalled to UE
DCI_Format	PdcchDciFormat Type	only formats 0 (UL release) is applicable. It is a TTCN error if any other formats are used.

# D.1.21 Licensed\_Assisted\_Access

## LAA\_SubframeConfiguration\_Type

TTCN-3 Record Type			
Name	LAA_SubframeConfiguration_Type		
Comment			
SubframeConfi	B4_Type		as per 36.213 Table 13A-1
g			
ULDurationAnd Offset	B5 Type	opt	only for UL LAA, as per 36.213 Table 13A-2
PUSCH_Trigge rB	B1 Type	opt	only for UL LAA

# D.2 EUTRA\_ASP\_DrbDefs

ASP interface for DRBs

# D.2.1 MBMS\_MRB\_Primitive\_Definitions

### EUTRA\_MRB\_PORT

TTCN-3 Port Type		
Name	EUTRA_MRB_PORT	
Comment		
out	MRB_COMMON_REQ	

## MRB\_COMMON\_REQ

TTCN-3 Record Type			
Name	MRB_COMMON_REQ		
Comment	common ASP to send PDUs to MRBs		
Common	ReqAspCommonPart Type	CellId: identifier of the cell RoutingInfo: set to Mrb TimingInfo: starting point when to start sending sequence of data PDUs e.g. SFN = X, subframe number = x; U_Plane.SubframeDataList[i].SubframeOffset:= offset_i; => U_Plane.SubframeDataList[i].PduSduList shall be sent out at SFN = X + ((x + offset_i) / 10); subframe number = (x + offset_i) % 10 ControlInfo: CnfFlag:=false; FollowOnFlag:=false RIcBearerRouting: omit	
U_Plane	L2Data Request Type	· ·	

# D.2.2 System\_Interface

## DRB\_COMMON\_REQ

TTCN-3 Record Type			
Name	DRB_COMMON_REQ		
Comment	common ASP to send PDUs to DRBs		
Common	ReqAspCommonPart_Type		CellId: identifier of the cell RoutingInfo: DRB id TimingInfo: starting point when to start sending sequence of data PDUs e.g.
			SFN = X, subframe number = x; U_Plane.SubframeDataList[i].SubframeOffset := offset_i; => U_Plane.SubframeDataList[i].PduSduList shall be sent out at
			SFN = X + ((x + offset_i) / 10); subframe number = (x + offset_i) % 10 Controllnfo: CnfFlag:=false; FollowOnFlag:=false RlcBearerRouting: If omitted the SS shall assume the data to be routed to the same cell as indicated by CellId; when - e.g. in case of dual connectivity - a specific routing is provided by TTCN the SS shall route the data accordingly. NOTE: TTCN may provide a specific RCL bearer routing even when the data is routed to the same cell as given by CellId.
U_Plane	L2Data_Request_Type		
SuppressPdcch ForC_RNTI	Null_Type	opt	By default all DRB_COMMON_REQ scheduled DL PDU's are associated with an appropriate explicit configured or SS selected DL assignment allocation on PDCCH.  For SuppressPdcch:=true in the sub frame in which DL PDU's are transmitted, there is no associated DL assignment allocation for configured C-RNTI. This will be used for SPS assignment based transmission or in any error scenarios;  NOTE: this flag has no impact on PDCCH messages required for SPS activation

### DRB\_COMMON\_IND

TTCN-3 Recor	TTCN-3 Record Type		
Name	DRB_COMMON_IND		
Comment	common ASP to receive PDUs from DRBs		
Common	IndAspCommonPart Type	CellId: identifier of the cell RoutingInfo: DRB id TimingInfo: time when message has been received RIcBearerRouting: For dual connectivity (e.g. ENDC), i.e. when there is more than one path for a given DRB or the RLC bearer is at a different cell as indicated by CellId, the SS shall provide id of the cell in which the data has been sent by the UE; otherwise the SS may provide the cell id but TTCN does not check it. NOTE 1: For MAC and RCL PDUs per definition L2Data_Indication_Type corresponse to exactly one subframe => TimingInfo refers to this subframe NOTE 2: For PDCP a single PDU or SDU may take more than one TTI => TimingInfo refers to the end of the PDU/SDU and the length is given by NoOfTTIs in L2Data_Indication_Type (the end of the PDU/SDU is the last RLC PDU being received; in case of retransmissins this is not necessarily the RLC PDU with the last SN)	
U_Plane	L2Data Indication Type		

### EUTRA\_DRB\_PORT

TTCN-3 Port Type		
Name	EUTRA_DRB_PORT	
Comment		
out	DRB COMMON REQ	
in	DRB COMMON IND	

# D.3 EUTRA\_NB\_ASP\_L2DataDefs

ASP interface for DRBs

# D.3.1 PDU\_TypeDefs

## D.3.1.1 MAC\_PDU

## MAC\_PDU: Basic Type Definitions

TTCN-3 Basic Types		
MAC_CTRL_C_RNTI_Typ	C_RNTI	TS 36.321, clause 6.1.3.2
е		
MAC_CTRL_ContentionR esolutionId_Type	ContentionResolutionId_Type	TS 36.321, clause 6.1.3.4 fix 48-bit size; consists of a single field defined UE Contention Resolution Identity (first 48 bits of the uplink CCCH SDU transmitted by MAC)
MAC_CTRL_TimingAdvan ce_Type	B8_Type	TS 36.321, clause 6.1.3.5 indicates the amount of timing adjustment in 0.5 ms that the UE has to apply; the length of the field is 8 bits
MAC_SDU_Type	octetstring	

## MAC\_PDU\_Length\_Type

TTCN-3 Record	Туре	
Name	MAC_PDU_Length_Type	
Comment	NOTE: since F and L field are either both present or both omitted they are put into this record; to allow homogeneous (direct) encoding the PDU length is not defined as union; TTCN-3 does allow length restrictions to one length or a range of length but not to two specific lengthes; further restriction may be achieved by appropriate templates (parameter either 7 or 15 bit)	
Format	B1 Type	F: The Format field indicates the size of the Length field as indicated in table 6.2.1-3. There is one F field per MAC PDU subheader except for the last subheader and sub-headers corresponding to fixed-sized MAC control elements. The size of the F field is 1 bit. If the size of the MAC SDU or MAC control element is less than 128 bytes, the UE shall set the value of the F field to 0, otherwise the UE shall set it to 1
Value	B7 15 Type	L: The Length field indicates the length of the corresponding MAC SDU or MAC control element in bytes. There is one L field per MAC PDU subheader except for the last subheader and sub-headers corresponding to fixed-sized MAC control elements. The size of the L field is indicated by the F field

## MAC\_PDU\_SubHeader\_Type

TTCN-3 Reco	TTCN-3 Record Type			
Name	MAC_PDU_SubHeader_Ty	MAC_PDU_SubHeader_Type		
Comment				
Reserved	B2_Type		Reserved bits	
Extension	B1_Type		E: The Extension field is a flag indicating if more fields are present in the MAC header or not. The E field is set to "1" to indicate another set of at least R/R/E/LCID fields. The E field is set to "0" to indicate that either a MAC SDU, a MAC control element or padding starts at the next byte	
LCID	B5 Type		LCID: The Logical Channel ID field identifies the logical channel instance of the corresponding MAC SDU or the type of the corresponding MAC control element or padding as described in tables 6.2.1-1 and 6.2.1-2 for the DL and UL-SCH respectively. There is one LCID field for each MAC SDU, MAC control element or padding included in the MAC PDU. The LCID field size is 5 bits; NOTE: In case of DRX command the sub-header corresponds to a control element of length zero (i.e. there is no control element)	
Length	MAC_PDU_Length_Type	opt	a series desirate of longer zoro (not alloto to the soften domone)	

## MAC\_Header\_Type

TTCN-3 Record of Type		
Name	MAC_Header_Type	
Comment		
record of MAC PDU S	SubHeader Type	

## MAC\_CTRL\_ShortBSR\_Type

TTCN-3 Record Type		
Name	MAC_CTRL_ShortBSR_Type	
Comment	TS 36.321, clause 6.1.3.1	
LCG	B2 Type	
Value	B6 Type	

## MAC\_CTRL\_LongBSR\_Type

TTCN-3 Record Type		
Name	MAC_CTRL_LongBSR_Type	
Comment	TS 36.321, clause 6.1.3.1	
Value_LCG1	B6 Type	
Value_LCG2	B6 Type	
Value_LCG3	B6 Type	
Value_LCG4	B6_Type	

## ${\bf MAC\_CTRL\_PowerHeadRoom\_Type}$

TTCN-3 Record Type		
Name	MAC_CTRL_PowerHeadRoom_Type	
Comment	TS 36.321, clause 6.1.3.6	
Reserved	B2 Type	
Value	B6 Type	

### MAC\_CTRL\_ElementList\_Type

TTCN-3 Set Type	e			
Name	MAC_CTRL_ElementList_T	MAC_CTRL_ElementList_Type		
Comment	NOTE 1:			
		are not	t distinguished even though the control elements are either UL or	
	DL			
	NOTE 2:			
	type is defined as set: the ord			
	nevertheless the ordering is w			
	I		ry case necessary to evaluate the sub-header information in order	
01 1000	to encode/decode the payload			
ShortBSR	MAC_CTRL_ShortBSR_Ty	opt	UL only	
	<u>pe</u>			
LongBSR	MAC CTRL LongBSR Typ	opt	UL only	
0.51171	<u>e</u>			
C_RNTI	MAC_CTRL_C_RNTI_Type	opt	UL only	
ContentionRes	MAC CTRL ContentionRe	opt	DL only	
olutionID	solutionId Type			
TimingAdvance	MAC CTRL TimingAdvanc	opt	DL only	
	e_Type			
PowerHeadRo	MAC_CTRL_PowerHeadRo	opt	UL only	
om	om Type			
ScellActDeact	MAC CTRL ScellActDeact	opt	DL only	
	<u>Type</u>			
ExtPowerHead	MAC_CTRL_ExtPowerHead opt UL only. Only one among PowerHeadroom, ExtPowerHeadroom			
Room	dRoom Type and DC_PowerHeadRoom may be present			
DC_PowerHea	MAC CTRL DC PowerHe	opt	UL only. Only one among PowerHeadroom, ExtPowerHeadroom	
dRoom	adRoom Type		and DC_PowerHeadRoom may be present	

## MAC\_SDUList\_Type

TTCN-3 Record of Type		
Name	MAC_SDUList_Type	
Comment		
record of MAC SDU Type		

## MAC\_PDU\_Type

TTCN-3 Record	TTCN-3 Record Type		
Name	MAC_PDU_Type		
Comment			
Header	MAC Header Type		list of MAC PDU SubHeaders corresponding to MAC control elements and MAC SDUs
CtrlElementList	MAC CTRL ElementList T ype	opt	Mac control elements; acc. to TS 36.321, clause 6.1.2 "MAC control elements, are always placed before any MAC SDU."
SduList	MAC SDUList Type	opt	MAC SDUs, which can typically be RLC PDUs
Padding	octetstring	opt	Octet aligned Padding if more than or equal to 2 bytes

### MAC\_PDUList\_Type

TTCN-3 Record of Type			
Name MAC_PDUList_Type			
Comment			
record of MAC PDU Type			

## D.3.1.2 RLC\_PDU

## **RLC\_PDU: Basic Type Definitions**

TTCN-3 Basic Types		
RLC_SDU_Type	octetstring	

### RLC\_PDU\_Type

TTCN-3 Union 1	TTCN-3 Union Type	
Name	RLC_PDU_Type	
Comment		
TMD	RLC TMD PDU Type	
UMD	RLC UMD PDU Type	
AMD	RLC AMD PDU Type	
AMD_Ext	RLC AMD PDU Ext Type	
AMD_SegExt	RLC AMD PDU SegExt Type	
Status	RLC AM StatusPDU Type	
Status_Ext	RLC AM StatusPDU Ext Type	

## RLC\_PDUList\_Type

TTCN-3 Record of Type		
Name RLC_PDUList_Type		
Comment		
record of RLC PDU Type		

## RLC\_SDUList\_Type

TTCN-3 Record of Type	
Name RLC_SDUList_Type	
Comment	
record of RLC SDU Type	

### D.3.1.2.1 Common

RLC PDU definition: common AM/UM field definitions

## **Common: Basic Type Definitions**

TTCN-3 Basic Types			
RLC_FramingInfo_Type	B2 Type	First byte of the Data field corresponds to the first byte of a RLC SDU. Last byte of the Data field corresponds to the last byte of a RLC SDU. 01 - First byte of the Data field corresponds to the first byte of a RLC SDU. Last byte of the Data field does not correspond to the last byte of a RLC SDU. 10 - First byte of the Data field does not correspond to the first byte of a RLC SDU. Last byte of the Data field does not correspond to the first byte of a RLC SDU. Last byte of the Data field corresponds to the last byte of a RLC SDU. 11 - First byte of the Data field does not correspond to the first byte of a RLC SDU. Last byte of the Data field does not correspond to the last byte of a RLC SDU. Last byte of the Data field does not correspond to the last byte of a RLC SDU.	

## RLC\_LengthIndicator\_LI11\_Type

TTCN-3 Record Type			
Name	RLC_LengthIndicator_LI11_Type		
Comment			
Extension	B1_Type	0 - Data field follows from the octet following the LI field following this E field 1 - A set of E field and LI field follows from the bit following the LI field following this E field	
LengthIndicator	B11 Type	Length Indicator	

## RLC\_LengthIndicator\_LI15\_Type

TTCN-3 Record Type			
Name	RLC_LengthIndicator_LI15_Type		
Comment			
Extension	B1_Type  0 - Data field follows from the octet following the LI field following this E field 1 - A set of E field and LI field follows from the bit following the LI field following this E field		
LengthIndicator	B15 Type	15 bit Length Indicator	

### RLC\_LI11\_List\_Type

TTCN-3 Record of Type	
Name RLC_LI11_List_Type	
Comment	
record of RLC LengthIndicator LI11 Type	

#### RLC\_LI15\_List\_Type

TTCN-3 Record of Type	
Name RLC_LI15_List_Type	
Comment	
record of RLC LengthIndicator LI15 Type	

### RLC\_LI\_List\_Type

TTCN-3 Union Type		
Name	RLC_LI_List_Type	
Comment		
LI11	RLC LI11 List Type	
LI15	RLC_LI15_List_Type	

#### RLC\_PDU\_Header\_FlexPart\_Type

TTCN-3 Record Type			
Name	RLC_PDU_Header_FlexPart_Type		
Comment	Flexible part of the header with a number of K LIs		
LengthIndicator	RLC LI List Type List of E, LI fields		
Padding	B4_Type optional 4 bit padding present in case of odd number of LI's		

## D.3.1.2.2 TM\_Data

RLC PDU definition: UM (TS 36.322, clause 6.2.1.2)

### **TM\_Data: Basic Type Definitions**

TTCN-3 Basic Types		
RLC_TMD_PDU_Type	octetstring	TS 36.322, clause 6.2.1.2

## D.3.1.2.3 UM\_Data

RLC PDU definition: UM (TS 36.322, clause 6.2.1.3)

NOTE:

To allow direct encoding the definition for RLC UM Data PDU is split into data PDU with 5/10 bit sequence number

### **UM\_Data: Basic Type Definitions**

TTCN-3 Basic Types		
RLC_DataField_Type	octetstring	restrictions imposed from LI size of 11 bits is
		not applicable when the LI's are not present

## RLC\_UMD\_Header\_FixPartShortSN\_Type

TTCN-3 Record Type			
Name	RLC_UMD_Header_FixPartS	RLC_UMD_Header_FixPartShortSN_Type	
Comment	TS 36.322, clause 6.2.1.3 Fig	TS 36.322, clause 6.2.1.3 Figure 6.2.1.3-1, 6.2.1.3-3 and 6.2.1.3-4);	
	one octet		
FramingInfo	RLC FramingInfo Type	2 bits FI	
Extension	B1_Type	1 bit E	
SequenceNum	B5_Type	5 bits SN	
ber			

### RLC\_UMD\_Header\_FixPartLongSN\_Type

TTCN-3 Record Type			
Name	RLC_UMD_Header_FixPartLongSN_Type		
Comment	TS 36.322, clause 6.2.1.3 Figure 6.2.1.3-2, 6.2.1.3-5 and 6.2.1.3-6); two octets		
Reserved	B3 Type	3 bits reserved	
FramingInfo	RLC FramingInfo Type	2 bits FI	
Extension	B1 Type	1 bit E	
SequenceNum	B10_Type	10 bits SN	
ber	·		

## RLC\_UMD\_HeaderShortSN\_Type

TTCN-3 Record	TTCN-3 Record Type		
Name	RLC_UMD_HeaderShortSN	Type	
Comment			
FixPart	RLC_UMD_Header_FixPart ShortSN_Type		
FlexPart	RLC PDU Header FlexPa rt_Type	opt	

## RLC\_UMD\_HeaderLongSN\_Type

TTCN-3 Record	TTCN-3 Record Type		
Name	RLC_UMD_HeaderLongSN_	Туре	
Comment			
FixPart	RLC UMD Header FixPart LongSN Type		
FlexPart	RLC PDU Header FlexPa rt Type	opt	

## RLC\_DataFieldList\_Type

TTCN-3 Record of Type		
Name	RLC_DataFieldList_Type	
Comment One to one correspondence with sub headers (LengthIndicatorList_Type)		
record of RLC DataField Type		

## RLC\_UMD\_PDU\_ShortSN\_Type

TTCN-3 Record Type		
Name	RLC_UMD_PDU_ShortSN_Type	
Comment		
Header	RLC UMD HeaderShortSN Type	
Data	RLC_DataFieldList_Type	

## RLC\_UMD\_PDU\_LongSN\_Type

TTCN-3 Record Type		
Name	RLC_UMD_PDU_LongSN_Type	
Comment		
Header	RLC UMD HeaderLongSN	
	_Type	
Data	RLC_DataFieldList_Type	

### RLC\_UMD\_PDU\_Type

TTCN-3 Union Type		
Name	RLC_UMD_PDU_Type	
Comment		
ShortSN	RLC UMD PDU ShortSN Type	
LongSN	RLC UMD PDU LongSN Type	

## D.3.1.2.4 AM\_Data

RLC PDU definition: AM (TS 36.322, clause 6.2.1.4 and 6.2.1.5)

## RLC\_AMD\_Header\_FixPart\_Type

TTCN-3 Record Type			
Name	RLC_AMD_Header_FixPart_Type		
Comment	TS 36.322, clause 6.2.1.4 Figu	ure 6.2	2.1.4-1, 6.2.1.4-2 and 6.2.1.4-3);
	2 or 4 octets (AMD PDU or AM	/ID PD	OU segment)
D_C	B1 Type		0 - Control PDU
			1 - Data PDU
ReSeg	B1_Type		0 - AMD PDU
			1 - AMD PDU segment
Poll	B1 Type		0 - Status report not requested
			1 - Status report is requested
FramingInfo	RLC_FramingInfo_Type		2 bit FI
Extension	B1_Type		1 bit E
SN	B10_Type		Sequence number

### RLC\_AMD\_Header\_FixPartExt\_Type

TTCN-3 Record Type			
Name	RLC_AMD_Header_FixPart	RLC_AMD_Header_FixPartExt_Type	
Comment	TS 36.322, clause 6.2.1.4 Fig 3 octets	TS 36.322, clause 6.2.1.4 Figure 6.2.1.4-1a, 6.2.1.4-2a and 6.2.1.4-3a); 3 octets	
D_C	B1 Type	0 - Control PDU 1 - Data PDU	
ReSeg	B1 Type	0 - AMD PDU 1 - AMD PDU segment	
Poll	B1 Type	O - Status report not requested     1 - Status report is requested	
FramingInfo	RLC FramingInfo Type	2 bit FI	
Extension	B1_Type	1 bit E	
Reserved	B2 Type	2 reserved bits	
SN_Ext	B16_Type	Sequence number	

## RLC\_AMD\_Header\_FixPartSegExt\_Type

TTCN-3 Record Type		
Name	RLC_AMD_Header_FixPartSegExt_Type	
Comment	TS 36.322, clause 6.2.1.5 Figure 6.2.1.5-1a);	
	5 octets	
D_C	B1 Type	0 - Control PDU
		1 - Data PDU
ReSeg	B1 Type	0 - AMD PDU
		1 - AMD PDU segment
Poll	B1 Type	0 - Status report not requested
		1 - Status report is requested
FramingInfo	RLC_FramingInfo_Type	2 bit FI
Extension	B1 Type	1 bit E
LastSegmentFl	B1 Type	0 - Last byte of the AMD PDU segment does not correspond to
ag		the last byte of an AMD PDU
		1 - Last byte of the AMD PDU segment corresponds to the last
		byte of an AMD PDU
Reserved	B1 Type	1 reserved bit
SN_Ext	B16 Type	Sequence number

## RLC\_AMD\_Header\_SegmentPart\_Type

TTCN-3 Record Type		
Name	RLC_AMD_Header_SegmentPart_Type	
Comment	AMD PDU segment related in	fo in PDU header acc. TS 36.322, clause 6.2.1.5
LastSegmentFl ag	B1 Type	<ul> <li>0 - Last byte of the AMD PDU segment does not correspond to the last byte of an AMD PDU</li> <li>1 - Last byte of the AMD PDU segment corresponds to the last byte of an AMD PDU</li> </ul>
SegOffset	B15 Type	The SO field indicates the position of the AMD PDU segment in bytes within the original AMD PDU.  Specifically, the SO field indicates the position within the Data field of the original AMD PDU to which the first byte of the Data field of the AMD PDU segment corresponds to.

## RLC\_AMD\_Header\_SegmentPartExt\_Type

TTCN-3 Record Type		
Name	RLC_AMD_Header_SegmentPartExt_Type	
Comment	AMD PDU segment related info in PDU header acc. TS 36.322, clause 6.2.1.5	
SegOffset	B16 Type	The SO field indicates the position of the AMD PDU segment in bytes within the original AMD PDU.  Specifically, the SO field indicates the position within the Data field of the original AMD PDU to which the first byte of the Data field of the AMD PDU segment corresponds to.

## RLC\_AMD\_Header\_Type

TTCN-3 Record Type			
Name	RLC_AMD_Header_Type		
Comment			
FixPart	RLC AMD Header FixPart Type		
SegmentPart	RLC AMD Header Segme ntPart Type	opt	present in case of AMD Seg PDU only
FlexPart	RLC PDU Header FlexPa	opt	

## RLC\_AMD\_HeaderExt\_Type

TTCN-3 Record	TTCN-3 Record Type			
Name	RLC_AMD_HeaderExt_Type			
Comment				
FixPartExt	RLC AMD Header FixPart			
	Ext Type			
FlexPart	RLC_PDU_Header_FlexPa	opt		
	rt Type			

## RLC\_AMD\_HeaderSegExt\_Type

TTCN-3 Record	TTCN-3 Record Type			
Name	RLC_AMD_HeaderSegExt_Type			
Comment				
FixPartSegExt	RLC AMD Header FixPart			
	SegExt Type			
SegmentPart	RLC AMD Header Segme	opt	present in case of AMD Seg PDU only	
	ntPartExt_Type			
FlexPart	RLC_PDU_Header_FlexPa	opt		
	rt Type			

### RLC\_AMD\_PDU\_Type

TTCN-3 Record Type			
Name	RLC_AMD_PDU_Type		
Comment			
Header	RLC AMD Header Type		
Data	RLC DataFieldList Type		

## RLC\_AMD\_PDU\_Ext\_Type

TTCN-3 Record Type		
Name	RLC_AMD_PDU_Ext_Type	
Comment		
HeaderExt	RLC AMD HeaderExt Typ	
	<u>e</u>	
Data	RLC_DataFieldList_Type	

## RLC\_AMD\_PDU\_SegExt\_Type

TTCN-3 Record Type		
Name	RLC_AMD_PDU_SegExt_Type	
Comment		
HeaderSegExt	RLC AMD HeaderSegExt	
	Type	
Data	RLC_DataFieldList_Type	

## D.3.1.2.5 AM\_Status

AM Status PDU (TS 36.322, clause 6.2.1.6)

## **AM\_Status: Basic Type Definitions**

TTCN-3 Basic Types				
RLC_Status_Padding_Ty	bitstring length (17)	NOTE:		
pe		in TTCN-3 length restriction cannot be done		
		inline in record definition		
		=> explicit type definition necessary		

## RLC\_Status\_ACK\_Type

TTCN-3 Record Type			
Name	RLC_Status_ACK_Type		
Comment			
ACK_SN	B10 Type	Acknowledgement SN (TS 36.322, clause 6.2.2.14)	
Extn1	B1 Type	0 - a set of NACK_SN, E1 and E2 does not follow.	
		1 - a set of NACK_SN, E1 and E2 follows.	

## RLC\_Status\_ACK\_Ext\_Type

TTCN-3 Record Type			
Name	RLC_Status_ACK_Ext_Type		
Comment			
ACK_SN_Ext	B16 Type	Acknowledgement SN (TS 36.322, clause 6.2.2.14)	
Extn1	B1 Type	0 - a set of NACK_SN, E1 and E2 does not follow.	
		1 - a set of NACK_SN, E1 and E2 follows.	

## RLC\_Status\_SegOffset\_Type

TTCN-3 Reco	TTCN-3 Record Type		
Name	RLC_Status_SegOffset	RLC Status SegOffset Type	
Comment			
Start	B15_Type	SOstart field indicates the position of the first byte of the portion of the AMD PDU in bytes within the Data field of the AMD PDU	
End	B15 Type	SOend field indicates the position of the last byte of the portion of the AMD PDU in bytes within the Data field of the AMD PDU. The special SOend value '111111111111111111111111111111111111	

## RLC\_Status\_SegOffset\_Ext\_Type

TTCN-3 Record Type		
Name	RLC_Status_SegOffset_Ext_Type	
Comment		
Start	B16 Type	SOstart field indicates the position of the first byte of the portion of the AMD PDU in bytes within the Data field of the AMD PDU
End	B16_Type	SOend field indicates the position of the last byte of the portion of the AMD PDU in bytes within the Data field of the AMD PDU. The special SOend value '11111111111111B is used to indicate that the missing portion of the AMD PDU includes all bytes to the last byte of the AMD PDU

## RLC\_Status\_NACK\_Type

TTCN-3 Record Type			
Name	RLC_Status_NACK_Type		
Comment			
NACK_SN	B10 Type		
Extn1	B1 Type		0 - A set of NACK_SN, E1 and E2 does not follow. 1 - A set of NACK_SN, E1 and E2 follows.
Extn2	B1_Type		0 - A set of SOstart and SOend does not follow for this NACK_SN. 1 - A set of SOstart and SOend follows for this NACK_SN.
SO	RLC Status SegOffset Ty	opt	

## RLC\_Status\_NACK\_List\_Type

TTCN-3 Record of Type	
Name	RLC_Status_NACK_List_Type
Comment	
record of RLC_Status_NACK_Type	

## RLC\_Status\_NACK\_Ext\_Type

TTCN-3 Record Type			
Name	RLC_Status_NACK_Ext_Type		
Comment			
NACK_SN_Ext	B16_Type		
Extn1	B1_Type		0 - A set of NACK_SN, E1 and E2 does not follow.
			1 - A set of NACK_SN, E1 and E2 follows.
Extn2	B1 Type		0 - A set of SOstart and SOend does not follow for this
			NACK_SN.
			1 - A set of SOstart and SOend follows for this NACK_SN.
SO	RLC Status SegOffset Ext	opt	
	<u>Type</u>		

## RLC\_Status\_NACK\_Ext\_List\_Type

TTCN-3 Record of Type		
Name	RLC_Status_NACK_Ext_List_Type	
Comment		
record of RLC Status NACK Ext Type		

## **RLC\_AM\_StatusPDU\_Type**

TTCN-3 Record Type				
Name	RLC_AM_StatusPDU_Type	RLC_AM_StatusPDU_Type		
Comment	RLC STATUS PDU (TS 36.32	22, cla	use 6.2.1.6)	
D_C	B1 Type		0 - Control PDU	
			1 - Data PDU	
CP_Type	B3_Type		000 - STATUS PDU	
			001111 - Reserved (=> PDU to be discarded by the receiving	
			entity for this release of the protocol)	
Ack	RLC Status ACK Type		ACK_SN and E1 bit	
NackList	RLC_Status_NACK_List_T	opt	presence depends on Extn1 bit of Ack filed	
	<u>ype</u>		(RLC_Status_ACK_Type)	
Padding	RLC Status Padding Type	opt	17 bit padding if needed for octet alignment	

### RLC\_AM\_StatusPDU\_Ext\_Type

TTCN-3 Record Type			
Name	RLC_AM_StatusPDU_Ext_T	RLC_AM_StatusPDU_Ext_Type	
Comment	RLC STATUS PDU (TS 36.32	22, cla	use 6.2.1.6)
D_C	B1 Type		0 - Control PDU
			1 - Data PDU
CP_Type	B3_Type		000 - STATUS PDU
			001111 - Reserved (=> PDU to be discarded by the receiving
			entity for this release of the protocol)
Ack_Ext	RLC Status ACK Ext Typ		ACK_SN and E1 bit
	<u>e</u>		
Nack_Ext_List	RLC_Status_NACK_Ext_Li	opt	presence depends on Extn1 bit of Ack field
	st Type		(RLC_Status_ACK_Type)
Padding	RLC Status Padding Type	opt	17 bit padding if needed for octet alignment

## D.3.1.3 PDCP

PDCP user plane SDU and PDU definitions

NOTE:

To allow direct encoding the definition for PDCP Data PDU is split into data PDU with long/short sequence number

### **PDCP: Basic Type Definitions**

TTCN-3 Basic Types		
PDCP_SDU_Type	octetstring	

### PDCP\_SDUList\_Type

TTCN-3 Record of Typ	De Company of the Com
Name	PDCP_SDUList_Type
Comment	
record of PDCP SDU Type	

## PDCP\_DataPdu\_LongSN\_Type

TTCN-3 Record Type		
Name	PDCP_DataPdu_LongSN_Ty	ре
Comment	User plane PDCP Data PDU w	vith long sequence number (TS 36.323, clause 6.2.3)
D_C	B1_Type	0 - Control PDU 1 - Data PDU
Reserved	B3_Type	3 reserved bits
SequenceNum ber	B12 Type	12 bit sequence number
SDU	PDCP SDU Type	content (octetstring)

### PDCP\_DataPdu\_ShortSN\_Type

TTCN-3 Record Type		
Name	PDCP_DataPdu_ShortSN_Ty	/pe
Comment	User plane PDCP Data PDU with short sequence number (TS 36.323, clause 6.2.4)	
D_C	B1_Type	0 - Control PDU 1 - Data PDU
SequenceNum ber	B7 Type	7 bit sequence number
SDU	PDCP_SDU_Type	content (octetstring)

## PDCP\_DataPdu\_ExtSN\_Type

TTCN-3 Record Type		
Name	PDCP_DataPdu_ExtSN_Type	
Comment	User plane PDCP Data PDU with extended sequence number (TS 36.323, clause 6.2.9)	
D_C	B1 Type	0 - Control PDU
		1 - Data PDU
SequenceNum	B15_Type	15 bit sequence number
ber		
SDU	PDCP_SDU_Type	content (octetstring)

## PDCP\_DataPdu\_18bitSN\_Type

TTCN-3 Record Type		
Name	PDCP_DataPdu_18bitSN_Type	
Comment	User plane PDCP Data PDU v	with 18 bit sequence number (TS 36.323, clause 6.2.11)
D_C	B1_Type	0 - Control PDU
		1 - Data PDU
PollingBit	B1 Type	1 - indicates the UE is requested to send a PDCP status report or
		a LWA status report for LWA
Reserved	B4_Type	4 reserved bits
SequenceNum	B18 Type	18 bit sequence number
ber		
SDU	PDCP SDU Type	content (octetstring)

## PDCP\_DataPdu\_LongSN\_UDC\_Type

TTCN-3 Record Type		
Name	PDCP_DataPdu_LongSN_UDC_Type	
Comment	User plane PDCP Data PDU witl	n long sequence number for UDC (TS 36.323, clause 6.2.14)
D_C	B1 Type	0 - Control PDU
		1 - Data PDU
Reserved	B3_Type	3 reserved bits
SequenceNum	B12_Type	12 bit sequence number
ber		
FU	B1 Type	0 - Packet is not compressed using UDC protocol
		1 - Packet is compressed using UDC protocol
FR	B1_Type	0 - Compression buffer is not reset
		1 - Compression buffer has been reset
Reserved2	B2 Type	2 reserved bits
Checksum	B4 Type	4 validation bits for the compression buffer content
SDU	PDCP SDU Type	content (octetstring)

## PDCP\_DataPdu\_ExtSN\_UDC\_Type

TTCN-3 Record Type			
Name	PDCP_DataPdu_ExtSN_UDC_Type		
Comment	User plane PDCP Data PDU with long sequence number for UDC (TS 36.323, clause 6.2.15)		
D_C	B1 Type	0 - Control PDU	
		1 - Data PDU	
SequenceNum	B15_Type	15 bit sequence number	
ber			
FU	B1 Type	0 - Packet is not compressed using UDC protocol	
		1 - Packet is compressed using UDC protocol	
FR	B1_Type	0 - Compression buffer is not reset	
		1 - Compression buffer has been reset	
Reserved2	B2 Type	2 reserved bits	
Checksum	B4 Type	4 validation bits for the compression buffer content	
SDU	PDCP SDU Type	content (octetstring)	

## PDCP\_DataPdu\_18bitSN\_UDC\_Type

TTCN-3 Record	TTCN-3 Record Type			
Name	PDCP_DataPdu_18bitSN_UDC_Type			
Comment	User plane PDCP Data PDU	with long sequence number for UDC (TS 36.323, clause 6.2.16)		
D_C	B1 Type	0 - Control PDU		
		1 - Data PDU		
PollingBit	B1_Type	1 - indicates the UE is requested to send a PDCP status report or		
		a LWA status report for LWA		
Reserved	B4 Type	4 reserved bits		
SequenceNum	B18 Type	18 bit sequence number		
ber				
FU	B1_Type	0 - Packet is not compressed using UDC protocol		
		1 - Packet is compressed using UDC protocol		
FR	B1 Type	0 - Compression buffer is not reset		
	·	1 - Compression buffer has been reset		
Reserved2	B2_Type	2 reserved bits		
Checksum	B4 Type	4 validation bits for the compression buffer content		
SDU	PDCP_SDU_Type	content (octetstring)		

## PDCP\_DataPdu\_SLRB\_Type

TTCN-3 Record Type			
Name	PDCP_DataPdu_SLRB_Type		
Comment	User plane PDCP Data PDU f	or SLRB (TS 36.323, clause 6.2.10.1)	
SDU_Type	B3 Type	000 - IP 001 - ARP 010 - PC5 Signaling 011 - Non-IP 100 - 111 reserved	
PGK_Index	B5 Type	5 LSBs of PGK Identity (TS 33.303, clause 6.2.3)	
PTK_Identity	B16 Type	PTK Identity (TS 33.303, clause 6.2.3)	
SequenceNum ber	B16 Type	16 bit sequence number	
SDU	PDCP_SDU_Type	content (octetstring)	

## PDCP\_DataPdu\_SLRB\_1to1\_Type

TTCN-3 Record Type			
Name	PDCP_DataPdu_SLRB_1to1_Type		
Comment	User plane PDCP Data PDU f	or SLRB (TS 36.323, clause 6.2.10.2)	
SDU_Type	B3_Type	000 - IP 001 - ARP 010 - PC5 Signaling 011 - Non-IP 100 - 111 reserved	
Reserved	B5 Type	5 reserved bits	
KD_sess_ID	B16 Type	KD_sess Identity (TS 33.303, clause 6.5.3.1)	
SequenceNum ber	B16 Type	16 bit sequence number	
SDU	PDCP SDU Type	content (octetstring)	
MAC I	O4 Type	MAC-I	

## PDCP\_Ctrl\_ROHC\_FB\_PDU\_Type

TTCN-3 Record Type				
Name	PDCP_Ctrl_ROHC_FB_PDU_	PDCP_Ctrl_ROHC_FB_PDU_Type		
Comment	PDCP Control PDU for intersp	ersed ROHC feedback packet (TS 36.323, clause 6.2.5)		
D_C	B1 Type	0 - Control PDU		
		1 - Data PDU		
PDU_Type	B3_Type	000 - PDCP status report		
		001 - Header Compression Feedback Information		
		010 - LWA status report		
		011 - LWA end-marker packet		
		100111 - reserved		
Reserved	B4 Type			
ROHC_FB	octetstring	Contains one ROHC packet with only feedback, i.e. a ROHC packet that is not associated with a PDCP		

## PDCP\_Ctrl\_StatusReport\_Type

TTCN-3 Reco	FTCN-3 Record Type			
Name	PDCP_Ctrl_StatusReport_Type			
Comment	PDCP Control PDU for	PDCP statu	s report (TS 36.323, clause 6.2.6)	
D_C	B1_Type		0 - Control PDU 1 - Data PDU	
PDU_Type	B3 Type		000 - PDCP status report 001 - Header Compression Feedback Information 010 - LWA status report 011 - LWA end-marker packet 100111 - reserved	
FMS	B12_Type		PDCP SN of the first missing PDCP SDU.	
Bitmap	octetstring	opt	The MSB of the first octet of the type "Bitmap" indicates whether or not the PDCP SDU with the SN (FMS + 1) modulo 4096 has been received and, optionally decompressed correctly.  0 - PDCP SDU with PDCP SN = (FMS + bit position) modulo 4096 is missing in the receiver.  The bit position of Nth bit in the Bitmap is N, i.e. the bit position of the first bit in the Bitmap is 1.  1 - PDCP SDU with PDCP SN = (FMS + bit position) modulo 4096 does not need to be retransmitted.  The bit position of Nth bit in the Bitmap is N, i.e. the bit position of the first bit in the Bitmap is 1.	

## PDCP\_Ctrl\_StatusReportExt\_Type

TTCN-3 Reco	TTCN-3 Record Type				
Name	PDCP_Ctrl_StatusReportExt_Type				
Comment	PDCP Control PDU f	PDCP status report using a 15 bit SN (TS 36.323, clause 6.2.6)			
D_C	B1 Type	0 - Control PDU 1 - Data PDU			
PDU_Type	B3_Type	000 - PDCP status report 001 - Header Compression Feedback Information 010 - LWA status report 011 - LWA end-marker packet 100111 - reserved			
Reserved	B5 Type	5 reserved bits			
FMS_Ext	B15 Type	PDCP SN of the first missing PDCP SDU.			
Bitmap	octetstring	opt  The MSB of the first octet of the type "Bitmap" indicates whether or not the PDCP SDU with the SN (FMS + 1) modulo (Maximum_PDCP_SN + 1) has been received and, optionally decompressed correctly.  0 -  PDCP SDU with PDCP SN = (FMS + bit position) modulo (Maximum_PDCP_SN + 1) is missing in the receiver.  The bit position of Nth bit in the Bitmap is N, i.e. the bit position the first bit in the Bitmap is 1.  1 -  PDCP SDU with PDCP SN = (FMS + bit position) modulo (Maximum_PDCP_SN + 1) does not need to be retransmitted.  The bit position of Nth bit in the Bitmap is N, i.e. the bit position the first bit in the Bitmap is 1.			

## PDCP\_Ctrl\_StatusReport\_18bitSN\_Type

TTCN-3 Record	TTCN-3 Record Type			
Name	PDCP_Ctrl_StatusReport_18bitSN_Type			
Comment	PDCP Control PDU for PDCF	statu	s report using a 18 bit SN (TS 36.323, clause 6.2.6)	
D_C	B1 Type		0 - Control PDU 1 - Data PDU	
PDU_Type	B3_Type		000 - PDCP status report 001 - Header Compression Feedback Information 010 - LWA status report 011 - LWA end-marker packet 100111 - reserved	
Reserved	B2_Type		2 reserved bits	
FMS_18bitSN	B18 Type		PDCP SN of the first missing PDCP SDU.	
Bitmap	octetstring	opt	The MSB of the first octet of the type "Bitmap" indicates whether or not the PDCP SDU with the SN (FMS + 1) modulo (Maximum_PDCP_SN + 1) has been received and, optionally decompressed correctly.  0 - PDCP SDU with PDCP SN = (FMS + bit position) modulo (Maximum_PDCP_SN + 1) is missing in the receiver.  The bit position of Nth bit in the Bitmap is N, i.e. the bit position of the first bit in the Bitmap is 1.  1 - PDCP SDU with PDCP SN = (FMS + bit position) modulo (Maximum_PDCP_SN + 1) does not need to be retransmitted.  The bit position of Nth bit in the Bitmap is N, i.e. the bit position of the first bit in the Bitmap is 1.	

## PDCP\_Ctrl\_LWA\_StatusReport\_Type

TTCN-3 Record Type				
Name	PDCP_Ctrl_LWA_Sta	PDCP_Ctrl_LWA_StatusReport_Type		
Comment	PDCP Control PDU for	r LWA status report (TS 36.323, clause 6.2.12)		
D_C	B1 Type	0 - Control PDU		
		1 - Data PDU		
PDU_Type	B3_Type	000 - PDCP status report		
		001 - Header Compression Feedback Information		
		010 - LWA status report		
		011 - LWA end-marker packet		
		100111 - reserved		
FMS	B12 Type	PDCP SN of the first missing PDCP SDU.		
HRW	B12 Type	PDCP SN of the PDCP SDU received on WLAN with highest		
		associated PDCP COUNT value.		
NMP	B12_Type	Number of Missing PDCP PDUs with PDCP SNs below HRW		
		starting from and including FMS.		

## PDCP\_Ctrl\_LWA\_StatusReportExt\_Type

TTCN-3 Record Type				
Name	PDCP_Ctrl_LWA_Sta	PDCP_Ctrl_LWA_StatusReportExt_Type		
Comment	PDCP Control PDU fo	or LWA status report (TS 36.323, clause 6.2.12)		
D_C	B1_Type	0 - Control PDU		
		1 - Data PDU		
PDU_Type	B3_Type	000 - PDCP status report		
		001 - Header Compression Feedback Information		
		010 - LWA status report		
		011 - LWA end-marker packet		
		100111 - reserved		
Reserved	B5 Type	5 reserved bits		
FMS_Ext	B15 Type	PDCP SN of the first missing PDCP SDU.		
Reserved2	B1 Type	1 reserved bit		
HRW_Ext	B15 Type	PDCP SN of the PDCP SDU received on WLAN with highest		
		associated PDCP COUNT value.		
Reserved3	B1_Type	1 reserved bit		
NMP_Ext	B15_Type	Number of Missing PDCP PDUs with PDCP SNs below HRW		
	· —	starting from and including FMS.		

## PDCP\_Ctrl\_LWA\_StatusReport\_18bitSN\_Type

TTCN-3 Record	TTCN-3 Record Type			
Name	PDCP_Ctrl_LWA_StatusReport_18bitSN_Type			
Comment	PDCP Control PDU for LWA status	s report (TS 36.323, clause 6.2.12)		
D_C	B1 Type 0 - Control PDU 1 - Data PDU			
PDU_Type	B3 Type	000 - PDCP status report 001 - Header Compression Feedback Information 010 - LWA status report 011 - LWA end-marker packet 100111 - reserved		
Reserved	B2 Type	2 reserved bits		
FMS_18bitSN	B18 Type	PDCP SN of the first missing PDCP SDU.		
HRW_18bitSN	B18 Type	PDCP SN of the PDCP SDU received on WLAN with highest associated PDCP COUNT value.		
Reserved2	B4_Type	4 reserved bits		
NMP_18bitSN	B18_Type	Number of Missing PDCP PDUs with PDCP SNs below HRW starting from and including FMS.		

## PDCP\_Ctrl\_LWA\_EndMarker\_Type

TTCN-3 Record Type			
Name	PDCP_Ctrl_LWA_EndMarker_Type		
Comment	PDCP Control PDU for LWA 6	end ma	rker (TS 36.323, clause 6.2.13)
D_C	B1 Type		0 - Control PDU
	·		1 - Data PDU
PDU_Type	B3_Type		000 - PDCP status report
	·		001 - Header Compression Feedback Information
			010 - LWA status report
			011 - LWA end-marker packet
			100111 - reserved
LSN	B12 Type		PDCP SN of the last PDCP PDU for which the data part is
			ciphered with the key used before PDCP re-establishment.

## PDCP\_Ctrl\_LWA\_EndMarkerExt\_Type

TTCN-3 Record Type		
Name	PDCP_Ctrl_LWA_EndMarkerExt_Type	
Comment	PDCP Control PDU for LWA 6	end marker (TS 36.323, clause 6.2.13)
D_C	B1 Type	0 - Control PDU 1 - Data PDU
PDU_Type	B3 Type	000 - PDCP status report 001 - Header Compression Feedback Information 010 - LWA status report 011 - LWA end-marker packet 100111 - reserved
Reserved	B5 Type	5 reserved bits
LSN_Ext	B15_Type	PDCP SN of the last PDCP PDU for which the data part is ciphered with the key used before PDCP re-establishment.

## PDCP\_Ctrl\_LWA\_EndMarker\_18bitSN\_Type

TTCN-3 Record Type		
Name	PDCP_Ctrl_LWA_EndMarker_18bitSN_Type	
Comment	PDCP Control PDU for LWA e	nd marker (TS 36.323, clause 6.2.13)
D_C	B1 Type	0 - Control PDU
		1 - Data PDU
PDU_Type	B3 Type	000 - PDCP status report
		001 - Header Compression Feedback Information
		010 - LWA status report
		011 - LWA end-marker packet
		100111 - reserved
Reserved	B2 Type	2 reserved bits
LSN_18bitSN	B18 Type	PDCP SN of the last PDCP PDU for which the data part is
		ciphered with the key used before PDCP re-establishment.

## PDCP\_Ctrl\_UDC\_FB\_PDU\_Type

TTCN-3 Record Type				
Name	PDCP_Ctrl_UDC_FB_PDU	PDCP_Ctrl_UDC_FB_PDU_Type		
Comment	PDCP Control PDU for UDC	PDCP Control PDU for UDC feedback packet (TS 36.323, clause 6.2.17)		
D_C	B1 Type	0 - Control PDU 1 - Data PDU		
PDU_Type	B3 Type	100 - UDC feedback packet		
FE	B1_Type	0 - No Error 1 - Checksum Error Notification		
Reserved	B3 Type			

## PDCP\_Ctrl\_EHC\_FB\_PDU\_Type

TTCN-3 Record Type				
Name	PDCP_Ctrl_EHC_FB_PDU_Type			
Comment	PDCP Control PDU for EHC for	PDCP Control PDU for EHC feedback packet (TS 36.323, clause 6.2.18)		
D_C	B1 Type	0 - Control PDU		
		1 - Data PDU		
PDU_Type	B3_Type	101 - EHC feedback packet		
Reserved	B4_Type			
EHC_FB	O1_Type	Contains EHC packet with only feedback		

### PDCP\_PDU\_Type

TTCN-3 Union Type		
Name	PDCP_PDU_Type	
Comment		
DataLongSN	PDCP_DataPdu_LongSN_Type	user plane PDCP data PDU with 12 Bit Seq Number
DataShortSN	PDCP_DataPdu_ShortSN_Type	user plane PDCP data PDU with 7 Bit Seq Number
DataExtSN	PDCP_DataPdu_ExtSN_Type	user plane PDCP data PDU with 15 Bit Seq Number
Data_18bitSN	PDCP_DataPdu_18bitSN_Type	user plane PDCP data PDU with 18 Bit Seq Number
RohcFeedback	PDCP Ctrl ROHC FB PDU Typ	PDCP Control PDU for interspersed ROHC feedback packet
	<u>e</u>	
StatusReport	PDCP Ctrl StatusReport Type	PDCP Control PDU for PDCP status report
StatusReportEx	PDCP Ctrl StatusReportExt Typ	PDCP Control PDU for PDCP status report using a 15 bit SN
t	<u>e</u>	
StatusReport_1	PDCP_Ctrl_StatusReport_18bitS	PDCP Control PDU for PDCP status report using a 18 bit SN
8bitSN	N Type	
LWA_StatusRe	PDCP Ctrl LWA StatusReport T	PDCP Control PDU for LWA status report
port	ype	
LWA_StatusRe	PDCP_Ctrl_LWA_StatusReportEx	PDCP Control PDU for LWA status report using a 15 bit SN
portExt	t Type	
LWA_StatusRe	PDCP Ctrl LWA StatusReport 1	PDCP Control PDU for LWA status report using a 18 bit SN
port_18bitSN	8bitSN_Type	
DataSLRB	PDCP_DataPdu_SLRB_Type	user plane PDCP Data PDU for SLRB
DataSLRB_1to	PDCP_DataPdu_SLRB_1to1_Typ	user plane PDCP Data PDU for SLRB one to one communication
1	<u>e</u>	
LWA_EndMark	PDCP Ctrl LWA EndMarker Ty	PDCP Control PDU for LWA end marker
er	pe	
LWA_EndMark	PDCP_Ctrl_LWA_EndMarkerExt_	PDCP Control PDU for LWA end marker using a 15 bit SN
erExt	Type	
LWA_EndMark	PDCP Ctrl LWA EndMarker 18	PDCP Control PDU for LWA end marker using a 18 bit SN
er_18bitSN	bitSN_Type	
DataLongSN_U	PDCP DataPdu LongSN UDC	user plane PDCP data PDU with 12 Bit Seq Number for UDC
DC D. F. (SN 11B)	Type	
DataExtSN_UD	PDCP DataPdu ExtSN UDC Ty	user plane PDCP data PDU with 15 Bit Seq Number for UDC
C	DECEMBER 405 FOR LIDO	Annual Company of the
Data18bitSN_U	PDCP DataPdu 18bitSN UDC	user plane PDCP data PDU with 18 Bit Seq Number for UDC
DC UdoFoodbook	Type	DDCD Control DDLI for LIDC foodback market
UdcFeedback	PDCP_Ctrl_UDC_FB_PDU_Type	PDCP Control PDU for UDC feedback packet
EhcFeedback	PDCP Ctrl EHC FB PDU Type	PDCP Control PDU for EHC feedback packet

## PDCP\_PDUList\_Type

TTCN-3 Record of Type		
Name PDCP_PDUList_Type		
Comment		
record of PDCP_PDU_Type		

# D.3.2 DRB\_Primitive\_Definitions

Primitive definitions to send/receive data PDUs over DRB's

# D.3.2.1 DRB\_Common

## L2DataList\_Type

TTCN-3 Union	TTCN-3 Union Type		
Name	L2DataList_Type		
Comment	MAC:		
	acc. to rel-8 protocols there is not m	. ,	
	any MAC PDU is completely include	ed in one subframe	
	RLC:		
	one or more RLC PDUs per TTI	aciaal ahawaali	
	(e.g. RLC Data + Status PDU on a I		
	more than one RLC Data PDU in or		
	any RLC PDU is completely included in one subframe PDCP:		
	one or more PDUs per TTI; one PDCP PDU may be included in more than one subframe		
MacPdu	MAC_PDUList_Type	SS configuration: RLC TM mode, MAC no header removal	
		(PDCP is not configured)	
RlcPdu	RLC PDUList Type	SS configuration: RLC TM mode, MAC header removal (PDCP is	
		not configured)	
PdcpPdu	PDCP_PDUList_Type	SS configuration: RLC AM/UM mode, PDCP no header removal	
PdcpSdu	PDCP_SDUList_Type	SS configuration: RLC AM/UM mode, PDCP header removal	
NrPdcpSdu	PDCP_SDUList_Type	SS configuration: RLC AM/UM mode, PDCP header removal	
RlcSdu	RLC SDUList Type	SS configuration: RLC UM mode with no PDCP, for example	
		MRB	

## HarqProcessAssignment\_Type

TTCN-3 Union Type			
Name	HarqProcessAssignment_	HarqProcessAssignment_Type	
Comment	in DL the HARQ process id	may be specified by the test case or automatically assigned by SS	
Id	HarqProcessId Type	HARQ process as specified by the test case NOTE1: the scope of this type is only for data being sent in one TTI; if data needs more than one TTI the HarqProcessId is undefined for the 2nd TTI onward what shall be handled as an error at the SS; SS may send a SYSTEM_IND indicating an error in this case; NOTE2: The initial value of the NDI shall be the same for all HARQ processes and cells	
Automatic	Null_Type	HARQ process id automatically assigned by SS	

## D.3.2.2 Downlink

## DRB\_DataPerSubframe\_DL\_Type

TTCN-3 Record	Туре		
Name	DRB_DataPerSubframe_DL_	Туре	
Comment	common definition for one or several PDUs/SDUs; in EUTRA the DL data is sent in the subframe given by the subframe offset; in NBIOT the DL transmission is scheduled in the search space candidate given by "SubframeOffset" for NBIOT it specifies the NOTE 1:  For MAC and RLC PDUs a single PDU is always sent in one subframe; SS shall raise an error indication (using SYSTEM_IND) when that is not possible NOTE 2:  For PDCP the data may be spread over more than one subframe (segmented by the RLC); the TTCN implementation is responsible to calculate appropriate offsets accordingly; the exact timing depends on (and is exactly specified by) configuration of the DL scheduling; SS shall raise an error when there is any conflict		
SubframeOffset	integer		EUTRA: Subframe offset relative to the absolute timing information given in the common part of the ASP; NBIOT: Offset of the search space candidate relative to the (default) search space candidate as configured for the NPDCCH UE specific search space; the search space candidate is in the next search space starting at or after the point in time given by the timing information of the common part of the ASP NOTE 1: Notes: Acc. to TS 36.523-3, clause 7.3.3 in case of TDD or half-duplex configuration only subframes available for DL are taken into consideration NOTE 2: if a PDCP PDU or SDU takes more than one subframe, SubframeOffset specifies the first TTI
HarqProcess PduSduList	HarqProcessAssignment T ype  L2DataList Type	opt	HARQ process to be used: specific value (07) or automatically assigned by SS; in automatic mode SS chooses HARQ process out of the set configured by CcchDcchDtchConfigDL_Type.HarqProcessConfig NOTE 1: for PDCP SDUs or PDUs automatic mode shall be used; otherwise SS shall raise an error NOTE 2: for NB-IoT the HarqProcess shall be omitted by TTCN and ignored by the SS list of PDUs/SDUs to be sent in one TTI

## DRB\_DataPerSubframeList\_DL\_Type

TTCN-3 Record of Typ	TTCN-3 Record of Type		
Name	DRB_DataPerSubframeList_DL_Type		
Comment	list of user plane data to be sent in sub-frames given by the SubframeOffset in the single elements of the list; Timing: the start time for the whole sequence is given by the timing info of the ASP (common information); the timing for the respective data pdus is given by the SubframeOffset relative to the common timing info; design consideration: repetitions of this sequence are not foreseen (in which case the subframe offset could not be related to the timing info of the ASP)		
record of DRB DataPe	erSubframe DL Type		

### L2Data\_Request\_Type

TTCN-3 Record Type		
Name	L2Data_Request_Type	
Comment	NOTE: formal type definition to allow later enhancements;	
	L2Data_Request_Type defines a sequence of subframes in which data shall be sent	
SubframeDataL	DRB DataPerSubframeList	
ist	DL Type	

## D.3.2.3 Uplink

### DRB\_DataPerSubframe\_UL\_Type

TTCN-3 Recor	FTCN-3 Record Type		
Name	DRB_DataPerSubframe_UL_Type		
Comment	common definition for one or several PDUs/SDUs being received in one subframe or to receive one PDCP PDU or SDU being spread over more than one TTI; NOTE: There is a fix relation between HARQ process id and subframe in UL  => it is not necessary to include HARQ process id for UL data		
PduSduList	L2DataList Type	list of PDUs/SDUs being received in one TTI; elements of the list appear in the same order as the PDUs/SDUs in the MAC PDU; for PDCP when a PDU or SDU takes more than one TTI the list only contains this PDU or SDU	
NoOfTTIs	integer	in case of PDCP: number of TTIs the SDU or PDU has taken NOTE 1: for the time being the NoOfTTIs is not checked by TTCN-3 and may be set to 1 by SS; NOTE 2: the timing info in common part of the ASP refers to the last TTI NOTE 3: when NoOfTTIs > 1 => PduSduList shall only contain one PDCP PDU or SDU in case of MAC or RLC PDUs: NoOfTTIs shall always be 1 (acc. to TS 36.321 MAC is not doing segmentation of RLC PDUs and acc. to TS 36.322, clause 6.2.2.2 the maximum RLC data is calculated to fit into a MAC PDU and RLC does segmentation accordingly)	

### L2Data\_Indication\_Type

TTCN-3 Record Type			
Name	L2Data_Indication_Type		
Comment	NOTE: formal type definition to allow later enhancements; L2Data_Indication_Type defines data being received in a single subframe i.e. PDUs of subsequent TTIs are indicated in separated ASPs		
SubframeData	DRB_DataPerSubframe_U L_Type		

# D.4 EUTRA\_ASP\_SrbDefs

# D.4.1 SRB\_DATA\_ASPs

ASP Definitions to send/receive peer-to-peer messages on SRBs

## C\_Plane\_Request\_Type

TTCN-3 Reco	TTCN-3 Record Type			
Name	C_Plane_Request_Type			
Comment	RRC and/or NAS PDU to be se	RRC and/or NAS PDU to be send to the UE;		
	Note: it may be necessary to a	llow r	more than one NAS PDU (-> "record of")	
Rrc	RRC MSG Request Type	opt	omit: NAS message shall be present; NAS message shall be sent in DLInformationTransfer present: if NAS message is present also, (piggybacked) NAS PDU shall be security protected (if necessary) and inserted in RRC PDU's DedicatedInfoNAS	
Nas	NAS_MSG_RequestList_Ty pe	opt	omit: RRC message shall be present; RRC message does not contain (piggybacked) NAS PDU present: if RRC message is omitted => NAS message shall be sent embedded in DLInformationTransfer if RRC message is present => NAS message is piggybacked in RRC message in case of RRC message is sent on CCCH, NAS message shall be omitted NOTE:  acc. DEC 08 ASN.1 RRCConnectionReconfiguration may contain DedicatedInfoNAS several times	

## C\_Plane\_Indication\_Type

TTCN-3 Record	TTCN-3 Record Type			
Name	C_Plane_Indication_Type			
Comment	RRC and/or NAS PDU to be received from the UE;			
	Note: it may be necessary to allow more than one NAS PDU (-> "record of")			
Rrc	RRC_MSG_Indication_Typ	opt	omit: NAS message shall be present; NAS message is received in ULInformationTransfer	
			present: if NAS message is present also, DedicatedInfoNAS contains unstructured and ciphered NAS message and the NAS message is the deciphered message in structured format	
Nas	NAS_MSG_IndicationList_T ype	opt	omit: RRC message shall be present; RRC message does not contain (piggybacked) NAS PDU present: if RRC message is omitted => NAS message has been received in ULInformationTransfer if RRC message is present => NAS message has been piggybacked in RRC message NOTE:  even though currently (DEC 08 ASN.1) there is no RRC PDU in UL containing more than one DedicatedInfoNAS we provide a list to allow extendability	

## SRB\_COMMON\_REQ

TTCN-3 Record Type			
Name	SRB_COMMON_REQ		
Comment	common ASP to send PDUs to	to SRB0, SRB1 or SRB2	
Common	ReqAspCommonPart Type	CellId: identifier of the cell RoutingInfo: SRB0, SRB1, SRB2 TimingInfo: Now in normal cases; For latency tests TimingInfo can be set to the SFN/subframe in which the RRC messages shall be sent out (in this case and if the RRC PDU is too long to be sent in one TTI the TimingInfo corresponds to the first TTI) ControlInfo CnfFlag:=false; FollowOnFlag true: Indicates that the message(s) to be sent on the same TTI will follow NOTE 1: When FollowOnFlag is true, TimingInfo shall always be "Now". Otherwise SS shall produce an error NOTE 2: the follow on flag applies only for messages of the same SRB false: Indicates that no more message(s) will follow RIcBearerRouting: If omitted the SS shall assume the data to be routed to the same cell as indicated by CellId; when - e.g. in case of split SRB - a specific routing is provided by TTCN the SS shall route the data accordingly.	
Signalling	C Plane Request Type		

### SRB\_COMMON\_IND

TTCN-3 Record Type				
Name	SRB_COMMON_IND	SRB_COMMON_IND		
Comment	common ASP to receive PDUs	common ASP to receive PDUs from SRB0, SRB1 or SRB2		
Common	IndAspCommonPart_Type	CellId identifier of the cell RoutingInfo SRB0, SRB1, SRB2 TimingInfo time when message has been received (as received from the SS by the NAS emulator) RIcBearerRouting: In case of split SRB the SS shall provide the id of the cell in which the data has been sent from the UE; otherwise the SS may provide the cell id but it is not checked by TTCN		
Signalling	C_Plane_Indication_Type			

# D.4.2 Port\_Definitions

## EUTRA\_SRB\_PORT

TTCN-3 Port Type			
Name	EUTRA_SRB_PORT		
Comment	EUTRA PTC: Port for Sending/Receiving data on SRBs		
out	SRB COMMON REQ		
in	SRB COMMON IND		

#### NASEMU\_EUTRA\_SRB\_PORT

TTCN-3 Port Type			
Name	NASEMU_EUTRA_SRB_PORT		
Comment	NASEMU PTC: Port for Sending/Receiving data on SRBs (interface to EUTRA PTC)		
out	SRB COMMON IND		
in	SRB COMMON REQ		

# D.5 IP\_ASP\_TypeDefs

General Notes:

NOTE 1:

In general the handling of IP data shall be independent from the RAT being used on lower layers.

NOTE 2:

It shall be possible for SS implementation to reuse existing IP stack implementations in the system adaptor;

therefore the well-known concept of socket programming shall be supported

(regardless of whether those are used in the system adaptor implementation or not)

NOTE 3:

Since in general at the network side there are several different IP addresses the SS needs to simulate more than one IP address;

that can be based on a concept of multiple virtual network adaptors

NOTE 4:

There is no easy way to control the routing of IP data for an IP connection from above the IP stack

i.e. there are no parameters at the socket interface to determine e.g. cell id and DRB id

=> another independent logical entity (DRB-MUX) is needed below the IP stack which is responsible to control the routing of IP packets from/to DRBs in different cells of different RATs

#### Reference:

An introduction to socket programming can be found in

UNIX Network Programming Volume 1, Third Edition: The Sockets Networking API

by W. Richard Stevens, Bill Fenner, Andrew M. Rudoff

## D.5.1 IP\_Common

**IP\_Common: Basic Type Definitions** 

TTCN-3 Basic Types		
PortNumber_Type	<u>UInt16 Type</u>	

#### IPv4\_AddrInfo\_Type

TTCN-3 Record Type				
Name	IPv4_AddrInfo_Type			
Comment	IPv4 specific info of the socket addr (AF_INET)			
Addr	charstring		IP Address as string (IP v4 dot notation) to be converted to 32-bit unsigned integer	

### IPv6\_AddrInfo\_Type

TTCN-3 Record	TTCN-3 Record Type			
Name	IPv6_AddrInfo_Type			
Comment	IPv6 specific info of the socket addr (AF_INET6); NOTE: sin6_flowinfo can be ignored and set to 0			
Addr	charstring to be converted to sin6_addr			
Scopeld	Ulnt32_Type	opt	sin6_scope_id in general an IPv6 address is like "fe80::1%eth0" with eth0 being the network adaptor mapped to a scope id (Unix) assumption: for UE conformance testing it is not necessary to distinguish different scopes and the scope id in general can be determined by the system adaptor => omit	

### IP\_AddrInfo\_Type

TTCN-3 Union Type			
Name	IP_Addrinfo_Type		
Comment			
V4	IPv4 AddrInfo Type		
V6	IPv6_AddrInfo_Type		

## IP\_Socket\_Type

TTCN-3 Record Type				
Name	IP_Socket_Type			
Comment	Socket			
IpAddr	IP_AddrInfo_Type	opt	IP address	
Port	PortNumber_Type	opt	port number	

## InternetProtocol\_Type

TTCN-3 Enumerated Type		
Name	InternetProtocol_Type	
Comment		
udp		
tcp		
icmp		
icmpv6		

## IP\_Connection\_Type

TTCN-3 Record Type			
Name	IP_Connection_Type		
Comment			entities is unambiguously defined by the protocol sket and the remote socket
Protocol	InternetProtocol Type		
Local	IP Socket Type	opt	
Remote	IP_Socket_Type	opt	

# D.5.2 IP\_Config

Configuration of the routing table managed be the system adaptor's DRB-MUX: foreach IP connection it is specified which

- RAT
- Cell
- DRB

to be used.

The IP connection does not need to be fully specified depending on the role SS plays (e.g. in case of a server role the port number of the remote side is not known in advance).

The configurations of DRBs within the same cell shall be mutual exclusive.

With the configuration of the IP routing the DRB is configured either in IP or in raw mode: either there are entries for the DRB in the routing table (IP mode) or not (raw mode)

=> It is not necessary to reconfigure this for the respective RAT.

#### Behaviour of the DRB-MUX in UL:

- SS gets data packet from the lower layers (e.g. PDCP SDU)
- SS checks whether there is any IP connection configured for this DRB (identified by {RAT, CellId, DrbId})

if YES => packet is routed to the IP stack (IP mode)

if NO => packet is handed over to the DRB port (raw mode)

#### NOTE 1:

If there is any entry for a DRB in the routing table this DRB is considered as being in IP mode and all UL IP packets are sent to the IP stack regardless of whether their addresses match the DRB's routing entries or not (in general 'unknown' packets are discarded by the IP stack)

=> a DRB can be either in IP or in raw mode

#### NOTE 2:

=> The SS does not need to evaluate any IP headers to decide whether data shall be routed to the DRB port or to the IP stack (i.e. there is no conflict with unstructured loopback data)

#### Behaviour of the DRB-MUX in DL:

- SS gets IP packets from the IP stack for an IP connection
- SS compares the IP connection (protocol, local/remote IP Addr) against the IP routing table and checks whether the corresponding protocol stack is configured at the lower layers =>
- 1. no match:

no entry in the routing table fits to the address in the IP packet

or the corresponding RB is not configured

=> SS shall raise an error (DRBMUX COMMON IND CNF.Error)

2. one match:

There is exactly one possibility to route the IP packet

=> SS shall send the packet to this RB

3. several matches:

There are more than one DRBs, cells or RATs to which the packet may be routed

=> SS shall raise an error if there is more than one DRB in one cell matching;

if the DRBs belong to different cells or RATs SS shall send the data to all of them (whether this may occur in test cases is FFS)

#### General notes:

#### NOTE 1:

SS may use the information of the routing table to determine which network adaptors it needs to simulate (implementation dependent);

in general there will be more than one IP address at the network side.

#### NOTE 2:

In general the routing table is a simplified DL TFT implementation

#### NOTE 3:

When the routing table is empty all DRBs are in raw mode; this shall be the initial condition at the DRB-MUX; => for L2 testing in general (and apart from the preamble) there is no need to use/configure the IP\_PTC; the configuration of the RAT specific U-plane stacks is not affected

#### IP DataMode Type

TTCN-3 Enumerated Type		
Name	IP_DataMode_Type	
Comment		
discard		
IoopbackRTP		
IoopbackRTCP		
IPsecTunnel		

## IP\_RoutingInfo\_Type

TTCN-3 Reco	ord Type		
Name	IP_RoutingInfo_Type		
Comment			
IpInfo	IP Connection Type		IP connection tuple: protocol, local socket, remote socket depending on the role the SS plays the following information may be provided (informative; even less information can be sufficient):  1. TCP/UDP server - local IP addr provided - local port provided - remote IP addr omit - remote port omit  2. TCP/UDP client - local IP addr provided (to inform SS about the local IP addr for this service) - local port omit; for UDP a well-defined port may be defined (protocol dependent, e.g. DHCP) - remote IP addr provided 3. ICMP (in general ICMP may be mapped only to a single DRB) - local IP addr provided (to inform SS about the local IP addr for this service) - local IP addr provided - remote port n/a (shall be set to omit) - remote IP addr omit - remote IP addr omit - remote port n/a (shall be set to omit)  NOTE: In case of broadcasts in UL the broadcast address shall match any local IP address; in DL for broadcast services typically no remote IP address is specified in the routing table
DRB	IP DrbInfo Type		
DataMode	IP DataMode Type	opt	present when IP packets matching this entry shall be discarded or be looped back to the UE as defined for RTP or RTCP

## IP\_RoutingTable\_Type

TTCN-3 Record of Type		
Name	IP_RoutingTable_Type	
Comment	NOTE: configurations of DRBs within the same cell shall be mutual exclusive	
record of <a href="mailto:IP_RoutingInfo_Type">IP_RoutingInfo_Type</a>		

# D.5.3 IPsec\_Config

## IP\_ASP\_TypeDefs: Constant Definitions

TTCN-3 Basic Types			
tsc_IPsec_SPI_Max	integer	4294967295	

## IPsec\_Config: Basic Type Definitions

TTCN-3 Basic Types		
IPsec_SPI_Type	integer (0tsc IPsec SPI Max)	security parameter index for IPsec; According to RFC 2406, SPI values from 0 to

## IPsec\_IntegrityAlgorithm\_Type

TTCN-3 Enumerated Type			
Name	IPsec_IntegrityAlgorithm_Type		
Comment			
hmac_md5_96			
hmac_sha_1_96			

## IPsec\_CipheringAlgorithm\_Type

TTCN-3 Enumerated Type			
Name	IPsec_CipheringAlgorithm_Type		
Comment			
des_ede3_cbc			
aes_cbc			
nociph	no ciphering		

## IPsec\_SecurityKeys\_Type

TTCN-3 Record	TTCN-3 Record Type		
Name	IPsec_SecurityKeys_Type		
Comment	to install the security keys		
MD5_96Key	bitstring length (128)		
SHA_1_96Key	bitstring length (160)		
DES_EDE3_C	bitstring length (192)		
BCKey			
AES_CBCKey	bitstring length (128)		

## IPsec\_SecurityAssociation\_Type

TTCN-3 Record	TTCN-3 Record Type		
Name	IPsec_SecurityAssociation_Type		
Comment	single security association (SA); for configuration of an SA at the SS all fields are mandatory; to release an SA the optional information is omitted		
SPI	IPsec SPI Type		
SrcAddress	charstring		
DestAddress	charstring		
SrcPort	<u>UInt16_Type</u>		
DestPort	<u>UInt16_Type</u>		
IntegrityAlgorith	<pre>IPsec_IntegrityAlgorithm_T</pre>	opt	mandatory to set-up an SA
m	ype		
CipheringAlgori	IPsec CipheringAlgorithm	opt	mandatory to set-up an SA
thm	Type		

## IPsec\_SecurityAssociationList\_Type

TTCN-3 Record of Type		
Name	IPsec_SecurityAssociationList_Type	
Comment		
record of IPsec SecurityAssociation Type		

### IPsec\_Configure\_Type

TTCN-3 Record Type		
Name	IPsec_Configure_Type	
Comment	add new security associations; existing SAs are not affected	
SA_List	IPsec SecurityAssociationL	
	ist Type	
SecurityKeys	IPsec_SecurityKeys_Type	

#### IPsec\_Release\_Type

TTCN-3 Record Type		
Name	IPsec_Release_Type	
Comment	release security associations; NOTE: in context with multiple PDNs it cannot be ensured that all SPIs are unique; e.g. the UE may use the same SPI values in different PDNs in which case uniqueness cannot be achieved furthermore it depends on the system implementation how entries in the IPsec SAD and SPD are administrated => to release SAs the SS gets the same information as for configuration but without the security algorithms	
SA_List	IPsec_SecurityAssociationL ist Type	

# D.5.4 IP\_SocketHandling

Handling of IP data and IP connections

NOTE 1:

In general IP connections are distinguished by the tuple {protocol, local socket, remote socket};

this information is used at the interface between TTCN and the system adaptor.

It is up the system adaptor implementation to associate the IP connection with the internal socket (file descriptor; implementation dependent)

NOTE 2:

In general the association of the IP connections to (internal) sockets and the routing table for the DRB mapping (as configured with IP\_RoutingTable\_Type) are independent from each other

## D.5.4.1 Socket\_Common

#### IP\_SockOpt\_Type

TTCN-3 Union T	TTCN-3 Union Type		
Name	IP_SockOpt_Type		
Comment	socket options acc. to the setsockopt system call (i.e. for level=SOL_SOCKET in case of Berkeley socket API); NOTE: only options being relevant for a specific applications (upon a socket) are configured by TTCN other options (e.g. SO_REUSEADDR) are out of TTCN and therefore a matter of system adaptor implementation		
SO_BROADCA ST	boolean	set to true when IP broadcast messages shall be allowed for a port; this is required e.g. in case of DHCP	
IP_MTU_SIZE	integer	MTU size to be used for IP data; NOTEs: - Even though the MTU size is defined as socket option it shall be the same for all sockets of a given interface (i.e. at least within one PDN the MTU size shall be the same) - in general a PIXIT is used as constant value for all sockets	

## IP\_SockOptList\_Type

TTCN-3 Record of Type		
Name	IP_SockOptList_Type	
Comment		
record of IP SockOpt Type		

## IP\_SocketError\_Type

TTCN-3 Union T	уре		
Name	IP_SocketError_Type		
Comment	used to indicate errors related to sockets;		
	the IP_Connection shall contain as much address information as available at the system adaptor		
InvalidAddress	Null_Type	TTCN error: e.g. invalid or incomplete address information	
System	integer	system error caused by system call;	
		the integer value may be used for validation but shall not be	
		evaluated by TTCN	

## D.5.4.2 Socket\_Datagram

## Socket\_Datagram: Basic Type Definitions

TTCN-3 Basic Types		
Datagram_Content_Type	octetstring	data as sent/received with sendto()/recvfrom() on UDP or ICMP socket; NOTE: For ICMP the data may depend on the socket options; in general it does not include the IP header and the checksum of the ICMP packet needs to be calculated/checked in TTCN

## Datagram\_DL\_Type

TTCN-3 Record Type			
Name	Datagram_DL_Type		
Comment	datagram to be sent at a UDP or ICMP socket		
Buffer	Datagram Content Type content of the IP packet		

## Datagram\_UL\_Type

TTCN-3 Record Type			
Name	Datagram_UL_Type		
Comment	datagram as received on a L	JDP or	ICMP socket
Buffer	Datagram Content Type		content of the IP packet
DrbInfo	IP DrbInfo Type	opt	"interface id" where the data comes from in case of broadcast or multicast packets: for the LTE test model this is the DRB on which the IP packet has been received; the information is necessary when the SS cannot resolve an IP address being assigned to that DRB.  => when the SS provides a broadcast or multicast address as local address in the ConnectionId of the ASP, the SS shall provide the DRB information in this field When the ConnectionId of the ASP is fully specified and unique (unicast address at least for local address) the DrbId is ignored by TTCN

# D.5.4.3 TCP\_Socket

TCP primitives used on the IP port

## **TCP\_Socket: Basic Type Definitions**

TTCN-3 Basic Types		
TCP_Data_Type	octetstring	data as sent/received with send()/recv() on a TCP socket

## InternetApplication\_Type

TTCN-3 Enumerated	TTCN-3 Enumerated Type		
Name	InternetApplication_Type		
Comment	as TCP is stream oriented SS may need information about which criteria to be applied to get start/end of an application message		
ims			
http			

## TLS\_CIPHER\_Type

TTCN-3 Enumerated 1	Гуре
Name	TLS_CIPHER_Type
Comment	Cipher suite to be used for TLS
TLS_PSK_WITH_RC	RFC 4279
4_128_SHA	
TLS_PSK_WITH_3D	RFC 4279
ES_EDE_CBC_SHA	
TLS_PSK_WITH_AE	RFC 4279
S_128_CBC_SHA	
TLS_PSK_WITH_AE	RFC 4279
S_256_CBC_SHA	
TLS_PSK_WITH_AE	RFC 5487
S_128_CBC_SHA25	
6	DE0 5040
TLS_RSA_WITH_NU	RFC 5246
LL_MD5	DEC 5040
TLS_RSA_WITH_NU LL_SHA	RFC 5246
TLS_RSA_WITH_NU	RFC 5246
LL_SHA256	NFC 3240
TLS_RSA_WITH_RC	RFC 5246
4_128_MD5	14.00210
TLS_RSA_WITH_RC	RFC 5246
4_128_SHA	
TLS RSA WITH 3D	RFC 5246
ES_EDE_CBC_SHA	
TLS_RSA_WITH_AE	RFC 5246
S_128_CBC_SHA	
TLS_RSA_WITH_AE	RFC 5246
S_256_CBC_SHA	
TLS_RSA_WITH_AE	RFC 5246
S_128_CBC_SHA25	
6	
TLS_RSA_WITH_AE	RFC 5246
S_256_CBC_SHA25	
6	

# **PSK\_BootstrappingInfo\_Type**

TTCN-3 Record Type		
Name	PSK_BootstrappingInfo_Type	
Comment	bootstrapping information as defined in 24.109	
BTid	charstring	
Ks_NAF	bitstring	

## TLS\_PSK\_Info\_Type

TTCN-3 Record Type		
Name	TLS_PSK_Info_Type	
Comment	configuration information for PSK TLS	
IdentityHint	charstring	
BootstrappingIn	PSK BootstrappingInfo Ty	
fo	<u>pe</u>	

## TLS\_CipherSuiteInfo\_Type

TTCN-3 Union Type		
Name	TLS_CipherSuiteInfo_Type	
Comment		
psk	TLS PSK Info Type	

# TLSPSKInfo\_Type

TTCN-3 Record Type			
Name	TLSPSKInfo_Type		
Comment			
cipherSuite	TLS CIPHER Type		Cipher suite to be used
cipherSuiteInfo	TLS CipherSuiteInfo Type		parameters for the respective cipher suite

# TLSCertificateInfo\_Type

TTCN-3 Record	TTCN-3 Record Type		
Name	TLSCertificateInfo_Type		
Comment			
certificate	charstring	name or file location of the certificate to be used by the SS; in general provided by a PIXIT: the PIXIT contains the SS implementation specific information for the SS to identify the certificate to be used for a particular TLS connection; in case of only one certificate being used by TTCN, the string may be empty	
cipherSuite	TLS_CIPHER_Type	(non-PSK) cipher suite to be used for the TLS tunnel; the SS shall raise an error when it detects that the UE does not support the configured cipher suite	

# TLSConfig\_Type

TTCN-3 Union Type			
Name	TLSConfig_Type		
Comment			
pskInfo	TLSPSKInfo Type	Used in the case of PSK	
certificateInfo	TLSCertificateInfo Type	Used in the case of certificate based TLS	

# TCP\_ConnectRequest\_Type

TTCN-3 Record Type			
Name	TCP_ConnectRequest_Type	9	
Comment	TCP client: -> 'connect' system call		
SockOptList	IP SockOptList Type		when there are no options to configure the list is empty
Application	InternetApplication Type		to specify start/end criteria for application messages

# TCP\_Listen\_Type

TTCN-3 Record Type			
Name	TCP_Listen_Type		
Comment	TCP server: -> 'listen' system	call	
SockOptList	IP SockOptList Type		when there are no options to configure the list is empty
Application	InternetApplication Type		to specify start/end criteria for application messages
TLSConfig	TLSConfig Type	opt	to support TLS for HTTP server implementation

# TCP\_CtrlRequest\_Type

TTCN-3 Union Type			
Name	TCP_CtrlRequest_Type		
Comment			
ConnectReq	TCP ConnectRequest Type	request a 'connect' to a remote server	
		system calls (informative)	
		socket get file descriptor	
		(setsockopt) normally not needed	
		bind assign local IP addr (to cope with multiple IP	
		addresses) and dedicated port number (if local port is given) connect connect to the client	
		IP_Connection:	
		protocol tcp	
		local IP addr mandatory to distinguish different network adaptors	
		local port omit (ephemeral port will be assigned by the	
		system) or specific port to be used for this connection (e.g. to	
		bind a given port number to the IMS client)	
		remote IP addr mandatory	
Linton	TOD Listen Time	remote port mandatory	
Listen	TCP Listen Type	establish a server at the local (SS) side	
		system calls (informative)	
		socket get file descriptor	
		(setsockopt) if needed	
		bind assign local IP addr and port	
		listen await incoming connection	
		IP_Connection:	
		protocol tcp	
		local IP addr mandatory to distinguish different network adaptors	
		local port mandatory	
		remote IP add omit	
		remote port omit	
Close	Null Type	close a connection	
		system calls (informative):	
		close	
		IP_Connection:	
		protocol tcp local IP addr mandatory	
		local port mandatory	
		remote IP addr mandatory for TCP connections, omit for TCP	
		server	
		remote port mandatory for TCP connections, omit for TCP	
		server	

# TCP\_DataRequest\_Type

TTCN-3 Union Type			
Name	TCP_DataRequest_Type		
Comment			
Send	TCP Data Type	send data	
		system calls (informative): send or write	
		IP_Connection: protocol tcp local IP addr mandatory local port mandatory remote IP addr mandatory remote port mandatory	

# TCP\_CtrlIndication\_Type

<b>TTCN-3 Union</b>	Туре	
Name	TCP_CtrlIndication_Ty	/pe
Comment		
ConnectCnf	Null Type	confirm a 'connect' to a remote server
		system calls (informative): getsockname get local port (ephemeral port assigned by the system)
		IP_Connection:     protocol tcp     local IP addr mandatory (as in corresponding     TCP_ConnectRequest)     local port mandatory (if there is more than one connection     to the same server the local port is necessary to distinguish the     connections)     remote IP addr mandatory (as in corresponding     TCP_ConnectRequest)     remote port mandatory (as in corresponding     TCP_ConnectRequest)
Accept	Null Type	sent by the SS when it 'accepts' an incoming connection
		system calls (informative): accept
		IP_Connection: protocol tcp local IP addr mandatory (as in corresponding TCP_ListenRequest) local port mandatory (as in corresponding TCP_ListenRequest) remote IP addr mandatory (as gotten from 'accept') remote port mandatory (as gotten from 'accept')
Close	Null Type	indicate 'close' by the remote side
		system calls (informative): indicated by recv or read  IP_Connection: protocol tcp local IP addr mandatory local port mandatory remote IP addr mandatory remote port mandatory
CloseCnf	Null Type	Confirmation for 'close' request; necessary since for TCP there are IP packets to release the connection
		system calls (informative): close  IP_Connection: protocol tcp local IP addr mandatory local port mandatory remote IP addr mandatory for TCP connections, omit for TCP server remote port mandatory for TCP connections, omit for TCP server

#### TCP\_DataIndication\_Type

TTCN-3 Unio	TTCN-3 Union Type			
Name	TCP_DataIndication_Typ	e		
Comment				
Recv	TCP Data Type	receive data		
		system calls (informative):		
		recv or read		
		IP_Connection:		
		protocol tcp		
		local IP addr mandatory		
		local port mandatory		
		remote IP addr mandatory		
		remote port mandatory		

# D.5.4.4 UDP\_Socket

UDP primitives used on the IP port

NOTE:

In principle a UDP socket may communicate with different remote entities; therefore the system adaptor may associate the socket handle with the local socket only (local IP address and local port)

#### UDP\_SocketReq\_Type

TTCN-3 Record Type		
Name	UDP_SocketReq_Type	
Comment	to establish a UDP server or to	bind local port number
SockOptList	IP_SockOptList_Type	e.g. to allow broadcast messages; when there are no options to configure the list is empty

# UDP\_CtrlRequest\_Type

TTCN-3 Union	n Type	
Name	UDP_CtrlRequest_Type	
Comment		
SocketReq	UDP SocketReq Type	request the system adaptor to bind a socket to a local address; this is needed in general when the system adaptor acts as 1. UDP server 2. UDP client when it uses a well-known port rather than an ephemeral port (this is e.g. for DHCP) 3. UDP client when a local address needs to be bond (e.g. when there are several local addresses)
		system calls (informative): socket get file descriptor (setsockopt) needed e.g. to allow broad cast message bind assign local IP address (to cope with multiple IP addresses) and local port (in case of well-known local port)
		IP_Connection:     protocol udp     local IP addr mandatory (to distinguish multiple IP addresses)     local port optional (mandatory in case of a UDP server)     remote IP addr omit     remote port omit
Close	Null Type	release local socket system calls (informative): close
		IP_Connection: protocol udp local IP addr mandatory (to identify local socket) local port mandatory (to identify local socket) remote IP addr omit remote port omit

## UDP\_DataRequest\_Type

TTCN-3 Union Type		
Name	UDP_DataRequest_Type	
Comment		
SendTo	Datagram DL Type	send data to (any) remote socket; NOTE: To simplify implementation of the system adaptor the local socket shall be bond in any case (using 'SocketReq') to specify the local IP address before sending data; (in general the sendto system call can be used without explicitly binding the socket before; in this case the port gets implicitly bond to an ephemeral port and the default IP address is used)  system calls (informative): sendto  IP_Connection: protocol udp local IP addr mandatory (to identify local socket) local port mandatory (to address remote socket) remote IP addr mandatory (to address remote socket)

## UDP\_CtrlIndication\_Type

TTCN-3 Union	n Туре	
Name	UDP_CtrlIndication_Typ	oe o
Comment		
SocketCnf	Null Type	confirm 'SocketReq' and tell TTCN about assignment of ephemeral port;  system calls (informative):   getsockname get local port (ephemeral port assigned by the system; not needed if local port is well-known)  IP_Connection:   protocol udp local IP addr mandatory local port mandatory (well-known or ephemeral port assigned by the system)   remote IP addr omit remote port omit

#### **UDP\_DataIndication\_Type**

TTCN-3 Unio	n Type	
Name	UDP_DataIndication_Type	)
Comment		
RecvFrom	Datagram UL Type	receive data;
		system calls (informative):
		recvfrom get data and src addr
		recytotti get data and sic addi
		IP Connection:
		protocol udp
		local IP addr mandatory (see note)
		local port mandatory
		remote IP addr mandatory (as gotten from recvfrom)
		remote port mandatory (as gotten from recvfrom)
		NOTE:
		The UE may send a UDP packet as broadcast (IP Addr
		255.255.255.255 - e.g. in case of DHCP) or multicast (e.g.
		ICMPv6)
		SS shall consider a broadcast address as matching every IP for UL and DL:
		the SS shall not replace the broadcast/multicast address by the
		local unicast address, but shall provide DRB information in
		RecvFrom;
		example:
		- SS gets DHCPDISCOVER with
		DEST_Addr=255.255.255.255 DEST_Port=67,
		SRC_Addr=0.0.0.0 SRC_Port=68
		- TTCN gets DHCPDISCOVER with local
		Addr=(255.255.255.255 Port=67), remote Addr=(0.0.0.0
		Port=68), DrbId=(LTE, cell1, DRB1)
		- TTCN sends DHCPOFFER with local Addr=(local IP Addr
		Port=67), remote Addr=(255.255.255.255 Port=68)

# D.5.4.5 ICMP\_Socket

ICMP primitives used on the IP port

NOTE:

the local side is identified by the protocol and in general by the local IP address

# ICMP\_SocketReq\_Type

TTCN-3 Record Type		
Name	ICMP_SocketReq_Type	
Comment	to establish a raw socket to send	d/receive ICMP packets
SockOptList	IP SockOptList Type	e.g. to set the IP_HDRINCL socket option (to include the IP header in the data buffer) when there are no options to configure the list is empty

## ICMP\_CtrlRequest\_Type

Гуре	
ICMP_CtrlRequest_Type	
ICMP_SocketReq_Type	request the system adaptor to open a raw socket (IPv4 or IPv6)  system calls (informative): socket get file descriptor (IPPROTO_ICMP or IPPROTO_IPv6); (setsockopt) optional; to set socket options bind assign local IP address (to cope with multiple IP addresses)
	IP_Connection: protocol icmp or icmpv6 local IP addr mandatory (to distinguish multiple IP addresses) local port omit (not applicable for ICMP) remote IP addr omit remote port omit (not applicable for ICMP)
Null Type	release local socket  system calls (informative): close  IP_Connection: protocol icmp or icmpv6 local IP addr mandatory (to identify local socket) local port omit remote IP addr omit
	ICMP_SocketReq_Type

## ICMP\_DataRequest\_Type

TTCN-3 Union Type		
Name	ICMP_DataRequest_Type	
Comment		
SendTo	Datagram DL Type	send datagram system calls (informative): sendto
		IP_Connection: protocol icmp or icmpv6 local IP addr mandatory (to identify local socket) local port omit remote IP addr mandatory remote port omit

# ICMP\_CtrlIndication\_Type

TTCN-3 Union	Туре	
Name	ICMP_CtrlIndication_Type	
Comment		
SocketCnf	Null Type	confirm 'SocketReq'
		system calls (informative): (SocketCnf is sent when all system calls for SocketReq have been successful)
		IP_Connection: protocol icmp or icmpv6 local IP addr mandatory local port omit remote IP addr omit remote port omit

## ICMP\_DataIndication\_Type

TTCN-3 Union	n Type	
Name	ICMP_DataIndication_Type	
Comment		
RecvFrom	Datagram UL Type	receive datagram  system calls (informative): recvfrom get data and src addr  IP_Connection: protocol icmp or icmpv6 local IP addr mandatory (see note) local port omit remote IP addr mandatory (as gotten from recvfrom) remote port omit  NOTE: As for UDP there may be multicast/broadcast packets.
		In this case - as for UDP - the SS shall provide the DRB information in RecvFrom.

# D.5.4.6 Socket\_Primitives

## IP\_CtrlRequest\_Type

TTCN-3 Union T	TTCN-3 Union Type		
Name	IP_CtrlRequest_Type		
Comment			
TCP	TCP CtrlRequest Type		
UDP	UDP CtrlRequest Type		
ICMP	ICMP CtrlRequest Type		

## IP\_DataRequest\_Type

TTCN-3 Union T	TTCN-3 Union Type	
Name	IP_DataRequest_Type	
Comment		
TCP	TCP DataRequest Type	
UDP	<u>UDP DataRequest Type</u>	
ICMP	ICMP DataRequest Type	

## IP\_CtrlIndication\_Type

TTCN-3 Union Type	
Name	IP_CtrlIndication_Type
Comment	
TCP	TCP CtrlIndication Type
UDP	UDP CtrlIndication Type
ICMP	ICMP CtrlIndication Type
Error	IP SocketError Type

# IP\_DataIndication\_Type

TTCN-3 Union Type		
Name	IP_DataIndication_Type	
Comment		
TCP	TCP DataIndication Type	
UDP	<u>UDP DataIndication Type</u>	
ICMP	ICMP DataIndication Type	

# D.5.5 System\_Interface

## DRBMUX\_CONFIG\_REQ

TTCN-3 Union Type		
Name	DRBMUX_CONFIG_REQ	
Comment	NOTE 1: There is just one primitive to configure the whole routing table. It is not foreseen to add, remove or manipulate single entries but the table is managed in TTCN and completely configured on any change; (otherwise it might get complicated to identify single entries) NOTE 2: the SS's routing table shall be empty at the beginning and can be cleared by an empty record (DRBMUX_CONFIG_REQ.RoutingInfo = {}) NOTE 3: In general a reconfiguration of the routing table during a test case would be necessary only if an ephemeral port is needed to distinguish different routing (e.g. when there are several TCP connections of the same service routed to different DRBs)	
RoutingInfo	IP RoutingTable Type	

## DRBMUX\_COMMON\_IND\_CNF

TTCN-3 Union	TTCN-3 Union Type		
Name	DRBMUX_COMMON_IND_CNF		
Comment			
Confirm	Null_Type	confirm DRBMUX_CONFIG_REQ	
Error	Null Type	indication of errors at the DRB-MUX:	
		An Error shall be raised by the DRB-MUX e.g. in the following	
		cases:	
		- in DL when there are IP packets which cannot be routed to any DRB	
		i.e. the IP packet does not match to any entry in the routing	
		table or the corresponding RB is not configured	
		- in DL when there are several DRBs possible for routing in the	
		same cell	

## IPSEC\_CONFIG\_REQ

TTCN-3 Union Type	
Name	IPSEC_CONFIG_REQ
Comment	
Configure	IPsec Configure Type
Release	IPsec Release Type

## IPSEC\_CONFIG\_CNF

TTCN-3 Union Type		
Name	IPSEC_CONFIG_CNF	
Comment		
Confirm	Null Type	confirm IPSEC_CONFIG_REQ
Error	Null_Type	to indicate invalid configuration of IPsec

#### IP\_SOCKET\_CTRL\_REQ

TTCN-3 Record Type		
Name	IP_SOCKET_CTRL_REQ	
Comment		
ConnectionId	IP Connection Type	
Req	IP CtrlRequest Type	

#### IP\_SOCKET\_DATA\_REQ

TTCN-3 Record Type		
Name	IP_SOCKET_DATA_REQ	
Comment		
ConnectionId	IP Connection Type	
Req	IP DataRequest Type	

#### IP\_SOCKET\_CTRL\_IND

TTCN-3 Record Type		
Name	IP_SOCKET_CTRL_IND	
Comment		
ConnectionId	IP Connection Type	
Ind	IP CtrlIndication Type	

## IP\_SOCKET\_DATA\_IND

TTCN-3 Record Type		
Name	IP_SOCKET_DATA_IND	
Comment		
ConnectionId	IP_Connection_Type	
Ind	IP DataIndication Type	

## IP\_SOCKET\_REQ

TTCN-3 Union Type		
Name	IP_SOCKET_REQ	
Comment		
CTRL	IP_SOCKET_CTRL_REQ	
DATA	IP SOCKET DATA REQ	

## IP\_SOCKET\_IND

TTCN-3 Union Type	
Name	IP_SOCKET_IND
Comment	
CTRL	IP SOCKET CTRL IND
DATA	IP SOCKET DATA IND

#### IP\_CONTROL\_PORT

TTCN-3 Port Type		
Name	IP_CONTROL_PORT	
Comment		
out	DRBMUX CONFIG REQ	
in	DRBMUX COMMON IND CNF	

#### IPSEC\_CONTROL\_PORT

TTCN-3 Port Type		
Name	IPSEC_CONTROL_PORT	
Comment		
out	IPSEC CONFIG REQ	
in	IPSEC CONFIG CNF	

#### IP\_SOCKET\_PORT

TTCN-3 Port Type		
Name	IP_SOCKET_PORT	
Comment		
out	IP SOCKET REQ	
in	IP SOCKET IND	

# D.6 NasEmu\_AspTypes\_EUTRA

System interface between NAS emulation and system adaptor

# D.6.1 System\_Interface

## EUTRA\_RRC\_PDU\_REQ

TTCN-3 Record	TCN-3 Record Type		
Name	EUTRA_RRC_PDU_REQ		
Comment			
Common	ReqAspCommonPart Type	CellId: identifier of the cell RoutingInfo: SRB0, SRB1, SRB2 TimingInfo: Now in normal cases; For latency tests TimingInfo can be set to the SFN/subframe in which the RRC messages shall be sent out NOTE 1: if the RRC PDU is too long to be sent in one TTI the TimingInfo corresponds to the first TTI NOTE 2: the TimingInfo is not changed by the NAS Emu (i.e. the timing info as coming from the test case (SRB_COMMON_REQ) is handed through by the NAS Emu) ControlInfo CnfFlag:=false; FollowOnFlag true: Indicates that the message(s) to be sent on the same TTI will follow NOTE 1: If the TimingInfo is not the same for messages to be sent on the same TTI, the SS shall produce an error NOTE 2: the follow on flag applies only for messages of the same SRB false: Indicates that no more message(s) will follow RIcBearerRouting: If omitted the SS shall assume the data to be routed to the same cell as indicated by CellId; when - e.g. in case of split SRB - a specific routing is provided by TTCN the SS shall route the data accordingly.	
RrcPdu	RRC MSG Request Type		

## EUTRA\_RRC\_PDU\_IND

TTCN-3 Record Type		
Name	EUTRA_RRC_PDU_IND	
Comment	common ASP to receive PDUs fi	rom SRB0, SRB1 or SRB2
Common	IndAspCommonPart Type	CellId: identifier of the cell RoutingInfo: SRB0, SRB1, SRB2 TimingInfo: time when message has been received (frame and sub-frame number); this is handed through to the test case by the NAS emulation NOTE: normally an RRC PDU is expected in one TTI; nevertheless if it is spread over more than one TTIs TimingInfo shall refer to the end of the PDU i.e. to the last RLC PDU being received; Status: OK or RRC integrity error RIcBearerRouting: In case of split SRB the SS shall provide the id of the cell in which the data has been sent from the UE; otherwise the SS may provide the cell id but it is not checked by TTCN
RrcPdu	RRC MSG Indication Typ e	

## NASEMU\_EUTRA\_SYSTEM\_PORT

TTCN-3 Port Type		
Name	NASEMU_EUTRA_SYSTEM_PORT	
Comment	NASEMU PTC: Port for Sending/Receiving data to/from the SYSTEM Interface	
out	EUTRA_RRC_PDU_REQ	
in	EUTRA RRC PDU IND	

# D.7 EUTRA\_CommonDefs

# D.7.1 Common\_Types

## **Common\_Types: Basic Type Definitions**

TTCN-3 Basic Types			
RedundancyVersion_Typ	integer (03)	used in EUTRA_ASP_DrbDefs and	
е		EUTRA_ASP_Typedefs	

#### HarqProcessList\_Type

TTCN-3 Record of Type		
Name	HarqProcessList_Type	
Comment	list of HARQ processes: each element shall be unique	
record length(014) of HargProcessId Type		

#### RRC\_MSG\_Request\_Type

TTCN-3 Union Type		
Name	RRC_MSG_Request_Type	
Comment	DL RRC PDU on CCCH or DCCH	
Ccch	DL_CCCH_Message	
Dcch	DL_DCCH_Message	

#### RRC\_MSG\_Indication\_Type

TTCN-3 Union Type		
Name	RRC_MSG_Indication_Type	
Comment	UL RRC PDU on CCCH or DCCH	
Ccch	UL_CCCH_Message	
Dcch	UL DCCH Message	

# D.7.2 Common\_Constants

#### **EUTRA\_CommonDefs: Constant Definitions**

TTCN-3 Basic Types			
tsc_EUTRA_MaxNu mberOfCells	integer	20	Maximum number of cells; in TS 36.508 in, clause 4.4.2 and 6.3.2.2 there are tables for cells being used in non-NAS and NAS test cases; in both cases less than 20 cells are listed

# D.7.3 RRC\_Nested\_Types

# RRC\_Nested\_Types: Basic Type Definitions

TTCN-3 Basic Types		
SchedulingInfoSIB1_BR_r	MasterInformationBlock.schedulingInfoS	
13_Type	IB1_BR_r13	
SiWindowLength_Type	SystemInformationBlockType1.si_Windo	
Olvindowzengui_1ype	wLength	
BandwidthReducedAcces	SystemInformationBlockType1_v1310_I	
sRelatedInfo_Type	Es.bandwidthReducedAccessRelatedInf	
	o_r13	
PrioritizedBitRate_Type	LogicalChannelConfig.ul_SpecificParam	
	eters.prioritisedBitRate	
Ra PreambleIndex Type	RACH_ConfigDedicated.ra_PreambleIn	
· · · · · · · · · · · · · · · · · · ·	dex	
EDRX_CycleStartOffset_r	MAC_MainConfig.eDRX_Config_CycleS	
13_Type	tartOffset_r13	
UE_Category_Type	UE_EUTRA_Capability.ue_Category	
DRX_Config_r13_Type	MAC_MainConfig.drx_Config_r13	
TDD_SubframeAssignme	TDD_Config.subframeAssignment	
nt_Type		
SCellPathlossReferenceLi	UplinkPowerControlDedicatedSCell_r10	
nking_Type	.pathlossReferenceLinking_r10	
MAC_MainConfig_ScellDe	MAC_MainConfig.mac_MainConfig_v10	
activationTimer_Type	20.sCellDeactivationTimer_r10	
CrossSchedulingCarrierIn	CrossCarrierSchedulingConfig_r10.sche	
fo_Type	dulingCellInfo_r10.other_r10	
NotificationIndicator_r9_T	MBSFN_AreaInfo_r9.notificationIndicato	
уре	r_r9	
LogicalChannelIdentity_r	MBMS_SessionInfo_r9.logicalChannelId	
9_Type	entity_r9	
UE_Category_v1020_Typ	UE_EUTRA_Capability_v1020_IEs.ue_	
е	Category_v1020	
UE_Category_v1170_Typ	UE_EUTRA_Capability_v1170_IEs.ue_	
е	Category_v1170	
UE_Category_v11a0_Typ	UE_EUTRA_Capability_v11a0_IEs.ue_	
е	Category_v11a0	
UE_CategoryDL_v1310_T	UE_EUTRA_Capability_v1310_IEs.ue_	
ype 1050 T	CategoryDL_v1310	
UE_Category_v1250_Typ	UE_RadioPagingInfo_r12.ue_Category_	
e HE CatagoryDL r12 Typ	V1250	
UE_CategoryDL_r12_Typ	UE_EUTRA_Capability_v1250_IEs.ue_ CategoryDL_r12	
UE_CategoryDL_v1260_T	UE_EUTRA_Capability_v1260_IEs.ue_	
ype	CategoryDL_v1260	
UE_CategoryDL_v1330_T	UE_EUTRA_Capability_v1330_IEs.ue_	
ype	CategoryDL_v1330	
UE_CategoryDL_v1350_T	UE_EUTRA_Capability_v1350_IEs.ue_	
ype	CategoryDL_v1350	
UE_CategoryDL_v1450_T	UE_EUTRA_Capability_v1450_IEs.ue_	
ype	CategoryDL_v1450	
UE CategoryDL v1460 T	UE_EUTRA_Capability_v1460_IEs.ue_	
ype	CategoryDL_v1460	
E_HARQ_Pattern_r12_Ty	MAC_MainConfig.e_HARQ_Pattern_r12	
pe	_	
TTI_Bundling_Type	MAC_MainConfig.ul_SCH_Config.ttiBun	
	dling	
CE_Mode_r13_Type	PhysicalConfigDedicated.ce_Mode_r13	
SC_MCCH_Duration_Typ	SystemInformationBlockType20_r13.sc_	
е	mcch_duration_r13	
SC_MCCH_FirstSubframe	SystemInformationBlockType20_r13.sc_	
_Type	mcch_FirstSubframe_r13	
SC_MCCH_ModificationP	SystemInformationBlockType20_r13.sc_	
eriod_r13_Type	mcch_ModificationPeriod_r13	
SC_MCCH_Offset_Type	SystemInformationBlockType20_r13.sc_	

	mcch_Offset_r13	
SC_MCCH_RepetitionPeri	SystemInformationBlockType20_r13.sc_	
od_r13_Type	mcch_RepetitionPeriod_r13	
DMTC_PeriodOffset_r12_	MeasDS_Config_r12.setup.dmtc_Period	
Туре	Offset_r12	
DS_OccasionDuration_r1	MeasDS_Config_r12.setup.ds_Occasio	
2_Type	nDuration_r12	
SC_MCCH_ModificationP	SystemInformationBlockType20_r13.sc_	
eriod_v1470_Type	mcch_ModificationPeriod_v1470	
SC_MCCH_RepetitionPeri	SystemInformationBlockType20_r13.sc_	
od_v1470_Type	mcch_RepetitionPeriod_v1470	
LAA_UL_Allowed_Type	LogicalChannelConfig.laa_UL_Allowed_	
	r14	

# D.7.4 ASP\_CommonPart

Definition of ASP common parts for REQ-, CNF- and IND-ASPs

# D.7.4.1 ASP\_CommonPart\_Definitions

# D.7.4.1.1 Routing\_Info

#### **EUTRA\_CommonDefs: Constant Definitions**

TTCN-3 Basic Types			
tsc_MaxRB	integer	maxDRB + 3	DRBs + 3 SRBs

## RadioBearerId\_Type

TTCN-3 Union Type		
Name	RadioBearerId_Type	
Comment		
Srb	SRB Identity Type	
Drb	DRB_Identity	
Mrb	MRB Identity Type	
ScMrb	SC MRB Identity Type	

## RoutingInfo\_Type

TTCN-3 Union Type			
Name	RoutingInfo_Type		
Comment			
None	Null Type		
RadioBearerId	RadioBearerId Type		
QosFlow	QosFlow Identification Type	routing of user plane data for 5GC with SDAP being configured in non-transparent mode at the SS	

# D.7.4.2 REQ\_ASP\_CommonPart

### ReqAspCommonPart\_Type

TTCN-3 Record Type			
Name	ReqAspCommonPart_Type	ReqAspCommonPart_Type	
Comment			
CellId	EUTRA CellId Type		
RoutingInfo	RoutingInfo_Type		
TimingInfo	TimingInfo Type		
Controllnfo	RegAspControlInfo_Type		
RlcBearerRouti	RlcBearerRouting_Type	opt	
ng			

# D.7.4.3 CNF\_ASP\_CommonPart

### CnfAspCommonPart\_Type

TTCN-3 Record Type		
Name	CnfAspCommonPart_Type	
Comment		
CellId	EUTRA_Cellid_Type	
RoutingInfo	RoutingInfo_Type	
TimingInfo	TimingInfo Type	
Result	ConfirmationResult_Type	

# D.7.4.4 IND\_ASP\_CommonPart

#### IndAspCommonPart\_Type

TTCN-3 Record Type			
Name	IndAspCommonPart_Type		
Comment			
CellId	EUTRA_CellId_Type		
RoutingInfo	RoutingInfo Type		
TimingInfo	TimingInfo_Type		
Status	IndicationStatus Type		
RlcBearerRouti	RlcBearerRouting Type	opt	
ng			

# D.7.5 MBMS\_CommonDefs

Common definitions for MBMS needed for configuration of the SS

#### MBMS\_CommonDefs: Basic Type Definitions

TTCN-3 Basic Types		
Pmch_InfoIndex_Type	integer (0maxPMCH_PerMBSFN)	

#### MRB\_Identity\_Type

TTCN-3 Record	Туре		
Name	MRB_Identity_Type		
Comment	MTCH is uniquely identified by: - the logicalChannelIdentity in t - the MBSFN area identity, - the MCH index in the pmch-lr	he m	
Mbsfn_Areald	MBSFN_Areald_r12		
PmchLogicalCh annel	PmchLogicalChannel Type		

## PmchLogicalChannel\_Type

TTCN-3 Record	Туре	
Name	PmchLogicalChannel_Type	
Comment		
Pmch_InfoInde	Pmch_InfoIndex_Type	
Χ		
LogicalChannel	LogicalChannelIdentity r9	
Identity	<u>Type</u>	

# D.8 CDMA2000\_ASP\_TypeDefs

# D.8.1 CDMA2000\_Common

Common definitions for CDMA2000 and CDMA2000 ASPs

# D.8.1.1 CDMA2000\_SystemContants

### CDMA2000\_ASP\_TypeDefs: Constant Definitions

TTCN-3 Basic Types			
tsc_CDMA2000_Max integ NumberOfCells	ger	8	Maximum number of CDMA2000 cells; in TS 36.508 in, clause 6.3.1.5 and 6.3.1.6 define 4 cells each for HRPD and 1XRTT; hence total is 8

# D.8.1.2 CDMA2000\_Routing

#### CDMA2000\_Routing: Basic Type Definitions

TTCN-3 Basic Types		
RLP_FlowId_Type	integer (030)	As per S.0024, clause 4.8.2.10 both
		MaxNumRLPFlowsFwd and
		MaxNumRLPFlowsRvs need to be in the
		range of 0x06(6) to 0x1F(31)
		As per x.s007 clause 10, the PDN ID and Flow
		ID identify a flow

#### RLP\_FlowIdList\_Type

TTCN-3 Record of Type	
Name	RLP_FlowIdList_Type
Comment	
record of RLP FlowId Type	

#### CDMA2000\_RoutingInfo\_Type

TTCN-3 Union Type		
Name	CDMA2000_RoutingInfo_Type	
Comment		
None	Null Type	
RLP_FlowId	RLP FlowId Type	

# D.8.1.3 CDMA2000\_TimingInfo

## CDMA2000\_TimingInfo: Basic Type Definitions

TTCN-3 Basic Types		
HRPD_FrameNumber_Ty	integer	CDMA system time specified in units of 16
pe		slots i.e. 26.66 ms.
HRPD_SubFrameNumber _Type	integer (03)	A sub-frame is a group of four contiguous slots. The start of a sub-frame is specified by (T - FrameOffset) mod 4 = 0, where T is the CDMA System Time in slots
RTT1X_FrameNumber_Ty	integer	CDMA System Time, in integer multiples of 20
pe		ms

## HRPD\_SubFrameInfo\_Type

TTCN-3 Union Type		
Name	HRPD_SubFrameInfo_Type	
Comment		
Number	HRPD SubFrameNumber Type	
Any	Null Type	no specific sub-frame (valid for REQ ASPs only)

### HRPD\_Frame\_Type

TTCN-3 Union Type		
Name	HRPD_Frame_Type	
Comment		
Number	HRPD FrameNumber Type	
Any	Null Type	no specific TimeStamp (valid for REQ ASPs only)

#### RTT1X\_Frame\_Type

TTCN-3 Union Type		
Name	RTT1X_Frame_Type	
Comment		
Number	RTT1X FrameNumber Type	
Any	Null_Type	no specific TimeStamp (valid for REQ ASPs only)

## HRPD\_SubFrameTiming\_Type

TTCN-3 Record	TTCN-3 Record Type		
Name	HRPD_SubFrameTiming_Type		
Comment			
Frame	HRPD Frame Type		
Subframe	HRPD SubFrameInfo Typ		
	<u>e</u>		

## CDMA2000\_SubFrameTiming\_Type

TTCN-3 Union Type		
Name	CDMA2000_SubFrameTiming_Type	
Comment		
HRPD	HRPD SubFrameTiming Type	HRPD Timing
RTT1X	RTT1X_Frame_Type	RTT1X Timing specified in terms of Frames only

## CDMA2000\_TimingInfo\_Type

TTCN-3 Union Type		
Name	CDMA2000_TimingInfo_Type	
Comment		
SubFrame	CDMA2000 SubFrameTiming Ty	
	<u>pe</u>	
Now	Null_Type	to be used in REQ ASPs when there is no 'activation time'
None	Null Type	only to be used in SYSTEM_CTRL_CNF but not for
		EnquireTiming

# D.8.1.4 CDMA2000\_ReqAspCommonPart

# CDMA2000\_ReqAspControlInfo\_Type

TTCN-3 Record	l-3 Record Type		
Name	CDMA2000_ReqAspC	ontrollnfo_Type	
Comment			
CnfFlag	boolean	true => SS shall send CNF: when the REQ is with no timing information (no activation time), SS shall send the confirmation when the configuration is done, i.e. when the test case may continue. Example: when there is a configuration followed by a send event it shall not be necessary to have a wait timer in between but the CNF triggers the send event or system Command. If there are other triggers e.g. like the UE sending a message, CnfFlag shall be set to false by the test case to avoid racing conditions with the CNF and the signalling message. When there is an activation time SS shall send the CNF after the configuration has been scheduled; that means SS shall not wait until the activation time has been expired.	
FollowOnFlag	boolean	false => no further (related) information true: further related information will be sent to SS; Currently this value is not foreseen to be used.	

### CDMA2000\_ReqAspCommonPart\_Type

TTCN-3 Record Type		
Name	CDMA2000_ReqAspCommonPart_Type	
Comment		
CellId	CDMA2000 Cellid Type	
RoutingInfo	CDMA2000 RoutingInfo T	
	<u>ype</u>	
TimingInfo	CDMA2000_TimingInfo_Ty	
	<u>pe</u>	
ControlInfo	CDMA2000 RegAspContro	
	linfo Type	

# D.8.1.5 CDMA2000\_IndAspCommonPart

## CDMA2000\_ErrorIndication\_Type

TTCN-3 Record	TTCN-3 Record Type		
Name	CDMA2000_ErrorIndication_	Туре	
Comment			
System	integer	any other error: may be SS specific error code; this will not be evaluated by TTCN; e.g. an error shall be raised when the UE requests retransmission of an RLC PDU	

#### CDMA2000\_IndicationStatus\_Type

TTCN-3 Union Type		
Name	CDMA2000_IndicationStatus_Type	
Comment		
Ok	Null Type	
Error	CDMA2000_ErrorIndication_Type	

#### CDMA2000\_IndAspCommonPart\_Type

TTCN-3 Record	TTCN-3 Record Type		
Name	CDMA2000_IndAspCommonPart_Type		
Comment			
CellId	CDMA2000 Cellid Type		
RoutingInfo	CDMA2000 RoutingInfo T		
	ype		
TimingInfo	CDMA2000 TimingInfo Ty		
	<u>pe</u>		
Status	CDMA2000 IndicationStatu		
	s_Type		

# D.8.1.6 CDMA2000\_CnfAspCommonPart

## CDMA2000\_ConfirmationResult\_Type

TTCN-3 Union Type			
Name	CDMA2000_ConfirmationResult_Type		
Comment			
Success	Null_Type		
Error	integer	may contain SS specific error code; this will not be evaluated by TTCN	

#### CDMA2000\_CnfAspCommonPart\_Type

TTCN-3 Record Type			
Name	CDMA2000_CnfAspCommonPart_Type		
Comment			
CellId	CDMA2000 CellId Type		
RoutingInfo	CDMA2000 RoutingInfo T		
-	ype		
TimingInfo	CDMA2000_TimingInfo_Ty		
	<u>pe</u>		
Result	CDMA2000 ConfirmationR	•	Similar definition as EUTRA
	esult Type		

# D.8.2 CDMA2000\_PowerLevel

#### CDMA2000\_ASP\_TypeDefs: Constant Definitions

TTCN-3 Basic Types			
tsc_CDMA2000_Atte	CDMA2000 Attenuation Type	{Off:=true}	
nuation_Off			

#### CDMA2000\_PowerLevel: Basic Type Definitions

TTCN-3 Basic Types				
CDMA2000_InitialAttenuat	CDMA2000 Attenuation Type	Attenuation restricted to 'Off'		
ion_Type	(tsc_CDMA2000_Attenuation_Off)			

## CDMA2000\_Attenuation\_Type

TTCN-3 Union Type			
Name	CDMA2000_Attenuation_Type		
Comment	attenuation of the reference power		
Value	CDMA2000 AttenuationValue Ty pe	cell power reference power reduced by the given attenuation (value is in dB)	
Off	Null Type	for non suitable off cell we specify an explicit "Off" value here	

## CDMA2000\_CellAttenuation\_Type

TTCN-3 Record	TTCN-3 Record Type			
Name	CDMA2000_CellAttenuation_Type			
Comment				
CellId	CDMA2000 CellId Type			
Attenuation	CDMA2000 Attenuation Ty			
	p <u>e</u>			

#### CDMA2000\_CellAttenuationList\_Type

TTCN-3 Record of Type				
Name	CDMA2000_CellAttenuationList_Type			
Comment				
record length(1tsc CD	MA2000 MaxNumberOfCells) of CDMA2000 CellAttenuation Type			

#### CDMA2000\_AbsoluteCellPower\_Type

TTCN-3 Record Type				
Name	CDMA2000_AbsoluteC	CDMA2000_AbsoluteCellPower_Type		
Comment				
Powerloc	Powerloc Type		TTCN writer Shall set same vale in all cells; SS shall have only one AWGN channel for all configured cells per frequency SS shall create a AWGN channel in first cell per frequency and ignore this in later cell creations on the same frequency; i.e. this channel is created along once for Cell 15 or 16 and one each per 17 and 19 similary for RTT1X once for 19 or 20 and one each per 21 and 22	
Powerlor	Powerlor_Type		Total Transmit power in cell before attenuation	
PilotOffset	PilotOffset_Type		Default -7	

## CDMA2000\_InitialCellPower\_Type

TTCN-3 Record	TTCN-3 Record Type			
Name	CDMA2000_InitialCellPower_Type			
Comment				
MaxReference Power	CDMA2000 AbsoluteCellP ower_Type	maximum value of cell reference power corresponding to Max lor/loc in power level table; a cell is initialised with this reference power; its value is the upper bound of the cell power during the test case		
Attenuation	CDMA2000_InitialAttenuation_Type	initial attenuation Cell is off		

# D.8.3 CDMA2000\_Data

Data primitives sent/received at CDMA2000\_RLP\_FLOW\_PORT

## CDMA2000\_Data: Basic Type Definitions

TTCN-3 Basic Types		
RLP_SDU_Type	octetstring	

### RLP\_SDUList\_Type

TTCN-3 Record of Type		
Name RLP_SDUList_Type		
Comment		
record of RLP SDU Type		

#### CDMA2000\_U\_PlaneData\_Type

TTCN-3 Union Type			
Name	CDMA2000_U_PlaneData_Type		
Comment	Union structure is provided for future possible enhancements		
RLP_Sdu	RLP_SDUList_Type RLP SDU's		

## RLPFlow\_DataPerSubframe\_DL\_Type

TTCN-3 Record Type			
Name	RLPFlow_DataPerSubframe_DL_Type		
Comment	common definition for one or several SDUs to be sent in the subframe given by the subframe offset; SS shall raise an error indication (using SYSTEM_IND) when that is not possible NOTE 1:  For RLP the data may be spread over more than one subframe; the TTCN implementation is responsible to calculate appropriate offsets accordingly		
SubframeOffset	integer	subframe offset relative to the absolute timing information given in the common part of the ASP; NOTE: if a RLP SDU takes more than one subframe, SubframeOffset specifies the first TTI	
SduList	CDMA2000 U PlaneData Type	list of PDUs/SDUs to be sent in one subframe	

## RLPFlow\_DataPerSubframeList\_DL\_Type

TTCN-3 Record of Typ	TTCN-3 Record of Type		
Name	RLPFlow_DataPerSubframeList_DL_Type		
Comment	list of user plane data to be sent in sub-frames given by the SubframeOffset in the single elements of the list; Timing:		
	the start time for the whole sequence is given by the timing info of the ASP (common information);		
	the timing for the respective data pdus is given by the SubframeOffset relative to the common timing info;		
	design consideration:		
	repetitions of this sequence are not foreseen (in which case the subframe offset could not be related to the timing info of the ASP)		
record of RLPFlow Da	ataPerSubframe_DL_Type		

## CDMA2000\_U\_Plane\_Request\_Type

TTCN-3 Record Type		
Name	CDMA2000_U_Plane_Request_Type	
Comment	NOTE: formal type definition to allow later enhancements; CDMA2000_U_Plane_Request_Type defines a sequence of subframes in which data shall be sent	
SubframeDataL ist	RLPFlow DataPerSubfram eList DL Type	

# D.8.4 CDMA2000\_CellConfiguration

# HRPD\_CellParameters\_Type

TTCN-3 Record Type			
Name	HRPD_CellParameters_Type		
Comment	Parameters specific to HRPD		
SystemType	SystemType Type	Specifies the sytem type of Channel As per Table 13.1-1 of C.S0024 0, 1, 2 are defined values and 3 to 255 are reserved	
SubNetMask	B8_Type	7.11.6.2.2 of C.S0024 Sector Subnet identifier set this field to the number of consecutive 1s in the subnet mask of the subnet to which this sector belongs	
ColorCode	ColorCode Type	7.11.6.2.1 of C.S0024 set to the color code corresponding to this sector part of QuickConfig Over head message	
CountryCode	MCC Type	7.11.6.2.2 of C.S0024 three-digit BCD (binary coded decimal) encoded representation of the Mobile Country Code associated with this sector	
OpenLoopAdju st	OpenLoopAdjust_Type	9.4.6.2.6 of C.S0024; The negative of the nominal power to be used by access terminals in the open loop power estimate, expressed as an unsigned value in units of 1 dB. The value used by the access terminal is -1 times the value of this field	
ReverseRateLi mit	ReverseRateLimit Type	Table 9.9.6.3-2 of C.S0024; set to the highest data rate that the access terminal is allowed to use on the Reverse Traffic Channel	
MACIndex	ReverseLinkMACIndex_Typ e	C.S0024 clause 12.4.1.3.2.2 Forward channel MAC is derivered from this based on table 12.4.1.3.2.2-1	
PacketApp	PacketApplication_Type	Multi Flow Packet Application to be used Enhanced Multi-Flow Packet Application subtype(0x0009) defined in C.S0087 or as per C.S0087, clause 2.3 the UE Shalll not propose AEMPA during stream protocol negotiation (0xFFFE) in C.R1001	
ControlChannel Rate	ControlChannelRate Type	MAC index to be used for the Control Channel	
PDN_ld	PDN_Id_Type	PDN_ID of the bearer	
PDN_Address	PDN_Address_Type	the PDN Address to be provided to the UE in VSNCP ConfigAck	
UATI	<u>UATI_Type</u>	UATI to be Assigned to the UE	

## RTT1X\_CellParameters\_Type

TTCN-3 Record	Туре	
Name	RTT1X_CellParameters_Typ	e
Comment	Parameters specific to 1XRTT	
Reg_Zone	B12 Type	C.S005 clause 3.7.2.3.2.1 and 2.6.5.1.5
		Registration Zone of the base station
		Reg_Zone, SID and NID shall be unique for each base station
Base_Class	B4 Type	C.S0005 clause 3.7.2.3.2.1
		Base station class.
		The base station shall set this field as follows:
		For Band Class 1 and 4, the base station shall set this field to
		'0001'; otherwise, the base station shall set this field to '0000'
MCC	B10_Type	3.7.2.3.2.13 and 2.3.1.1 of C.S0005
		encoding is int2bit (100*D1+10*D2+D3 -111,10) with digit 0 being
		maped to 10
		binary representation of the Mobile Country Code associated
		with this sector
IMSI_11_12	B7 Type	3.7.2.3.2.13 and 2.3.1.2 of C.S0005
		encoding is int2bit (10*D2+D3 -11,7) with digit 0 being maped to
		10
		binary representation of the Mobile Network Code associated
		with this sector
TMSI	TMSI_Type	the TMSI to be assigned to the MS
ProtRev	<u>ProtRev Type</u>	Protocol Revision
Min_ProtRev	ProtRev Type	the minimum protocol revision supported by Base station
Sig_Encryption	EncryptionMode Type	Encryption mode for Common and dedicated signalling
Mode		
USerInfo_Encr	EncryptionMode_Type	User information Encryption mode
yptionMode		

# ModeSpecificCellParams\_Type

TTCN-3 Union Type		
Name	ModeSpecificCellParams_Type	
Comment		
RTT1X	RTT1X CellParameters Type	
HRPD	HRPD_CellParameters_Type	

# CDMA2000\_CellParameters\_Type

TTCN-3 Record Type			
Name	CDMA2000_CellParameters_Type		
Comment			
Туре	CDMA2K_Type		Gives if cell is EHRPD or RTT1X
CarrierFreq	CarrierFreqCDMA2000_Ty		Contains bandclass (5 bit) and arfcn i.e. 11 bit channel number
	<u>pe</u>		
PhysCellId	PhysCellIdCDMA2000 Typ		PN offset of pilot 0511
	<u>e</u>		
CellGloballd	CellGlobalIdCDMA2000_Ty		Contains the 128 bit cell ID for HRPD and 47 bit cell ID for
	<u>pe</u>		1XRTT
SearchWindow	<u>SearchWindowSizeRecord</u>		contains the SearchWindow for Active, Neighbor & Remaining
	<u>Type</u>		cells

## CDMA2000\_CellConfigInfo\_Type

TTCN-3 Record	TTCN-3 Record Type			
Name	CDMA2000_CellConfigInfo_	Туре		
Comment				
CellParameters	CDMA2000 CellParameter		Parameters common to HRPD and RTT1X	
	s Type			
InitialCellPower	CDMA2000_InitialCellPowe		Power level parameters	
	<u>r Type</u>			
ModeSpecificC	ModeSpecificCellParams T		Parameters specific to RTT1X or HRPD	
ellParams	<u>ype</u>			

# CDMA2000\_CellConfigRequest\_Type

TTCN-3 Union Type		
Name	CDMA2000_CellConfigRequest_Type	
Comment		
AddOrReconfig ure	CDMA2000 CellConfigInfo Type	for cell configuration: CellId: identifier of the cell to be configured RoutingInfo: None TimingInfo: Now (for initial configuration and for reconfiguration in general) ControlInfo: CnfFlag:=true; FollowOnFlag:=false (in general)
Release	Null Type	to remove a cell completely - CellId: identifier of the cell to be released; eutra_Cell_NonSpecific, in case all cells shall be released RoutingInfo: None TimingInfo: Now ControlInfo: CnfFlag:=true; FollowOnFlag:=false (in general)

# D.8.5 CDMA2000\_HRPD

# D.8.5.1 CDMA2000\_PDN\_Defs

## CDMA2000\_PDN\_Defs: Basic Type Definitions

TTCN-3 Basic Types		
CDMA2000_AttachType	O3 Type	Defined values: 1: Initial Attach to a PDN, 3: Handover attach to a PDN. Rest undefined and not used
IPv4_Address_Type	O4 Type	represents the IPv4 address as per 24.301 clause 9.9.4.9
IPv6_Address_Type	O8_Type	represents the IPv6 interface identifier as per 24.301 clause 9.9.4.9
PDN_Id_Type	B4 Type	indicates the PDN Id associated with the bearer PDN Identifier of the PDN for which the user data is sent. it is the low order 4 bits of, containing the PDN-ID identifies the PDN (i.e. one per default bearer) Reference x.s0057 clause 10.1.5; gives only low order 4 bits, and high order 4 bits are added as all zero's
Flow_ld_Type	B4 Type	the lower 4 bits of the Flow Identifier, as defined in Table 15 of x.s0057 identify each reservation that is requested to be added or deleted the complete 8 bit flow Identifier is formed by PDN-ID and Flow-Id

#### IPv4v6\_Address\_Type

TTCN-3 Record Type			
Name	IPv4v6_Address_Type		
Comment			
IPv4	IPv4 Address Type	IP v4 address to be allocated	
IPv6	IPv6 Address Type	IP v6 interface identifier to be allocated	

## PDN\_Address\_Type

TTCN-3 Union T	TTCN-3 Union Type			
Name	PDN_Address_Type			
Comment	based on 24.301 cl. 9.9.4.9			
IPv4	IPv4 Address Type	only IP v4 address to be allocated		
IPv6	IPv6 Address Type	only IP v6 interface identifier to be allocated		
IPv4v6	IPv4v6 Address Type	both IP v4 address and IP v6 interface identifier to be allocated		

#### Flow\_ldList\_Type

TTCN-3 Record of Type			
Name	Flow_ldList_Type		
Comment			
record of Flow Id Type			

# D.8.5.2 CDMA2000\_SubProtocols

#### LCP\_DetachInit\_Type

TTCN-3 Enumerated Type		
Name	LCP_DetachInit_Type	
Comment		
networkInitiated	x.s0057 clause 11.2	
UEInitiated	x.s0057 clause 11.1.2	

## DHCP\_Ind\_Type

TTCN-3 Record Type		
Name	DHCP_Ind_Type	
Comment		
RapidCommit	boolean	indicates if Rapid Comit option of DHCP is used

#### UATI104\_Type

TTCN-3 Union Type		
Name	UATI104_Type	
Comment		
Value	O13 Type	
None	Null_Type	

# UATI\_Type

TTCN-3 Record	TTCN-3 Record Type			
Name	UATI_Type			
Comment				
UATI24	O3 Type	Represents UATI (0:23), as per clause 6.3.7.2.2 of C.S0024		
UATI104	UATI104 Type	Represents UATI (127:24), as per clause 6.3.7.2.2 of C.S0024 if has to be assigned		

# D.8.5.3 HRPD\_Indications

# RegAndDefBearerEstInd\_Type

TTCN-3 Record	Туре		
Name	RegAndDefBearerEstInd	Туре	
Comment			
UATI_Assignm	Null Type		UATIAssignment is received
entCmpl			UATIComplete is received
InitialChAssign	Null_Type		Initial Traffic/Extended Channel/AlternateLink(Pre-registration)
Cmpl			Assignment procedure started UE has sent
			ConnectionRequest/AlternateLinkOpen message
			Traffic/Extended Channel /AlternateLink(Pre-registration)
			assignment is completedUE has sent TrafficChannelComplete(
			Route update protocol)/ AlternateLinkOpenComplete.
			In the registration and Default bearer establishment procedure,
			UE initiated Channel/Alternate Link can be released and
CCD Cartino	Nivilla Transa		configured, only first assignment is reported.
SCP_ConfigC	Null_Type		SCP (Session Configuration Protocol )ConfigurationRequest
mpl			mesage is received SCP (Session Configuration Protocol )ConfigurationResponse
			mesage is transmitted
Stream_Config	Null_Type		Stream Protocol Configuration ConfigurationRequest mesage is
Cmpl	<u>INUIT TYPE</u>		received
Опрі			Stream Protocol Configuration ConfigurationResponse mesage
			is transmitted
EMPA_MMPA_	Null Type		Enhanced Multi flow/Multi flow Packet application
ConfigCmpl	14dii 1ypo		ConfigurationRequest mesage is received
Goinigonip.			Enhanced Multi flow/Multi flow Packet application
			ConfigurationComplete mesage is received
			EMPA ConfigurationResponse message or MMPA
			ConfigurationResponse is received corresponding to steps 30A
			TO 30C of table 4.5.2B.3-2
SessionNegotia	Null_Type	opt	SS initiated Session Negotiation has started; Session Negotiation
tionCmpl			has completed
DeviceAuthCm	Null Type	opt	Device level authentication has started; Device level
pl			authentication has completed
LocationUpdate	Null_Type	opt	Location Update started; Location Update completed
Cmpl	N. II =		
EAP_AKA_Cm	Null_Type		Improved Extensible Authentication protocol for Authentication
pl			and Key agreement started RFC 5448
			* Message flow in x.s0057 clause 5.2.5.1 Authentication and Key
			agreement Completed optionally After entering PPP LCP Open State, PPP Version
			Capability Indication and/or Max PPP Inactivity Timer negotiation
			are completed
VSNCP_Config	Null_Type		PDN connection establishment started and UE has sent
Cmpl	<u>ivan Type</u>		PPP Vendor Specific Network Control Protocol Configuration
Ompi			Request PDN Connection and default bearer establishment is
			completed
			with possible IPV4 address (optional) and or IPv6 interface ID
			(Mandatory) provided
			Attach type shall be Handover Attach
DHCP_ConfigC	DHCP_Ind_Type	opt	UE and SS decided for IPv4 address allocation by DHCP IPv4
mpl			address allocation completed by UE and SS
<u> </u>			Completion of IP Address through DHCP
ICMPv6_Config	Null Type	opt	UE optionally sent IPv6 stateless autoconfiguration Router
Cmpl			solitation message and SS has responded with IPv6 Router
			Advertisement message

# HRPD\_ZoneRegistrationInd\_Type

TTCN-3 Record	TTCN-3 Record Type			
Name	HRPD_ZoneRegistrationInc	_Type		
Comment				
UATI_Assignm entCmpl	Null Type		UATIAssignment is received UATIComplete is received	
EAP_AKA_Cm pl	Null_Type		Improved Extensible Authentication protocol for Authentication and Key agreement started RFC 5448  Message flow in x.s0057 clause 5.2.5.1 Authentication and Key agreement Completed optionally After entering PPP LCP Open State, PPP Version Capability Indicaiton and/or Max PPP Inactivity Timer negotiation are completed	
VSNCP_Config Cmpl	Null Type		PDN connection establishment started and UE has sent PPP Vendor Specific Network Control Protocol Configuration Request PDN Connection and default bearer establishment is completed with possible IPV4 address (optional) and or IPv6 interface ID (Mandatory) provided Attach type shall be Handover Attach	
DHCP_ConfigC mpl	DHCP Ind Type	opt	UE and SS decided for IPv4 address allocation by DHCP IPv4 address allocation completed by UE and SS Completion of IP Address through DHCP	
ICMPv6_Config Cmpl	Null Type	opt	UE optionally sent ICMPv6 Router solitation message and SS has responded with IPv6 Router Advertisement message	

# DedicatedBearerRelInd\_Type

TTCN-3 Record	TTCN-3 Record Type				
Name	DedicatedBearerRelInd_Type				
Comment					
VSNP_Termina teCmpl	Null_Type		Dedicated bearers are deactivated/ released		
SCP_ReleaseC mpl	Null_Type	opt	Session Configuration Protocol to relase the reservations exclusively associated with the deleated bearer Reservation deletion completed		

# DefaultBearerRelDetachInd\_Type

TTCN-3 Record	TTCN-3 Record Type				
Name	DefaultBearerRelDetachInd_Type				
Comment					
VSNCP_Termi nateCmpl	Null_Type	opt	To Released configured default bearer and hense associated Dedicated bearer x.s0057 clause 11.3 and 11.1.1 To indicate the default bearer is released		
LCP_Terminate Cmpl	Null Type		To detach the UE x.s0057 clause 11.2 Detach completed		

# ${\bf Mobility From EUTRACmpl\_Type}$

TTCN-3 Record	Туре	
Name	MobilityFromEUTRACmpl_Type	
Comment		
ConnectionReq Rcvd	Null_Type	Received Tunneled HRPD Connection Request Message
RouteUpdateIn d	Null Type	Received Tunneled HRPD Route Update Message
TrafficChCmpl Rcvd	Null_Type	Received HRPD Traffic Channel Complete in HRPD RAT, after transmission of tunneled Traffic Channel Assignment, HRPD Silence Parameters and HRPD Open Loop Parameters

# ${\bf Additional Def Bearer Est Ind\_Type}$

TTCN-3 Record Type			
Name	AdditionalDefBearerEstInd_Type		
Comment			
VSNCP_Config Cmpl	Null Type		PDN connection establishment started and UE has sent PPP Vendor Specific Network Control Protocol Configuration Request PDN Connection and default bearer establishment is completed with possible IPV4 address (optional) and or IPv6 interface ID (Mandatory) provided Attach type shall be Handover Attach(pre-registration) or Initial Attach (if normal registration in HRPD cell)
DHCP_ConfigC mpl	DHCP_Ind_Type	opt	UE and SS decided for IPv4 address allocation by DHCP IPv4 address allocation completed by UE and SS Completion of IP Address through DHCP
ICMPv6_Config Cmpl	Null_Type	opt	UE optionally sent ICMPv6 Router solitation message and SS has responded with IPv6 Router Advertisement message

## HRPD\_SystemIndication\_Type

TTCN-3 Union T	TTCN-3 Union Type		
Name	HRPD_SystemIndication_Type		
Comment			
Error	Null Type	Used by SS to indicate any error; the Actual Error types reported in ASP common part in CDMA2000_IndicationStatus_Type	
InitialAccessPr obeRcvd	Null Type	Initial Access probe is received;	
RegAndDefBea rerEstInd	RegAndDefBearerEstInd Type	UE has succesfully performed registration and default bearer esablishment	
DedicatedBear erEstInd	Null_Type	Vendor specific network protocol (RFC 3772) procedures to re- establish Dedicated bearer as defined in S.0057 clause 5.5.3.1 (BCM is MS/NW) or clause 5.5.4.1.1 (BCM = MS-Only) Bearer Configuration Mode Dedicated bearers are (re) established	
DedicatedBear erRelInd	DedicatedBearerRelInd Type	To indicate the Dedicated bearer is released	
DefaultBearerR elDetachInd	DefaultBearerRelDetachInd Type	To Release configured default bearer and hense associated Dedicated bearer x.s0057 clause 11.3 and 11.1.1 Dedicated bearers are deactivated/released To detach the UE x.s0057 clause 11.2 Detach completed	
MovedToDorm antMode	Null_Type	The channels are released and UE is moved to PPP dormant mode/Air interface Idle.	
MobilityFromE UTRACmpl	MobilityFromEUTRACmpl Type	To confirm that Handover from EUTRAN is completed by receiving Traffic Channel Complete and the MessageSequence is same as in Traffic Channel Assignment	
AdditionalDefB earerEstInd	AdditionalDefBearerEstInd Type	UE has successfully performed additional default bearer establishment (additional PDN)	
HRPD_ZoneRe gistrationInd	HRPD_ZoneRegistrationInd_Type	Initially pre-registered UE detects change in HRPD Zone ID in SIB and hence updates registration	

# D.8.5.4 HRPD\_Commands

#### HRPD\_UE\_InitStateType

TTCN-3 Enumerated Type		
Name	HRPD_UE_InitStateType	
Comment	HRPD UE states as defined in C.S0057 clause 3.1	
idle_Null	In the Inactive/Null State,	
	1. there is no physical traffic channel between the UE and the eAN, and no connection exists	
	between the eAN and the ePCF	
	2. no PPP link between the UE and the HSGW .	
	3. The UE may have a Universal Access Terminal Identifier (UATI) that has been assigned by	
	an eHRPD eAN	
dormant	In the Dormant State,	
	1. no physical traffic channel exists between the UE and the eAN and no connection exists	
	between the eAN and the ePCF.	
	2. PPP link between the UE and the HSGW	
	3. eHRPD DORMANT state equates to the "idle" state referred to in TS 23.402	
active_Connected	In the Active/Connected State,	
	1. a physical traffic channel exists between the UE and the eAN over which data may be sent.	
	A connection exists between the eAN and the ePCF, and between the ePCF and the HSGW,	
	2. there is a PPP link between the UE and the HSGW	
preregister	The UE is performing pre-register though a different Access network	

# $RegAndDefBearerEst\_Type$

TTCN-3 Record Type			
Name	RegAndDefBearerEst_Type		
Comment			
InitState	HRPD_UE_InitStateType		
RLP_FlowId	RLP FlowId Type	Associated RLP Flow ID	
AttachType	CDMA2000 AttachType	The Attach Type to be expected in VSNCP procedure	

## DefaultBearerRelDetach\_Type

TTCN-3 Record Type		
Name	DefaultBearerRelDetach_Type	
Comment		
InitState	HRPD UE InitStateType	
PDN_ld	PDN Id Type	PDN_ID of the bearer
RLP_FlowId	RLP FlowId Type	Associated RLP Folw ID
UE_NW_Initiat	LCP DetachInit Type	If initiated by UE or Network
ed		

# DedicatedBearerEstRel\_Type

TTCN-3 Record	TTCN-3 Record Type		
Name	DedicatedBearerEstRel_Type		
Comment			
InitState	HRPD UE InitStateType	PPP and Air Interface state of UE when the procedure is being executed	
AssociatedDefa ultBearer	PDN Id Type	the PDN ID of the associated default bearer; Gives the APN with which addititonal Dedicated Bearer needs to be established	
Flow_lds	Flow_ldList_Type	Flow_ID's of the multiple dedicated bearers to be Activated/Deactivated	
RLP_FlowIds	RLP FlowIdList Type	Associated RLP Folw ID; There is one to one association between elements in Flow_IdList_Type and RLP_FlowIdList_Type; ITs a TTCN programing error otherwise	

# AdditionalDefBearerEst\_Type

TTCN-3 Record Type			
Name	AdditionalDefBearerEst_Type	эе	
Comment	used for multiple PDN connections		
InitState	HRPD UE InitStateType		
RLP_FlowId	RLP_FlowId_Type		Associated RLP Flow ID

# HRPD\_SystemCommand\_Type

TTCN-3 Union T		
Name	HRPD_SystemCommand_Type	
Comment		
ReportInitialAcc esProbe	Null Type	SS is expected to report any possible Access probes received on HRPD Cell;
		will be used in situations where UE is not expected to camp on a HRPD Cell
RegAndDefBea rerEst	RegAndDefBearerEst Type	To complete registeration and establish Default bearer; Initial UE State is Idle_Null State
		Indications upto VSNCP protocol and possible IP signalling over DHCPv4 and/or ICMPv6 is performed
		At the end of procedure, UE is still in Active/Connected state (not pre-registration);
		SS is expected to send InitialAccessProbeRcvd(only if initial state is not Active and not pre-registration) and
		RegAndDefBearerEstInd as an indication for succesful completion of procedure
DedicatedBear erEst	DedicatedBearerEstRel Type	Dedicated bearers are established/Activated by VSNP/EMPA
erest		protocol; PDN ID and RLP flow ID pairs are provided for each Dedicated
		At the end of procedure, UE is still in Active/Connected state
		SS is expected to send InitialAccessProbeRcvd (only if initial state is not Active) and DedicatedBearerEstInd as an indication
		for succesful completion of procedure
MoveToDorma ntState	Null Type	UE is Active_Connected state and is moved to Dormant state SS is expected to send MovedToDormantMode
MoveToActiveS	RLP FlowIdList Type	UE is initially Dormant state;
tate		UE is made to Move to Active_Connected State
		List of RLP flow Id's (associated with default + dedicated bearer), need to be established are provided
		SS is expected to send InitialAccessProbeRcvd
DedicatedBear	DedicatedBearerEstRel Type	Dedicated bearers are released/De-Activated by VSNP
erRel		terminate and SCP release protocol;
		At the end of procedure, UE is still in Active/Connected state (not pre-registration)
		SS is expected to send InitialAccessProbeRcvd (only if initial state is not Active and not pre-registration) and
		DedicatedBearerRelInd as an indication for successful completion
		of procedure
DefaultBearerR elDetach	DefaultBearerRelDetach_Type	Default bearer is released by VSNCP terminate and SCP release protocol
		UE is made to detach by LCP protocol and Possible Channels are released
		At the end of procedure, UE is in Idle_Null state Notes:
		When Detach is network initiated the sequence is
		Default bearer (and hence all associated Dedicated bearers)     released by VSNCP termintate
		UE is detached by LCP terminate procedure
		When Detach is UE initiatated, UE may only perform LCP
		terminate procedure SS is expected to send InitialAccessProbeRcvd (only if initial
		state is not Active) and DefaultBearerRelDetachInd as an
		indication for succesful completion of procedure
MobilityFromE UTRA	Null Type	Prepare CDMA SS for receiving tunneled HRPD Connection Request and Route Update tunneled in
		ULHandoverPreparationTransfer
		Respond with GCSNA encapsulated HRPD Silence Parameters
		and HRPD Open Loop Parameters, HRPD Traffic Channel
		Assignment to be sent tunneled in MobilityFromEUTRACommand
		Receive Traffic Channel Complete in the HRPD Cell;
		After Receiving Traffic Channel Assignment, HRPD Silence
		Parameters and HRPD Open Loop Parameters embedded in
		EUTRA message MobilityFromEUTRACommand, UE has

		Tuned to HRPD Radio and transmitted Traffic Channel Complete in the HRPD Cell SS is expected to send MobilityFromEUTRACmpl as an indication for successful completion of procedure
AdditionalDefB earerEst	AdditionalDefBearerEst_Type	To establish an additional PDN connection Initial UE State is Idle_Null State or procedure performed through pre-registration Indications upto VSNCP protocol and possible IP signaling over DHCPv4 and/or ICMPv6 is performed At the end of procedure, UE is still in Active/Connected state(not pre-registration); SS is expected to send InitialAccessProbeRcvd (only if initial state is not Active and not pre-registration) and AdditionalDefBearerEstInd as an indication for successful completion of procedure
HRPDZoneReg ister	RegAndDefBearerEst_Type	To update registeration by a UE already registered and established Default bearer; Initial UE State is Idle_Null State Indications upto VSNCP protocol and possible IP signalling over DHCPv4 and/or ICMPv6 is performed At the end of procedure, UE is still in Active/Connected state (not pre-registration); SS is expected to send InitialAccessProbeRcvd(only if initial state is not Active and not pre-registration) and RegAndDefBearerEstInd as an indication for succesful completion of procedure

## D.8.6 CDMA2000\_RTT1X

### D.8.6.1 RTT1X\_Indications

RTT1X call flows in RTT1x cell

Expected Sequence for Attach (Power Up Attach)

- 1. Initial AccessProbeRcvd
- 2. CS\_RegistrationStart (Powerup)
- 3. CS\_RegistrationCmpl

Expected Sequence for Detach (Power Down Attach)

- 1. Initial AccessProbeRcvd
- 2. CS\_RegistrationStart (PowerDown)
- 3. CS\_RegistrationCmpl

Expected Sequence for CSFB Call Establishment

- 1. Initial AccessProbeRcvd
- 2. CS\_CallEstStart (Origination/ PageResponse)
- 3. ChAssignCmpl (Extended Channel Assignment is sent)
- 4. CS\_CallEstCompleted (Acknowledgement Order Sent, Service Connect sent, Service Connect Completion received, Alert Sent/Received and ConnectOrder is received)

Expected Sequence for SRVCC call handover

1. HandoffCmpl

#### RTT1X\_CS\_CallType

TTCN-3 Enumerated Type		
Name	RTT1X_CS_CallType	
Comment		
mo	Call is UE oringinated	
mt	Call is UE Terminated	
mo_Emergency	UE originated Emergency Call	

## RTT1XAttachType

TTCN-3 Enumerated Type		
Name	RTT1XAttachType	
Comment	Ref C.S005 Table 2.7.1.3.2.1-1	
powerUpAttach	UE is doing Power up attach REG_Type = '0001'B; it was not previously attached	
powerDownAttach	UE is doing power down attach REG_Type = '0011'B; it was previously attached	
zoneBasedAttach	UE is doing Zone based attach REG_Type = '0010'B	
orderedAttach	UE is doing Ordered attach REG_Type = '0101'B	
OtherAttach	Any other Attach REG_Type does not equal above values	

## CS\_RegCmplInd\_Type

TTCN-3 Record	TTCN-3 Record Type		
Name	CS_RegCmplInd_Type		
Comment			
CS_Registratio nCmpl	RTT1XAttachType	CS power up/down registration is completed UE Sent Registration message and received an L2 Acknowledgement Optionally SS can perform Authentication and and has sent Registration Accepted order	

## CS\_Reg\_CallCmplInd\_Type

TTCN-3 Record	TTCN-3 Record Type		
Name	CS_Reg_CallCmplInd_Type	)	
Comment			
CS_Registratio nCmpl	RTT1XAttachType	opt	CS power up/down registration is completed; This is omit if implicit registration is done UE Sent Registration message and received an L2 Acknowledgement Optionally SS can perform Authentication and and has sent Registration Accepted order UE can also do a implicit registration; i.e. reception of Origination/reconnect/CallRecovery/Page message by Base station is treated as implicit registration
CS_CallEstStar ted	RTT1X CS CallType		Received Origination message for MO and Page Response for MT
ChAssignCmpl	Null Type		(Extended) Channel Assignment procedure started UE has sent ConnectionRequestTraffic Extended Channel assignment is completedUE has sent TrafficChannelComplete
CS_CallEstCo mpleted	Null_Type		SS received Service Connect Completion (Mo) or ConnectOrder(MT) (i.e User Accepted call)

## CS\_CallCmplInd\_Type

TTCN-3 Record	TTCN-3 Record Type		
Name	CS_CallCmplInd_Type		
Comment			
CS_CallEstStar	RTT1X_CS_CallType	Received Origination message for MO and Page Response for	
ted		MT	
ChAssignCmpl	Null Type	(Extended) Channel Assignment procedure started completed	
CS_CallEstCo	Null Type	SS received Service Connect Completion (MO) or ConnectOrder	
mpleted		(MT) (i.e User Accepted call)	
IsEmergencyC	boolean	True indicates the established call is emergency call, false	
all		indicates a normal voice has been established	

## ECSFB\_CallCmplInd\_Type

TTCN-3 Record	TTCN-3 Record Type			
Name	ECSFB_CallCmplInd_Type			
Comment				
CS_CallEstStar ted	RTT1X CS CallType	Received Tunneled GCSNA encapsulated Origination message for MO and Page Response for MT call		
HandoffCmpl	Null_Type	indicates SS has received HandoffComplete message and the call is established		
CS_CallEstCo mpleted	Null Type	SS received Service Connect Completion (MO) or ConnectOrder (MT) (i.e User Accepted call)		
IsEmergencyC all	boolean	True indicates the established call is emergency call, false indicates a normal voice has been established		

#### ECAM\_CS\_CallCmplInd\_Type

TTCN-3 Record	TTCN-3 Record Type		
Name	ECAM_CS_CallCmplInd_Type		
Comment			
CS_TunneledC	RTT1X_CS_CallType	Received Tunneled GCSNA encapsulated Origination message	
allEstStarted		for MO and Page Response for MT call	
CS_CallEstStar	RTT1X CS CallType	Received Origination message for MO and Page Response for	
ted		MT	
ChAssignCmpl	Null_Type	Extended Channel Assignment procedure started completed	
CS_CallEstCo	Null_Type	SS received Service Connect[MO] or ConnectOrder[MT] (i.e	
mpleted		User Accepted call)	
IsEmergencyC	boolean	True indicates the established call is emergency call, false	
all		indicates a normal voice has been established	

#### ECSFB\_CallRejInd\_Type

TTCN-3 Record	TTCN-3 Record Type		
Name	ECSFB_CallRejInd_Type		
Comment			
CS_CallEstRej ected	RTT1X CS CallType	SS Received tunneled 1xRTT Origination (M0)/Page Response (MT) message Respond with 1xRTT Release Order message	
IsEmergencyC all	boolean	True indicates the established call is emergency call, false indicates a normal voice has been established	

## RTT1X\_SystemIndication\_Type

TTCN-3 Union T	ype	
Name	RTT1X_SystemIndication_Type	
Comment		
Error	Null Type	Used by SS to indicate any error; the Actual Error types reported in ASP common part in CDMA2000_IndicationStatus_Type
InitialAccessPr obeRcvd	Null_Type	Initial Access probe is received
CS_Registratio nCmpl	CS RegCmplInd Type	CS power up/down registration is completed As registration message, and possible Authentication Registration accepted order are all sent received on f/r-csch UE at end is in Idle state
CS_Reg_CallC mplInd	CS Reg CallCmplInd Type	CS Registration /implicit registration and Call Indication MO or MT UE is in connected state with f/r dtch configured
CS_CallCmplIn d	CS CallCmplInd Type	CS Call Indication MO or MT UE is in connected state with f/r dtch configured
HandoffCmpl	Null Type	needed for SRVCC handover of an IMS voice call on LTE to 1XRTT indicates SS has received HandoffComplete message and the call is established
MovedToldleSt ate	Null_Type	The channels are released and UE is moved to Idle state. CS Call is released by exchange of Release order in both directions C.S0005 figure B3 and B4
ECSFB_CallC mplInd	ECSFB_CallCmplInd_Type	eCSFB Call Indication MO or MT UE is in connected state with f/r dtch configured
ECSFB_ECAM _CallCmplInd	ECAM CS CallCmplInd Type	eCSFB ECAM based Call Indication MO or MT UE is in connected state with f/r dtch configured
ECSFB_CallRe jlnd	ECSFB_CallReiInd_Type	eCSFB Call Rejected MO or MT UE is not camping in 1xRTT

## D.8.6.2 RTT1X\_Commands

## CS\_Registration\_Type

TTCN-3 Record	TTCN-3 Record Type			
Name	CS_Registration_Type			
Comment				
AttachType	RTT1XAttachType			
IsPreRegistrati	boolean		Indicates if it is done as pre registration	
on			Value is ignored if Attach Type is Power down	
			(Assumption detach happens only in 1XRTT cell)	
RAND	B32 Type	opt	RAND [From eNB] to be included in	
			CSFBParametersResponseCDMA2000,	
			HandoverFromEUTRAPreparationRequest	
			Value not present for power down registration	

## RTT1X\_SystemCommand\_Type

TTCN-3 Union T		
Name	RTT1X_SystemCommand_Type	
Comment		
ReportInitialAcc esProbe	Null Type	SS is expected to report any possible Access probes received on 1XRTT Cell; will be used in situations where UE is not expected to camp on a 1XRTT Cell
CS_Registratio n	CS Registration Type	Power up attach/ power down attach in 1xRTT cell or Pre registration (Power up attach) tunelled through a different RAT in case of pre-registration attach, the CDMA SS starts by sending mobilityParameters to be tunneled in CSFBParametersRequestCDMA2000 SS is expected to send InitialAccessProbeRcvd (only if initial state is not pre-registration) and CS_RegistrationCmpl as an indication for succesful completion of procedure
CSFB_Call	RTT1X_CS_CallType	CSFB by a (pre-)registered UE If the call Type is mt, CDMA SS sends 1x RTT GCSNA encapsulated General Page to be tunneled in DLInformation Transfer SS is expected to send InitialAccessProbeRcvd and CS_CallCmplInd as an indication for succesful completion of procedure
CS_Reg_CSFB _Call	RTT1X CS CallType	UE not previously pre-registered hence performs registration (Power up attach) and CSFB call Registration can be implicit registration SS is expected to send InitialAccessProbeRcvd and CS_Reg_CallCmplInd as an indication for succesful completion of procedure
MobilityFromE UTRA_1XRTT	Null Type	Prepare SS for Mobility from Eutra CDMA SS sends mobilityParameters to be tunneled in HandoverFromEUTRAPreparationRequest Receive tunneled 1xRTT GCSNA Encapsulated Origination message and MEID in ULHandoverPreparationTransfer Respond with GCSNA encapsulated 1xRTT Handoff Direction message to be sent tunneled in MobilityFromEUTRACommand Receive HandoffCmpl in the 1xRTT Cell; SS is expected to send HandoffCmpl as an indication for succesful completion of procedure
CS_OrderedRe gistration	CS_Registration_Type	ordered registration on (already registered) 1xRTT cell or Pre registration Power up attach) through a different RAT. SS triggers the procedure by sending Registration Request order (GCSNA encapsulated in case of pre-registration) and sends mobilityParameters to be tunneled in CSFBParametersRequestCDMA2000 SS is expected to send InitialAccessProbeRcvd (only if initial state is not pre-registration) and CS_RegistrationCmpl as an indication for successful completion of procedure
E_CSFB_Call	RTT1X_CS_CallType	Prepare SS for Enhanced CSFB call  If the call Type is mt, CDMA SS sends 1x RTT GCSNA encapsulated General Page to be tunneled in DLInformation Transfer  CDMA SS sends mobilityParameters to be tunneled in HandoverFromEUTRAPreparationRequest Receive tunneled 1xRTT GCSNA Encapsulated Origination (M0)/Page Response (MT) message and MEID in ULHandoverPreparationTransfer Respond with GCSNA encapsulated 1xRTT Handoff Direction message to be sent tunneled in MobilityFromEUTRACommand Receive HandoffCmpl in the 1xRTT Cell; SS responds with Alert With Information (MT)/Sevice connect (MO) in the 1xRTT cell. SS receives Connect order (MT)/Service Connect Completion (MO)

		SS is expected to send ECSFB_CallCmplInd as an indication for successful completion of procedure
E_CSFB_Call_	RTT1X_CS_CallType	Prepare SS for Enhanced CSFB call with Extended channel
ECAM		assignment
		If the call Type is mt, CDMA SS sends 1x RTT GCSNA
		encapsulated General Page to be tunneled in DLInformation Transfer
		CDMA SS sends mobilityParameters to be tunneled in
		HandoverFromEUTRAPreparationRequest
		Receive tunneled 1xRTT GCSNA Encapsulated Origination
		(M0)/Page Response (MT) message and MEID in
		ULHandoverPreparationTransfer
		Respond with GCSNA Encapsulated ECAM message to be
		sent tunneled in MobilityFromEUTRACommand
		Receive Origination in the 1xRTT Cell;
		After extended channel assignment, SS receives Connect order (MT)/Service Connect Completion (MO)
		SS is expected to send ECSFB_ECAM_CallCmplInd as an
		indication for succesful completion of procedure
E_CSFB_Call_ Reject	RTT1X CS CallType	Prepare SS for Enhanced CSFB call, which needs to be rejected If the call Type is mt, CDMA SS sends 1x RTT GCSNA
,,,,,,,,,,,,,,,,,,,,,,,,,,,,,,,,,,,,,,,		encapsulated General Page to be tunneled in DLInformation
		Transfer
		CDMA SS sends mobilityParameters to be tunneled in HandoverFromEUTRAPreparationRequest
		Receive tunneled 1xRTT GCSNA Encapsulated Origination
		(M0)/Page Response (MT) message and MEID in
		ULHandoverPreparationTransfer
		Respond with GCSNA encapsulated 1xRTT Release Order
		message to be sent tunneled in DLInformation Transfer
		SS is expected to send ECSFB_CallRejInd as an indication for
		succesful completion of procedure

# D.8.7 System\_Interface

## CDMA2000\_SystemRequest\_Type

TTCN-3 Union Type			
Name	CDMA2000_SystemRequest_Type		
Comment			
Cell	CDMA2000_CellConfigRequest_	configure/release a cell	
	Type		
CellAttenuation	CDMA2000 CellAttenuationList		
List	Type		

#### CDMA2000\_SystemConfirm\_Type

TTCN-3 Union Type			
Name	CDMA2000_SystemConfirm_Type		
Comment	confirmations for system configuration; in general to be sent after the configuration has been done		
Cell	Null_Type	(no further parameters from SS)	
CellAttenuation List	Null Type	(no further parameters from SS)  NOTE 1: the confirmation shall be sent when all cells have changed power levels  NOTE 2: for the CellId in the common ASP part the same rules are applied as for the CDMA2000 SYSTEM REQ	

#### CDMA2000\_SYSTEM\_CTRL\_REQ

TTCN-3 Recor	TTCN-3 Record Type		
Name	CDMA2000_SYSTEM_CTRL_F	REQ	
Comment			
Common	CDMA2000 ReqAspComm onPart Type	TimingInfo depends on respective primitive:	
Request	CDMA2000_SystemReque st_Type	- Cell TimingInfo: 'now' (in general) - CellAttenuationList TimingInfo: 'now' (in general, but activation time may be used also)	

#### CDMA2000\_SYSTEM\_CTRL\_CNF

TTCN-3 Record	TTCN-3 Record Type			
Name	CDMA2000_SYSTEM_CTRL_CNF			
Comment				
Common	CDMA2000 CnfAspComm onPart_Type		TimingInfo is ignored by TTCN => SS may set TimingInfo to "None"	
Confirm	CDMA2000 SystemConfir m_Type			

#### CDMA2000\_SystemCommand\_Type

TTCN-3 Union Type			
Name	CDMA2000_SystemCommand_Type		
Comment			
HRPD	HRPD_SystemCommand_Type	HRPD Specific System commands	
RTT1X	RTT1X_SystemCommand_Type	1XRTT specific System commands	

#### CDMA2000\_SYSTEM\_CMD

TTCN-3 Record Type			
Name	CDMA2000_SYSTEM_CMD		
Comment			
Common	CDMA2000_ReqAspComm onPart_Type	Routing info will be none generally; TimingInfo is generally now but activation time may be used also for all System commands Cnf and Follow on flags are both false	
Command	CDMA2000 SystemComm and Type	HRPD or 1XRTT System commands	

#### CDMA2000\_SystemIndication\_Type

TTCN-3 Union T	ype
Name	CDMA2000_SystemIndication_Type
Comment	
HRPD	HRPD SystemIndication Type
RTT1X	RTT1X SystemIndication Type

#### CDMA2000\_SYSTEM\_IND

TTCN-3 Recor	d Type	
Name	CDMA2000_SYSTEM_IND	
Comment		
Common	CDMA2000 IndAspCommo	The SS shall provide TimingInfo depending on the respective
	nPart_Type	indication:
Indication	CDMA2000_SystemIndicati	- Error
	on Type	TimingInfo: related to the error (if available)
		- HRPD/RTT1X Procedure completion
		The timing info corresponding to logical completion of the
		complete procedure
		includes completion of all sub protocols

## CDMA2000\_RLP\_FLOW\_COMMON\_IND

TTCN-3 Record	TTCN-3 Record Type			
Name	CDMA2000_RLP_FLOW_COMMON_IND			
Comment	ASP to receive PDUs from RLP Packet Flows			
Common	CDMA2000_IndAspCommo nPart Type		CellId : identifier of the cell RoutingInfo : RLP Flow id TimingInfo : time when RLP SDU's has been completely received	
Data	CDMA2000 U PlaneData Type			

## CDMA2000\_RLP\_FLOW\_COMMON\_REQ

TTCN-3 Reco	TTCN-3 Record Type		
Name	CDMA2000_RLP_FLOW_COM	MON_REQ	
Comment	ASP to send PDUs to RLP Pack	ket flows	
Common	CDMA2000_ReqAspComm onPart Type	CellId: identifier of the cell RoutingInfo: RLP Flow id TimingInfo: starting point when to start sending sequence of data PDUs e.g. TimeStampLong_Type = X, subframe number = x; U_Plane.SubframeDataList (i).SubframeOffset := offset_i; => U_Plane.SubframeDataList(i).PduSduList shall be sent out at TimeStampLong_Type = X + ((x + offset_i) / 4); subframe number = (x + offset_i) mod 4 ControlInfo: CnfFlag:=false; FollowOnFlag:=false	
U_Plane	CDMA2000 U Plane Req uest Type	· · · · · · · · · · · · · · · · · · ·	

#### CDMA2000\_SYSTEM\_PORT

TTCN-3 Port	Туре
Name	CDMA2000_SYSTEM_PORT
Comment	CDMA2000 PTC: Port for system configuration
out	CDMA2000 SYSTEM CTRL RE
	<u>Q</u>
in	CDMA2000_SYSTEM_CTRL_CN
	E

#### CDMA2000\_SYSCMD\_IND\_PORT

TTCN-3 Port Type	
Name	CDMA2000_SYSCMD_IND_PORT
Comment	CDMA2000 PTC: Port for system indications/Commands
out	CDMA2000 SYSTEM CMD
in	CDMA2000 SYSTEM IND

#### CDMA2000\_RLP\_FLOW\_PORT

TTCN-3 Port Type		
Name	CDMA2000_RLP_FLOW_PORT	
Comment	CDMA2000 PTC: Port for RLP SDU's to be sent on RLP packet data streams	
out	CDMA2000 RLP FLOW COMM ON REQ	
in	CDMA2000_RLP_FLOW_COMM ON_IND	

# D.9 CDMA2000\_CommonDefs

type definitions used by CDMA2000 and EUTRA

## CDMA2000\_CommonDefs: Basic Type Definitions

TTCN-3 Basic Types		
SearchWindowSize_Type	integer (015)	Search Window as in 36.331 ASN.1 definition for SystemInformationBlockType8.searchWindow Size
BandclassCDMA2000_Ty pe	integer (031)	Band class defined as in 36.331 ASN.1 definition for BandclassCDMA2000
ARFCN_ValueCDMA2000 _Type	integer (02047)	ARFCN for CDMA2000 cell as in 36.331 ASN.1 definition for ARFCN_ValueCDMA2000
PhysCellIdCDMA2000_Ty pe	integer (0511)	PN offset for CDMA2000 cell as in 36.331 ASN.1 definition for PhysCellIdCDMA2000
ProtRev_Type	integer (0255)	protocol revision
OpenLoopAdjust_Type	integer (0255)	9.4.6.2.6 of C.S0024
BCD_Digit_Type	integer (09)	To represent BCD digit of MCC
TMSI_Code_Type	O4_Type	
EncryptionMode_Type	integer (07)	C.S0005 table 3.7.4.5-1 & 3.7.5.7-3 0 Encryption disabled 1 Encryption with ORYX algorithm for User Info and Enhanced Cellular Msg Encryption Algorithm for Signalling 2 Encryption with Rijndael algorithm 3-7 reserved
TMSI_ZoneLen_Type	integer (18)	TMSI Zone Lenght; On encoding this is encoded to B4_Type
SectorID_HRPD_Type	B128 Type	Sector ID for HRPD as in 36.331 ASN.1 definition for CellGlobalIdCDMA2000.cellGlobalIdHRPD
PilotOffset_Type	integer (-310)	Represents the offset i.e. Pilot Channel power to total cell power(dB); By default shall be set to -7 127 selected Max value by 7 bits
Powerlor_Type	integer (-1270)	Represets the cell total Tx power lor (dBm/1.23 MHz)
Powerloc_Type	integer (-1270)	Represets the cell total AWGN power loc (dBm/1.23 MHz) which is independent of cell
CDMA2000_AttenuationV alue_Type	integer (0127)	
SystemType_Type	integer (0255)	0 to 2 are allowed and 3 to 255 are reserved 13.1 of C.S0024
ColorCode_Type	integer (0255)	7.11.6.2.1 of C.S0024
ReverseLinkMACIndex_T ype	integer (0383)	C.S0024 clause 12.4.1.3.2.2

## MCC\_Type

TTCN-3 Record of Type	
Name	MCC_Type
Comment	Represents Mobile Country Code
record length (3) of BCD_Digit_Type	

#### TMSI\_Zone\_Type

TTCN-3 Record of Type	
Name	TMSI_Zone_Type
Comment	TMSI Zone 1 to 8 octets
record length (18) of B8 Type	

## TMSI\_Type

TTCN-3 Record Type		
Name	TMSI_Type	
Comment	Globally unique TMSI as defined in C.s0005 clause 3.7.2.3.2.19	
TMSI_ZoneLen	TMSI ZoneLen Type	Length of TMSI_Zone 18
TMSI_Zone	TMSI Zone Type	TMSI_ZoneLen octets of TMSI_Zone
TMSI_Code	TMSI Code Type	TMSI code

#### SectorID\_RTT1X\_Type

TTCN-3 Reco	TTCN-3 Record Type		
Name	SectorID_RTT1X_Type	SectorID_RTT1X_Type	
Comment		Sector ID for 1XRTT acc. to C.S0005 clause 3.7.2.3.2.1 and as in 36.331 ASN.1 clause 6.3.4, definition of CellGlobalIdCDMA2000.cellGlobalId1XRTT	
Baseld	B16_Type	Base station identification.  The base station shall set this field to its identification number	
NID	B16 Type	Network identification This field serves as a sub-identifier of a system as defined by the owner of the SID. The base station shall set this field to the network identification number for this network	
SID	B15_Type	System identification. set to the system identification number for this system	

## CarrierFreqCDMA2000\_Type

TTCN-3 Record	TTCN-3 Record Type	
Name	CarrierFreqCDMA2000_Type	
Comment	Carrier Frequency for CDMA2000 cell as in 36.331 ASN.1 definition for CarrierFreqCDMA2000; contains Band class 5 bit and Channel number 11 bit part of Sector Channel over head message contained in 24 bit Channel IE	
BandClass	BandclassCDMA2000_Typ e	
ARFCN	ARFCN ValueCDMA2000 Type	

#### CDMA2K\_Type

TTCN-3 Enumerated Type	
Name	CDMA2K_Type
Comment	CDMA 2000 Type for CDMA2000 cell as in 36.331 ASN.1 definition for CDMA2000-Type
type1XRTT	
typeHRPD	

## CellGlobalIdCDMA2000\_Type

TTCN-3 Union Type	
Name	CellGloballdCDMA2000_Type
Comment	CDMA 2000 Type Sector ID of the Cell as in 36.331 ASN.1 definition CellGlobalIdCDMA2000
RTT1X	SectorID RTT1X Type
HRPD	SectorID HRPD Type

## ReverseRateLimit\_Type

TTCN-3 Enumerated Type		
Name	ReverseRateLimit_Type	
Comment	Table 9.9.6.3-2 of C.S0024; set to the highest data rate that the access terminal is allowed to use on the Reverse Traffic Channel; 10 Reserved values	
kbps0		
kbps9_6		
kbps19_2		
kbps38_4		
kbps76_8		
kbps153_6		
resrv1		
resrv2		
resrv3		
resrv4		
resrv5		
resrv6		
resrv7		
resrv8		
resrv9		
resrv10		

## PacketApplication\_Type

TTCN-3 Enumerated Type	
Name	PacketApplication_Type
Comment	Type of Packet Application to be used in Stream protocol
enhMultiFlowPacketA	
рр	

## ControlChannelRate\_Type

TTCN-3 Enumerated Type			
Name	ControlChannelRate_Type		
Comment	Determines the MAC configuration for Control Channel		
macIndex2			
macIndex3			

## CDMA2000\_CellId\_Type

TTCN-3 Enumerated Type		
Name	CDMA2000_Cellid_Type	
Comment		
cdma2000_Cell_Non Specific		
cdma2000_Cell15	HRDP Cell	
cdma2000_Cell16	HRDP Cell	
cdma2000_Cell17	HRDP Cell	
cdma2000_Cell18	HRDP Cell	
cdma2000_Cell19	RTT1X Cell	
cdma2000_Cell20	RTT1X Cell	
cdma2000_Cell21	RTT1X Cell	
cdma2000_Cell22	RTT1X Cell	

#### SearchWindowSizeRecord\_Type

TTCN-3 Record	TTCN-3 Record Type			
Name	SearchWindowSizeRecord_Type			
Comment				
SearchWindow Active	SearchWindowSize Type	Search Window for Active Cells		
SearchWindow _Neighbor	SearchWindowSize_Type	Search Window for Neighbor Cells		
SearchWindow _Remaining	SearchWindowSize Type	Search Window for Rest Cells		

# D.10 EUTRA\_ASP\_CDMA2000TunnellingDefs

ASP definitions for tunnelling of CDMA2000 messages e.g. during CDMA2000 pre-registration

#### EUTRA\_ASP\_CDMA2000TunnellingDefs: Basic Type Definitions

TTCN-3 Basic Types		
TunneledInfoCDMA2000	octetstring	
MEID_Type	ULHandoverPreparationTransfer_r8_IEs .meid	
CDMA2000_MSG_REQ	CDMA2000_UL_Container_Type	
CDMA2000_MSG_IND	CDMA2000 DL Container Type	

#### **UL\_TunneledInfoCDMA2000**

TTCN-3 Record	TTCN-3 Record Type			
Name	UL_TunneledInfoCDMA200	UL_TunneledInfoCDMA2000		
Comment				
Msg	TunneledInfoCDMA2000		OCTET STRING	
Meid	MEID_Type	opt	ASN.1 type: BIT STRING (SIZE (56)) used to tunnel meid received from UE in ULHandoverPreparationTransfer for 1xRTT, not present other wise	

#### CDMA2000\_UL\_Container\_Type

TTCN-3 Record	TTCN-3 Record Type			
Name	CDMA2000_UL_Container_Type			
Comment				
CDMA2000Typ	CDMA2000_Type		ASN.1 type: type1XRTT, typeHRPD	
е				
UL_Msg	UL TunneledInfoCDMA200			
	<u>0</u>			

#### DL\_TunneledInfoCDMA2000

TTCN-3 Record Type			
Name	DL_TunneledInfoCDMA2000	)	
Comment			
Msg	TunneledInfoCDMA2000		OCTET STRING

#### CDMA2000\_DL\_Container\_Type

TTCN-3 Record	TTCN-3 Record Type			
Name	CDMA2000_DL_Container_Type			
Comment				
CDMA2000Typ	CDMA2000_Type		ASN.1 type: type1XRTT, typeHRPD	
е				
DL_Msg	DL_TunneledInfoCDMA200		OCTET STRING	
	<u>0</u>			

#### CDMA2000\_TUNNELLING\_PORT

TTCN-3 Port Type		
Name	CDMA2000_TUNNELLING_PORT	
Comment	EUTRA PTC: Port to deal with tunnelling of CDMA2000 messages	
out	CDMA2000 MSG REQ	
in	CDMA2000_MSG_IND	

# D.11 EUTRA\_ASP\_VirtualNoiseDefs

ASP definitions for virtual noise generation in EUTRA cells.

The noise is configured for an already existing EUTRA cell.

For UEs with 2 antenna connectors the AWGN (Additive white Gaussian noise) signals applied to each receiver antenna connector shall be uncorrelated.

#### **EUTRA\_ASP\_VirtualNoiseDefs: Basic Type Definitions**

TTCN-3 Basic Types			
EUTRA_VngConfigConfir	Null_Type		
m_Type			

#### EUTRA\_VngConfigInfo\_Type

TTCN-3 Record Type			
Name	EUTRA_VngConfigInfo_Type		
Comment			
Bandwidth	DI Bandwidth Type	Bandwidth to be used for the noise (in general the same bandwidth as for the associated EUTRA cell)	
NocLevel	integer	Noc level; calculation is according to 36.523-3 cl 7.22	

#### EUTRA\_VngConfigRequest\_Type

TTCN-3 Union Type			
Name	EUTRA_VngConfigRequest_Ty	EUTRA_VngConfigRequest_Type	
Comment	configure/activate noise for a give NOTE: it is assumed the the asso	en cell; ociated EUTRA cell has been created beforehand	
Configure	EUTRA VngConfigInfo Type	configuration of the virtual noise generator; regardless of the power level the noise generator is off before it gets activated for this cell; in case the configuration needs to be changed during a test, the noise generator shall be deactivated for this cell	
Activate	Null_Type	noise is activated (switched on) for the given cell acc. to the previous configuration; while being active the configuration shall not be modified	
Deactivate	Null Type	deactivate noise for given cell	

#### **EUTRA\_VNG\_CTRL\_REQ**

TTCN-3 Record Type			
Name	EUTRA_VNG_CTRL_REQ		
Comment			
Common	ReqAspCommonPart Type	CellId: as for the associated EUTRA cell RoutingInfo: None TimingInfo: Now ControlInfo: CnfFlag:=true; FollowOnFlag:=false RIcBearerRouting: omit	
Request	EUTRA_VngConfigRequest Type		

#### **EUTRA\_VNG\_CTRL\_CNF**

TTCN-3 Record	TTCN-3 Record Type			
Name	EUTRA_VNG_CTRL_CNF			
Comment				
Common	CnfAspCommonPart Type		TimingInfo is ignored by TTCN (apart from EnquireTiming) => SS may set TimingInfo to "None"	
Confirm	EUTRA VngConfigConfirm _Type			

#### **EUTRA\_VNG\_PORT**

TTCN-3 Port Typ	TTCN-3 Port Type			
Name	EUTRA_VNG_PORT			
Comment	EUTRA PTC: Port for virtual noise generator			
out	EUTRA_VNG_CTRL_REQ			
in	EUTRA_VNG_CTRL_CNF			

## D.12 UTRAN\_ASP\_VirtualNoiseDefs

ASP definitions for virtual noise generation in UTRAN cells.

The noise is configurated for an already existing UTRAN cell.

NOTE: For the time being VNG is applicable for UTRAN FDD only as acc. to TS 36.304 clause 5.2.4.5 there is no quality based measurement for UTRAN TDD, GERAN or CDMA2000

#### UTRAN\_ASP\_VirtualNoiseDefs: Basic Type Definitions

TTCN-3 Basic Types		
UTRAN_VngConfigConfir	Null_Type	
m_Type		

#### UTRAN\_VngConfigInfo\_Type

TTCN-3 Record Type			
Name	UTRAN_VngConfigInfo_Typ	е	
Comment		•	
locLevel	integer		loc level; calculation is testcase specific

#### UTRAN\_VngConfigRequest\_Type

TTCN-3 Union	n Type		
Name	UTRAN_VngConfigRequest_Ty	ре	
Comment		configure/activate noise for a given cell; NOTE: it is assumed the the associated UTRAN cell has been created beforehand	
Configure	UTRAN VngConfigInfo Type	configuration of the virtual noise generator; regardless of the power level the noise generator is off before it gets activated for this cell; in case the configuration needs to be changed during a test, the noise generator shall be deactivated for this cell	
Activate	Null Type	noise is activated (switched on) for the given cell acc. to the previous configuration; while being active the configuration shall not be modified	
Deactivate	Null Type	deactivate noise for given cell	

#### UTRAN\_VNG\_CTRL\_REQ

TTCN-3 Record	TTCN-3 Record Type			
Name	UTRAN_VNG_CTRL_REQ			
Comment				
CellId	integer	id of associated UTRAN cell		
Request	UTRAN VngConfigRequest			
	<u>Type</u>			

#### UTRAN\_VNG\_CTRL\_CNF

TTCN-3 Record Type			
Name	UTRAN_VNG_CTRL_CNF		
Comment			
CellId	integer		id of associated UTRAN cell
Confirm	UTRAN VngConfigConfirm		
	_Type		

#### UTRAN\_VNG\_PORT

TTCN-3 Port Type			
Name	UTRAN_VNG_PORT		
Comment	UTRAN PTC: Port for virtual noise generator		
out	UTRAN VNG CTRL REQ		
in	UTRAN_VNG_CTRL_CNF		

# D.13 WLAN\_ASP\_TypeDefs

## D.13.1 Common

Type definitions being common for WLAN AP and ePDG

#### WLAN\_ReqAspControlInfo\_Type

TTCN-3 Record	TTCN-3 Record Type			
Name	WLAN_ReqAspControlInfo_	Туре		
Comment				
CnfFlag	boolean	true => SS shall send CNF: when the REQ is with no timing information (no activation time), SS shall send the confirmation when the configuration is done, i.e. when the test case may continue. Example: when there is a configuration followed by a send event it shall not be necessary to have a wait timer in between but the CNF triggers the send event or system Command. If there are other triggers e.g. like the UE sending a message, CnfFlag shall be set to false by the test case to avoid racing conditions with the CNF and the signalling message. When there is an activation time SS shall send the CNF after the configuration has been scheduled; that means SS shall not wait until the activation time has been expired.		
FollowOnFlag	boolean	false => no further (related) information true: further related information will be sent to SS; currently this value is not foreseen to be used.		

#### WLAN\_ErrorIndication\_Type

TTCN-3 Record	TTCN-3 Record Type		
Name	WLAN_ErrorIndication_Type	WLAN_ErrorIndication_Type	
Comment			
System	integer	any other error: may be SS specific error code; this will not be evaluated by TTCN; e.g. an error shall be raised when the UE performs an out of sequence signalling	

#### WLAN\_IndicationStatus\_Type

TTCN-3 Union T	уре	
Name	WLAN_IndicationStatus_Type	
Comment		
Ok	Null Type	
Error	WLAN ErrorIndication Type	

#### WLAN\_ConfirmationResult\_Type

TTCN-3 Union T	TTCN-3 Union Type		
Name	WLAN_ConfirmationResult_Type		
Comment			
Success	Null Type		
Error	integer	may contain SS specific error code; this will not be evaluated by TTCN	

## D.13.2 WLAN\_AP

### WLAN\_ASP\_TypeDefs: Constant Definitions

TTCN-3 Basic Types			
tsc_WLAN_MaxNum berOfCells	integer	3	Only one cell is foreseen to be used. defined 3 just for completeness.

## WLAN\_AP: Basic Type Definitions

TTCN-3 Basic Types		
WLAN_ChannelNumber_T ype	integer (12047)	Channel Number of WLAN Channel 1 to 14 belong to 2.4 Ghz ISM band 131-138 belong to 3.6 Ghz ISM band 36,40,44,48,52,56,60,64,100,104,108,112,116 ,120,124,128,132,136,140,149,153,157,161&1 65 belong to 5Ghz ISM band Other channel numbers may be defined in future for other bands and are reserved until defined Channel number uniquely identifies the frequency
WLAN_BeaconRSSI_Type	integer (0255)	WLAN Beacon RSSI is defined in IEEE 802.11-2012, Part 11 table 6.7 as integer - 10040 but defined in 36.331/25.331 as integer(0255) so actual beacon RSSI = value -100, and values 141255 are not used or spares
WLAN_ChannelUtilization Type	integer (0255)	As defined in in IEEE 802.11-2012, Part 11 clause 8.4.2.20 used in BSS load element
WLAN_AttenuationValue_ Type	integer (0127)	
WLAN_TimeStamp_Type	O8 Type	TimeStamp field (TSF) timer in microseconds as defined in IEEE 802.11-2012 clause 8.4.1.10

#### WLAN\_Band\_Type

TTCN-3 Enumerated Type		
Name	WLAN_Band_Type	
Comment		
Band2_4Ghz	Band2_4Ghz = 2.4 Ghz ISM band	
Band5Ghz	Band5Ghz = 5Ghz ISM band	
Band3_6Ghz	Band3_6Ghz = 3.6 Ghz ISM band	

## WLAN\_RoutingInfo\_Type

TTCN-3 Union T	ype	
Name	WLAN_RoutingInfo_Type	
Comment		
None	Null_Type	place holder for any possible extensions, currently only none defined

#### WLAN\_TimingInfo\_Type

TTCN-3 Union Type		
Name	WLAN_TimingInfo_Type	
Comment		
TimeStamp	WLAN TimeStamp Type	
Now	Null Type	to be used in REQ ASPs when there is no 'activation time'
None	Null Type	only to be used in WLAN_AP_SYSTEM_CTRL_CNF

#### WLAN\_ReqAspCommonPart\_Type

TTCN-3 Record Type		
Name	WLAN_ReqAspCommonPart_Type	
Comment		
CellId	WLAN Cellid Type	
RoutingInfo	WLAN RoutingInfo Type	
TimingInfo	WLAN TimingInfo Type	
ControlInfo	WLAN RegAspControlInfo_	
	Type	

#### WLAN\_IndAspCommonPart\_Type

TTCN-3 Recor	TTCN-3 Record Type		
Name	WLAN_IndAspCommonPart_Type		
Comment			
CellId	WLAN_CellId_Type		
RoutingInfo	WLAN_RoutingInfo_Type		
TimingInfo	WLAN_TimingInfo_Type		
Status	WLAN_IndicationStatus_Ty		
	<u>pe</u>		

#### WLAN\_CnfAspCommonPart\_Type

TTCN-3 Record	TTCN-3 Record Type		
Name	WLAN_CnfAspCommonPar	WLAN_CnfAspCommonPart_Type	
Comment			
CellId	WLAN CellId Type		
RoutingInfo	WLAN RoutingInfo Type		
TimingInfo	WLAN TimingInfo Type		
Result	WLAN ConfirmationResult		Similar definition as EUTRA
	<u>Type</u>		

#### WLAN\_Attenuation\_Type

TTCN-3 Union Type		
Name	WLAN_Attenuation_Type	
Comment	attenuation of the reference power	
Value	WLAN_AttenuationValue_Type	cell power reference power reduced by the given attenuation (value is in dB)
Off	Null Type	for non suitable off cell we specify an explicit "Off" value here

#### WLAN\_CellAttenuation\_Type

TTCN-3 Record	TTCN-3 Record Type		
Name	WLAN_CellAttenuation_Type		
Comment			
CellId	WLAN_Cellid_Type		
Attenuation	WLAN Attenuation Type		

#### WLAN\_CellAttenuationList\_Type

TTCN-3 Record of Type	
Name WLAN_CellAttenuationList_Type	
Comment	
record length(1tsc WLAN MaxNumberOfCells) of WLAN CellAttenuation Type	

#### WLAN\_InitialCellPower\_Type

TTCN-3 Record	TTCN-3 Record Type			
Name	WLAN_InitialCellPower_Type			
Comment				
BeaconRSSI	WLAN BeaconRSSI Type	maximum value of beacon RSSI a cell is initialised with this Beacon RSSI; its value is the upper bound of the Beacon RSSI during the test case		
Attenuation	WLAN Attenuation Type	initial attenuation Cell is off		

#### WLAN\_Revision\_Type

TTCN-3 Enumerated Type		
Name	WLAN_Revision_Type	
Comment		
Rev_2012	802.11-2012, specified to be used in corespecs	
Rev_n	802.11n	

## WLAN\_ChannelBandwidth\_Type

TTCN-3 Enumerated Type		
Name	WLAN_ChannelBandwidth_Type	
Comment		
bw5	5 Mhz	
bw10	10 Mhz	
bw20	20 Mhz	
bw40	40 Mhz	
bw80	80 Mhz	

## WLAN\_Identifiers\_Type

TTCN-3 Record	TTCN-3 Record Type			
Name	WLAN_Identifiers_Type			
Comment				
SSID	octetstring length (132)	opt		
BSSID	O6 Type	opt		
HESSID	O6 Type	opt		

## WLAN\_Hotspot\_Version\_Type

TTCN-3 Enumerated Type		
Name	WLAN_Hotspot_Version_Type	
Comment		
None	no hotspot certification	
Rev_2	Refered in core spec; Hotspot Revision 2.0 release 2	
Rev_1	Hotspot Revision 1.0	

#### WLAN\_AP\_Parameters\_Type

TTCN-3 Record	TTCN-3 Record Type		
Name	WLAN_AP_Parameters_Type		
Comment	Parameters specific to WLAN	AP	
WLAN_Band	WLAN Band Type		
ChannelNumbe	WLAN ChannelNumber Ty	WLAN band and channel number identify the frequency	
r	<u>pe</u>		
ChannelBandwi	WLAN_ChannelBandwidth_	Channel Bandwidth of 802.11	
dth	<u>Type</u>		
WLAN_Identifie	WLAN Identifiers Type	defined in 36.331, need to figure out how to import or define an	
rs		equivalent	
WLAN_Revisio	WLAN_Revision_Type	Version of WLAN AP, core specs specify it to be 802.11-2012	
n			
WLAN_Hotspot	WLAN Hotspot Version T	Hotspot certification version, Core spec specify it is Hotspot 2.0	
_Version	ype		

## WLAN\_AP\_AddressInfo\_Type

TTCN-3 Record	TTCN-3 Record Type		
Name	WLAN_AP_AddressInfo_Type		
Comment			
UE_IPAddressI Pv4	charstring	IP Address of the UE in the WLAN	
UE_IPAddressI Pv6	charstring	IP Address of the UE in the WLAN	
DNS_ServerAd dressIPv4	charstring	IP address of the DNS server (WLAN)	
DNS_ServerAd dressIPv6	charstring	IP address of the DNS server (WLAN)	

## WLAN\_AP\_CellConfigInfo\_Type

TTCN-3 Record	TTCN-3 Record Type			
Name	WLAN_AP_CellConfigInfo_Type			
Comment				
AP_AddressInf	WLAN_AP_AddressInfo_Ty	IP addresses to be assigned to the UE while it associates to the		
0	<u>pe</u>	WLAN AP		
WLAN_AP_Par	WLAN AP Parameters Ty	Parameters for WLAN AP		
ameters	<u>pe</u>			
InitialCellPower	WLAN_InitialCellPower_Ty	Power level parameters		
	<u>pe</u>			

#### WLAN\_AP\_CellConfigRequest\_Type

TTCN-3 Union Type		
Name	WLAN_AP_CellConfigRequest_Type	
Comment		
AddOrReconfig ure	WLAN AP CellConfigInfo Type	for cell configuration: CellId: identifier of the cell to be configured RoutingInfo: None TimingInfo: Now (for initial configuration and for reconfiguration in general) ControlInfo: CnfFlag:=true; FollowOnFlag:=false (in general)
Release	Null Type	to remove a cell completely - CellId: identifier of the cell to be released; Cell_NonSpecific, in case all cells shall be released RoutingInfo: None TimingInfo: Now ControlInfo: CnfFlag:=true; FollowOnFlag:=false (in general)

#### WLAN\_OffloadSpecificParams\_Type

TTCN-3 Record Type			
Name	WLAN_OffloadSpecificParams_Type		
Comment	parameters that are used for	offloac	I to/from WLAN and controlled by Hotspot 2.0 version 2
ChannelUtilisati	WLAN ChannelUtilizationT	opt	omit means unchanged,
on	<u>ype</u>		if present AP transmits this parameter in BSS Load element
			IEEE 802.11-2012 clause 8.4.2.30
BackHaulDLBa	O4 Type	opt	Omit means unchanged, DL WAN bandwidth in kbps
ndwidth			If present AP hotspot uses this value in WAN Metrics element
			Hotspot 2.0 release 2 clause 4.4
BackHaulULBa	O4 Type	opt	Omit means unchanged, UL WAN bandwidth in kbps
ndwidth			If present AP hotspot uses this value in WAN Metrics element
			Hotspot 2.0 release 2 clause 4.4

#### WLAN\_AP\_SystemRequest\_Type

TTCN-3 Union T	TTCN-3 Union Type		
Name	WLAN_AP_SystemRequest_Type		
Comment			
Cell	WLAN AP CellConfigRequest T ype	configure/release a cell	
CellAttenuation List	WLAN CellAttenuationList Type	power attenuation for one or several cells, WLAN AP; all cells included in the list shall be changed at the same time; all cells in the list shall reach the new cell power within a maximum of 100ms (10 frames)	
OffloadSpecific Params	WLAN OffloadSpecificParams T ype	parameter used in offload decisions	

#### WLAN\_AP\_SystemConfirm\_Type

TTCN-3 Union Type		
Name	WLAN_AP_SystemConfirm_Type	
Comment	confirmations for system configuration; in general to be sent after the configuration has been done	
Cell	Null_Type	(no further parameters from SS)
CellAttenuation List	Null Type	(no further parameters from SS)  NOTE 1: the confirmation shall be sent when all cells have changed power levels  NOTE 2: for the CellId in the common ASP part the same rules are applied as for theWLAN SYSTEM REQ
OffloadSpecific Params	Null Type	(no further parameters from SS)

#### WLAN\_AP\_SystemCommand\_Type

TTCN-3 Union T	уре	
Name	WLAN_AP_SystemCommand_Type	
Comment		
AssociateWLA NAP	Null_Type	To prepare SS to expect WLAN association by the UE: SS shall indicate when the UE has already associated or if not already associated, indicate when the UE associates
DisassociateW LANAP	Null Type	To prepare SS to expect WLAN disassociation by the UE: SS shall indicate when the UE has already disassociated or if not already disassociated, indicate when the UE disassociates

#### WLAN\_AP\_SystemIndication\_Type

TTCN-3 Union Type		
Name	WLAN_AP_SystemIndication_Type	
Comment		
Error	Null Type	Used by SS to indicate any error; the Actual Error types reported in ASP common part in WLAN_IndicationStatus_Type
AssociateWLA NAP_Ind	Null Type	UE has associated to WLAN as per IEEE 802.11-2012 clause 4.5.3.3
DisassociateW LANAP_Ind	Null Type	UE has disassociated from WLAN as per IEEE 802.11-2012 clause 4.5.3.5

#### WLAN\_AP\_SYSTEM\_CTRL\_REQ

TTCN-3 Record Type			
Name	WLAN_AP_SYSTEM_CTRL_REQ		
Comment			
Common	WLAN_ReqAspCommonPa rt_Type	CellId: Cell Id of the WLAN AP RoutingInfo: None TimingInfo: Now ControlInfo: CnfFlag:=true; FollowOnFlag:=false (in general)	
Request	WLAN AP SystemRequest Type		

#### WLAN\_AP\_SYSTEM\_CTRL\_CNF

TTCN-3 Record Type				
Name	WLAN_AP_SYSTEM_CTRL_CNF			
Comment				
Common	WLAN CnfAspCommonPar		TimingInfo is ignored by TTCN	
	t Type		=> SS may set TimingInfo to "None"	
Confirm	WLAN_AP_SystemConfirm			
	Type			

#### WLAN\_AP\_SYSTEM\_CMD

TTCN-3 Record Type			
Name	WLAN_AP_SYSTEM_CMD		
Comment			
Common	WLAN ReqAspCommonPa rt Type	CellId: Cell Id of the WLAN AP RoutingInfo: None TimingInfo: Now (in general) ControlInfo: CnfFlag:=true; FollowOnFlag:=false (in general)	
Command	WLAN AP SystemComma nd_Type	WLAN AP System commands	

#### WLAN\_AP\_SYSTEM\_IND

TTCN-3 Reco	TTCN-3 Record Type		
Name	WLAN_AP_SYSTEM_IND		
Comment			
Common	WLAN_IndAspCommonPartType	The SS shall provide TimingInfo depending on the respective indication:	
Indication	WLAN_AP_SystemIndication_ n_Type	<ul> <li>Error         TimingInfo: related to the error (if available)     </li> <li>WLAN offload Procedure completion         The timing info corresponding to logical completion of the complete procedure includes completion of all sub protocols     </li> </ul>	

#### WLAN\_AP\_SYSTEM\_PORT

TTCN-3 Port Type			
Name	WLAN_AP_SYSTEM_PORT		
Comment	WLAN PTC: Port for WLAN AP system configuration		
out	WLAN AP SYSTEM CTRL RE		
	Q		
in	WLAN_AP_SYSTEM_CTRL_CNF		

#### WLAN\_AP\_SYSCMD\_IND\_PORT

TTCN-3 Port Type			
Name	WLAN_AP_SYSCMD_IND_PORT		
Comment	WLAN PTC: Port for WLAN AP system indications/Commands		
out	WLAN AP SYSTEM CMD		
in	WLAN_AP_SYSTEM_IND		

## D.13.3 WLAN\_ePDG

#### WLAN\_PDN\_AddressInfo\_Type

TTCN-3 Record	TTCN-3 Record Type			
Name	WLAN_PDN_AddressInfo_T	уре		
Comment	Identifier of a specific IPsec tu	nnel		
UE_IPAddressI Pv4	charstring		PDN IP Address of the UE in the 3GPP network	
UE_IPAddressI Pv6	charstring		PDN IP Address of the UE in the 3GPP network	
PCSCF_IPAddr essIPv4	charstring	opt	IP address of the P-CSCF (3GPP network); may be omitted in case of non-IMS PDN	
PCSCF_IPAddr essIPv6	charstring	opt	IP address of the P-CSCF (3GPP network); may be omitted in case of non-IMS PDN	
DNS_ServerAd dressIPv4	charstring	opt	IP address of DNS-Server (3GPP network);may be omitted in case of IMS PDN	
			DNS-Server shall resolve the IP address of any other server (e.g. XCAP) located in the 3GPP network for this PDN	
DNS_ServerAd dressIPv6	charstring	opt	IP address of DNS-Server (3GPP network);may be omitted in case of IMS PDN	
			DNS-Server shall resolve the IP address of any other server (e.g. XCAP) located in the 3GPP network for this PDN	

#### WLAN\_ePDG\_RoutingInfo\_Type

TTCN-3 Union Type			
Name	WLAN_ePDG_RoutingInfo_Ty	WLAN_ePDG_RoutingInfo_Type	
Comment			
None	Null Type	shall be used in configuration requests and configuration confirmations which are not specific for a particular PDN (IPsec tunnel)	
Pdnld	PDN Index Type	shall be used in IPsec tunnel specific commands and indications	

#### WLAN\_ePDG\_ReqAspCommonPart\_Type

TTCN-3 Record	TTCN-3 Record Type			
Name	WLAN_ePDG_ReqAspCommonPart_Type			
Comment				
RoutingInfo	WLAN ePDG RoutingInfo_		None" in case of configuration of ePDG;specific PdnId in case of	
	<u>Type</u>		commands sent to a particular IPsec tunnel (PDN)	
ControlInfo	WLAN_ReqAspControlInfo_			
	<u>Type</u>			

#### $WLAN\_ePDG\_IndAspCommonPart\_Type$

TTCN-3 Record	TTCN-3 Record Type			
Name	WLAN_ePDG_IndAspCommonPart_Type			
Comment				
RoutingInfo	WLAN ePDG RoutingInfo Type	PdnId as configured for the IPsec tunnel (PDN) for which an indication is raised		
Status	WLAN IndicationStatus Ty			

## ${\bf WLAN\_ePDG\_CnfAspCommonPart\_Type}$

TTCN-3 Record	TTCN-3 Record Type			
Name	WLAN_ePDG_CnfAspCommonPart_Type			
Comment				
RoutingInfo	WLAN_ePDG_RoutingInfo_ Type		As in the corresponding request	
Result	WLAN ConfirmationResult Type			

#### WLAN\_EAP\_AKA\_Cntrl\_Type

TTCN-3 Record Type			
Name	WLAN_EAP_AKA_Cntrl_Type		
Comment	configurable parameters for EAP AKA		
IMSI	hexstring	IMSI/USIM of UE	
RAND	B128 Type	RAND to be used in initial key derivation	
AuthK	B128_Type	Authentication secret key shared between AAA-server and USIM	

#### IPsec\_ePDG\_Cntrl\_Type

TTCN-3 Record	TTCN-3 Record Type			
Name	IPsec_ePDG_Cntrl_Type			
Comment	Parameters to be used for all	<b>IPsec</b>	security associations between UE and ePDG	
IntegrityAlgorith	IPsec IntegrityAlgorithm T			
m	<u>ype</u>			
CipheringAlgori	<pre>IPsec_CipheringAlgorithm_</pre>			
thm	<u>Type</u>			

## ${\bf WLAN\_ePDG\_PDN\_ConfigInfo\_Type}$

TTCN-3 Record	TTCN-3 Record Type			
Name	WLAN_ePDG_PDN_ConfigInfo_Type			
Comment	Data set of PDN specific information being used for establishment of an IPsec tunnel			
Pdnld	PDN Index Type		PdnId to be used in commands and indications referring to a	
			respective IPsec tunnel	
PDN_AddressI	WLAN_PDN_AddressInfo_		Various IP Addresses to be used	
nfo	<u>Type</u>			
IPsec_SA	IPsec ePDG Cntrl Type		Parameters for ePDG secure tunnels	
EAP_AKA_Cntr	WLAN EAP AKA Cntrl Ty		Parameters for EAP AKA control	
	pe			

#### WLAN\_ePDG\_PDN\_ConfigInfoList\_Type

TTCN-3 Record of Type				
Name	WLAN_ePDG_PDN_ConfigInfoList_Type			
Comment				
record of WLAN_ePDG_PDN_ConfigInfo_Type				

#### WLAN\_ePDG\_ConfigInfo\_Type

TTCN-3 Record	TTCN-3 Record Type			
Name	WLAN_ePDG_ConfigInfo_Typ	De Company of the Com		
Comment				
ePDG_IPAddre ssIPv4	charstring	IP address of the ePDG in the non-3GPP network		
ePDG_IPAddre ssIPv6	charstring	IP address of the ePDG in the non-3GPP network		
IPsecTunnelLis t	WLAN ePDG PDN Config InfoList Type	In general there is just one IPsec tunnel configured (e.g. for IMS in case of IMSoWLAN); in case of IMSoWLAN XCAP scenarios there may be a second IPsec tunnel in which case the same working assumption is applied as for IMSoLTE according to which connectivity for IMS is established first and connectivity to XCAP is using the second IPsec tunnel => according to this working assumption the data set for the IMS IPsec tunnel shall be the first one and the data set for the XCAP IPsec tunnel shall be the second one.		

#### WLAN\_ePDG\_ConfigRequest\_Type

TTCN-3 Union Type			
Name	WLAN_ePDG_ConfigRequest_Type		
Comment	Configuration of ePDG and AAA-server emulation		
AddOrReconfig	WLAN_ePDG_ConfigInfo_Type to setup configuration of ePDG and AAA-server emulation		
ure			
Release	Null_Type	to release the ePDG/AAA-server emulation	

#### $WLAN\_ePDG\_SystemRequest\_Type$

TTCN-3 Union Type			
Name	WLAN_ePDG_SystemRequest_Type		
Comment			
ePDG	WLAN ePDG ConfigRequest Ty pe	setup/release configuration of ePDG and AAA-server emulation	

#### WLAN\_ePDG\_SystemConfirm\_Type

TTCN-3 Union T	уре	
Name	WLAN_ePDG_SystemConfirm_Type	
Comment	confirmations for system configuration; in general to be sent after the configuration has been done	
ePDG	Null Type (no further parameters from SS)	

#### WLAN\_ePDG\_SystemCommand\_Type

TTCN-3 Union Type			
Name	WLAN_ePDG_SystemCommand_Type		
Comment			
IpsecTunnelDis	Null Type	To trigger SS for ePDG initiated tunnel disconnection procedure	
cCmd		according to TS 24.302 clause 7.4.3.1 (and IETF RFC 5996	
		clause 1.4)	

#### EAP\_AKA\_Cmpl\_Status\_Type

TTCN-3 Enumerated Type		
Name	EAP_AKA_Cmpl_Status_Type	
Comment		
success		
failure		

#### EAP\_AKA\_Cmpl\_Type

TTCN-3 Record Type			
Name	EAP_AKA_Cmpl_Type		
Comment			
EAP_AKA_Stat	EAP_AKA_Cmpl_Status_T		
us	<u>ype</u>		
XRES_Length	integer	opt	provide XRES Length for success status

#### IKE\_AUTH\_Req\_Type

TTCN-3 Record Type			
Name	IKE_AUTH_Req_Type		
Comment			
AccessPointNa me	charstring	opt	Indication raised by the SS when the UE sends APN in IKE_AUTH_Req_Type. APN might be omitted when the UE establishes IPSec Tunnel for the Default APN acc. to 24.302 clause 7.2.2.

## IPsecTunnelEstablnd\_Type

TTCN-3 Union T	TTCN-3 Union Type			
Name	IPsecTunnelEstablnd_Type			
Comment				
IKE_SA_INIT_I nd	Null Type	indication by the SS that the UE has started the attempt to establish an IPsec tunnel to the ePDG by sending an initial IKEv2 IKE_SA_INIT (step 1 of Figure 8.2.2-1 in 33.402) NOTE: the major purpose of this primitive is to get an early indication when the UE shall not attempt to establish the IPsec tunnel		
IKE_AUTH_Re q	IKE AUTH Req Type	Indication by the SS that the UE has started the attempt to establish an IPsec tunnel with a specific PDN.NOTE: The purpose of this indication is to get the APN of the PDN requested by the UE.		
EAP_AKA_Cm pl	EAP_AKA_Cmpl_Type	indication by the SS that the UE has provided all necessary parameters for EAP-AKA and the SS has sent an EAP Success/Failure message to UE according to step 11 of Figure 8.2.2-1 in 33.402		
IPSecTunnelEs tabCmpl	Null_Type	indication by the SS that IPsec tunnel is established: SS shall indicate this immediately after it has sent out the final IKE_AUTH response (containing the CFG_REPLY) at step 15 of Figure 8.2.2-1 in 33.402  NOTE: Typically the UE gets all relevant IP addresses of the 3GPP network in the configuration payload (CFG_REPLY)		

#### IPsecTunnelDiscInd\_Type

TTCN-3 Union T	TTCN-3 Union Type			
Name	IPsecTunnelDiscInd_Type			
Comment				
IPSecTunnelRe ICmpl	Null_Type	Indication raised by the SS when the SS has received INFORMATIONAL response from the UE according to TS 24.302 clause 7.2.4.2 (ePDG initiated tunnel disconnection) or SS has sent INFORMATIONAL response according to TS 24.302 clause 7.4.3.2 (UE initiated tunnel disconnection)		

## ${\bf WLAN\_ePDG\_SystemIndication\_Type}$

TTCN-3 Union T	TTCN-3 Union Type			
Name	WLAN_ePDG_SystemIndication_Type			
Comment				
Error	Null Type	Used by SS to indicate any error; the Actual Error types reported in ASP common part in WLAN_IndicationStatus_Type		
IPsecTunnelEst abInd	IPsecTunnelEstablnd Type	To indicate progress for IPsec tunnel establishment		
IPsecTunnelDis clnd	IPsecTunnelDiscInd_Type	To indicate progress for release of the IPsec tunnel		

## WLAN\_ePDG\_SYSTEM\_CTRL\_REQ

TTCN-3 Record Type				
Name	WLAN_ePDG_SYSTEM_CTRL_REQ			
Comment				
Common	WLAN ePDG RegAspCom		RoutingInfo : None	
	monPart Type		Controllnfo : CnfFlag:=true; FollowOnFlag:=false (in general)	
Request	WLAN ePDG SystemRequ		-	
-	est_Type			

#### WLAN\_ePDG\_SYSTEM\_CTRL\_CNF

TTCN-3 Record	TTCN-3 Record Type			
Name	WLAN_ePDG_SYSTEM_CTRL_CNF			
Comment				
Common	WLAN ePDG CnfAspCom		RoutingInfo : As in the corresponding request	
	monPart_Type			
Confirm	WLAN_ePDG_SystemConfi	•		
	<u>rm Type</u>			

#### WLAN\_ePDG\_SYSTEM\_CMD

TTCN-3 Record	TTCN-3 Record Type			
Name	WLAN_ePDG_SYSTEM_CMD			
Comment				
Common	WLAN ePDG ReqAspCom monPart Type	RoutingInfo: PdnId addressing the IPsec tunnel (PDN) for which the command shall be applied ControlInfo: CnfFlag:=false; FollowOnFlag:=false		
Command	WLAN_ePDG_SystemCom mand_Type	WLAN ePDG System commands		

#### WLAN\_ePDG\_SYSTEM\_IND

TTCN-3 Record Type			
Name	WLAN_ePDG_SYSTEM_IND		
Comment			
Common	WLAN ePDG IndAspCom		RoutingInfo: PdnId of the IPsec tunnel (PDN) the indication is
	monPart_Type		coming from. Status : Ok   Error
Indication	WLAN ePDG SystemIndic		
	ation_Type		

#### WLAN\_ePDG\_SYSTEM\_PORT

TTCN-3 Port Type			
Name	WLAN_ePDG_SYSTEM_PORT	WLAN_ePDG_SYSTEM_PORT	
Comment	WLAN PTC: Port for WLAN ePDG/A	AAA-Server system configuration	
out	WLAN_ePDG_SYSTEM_CTRL_		
	REQ		
in	WLAN ePDG SYSTEM CTRL		
	CNF		

#### WLAN\_ePDG\_SYSCMD\_IND\_PORT

TTCN-3 Port Type			
Name	WLAN_ePDG_SYSCMD_IND_PORT		
Comment	WLAN PTC: Port for WLAN ePDG/AAA-Server emulation system indications/Commands		
out	WLAN ePDG SYSTEM CMD		
in	WLAN ePDG SYSTEM IND		

# D.14 SideLinkUE\_ASP\_TypeDefs

## D.14.1 SideLinkUE\_Data

#### SideLinkUE\_Data: Basic Type Definitions

TTCN-3 Basic Types			
SFN_DFN_SubframeOffse t_Type	integer	Subframe offset relative to the absolute timing information given in the common part of the ASP	

#### SL\_DATA\_REQ

TTCN-3 Record Type			
Name	SL_DATA_REQ		
Comment	Common ASP to send PDUs	on PC	5 channels SL-DCH or SLRB
Common	SL ReqAspCommonPart T ype		SS_UE_Id: identifier of the SL UE  * RoutingInfo: SL-DCH or SLRB identity  * TimingInfo: For Direct Discovery see description in DiscPeriodResourceList_Type; For communication and V2X: SFN/Subframe or DFN/DirectSubframe to use for transmission of the first data PDUs.  * ControlInfo: CnfFlag:=false; FollowOnFlag:=false
U_Plane	SL U PlaneTx Type		

#### SL\_DATA\_IND

TTCN-3 Record Type		
Name	SL_DATA_IND	
Comment	Common ASP to receive PDU	s from PC5 channels SL-DCH or SLRB
Common	SL IndAspCommonPart Ty pe	SS_UE_Id : identifier of the SL UE RoutingInfo : SL-DCH or SLRB identity TimingInfo : SFN/Subframe or DFN/DirectSubframe when message has been received
U Plane	SL U PlaneRx Type	

#### SL\_U\_PlaneTx\_Type

TTCN-3 Record	TTCN-3 Record Type			
Name	SL_U_PlaneTx_Type			
Comment				
U_Plane	SL U Plane Type			
SL_DataSched	SL DataScheduling Type	opt	Applied on SL-DCH and PSCCH/PSSCH	
uling				

#### SL\_U\_PlaneRx\_Type

TTCN-3 Record Type			
Name	SL_U_PlaneRx_Type		
Comment	SS-UE shall send to TTCN al	I PDCI	P data packets received on PSSCH including all retransmissions
U_Plane	SL U Plane Type		
FreqDomainSc	FreqDomainSchedulExplicit	opt	Applied on SL-RB and SL-DCH
hedul	<u>Type</u>		
SCIformat	SCIformat Type	opt	Applied when V2X_SCI_Reporting is enabled

## SL\_U\_Plane\_Type

TTCN-3 Union	TTCN-3 Union Type		
Name	SL_U_Plane_Type		
Comment			
Discovery	SL DCH Message Type	SL-DCH message	
PdcpPdu	PDCP PDUList Type	SS configuration: PDCP no header removal - In Rx only one PDCP PDU is expected	
PdcpSdu	PDCP_SDUList_Type	SS configuration: PDCP header removal - In Rx only one PDCP SDU is expected	

## SL\_DCH\_Message\_Type

TTCN-3 Union Type		
Name	SL_DCH_Message_Type	
Comment	SL-DCH message	
, · –	PC5_DISCOVERY	
RY		

#### SL\_DataScheduling\_Type

TTCN-3 Union T	TTCN-3 Union Type		
Name	SL_DataScheduling_Type		
Comment			
DiscPeriodRes	DiscPeriodResourceList Type	Applied for SS-UE transmission on SL-DCH/PSDCH	
ource			
CommPeriodR	CommPeriodResourceList_Type	Applied for SS-UE transmission on PSCCH for direct	
esource		communication	
V2X_Resource	V2X SchedulingList Type	Applied for SS-UE transmission on PSCCH/PSSCH for V2X	

#### DiscPeriodResourceList\_Type

TTCN-3 Record	TTCN-3 Record Type		
Name	DiscPeriodResourceList_Ty	pe	
Comment	Parameters for transmission of the PC5_DISCOVERY message during NumberOfTransmissionPeriod discovery Periods TimingInfo in Common indicates the SFN/subframe of the first discovery period		
NumberOfTran smissionPeriod	integer	Number of consecutive discovery period	
N_PDSCH	integer	Resource number in the range 0(Nt*Nf-1) (see TS 36.213 cl 14.3.1)  Multiple PC5_DISCOVERY messages can be transmitted within a discovery period, different SL_DATA_REQ and N_PDSCH values will be provided	

#### CommPeriodResourceList\_Type

TTCN-3 Record of Type		
Name	CommPeriodResourceList_Type	
Comment	One entry in the list per STCH packets provided in the U_Plane field One entry per communication period	
record of CommPeriodResource Type		

## ${\bf CommPeriodResource\_Type}$

TTCN-3 Record	TTCN-3 Record Type		
Name	CommPeriodResource_Type		
Comment	Parameters for transmission of the STCH packets TimingInfo in Common indicates the SFN/subframe of the first communication period		
N_PSCCH	integer	PSCCH Resource number (see TS 36.213 cl 14.2.1.1)  Multiple STCH packets can be transmitted within a communication period, different SL_DATA_REQ and N_PSCCH values will be provided	

## SCIformat\_Type

TTCN-3 Union Type		
Name	SCIformat_Type	
Comment		
SciFormat1	SciFormat1_Type	

## SciFormat1\_Type

TTCN-3 Record	TTCN-3 Record Type		
Name	SciFormat1_Type		
Comment	SCI format 1 acc to TS 36.212	SCI format 1 acc to TS 36.212 clause 5.4.3.1.2	
Priority	integer		
ResourceReser vation	integer		
FrequencyRes ourceLocation	integer		Frequency resource location of initial transmission and retransmission
TimeGap	integer		Time gap between initial transmission and retransmission
MCS	integer		Modulation and coding scheme
Retransmission Index	integer		

## V2X\_SchedulingList\_Type

TTCN-3 Record of Type	
Name	V2X_SchedulingList_Type
Comment	Subframe offset relative to the absolute timing information given in the common part of the ASP.
	Applied from the second data PDU.
record of SFN_DFN_SubframeOffset_Type	

## SL\_DATA\_PORT

TTCN-3 Port Type		
Name	SL_DATA_PORT	
Comment		
out	SL DATA REQ	
in	<u>SL DATA IND</u>	

## D.14.2 SideLinkUE\_Configuration

## D.14.2.1 SL\_Routing\_Timing

#### **SL\_Routing\_Timing: Basic Type Definitions**

TTCN-3 Basic Types		
DirectFrameNumber_Typ	MasterInformationBlock_SL.directFrame	
е	Number_r12	
DirectSubframeNumber_T	MasterInformationBlock_SL.directSubfra	
уре	meNumber_r12	
SLRB_Identity_Type	integer	

#### SS\_UE\_Id\_Type

TTCN-3 Enumerated 1	TTCN-3 Enumerated Type		
Name	SS_UE_Id_Type		
Comment	Simulated UE-ID		
ss_UE_NonSpecific	Represents all Simulated UEs		
ss_UE_ld1			
ss_UE_ld2			
ss_UE_ld3			

#### SL\_RoutingInfo\_Type

TTCN-3 Union Type		
RoutingInfo_Type		
Type		
ChannelRadioBearerId_Type		
1	Гуре	

#### SL\_ChannelRadioBearerId\_Type

TTCN-3 Union Type			
Name	SL_ChannelRadioBearerId_Type		
Comment			
SLDCH	Null Type	Discovery SL-DCH	
SLRB	SLRB Identity Type	Communication SL-RB	

#### SL\_TimingInfo\_Type

TTCN-3 Union T	TTCN-3 Union Type		
Name	SL_TimingInfo_Type		
Comment			
InCoverageTim ing	TimingInfo Type	SFN/subframe	
OutOfCoverage Timing	SL OoC TimingInfo Type	DFN/DirectSubframe	
UTC_Synchron isedTiming	SL OoC TimingInfo Type	V2X - DFN/DirectSubframe	

#### SL\_OoC\_TimingInfo\_Type

TTCN-3 Union T	TTCN-3 Union Type		
Name	SL_OoC_TimingInfo_Type		
Comment	Out of coverage timing info		
DirectSubFram	DirectSubFrameTiming Type		
е			
Now	Null_Type	to be used in REQ ASPs when there is no 'activation time'	
None	Null_Type	to be used in CNF ASPs but not for EnquireTiming	

#### DirectSubFrameTiming\_Type

TTCN-3 Record Type		
Name	DirectSubFrameTiming_Type	
Comment		
DFN	DirectFrameNumber_Type	
DSubframe	<u>DirectSubframeNumber_Ty</u>	
	<u>pe</u>	

## D.14.2.2 SL\_SystemRequestAsp

## D.14.2.2.1 SL\_RequestAspCommon\_Part

#### **SL\_RequestAspCommon\_Part:** Basic Type Definitions

TTCN-3 Basic Types		
SL_Bandwidth_Type	MasterInformationBlock_SL.sl_Bandwidt	
	h_r12	
V2X_OffsetDFN_Type	SL_V2X_ConfigCommon_r14.offsetDFN	
	_r14	

#### SL\_ReqAspCommonPart\_Type

TTCN-3 Record Type		
Name	SL_ReqAspCommonPart_Type	
Comment		
SS_UE_Id	SS_UE_Id_Type	SS-UE ID
RoutingInfo	SL_RoutingInfo_Type	Channel or RB Id
TimingInfo	SL_TimingInfo_Type	In coverage or Out of coverage timing
ControlInfo	ReqAspControlInfo Type	

#### SL\_SystemRequest\_Type

TTCN-3 Union Type		
Name	SL_SystemRequest_Type	
Comment		
SS_UE_Config	SS_UE_ConfigRequest_Type	Configure/release a SS-UE
EnquireTiming	Null_Type	Get SFN/subframe number or DFN/Direct subframe time for this
		SS-UE
L1MacIndCtrl	SL L1Mac IndicationControl Typ	To configure SS_UE to generate indications for L1/MAC events
	<u>e</u>	
SL_Security	SL_Security_Type	StartRestart/Release of SLRB security
CongestionCon	CongestionConfig_Type	Configure V2X congestion
fig		

## SL\_L1Mac\_IndicationControl\_Type

TTCN-3 Record Type			
Name	SL_L1Mac_IndicationContro	ol_Typ	oe
Comment	NOTE: Initially all indications are disabled in SS (i.e. it shall not be necessary in 'normal' test cases to use this primitive but only if a specific indication is needed); omit means indication mode is not changed		
DiscSync	IndicationAndControlMode Type	opt	To enable/disable reporting of start and stop of reception of Discovery SLSS as configured.  NOTE: this is applicable when SS_UE is configured with RxDiscSyncRef SS reports an indication every time when SLSS reception from UE has toggled in the subframes configured for SLSS reception
CommSLSS_M IBSL	IndicationAndControlMode_ Type	opt	To enable/disable reporting of start and stop of reception of communication SLSS and MIB-SL as configured.  NOTE: this is applicable when SS_UE is configured with CommRxSyncRef SS reports an indication every time when SLSS/MIB-SL reception from UE has toggled in the subframes configured for SLSS/MIB-SL reception
V2X_CommSL SS_MIBSL	IndicationAndControlMode_ Type	opt	To enable/disable reporting of start and stop of reception of V2X communication SLSS and MIB-SL-V2X as configured.  NOTE: this is applicable when SS_UE is configured with V2X_CommRxSyncRef SS reports an indication every time when SLSS/MIB-SL-V2X reception from UE has toggled in the subframes configured for SLSS/MIB-SL-V2X reception
V2X_SCI_Rep orting	IndicationAndControlMode Type	opt	To enable/disable reporting of SCI in SL_DATA_IND upon reception V2X communication.  NOTE: this is applicable when SS-UE is configured in reception with V2X_CommRxConfig SS-UE includes the SCI in the DATA-IND for every STCH data received

## SS\_UE\_ConfigRequest\_Type

TTCN-3 Union Type			
Name	SS_UE_ConfigRequest_Type		
Comment			
AddOrReconfig	SS UE ConfigInfo Type	For one SS-UE configuration:	
ure		SS_UE_Id: identifier of the SS-UE to be configured	
		RoutingInfo : None	
		TimingInfo: Now (for initial configuration)	
		ControlInfo : CnfFlag:=true; FollowOnFlag:=false (in general)	
Release	Null Type	To remove all SS-UEs completely	
		SS_UE_Id: ss_UE_NonSpecific	
		RoutingInfo : None	
		TimingInfo : Now	
1		Controllnfo: CnfFlag:=true: FollowOnFlag:=false (in general)	

## SS\_UE\_ConfigInfo\_Type

TTCN-3 Record Type			
Name	SS_UE_ConfigInfo_Type		
Comment			
SS_UE_Cover ageSynchronis ation	SS UE CoverageSynchron isation Type	opt	Mandatory in the first configuration - omit means no change InCoverage for direct discovery InCoverage or OutOfCoverage for direct communication InCoverage, OutOfCoverage or GNSS/UTC synchronised for V2X
Power	SS_UE_Power_Type	opt	Reference power for the RS of each antenna in Tx Initially configured as switched ON
DiscConfig	DiscConfig Type	opt	
CommConfig	CommConfig Type	opt	
V2X_CommCo	V2X CommConfig Type	opt	

#### SS\_UE\_Power\_Type

TTCN-3 Record Type			
Name	SS_UE_Power_Type		
Comment			
MaxReference Power	AbsoluteCellPower_Type	opt	Maximum value of SS-UE reference power (in dBm/15kHz as per TS 36.508, clause 4.3.4.1); SS-UE is initialised with this reference power; its value can't be reconfigured during test execution, attenuation is used to change SS-UE power level its value is the upper bound of the SS-UE power during the test case
Attenuation	Attenuation Type		Initial attenuation: ON

### InCoverageConfig\_Type

TTCN-3 Record Type				
Name	InCoverageConfig_Type			
Comment		•		
UL_CarrierFreq	ARFCN_ValueEUTRA_r9			
UL_bandwidth	Ul Bandwidth Type			
TDD_Config	TDD_Config	opt	omitted for FDD and for V2X frame structure type 1	
CellTiminaInfo	CellTimingInfo Type			

## OutOfCoverageConfig\_Type

TTCN-3 Record Type		
Name	OutOfCoverageConfig_Type	
Comment	To configure SS-UE in Out of coverage	
CarrierFreq_r1	ARFCN_ValueEUTRA_r9	
2		
SL_bandwidth_	SL Bandwidth Type	
r12		
TDD_ConfigSL	TDD_ConfigSL_r12	
_r12		
SS_UE_Timing	SS UE TimingInfo Type	
Info		

#### UTC\_SynchronisedConfig\_Type

TTCN-3 Record Type			
Name	UTC_SynchronisedConfig_Type		
Comment	To configure V2X SS-UE in GNSS/UTC synchronised		
CarrierFreq_r1 2	ARFCN_ValueEUTRA_r9		
SL_bandwidth_ r12	SL_Bandwidth_Type		
TDD_ConfigSL _r12	TDD_ConfigSL_r12		
OffsetDFN_r14	V2X_OffsetDFN_Type	opt	

#### SS\_UE\_TimingInfo\_Type

TTCN-3 Record Type			
Name	SS_UE_TimingInfo_Type		
Comment	SS_UE Timing		
DSubframeOffs	integer (0307199)	frame duration Tf = 307200 * Ts = 10ms; System Time Unit Ts =	
et		1/(15000 * 2048)	
DfnOffset	integer (01023)	(assuming 10 bit DFN)	

## SS\_UE\_CoverageSynchronisation\_Type

TTCN-3 Union Type			
Name	SS_UE_CoverageSynchronisation_Type		
Comment	For Discovery only InCoverage is applied		
InCoverage	InCoverageConfig_Type	In coverage SS-UE shall use Band/Bandwidth/UL frequency/Cell timing/Frame structure/CP of the associated EUTRA cell	
OutOfCoverage	OutOfCoverageConfig Type		
UTC_Synchron ised	UTC SynchronisedConfig Type	V2X SS-UE configured in GNSS/UTC synchronised mode	

#### PrimarySideLinkSyncSignal\_Type

TTCN-3 Record Type			
Name	PrimarySideLinkSyncSignal_Type		
Comment			
RelativeTxPow	SideLinkChannelPower Ty	opt	Power for PSSS relative to the SS-UE power level - value in dB
er	<u>pe</u>		

#### ${\bf Secondary Side Link Sync Signal\_Type}$

TTCN-3 Record Type			
Name	SecondarySideLinkSyncSignal_Type		
Comment			
RelativeTxPow	SideLinkChannelPower_Ty	opt	Power for SSSS relative to the SS-UE power level - value in dB
er	<u>pe</u>		

## D.14.2.2.2 Discovery\_Specific

## **Discovery\_Specific: Basic Type Definitions**

TTCN-3 Basic Types		
DiscPeriod_r12_Type	SL_DiscResourcePool_r12.discPeriod_r	
	12	
DiscNumRetx_r12_Type	SL_DiscResourcePool_r12.numRetx_r1	
	2	
DiscNumRepetition_r12_T	SL_DiscResourcePool_r12.numRepetiti	
уре	on_r12	
SideLinkChannelPower_T	integer	see TS 36.213, clause 14
уре	_	

## DiscConfig\_Type

TTCN-3 Record Type			
Name	DiscConfig_Type		
Comment	PC5_DISCOVERY msg = 232 The PSDCH is transmitted on	2 bits, i two c	ith fixed TBS=232 - MAC configured in TM transmitted in one MAC TM PDU. ontiguous physical resource blocks per slot. with a maximum number of HARQ retransmissions by RRC:
SL_DCH_Tx	SL DCH TxConfig Type	opt	Corresponding to UE Rx resource pool
SL_DCH_Rx	SL DCH RxConfig Type	opt	Corresponding to UE Tx resource allocation

#### SL\_DCH\_TxConfig\_Type

TTCN-3 Union Type			
Name	SL_DCH_TxConfig_Type		
Comment			
AddOrReconfig	SL DCH TxConfigInfo Type		
ure			
Release	Null_Type		

#### SL\_DCH\_TxConfigInfo\_Type

TTCN-3 Record	TTCN-3 Record Type			
Name	SL_DCH_TxConfigInfo_Type			
Comment				
SS_UE_Tx	DiscResourcePool_Type	opt		
DiscTxSyncRef	DiscTxSyncRefConfig_Typ e	opt	Configure SS_UE to transmit Sync SLSS with PC5_DISCOVERY Tx	
	<u> </u>		No prose yet - See 36.331 clause 5.10.5 Note 4	
Psdch	PsdchConfig Type	opt		

#### SL\_DCH\_RxConfig\_Type

TTCN-3 Union Type			
Name	SL_DCH_RxConfig_Type		
Comment			
AddOrReconfig	SL_DCH_RxConfigInfo_Type		
ure			
Release	Null Type		

#### SL\_DCH\_RxConfigInfo\_Type

TTCN-3 Record	TTCN-3 Record Type			
Name	SL_DCH_RxConfigInfo_Type			
Comment				
SS_UE_Rx	DiscResourcePoolList Typ e	opt		
DiscRxSyncRef	DiscRxSyncRefConfig_Typ e	opt	For SS_UE to detect SLSS transmitted by UE under test It is assumed that only a single Rx resource pool will be specified for the receipt of SLSS by SS-UE	

#### DiscResourcePool\_Type

TTCN-3 Record	TTCN-3 Record Type			
Name	DiscResourcePool_Type			
Comment	All fields are mandatory for in	itial co	nfiguration; omit means "keep as it is"	
cp_Len_r12	SL_CP_Len_r12	opt		
discPeriod_r12	DiscPeriod r12 Type	opt		
numRetx_r12	DiscNumRetx r12 Type	opt		
numRepetition_	DiscNumRepetition r12 Ty	opt		
r12	<u>pe</u>			
tf_ResourceCo	SL_TF_ResourceConfig_r1	opt		
nfig_r12	2			
discTF_IndexLi	SL_TF_IndexPairList_r12b	opt	Applied in SL-DCH Rx when UE is configured in transmission	
st_r12b			mode 2B	
			To ensure SS-UE and UE are timing aligned, the indexes are	
			provided to SS-UE using the same activation as the one used to	
			send the signalling reconfiguration message to UE	

#### DiscResourcePoolList\_Type

TTCN-3 Record of Type			
Name	DiscResourcePoolList_Type		
Comment			
record length(1maxSL_TxPool_r12) of <a href="DiscResourcePool_Type">DiscResourcePool_Type</a>			

## DiscTxSyncRefConfig\_Type

TTCN-3 Union Type			
Name	DiscTxSyncRefConfig_Type		
Comment	To start/reconfigure or stop transmitting SLSS (irrespective of any measurement)		
AddOrReconfig	DiscTxSyncRefConfigInfo_Type		
ure			
Release	Null Type		

#### DiscRxSyncRefConfig\_Type

TTCN-3 Union Type			
Name	DiscRxSyncRefConfig_Type		
Comment			
AddOrReconfig	DiscSyncConfigParam Type		
ure			
Release	Null Type		

#### DiscTxSyncRefConfigInfo\_Type

TTCN-3 Record Type			
Name	DiscTxSyncRefConfigInfo_Type		
Comment	All fields are mandatory for initial configuration; omit means "keep as it is"		
SyncConfig	DiscSyncConfigParam Typ	opt	
	<u>e</u>		
Psss	<u>PrimarySideLinkSyncSignal</u>	opt	
	<u>Type</u>		
Ssss	<u>SecondarySideLinkSyncSig</u>	opt	
	nal Type		

## DiscSyncConfigParam\_Type

TTCN-3 Record	TTCN-3 Record Type			
Name	DiscSyncConfigParam_Type			
Comment	All fields are mandatory for initial configuration; omit means "keep as it is"			
SyncCP_Len_r 12	SL_CP_Len_r12	opt		
SyncOffsetIndic ator_r12	SL_OffsetIndicatorSync_r1 2	opt		
Slssid_r12	SLSSID_r12	opt		

#### PsdchConfig\_Type

TTCN-3 Record Type			
Name	PsdchConfig_Type		
Comment			
RelativeTxPow	SideLinkChannelPower Ty	opt	Power for PSDCH relative to the SS-UE power level - value in dB
er	<u>pe</u>		

### D.14.2.2.3 Communication\_Specific

#### SideLinkUE\_ASP\_TypeDefs: Constant Definitions

TTCN-3 Basic Types			
tsc_MaxNumberSL_ STCH	integer	1	Acc to 36.508 cl 4.2.2.3.1.1

#### **Communication\_Specific: Basic Type Definitions**

TTCN-3 Basic Types							
SLSSID_Type	integer (0335)	Covering values for In and Out of coverage					
Mcs_Type	SL_CommConfig_r12.commTxResourc						
	es_r12.setup.scheduled_r12.mcs_r12						
SL_Rohc_Profiles_Type	SL_PreconfigGeneral_r12.rohc_Profiles						
	_r12						

#### CommConfig\_Type

TTCN-3 Record Type			
Name	CommConfig_Type		
Comment			
CommSyncRef	CommSyncConfig_Type	opt	
CommRxConfi	CommRxConfig Type	opt	
g			
CommTxConfig	CommTxConfig_Type	opt	

## CommSyncConfig\_Type

TTCN-3 Record	TTCN-3 Record Type			
Name	CommSyncConfig_Type			
Comment				
CommTxSyncR	CommTxSyncRefConfig Ty	opt		
ef	<u>pe</u>			
CommRxSync	CommRxSyncRefConfig_T	opt		
Ref	<u>ype</u>			
Synchronisatio	SL SyncRef Type	opt	Applied when OoC - When In coverage: omit	
nSource			ueSyncRef	
			UE under test is SyncRef UE	
			SS_UE shall synchronise from received SLSS/MIB-SL	
			configured in CommRxSyncRef	
			UE shall be transmitting SL-SS when SS_UE is switched on	
			sS_UE_SyncRef	
			SS_UE is SyncRef UE	
			SS_UE shall initiate DFN/DirectSubrame and transmit	
			SLSS/MIB-SL acc to CommTxSyncRef	

### CommTxSyncRefConfig\_Type

TTCN-3 Union Type			
Name	CommTxSyncRefConfig_Type		
Comment	To start/reconfigure or stop transmit	ting SLSS/MIB-SL (irrespective of any measurement)	
AddOrReconfig	CommTxSyncRef Type	Add/re-configure SLSS or SBCCH	
ure			
Release	Null Type	Stop SLSS and SBCCH transmission	

### CommRxSyncRefConfig\_Type

TTCN-3 Union Type			
Name	CommRxSyncRefConfig_Type		
Comment			
AddOrReconfig ure	CommRxSyncRef Type	Add/re-configure reception of SLSS or SBCCH	
Release	Null Type	Release/stop reception of SLSS and SBCCH transmission	

## CommRxSyncRef\_Type

TTCN-3 Record	TTCN-3 Record Type			
Name	CommRxSyncRef_Type			
Comment				
SyncCP_Len_r 12	SL_CP_Len_r12			
Slssid	SLSSID_Type	opt	Omit means any value is expected	
SyncOffsetIndic ator1_r12	SL_OffsetIndicatorSync_r1 2			
SyncOffsetIndic ator2_r12	SL_OffsetIndicatorSync_r1 2	opt	When present both SyncOffsetIndicator1_r12 and SyncOffsetIndicator2_r12 shall ne monitored	

## CommTxSyncRef\_Type

TTCN-3 Record	TTCN-3 Record Type			
Name	CommTxSyncRef_Type			
Comment	SBCCH - RLC TM - MAC TM SS will perform padding, if red 8.5.		due to the granularity of the TF signalling, as defined in 36.331 cl	
TxSyncConfig	CommTxSyncRefParam Ty	opt		
MIB_SL	MasterInformationBlock_SL	opt	DFN and Direct subframe set to a dummy value - to be set by SS-UE	
Psss	PrimarySideLinkSyncSignal _Type	opt		
Ssss	SecondarySideLinkSyncSig nal Type	opt		
Psbch	PsbchConfig Type	opt	The transmit power of PSBCH is same as the transmit power of primary sidelink synchronisation signal	

## CommTxSyncRefParam\_Type

TTCN-3 Record	TTCN-3 Record Type			
Name	CommTxSyncRefParam_Type			
Comment				
SyncCP_Len_r 12	SL_CP_Len_r12			
Slssid	SLSSID_Type	opt		
SyncOffsetIndic	SL_OffsetIndicatorSync_r1			
ator1_r12	2			

#### SL\_SyncRef\_Type

TTCN-3 Enumerated 1	Гуре
Name	SL_SyncRef_Type
Comment	
sS_UE_SyncRef	
ueSyncRef	

## CommRxConfig\_Type

TTCN-3 Union Type			
Name	CommRxConfig_Type		
Comment	SS-UE ID : identifier of the simulate	d UE being configured	
	RoutingInfo: none		
	TimingInfo: 'Now' in common cases		
	ControlInfo : CnfFlag:=true; FollowOnFlag:=false (in general)		
AddOrReconfig	CommRx ConfigInfo Type	Add/re-configure SideLink PSCCH/PSSCH/SL-	
ure		SCH/STCH/RLC/PDCP	
Release	Null_Type	Release SideLink PSCCH/PSSCH/SL-SCH/STCH/RLC/PDCP	

## CommTxConfig\_Type

TTCN-3 Union Type			
Name	CommTxConfig_Type		
Comment			
	SS-UE ID: identifier of the simulate	d UE being configured	
	RoutingInfo: none		
	TimingInfo: 'Now' in common cases		
	ControlInfo : CnfFlag:=true; FollowC	OnFlag:=false (in general)	
AddOrReconfig	CommTx_ConfigInfo_Type	Add/re-configure SideLink PSCCH/PSSCH/SL-	
ure		SCH/STCH/RLC/PDCP	
Release	Null_Type	Release SideLink PSCCH/PSSCH/SL-SCH/STCH/RLC/PDCP	

#### CommRx\_ConfigInfo\_Type

TTCN-3 Record	TTCN-3 Record Type			
Name	CommRx_ConfigInfo_Type			
Comment	It is assumed that one SSUE layer 2 ID/one SLRB needs to be handled SS-UE is configured with a ProSe layer 2 identity and with the UE ProSe layer 2 identity. SS-UE shall send to TTCN only the data packets carrying the correct layer 2 destination and source identities			
ResourcePoolL ist	CommResourcePoolList Ty pe	opt	Configure subframes reserved for PSSCH and PSCCH Present for first configuration omit means no change	
SL_SCH_Confi	SL_SCH_Config_Type	opt	SL-SCH/MAC configuration Present for first configuration omit means no change	
STCH_ConfigLi st	STCH_ConfigList_Type	opt		

#### CommResourcePoolList\_Type

TTCN-3 Record of Type				
Name	CommResourcePoolList_Type			
Comment	t			
record length(1maxSL_TxPool_r12) of CommResourcePool_Type				

#### ${\bf CommResourcePool\_Type}$

TTCN-3 Record	TTCN-3 Record Type			
Name	CommResourcePool_Type			
Comment				
sc_CP_Len_r1 2	SL_CP_Len_r12	opt		
sc_Period_r12	SL_PeriodComm_r12	opt		
sc_TF_Resour ceConfig_r12	SL_TF_ResourceConfig_r1 2	opt		
data_CP_Len_r 12	SL_CP_Len_r12	opt		
dataHoppingCo nfig_r12	SL_HoppingConfigComm_r 12	opt		
data_TF_Reso urceConfig_r12	SL_TF_ResourceConfig_r1 2	opt		
trpt_Subset_r1 2	SL_TRPT_Subset_r12	opt		

## CommTx\_ConfigInfo\_Type

TTCN-3 Record	TTCN-3 Record Type			
Name	CommTx_ConfigInfo_Type			
Comment	All fields are optional: present for first configuration omit means no change SS-UE is configured with a ProSe layer 2 identity and with the UE ProSe layer 2 identity. The SS-UE shall construct the MAC packets using these identities			
ResourcePoolL ist	CommResourcePoolList Ty pe	opt	Configure pool of resources for PSSCH and PSCCH	
Mcs_r12	Mcs Type	opt	Indicates the Modulation and Coding Scheme as defined in TS 36.212 [23, 14.2.1]	
SL_SCH_Confi	SL SCH Config Type	opt	SL-SCH/MAC configuration	
STCH_ConfigLi st	STCH ConfigList Type	opt	RLC PDCP	
SL_Sheduling	SSUE_SciConfig_Type	opt	SCI fixed grant used	
PscchConfig	PscchConfig_Type	opt		
PsschConfig	PsschConfig Type	opt		

### SSUE\_SciConfig\_Type

TTCN-3 Record Type			
Name	SSUE_SciConfig_Type		
Comment			
Imcs	ImcsValue_Type	Modulation and coding scheme - 5 bits as defined in section 14.1.1 of [3]	
SL_Sheduling	SL Sci0Config Type	SCI fixed grant used	

#### SL\_SCH\_Config\_Type

TTCN-3 Record Type			
Name	SL_SCH_Config_Type		
Comment	All fields are mandatory for initial configuration; omit means "keep as it is"		
SS_UE_Layer2	B24 Type	opt	
Id		-	

## STCH\_ConfigList\_Type

TTCN-3 Record of Type					
Name	STCH_ConfigList_Type				
Comment					
record length(1tsc MaxNumberSL STCH) of STCH Config Type					

## STCH\_Config\_Type

TTCN-3 Record Type			
Name	STCH_Config_Type		
Comment	All fields are mandatory for	initial co	nfiguration; omit means "keep as it is"
SLRB	SLRB Identity Type	opt	
SL_RBIDConfi	SLRB Config Type	opt	
g			

## SLRB\_Config\_Type

TTCN-3 Union T	TTCN-3 Union Type			
Name	SLRB_Config_Type			
Comment				
AddOrReconfig	SLRB ConfigInfo Type	Add/re-configure SideLink RB		
ure		-		
Release	Null_Type	Release SideLink RB		

#### SLRB\_ConfigInfo\_Type

TTCN-3 Record Type			
Name	SLRB_ConfigInfo_Type		
Comment	All fields are mandatory for in	itial co	nfiguration; omit means "keep as it is"
Rlc	STCH RLC Type	opt	
Pdcp	SL_PDCP_ConfigInfo_Type	opt	

#### STCH\_RLC\_Type

TTCN-3 Reco	TTCN-3 Record Type			
Name	STCH_RLC_Type			
Comment	One RLC entity per Tx pr Uni-directional UM RLC sn-fieldLength = 5 LCG = 3 SN is set to the first rece UM_Window size = 0		PDU in Rx	
Layer2ld	B24_Type	opt	Layer-2 Id of RLC entity: SourceLayer2-Id in Rx - DestinationLayer2Id in Tx	
LCID	B5_Type	opt	Applied in Tx, in Rx SS shall use the value received in the first STCH data PDU	

#### SL\_PDCP\_ConfigInfo\_Type

TTCN-3 Record	TTCN-3 Record Type			
Name	SL_PDCP_ConfigInfo_Type			
Comment				
SIRb	PDCP SLRB Type	opt	mandatory for initial configuration; omit means "keep as it is"	
TestMode	PDCP TestModeConfig Ty	opt	mandatory for initial configuration; omit means "keep as it is"	
	<u>pe</u>			

#### PDCP\_SLRB\_Type

TTCN-3 Record	Туре		
Name	PDCP_SLRB_Type		
Comment	PDCP SN length = 16b discard timer = undefined maxCID=15		
headerCompre ssion	SL Rohc Profiles Type	opt	mandatory for initial configuration; omit means "keep as it is"

## PsbchConfig\_Type

TTCN-3 Record Type			
Name	PsbchConfig_Type		
Comment			
RelativeTxPow	SideLinkChannelPower_Ty	opt	Power for PSBCH relative to the SS-UE power level - value in dB
er	<u>pe</u>		

#### PsschConfig\_Type

TTCN-3 Record Type			
Name	PsschConfig_Type		
Comment			
RelativeTxPow	SideLinkChannelPower Ty	opt	Power for PSSCH relative to the SS-UE power level - value in dB
er	<u>pe</u>		

#### PscchConfig\_Type

TTCN-3 Record	Туре		
Name	PscchConfig_Type		
Comment			
RelativeTxPow	SideLinkChannelPower Ty	opt	Power for PSCCH relative to the SS-UE power level - value in dB
er	pe		·

## D.14.2.2.4 SL\_Security

#### SL\_Security\_Type

TTCN-3 Union Type			
Name	SL_Security_Type		
Comment	When not configured ciphering is co	onsidered as off	
StartRestart	SL_CipheringStartRestart_Type	Information to start/restart SL security protection in the PDCP SLRB	
Release	Null Type	To release SL security protection in the PDCP	

## SL\_CipheringStartRestart\_Type

TTCN-3 Record	TTCN-3 Record Type			
Name	SL_CipheringStartRestart_Typ	pe e		
Comment		ne Layer 2 source address of the sending UE) and Group Id (i.e. the e group) are configured in MAC and RLC (SL_SCH_Config_Type		
GroupId	B24_Type	ProSe Layer-2 Group Id		
AlgorithmInfo	B3 Type	Security algorithm acc to 33.303 Table E.5.2.2.7-1		
PGK	B256_Type			
PGK_ld	B64 Type	PGK identity		
PTK_ld	B16 Type	For SS_UE Tx - For PTK derivation at SS-UE side. The value may be different from UE PTK-Id		
Counter	B16_Type	For SS_UE Tx - For PTK derivation		

## D.14.2.2.5 V2X\_Specific

## V2X\_Specific: Basic Type Definitions

TTCN-3 Basic Types		
SizeSubchannel_r14_Typ	SL_CommResourcePoolV2X_r14.sizeS	
е	ubchannel_r14	
NumSubchannel_r14_Typ	SL_CommResourcePoolV2X_r14.numS	
е	ubchannel_r14	
StartRB_Subchannel_r14	SL_CommResourcePoolV2X_r14.startR	
_Type	B_Subchannel_r14	
StartRB_PSCCH_Pool_r1	SL_CommResourcePoolV2X_r14.startR	
4_Type	B_PSCCH_Pool_r14	
Mcs_r14_Type	SL_V2X_ConfigDedicated_r14.commTx	
	Resources_r14.setup.scheduled_r14.mc	
	s_r14	

#### V2X\_CommConfig\_Type

TTCN-3 Record	Туре		
Name	V2X_CommConfig_Type		
Comment			
V2X_CommRx	V2X_CommRxConfig_Type	opt	
Config			
V2X_CommTx	V2X CommTxConfig Type	opt	
Config			
V2X_CommSy	V2X_CommSyncConfig_Ty	opt	
ncRef	pe		

#### V2X\_CommRxConfig\_Type

TTCN-3 Union T	ype		
Name	V2X_CommRxConfig_Type		
Comment	SS-UE ID: identifier of the simulate	d UE being configured	
	RoutingInfo: none		
	TimingInfo: 'Now' in common cases		
	ControlInfo : CnfFlag:=true; FollowC	OnFlag:=false (in general)	
AddOrReconfig	V2X CommRx ConfigInfo Type	Add/re-configure SideLink PSCCH/PSSCH/SL-	
ure		SCH/STCH/RLC/PDCP	
Release	Null_Type	Release SideLink PSCCH/PSSCH/SL-SCH/STCH/RLC/PDCP	

## V2X\_CommTxConfig\_Type

TTCN-3 Union Type			
Name	V2X_CommTxConfig_Type		
Comment	SS-UE ID: identifier of the simulate	d UE being configured	
	RoutingInfo : none		
	TimingInfo: 'Now' in common cases		
	ControlInfo : CnfFlag:=true; FollowOnFlag:=false		
AddOrReconfig	V2X_CommTx_ConfigInfo_Type	Add/re-configure SideLink PSCCH/PSSCH/SL-	
ure		SCH/STCH/RLC/PDCP for V2X	
Release	Null Type	Release SideLink PSCCH/PSSCH/SL-SCH/STCH/RLC/PDCP	
		for V2X	

## V2X\_CommTx\_ConfigInfo\_Type

TTCN-3 Record	TTCN-3 Record Type			
Name	V2X_CommTx_ConfigInfo_Type			
Comment	All fields are optional: present for first configuration omit means no change SS-UE is configured with a SS-UE layer 2 identity, corresponding to the source layer 2 identity and with the UE layer 2 identity corresponding to the service destination layer 2 identity; the SS-UE shall construct the MAC packets using these identities.			
ResourcePool	V2X CommResourcePool Type	opt	Configure the pool of resources for PSSCH and PSCCH	
Mcs_r14	Mcs_r14_Type	opt	Indicates the Modulation and Coding Scheme - Omitted when congestion is configured	
SL_SCH_Confi	SL SCH Config Type	opt	SL-SCH/MAC configuration - Omitted when congestion is configured	
STCH_ConfigLi st	STCH_ConfigList_Type	opt	RLC and PDCP configuration - Omitted when congestion is configured	
SL_Scheduling	SSUE Sci1Config Type	opt	Omitted when congestion is configured	
PscchConfig	PscchConfig Type	opt		
PsschConfig	PsschConfig Type	opt		

## V2X\_CommResourcePool\_Type

TTCN-3 Record	TTCN-3 Record Type		
Name	V2X_CommResourcePool_	Гуре	
Comment			
sl_OffsetIndicat or_r14	SL_OffsetIndicator_r12	opt	
sl_Subframe_r 14	SubframeBitmapSL_r14		
adjacencyPSC CH_PSSCH_r1 4	boolean		
sizeSubchanne I_r14	SizeSubchannel_r14_Type		
numSubchanne I_r14	NumSubchannel r14 Type		
startRB_Subch annel_r14	StartRB_Subchannel_r14_ Type		
startRB_PSCC H_Pool_r14	StartRB PSCCH Pool r14 _Type	opt	

#### SSUE\_Sci1Config\_Type

TTCN-3 Record	Туре	
Name	SSUE_Sci1Config_Type	
Comment		
Priority	B3 Type	Priority - as defined in section 4.4.5.1 of TS 23.285
ResourceReser vation	B4_Type	Resource reservation as defined in section 14.2.1 of TS 36.213
FrequencyRes ourceLocation	bitstring	Frequency resource location of initial transmission and retransmission as defined in section 14.1.1.4C of TS 36.213
Timegap	B4_Type	Time gap between initial transmission and retransmission - 4 bits as defined in section 14.1.1.4C of TS 36.213
Retransmission Index	B1 Type	Retransmission index - 1 bit as defined in section 14.2.1 of TS 36.213

## V2X\_CommRx\_ConfigInfo\_Type

TTCN-3 Record	TTCN-3 Record Type			
Name	V2X_CommRx_ConfigInfo_Type			
Comment	SS-UE is configured with a la layer2ld in STCH_RLC_Type SS-UE shall send to TTCN or	yer 2 i is om nly the	2 ID/one SLRB needs to be handled. dentity, corresponding to the service destination layer 2 identity; itted. PDCP data packets received with the correct destination layer 2 ource layer 2 identity, randomly and uniquely self-selected by UE,	
ResourcePool	V2X CommResourcePool Type	opt	Configure subframes reserved for PSSCH and PSCCH Present for first configuration omit means no change	
SL_SCH_Confi g	SL_SCH_Config_Type	opt	SL-SCH/MAC configuration Present for first configuration omit means no change	
STCH_ConfigLi st	STCH_ConfigList_Type	opt		

### V2X\_CommSyncConfig\_Type

TTCN-3 Record Type			
Name	V2X_CommSyncConfig_Type		
Comment	To configure SS-UE for synRe	ef tran	smission/reception and synchronisation
V2X_CommTx SyncRef	V2X CommTxSyncRefConf iq Type	opt	
V2X_CommRx SyncRef	V2X_CommRxSyncRefCon fig_Type	opt	
V2X_Synchroni sationSource	SL SyncRef Type	opt	Applied when OoC - Omitted when In coverage or UTC synchronised ueSyncRef UE under test is SyncRef UE SS_UE shall synchronise from received SLSS/MIB-SL-V2X configured in V2X_CommRxSyncRef UE shall be transmitting SL-SS when SS_UE is switched on sS_UE_SyncRef SS_UE is SyncRef UE SS_UE shall initiate DFN/DirectSubrame and transmit SLSS/MIB-SL-V2X acc to CommTxSyncRef

#### V2X\_CommTxSyncRefConfig\_Type

TTCN-3 Union Type			
Name	V2X_CommTxSyncRefConfig_1	Гуре	
Comment	To configure/reconfigure SS-UE t measurement)	o start or stop transmitting SLSS/MIB-SL-V2X (irrespective of any	
AddOrReconfig ure	V2X CommTxSyncRef Type	Add/re-configure SLSS or SBCCH	
Release	Null Type	Stop SLSS and SBCCH transmission	

## $V2X\_CommRxSyncRefConfig\_Type$

TTCN-3 Union Type			
Name	V2X_CommRxSyncRefConfig_Ty	pe	
Comment	To configure/reconfigure SS-UE to smeasurement)	start or stop receiving SLSS/MIB-SL-V2X (irrespective of any	
AddOrReconfig ure	V2X CommRxSyncRef Type	Add/re-configure reception of SLSS or SBCCH	
Release	Null_Type	Release/stop reception of SLSS and SBCCH transmission	

#### V2X\_CommRxSyncRef\_Type

TTCN-3 Record	TTCN-3 Record Type			
Name	V2X_CommRxSyncRef_Typ	V2X_CommRxSyncRef_Type		
Comment				
Slssid	SLSSID Type	opt	Omit means any value is expected	
SyncOffsetIndic	SL_OffsetIndicatorSync_r1			
ator1_r14	4			
SyncOffsetIndic	SL_OffsetIndicatorSync_r1	opt		
ator2_r14	4			

## V2X\_CommTxSyncRef\_Type

TTCN-3 Record	TTCN-3 Record Type		
Name	V2X_CommTxSyncRef_Type		
Comment	SBCCH - RLC TM - MAC TM		
	SS will perform padding, if red 8.5.	quired	due to the granularity of the TF signalling, as defined in 36.331 cl
V2X_TxSyncC	V2X CommTxSyncRefPara	opt	
onfig	m Type		
Psss	PrimarySideLinkSyncSignal Type	opt	
Ssss	SecondarySideLinkSyncSig nal Type	opt	
Psbch	PsbchConfig_Type	opt	The transmit power of PSBCH is same as the transmit power of primary sidelink synchronisation signal

#### V2X\_CommTxSyncRefParam\_Type

TTCN-3 Record	TTCN-3 Record Type		
Name	V2X_CommTxSyncRefParam_Type		
Comment			
Slssid	SLSSID_Type		
SyncOffsetIndic	SL_OffsetIndicatorSync_r1		
ator_r14	4		
MIB_SL_V2X	MasterInformationBlock_SL _V2X_r14	DFN and Direct subframe set to a dummy value - to be set by SS-UE	

## CongestionConfig\_Type

TTCN-3 Union Type		
Name	CongestionConfig_Type	
Comment	Configure SS-UE to start or stop generating congestion in all RBs of specific subchannels on specific subframes.  NOTE: SS-UE already configured in Tx (Timing reference, power, frequency and subchannels are already configured). The configured SCI grant for transmission does not apply.	
Activate	SubchannelOffsetConfig_Type	For one SS-UE configuration: SS_UE_Id: identifier of the SS-UE to be configured RoutingInfo: None TimingInfo: activation time from when the SS starts transmission of random data. ControlInfo: CnfFlag:=true; FollowOnFlag:=false (in general)
Deactivate	Null_Type	For one SS-UE configuration: SS_UE_Id: identifier of the SS-UE to be configured RoutingInfo: None TimingInfo: activation time from when the SS stops transmitting random data. ControlInfo: CnfFlag:=true; FollowOnFlag:=false (in general)

## SubchannelList\_Type

TTCN-3 Record of Type		
Name	SubchannelList_Type	
Comment		
record of integer		

#### SubchannelOffset\_Type

TTCN-3 Record	TTCN-3 Record Type			
Name	SubchannelOffset_Type			
Comment				
Subchannels	SubchannelList Type	List of subchannels on which the bitmap applies		
OffsetBitmap	B10 Type	Bitmap indicating the subframes on which congestion is transmitted.  Value 0 in the bitmap indicates that the corresponding subframe is invalid for congestion transmission.  Value 1 in the bitmap indicates that the corresponding subframe is valid for congestion transmission.		

#### ${\bf Subchannel Offset Per Frame List\_Type}$

TTCN-3 Record of Type		
Name	SubchannelOffsetPerFrameList_Type	
Comment		
record of SubchannelOffset_Type		

#### CongestionRepetition\_Type

TTCN-3 Union T	TTCN-3 Union Type		
Name	CongestionRepetition_Type		
Comment			
Continuous	Null_Type	Send random data until Deactivation command is received	
NumberOfFram	integer	Number of consecutive frames the congestion is repeated	
es			

## SubchannelOffsetConfig\_Type

TTCN-3 Record Type		
Name	SubchannelOffsetConfig_Type	
Comment	,	PSSCH, QPSK modulated uncorrelated pseudo random data in all and in subframes indicated as '1' in the OffsetBitmap or continuously
CongestionRep etition	CongestionRepetition Type	
SubchannelOff setPerFrameLi st	SubchannelOffsetPerFrame List Type	Congestion configuration for one frame

## D.14.2.3 SL\_SystemConfirmAsp

#### SL\_CnfAspCommonPart\_Type

TTCN-3 Record Type		
Name	SL_CnfAspCommonPart_Type	
Comment		
SS_UE_Id	SS UE Id Type	
RoutingInfo	SL RoutingInfo Type	
TimingInfo	SL TimingInfo Type	
Result	ConfirmationResult Type	

#### SL\_SystemConfirm\_Type

TTCN-3 Union Type		
Name	SL_SystemConfirm_Type	
Comment	Confirmations for SL system configuration;	
	in general to be sent after the config	guration has been done
SS_UE_Config	Null_Type	Confirmation for SS-UE configuration
EnquireTiming	Null_Type	Confirmation for EnquireTiming
L1MacIndCtrl	Null_Type	Confirmation for L1MacIndCtrl
SL_Security	Null Type	(no further parameters from SS)

## D.14.2.4 SL\_SystemIndicationAsp

#### SL\_IndAspCommonPart\_Type

TTCN-3 Record Type			
Name	SL_IndAspCommonPart_Ty	SL_IndAspCommonPart_Type	
Comment			
SS_UE_ld	SS_UE_Id_Type	Simulated SS-UE ID	
RoutingInfo	SL_RoutingInfo_Type	Channel ID or RB Id for STCH	
TimingInfo	SL_TimingInfo_Type	In coverage or Out of coverage timing	
Status	IndicationStatus Type		

#### SL\_SystemIndication\_Type

TTCN-3 Union T	TTCN-3 Union Type		
Name	SL_SystemIndication_Type		
Comment			
Error	charstring	Indicates an error situation in SS-UE; is not explicitly handled in TTCN but causes an INCONC due to default behaviour; an additional error code can be signalled in the common part of the ASP; SS shall raise an error in case of - Invalid TimingInfo - Data scheduled does not fit into an available resource in a resource pool (NOTE: additional cases may occur)	
DiscSync	DiscSLSS Ind Type	Indication for Discovery SLSS sent by UE	
CommSLSS_M IBSL	CommSLSS_MIBSL_Ind_Type	Indication for Communication SLSSID and MIB-SL sent by UE	
V2X_CommSL SS_MIBSL	V2X_CommSLSS_MIBSL_Ind_Ty pe	Indication for V2X Communication SLSSID and MIB-SL-V2X sent by UE	

## DiscSLSS\_Ind\_Type

TTCN-3 Enumerated 1	Гуре
Name	DiscSLSS_Ind_Type
Comment	When transmitted SLSS is associated with a PC5_DISCOVERY message according to RxDiscSyncRef. Start is triggered in SS_UE when - the first SLSS associated with a PC5_Discovery message is received by SS-UE since enabling of SLSS reporting - the previous SLSS indication was 'stop' or 'spurious' and an SLSS associated with a PC5_Discovery message is received by SS-UE  Stop is triggered in SS_UE when - the first PC5_DISCOVERY message is received without SLSS - the previous SLSS indication was 'start' or 'spurious' and PC5_DISCOVERY message is received without SLSS  Spurious is triggered in SS_UE when - the first SLSS is received without PC5_DISCOVERY message since enabling of SLSS reporting - the previous SLSS indication was 'start' or 'stop' and SLSS is received without associated PC5_DISCOVERY message
DiscSLSS_Start	
DiscSLSS_Stop	
DiscSLSS_Spurious	

## CommSLSS\_MIBSL\_Ind\_Type

TTCN-3 Union T	TTCN-3 Union Type		
Name	CommSLSS_MIBSL_Ind_Type		
Comment	Start is triggered in SS_UE when - the first SLSS associated with a MIB-SL is received in the same subframe by SS-UE since enabling of reporting - the previous indication was 'stop' or 'spurious' and an SLSS associated with a MIB-SL is received by SS-UE		
	Stop is triggered in SS_UE when - no SLSS/MIB-SL is transmitted in the period - the previous indication was 'start' or 'spurious' and no SLSS/MIB-SL is transmitted in the period		
	Spurious is triggered in SS_UE when - the first SLSS is received without MIB-SL or MIB-SL is received without SLSS since enabling of SLSS reporting - the previous indication was 'start' or 'stop' and SLSS is received without MIB-SL or MIB-SL is received without SLSS		
CommSLSS_St	CommSyncParamInd Type		
art			
CommSLSS_St op	Null Type		
CommSLSS_S purious	Null Type		

## CommSyncParamInd\_Type

TTCN-3 Record Type		
Name	CommSyncParamInd_Type	
Comment		
Slssid	SLSSID_Type	
MIB_SL	MasterInformationBlock SL	

## V2X\_CommSLSS\_MIBSL\_Ind\_Type

TTCN-3 Union T	TTCN-3 Union Type		
Name	V2X_CommSLSS_MIBSL_Ind_Type		
Comment	Start is triggered in SS_UE when - the first SLSS associated with a MIB-SL-V2X is received in the same subframe by SS-UE since enabling of reporting - the previous indication was 'stop' or 'spurious' and an SLSS associated with a MIB-SL-V2X is received by SS-UE		
	Stop is triggered in SS_UE when - no SLSS/MIB-SL-V2X is transmitted in the period - the previous indication was 'start' or 'spurious' and no SLSS/MIB-SL-V2X is transmitted in the period Spurious is triggered in SS_UE when		
	- the first SLSS is received without MIB-SL-V2X or MIB-SL-V2X is received without SLSS since enabling of SLSS reporting - the previous indication was 'start' or 'stop' and SLSS is received without MIB-SL or MIB-SL-V2X is received without SLSS		
V2X_CommSL SS_Start	V2X_CommSyncParamInd_Type		
CommSLSS_St op	Null Type		
CommSLSS_S purious	Null_Type		

## V2X\_CommSyncParamInd\_Type

TTCN-3 Record	TTCN-3 Record Type		
Name	V2X_CommSyncParamInd_Type		
Comment			
Slssid	SLSSID Type		
MIB_SL_V2X	MasterInformationBlock_SL		
	_V2X_r14		

## D.14.2.5 SL\_System\_Interface

#### SL\_SYSTEM\_CTRL\_REQ

TTCN-3 Record Type		
Name	SL_SYSTEM_CTRL_REQ	
Comment	ASP to request/control SideLink system configuration	
Common	SL ReqAspCommonPart T ype	TimingInfo depends on respective primitive:
Request	SL_SystemRequest_Type	- SS_UE_Config    TimingInfo: depends on the request - EnquireTiming    TimingInfo: 'now' - L1MacIndCtrl    TimingInfo: 'now' - SL_Security    RoutingInfo: SLRB    TimingInfo: 'now'

#### SL\_SYSTEM\_CTRL\_CNF

TTCN-3 Reco	TTCN-3 Record Type		
Name	SL_SYSTEM_CTRL_CNF		
Comment	ASP to confirm a SideLink sys	tem configuration request	
Common	SL CnfAspCommonPart T ype	TimingInfo is ignored by TTCN (apart from EnquireTiming): SS may set TimingInfo to "None" -EnquireTiming TimingInfo InCoverage: SFN/Subframe	
Confirm	SL SystemConfirm Type		

#### SL\_SYSTEM\_IND

TTCN-3 Record Type			
Name	SL_SYSTEM_IND		
Comment	ASP to report errors or system	indications	
Common	SL IndAspCommonPart Ty		
Indication	SL_SystemIndication_Type	- Error TimingInfo: related to the error (if available) - DiscSync TimingInfo: SFN/Subframe related to the SLSS - CommSLSS TimingInfo: SFN/Subframe or DFN/DirectSubframe related to the SLSS - CommMIB_SL TimingInfo: SFN/Subframe or DFN/DirectSubframe related to the MIB-SL	

#### SL\_SYSTEM\_PORT

TTCN-3 Port Type		
Name	SL_SYSTEM_PORT	
Comment	SideLink UE PTC: Port for system configuration	
out	SL SYSTEM CTRL REQ	
in	SL SYSTEM CTRL CNF	

#### SL\_SYSIND\_PORT

TTCN-3 Port Type	
Name	SL_SYSIND_PORT
Comment	SideLink UE PTC: Port for system indications
in	SL SYSTEM IND

## D.15 CommonDefs

#### **CommonDefs: Constant Definitions**

TTCN-3 Basic Types			
tsc_UInt16Max	integer	65535	
tsc_UInt32Max	integer	4294967295	

## **CommonDefs: Basic Type Definitions**

TTCN-3 Basic Types		
B1_Type	bitstring length(1)	
B2_Type	bitstring length(2)	
B3_Type	bitstring length(3)	
B4_Type	bitstring length(4)	
B5_Type	bitstring length(5)	
B6_Type	bitstring length(6)	
B7_Type	bitstring length(7)	
B7_15_Type	bitstring length(715)	NOTE: length restriction can only be a range
295		but not two destinct lengths
B8_Type	bitstring length(8)	- J
B10_Type	bitstring length(10)	
B11_Type	bitstring length(11)	
B12_Type	bitstring length(12)	
B15_Type	bitstring length(15)	
B16_Type	bitstring length(16)	
B18_Type	bitstring length(18)	
B24_Type	bitstring length(24)	
B32_Type	bitstring length(32)	
B64_Type	bitstring length(64)	
B128_Type	bitstring length(128)	
B256_Type	bitstring length(256)	
B128_Key_Type	B128_Type	128 bit security key
O1_Type	octetstring length(1)	
O3_Type	octetstring length(3)	
O4_Type	octetstring length(4)	
O6_Type	octetstring length(6)	
O8_Type	octetstring length(8)	
O13_Type	octetstring length(13)	
Null_Type	boolean (true)	dummy type for 'typeless' fields in unions
Dummy_Type	boolean (true)	dummy type for temporary purposes only
UInt16_Type	integer (0 tsc UInt16Max)	
UInt32_Type	integer (0 tsc UInt32Max)	
IP_DrbId_Type	integer	DRB identity type common for all RATs: - for EUTRA it corresponds to the ASN.1 type
		DRB-Identity - for UTRAN it corresponds to the ASN.1 type
		RB-Identity and values are as defined in TS
		34.123-3 Table 8.2.4.1
		- for GERAN the NSAPI value (type record
		NSAPI) may be used
		NOTE: this is introduced to simplify the
		dependencies (i.e. to keep IP_ASP_TypeDefs
		independent from any RAT specific type
		definitions)
PdcpCountValue_Type	B32_Type	

## $Indication And Control Mode\_Type$

TTCN-3 Enumerated Type					
Name	ndicationAndControlMode_Type				
Comment					
enable					
disable					

## NR\_CellId\_Type

TTCN-3 Enumerated Type					
Name	NR_CellId_Type				
Comment					
nr_Cell_NonSpecific					
nr_Cell1					
nr_Cell2					
nr_Cell3					
nr_Cell4					
nr_Cell6					
nr_Cell10					
nr_Cell11					
nr_Cell12					
nr_Cell13					
nr_Cell14					
nr_Cell23					
nr_Cell28					
nr_Cell29					
nr_Cell30					
nr_Cell31					

## EUTRA\_CellId\_Type

TTCN-3 Enumerated 1	туре
Name	EUTRA_Cellid_Type
Comment	
eutra_Cell_NonSpecif	
ic	
eutra_Cell1	
eutra_Cell2	
eutra_Cell3	
eutra_Cell4	
eutra_Cell6	
eutra_Cell10	
eutra_Cell11	
eutra_Cell12	
eutra_Cell13	
eutra_Cell14	
eutra_Cell23	
eutra_Cell28	
eutra_Cell29	
eutra_Cell30	
eutra_Cell31	
eutra_CellA	
eutra_CellB	
eutra_CellC	
eutra_CellD	
eutra_CellE	
eutra_CellG	
eutra_CellH	
eutra_CellI	
eutra_CellJ	
eutra_CellK	
eutra_CellL	
eutra_CellM	

#### EUTRA\_CellIdList\_Type

TTCN-3 Record of Type		
Name	EUTRA_CellIdList_Type	
Comment		
record length (09) of EUTRA CellId Type		

#### WLAN\_CellId\_Type

TTCN-3 Enumerated T	TTCN-3 Enumerated Type				
Name	WLAN_Cellid_Type				
Comment					
wlan_Cell_NonSpecifi					
С					
wlan_Cell27	WLAN AP in EUTRA environment				
wlan_Cell27b	WLAN AP in EUTRA environment				
wlan_Cell39	WLAN AP in UTRA environment				

## IP\_EUTRA\_DrbInfo\_Type

TTCN-3 Record Type				
Name	IP_EUTRA_DrbInfo_Type			
Comment				
CellId	EUTRA CellId Type		data is routed to a specific cell regardless of whether the same DRB is configured in any other cell	
Drbld	IP Drbld Type	opt	mandatory at the system interface	

#### IP\_UTRAN\_GERAN\_DrbInfo\_Type

TTCN-3 Record Type				
Name	IP_UTRAN_GERAN_DrbInfo_Type			
Comment				
CellId	integer			
Drbld	IP Drbld Type	opt	mandatory at the system interface	

## IP\_WLAN\_DrbInfo\_Type

TTCN-3 Record Type			
Name	IP_WLAN_DrbInfo_Type		
Comment			
CellId	integer		

#### IP\_ePDG\_IPsecTunnelInfo\_Type

TTCN-3 Record Type				
Name	IP_ePDG_IPsecTunnelInfo_Type			
Comment				
Pdnld	PDN_Index_Type	'index name' of PDN associated to the IPsec tunnel, e.g. for SS to distinguish routing of IP packets in case of more than one IPsec tunnel NOTE: In general only 'ePDG_XXX' values shall be used		

#### QosFlow\_Identification\_Type

TTCN-3 Record Type				
Name	QosFlow_Identification_Type			
Comment				
PDU_SessionI	integer		TS 24.007 clause 11.2.3.1b	
d				
QFI	integer		TS 24.501 Table 11.2.3.1c.1	

#### IP\_NR\_QosFlowInfo\_Type

TTCN-3 Record Type			
Name	IP_NR_QosFlowInfo_Type		
Comment			
CellId	NR CellId Type		data is routed to a specific cell regardless of whether the same DRB is configured in any other cell
QosFlow	QosFlow_Identification_Typ e	opt	mandatory at the system interface

#### IP\_EUTRA\_QosFlowInfo\_Type

TTCN-3 Record Type			
Name	IP_EUTRA_QosFlowInfo_Type		
Comment			
CellId	EUTRA CellId Type		data is routed to a specific cell regardless of whether the same
			DRB is configured in any other cell
QosFlow	QosFlow_Identification_Typ	opt	mandatory at the system interface
	<u>e</u>		

## IP\_NR\_DrbInfo\_Type

TTCN-3 Record Type			
Name	IP_NR_DrbInfo_Type		
Comment			
CellId	NR CellId Type		
Drbld	IP Drbld Type	opt	mandatory at the system interface

## IP\_DrbInfo\_Type

TTCN-3 Union T	TTCN-3 Union Type		
Name	IP_DrbInfo_Type		
Comment			
Eutra	IP_EUTRA_DrbInfo_Type		
Eutra5GC	IP EUTRA QosFlowInfo Type	used when SDAP is configured in non-transparent mode at the SS	
Utran	IP UTRAN GERAN DrbInfo Type		
Geran	IP UTRAN GERAN DrbInfo Type		
Nr5GC	IP NR QosFlowInfo Type	used when SDAP is configured in non-transparent mode at the SS	
NrEPC	IP_NR_DrbInfo_Type	used when NR is connected to EPC (S1-U interface) or when SDAP is configured in transparent mode at the SS	
Wlan	IP WLAN DrbInfo Type		
IPsecTunnel	IP ePDG IPsecTunnelInfo Type		
MCX_IP	Null Type	!!!! TO BE REMOVED !!!!	

#### PDN\_Index\_Type

TTCN-3 Enumerated	Гуре
Name	PDN_Index_Type
Comment	'index name' associated to a PDN: The major purpose is to associate a PDN specific set of IP addresses to the given PDN (e.g. UE addresses, P-CSCF address etc.); in general there are one or two PDNs configured at the same time and - from TTCN point of view - the IMS PDN is considered to be the first one; a second PDN may be configured in case of emergency call or e.g. for XCAP signalling; the 'internet PDN' (according to TS 36.508 clause 4.5.2) is considered as (optional) second PDN during initial registration and gets released after initial registration; in case of WLAN a separate group of index names is used to distinguish the different configuration of the emulated IP network
PDN_1	"default" PDN being kept connected to during a test case (in case of LTE in general the IMS PDN)
PDN_2	second PDN: during initial registration (TS 36.508 clause 4.5.2) for LTE and "multiple PDN' this is the internet PDN; after initial registration it is used if needed according to the test purpose (e.g. emergency call)
PDN_2a	used for the special case when the UE IP address of the second PDN changes in a test case
PDN_Internet	mainly used as alias for PDN2 during initial registration
ePDG_IMS1	WLAN: PDN for 'normal' IMS
ePDG_IMS2	WLAN: PDN for emergency IMS (in general)
ePDG_XCAP	WLAN: PDN for XCAP in case of XCAP server being part of 3GPP-network NOTE: In contrast to LTE for WLAN there is a different IP architecture to be consider by TTCN for XCAP and IMS emergency
ePDG_Internet	place-holder for WLAN-offload scenarios
nrPDN_Internet	mainly used as alias during initial registration in ENDC
PDN_3	used in ENDC and 5GC for the third PDN

# D.16 CommonAspDefs

## D.16.1 Cell\_Configuration\_Common

#### CellTimingInfo\_Type

TTCN-3 Record Type				
Name	CellTimingInfo_Type			
Comment	Cell Timing			
TcOffset	integer (063)	opt	For NR according to TS 38.211 clause 4.1 Ts/Tc = 64 with Tc = 1/(480000 * 4096) and Ts = 1/(15000 * 2048) as for EUTRA; => for NR to specify granularity per Tc; for EUTRA to be set to 0 (and/or to be ignored by the SS)	
Tcell	integer (0307199)		frame duration Tf = 307200 * Ts = 10ms; System Time Unit Ts = 1/(15000 * 2048)	
SfnOffset	integer (01023)			
HsfnOffset	integer (01023)			

## D.16.2 MAC\_Layer

#### **ULGrant\_Period\_Type**

TTCN-3 Union Type			
Name	ULGrant_Period_Type		
Comment			
OnlyOnce	Null_Type	grant is sent out only once; no period	
Duration	integer (1infinity)	duration of the grant period in number of sub-frames (1ms) for EUTRA and number of slots for NR	

## TransmissionRepetition\_Type

TTCN-3 Union T	TTCN-3 Union Type		
Name	TransmissionRepetition_Type		
Comment			
Continuous	Null Type		
NumOfCycles	integer (1infinity)		

## PeriodicGrant\_Type

TTCN-3 Record	TTCN-3 Record Type			
Name	PeriodicGrant_Type			
Comment				
Period	ULGrant Period Type		time period after which UL Grant need to be automatically	
			transmitted or 'OnlyOnce'	
NoOfRepetition	TransmissionRepetition_Ty		number of UL Grant repetitions to be automatically transmitted or	
s	<u>pe</u>		continuous repetition	

## UL\_GrantConfig\_Type

TTCN-3 Union T	TTCN-3 Union Type		
Name	UL_GrantConfig_Type		
Comment			
OnSR_Recepti on	Null Type	SS transmits UL Grant as configured by DciInfoUL_Type at every reception of SR; to be used in non L2 Test	
Periodic	PeriodicGrant_Type	SS transmits UL Grant as configured by DciInfoUL_Type periodically; to be used in L2 tests; MAC tests testing Grants might set the period as infinite and num grant as 1	
PeriodicOnSR_ Reception	PeriodicGrant Type	SS transmits UL Grant as configured by DciInfoUL_Type periodically; the periodic grant transmission is started/restarted on reception of a SR from UE to be used in non L2 Test to enable large UL data transmission for lower category UEs (Cat<=1)	
None	Null Type	disable any grant transmission	

## RAR\_RapIdCtrl\_Type

TTCN-3 Union	Туре	
Name	RAR_RapIdCtrl_Type	
Comment		
Automatic	Null_Type	SS shall automatically use same RAPID as received from the UE
Unmatched	Null Type	SS shall use RAPID being different from preamble sent by the UE; SS shall calculate this RAPID acc. to RAPID := (RAPID + 363) mod 64 if single RAR is transmitted in a MAC PDU then only 3 is added if multiple RAR's are transmitted in MAC PDU, then for first unmatched RAR 3 is added, second unmatched 4 is added, third unmatched 5 is added and so on

## D.16.3 System\_Indications

#### HARQ\_Type

TTCN-3 Enumerated Type		
Name	HARQ_Type	
Comment	ack represents HARQ ACK; nack represents HARQ NACK	
ack		
nack		

## D.16.4 ASP\_CommonPart

Definition of ASP common parts for REQ-, CNF- and IND-ASPs

## D.16.4.1 ASP\_CommonPart\_Definitions

### D.16.4.1.1 Routing\_Info

#### **CommonAspDefs: Constant Definitions**

TTCN-3 Basic Types				
tsc_SRB0	integer	0		
tsc_SRB1	integer	1		
tsc_SRB2	integer	2		
tsc_SRB3	integer	3		
tsc_SRB4	integer	4		

#### Routing\_Info: Basic Type Definitions

TTCN-3 Basic Types		
SRB_Identity_Type	integer (tsc SRB0, tsc SRB1,	
	tsc_SRB2, tsc_SRB3, tsc_SRB4)	

#### RIcBearerRouting\_Type

TTCN-3 Union	TTCN-3 Union Type		
Name	RIcBearerRouting_Type		
Comment	data routing e.g. in case of split bea applicable for multi-RAT Dual Conn	rer (split DRB or split SRB); ectivity (MR-DC) as well as single-RAT Dual Connectivity	
EUTRA	EUTRA_CellId_Type		
NR	NR CellId Type		
None	Null Type	normal case: PDCP and RLC are configured at the same cell	

#### D.16.4.1.2 Timing\_Info

#### Timing\_Info: Basic Type Definitions

TTCN-3 Basic Types		
SystemFrameNumber_Ty	integer (01023)	
pe		
SubFrameNumber_Type	integer (09)	
HyperSystemFrameNumb	SystemFrameNumberInfo_Type	
erInfo_Type		

## SubFrameInfo\_Type

TTCN-3 Union Type		
Name	SubFrameInfo_Type	
Comment		
Number	SubFrameNumber Type	
Any	Null Type	no specific sub-frame (valid for REQ ASPs only)

## ${\bf SystemFrameNumberInfo\_Type}$

TTCN-3 Union Type		
Name	SystemFrameNumberInfo_Type	
Comment		
Number	SystemFrameNumber Type	
Any	Null_Type	no specific frame number (valid for REQ ASPs only)

## SlotOffset\_Type

TTCN-3 Union Type		
Name	SlotOffset_Type	
Comment	slots per subframe according to TS	38.211 Table 4.3.2-1
Numerology0	Null Type	mu=0; only one slot per subframe
Numerology1	integer (01)	mu=1; 2 slots per subframe
Numerology2	integer (03)	mu=2; 4 slots per subframe
Numerology3	integer (07)	mu=3; 8 slots per subframe
Numerology4	integer (015)	mu=4; 16 slots per subframe

## ${\bf SlotTimingInfo\_Type}$

TTCN-3 Union	TTCN-3 Union Type		
Name	SlotTimingInfo_Type		
Comment	subframe IND ASPs: TTCN shall ign NR: REQ ASPs: Any:=true only in which case the S	et the SlotTimingInfo to "FirstSlot" for EUTRA, NBIOT addressing the whole nore the SlotTimingInfo sent by the SS for EUTRA, NBIOT by if the slot number is not relevant, S may choose the next available slot of the given subframe if there is no slot information available for the particular kind of indication	
SlotOffset	SlotOffset Type	to address a particular slot in a subframe	
FirstSlot	Null Type	to address the first slot independent from the numerology (REQ ASPs only) or for REQ ASPs in EUTRA and NBIOT	
Any	Null Type	for IND ASPs in EUTRA and NBIOT or if slot number is not relevant or not available	

## SubFrameTiming\_Type

TTCN-3 Record Type		
Name	SubFrameTiming_Type	
Comment		
SFN	SystemFrameNumberInfo_ Type	
Subframe	SubFrameInfo Type	
HSFN	HyperSystemFrameNumber Info_Type	
Slot	SlotTimingInfo_Type	

#### TimingInfo\_Type

TTCN-3 Union	TTCN-3 Union Type		
Name	TimingInfo_Type		
Comment			
SubFrame	SubFrameTiming Type		
Now	Null Type	to be used in REQ ASPs when there is no 'activation time'	
None	Null Type	only to be used in SYSTEM_CTRL_CNF or NR_SYSTEM_CTRL_CNF but not for EnquireTiming	

## D.16.4.2 REQ\_ASP\_CommonPart

#### ReqAspControlInfo\_Type

TTCN-3 Record	TTCN-3 Record Type		
Name	ReqAspControlInfo_Type		
Comment			
CnfFlag	boolean	true => SS shall send CNF: when the REQ is with no timing information (no activation time), SS shall send the confirmation when the configuration is done, i.e. when the test case may continue. Example: when there is a configuration followed by a send event it shall not be necessary to have a wait timer in between but the CNF triggers the send event. If there are other triggers e.g. like the UE sending a message, CnfFlag shall be set to false by the test case to avoid racing conditions with the CNF and the signalling message. When there is an activation time SS shall send the CNF after the configuration has been scheduled; that means SS shall not wait until the activation time has been expired. When FollowOnFlag is true, CnfFlag shall be set to false.	
FollowOnFlag	boolean	false => no further (related) information true: further related information will be sent to SS (semantics depending on respective ASP)	

## D.16.4.3 CNF\_ASP\_CommonPart

#### ConfirmationResult\_Type

TTCN-3 Union Type		
Name	ConfirmationResult_Type	
Comment		
Success	Null_Type	
Error	integer	may contain SS specific error code; this will not be evaluated by TTCN

## D.16.4.4 IND\_ASP\_CommonPart

#### IntegrityErrorIndication\_Type

TTCN-3 Record Type			
Name	IntegrityErrorIndication	IntegrityErrorIndication_Type	
Comment			
Nas	boolean	NAS Integrity: set to true when received MAC does not match calculated MAC	
Pdcp	boolean	PDCP Integrity: set to true when received MAC does not match calculated MAC	

#### **ErrorIndication\_Type**

TTCN-3 Recor	TTCN-3 Record Type		
Name	ErrorIndication_Type		
Comment			
Integrity	IntegrityErrorIndication Typ e	Integrity error: received MAC does not match calculated MAC	
System	integer	any other error: may be SS specific error code; this will not be evaluated by TTCN; e.g. an error shall be raised when the UE requests retransmission of an RLC PDU	

#### IndicationStatus\_Type

TTCN-3 Union Type		
Name	IndicationStatus_Type	
Comment		
Ok	Null_Type	
Error	ErrorIndication_Type	

## D.17 EUTRA\_NB\_ASP\_TypeDefs

Type definitions for configuration of the system simulator;

Common design principles:

Semantics of OMIT: for all TTCN-3 type definitions used in ASPs omit means "keep as it is" =>

- on initial configuration in general all fields shall be provided
- no default values for fields are foreseen
- if necessary non-existence of information shall be explicitly configured (e.g. with a union of "no configuration" and "configuration parameters"
- fields within structures imported from the core spec are excepted from this rule

## D.17.1 Cell\_Configuration

Specific Info for Cell Configuration Primitive

## D.17.1.1 Cell\_Configuration\_Common

#### **EUTRA\_NB\_ASP\_TypeDefs: Constant Definitions**

TTCN-3 Basic Types			
tsc_CellAttenuation	Attenuation_Type	{Off:=true}	
_Off			

#### Cell\_Configuration\_Common: Basic Type Definitions

TTCN-3 Basic Types			
InitialAttenuation_Type	Attenuation Type	Attenuation restricted to 'Off'	
	(tsc_CellAttenuation_Off)		
ToRS_EPRE_Ratio_Type	integer (-350)	any-resource-element to RS ratio in dB (e.g.	
		PDSCH-to-RS ratio; see TS 36.213, clause	
		5.2)	

#### Attenuation\_Type

TTCN-3 Union Type			
Name	Attenuation_Type		
Comment	attenuation of the reference po	ower	
Value	integer (0149)	cell power reference power reduced by the given attenuation (value is in dB)	
Off	Null_Type	even though in TS 36.508 -145dBm for LTE and -150dBm for NB-IoT is given for a non suitable cell we specify an explicit "Off" value here	

#### InitialCellPower\_Type

TTCN-3 Record	TTCN-3 Record Type			
Name	InitialCellPower_Type			
Comment				
MaxReference Power	AbsoluteCellPower Type	maximum value of cell reference power (RS EPRE in dBm/15kHz as per TS 36.508, clause 4.3.4.1); a cell is initialised with this reference power; its value is the upper bound of the cell power during the test case		
Attenuation	InitialAttenuation Type	initial attenuation		

#### EUTRA\_CyclicPrefix\_Type

TTCN-3 Enumerated Type		
Name	EUTRA_CyclicPrefix_Type	
Comment	NOTE: in DL extended cyclic prefix depends on sub-carrier spacing	
normal		
extended		

## D.17.1.2 Uplink\_Physical\_Layer\_Configuration

#### SS\_TimingAdvanceConfig\_Type

TTCN-3 Union Type			
Name	SS_TimingAdvanceConfig_Type		
Comment			
InitialValue	RACH TimingAdvance Type	initial value corresponding to what is sent to the UE in RACH response (range acc. 11 bit value; 0 in normal cases)	
Relative	TimingAdvanceIndex Type	timing advance command to adjust changes of timing advance acc. to TS 36.213, clause 4.2.3; (range acc. 6 bit value: -3132)	

## D.17.1.3 Common\_MAC\_Configuration

Transport channel and MAC related procedures and configuration

#### Common\_MAC\_Configuration: Basic Type Definitions

TTCN-3 Basic Types	TTCN-3 Basic Types			
TimingAdvanceIndex_Typ e	integer (063)	acc. to TS 36.321, clause 6.1.3.5 "Timing Advance Command MAC Control Element" and TS 36.213, clause 4.2.3 "Transmission timing adjustments"		
TimingAdvance_Period_T ype	integer (400, 600, 1020, 1530, 2040, 4090, 8190)	the values correspond to 80 % of TimeAlignmentTimer (acc. to TS 36.523-3, clause 7.2) (TS 36.331, clause 6.3.2: sf500, sf750, sf1280, sf1920, sf2560, sf5120, sf10240) rounded to nearest multiple of 10		

#### UplinkTimeAlignment\_AutoSynch\_Type

TTCN-3 Record Type			
Name	UplinkTimeAlignment_AutoSynch_Type		
Comment			
TimingAdvance	TimingAdvanceIndex Type		
TA_Period	TimingAdvance Period Ty	time period after which TA MAC control elements need to be	
	<u>pe</u>	automatically transmitted	
TA_Repetition	TransmissionRepetition_Ty	number of TA MAC control element repetitions to be	
	<u>pe</u>	automatically transmitted or 'Continuous'	

#### UplinkTimeAlignment\_Synch\_Type

TTCN-3 Union	TTCN-3 Union Type		
Name	UplinkTimeAlignment_Synch_Type		
Comment			
None	Null Type	no PUCCH Synchronisation applied	
Auto	UplinkTimeAlignment AutoSynch Type	SS automatically maintains PUCCH synchronization at UE If the cell is a - Rel 10 or earlier cell - or Rel 11 or later Pcell - or the Rel-11 or later scell with no STAG-ID configured, the TAG-ID is set to '00' i.e. P-TAG in Timing advance MCE If the cell is Rel 11 scell with STAG-ID configured, the configured stag-ID is used as TAG-ID in Timing advance MCE	

## D.17.1.4 Random\_Access\_Procedure

#### **EUTRA\_NB\_ASP\_TypeDefs: Constant Definitions**

TTCN-3 Basic Types			
tsc_RandomAccess ResponseListSize	integer	10	arbitrary value (needs to be extended, if necessary); in case of RACH in idle, UE will keep on making RACH attempts until t300 expires => number of PRACH preambles maybe even greater than maximum value of PREAMBLE TRANS MAX

#### Random\_Access\_Procedure: Basic Type Definitions

TTCN-3 Basic Types		
RACH_TimingAdvance_T	integer (02047)	11 bit timing advance as used in RACH
ype		response (absolute value)

## ${\bf Contention Resolution\_ContainedDlschSdu\_Type}$

TTCN-3 Union T	уре	
Name	ContentionResolution_ContainedDlschSdu_Type	
Comment		
RIcPduCCCH	octetstring	octetstring of an RLC PDU containing e.g. the RRC Connection Setup; to be sent in the same MAC PDU as the MAC Contention Resolution Control Element (Msg4)
PdcpSduDCCH	octetstring	octetstring of a PDCP SDU containing e.g. the RRC Connection Resume; to be sent in the same MAC PDU as the MAC Contention Resolution Control Element (Msg4); the SS shall - apply integrity protection, - add a PDCP header accordingly, - add an AM RLC header, according to TS 36.523-3 clause 7A.8a and clause 7A.13 The logical channel id to be used for the MAC DL-SCH SDU shall be '00001'B corresponding to SRB1
None	Null Type	MAC PDU containing the MAC Contention Resolution Control Element does not contain an RLC PDU (i.e. RRC Connection Setup is sent in another PDU)

## ${\bf Contention Resolution\_Contained Id\_Type}$

TTCN-3 Union	TTCN-3 Union Type		
Name	ContentionResolution_ContainedId_Type		
Comment			
XorMask	ContentionResolutionId Type	When SS receives Contention Resolution ID from the UE, SS shall XOR it with the given mask and use this as Contention Resolution ID; this allows to get an unmatching Contention Resolution ID; in normal cases mask shall be set to tsc_ContentionResolutionId_Unchanged (i.e. the Contention Resolution ID remains unchanged)	
None	Null Type	MAC Contention Resolution Control Element is not contained in the MAC PDU sent out as response on Msg3	

## TCRNTI\_ContentionResolutionMacPdu\_Type

TTCN-3 Record	TTCN-3 Record Type		
Name	TCRNTI_ContentionResolutionMacPdu_Type		
Comment	NOTE:		
	Either ContainedId or Contain	edRlcF	Pdu (or both) shall not be 'none';
	(if no Contention Resolution M	lac Pd	u shall be sent,
	TCRNTI_ContentionResolutio	nCtrl_	Type.NoContResolID shall be used instead)
ContainedId	ContentionResolution Cont		Either the Contention Resolution ID as received from the UE
	ainedId Type		or a modified Contention Resolution ID (XorMask !=
	·		tsc_ContentionResolutionId_Unchanged)
			or no Contention Resolution ID at all
ContainedRlcP	ContentionResolution Cont		the MAC PDU containing the MAC Contention Resolution Control
du	ainedDlschSdu Type		Element may contain the RRC Connection Setup;
			in this case the RRC PDU shall be completely encoded been
			contained in an RLC PDU

## ${\tt TCRNTI\_ContentionResolutionCtrl\_Type}$

TTCN-3 Union T	уре	
Name	TCRNTI_ContentionResolutionCt	rl_Type
Comment	when the UE responds on a Random Access Response with a RRC Connection Request on CCCH and not with a C-RNTI SS shall assume initial Random Access Procedure (TS 36.300, clause 10.1.5.1), i.e. sends a ContentionResolutionId back to the UE	
MacPdu	TCRNTI ContentionResolutionMa cPdu_Type	MAC PDU containing the Contention Resolution ID and optionally an RRC PDU (RRC Connection Setup)
MacPdu_CRC_	TCRNTI_ContentionResolutionMa	same as MacPdu (see above),
Error	cPdu_Type	but SS shall generate CRC error by toggling CRC bits;
		no retransmissions shall be made as UE shall not send a NACK
NoContResolID	Null_Type	SS shall not include contention resolution ID (i.e. no MAC PDU
		shall be sent);
		used for contention resolution fail case

#### TempC\_RNTI\_Type

TTCN-3 Union T	ype	
Name	TempC_RNTI_Type	
Comment		
SameAsC_RN TI	Null Type	in the RA response SS shall use the same C-RNTI as configured in ActiveCellConfig_Type; this is useful for initial random access
Explicit	C_RNTI	in the RA response SS shall use different value as configured in ActiveCellConfig_Type; this can be used when the UE already is in RRC_CONNECTED to have a temporary C-RNTI different from the one used by the UE; NOTE: when the UE is not in RRC_CONNECTED there shall be no explicit temp. C-RNTI since then the UE would assume this value as C-RNTI

## $Random Access Back of fIndicator\_Type$

TTCN-3 Union T	TTCN-3 Union Type		
Name	RandomAccessBackoffIndicator_Type		
Comment			
None	Null Type	normal case, no back off indicator included	
Index	integer (015)	Backoff Parameter values acc. TS 36.321, clause 7.2;	
		values 012 are defined, 1315 may be used in error case	

## D.18 EUTRA\_NB\_CommonDefs

## D.18.1 Common\_Types

#### Common\_Types: Basic Type Definitions

TTCN-3 Basic Types		
LogicalChannelld_Type	integer (010)	acc. TS 36.331, clause 6.3.2 and clause 6.7.3.2 for DRBs DTCH- LogicalChannelIdentity is INTEGER (310); additionally we have 02 for the SRBs
HarqProcessId_Type	integer (014)	The values 07 represent the ID of HARQ process ID; value range 014 is for TDD
ContentionResolutionId_ Type	bitstring length(48)	used in EUTRA_ASP_DrbDefs and EUTRA_ASP_Typedefs
AbsoluteCellPower_Type	integer (-1500)	absolute cell power (dBm)

## D.18.2 RRC\_Nested\_Types

#### RRC\_Nested\_Types: Basic Type Definitions

TTCN-3 Basic Types		
IntegrityProtAlgorithm_Ty	SecurityAlgorithmConfig.integrityProtAlg	
pe	orithm	
DI_Bandwidth_Type	CarrierBandwidthEUTRA.dl_Bandwidth	
UI_Bandwidth_Type	CarrierBandwidthEUTRA.ul_Bandwidth	

## D.18.3 L2Data\_CommonDefs

 $Common \ definitions \ of \ L2 \ control \ elements \ used \ in \ L2 \ messages \ (EUTRA\_NB\_ASP\_L2DataDefs) \ as \ well \ as \ for \ SS \ configuration \ (EUTRA\_ASP\_TypeDefs)$ 

#### L2Data\_CommonDefs: Basic Type Definitions

TTCN-3 Basic Types			
MAC_CTRL_ScellActDeac	ScellBitMap Type	36.321 clause 6.1.3.8	
t_Type			

#### ScellBitMap\_Type

TTCN-3 Record	l Type	
Name	ScellBitMap_Type	
Comment		
Value	B7_Type	7 MSB bits the C Fields C7 to C1. 1 => the corresponding Scell is Active 0 => Inactive
Reserved	B1 Type	LSBit Reserved. Shall be set to 0

#### PH\_Record\_Type

TTCN-3 Reco	rd Type			
Name	PH_Record_Type	PH_Record_Type		
Comment	36.321 clause 6.1.3.6a			
P_Bit	B1 Type		P bit: 1 indicates the UE applies power backoff due to power management	
V_Bit	B1_Type		V bit: Indicates if the PH value is based on a real transmission or a reference format.  For Type 1 PH, V=0 indicates real transmission on PUSCH and V=1 indicates that a PUSCH reference format is used	
Valve	B6 Type		The power headroom level. Ph Type 2 (if configured) for Pcell and Type 1 for Pcell and Scell	
Reserved	B2 Type	opt	2 reservid bits. Present if V=1	
PCMaxc	B6 Type	opt	Present if V=1	

#### PH\_RecordList\_Type

TTCN-3 Record of Ty	TTCN-3 Record of Type		
Name	PH_RecordList_Type		
Comment	If simultaneousPUCCH-PUSCH is not configured at least oneType 1 PH record for Pcell is present.  Additional one record per Scell for which respective 'C' bit is set as 1.  If simultaneousPUCCH-PUSCH is configured then one PH Type 2 record for P cell followed by PH Type 1 record for P cell is present.  Additional one record per Scell for which respective 'C' bit is set as 1		
record length(19) of	PH Record Type		

#### MAC\_CTRL\_ExtPowerHeadRoom\_Type

TTCN-3 Record Type					
Name	MAC_CTRL_ExtPowerHeadRoom_Type				
Comment					
EPH_Octet1	ScellBitMap Type				
PH_RecordList	PH RecordList Type	At least one record for Pcell is present.  Additional one record per Scell for which respective 'C' bit is set as 1			

## DC\_PH\_RecordList\_Type

TTCN-3 Record of Type		
Name	DC_PH_RecordList_Type	
Comment	If simultaneousPUCCH-PUSCH is not configured at least oneType 1 PH record for Pcell is present.  Additional one record per PScell/Scell for which respective 'C' bit is set as 1.  If simultaneousPUCCH-PUSCH is configured then one PH Type 2 record for Pcell followed one PH Type 2 record for PScell followed by PH Type 1 record for Pcell is present.  Additional one record per PSCell/Scell for which respective 'C' bit is set as 1	
record length(110) of	PH_Record_Type	

### ${\tt MAC\_CTRL\_DC\_PowerHeadRoom\_Type}$

TTCN-3 Record Type					
Name	MAC_CTRL_DC_PowerHeadRoom_Type				
Comment					
DC_PH_Octet1	ScellBitMap_Type				
DC_PH_Recor dList	DC_PH_RecordList_Type	At least one record for Pcell is present.  Additional one record per PScell/Scell for which respective 'C' bit			
		is set as 1			

## D.18.4 SC\_PTM\_Types

#### SC\_MRB\_Identity\_Type

TTCN-3 Record Type					
Name	SC_MRB_Identity_Type				
Comment					
MbmsSessionI nfo	MBMSSessionInfo_r13				

## D.19 References to TTCN-3

References to TTCN-3					
EUTRA_ASP_TypeD	EUTRA_Defs/EUTRA_ASP_TypeDefs.ttcn	Rev 29220			
efs	FUTDA Defe/FUTDA ACD DeleDefe Here	D 05447			
EUTRA_ASP_DrbDe fs	EUTRA_Defs/EUTRA_ASP_DrbDefs.ttcn	Rev 25117			
EUTRA NB ASP L	Common4G/EUTRA_NB_ASP_L2DataDefs.ttcn	Rev 29170			
2DataDefs	Common+o/LOTIX_ND_AGI _LZDatabets.ttch	1.ev 29170			
EUTRA_ASP_SrbDe	EUTRA_Defs/EUTRA_ASP_SrbDefs.ttcn	Rev 24710			
fs					
IP_ASP_TypeDefs	IP_PTC/IP_ASP_TypeDefs.ttcn	Rev 27511			
NasEmu_AspTypes _EUTRA	NasEmulation/NasEmu_AspTypes_EUTRA.ttcn	Rev 25117			
EUTRA_CommonDe fs	EUTRA_Defs/EUTRA_CommonDefs.ttcn	Rev 29271			
CDMA2000_ASP_Ty peDefs	C2K/CDMA2000_ASP_TypeDefs.ttcn	Rev 27659			
CDMA2000_Commo	C2K/CDMA2000_CommonDefs.ttcn	Rev 19076			
nDefs					
EUTRA_ASP_CDMA	EUTRA_Defs/EUTRA_ASP_CDMA2000TunnellingDefs.ttcn	Rev 20254			
2000TunnellingDefs					
EUTRA_ASP_Virtual NoiseDefs	EUTRA_Defs/EUTRA_ASP_VirtualNoiseDefs.ttcn	Rev 24458			
UTRAN_ASP_Virtua	UTRAN/UTRAN_ASP_VirtualNoiseDefs.ttcn	Rev 15724			
INoiseDefs	OTRAN/OTRAN_ASF_VII (daii) OiseDels. (ich	Nev 13/24			
WLAN_ASP_TypeD efs	WLAN/WLAN_ASP_TypeDefs.ttcn	Rev 20088			
SideLinkUE_ASP_T	EUTRA SL/SideLinkUE ASP TypeDefs.ttcn	Rev 22280			
ypeDefs	LOTINA_SD/SideLifikOL_ASI _TypeDeis.ttcii	1167 22200			
CommonDefs	Common/CommonDefs.ttcn	Rev 29315			
CommonAspDefs	Common/CommonAspDefs.ttcn	Rev 29378			
EUTRA_NB_ASP_T	Common4G/EUTRA_NB_ASP_TypeDefs.ttcn	Rev 22128			
ypeDefs					
EUTRA_NB_Commo	Common4G/EUTRA_NB_CommonDefs.ttcn	Rev 27418			
nDefs					

# Annex E (informative): Upper Tester Scenarios

Depending on whether automatic operation is used, or is replaced by the SS by manual intervention, the following scenarios may occur.

#### E.1 No confirmation

There is no confirmation required in TTCN e.g. because the UE starts signalling triggered by the UT command.

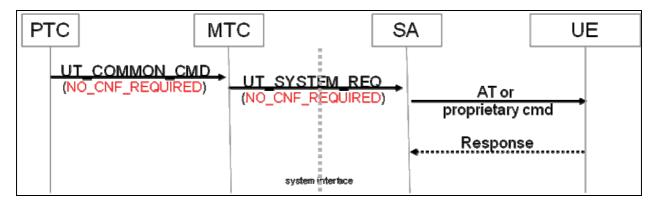


Figure E.1-1: No confirmation (automatic operation)

NOTE: The SS discards any response from the UE.

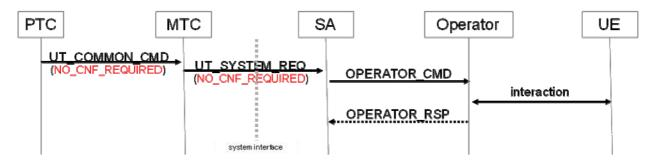


Figure E.1-2: No confirmation (manual intervention)

## E.2 Immediate confirmation

TTCN needs an immediate response as a trigger to continue e.g. with DL signalling or starting a timer. In general there is no signalling in between UT\_COMMON\_CMD and UT\_COMMON\_CNF.

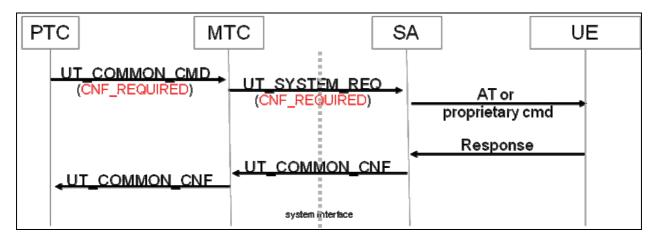


Figure E.2-1: Immediate confirmation (automatic operation, normal case)

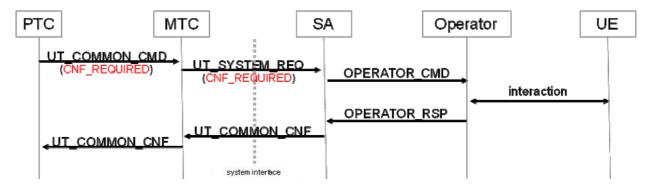


Figure E.2-2: Immediate confirmation (manual intervention, normal case)

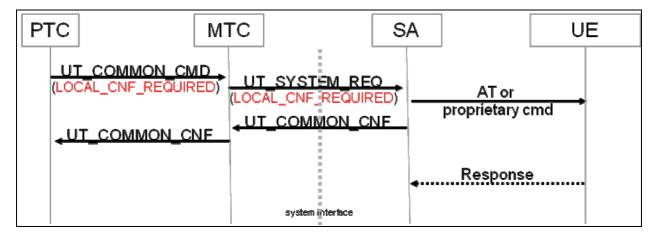


Figure E.2-3: Immediate confirmation (automatic operation, local confirmation)

NOTE: When local confirmation is required in automatic operation mode the SS discards any late response from the UE.

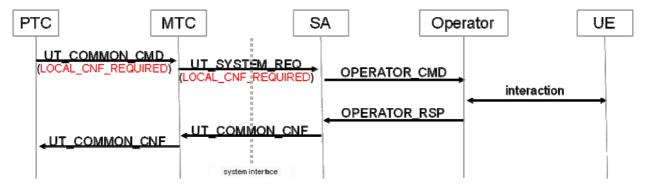


Figure E.2-4: Immediate confirmation (manual intervention, local confirmation)

# E.3 Late response

TTCN needs to get the response which is provided by the UE after some signalling related to the UT command. To achieve a common implementation for automatic operation and manual intervention, the TTCN provides a DUMMY command to trigger a 2<sup>nd</sup> interaction between the operator and the UE. Whether or not this DUMMY is used for automatic operation is up to SS implementation. Nevertheless the DUMMY is sent just before the final DL message which triggers the UE to generate the response, i.e. the SS may use the DUMMY to trigger reception of the response (NOTE: in this case it is up to SS implementation to be fast enough). When replacing the AT command with manual intervention, the SS is responsible to ensure that 2<sup>nd</sup> interaction does not happen before the final DL message has been received and processed by the UE.

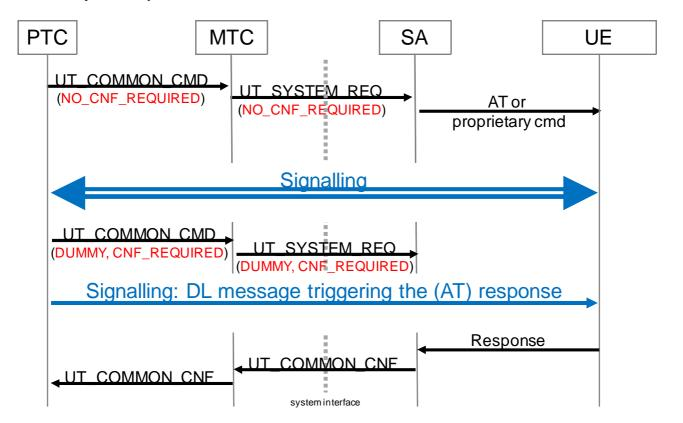


Figure E.3-1: Late response (automatic operation)

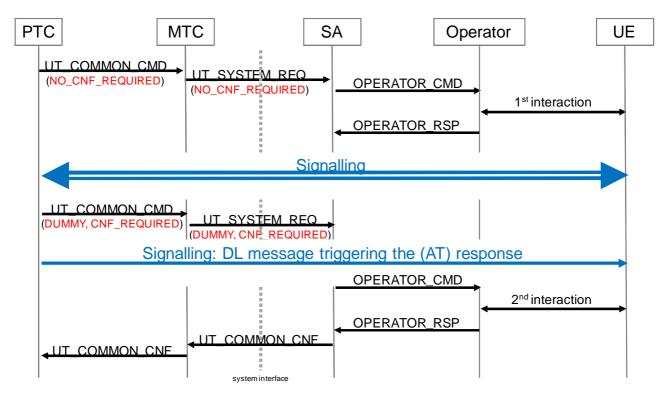


Figure E.3-2: Late response (manual intervention)

# E.4 Multiple responses

In principle the message flow for multiple responses is the same as for a single late response but for more than one response ( $\Rightarrow$  The same requirements as for late response are applicable).

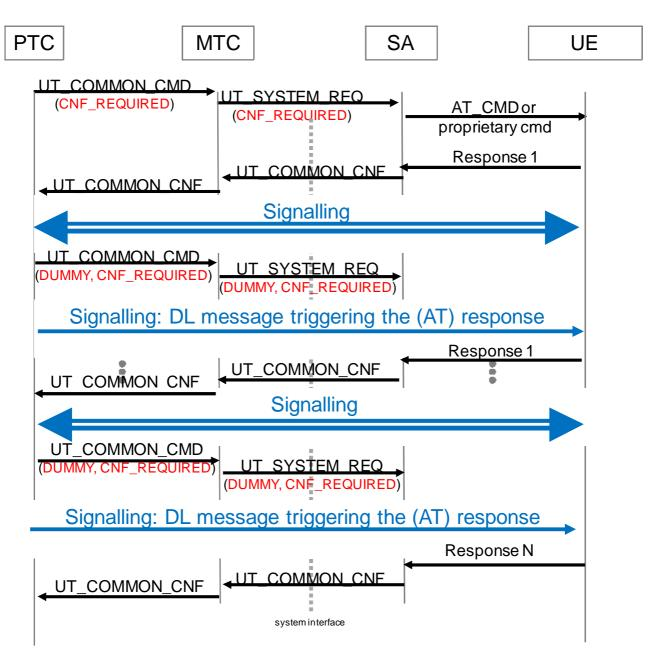


Figure E.4-1: Multiple responses (automatic operation)

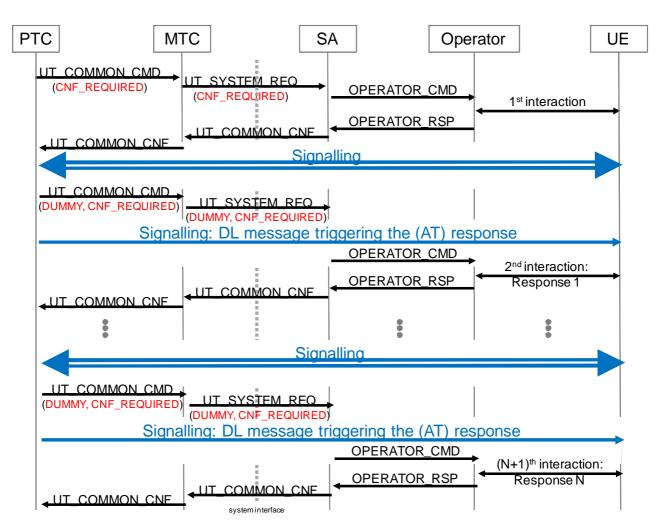


Figure E.4-2: Multiple responses (manual intervention)

# Annex F (informative) TTCN-3 Definitions

## F.1 NBIOT\_ASP\_TypeDefs

Type definitions for configuration of the system simulator;

Common design principles:

Semantics of OMIT: for all TTCN-3 type definitions used in ASPs omit means "keep as it is" =>

- on initial configuration in general all fields shall be provided
- no default values for fields are foreseen
- if necessary non-existence of information shall be explicitly configured (e.g. with a union of "no configuration" and "configuration parameters"
- fields within structures imported from the core spec are excepted from this rule

#### F.1.1 ASN1\_Container

Definitions containing ASN.1 types for backward compatibility;

NOTE 1: PCCH\_Message and BCCH\_DL\_SCH\_Message already have a critical extension mechanism by RRC type definition

NOTE 2: BCCH\_BCH\_Message contains the MIB and therefore is considered to be not extendable

NOTE 3: "simple types" are not considered: C\_RNTI, PhysCellId, CellIdentity, ARFCN\_ValueEUTRA

#### NPUSCH\_ConfigDedicated\_Type

TTCN-3 Record Type		
Name	NPUSCH_ConfigDedicated_Type	
Comment		
R13	NPUSCH_ConfigDedicatedNB_r13	

#### NPRACH\_Config\_Type

TTCN-3 Record Type			
Name	NPRACH_Config_Type		
Comment			
R13	NPRACH_ConfigSIB_NB_r 13		

#### NB\_RACH\_ConfigCommon\_Type

TTCN-3 Record Type		
Name	NB_RACH_ConfigCommon_Type	
Comment		
R13	RACH_ConfigCommon_NB r13	

#### NB\_PDCP\_Config\_Type

TTCN-3 Union Type		
Name	NB_PDCP_Config_Type	
Comment		
R13	PDCP_Config_NB_r13	

#### NB\_UL\_AM\_RLC\_Type

TTCN-3 Record	Туре
Name	NB_UL_AM_RLC_Type
Comment	
R13	UL_AM_RLC_NB_r13

#### NB\_DL\_AM\_RLC\_Type

TTCN-3 Record Type		
Name	NB_DL_AM_RLC_Type	
Comment		
R13	DL_AM_RLC_NB_r13	

#### NPUSCH\_ConfigCommon\_Type

TTCN-3 Record Type		
Name	NPUSCH_ConfigCommon_Type	
Comment		
R13	NPUSCH_ConfigCommon_ NB_r13	

#### NB\_DRX\_Config\_Type

TTCN-3 Record	Туре
Name	NB_DRX_Config_Type
Comment	
R13	DRX_Config_NB_r13

#### CarrierConfigDedicated\_Type

TTCN-3 Record Type			
Name	CarrierConfigDedicated_Type	pe	
Comment			
R13	CarrierConfigDedicated_NB _r13		

#### DL\_GapConfig\_Type

TTCN-3 Record Type		
Name	DL_GapConfig_Type	
Comment		
R13	DL_GapConfig_NB_r13	

#### DL\_Bitmap\_Type

TTCN-3 Record Type		
Name	DL_Bitmap_Type	
Comment		
R13	DL_Bitmap_NB_r13	

#### NB\_DL\_ConfigCommon\_NB\_Type

TTCN-3 Record Type			
Name	NB_DL_ConfigCommon_NB_Type		
Comment			
R14	DL_ConfigCommon_NB_r1 4		

#### NB\_UL\_ConfigCommon\_NB\_Type

TTCN-3 Record Type			
Name	NB_UL_ConfigCommon_NB_Type		
Comment			
R14	UL_ConfigCommon_NB_r1 4		

# F.1.2 System\_Configuration

Formal ASP Definitions for system configuration

#### System\_Configuration: Basic Type Definitions

TTCN-3 Basic Types				
NB_DPR_DataVolumnInd	integer (015)			
ex_Type				
NB_DPR_PowerHeadroo	integer (03)			
mLevel_Type				

#### NB\_SystemRequest\_Type

TTCN-3 Union T	TTCN-3 Union Type			
Name	NB_SystemRequest_Type			
Comment				
Cell	NB CellConfigRequest Type	configure/release a cell		
CellAttenuation	NB_CellAttenuationList_Type	power attenuation for one or several cells;		
List		all cells included in the list shall be changed at the same time;		
		all cells in the list shall reach the new cell power within a maximum of 100ms (10 frames)		
		acc. to the tolerances given in TS 36.508		
		NOTE: In the common ASP part the Cellid shall be set		
		- to the cell the timing information refers to if activation time shall		
		be applied		
		- to nbiot_Cell_NonSpecific when there is no activation time		
RadioBearerLis	NB RadioBearerList Type	configure/release one or several SRBs and/or DRBs		
t				
EnquireTiming	Null Type	get HSFN, SFN and sub-frame number for this cell		
AS_Security	NB AS Security Type	StartRestart/Release of AS security		
Paging	NB PagingTrigger Type	to trigger SS to send paging at the given paging occasion (as calculated in TTCN) or a Direct Indication		
L1MacIndCtrl	NB_L1Mac_IndicationControl_Ty	to configure SS to generate indications for L1/MAC events		
	<u>pe</u>			
PdcpCount	NB PDCP CountReg Type	to set or enquire PDCP COUNT for one or more RBs		
RIcCounts	NB RLC CountsReq Type	to set or enquire RLC Counts VTS and VRR		
NpdcchOrder	NB RA NPDCCH Order Type	to configure SS to transmit a NPDCCH order with configured C-		
		RNTI to the UE to trigger RA procedure;		
		result in DCI Format N1 transmission as in TS 36.212, clause		
		6.4.3.2;		
		the SS shall schedule the NPDCCH order in the same way as		
DtmcConfin	ND DTM Confin Time	DCI for DL transmissions		
PtmConfig	NB PTM Config Type	Configuration of Point To Multipoint (PTM)		

#### NB\_SystemConfirm\_Type

TTCN-3 Union Type			
Name	NB_SystemConfirm_Type		
Comment	confirmations for system configurati		
	in general to be sent after the config	guration has been done	
Cell	Null Type	(no further parameters from SS)	
CellAttenuation	Null_Type	(no further parameters from SS)	
List		NOTE 1:	
		the confirmation shall be sent when all cells have changed power	
		levels	
		NOTE 2:	
		for the CellId in the common ASP part the same rules are applied	
		as for the SYSTEM REQ	
RadioBearerLis	Null Type	(no further parameters from SS)	
t			
EnquireTiming	Null Type	SFN and sub-frame number are included in the TimingInfo	
AS_Security	Null_Type	(no further parameters from SS)	
Paging	Null Type	normally not needed but defined for completeness	
L1MacIndCtrl	Null_Type	(no further parameters from SS)	
PdcpCount	NB_PDCP_CountCnf_Type	as response to 'Get' a list is returned containing COUNT	
		information for the requested RBs	
RIcCounts	NB RLC CountsCnf Type	as response to 'Get' a list is returned containing RLC Counts	
		VTS and VRR	
NpdcchOrder	Null_Type	confirmation for NPDCCH Order	

#### NB\_HarqError\_Type

TTCN-3 Union Type			
Name	NB_HarqError_Type		
Comment			
UL	Null_Type	there is just one HARQ process for NB-IoT and uplink HARQ operation is asynchronous (see TS 36.321 clause 5.4.2)	
DL	Null Type		

#### NB\_RachPreamble\_Type

TTCN-3 Record	TTCN-3 Record Type			
Name	NB_RachPreamble_Type			
Comment				
RAPID  RepetitionsPer	integer		indicates the RAPID of the preamble used (integer (063)); according to TS 36.321 clause 6.2.2 "For NB-IoT, the Random Access Preamble IDentifier field corresponds to the start subcarrier index"; in case of NPDCCH order it is calculated according to TS 36.321 clause 5.2.1 for CBRA or CFRA number of preambles the SS has detected for the preamble	
PreambleAttem pt			attempt	
NonAnchorCarr ierId	integer	opt	Id of the non-anchor carrier (-> NB_NonAnchorCarrierCommonUL_Type.Id) on which the UE as sent the RACH preamble; omit when the RACH preamble has been sent on the anchor carrier	

#### NB\_DPR\_Type

TTCN-3 Record	TTCN-3 Record Type		
Name	NB_DPR_Type		
Comment			
DataVolumnInd	NB DPR DataVolumnInde		
ex	x Type		
PowerHeadroo	NB_DPR_PowerHeadroom		
mLevel	<u>Level Type</u>		

#### NB\_SystemIndication\_Type

TTCN-3 Union Type			
Name	NB_SystemIndication_Type		
Comment			
Error	charstring	indicates an error situation in SS; is not explicitly handled in TTCN but causes an INCONC due to default behaviour; an additional error code can be signalled in the common part of the ASP;	
RachPreamble	NB RachPreamble Type	RACH preamble being sent by the UE NOTE 1: for NB-IoT there can be more than one repetition per preamble attempt (numRepetitionsPerPreambleAttempt-r13 in NPRACH-ConfigSIB-NB-DEFAULT in SystemInformationBlockType2-NB); nevertheless the SS shall raise only one indication per preamble attempt and indicate the number of attempts in the 'RepetitionsPerPreambleAttempt' field of the indication NOTE 2: The SS shall provide start of the attempt's first preamble as timing information of the primitive (in a lab environment in general this is the start time of the NPRACH preamble transmission according to clause 10.1.6.1 of TS 36.211 - depending on nprach-Periodicity and nprach-StartTime)	
DPR	NB DPR Type	indicates MAC DPR control element (TS 36.321 clause 6.1.3.10) being contained in MAC PDU	
HarqError	NB_HarqError_Type	indicates detection of HARQ error: 1. HARQ CRC error for UL data 2. HARQ NACK from the UE unless SS is configured to report HARQ ACK/NACK	
UL_HARQ	HARQ Type	to report the UL HARQ ACK/NACK; In case of HARQ repetitions (i.e. ack-NACK-NumRepetitions-Msg4-r13 OR ack-NACK-NumRepetitions-r13 > r1) the SS shall raise only one indication per logical HARQ, but not an indication per HARQ repetition (e.g. with ack-NACK-NumRepetitions-r13 = r8 in NPUSCH-ConfigDedicated-NB-r13 still only one HARQ indication shall be raised).  The SS shall provide start of UL HARQ feedback as timing information of the primitive.	

# F.1.3 Cell\_Configuration

Specific Info for Cell Configuration Primitive

## F.1.3.1 Cell\_Configuration\_Common

#### **Cell\_Configuration\_Common: Basic Type Definitions**

TTCN-3 Basic Types				
NB_ToRS_EPRE_Ratio_T ype	integer (-350)	any-resource-element to NRS ratio in dB (e.g. NPDSCH-to-NRS ratio; see TS 36.213, clause 16.2.2)		

#### NB\_CellConfigRequest\_Type

TTCN-3 Union T	TTCN-3 Union Type			
Name	NB_CellConfigRequest_Type			
Comment				
AddOrReconfig ure	NB_CellConfigInfo_Type	for cell configuration: CellId: identifier of the cell to be configured RoutingInfo: None TimingInfo: Now (for initial configuration and for reconfiguration in general) ControlInfo: CnfFlag:=true; FollowOnFlag:=false (in general)		
Release	Null_Type	to remove a cell completely - CellId: identifier of the cell to be released; nbiot_Cell_NonSpecific, in case all cells shall be released RoutingInfo: None TimingInfo: Now ControlInfo: CnfFlag:=true; FollowOnFlag:=false (in general)		

#### NB\_CellConfigInfo\_Type

TTCN-3 Record Type			
Name	NB_CellConfigInfo_Type		
Comment	common information for initial cell configuration or reconfiguration; in case of reconfiguration OMIT means 'keep configuration as it is'		
Basic	NB BasicCellConfig Type	opt	basic information for a cell (e.g. broadcasting)
Active	NB ActiveCellConfig Type	opt	add. configuration for active cell (i.e. cell being capable to receive RACH preamble)

#### NB\_BasicCellConfig\_Type

TTCN-3 Record	TTCN-3 Record Type			
Name	NB_BasicCellConfig_Type			
Comment				
StaticCellInfo	NB StaticCellInfo Type	opt	Common information which does not change during a test	
PhysicalLayerC	NB PhysicalLayerConfigDL	opt	default settings regarding DL physical control channels	
onfigDL	_Type			
InitialCellPower	InitialCellPower_Type	opt	reference cell power for the NRS of each antenna in DL NOTE 1:	
			the power of the RS of an antenna may be reduced by antenna specific configuration NOTE 2:	
			in general the power may be adjusted on a per resource element basis	
			=> all physical channel/signal power settings shall be adjusted relatively to the NRS;	
			if there are more than one TX antennas each one may have its own attenuation;	
			independently from those relative power settings the cell power	
			can easily be adjusted by just changing the reference power	
DownlinkBitma	NB DownlinkBitmapConfig	opt	Usage of bitmap or no bitmap to define valid NB-loT DL	
pConfig	<u>Type</u>		subframes; omit means "keep as it is"	
BcchConfig	NB_BcchConfig_Type	opt	configuration of BCCH/BCH; SS is triggered to configure	
			RLC/MAC regardingly;	
			BCCH data on the NPDSCH	
			NPBCH: MIB;	
D 10 "	ND D I O E T	<b>.</b>	NPDSCH: scheduling and resource allocation; SIBs	
PcchConfig	NB_PcchConfig_Type	opt	configuration of PCCH/PCH; SS is triggered to configure	
			RLC/MAC regardingly;	
			PCCH data on the NPDSCH is distinguished by the P-RNTI	
			(needed even to modify SI => shall be configured for	
1			CELL_BROADCASTING)	

#### NB\_ActiveCellConfig\_Type

TTCN-3 Record Type			
Name	NB_ActiveCellConfig_Type		
Comment			
C_RNTI	EUTRA ASN1 C RNTI Ty	opt	(pre-)configured C-RNTI;
	<u>pe</u>		affects scrambling of NPDSCH/NPUSCH and CRC of
			NPDCCH(s);
			shall be used implicitly in RACH procedure (i.e. as CE in RAR)
PhysicalLayerC	NB PhysicalLayerConfigUL	opt	parameters for NPRACH, NPUSCH
onfigUL	_Type		Omitted when no UL frequency is applied to the band
RachProcedure	NB_RachProcedureConfig_	opt	to configure the SS's behaviour for the RACH procedure
Config	<u>Type</u>		Omitted when no UL frequency is applied to the band
CcchDcchDtch	NB CcchDcchDtchConfig	opt	Parameters related to CCCH/DCCH/DTCH in UL and DL
Config	Type	-	
NonAnchorCarr	NB_NonAnchorCarrier_Typ	opt	configuration for non-Anchor Carrier ("None" if there is no non-
ier	<u>e</u>		Anchor Carrier)
CarrierConfigC	NB CarrierConfigCommon	opt	to config multiple NonAnchorCarriers for paging in accordance
ommonDL	DL Type		with TS 36.304 clause 7.1.1 (r14 and later)
CarrierConfigC	NB_CarrierConfigCommon	opt	to config multiple NonAnchorCarriers for RACH in accordance
ommonUL	UL Type		with TS 36.321 clause 5.1.1 (r14 and later)

#### NB\_StaticCellInfo\_Type

TTCN-3 Record Type			
Name	NB_StaticCellInfo_Type		
Comment	Common information which (normally) does not change during a test; therefore all fields are mandatory		
Common	NB CommonStaticCellInfo Type		information common for UL and DL
Earfcn	NB CarrierFreq Type		DL or UL EARFCN as defined in TS 36.101

#### NB\_CommonStaticCellInfo\_Type

TTCN-3 Record	TTCN-3 Record Type			
Name	NB_CommonStaticCellInfo_Type			
Comment	information common for UL a	nd DL	; all fields are mandatory	
PhysicalCellId	EUTRA ASN1 PhysCellId Type		N(Ncell, ID): imported from core spec; -> narrowband reference signals -> scrambling of all DL physical channels: NPBCH, NPDCCH, and NPDSCH (together with nRNTI)	
NB_Band	integer			
CellTimingInfo	CellTimingInfo Type			
OperationMode Info	NB OperationModeInfo Ty pe			
LteCellInfo	NB_CommonStaticLteCellIn fo Type	opt	Only used for non-standalone operation mode, omitted otherwise. Provides information on the associated E-UTRA cell within which the NBIOT cell is operating, to enable LTE CRS broadcast or skipping (see TS 36.523-3 cl. 7A.1).	

#### NB\_CommonStaticLteCellInfo\_Type

TTCN-3 Record Type			
Name	NB_CommonStaticLteCellInfo_Type		
Comment	••		
Earfcn	integer		E-UTRA cell DL EARFCN.
Bandwidth	EUTRA_ASN1_DI_Bandwid		E-UTRA cell DL bandwidth.
	th Type		
CyclicPrefix	EUTRA CyclicPrefix Type		E-UTRA cell cyclic prefix.
PhysicalCellId	EUTRA ASN1 PhysCellId	opt	E-UTRA cell physical cell identity. If omitted, it is the same
·	Type		identity as the NBIOT cell identity.
EutraControlRe	NB_EutraControlRegionSiz	opt	Only used for the in-band operation modes, omitted otherwise.
gionSize	<u>e Type</u>		Indicates the control region size of the E-UTRA cell.

## F.1.3.2 Downlink\_Physical\_Layer\_Configuration

Downlink physical layer configuration:

- DL antenna configuration
- control region (NPDCCH)
- primary/secondary sync signals
- power control for physical channels and signals

#### AntennaConfig\_Type

TTCN-3 Enumerated Type				
Name	AntennaConfig_Type			
Comment	This type specifies how many Tx antennas shall be used by the SS			
AN1	single Tx antenna shall be used by the SS			
AN2	two Tx antennas shall be used by the SS			

#### NB\_PhysicalLayerConfigDL\_Type

TTCN-3 Reco	TTCN-3 Record Type			
Name	NB_PhysicalLayerConfigDI	NB_PhysicalLayerConfigDL_Type		
Comment	all fields are declared as option is"	all fields are declared as optional to allow single reconfigurations; in this case omit means "keep as it is"		
Antenna	AntennaConfig Type	opt		
NPbch	NPbchConfig_Type	opt		
NPdcch	NPdcchConfig_Type	opt		
NPdsch	NPdschConfig_Type	opt		
NPss	NB PrimarySyncSignal Ty	opt		
	<u>pe</u>			
NSss	NB SecondarySyncSignal	opt		
	<u>Type</u>			
LteCrs	NB_LTE_CellSpecificRefer	opt	if omitted in initial configuration the CRS shall be considered as	
	enceSignal Type		being not present, i.e. shall not be transmitted by the SS	

#### NB\_DownlinkBitmapConfig\_Type

TTCN-3 Union Type			
Name	NB_DownlinkBitmapConfig_Type		
Comment	to specify valid NB-IoT DL subframes according to TS 36.213 clause 16.4		
Bitmap	DL Bitmap Type	valid NB-IoT DL subframe specified by bitmap and does not contain NPSS/NSSS/NPBCH/NB-SIB1 transmission	
None	Null_Type	valid NB-IoT DL subframe does not contain NPSS/NSSS/NPBCH/NB-SIB1 transmission	

#### NB\_NonAnchorCarrier\_Type

TTCN-3 Union Type			
Name	NB_NonAnchorCarrier_Type		
Comment			
Config	CarrierConfigDedicated_Type	SS shall apply given configuration of non-anchor-carrier in accordance with TS 36.331 clause 5.3.10.6 and TS 36.321 clause 5.1.1	
None	Null_Type		

#### F.1.3.2.1 Physical\_Channels

#### **Physical\_Channels: Basic Type Definitions**

TTCN-3 Basic Types					
NPdcchSearchSpaceCan	integer (07)	Index of the search space candidate to be			
didateIndex_Type		used for UL grant or DL assignment			
		(corresponds to "u" in the calculations of			
		clause 16.6 in TS 36.213)			

#### NPbchConfig\_Type

TTCN-3 Record Type			
Name	NPbchConfig_Type		
Comment			
RelativeTxPow	NB ToRS EPRE Ratio Ty	opt	power ratio for NPBCH's resource elements relative to the NRS
er	pe		

#### NPdcchFormat\_Type

TTCN-3 Enumerated Type				
Name	NPdcchFormat_Type			
Comment	NPDCCH format according to 36.211 claues 10.2.5.1 => aggregation level according to 36.213 clause 16.6			
npdcchFormat0				
npdcchFormat1				

#### NPdcchUESpecificSearchSpace\_Type

TTCN-3 Record	Туре		
Name	NPdcchUESpecificSearchS	pace_	Туре
Comment	parameters for UE specific search space (UESS, TS 36.213 clause 16.6); In addition the SS needs to consider the "DCISubFrameRepetitionNumber" in the DCI UL/DL configuration to determine the value of R (actual number of NPDCCH repetitions for the DCI)		
NPdcchFormat	NPdcchFormat_Type		Aggregation level: According to tables 16.6-1, 16.6-2, 16.6-3 in TS 36.213 for typical search space configuration as per TS 36.508 NPDCCH format 1 is used i.e. there is just one search space candidate per NPDCCH transmission. Use cases for NPDCCH format 0 are FFS
NumRepetition s	NPDCCH_NumRepetitions _UESS_Type		Rmax for UE specific search space; TS 36.213 clause 16.6
StartSF	NPDCCH_StartSF_UESS_ Type		G for UE specific search space; TS 36.213 clause 16.6
Offset	NPDCCH Offset UESS Ty		offset for UE specific search space; TS 36.213 clause 16.6
SearchSpaceC andidateForDL	NPdcchSearchSpaceCandi dateIndex Type		index of the search space candidate to be used for DL assignment
SearchSpaceC andidateForUL	NPdcchSearchSpaceCandi dateIndex_Type		index of the search space candidate to be used for UL grant

#### NPdcchType1CommonSearchSpace\_Type

TTCN-3 Record Type			
Name	NPdcchType1CommonSearchSpace_Type		
Comment	In addition the SS needs to co configuration	nside	rch space for paging (Type1CSS, TS 36.213 clause 16.6); r the "DCISubFrameRepetitionNumber" in the DCI DL number of NPDCCH repetitions for the DCI)
NumRepetition	NPDCCH_NumRepetitions Type1CSS Type		Rmax for Type1 common search space; TS 36.213 clause 16.6
5	_TypeTC33_Type		

#### NPdcchType2CommonSearchSpace\_Type

TTCN-3 Record	TTCN-3 Record Type				
Name	NPdcchType2CommonSear	NPdcchType2CommonSearchSpace_Type			
Comment	parameters for Type2 common search space for RACH procedure (Type2CSS, TS 36.213 clause 16.6); In addition the SS needs to consider the "DCISubFrameRepetitionNumber" in the DCI DL configuration to determine the value of R (actual number of NPDCCH repetitions for the DCI); NOTE: NumRepetitions, StartSF and Offset are also included in each entry of the nprach-ParametersList of NPRACH_Config_Type (NB_PhysicalLayerConfigUL_Type); nevertheless NPRACH_Config_Type contains a list of NPRACH resources whereas the SS needs to consider only one search space corresponding to the NPRACH resource the UE shall select				
		ce corr			
NumRepetition s	NPDCCH_NumRepetitions Type2CSS Type		Rmax for Type2 common search space; TS 36.213 clause 16.6		
StartSF	NPDCCH StartSF Type2C SS Type		G for Type2 common search space; TS 36.213 clause 16.6		
Offset	NPDCCH_Offset_Type2CS S_Type		offset for Type2 common search space; TS 36.213 clause 16.6		
SearchSpaceC andidateForRA R	NPdcchSearchSpaceCandi dateIndex Type		index of the search space candidate to be used for random access response		
SearchSpaceC andidateForMs g4	NPdcchSearchSpaceCandidateIndex Type		index of the search space candidate to be used for Msg4 scheduling; this can be an DL transmission (contention resolution id based) or an UL transmission (C-RNTI based); in case of early contention resolution the SS shall use this index also for the subsequent DL transmission		

#### NPdcchConfig\_Type

TTCN-3 Record	TTCN-3 Record Type			
Name	NPdcchConfig_Type			
Comment				
UESS	NPdcchUESpecificSearchS	opt	parameters for UE specific search space	
	pace Type			
Type1CSS	NPdcchType1CommonSear	opt	parameters for Type1 common search space	
	chSpace_Type			
Type2CSS	NPdcchType2CommonSear	opt	parameters for Type2 common search space	
	chSpace Type			
RelativeTxPow	NB ToRS EPRE Ratio Ty	opt	power ratio for NPDCCH's resource elements relative to the NRS	
er	<u>pe</u>			

#### NPdschRelativeTxPower\_Type

TTCN-3 Record	TTCN-3 Record Type			
Name	NPdschRelativeTxPower_T	уре		
Comment	FFS			
RachResponse	NB ToRS EPRE Ratio Ty	opt		
•	pe	•		
BcchOnNPdsc	NB ToRS EPRE Ratio Ty	opt		
h	<u>pe</u>			
PcchOnNPdsc	NB ToRS EPRE Ratio Ty	opt		
h	<u>pe</u>			
CcchOnNPdsc	NB_ToRS_EPRE_Ratio_Ty	opt		
h	<u>pe</u>			
DcchDtchOnN	NB ToRS EPRE Ratio Ty	opt		
Pdsch	pe			

#### NPdschConfig\_Type

TTCN-3 Record	TTCN-3 Record Type				
Name	NPdschConfig_Type				
Comment					
RelativeTxPow	NPdschRelativeTxPower T opt				
er	<u>ype</u>				

#### F.1.3.2.2 Physical\_Signals

#### NB\_PrimarySyncSignal\_Type

TTCN-3 Record	TTCN-3 Record Type				
Name	NB_PrimarySyncSignal_Type				
Comment					
RelativeTxPow	NB ToRS EPRE Ratio Ty	opt	power ratio for NPSS's resource elements relative to the NRS		
er	<u>pe</u>		(NOTE: applicable even though NRS is not in the same		
			subframe)		

#### NB\_SecondarySyncSignal\_Type

TTCN-3 Record	TTCN-3 Record Type				
Name	NB_SecondarySyncSignal_	Туре			
Comment					
RelativeTxPow	NB ToRS EPRE Ratio Ty	opt	power ratio for NPSS's resource elements relative to the NRS		
er	<u>pe</u>	-	(NOTE: applicable even though NRS is not in the same		
			subframe)		

#### NB\_LTE\_CellSpecificReferenceSignal\_Type

TTCN-3 Record Type				
Name	NB_LTE_CellSpecificReferenceSignal_Type			
Comment				
RelativeTxPow	NB ToRS EPRE Ratio Ty	opt	power ratio for the LTE CRS in case of In-band transmission with	
er	<u>pe</u>		same PCI	

## F.1.3.3 Uplink\_Physical\_Layer\_Configuration

Uplink physical channel configuration: NPRACH, NPUSCH and UL RS

#### NB\_SubCarrierSpacingUL\_Type

TTCN-3 Enumerated T	TTCN-3 Enumerated Type							
Name	NB_SubCarrierSpacingUL_Type							
Comment								
subCarrierSpacing_1								
5kHz								
subCarrierSpacing_3								
_75kHz								

#### NPUSCH\_Configuration\_Type

TTCN-3 Record	TTCN-3 Record Type			
Name	NPUSCH_Configuration_Type			
Comment				
Common	NPUSCH ConfigCommon	opt		
	Type			
Dedicated	NPUSCH_ConfigDedicated	opt		
	<u>Type</u>			

#### NB\_PhysicalLayerConfigUL\_Type

TTCN-3 Record	TTCN-3 Record Type			
Name	NB_PhysicalLayerConfigUL	_Туре	9	
Comment	NOTE:			
	In general SS is required to ke	eep th	e UE's UL power constant	
NPrach	NPRACH Config Type	opt	parameters acc. TS 36.331, clause 6.7.3.2	
NPusch	NPUSCH Configuration Ty	opt	parameters acc. TS 36.331, clause 6.7.3.2	
	<u>pe</u>		(including configuration of RS)	
TimingAdvance	SS_TimingAdvanceConfig_	opt	to adjust timing advance;	
	<u>Type</u>	at cell initialization absolute timing advance is configured as 0;		
		absolute timing advance may be modified as part of the Rando		
		Access procedure configuration;		
			in some MAC test cases timing advance may be configured to a	
			non-zero (11 bit value) at the beginning and modified by (6 bit)	
			timing advance commands during the test	
SubCarrierSpa	NB SubCarrierSpacingUL	opt	15kHz or 3.75kHz UL carrier spacing; cyclic prefix as per 36.211	
cingUL	Type		Table 10.1.5-1 accordingly	

## F.1.3.4 Common\_MAC\_Configuration

Transport channel and MAC related procedures and configuration

#### Common\_MAC\_Configuration: Basic Type Definitions

TTCN-3 Basic Types		
NPDSCH_ImcsValue_Typ	integer (012)	Modulation and coding scheme index coding;
e		TS 36.213 Table 16.4.1.5.1-1
NPUSCH_ImcsValue_Typ	integer (012)	Modulation and coding scheme index coding;
е		TS 36.213 Table 16.5.1.2-2

#### NB\_PdcchDciFormat\_Type

TTCN-3 Enumerated Type		
Name	NB_PdcchDciFormat_Type	
Comment		
dci_N0	physical layer parameters acc. TS 36.508 Table 8.1.3.6.1.1-1 (for NPUSCH)	
dci_N1	physical layer parameters acc. TS 36.508 Table 8.1.3.6.1.1-3 (for NPDSCH)	
dci_N2	physical layer parameters acc. TS 36.508 Table 8.1.3.6.1.1-3 (for Paging)	

#### NB\_CRC\_ErrorMode\_Type

TTCN-3 Enumerated T	TTCN-3 Enumerated Type			
Name	NB_CRC_ErrorMode_Type			
Comment				
noError	SS shall not generate any CRC error			
crcErrorWithRetrans mission	SS shall generate CRC error for DL transmissions and schedule retransmissions for each HARQ NACK			
crcErrorWithoutRetra nsmission	SS shall generate CRC error for DL transmissions but not do any retransmissions			

#### NB\_DciDlInfoCommon\_Type

TTCN-3 Record	Туре		
Name	NB_DciDlInfoCommon_Typ	е	
Comment	Downlink control information	accord	ling to 36.212 clause 6.4.3
Format	NB_PdcchDciFormat_Type		NPDSCH: N1; Paging: N2
RepetitionNum ber	integer		Defined in TS 36.213, clause 16.4.1.3
DCISubFrame RepetitionNum ber	integer		Defined in TS 36.213, clause 16.6
SchedulingDela y	integer	opt	Defined in TS 36.213, clause 16.4.1 Present for N1; not present for N2 (Paging)
HARQ_ACKRe source	integer	opt	Defined in TS 36.213, clause 16.4.2 present for N1; not present for N2 (Paging)
CRC_ErrorMod e	NB_CRC_ErrorMode_Type		no CRC error, CRC error with or without subsequent retransmission by the SS
HARQ_Proces sNumber	integer	opt	1 bit to be added by the SS to the DCI in case of DCI format N1 being mapped onto the UE specific search space given by the C-RNTI (e.g. in case of RA_RNTI the SS shall skip this field even when it is present); if present, HARQ_ProcessNumber is 0 or 1 addressing the HARQ process to be used; see TS 36.212 clause 6.4.3.2 Note: When two HARQ processes are configured at the UE, this field is provided to the SS otherwise it is omit (-> PhysicalConfigDedicated_NB_r13.twoHARQ_ProcessesConfig_r 14:=true)

#### NB\_DciDlInfoExplicit\_Type

TTCN-3 Record	TTCN-3 Record Type			
Name	NB_DciDlInfoExplicit_Type			
Comment	Downlink control information	accord	ling to 36.212 clause 6.4.3	
Format	NB PdcchDciFormat Type		NPDSCH: N1; Paging: N2	
Imcs	NPDSCH ImcsValue Type		MCS index of TS 36.213 Table 16.4.1.5.1-1	
ResourceAssig nment	integer		Defined in TS 36.213, clause 16.4.1.3: to determine the number of subframes	
RepetitionNum ber	integer		Defined in TS 36.213, clause 16.4.1.3	
DCISubFrame RepetitionNum ber	integer		Defined in TS 36.213, clause 16.6	
SchedulingDela y	integer	opt	Defined in TS 36.213, clause 16.4.1 Present for N1; not present for N2 (Paging)	
HARQ_ACKRe source	integer	opt	Defined in clause 16.4.2 present for N1; not present for N2 (Paging)	
CRC_ErrorMod e	NB_CRC_ErrorMode_Type		no CRC error, CRC error with or without subsequent retransmission by the SS	
HARQ_Proces sNumber	integer	opt	(see NB_DciDlInfoCommon_Type)	

#### NB\_DciDlInfo\_Type

TTCN-3 Union T	TTCN-3 Union Type			
Name	NB_DciDlInfo_Type			
Comment				
Auto	NB DciDIInfoCommon Type	SS shall choose the appropriate TBS		
Explicit	NB_DciDlInfoExplicit_Type	used in MAC or RAB tests where exact TBS needs to be		
		specified		

#### NB\_AdaptiveHarqNack\_Type

TTCN-3 Record	Туре	
Name	NB_AdaptiveHarqNack_Typ	e
Comment		
RedundancyVe	integer	to be used in DCI for HARQ NACK to request UL
rsion		restransmission

#### NB\_UL\_TransRetransmission\_Type

TTCN-3 Union T	TTCN-3 Union Type		
Name	NB_UL_TransRetransmission_Type		
Comment			
NewTransmissi	Null Type	new transmission of data with redundancy version RV=0 (acc. to	
on		TS 36.321 clause 5.4.2.2); NDI is toggled	
ReTransmissio	NB_AdaptiveHarqNack_Type	DCI requesting retransmission (NDI not toggled)	
nAdaptive			

#### NB\_UL\_TransRetransmissionList\_Type

TTCN-3 Record of Type		
Name	NB_UL_TransRetransmissionList_Type	
Comment	to allow multiple retransmissions	
record length (1infinity) of NB_UL_TransRetransmission_Type		

#### NB\_DciUlInfo\_Type

TTCN-3 Record	TTCN-3 Record Type			
Name	NB_DciUlInfo_Type			
Comment	Downlink control information a	accord	ling to 36.212 clause 6.4.3	
SubCarrierIndic ation	integer		Defined in TS 36.213, clause 16.5.1.1	
ResourceAssig nment	integer		Defined in TS 36.213, clause 16.5.1.2	
SchedulingDela y	integer		Defined in TS 36.213, clause 16.5.1	
Imcs	NPUSCH ImcsValue Type		Defined in TS 36.213, clause 16.5.1.2	
RedundancyVe rsion	integer		Defined in TS 36.213, clause 16.5.1.2	
RepetitionNum ber	integer		Defined in TS 36.213, clause 16.5.1.1	
DCISubFrame RepetitionNum ber	integer		Defined in TS 36.213, clause 16.6	
TransRetransm issionList	NB UL TransRetransmissi onList_Type		for possible adaptive restransmissions: when there is more than one entry in the list the SS shall sent DCIs for the subsequent entries as ACK/NACK response according to TS 36.213 clause 16.5.2	
HARQ_Proces sNumber	integer	opt	1 bit to be added by the SS to the DCI if the corresponding DCI format is mapped onto the UE specific search space given by the C-RNTI if present, HARQ_ProcessNumber is 0 or 1 addressing the HARQ process to be used; see TS 36.212 clause 6.4.3.1 Note: When two HARQ processes are configured at the UE, this field is provided to the SS otherwise it is omit (-> PhysicalConfigDedicated_NB_r13.twoHARQ_ProcessesConfig_r 14:=true)	

#### NB\_PeriodicGrant\_Type

TTCN-3 Record	TTCN-3 Record Type		
Name	NB_PeriodicGrant_Type		
Comment	space;		igned periodically acc. to configuration of the UE specific search
		ion to I	than UL grant schedules: be scheduled for some search space the UL grant shall be which is not used for DL assignment
Dcilnfo	NB DciUlInfo Type		DCI format: N0 (TS 36.212, clause 6.4.3.1)
NoOfRepetition	TransmissionRepetition Ty		number of UL Grants to be automatically transmitted or
S	<u>pe</u>		continuous repetition
Periodicity	integer	opt	1 => every search space, 2 => every 2nd search space, 3 => every 3rd search space, etc. may be omitted if only one UL grant shall be assigned and shall be ignored by the SS in this case; the periodicity is related to beginning of the UL grant scheduling, i.e. independent from whether or single grant is postponed due to pending DL assignment

#### NB\_UESS\_GrantScheduling\_Type

TTCN-3 Union T	TTCN-3 Union Type		
Name	NB_UESS_GrantScheduling_Type		
Comment	Configuration of (periodic) UL grants		
	NOTE: UL grants for Type2 commo	n search space during RACH procedure are configured as part of	
	the RACH procedure configuration		
None	Null Type	no UL grant configured => UE needs to trigger RACH procedure	
		to get UL resources;	
		to used also to stop periodic UL grant scheduling when the UE	
		goes back to IDLE	
Periodic	NB PeriodicGrant Type	configuration of one or several grants	
PeriodicAfterRa	NB PeriodicGrant Type	The SS shall schedule UL grants periodically after sending the	
chContResoluti		DCI for contention resolution:	
on		a) contention resolution id based contention resolution: DCI is DL	
		assignment of Msg4 sent to the UE	
		b) C-RNTI based contention resolution: DCI is grant for UL	
		transmission	
		The periodicity starts from the search space of DCI used for	
		contention resolution	
		NOTE: for now it is not foreseen that the SS needs to evaluate	
		BSRs for (automatic) UL grant assignments; FFS	

## F.1.3.5 Random\_Access\_Procedure

#### NB\_RAR\_UplinkGrant\_Type

TTCN-3 Record	Туре		
Name	NB_RAR_UplinkGrant_Type		
Comment	TS 36.213, clause 16.3.3 First bit for subcarrier spacing shall be set according to SubCarrierSpacingUL in NB_PhysicalLayerConfigUL_Type		
SubCarrierIndic ation	B6_Type	Defined in TS 36.213 clause 16.5.1.1	
SchedulingDela y	B2 Type	Defined in TS 36.213 clause 16.5.1 where NB-IoT DL subframe n is the last subframe in which the NPDSCH associated with the NB random access response grant is transmitted	
Msg3Repetition Number	B3 Type	Defined in TS 36.213 clause 16.5.1.1	
MCSIndex	B3_Type	Indicating TBS, modulation and number of RUs for Msg3 according to TS 36.213 table 16.3.3-1	

#### $NB\_CRNTI\_ContentionResolutionCtrl\_Type$

TTCN-3 Union T	TTCN-3 Union Type		
Name	NB_CRNTI_ContentionResolutionCtrl_Type		
Comment	configuration for Random Access Procedure in RRC_CONNECTED (see TS 36.300, clause 10.1.5.1); when SS receives C-RNTI MAC element sent by the UE after Random Access Response, SS shall deal with the C-RNTI as specified in this structure		
AutomaticGrant	NB_DciUlInfo_Type	before expiry of the contention resolution timer SS shall automatically send an UL grant to the UE by addressing NPDCCH using C-RNTI as sent by the UE in Msg3 but scheduled according to Type2 common search space; the UL grant is explicitly specified by NB_DciUIInfo_Type	
None	Null_Type	Used in case of dedicated preamble transmission (contention free random access) or to simulate failure cases for contention based random access procedure; SS shall not address PDCCH using C-RNTI => in case of contention based random access procedure: expiry of contention resolution timer on UE side	

#### NB\_ContentionResolutionCtrl\_Type

TTCN-3 Union T	TTCN-3 Union Type		
Name	NB_ContentionResolutionCtrl_Type		
Comment	NOTE: SS only needs to consider one kind of contention resolution at one time; in the initial configuration of a cell TCRNTI_Based shall be configured; whether or not a UE triggers RACH procedures in RRC_CONNECTED depends on RRC signalling (logicalChannelSR-Prohibit, logicalChannelSR-ProhibitTimer); when the UE is supposed to trigger RACH procedures in RRC_CONNECTED the SS needs to be configured for C-RNTI based contention resolution after the temporary C-RNTI based contention resolution has been done at RRC connection establishment		
TCRNTI_Base d	TCRNTI ContentionResolutionCtr I Type	TCRNTI based contention resolution (e.g. initial access), hence involves inclusion contention resolution identity in DL message 4 of RACH procedure; in case of early contention resolution the SS shall schedule the subsequent DL transmission in the Type2 common search space;  NOTE: The subsequent DL transmission can be a CCCH message (e.g. RRC Connection Setup) but also a DCCH message (RRC Connection Resume) in which case according to the NOTE in TS 36.331 clause 5.3.3.3a the UE uses the common search space until successful connection resumption	
CRNTI_Based	NB CRNTI ContentionResolution Ctrl Type	CRNTI based contention resolution (e.g. in case UE is being in RRC_CONNECTED) or contention free random access: in case of CRNTI based contention resolution the uplink message in step 3 (of RACH procedure) is followed by PDCCH transmission with UE C-RNTI to end procedure	

#### $NB\_RandomAccessResponseParameters\_Type$

TTCN-3 Record Type			
Name	NB_RandomAccessRespon	seParameters_Type	
Comment	paramenters to control conter	t of RAR sent to the UE	
Rapld	RAR_RapIdCtrl_Type	to control Random Access Preamble Id to be sent back to the UE; used in RAR MAC sub-header	
InitialGrant	NB RAR UplinkGrant Typ	initial UL grant	
TimingAdvance	RACH_TimingAdvance_Ty pe	timing advance: granularity of 0.52 micro sec (16*Ts); see TS 36.300, clause 5.2.7.3, TS 36.321, clause 6.1.3.5; NOTE: timing advance has impact not only on the RA procedure; SS in general needs to adjust its timing accordingly	
TempC_RNTI	TempC_RNTI_Type	NOTE: For initial Random Access Procedure at network (SS) side there is no temporary C-RNTI: network assigns the C-RNTI which is used by any UE as being temporary; the UE which 'wins' the contention resolution keeps the (temporary) C-RNTI; other UEs need to repeat the RACH procedure; => at the SS the TempC_RNTI shall be 'SameAsC_RNTI' For Random Access Procedure in RRC_CONNECTED state the NW assigns a temporary C-RNTI which is replaced by the one stored at the UE; => TempC_RNTI may be 'SameAsC_RNTI' (in this case temp. C-RNTI and C-RNTI are equal what is not likely in a real network), or there is an explicit temp. C-RNTI what is used during RA procedure only (as in a real network)	

#### NB\_RarList\_Type

TTCN-3 Record of Type		
Name	NB_RarList_Type	
Comment	in general MAC PDU may contain one or several RARs;	
	normally only one RAR is contained	
record of NB RandomAccessResponseParameters Type		

#### NB\_RandomAccessResponse\_Type

TTCN-3 Union Type			
Name	NB_RandomAccessResponse_Type		
Comment			
None	Null_Type	used for unsuccessful RA procedure	
List	NB RarList Type	normally one RAR to be sent to the UE; in general there can be more than one RAR	

#### $NB\_RandomAccessResponseCtrl\_Type$

TTCN-3 Record Type				
Name	NB_RandomAccessRespons	NB_RandomAccessResponseCtrl_Type		
Comment	configuration for Random Access Response mapped to DL-SCH mapped to NPDSCH TransmissionMode: single antenna mode when there is only one antenna configured, transmit diversity else; RNTI: RA-RNTI (TS 36.321, clause 7.1); if both RAR msg and backoff indicator are 'None' SS shall not respond on random access preamble			
DciInfo	NB DciDlInfoCommon Typ e	DCI format N1 addressed by RA-RNTI		
Rar	NB_RandomAccessRespon se_Type	RAR to be sent to the UE		
BackoffInd	RandomAccessBackoffIndic ator_Type	possible backoff indicator; 'None' for normal cases		

#### NB\_RandomAccessResponseConfig\_Type

TTCN-3 Union Type			
Name	NB_RandomAccessResponseConfig_Type		
Comment			
Ctrl	NB_RandomAccessResponseCtrl _Type	contains information to control sending of RAR	
None	Null Type	to be used when there is no RAR to be sent at all	

#### NB\_RachProcedure\_Type

TTCN-3 Record Type			
Name	NB_RachProcedure_Type		
Comment			
RAResponse	NB_RandomAccessRespon seConfig_Type	control of how the SS shall react on RA preamble; this may be - the RAP id as expected by the UE - a RAP id not matching to the UE's RAP - a backoff indicator - nothing at all	
ContentionRes olutionCtrl	NB ContentionResolutionC trl Type		

#### NB\_RachProcedureList\_Type

TTCN-3 Record of Ty	уре
Name	NB_RachProcedureList_Type
Comment	to simulate RACH procedure with one or more than one attempt by the UE:  1. Normal cases: one single RandomAccessResponse is sent to the UE matching the UE's RACH preamble; contention resolution is successful immediately => list contains only one element which is used for any RA procedure (Even if a RACH procedure is repeated by the UE for any reason this element shall be used; e.g. it needs not to be handled as error when the UE sends another RACH preamble instead of the RRC connection request message) 2. Special cases: SS shall start with the first element in the list and use the RAR as specified in this element; if the RAR matches at the UE side the UE will send UL data and contention resolution is performed as configured for this element; if the RAR does not match the UE sends another RAP and SS continues with the next element in the list; in this case the contention resolution of the respective element is not used; if the end of the list is reached and further RACH preambles are sent by the UE SS shall repeatively apply the last element of the list (this is necessary because there might be not enough time to reconfigure SS after the end of the list has been reached and there shall be well-defined behaviour after the list has been processed);
	to change from a special mode to normal mode the RachProcedureList is reconfigured by TTCN to achieve transparency and readability of the code;
	NOTE: for NB-IoT there can be more than one repetition per preamble attempt (numRepetitionsPerPreambleAttempt-r13 in NPRACH-ConfigSIB-NB-DEFAULT in SystemInformationBlockType2-NB); the SS gets configured with the nprach-ParametersList (NPRACH_Config_Type in NB_PhysicalLayerConfigUL_Type) and it is up to SS implementation how to get out how many preamble repetitions an attempt has; => NB_PhysicalLayerConfigUL_Type contains one entry per attempt and the SS shall report the number of preambles per attempt in a RachPreamble indication (if configured)
record of NB RachPi	rocedure_Type

#### NB\_RachProcedureConfig\_Type

TTCN-3 Record	TTCN-3 Record Type			
Name	NB_RachProcedureConfig_Type			
Comment	parameters to control the random access procedure; TS 36.321, clause 5.1			
RACH_ConfigC ommon	NB RACH ConfigCommon _Type	opt	acc. TS 36.331, clause 6.7.3.2; may not be necessary for SS; omit: "keep as it is"	
RachProcedure List	NB_RachProcedureList_Ty pe	opt	in normal cases there is one element which is used for any RA procedure; special cases are used in MAC test cases; omit means "keep as it is"	

#### NB\_RA\_NPDCCH\_Order\_Type

TTCN-3 Record Type			
Name	NB_RA_NPDCCH_Order_Type		
Comment	TS 36.212, clause 6.4.3.2		
NprachRepetiti ons	integer	TS 36.213, Table 16.3.2-1: 0, 1, 3	
SubcarrierInde x	integer	ra-PreambleIndex (acc. to 36.321 cl. 5.1.2) as indicated in subcarrier indication field of the DCI (36.213 cl. 16.3.2 and 36.213 cl. 6.4.3.2):  NOTE: the corresponding RAPID gets calculated according to 36.321 cl. 5.1.2	

## F.1.3.6 System\_Information\_Control

Primitive to configuration BCCH/BCH

#### NB\_SiSchedul\_Type

TTCN-3 Record Type			
Name	NB_SiSchedul_Type		
Comment	for specific SI scheduling and	repeti	tions
Periodicity	NB SiPeriodicity Type	opt	
RepetitionPatte	NB_SiRepetitionPattern_Ty	opt	Indicates the starting radio frames within the SI window used for
rn	<u>pe</u>		SI message transmission
SchedulingInfo	NB SiTransportBlockSize	opt	This field indicates the transport block size in number of bits used
SI	<u>Type</u>		to broadcast the SI message

#### NB\_SiSchedulList\_Type

TTCN-3 Record of Type		
Name	NB_SiSchedulList_Type	
Comment		
record length(1maxSI_	_Message_NB_r13) of NB_SiSchedul_Type	

#### NB\_AllSiSchedul\_Type

TTCN-3 Record	TTCN-3 Record Type			
Name	NB_AllSiSchedul_Type			
Comment	SI-message scheduling accor	ding to	o TS 36.331, clause 5.1.2.1a and clause 5.2.3a	
WindowLength	NB SiWindowLength Type	opt	Common window size for all Sis to calculate start of each SI	
			window acc. TS 36.331, clause 5.2.3a	
RadioFrameOff	integer	opt	Integer (015); Frame offset for scheduling of SI-messages (see	
set			TS 36.331, clause 5.2.3a)	
SiList	NB SiSchedulList Type	opt	List of scheduling info for the SIs containing one or more SIBs	

#### SIScheduleConfig\_Type

TTCN-3 Record	TTCN-3 Record Type			
Name	SIScheduleConfig_Type			
Comment		time d	DL-SCH mapped to NPDSCH omain according to TS 36.331 clause 5.2.1.2a (subframe 4, very other frame in 160ms)	
SchedulingInfo SIB1 NB	NB_SchedulingInfoSIB1_Ty pe	opt	Integer (015) TBSize and Repetition number refer to TS 36.213 table 16.4.1.5.2-1	
SiSchedul	NB AllSiSchedul Type	opt	scheduling of SIs and TBSize in time domain	

#### NB\_SI\_List\_Type

TTCN-3 Record of Typ	pe e
Name	NB_SI_List_Type
Comment	TS 36.331, clause 6.7.1 BCCH-DL-SCH-Message-NB and clause 6.7.2 SystemInformation-NB
record of BCCH_DL_S	CH_Message_NB

#### NB\_BcchInfo\_Type

TTCN-3 Record	TTCN-3 Record Type			
Name	NB_BcchInfo_Type			
Comment	all fields are declared as optional to allow modification of single field; acc. to TS 36.331, clause 9.1.1.1 "RRC will perform padding, if required due to the granularity of the TF signalling, as defined in 8.5."; therefore this needs to be done by the system simulator			
MIB_NB	BCCH_BCH_Message_NB	opt	TS 36.331, clause 6.7.1 BCCH-BCH-Message_NB and clause 6.7.2 MasterInformationBlock-NB; NOTE: the sequence numbers included in MIB-NB need to be handled and maintained by the system simulator; that means that the sequence numbers being setup by TTCN will be overwritten by SS	
SIB1_NB	BCCH_DL_SCH_Message _NB	opt	TS 36.331, clause 6.7.1 BCCH-DL-SCH-Message-NB and clause 6.7.2 SystemInformationBlockType1-NB	
SIs	NB SI List Type	opt	list of SIs corresponding to SiList of AllSiSchedul_Type (i.e. element i of AllSiSchedul_Type's SiList specifies the scheduling for SIs[i])	

#### NB\_BcchConfig\_Type

TTCN-3 Recor	TTCN-3 Record Type			
Name	NB_BcchConfig_Type			
Comment	all fields are optional to allow s	all fields are optional to allow single modifications;		
	activation time may be applied	activation time may be applied in the common part of the ASP;		
	NOTE 1:	, , , , , , , , , , , , , , , , , , , ,		
	mapping/scheduling and contents of the System Information in general is done in one go			
	(i.e. there are no separate por	ts for	SIB data and configuration)	
SIConfig	SIScheduleConfig Type	opt		
BcchInfo	NB BcchInfo Type	opt		

## F.1.3.7 Paging\_Control

Primitive to configuration PCCH/PCH

#### NB\_PcchConfig\_Type

TTCN-3 Record	Туре		
Name	NB_PcchConfig_Type		
Comment	diversity else; RNTI: P-RNTI (TS 36.321, cla	tenna ause 7	mode when there is only one antenna configured, transmit
DciInfoPaging	NB DciDlInfoCommon Typ	opt	DCI format: N2, Paging (TS 36.212, clause 6.4.3.3)
NoOfDciRepetit ionsForDirectIn dication	integer	opt	Absolute number of NPDCCH repetitions (R) for direct indication

### F.1.3.8 NonAnchorCarrier\_Common

configuration of non-anchor carrier for paging and RACH procedure according to rel-14 enhancements

#### NB\_NonAnchorCarrier\_SearchSpaceType1CSS\_Type

TTCN-3 Union T	TTCN-3 Union Type			
Name	NB_NonAnchorCarrier_SearchSpaceType1CSS_Type			
Comment				
SameAsAnchor	Null Type	SS shall use the same Type1 common search space		
Carrier		configuration as for the anchor carrier (-> NPdcchConfig_Type)		
Explicit	NPdcchType1CommonSearchSp	to be used when test case requires different search space		
	ace Type	configuration for anchor and non-anchor configuration		

#### $NB\_NonAnchor Carrier\_Search Space Type 2CSS\_Type$

TTCN-3 Union T	TTCN-3 Union Type			
Name	NB_NonAnchorCarrier_SearchSpaceType2CSS_Type			
Comment				
SameAsAnchor	Null Type	SS shall use the same Type2 common search space		
Carrier		configuration as for the anchor carrier (-> NPdcchConfig_Type))		
Explicit	NPdcchType2CommonSearchSp	to be used when test case requires different search space		
	ace_Type	configuration for anchor and non-anchor configuration		

#### NB\_NonAnchorCarrierCommonDL\_Type

TTCN-3 Record	TTCN-3 Record Type			
Name	NB_NonAnchorCarrierCommonDL_Type			
Comment				
ld	integer		identifier to address the carrier to be used for paging (->	
			NB_PagingTrigger_Type)	
ConfigCommon	NB DL ConfigCommon N	opt	ASN.1 configuration as provided to the UE	
	B Type			
Type1CSS	NB_NonAnchorCarrier_Sea	opt	Type1CSS search space configuration to be applied by the SS	
	rchSpaceType1CSS Type		for the given non-anchor carrier	

#### NB\_NonAnchorCarrierCommonDL\_List\_Type

TTCN-3 Record of Type				
Name	ame NB_NonAnchorCarrierCommonDL_List_Type			
Comment				
record of NB_NonAnchorCarrierCommonDL_Type				

#### NB\_CarrierConfigCommonDL\_Type

TTCN-3 Union T	TTCN-3 Union Type		
Name	NB_CarrierConfigCommonDL_Type		
Comment			
Config	NB_NonAnchorCarrierCommonD		
	L List Type		
None	Null Type		

#### NB\_NpdcchCarrier\_Type

TTCN-3 Union Type			
Name	NB_NpdcchCarrier_Type		
Comment	to specify the DL carrier corresponding to the UL carrier on which the RACH preamble has been received		
AnchorCarrier	Null_Type	NPDCCCH on anchor carrier	
ld	integer	identifier of a DL non-anchor carrier carrying the NPDCCH	

#### NB\_NonAnchorCarrierCommonUL\_Type

TTCN-3 Record	TTCN-3 Record Type			
Name	NB_NonAnchorCarrierCommonUL_Type			
Comment				
Id	integer		identifier to indicate the carrier on which the UE has sent a RACH preamble (-> NB_RachPreamble_Type)	
ConfigCommon	NB_UL_ConfigCommon_N B_Type	opt	ASN.1 configuration as provided to the UE	
Type2CSS	NB NonAnchorCarrier Sea rchSpaceType2CSS Type	opt	Type2CSS search space configuration to be applied by the SS for the given non-anchor carrier	
NpdcchCarrierI d	NB NpdcchCarrier Type	opt	identifier of the corresponding DL carrier; NOTE 1: the DL carrier shall be the same as being addressed by npdcch-CarrierIndex in SIB22 NOTE 2: in general the number and order of carriers being configured at the SS and being contained in SIB22 does not need to be the same	

#### NB\_NonAnchorCarrierCommonUL\_List\_Type

TTCN-3 Record of Type					
Name	Name NB_NonAnchorCarrierCommonUL_List_Type				
Comment					
record of NB NonAnchorCarrierCommonUL Type					

#### NB\_CarrierConfigCommonUL\_Type

TTCN-3 Union Type			
Name	NB_CarrierConfigCommonUL_Type		
Comment			
Config	NB NonAnchorCarrierCommonU L List Type		
None	Null_Type		

## F.1.3.9 UE\_Specific\_Channel\_Configuration

#### NB\_DrxCtrl\_Type

TTCN-3 Union Type			
Name	NB_DrxCtrl_Type		
Comment	DRX configuration for connect	ted mode (TS 36.321, clause 5.7)	
None	Null_Type	DRX not configured	
Config	NB_DRX_Config_Type	DRX is configured as signalled to the UE; NOTE: the release branch of DRX-Config in general is not used for configuration of the SS	

#### NB\_CcchDcchDtchConfig\_Type

TTCN-3 Record Type			
Name	NB_CcchDcchDtchConfig_Type		
Comment			
DL	NB CcchDcchDtchConfigD L_Type	opt	Scheduling, parameters related to CCCH, DCCH and DTCH in DL
UL	NB_CcchDcchDtchConfigU L_Type	opt	Scheduling, parameters related to CCCH, DCCH and DTCH in UL
DrxCtrl	NB DrxCtrl Type	opt	DRX configuration as sent to the UE (or 'None' when the UE does not support connected mode DRX)

#### F.1.3.9.1 UE\_Specific\_Channel\_Configuration\_DL

Scheduling and other information for CCCH/DCCH/DTCH mapped to DL-SCH mapped to NPDSCH

#### NB\_DownlinkGapConfig\_Type

TTCN-3 Union Type			
Name	NB_DownlinkGapConfig_Type		
Comment	to specify DL gaps for NPDSCH according to TS 36.211 clause 10.2.3.4		
DownlinkGapC	DL_GapConfig_Type	DL gaps shall be used according to the DL gap configuration (TS	
onfig		36.331 clause 6.7.3.2)	
None	Null Type	there are no gaps in DL	

#### NB\_CcchDcchDtchConfigDL\_Type

TTCN-3 Record	TTCN-3 Record Type			
Name	NB_CcchDcchDtchConfigDL_Type			
Comment	configuration for CCCH/DCCH/DTCH mapped to DL-SCH mapped to NPDSCH RNTI: C-RNTI (TS 36.321, clause 7.1); all fields optional (omit = "keep as it is") since DCI format and modulation may be changed during a test; for initial configuration all fields are mandatory			
Dcilnfo	NB DciDlInfo Type opt			
GapConfig	NB_DownlinkGapConfig_Ty pe	opt	to specify the DL gap configuration for NPDSCH	

#### F.1.3.9.2 UE\_Specific\_Channel\_Configuration\_UL

Scheduling information for CCCH/DCCH/DTCH mapped to UL-SCH mapped to NPUSCH

#### NB\_CcchDcchDtchConfigUL\_Type

TTCN-3 Record	TTCN-3 Record Type			
Name	NB_CcchDcchDtchConfigU	L_Typ	oe e	
Comment	scheduling for CCCH/DCCH/DTCH mapped to UL-SCH mapped to NPUSCH NOTE 1: for definition of the possible UL grants the location of the NPUSCH (TS 36.211, clause 10.1.3) and the NPRACH (TS 36.211, clause 10.1.6) need to be taken into account; NOTE 2: In contrast to the DL where the scheduling can be done (with consideration of some restrictions) by SS on a per need basis in the UL the scheduling depends on information provided by the UE: e.g. BSR (buffer status report) see TS 36.523-3 clause 7.2 for further information.			
UplinkTimeAlig	UplinkTimeAlignment_Sync   opt   parameters to control automatic control of timing advance			
nment_Synch	h Type	-		
UESS_GrantSc	NB UESS GrantSchedulin	opt	UL grant allocation to be applied	
heduling	<u>q Type</u>			

## F.1.4 Cell\_Power\_Attenuation

#### NB\_CellAttenuationConfig\_Type

TTCN-3 Record Type			
Name	NB_CellAttenuationConfig_Type		
Comment			
CellId	NBIOT CellId Type		
Attenuation	Attenuation Type		
TimingInfo	TimingInfo Type	opt	

#### NB\_CellAttenuationList\_Type

TTCN-3 Record of Type					
Name NB_CellAttenuationList_Type					
Comment					
record of NB CellAttenuationConfig Type					

# F.1.5 Radio\_Bearer\_Configuration

Radio Bearer Configuration: SRBs/DRBs

#### NB\_PDCP\_TestModeConfig\_Type

TTCN-3 Union Type			
Name	NB_PDCP_TestModeConfig_Type		
Comment			
None	Null Type		
Transparent	Null Type	requires PDCP to be configured as transparent => - TTCN uses AS ciphering in both directions, employing the dummy ciphering algorithm - SS does not interpret, insert or remove PDCP headers - SS does not maintain PDCP sequence numbers and state variables	

#### NB\_PDCP\_RbConfig\_Type

TTCN-3 Union Type				
Name	NB_PDCP_RbConfig_Type			
Comment				
Srb	Null Type			
Drb	NB PDCP Config Type	PDCP-Configuration acc. to TS 36.331, clause 6.7.3.2		

#### NB\_PDCP\_ConfigInfo\_Type

TTCN-3 Record Type			
Name	NB_PDCP_ConfigInfo_Type		
Comment			
Rb	NB PDCP RbConfig Type	opt	mandatory for initial configuration; omit means "keep as it is"
TestMode	NB PDCP TestModeConfi	opt	mandatory for initial configuration; omit means "keep as it is"
	<u>g Type</u>		

#### NB\_PDCP\_Configuration\_Type

TTCN-3 Union Type				
Name	NB_PDCP_Configuration_Type			
Comment				
None	Null_Type	for SRB0 & SRB1bis no PDCP is configured;		
Config	NB PDCP ConfigInfo Type			

#### NB\_RadioBearerConfigInfo\_Type

TTCN-3 Record	TTCN-3 Record Type			
Name	NB_RadioBearerConfigInfo	_Туре		
Comment	semantics of omit: "keep as it	is"		
Pdcp	NB PDCP Configuration T	opt	for SRB0 & SRB1bis: "Pdcp.None:=true" mandatory for initial configuration; omit means "keep as it is"	
Rlc	NB_RLC_Configuration_Ty pe	opt	mandatory for initial configuration; omit means "keep as it is"	
LogicalChannel Id	LogicalChannelld Type	opt	DRBs: DTCH-LogicalChannelIdentity as for rb-MappingInfo in DRB-ToAddModifyList (according to 36.331 a value of 3 shall not be used in DRB-ToAddModifyList); SRBs: for SRBs specified configurations acc. to TS 36.331, clause 9.1.2 shall be applied: SRB1: ul-LogicalChannel-Identity = dl-LogicalChannel-Identity = 1 SRB1bis: ul-LogicalChannel-Identity = dl-LogicalChannel-Identity = 3 for SRB0 being mapped to CCCH the LCID is '00000'B acc. to TS 36.321, clause 6.2.1; mandatory for initial configuration; omit means "keep as it is"	
Mac	NB MAC Configuration Ty	opt		

#### NB\_RadioBearerConfig\_Type

TTCN-3 Union T	TTCN-3 Union Type			
Name	NB_RadioBearerConfig_Type			
Comment				
AddOrReconfig ure	NB_RadioBearerConfigInfo_Type	add / re-configure RB - CellId : identifier of the cell being configured		
		RoutingInfo : None TimingInfo : 'Now' in common cases		
Release	Null Type	ControlInfo : CnfFlag:=true; FollowOnFlag:=false (in general) release RB - CellId : identifier of the cell being configured		
		RoutingInfo : None TimingInfo : 'Now' in common cases ControlInfo : CnfFlag:=true; FollowOnFlag:=false (in general)		

#### NB\_RadioBearer\_Type

TTCN-3 Record Type			
Name	NB_RadioBearer_Type		
Comment			
ld	NB_RadioBearerId_Type		either for SRB or DRB
L2TestMode	IndicationAndControlMode_ Type	opt	to enable/disable L2 testmode: omit: "keep as it is"; "omit" in initial configuration means that L2 testmode is disabled enable: SS shall route uplink data to N_L2DATA port instead of N_SRB port disable: SS shall route uplink data to N_SRB port as usual
Config	NB RadioBearerConfig Ty		

#### NB\_RadioBearerList\_Type

TTCN-3 Record of Type		
Name	NB_RadioBearerList_Type	
Comment array of SRBs and/or DRBs		
record length (1tsc NB MaxRB) of NB RadioBearer Type		

## F.1.5.1 RLC\_Configuration

RLC configuration: radio bearer specific

#### **RLC\_Configuration: Basic Type Definitions**

TTCN-3 Basic Types		
NB_SS_RLC_TM_Type	Null Type	TM to configure SRB0; no parameters to be
		defined

#### NB\_RLC\_TestModeConfig\_Type

TTCN-3 Union Type			
Name	NB_RLC_TestModeConfig_Type		
Comment			
None	Null Type		

#### NB\_SS\_RLC\_AM\_Type

TTCN-3 Record Type			
Name	NB_SS_RLC_AM_Type		
Comment			
Tx	NB UL AM RLC Type	opt	the UE's UL setting to be used in SS's tx direction
Rx	NB_DL_AM_RLC_Type	opt	the UE's DL setting to be used in SS's rx direction

#### NB\_RLC\_RbConfig\_Type

TTCN-3 Union Type			
Name	NB_RLC_RbConfig_Type		
Comment			
AM	NB SS RLC AM Type		
TM	NB_SS_RLC_TM_Type	normally SRB0 only; may be used for test purposes also	

#### NB\_RLC\_Configuration\_Type

TTCN-3 Record	TTCN-3 Record Type				
Name	NB_RLC_Configuration_Type				
Comment					
Rb	NB RLC RbConfig Type	opt	mandatory for initial configuration; omit means "keep as it is"		
TestMode	NB_RLC_TestModeConfig_	opt	mandatory for initial configuration; omit means "keep as it is"		
	Type				

## F.1.5.2 MAC\_Configuration

MAC configuration: radio bearer specific configuration

#### NB\_MAC\_TestModeConfig\_Type

TTCN-3 Union Type				
Name	NB_MAC_TestModeConfig_Type	NB_MAC_TestModeConfig_Type		
Comment				
None	Null Type			
Transparent	Null Type	In UL and DL the SS' MAC layer is transparent i.e. SS does not		

#### NB\_MAC\_LogicalChannelConfig\_Type

TTCN-3 Record Type			
Name	NB_MAC_LogicalChannelConfig_Type		
Comment			
Priority	integer	logical channel priority for the DL as described in TS 36.321, clause 5.4.3.1 for the UL	

#### NB\_MAC\_Configuration\_Type

TTCN-3 Record	TTCN-3 Record Type		
Name	NB_MAC_Configuration_Type		
Comment			
LogicalChannel	NB MAC LogicalChannelC	opt	mandatory for initial configuration; omit means "keep as it is"
	onfig_Type		
TestMode	NB MAC TestModeConfig	opt	mandatory for initial configuration; omit means "keep as it is";
	<u>Type</u>		for none MAC tests "TestMode.None:=true"

# F.1.6 AS\_Security

Primitive for control of AS security

#### NB\_PdcpSQN\_Type

TTCN-3 Recor	TTCN-3 Record Type		
Name	NB_PdcpSQN_Type	NB_PdcpSQN_Type	
Comment			
Format	NB PdcpCountFormat Typ e	5 bit, 7 bit or 12 bit SQN	
Value	integer	SQN value (5 bit, 7 bit or 12 bit SQN) NOTE: in TTCN the test case writer is responsible to deal with potential overflows (e.g. there shall be a "mod 32", "mod 128" or "mod 4096" according to the format)	

#### NB\_PDCP\_ActTime\_Type

TTCN-3 Union T	TTCN-3 Union Type		
Name	NB_PDCP_ActTime_Type		
Comment	The sequence number in UL and DL for SRB1 should be one more than the present SQN, as Ciphering starts in UL and DL soon after SMC and SMComp; For DRBs it should be the present SQN		
None	Null_Type	No Activation time; to be used if Ciphering is not applied	
SQN	NB PdcpSQN Type	PDCP sequence number	

#### NB\_SecurityActTime\_Type

TTCN-3 Record Type		
Name	NB_SecurityActTime_Type	
Comment		
RadioBearerId	NB RadioBearerld Type	
UL	NB PDCP ActTime Type	
DL	NB PDCP ActTime Type	

## ${\bf NB\_SecurityActTimeList\_Type}$

TTCN-3 Record of Type		
Name	e NB_SecurityActTimeList_Type	
Comment		
record length (1tsc NB MaxRB) of NB SecurityActTime Type		

#### NB\_AS\_IntegrityInfo\_Type

TTCN-3 Recor	TTCN-3 Record Type		
Name	NB_AS_IntegrityInfo_Type		
Comment	for initial configuration activation time is not needed for integrity protection as all messages in DL after security activation are integrity protected; this means this ASP is invoked before transmission of Security mode command; if there is a integrity violation in UL SS shall set the IndicationStatus in the common ASP part to flag the integrity error (IndicationStatus.Error.Integrity.Pdcp := true); integrity to be provided for each SRB as per core spec		
Algorithm	IntegrityProtAlgorithm_Type		IntegrityProtAlgorithm_Type being defined in RRC ASN.1
KRRCint	B128_Key_Type		
ActTimeList	NB SecurityActTimeList Ty pe	opt	omit for initial configuration (i.e. all SRBs to be integrity protected immediately)

#### NB\_AS\_CipheringInfo\_Type

TTCN-3 Record	TTCN-3 Record Type			
Name	NB_AS_CipheringInfo_Type			
Comment				
Algorithm	EUTRA_ASN1_CipheringAl	CipheringAlgorithm_Type being defined in RRC ASN.1		
	gorithm r12 Type			
KRRCenc	B128 Key Type			
KUPenc	B128 Key Type	KUPenc is used by SS when DRBs are configured		
ActTimeList	NB SecurityActTimeList Ty	•		
	<u>pe</u>			

#### NB\_AS\_SecStartRestart\_Type

TTCN-3 Record	TTCN-3 Record Type			
Name	NB_AS_SecStartRestart_Type			
Comment				
Integrity	NB_AS_IntegrityInfo_Type	opt	optional to allow separated activation of integrity and ciphering; omit: keep as it is	
Ciphering	NB AS CipheringInfo Typ	opt	optional to allow separated activation of integrity and ciphering; omit: keep as it is	

## NB\_AS\_Security\_Type

TTCN-3 Union Type		
Name	NB_AS_Security_Type	
Comment	Security mode command procedure (TS 36.331, clause 5.3.4):	
	both SMC and SMComp are integrity protected	
	(nevertheless SS shall be able to cope with unprotected SM reject);	
	ciphering is started just after SMComp (acc. to TS 36.331, clause 5.3.4.3 and 5.3.1.1)	
StartRestart	NB AS SecStartRestart Type	information to start/restart AS security protection in the PDCP
Release	Null_Type	to release AS security protection in the PDCP

# F.1.7 Paging\_Trigger

#### NB\_PagingMessage\_Type

TTCN-3 Union Type		
Name	NB_PagingMessage_Type	
Comment		
Paging	PCCH_Message_NB	
DirectIndication	B8 Type	

#### NB\_PagingTrigger\_Type

TTCN-3 Record	TTCN-3 Record Type		
Name	NB_PagingTrigger_Type		
Comment	CellId: identifier of the cell where the UE is active RoutingInfo: None TimingInfo: Calculated paging occasion ControlInfo: CnfFlag:=false; FollowOnFlag:=false primitive to trigger transmission of a paging on the NPCCH at a calculated paging occasion (TS 36.304, clause 7); the paging occasion is calculated by TTCN and activation time is applied; as for BCCH Info acc. to TS 36.331, clause 9.1.1.3 "RRC will perform padding, if required due to the granularity of the TF signalling, as defined in 8.5."; therefore this needs to be done by the system simulator		
Paging	NB_PagingMessage_Type	10 by t	paging to be scheduled in the Type1 common search space beginning from the time given in the timing information of the common part of the ASP; the DCI is transmitted on the NPDCCH using P-RNTI
PagingCarrierId	integer	opt	When the UE supports paging on a non-anchor carrier and paging configuration for non-anchor carrier is provided in system information:  Id of the DL non-anchor carrier (-> NB_NonAnchorCarrierCommonDL_Type.Id) on which the SS shall do the paging; the SS configuration of the carrier with the given Id corresponds to the entry in dl-ConfigList-r14 of SIB22 which has the same carrier frequency; NOTE: it is up to TTCN implementation to determine the carrier which fulfils the equation given in TS 36.304 clause 7.1 to determine the paging carrier; omit when paging happens on anchor-carrier

## F.1.8 RLC\_Counts

Primitives to enquire RLC Counts AM\_VTS and AM\_VRR

#### NB\_RLC\_CountsInfoList\_Type

TTCN-3 Record Type		
Name	NB_RLC_CountsInf	oList_Type
Comment		
AM_VTS	integer	sequnce number for DL
AM VRR	integer	segunce number for UL

#### NB\_RLC\_CountsReq\_Type

TTCN-3 Union Type		
Name	NB_RLC_CountsReq_Type	
Comment		
Get	Null Type	Request RLC Counts
Set	NB RLC CountsInfoList Type	Set RLC Counts

#### NB\_RLC\_CountsCnf\_Type

TTCN-3 Union T	TTCN-3 Union Type		
Name	NB_RLC_CountsCnf_Type		
Comment			
Get	NB RLC CountsInfoList Type	VTS and VRR	
Set	Null_Type		

## F.1.9 PDCP\_Count

Primitives to enquire PDCP COUNT

#### NB\_PdcpCountFormat\_Type

TTCN-3 Enumerated Type		
Name	NB_PdcpCountFormat_Type	
Comment		
PdcpCount_Srb	27 bit HFN; 5 bit SQN	
PdcpCount_DrbShort SQN	25 bit HFN; 7 bit SQN	

#### NB\_PdcpCount\_Type

TTCN-3 Record	TTCN-3 Record Type		
Name	NB_PdcpCount_Type		
Comment			
Format	NB_PdcpCountFormat_Typ		
	<u>e</u>		
Value	PdcpCountValue Type		

#### NB\_PdcpCountInfo\_Type

TTCN-3 Record Type			
Name	NB_PdcpCountInfo_Type		
Comment	<ul> <li>when receiving or sending a values of Next_PDCP_RX_SI</li> </ul>	PDCF V resp	ct_PDCP_RX_SN resp. Next_PDCP_TX_SN are set to 0 P PDU the COUNT associated is established from the current . Next_PDCP_TX_SN PDCP_TX_SN are incremented afterwards
RadioBearerId	NB RadioBearerId Type		
UL	NB PdcpCount Type	opt	omit: keep as it is
DL	NB PdcpCount Type	opt	omit: keep as it is

#### NB\_PdcpCountInfoList\_Type

TTCN-3 Record of Type		
Name NB_PdcpCountInfoList_Type		
Comment		
record length (1tsc NB MaxRB) of NB PdcpCountInfo Type		

#### NB\_PdcpCountGetReq\_Type

TTCN-3 Union Type		
Name	NB_PdcpCountGetReq_Type	
Comment		
AllRBs	Null Type	return COUNT values for all RBs being configured
SingleRB	NB RadioBearerId Type	

#### NB\_PDCP\_CountReq\_Type

TTCN-3 Union	TTCN-3 Union Type		
Name	NB_PDCP_CountReq_Type		
Comment			
Get	NB PdcpCountGetReq Type	Request PDCP count for one or all RBs being configured at the PDCP	
Set	NB_PdcpCountInfoList_Type	Set PDCP count for one or all RBs being configured at the PDCP; list for RBs which's COUNT shall be manipulated	

#### NB\_PDCP\_CountCnf\_Type

TTCN-3 Union Type			
Name	NB_PDCP_CountCnf_Type		
Comment			
Get	NB PdcpCountInfoList Type	RBs in ascending order; SRBs first	
Set	Null_Type		

## F.1.10 L1\_MAC\_Test\_Mode

Primitive for control of L1/MAC Test Modes

#### NB\_L1Mac\_IndicationControl\_Type

TTCN-3 Record Type				
Name	NB_L1Mac_IndicationContr	NB_L1Mac_IndicationControl_Type		
Comment				
RachPreamble	IndicationAndControlMode Type	opt	To enable/disable reporting of NPRACH preamble received	
DPR	IndicationAndControlMode_ Type	opt	To enable/disable reporting of MAC DPR control elements	
HarqError	IndicationAndControlMode Type	opt	To enable/disable reporting of HARQ errors	
UL_HARQ	IndicationAndControlMode_ Type	opt	To enable/disable reporting of HARQ ACK/NACK	

# F.1.11 PTM\_Configuration

configuration of Point To Multipoint (PTM) according to rel-14 enhancements

#### **NBIOT\_ASP\_TypeDefs: Constant Definitions**

TTCN-3 Basic Types			
tsc_MaxSCMTCH_N	integer	64	Maximum number of SC-MTCHs
В			in one cell for NB-IoT

#### PTM\_Configuration: Basic Type Definitions

TTCN-3 Basic Types									
NPdcchType1ACommonS earchSpace_Type	NPDCCH_SC_MCCH_Config_NB_r14	parameters for Type1A common search space for SC-MCCH (Type1ACSS, TS 36.213 clause 16.6)							

#### NPdcchType2ACommonSearchSpace\_Type

TTCN-3 Record Type				
Name	NPdcchType2ACommonSe	NPdcchType2ACommonSearchSpace_Type		
Comment	parameters for Type2A comm	non se	arch space for SC-MTCH (Type2ACSS, TS 36.213 clause 16.6);	
NumRepetition	NPDCCH_NumRepetitions		Rmax for Type2A common search space; TS 36.213 clause 16.6	
S	SC MTCH Type			
StartSF	NPDCCH StartSF SC MT		G for Type2A common search space; TS 36.213 clause 16.6	
	CH_Type			
Offset	NPDCCH_Offset_SC_MTC		offset for Type2A common search space; TS 36.213 clause 16.6	
	H_Type			
Npdsch_MaxT	NPDCCH NPDSCH MaxT		Maximum NPDSCH TBS for the SC-MTCH	
BS	BS_SC_MTCH_Type			

#### NB\_SC\_MTCH\_Config\_Type

TTCN-3 Record	TTCN-3 Record Type		
Name	NB_SC_MTCH_Config_Type		
Comment			
GRnti	B16 Type		
ScMtchCarrier	NB_SC_MTCH_CarrierCon		
Config	fig_Type		
ScMtchSchedul	SC_MTCH_SchedulingInfo	opt	
ingInfo	_NB_r14		

#### NB\_SC\_MTCH\_Info\_Type

TTCN-3 Record	TTCN-3 Record Type		
Name	NB_SC_MTCH_Info_Type		
Comment			
Type2ACSS	NPdcchType2ACommonSe archSpace_Type		parameters for Type2A common search space
ScMrbId	SC MRB Identity Type		
Config	NB_SC_MTCH_Config_Typ e		

#### NB\_SC\_MTCH\_InfoList\_Type

TTCN-3 Record of Type		
Name	NB_SC_MTCH_InfoList_Type	
Comment		
record length(1 tsc MaxSCMTCH NB) of NB SC MTCH Info Type		

## NB\_SC\_MCCH\_Config\_Type

TTCN-3 Record	TTCN-3 Record Type			
Name	NB_SC_MCCH_Config_Type	е		
Comment				
Type1ACSS	NPdcchType1ACommonSe		parameters for Type1A common search space	
ScMcchCarrier	archSpace_Type  NB_SC_MCCH_CarrierCon			
Config	fig Type			
ScMcchRepetiti	NB SC MCCH Repetition			
onPeriod	Period_Type			
ScMcchOffset	NB SC MCCH Offset Typ			
	<u>e</u>			
ScMcchModific	NB SC MCCH Modificatio			
ationPeriod	nPeriod Type			
ScMcchSchedu	NB SC MCCH Scheduling	opt		
lingInfo	Info_Type			

## NB\_SCPTM\_Config\_Type

TTCN-3 Record	TTCN-3 Record Type			
Name	NB_SCPTM_Config_Type			
Comment		all fields are optional to allow single modifications; in case of reconfiguration OMIT means 'keep configuration as it is'		
ScMcchConfig	NB SC MCCH Config Ty pe	opt	SC-MCCH scheduling configuration on NPDCCH as per SystemInformationBlockType20-NB acc. to TS 36.331 cl 9.1.1.7 there is no PDCP and SC-MCCH uses the RLC-UM mode configuration/scheduling and contents of the SC-MCCH Information is done in one go (i.e. there are no separate ports for SC-MCCH data and configuration)	
ScptmConfigur ation	SCPTMConfiguration_NB_r 14	opt	Message containing SC-MTCH configuration to be broadcasted on SC-MCCH	
ScMtchInfoList	NB SC MTCH InfoList Ty pe	opt	Configure/release SC-MTCH SC-MRB	

## NB\_PTM\_Config\_Type

TTCN-3 Record Type			
Name	NB_PTM_Config_Type		
Comment			
ScptmConfig	NB_SCPTM_Config_Type		PTM services are provided via SC-PTM

# F.1.12 System\_Interface

#### NB\_SYSTEM\_CTRL\_REQ

TTCN-3 Reco	TTCN-3 Record Type			
Name	NB_SYSTEM_CTRL_REQ			
Comment				
Common	NB ReqAspCommonPart Type	TimingInfo depends on respective primitive:		
Request	NB SystemRequest Type	- Cell TimingInfo: 'now' (in general) - CellAttenuationList TimingInfo: 'now' (in general, but activation time may be used also) - RadioBearerList TimingInfo: 'now' in general; activation time may be used in special case for release and/or reconfiguration of one or several RBs:		

#### NB\_SYSTEM\_CTRL\_CNF

TTCN-3 Record Type			
Name	NB_SYSTEM_CTRL_CNF		
Comment			
Common	NB_CnfAspCommonPart_T vpe		TimingInfo is ignored by TTCN (apart from EnquireTiming) => SS may set TimingInfo to "None"
Confirm	NB SystemConfirm Type		, ,

#### NB\_SYSTEM\_IND

TTCN-3 Record	TTCN-3 Record Type			
Name	NB_SYSTEM_IND			
Comment				
Common	NB_IndAspCommonPart_T		The SS shall provide TimingInfo (HSFN + SFN + subframe	
	<u>ype</u>		number) depending on the respective indication:	
Indication	NB SystemIndication Type			

#### NBIOT\_SYSTEM\_PORT

TTCN-3 Port Type		
Name	NBIOT_SYSTEM_PORT	
Comment	NBIOT PTC: Port for system configuration	
out	NB SYSTEM CTRL REQ	
in	NB SYSTEM CTRL CNF	

#### NBIOT\_SYSIND\_PORT

TTCN-3 Port Type		
Name	NBIOT_SYSIND_PORT	
Comment	NBIOT PTC: Port for system indications	
in	NB SYSTEM IND	

# F.2 NBIOT\_ASP\_SrbDefs

# F.2.1 SRB\_DATA\_ASPs

ASP Definitions to send/receive peer-to-peer messages on SRBs

#### NB\_C\_Plane\_Request\_Type

TTCN-3 Reco	TTCN-3 Record Type				
Name	NB_C_Plane_Request_Type				
Comment		RRC and/or NAS PDU to be send to the UE; Note: it may be necessary to allow more than one NAS PDU (-> "record of")			
Rrc		opt	omit: NAS message shall be present; NAS message shall be sent in DLInformationTransfer present: if NAS message is present also, (piggybacked) NAS PDU shall be security protected (if necessary) and inserted in RRC PDU's DedicatedInfoNAS		
Nas	NAS_MSG_RequestList_Ty pe	opt	omit: RRC message shall be present; RRC message does not contain (piggybacked) NAS PDU present: if RRC message is omitted => NAS message shall be sent embedded in DLInformationTransfer if RRC message is present => NAS message is piggybacked in RRC message in case of RRC message is sent on CCCH, NAS message shall be omitted		

#### NB\_C\_Plane\_Indication\_Type

TTCN-3 Reco	TTCN-3 Record Type				
Name	NB_C_Plane_Indication_Typ	NB_C_Plane_Indication_Type			
Comment	RRC and/or NAS PDU to be re	RRC and/or NAS PDU to be received from the UE;			
	Note: it may be necessary to a	allow i	more than one NAS PDU (-> "record of")		
Rrc	NB_RRC_MSG_Indication_	opt	omit: NAS message shall be present; NAS message is		
	<u>Type</u>		received in ULInformationTransfer		
			present: if NAS message is present also, DedicatedInfoNAS		
			contains unstructured and		
			ciphered NAS message and the NAS message is the		
			deciphered message in structured format		
Nas	NAS_MSG_IndicationList_T	opt	omit: RRC message shall be present; RRC message does not		
	ype		contain (piggybacked) NAS PDU		
			present: if RRC message is omitted => NAS message has been		
			received in ULInformationTransfer		
			if RRC message is present => NAS message has been		
			piggybacked in RRC message		

#### NB\_SRB\_COMMON\_REQ

TTCN-3 Reco	TTCN-3 Record Type			
Name	NB_SRB_COMMON_REQ			
Comment	common ASP to send PDUs to	o SRB0, SRB1 or SRB1bis		
Common	NB ReqAspCommonPart Type	CellId identifier of the cell RoutingInfo SRB0, SRB1, SRB1bis TimingInfo Now in normal cases; For latency tests TimingInfo can be set to the SFN/subframe in which the RRC messages shall be sent out (in this case and if the RRC PDU is too long to be sent in one TTI the TimingInfo corresponds to the first TTI) ControlInfo CnfFlag:=false; FollowOnFlag true: Indicates that the message(s) to be sent on the same TTI will follow NOTE 1: When FollowOnFlag is true, TimingInfo shall always be "Now". Otherwise SS shall produce an error NOTE 2: the follow on flag applies only for messages of the same SRB false: Indicates that no more message(s) will follow		
Signalling	NB C Plane Request Typ e			

#### NB\_SRB\_COMMON\_IND

TTCN-3 Record Type			
Name	NB_SRB_COMMON_IND		
Comment	common ASP to receive PDUs	from SRB0, SRB1 or SRB1bis	
Common	NB_IndAspCommonPart_T ype	CellId identifier of the cell RoutingInfo SRB0, SRB1, SRB1bis TimingInfo time when message has been received (as received from the SS by the NAS emulator)	
Signalling	NB C Plane Indication Ty		

# F.2.2 Port\_Definitions

#### NBIOT\_SRB\_PORT

TTCN-3 Port Typ	TTCN-3 Port Type		
Name	NBIOT_SRB_PORT		
Comment	NBIOT PTC: Port for Sending/Receiving data on SRBs		
out	NB SRB COMMON REQ		
in	NB SRB COMMON IND		

#### NASEMU\_NBIOT\_SRB\_PORT

TTCN-3 Port Type			
Name	NASEMU_NBIOT_SRB_PORT		
Comment	NASEMU PTC: Port for Sending/Red	ceiving data on SRBs (interface to NBIOT PTC)	
out	NB SRB COMMON IND		
in	NB SRB COMMON REQ		

# F.3 NBIOT\_ASP\_L2DataDefs

# F.3.1 System\_Interface

#### NB\_L2\_DATA\_REQ

TTCN-3 Reco	rd Type	
Name	NB_L2_DATA_REQ	
Comment	common ASP to send L2 data	
Common	NB_ReqAspCommonPart_ Type	CellId: identifier of the cell RoutingInfo: SRB/DRB id TimingInfo: starting point when to start sending sequence of data PDUs e.g. SFN = X, subframe number = x; L2Data.SubframeDataList[i].SubframeOffset := offset_i; => L2Data.SubframeDataList[i].PduSduList shall be scheduled in the next search space after SFN = X + ((x + offset_i) / 10); subframe number = (x + offset_i) % 10 ControlInfo: CnfFlag:=false; FollowOnFlag:=false
L2Data	L2Data Request Type	

#### NB\_L2\_DATA\_IND

TTCN-3 Record	TTCN-3 Record Type			
Name	NB_L2_DATA_IND			
Comment	common ASP to receive L2 da	ata		
Common	NB IndAspCommonPart T ype		CellId: identifier of the cell RoutingInfo: SRB/DRB id TimingInfo: time when message has been received according to clause 7A.6 of TS 36.523-3	
L2Data	L2Data Indication Type			

#### NBIOT\_L2DATA\_PORT

TTCN-3 Port Type		
Name	NBIOT_L2DATA_PORT	
Comment		
out	NB L2 DATA REQ	
in	NB L2 DATA IND	

# F.4 EUTRA\_NB\_ASP\_L2DataDefs

ASP interface for DRBs

# F.4.1 PDU\_TypeDefs

# F.4.1.1 MAC\_PDU

### MAC\_PDU: Basic Type Definitions

TTCN-3 Basic Types		
MAC_CTRL_C_RNTI_Typ	C_RNTI	TS 36.321, clause 6.1.3.2
е		
MAC_CTRL_ContentionR esolutionId_Type	ContentionResolutionId Type	TS 36.321, clause 6.1.3.4 fix 48-bit size; consists of a single field defined UE Contention Resolution Identity (first 48 bits of the uplink CCCH SDU transmitted by MAC)
MAC_CTRL_TimingAdvan ce_Type	B8_Type	TS 36.321, clause 6.1.3.5 indicates the amount of timing adjustment in 0.5 ms that the UE has to apply; the length of the field is 8 bits
MAC_SDU_Type	octetstring	

#### MAC\_PDU\_Length\_Type

TTCN-3 Reco	rd Type	
Name	MAC_PDU_Length_Type	
Comment	NOTE: since F and L field are either both present or both omitted they are put into this record; to allow homogeneous (direct) encoding the PDU length is not defined as union; TTCN-3 does allow length restrictions to one length or a range of length but not to two specific lengthes; further restriction may be achieved by appropriate templates (parameter either 7 or 15 bit)	
Format	F: The Format field indicates the size of the Length field as indicated in table 6.2.1-3. There is one F field per MAC PDU subheader except for the last subheader and sub-headers corresponding to fixed-sized MAC control elements. The size of the F field is 1 bit. If the size of the MAC SDU or MAC control element is less than 128 bytes, the UE shall set the value of the F field to 0, otherwise the UE shall set it to 1	
Value	L: The Length field indicates the length of the corresponding MAC SDU or MAC control element in bytes. There is one L field per MAC PDU subheader except for the last subheader and sub-headers corresponding to fixed-sized MAC control elements. The size of the L field is indicated by the F field	

## MAC\_PDU\_SubHeader\_Type

TTCN-3 Recor	TTCN-3 Record Type		
Name	MAC_PDU_SubHeader_Type		
Comment			
Reserved	B2 Type		Reserved bits
Extension	<u>B1 Type</u>		E: The Extension field is a flag indicating if more fields are present in the MAC header or not. The E field is set to "1" to indicate another set of at least R/R/E/LCID fields. The E field is set to "0" to indicate that either a MAC SDU, a MAC control element or padding starts at the next byte
LCID	B5_Type		LCID: The Logical Channel ID field identifies the logical channel instance of the corresponding MAC SDU or the type of the corresponding MAC control element or padding as described in tables 6.2.1-1 and 6.2.1-2 for the DL and UL-SCH respectively. There is one LCID field for each MAC SDU, MAC control element or padding included in the MAC PDU. The LCID field size is 5 bits; NOTE: In case of DRX command the sub-header corresponds to a control element of length zero (i.e. there is no control element)
Length	MAC PDU Length Type	opt	

## MAC\_Header\_Type

TTCN-3 Record of Type		
Name	MAC_Header_Type	
Comment		
record of MAC PDU SubHeader Type		

#### MAC\_CTRL\_ShortBSR\_Type

TTCN-3 Record	Туре
Name	MAC_CTRL_ShortBSR_Type
Comment	TS 36.321, clause 6.1.3.1
LCG	B2 Type
Value	B6 Type

#### MAC\_CTRL\_LongBSR\_Type

<b>TTCN-3 Record</b>	Туре	
Name	MAC_CTRL_LongBSR_Type	
Comment	TS 36.321, clause 6.1.3.1	
Value_LCG1	B6 Type	
Value_LCG2	B6_Type	
Value_LCG3	B6 Type	
Value_LCG4	B6 Type	

#### MAC\_CTRL\_PowerHeadRoom\_Type

TTCN-3 Reco	ord Type
Name	MAC_CTRL_PowerHeadRoom_Type
Comment	TS 36.321, clause 6.1.3.6
Reserved	B2 Type
Value	B6 Type

#### MAC\_CTRL\_ElementList\_Type

TTCN-3 Set Type	е		
Name	MAC_CTRL_ElementList_T	уре	
Comment	NOTE 1: for simplicication UL and DL are not distinguished even though the control elements are either UL or DL		
	NOTE 2:		
	type is defined as set: the ord		
	nevertheless the ordering is w		
	•		y case necessary to evaluate the sub-header information in order
	to encode/decode the payload	d	
ShortBSR	MAC CTRL ShortBSR Ty	opt	UL only
	<u>pe</u>		
LongBSR	MAC CTRL LongBSR Typ	opt	UL only
	<u>e</u>		
C_RNTI	MAC_CTRL_C_RNTI_Type	opt	UL only
ContentionRes	MAC_CTRL_ContentionRe	opt	DL only
olutionID	solutionId_Type	_	
TimingAdvance	MAC CTRL TimingAdvanc	opt	DL only
D 11 1D	e_Type		
PowerHeadRo	MAC_CTRL_PowerHeadRo	opt	UL only
om	om Type		Disabo
ScellActDeact	MAC CTRL ScellActDeact	opt	DL only
FytDowarHood	Type  MAC CTPL FytPowerHee	ont	LIL only Only one among DowerLlondroom, ExtDowerLlondroom
ExtPowerHead Room	MAC_CTRL_ExtPowerHeadRoom Type	opt	UL only. Only one among PowerHeadroom, ExtPowerHeadroom
		ont	and DC_PowerHeadRoom may be present
DC_PowerHea dRoom	MAC CTRL DC PowerHe	opt	UL only. Only one among PowerHeadroom, ExtPowerHeadroom
unoon	adRoom_Type		and DC_PowerHeadRoom may be present

#### MAC\_SDUList\_Type

TTCN-3 Record of Type		
Name	MAC_SDUList_Type	
Comment		
record of MAC SDU Type		

#### MAC\_PDU\_Type

TTCN-3 Record	TTCN-3 Record Type		
Name	MAC_PDU_Type		
Comment			
Header	MAC Header Type		list of MAC PDU SubHeaders corresponding to MAC control elements and MAC SDUs
CtrlElementList	MAC_CTRL_ElementList_T ype	opt	Mac control elements; acc. to TS 36.321, clause 6.1.2 "MAC control elements, are always placed before any MAC SDU."
SduList	MAC SDUList Type	opt	MAC SDUs, which can typically be RLC PDUs
Padding	octetstring	opt	Octet aligned Padding if more than or equal to 2 bytes

#### MAC\_PDUList\_Type

TTCN-3 Record of Type		
Name	MAC_PDUList_Type	
Comment		
record of MAC_PDU_Type		

## F.4.1.2 RLC\_PDU

#### **RLC\_PDU: Basic Type Definitions**

TTCN-3 Basic Types		
RLC_SDU_Type	octetstring	

#### RLC\_PDU\_Type

TTCN-3 Union T	TTCN-3 Union Type		
Name	RLC_PDU_Type		
Comment			
TMD	RLC_TMD_PDU_Type		
UMD	RLC UMD PDU Type		
AMD	RLC AMD PDU Type		
AMD_Ext	RLC AMD PDU Ext Type		
AMD_SegExt	RLC AMD PDU SegExt Type		
Status	RLC AM StatusPDU Type		
Status_Ext	RLC AM StatusPDU Ext Type		

#### RLC\_PDUList\_Type

TTCN-3 Record of Type			
Name RLC_PDUList_Type			
Comment			
record of RLC_PDU_Type			

## RLC\_SDUList\_Type

TTCN-3 Record of Type			
Name RLC_SDUList_Type			
Comment			
record of RLC SDU Type			

#### F.4.1.2.1 Common

RLC PDU definition: common AM/UM field definitions

#### **Common: Basic Type Definitions**

TTCN-3 Basic Types				
TTCN-3 Basic Types RLC_FramingInfo_Type	B2 Type	00 - First byte of the Data field corresponds to the first byte of a RLC SDU. Last byte of the Data field corresponds to the last byte of a RLC SDU. 01 - First byte of the Data field corresponds to the first byte of a RLC SDU. Last byte of the Data field does not correspond to the last byte of a RLC SDU. 10 - First byte of the Data field does not correspond to the first byte of a RLC SDU. Last byte of the Data field does not correspond to the first byte of a RLC SDU. Last byte of the Data field corresponds to the last byte of a RLC SDU. 11 - First byte of the Data field does not		
		,		

## RLC\_LengthIndicator\_LI11\_Type

TTCN-3 Record Type			
Name	RLC_LengthIndicator_LI11_Type		
Comment			
Extension	B1 Type	O - Data field follows from the octet following the LI field following this E field  1 - A set of E field and LI field follows from the bit following the LI field following this E field	
LengthIndicator	B11_Type	Length Indicator	

## RLC\_LengthIndicator\_LI15\_Type

TTCN-3 Record Type			
Name	RLC_LengthIndicator_LI15_Type		
Comment			
Extension	B1_Type	<ul> <li>0 - Data field follows from the octet following the LI field following this E field</li> <li>1 - A set of E field and LI field follows from the bit following the LI field following this E field</li> </ul>	
LengthIndicator	B15_Type	15 bit Length Indicator	

#### RLC\_LI11\_List\_Type

TTCN-3 Record of Type			
Name	RLC_LI11_List_Type		
Comment			
record of RLC_LengthIndicator_LI11_Type			

## RLC\_LI15\_List\_Type

TTCN-3 Record of Type			
Name RLC_LI15_List_Type			
Comment			
record of RLC LengthIndicator LI15 Type			

#### RLC\_LI\_List\_Type

TTCN-3 Union Type		
Name	RLC_LI_List_Type	
Comment		
LI11	RLC LI11 List Type	
LI15	RLC LI15 List Type	

#### RLC\_PDU\_Header\_FlexPart\_Type

TTCN-3 Record Type			
Name	RLC_PDU_Header_FlexPart_Type		
Comment	Flexible part of the header with a number of K LIs		
LengthIndicator	RLC LI List Type List of E, LI fields		
Padding	B4 Type optional 4 bit padding present in case of odd number of LI's		

### F.4.1.2.2 TM\_Data

RLC PDU definition: UM (TS 36.322, clause 6.2.1.2)

#### **TM\_Data: Basic Type Definitions**

TTCN-3 Basic Types				
RLC_TMD_PDU_Type	octetstring	TS 36.322, clause 6.2.1.2		

#### F.4.1.2.3 UM\_Data

RLC PDU definition: UM (TS 36.322, clause 6.2.1.3)

NOTE:

To allow direct encoding the definition for RLC UM Data PDU is split into data PDU with 5/10 bit sequence number

#### **UM\_Data: Basic Type Definitions**

TTCN-3 Basic Types				
RLC_DataField_Type	octetstring	restrictions imposed from LI size of 11 bits is		
		not applicable when the LI's are not present		

#### RLC\_UMD\_Header\_FixPartShortSN\_Type

TTCN-3 Record	TTCN-3 Record Type			
Name	RLC_UMD_Header_FixPartShortSN_Type			
Comment	TS 36.322, clause 6.2.1.3 Figure 6.2.1.3-1, 6.2.1.3-3 and 6.2.1.3-4); one octet			
FramingInfo	RLC_FramingInfo_Type	2 bits FI		
Extension	B1 Type	1 bit E		
SequenceNum ber	B5 Type	5 bits SN		

#### RLC\_UMD\_Header\_FixPartLongSN\_Type

TTCN-3 Record	TTCN-3 Record Type		
Name	RLC_UMD_Header_FixPartLongSN_Type		
Comment	TS 36.322, clause 6.2.1.3 Fig	ure 6.	2.1.3-2, 6.2.1.3-5 and 6.2.1.3-6);
	two octets		
Reserved	B3 Type		3 bits reserved
FramingInfo	RLC_FramingInfo_Type		2 bits FI
Extension	B1_Type		1 bit E
SequenceNum	B10_Type		10 bits SN
ber			

#### RLC\_UMD\_HeaderShortSN\_Type

TTCN-3 Record	TTCN-3 Record Type		
Name	RLC_UMD_HeaderShortSN_	Type	
Comment			
FixPart	RLC UMD Header FixPart		
	ShortSN Type		
FlexPart	RLC PDU Header FlexPa	opt	
	rt_Type		

#### RLC\_UMD\_HeaderLongSN\_Type

TTCN-3 Record	TTCN-3 Record Type		
Name	RLC_UMD_HeaderLongSN_	Туре	
Comment			
FixPart	RLC_UMD_Header_FixPart		
	LongSN Type		
FlexPart	RLC PDU Header FlexPa	opt	
	<u>rt_Type</u>		

## RLC\_DataFieldList\_Type

TTCN-3 Record of Type		
Name	RLC_DataFieldList_Type	
Comment	nt One to one correspondence with sub headers (LengthIndicatorList_Type)	
record of RLC_DataField_Type		

#### RLC\_UMD\_PDU\_ShortSN\_Type

TTCN-3 Record	TTCN-3 Record Type		
Name	RLC_UMD_PDU_ShortSN_Type		
Comment			
Header	RLC UMD HeaderShortSN _Type		
Data	RLC_DataFieldList_Type		

#### RLC\_UMD\_PDU\_LongSN\_Type

TTCN-3 Record Type		
Name	RLC_UMD_PDU_LongSN_Type	
Comment		
Header	RLC_UMD_HeaderLongSN _Type	
Data	RLC DataFieldList Type	

#### RLC\_UMD\_PDU\_Type

TTCN-3 Union Type		
Name	RLC_UMD_PDU_Type	
Comment		
ShortSN	RLC UMD PDU ShortSN Type	
LongSN	RLC UMD PDU LongSN Type	

### F.4.1.2.4 AM\_Data

RLC PDU definition: AM (TS 36.322, clause 6.2.1.4 and 6.2.1.5)

#### RLC\_AMD\_Header\_FixPart\_Type

TTCN-3 Record	TTCN-3 Record Type			
Name	RLC_AMD_Header_FixPart_1	RLC_AMD_Header_FixPart_Type		
Comment	TS 36.322, clause 6.2.1.4 Figure 6.2.1.4-1, 6.2.1.4-2 and 6.2.1.4-3); 2 or 4 octets (AMD PDU or AMD PDU segment)			
D_C	B1 Type		0 - Control PDU 1 - Data PDU	
ReSeg	B1_Type		0 - AMD PDU 1 - AMD PDU segment	
Poll	B1 Type		O - Status report not requested     1 - Status report is requested	
FramingInfo	RLC FramingInfo Type		2 bit FI	
Extension	B1_Type		1 bit E	
SN	B10 Type		Sequence number	

#### RLC\_AMD\_Header\_FixPartExt\_Type

TTCN-3 Recor	TTCN-3 Record Type		
Name	RLC_AMD_Header_FixPart	RLC_AMD_Header_FixPartExt_Type	
Comment	TS 36.322, clause 6.2.1.4 Fig	gure 6.2.1.4-1a, 6.2.1.4-2a and 6.2.1.4-3a);	
	3 octets		
D_C	B1_Type	0 - Control PDU	
		1 - Data PDU	
ReSeg	B1 Type	0 - AMD PDU	
		1 - AMD PDU segment	
Poll	B1_Type	0 - Status report not requested	
		1 - Status report is requested	
FramingInfo	RLC FramingInfo Type	2 bit FI	
Extension	B1 Type	1 bit E	
Reserved	B2 Type	2 reserved bits	
SN_Ext	B16 Type	Sequence number	

#### RLC\_AMD\_Header\_FixPartSegExt\_Type

TTCN-3 Record Type		
Name	RLC_AMD_Header_FixPartSegExt_Type	
Comment	TS 36.322, clause 6.2.1.5 Figure	e 6.2.1.5-1a);
	5 octets	
D_C	B1 Type	0 - Control PDU
		1 - Data PDU
ReSeg	B1 Type	0 - AMD PDU
-		1 - AMD PDU segment
Poll	B1 Type	0 - Status report not requested
		1 - Status report is requested
FramingInfo	RLC_FramingInfo_Type	2 bit FI
Extension	B1 Type	1 bit E
LastSegmentFl	B1 Type	0 - Last byte of the AMD PDU segment does not correspond to
ag		the last byte of an AMD PDU
		1 - Last byte of the AMD PDU segment corresponds to the last
		byte of an AMD PDU
Reserved	B1 Type	1 reserved bit
SN_Ext	B16 Type	Sequence number

## RLC\_AMD\_Header\_SegmentPart\_Type

TTCN-3 Record Type		
Name	RLC_AMD_Header_SegmentPart_Type	
Comment	AMD PDU segment related in	fo in PDU header acc. TS 36.322, clause 6.2.1.5
LastSegmentFl ag	B1 Type	<ul><li>0 - Last byte of the AMD PDU segment does not correspond to the last byte of an AMD PDU</li><li>1 - Last byte of the AMD PDU segment corresponds to the last byte of an AMD PDU</li></ul>
SegOffset	B15 Type	The SO field indicates the position of the AMD PDU segment in bytes within the original AMD PDU.  Specifically, the SO field indicates the position within the Data field of the original AMD PDU to which the first byte of the Data field of the AMD PDU segment corresponds to.

#### RLC\_AMD\_Header\_SegmentPartExt\_Type

TTCN-3 Record Type		
Name	RLC_AMD_Header_SegmentPartExt_Type	
Comment	AMD PDU segment related info in PDU header acc. TS 36.322, clause 6.2.1.5	
SegOffset	B16 Type	The SO field indicates the position of the AMD PDU segment in bytes within the original AMD PDU.  Specifically, the SO field indicates the position within the Data field of the original AMD PDU to which the first byte of the Data field of the AMD PDU segment corresponds to.

#### RLC\_AMD\_Header\_Type

TTCN-3 Record Type			
Name	RLC_AMD_Header_Type		
Comment			
FixPart	RLC AMD Header FixPart Type		
SegmentPart	RLC AMD Header Segme ntPart Type	opt	present in case of AMD Seg PDU only
FlexPart	RLC PDU Header FlexPa	opt	

#### RLC\_AMD\_HeaderExt\_Type

TTCN-3 Record	TTCN-3 Record Type		
Name	RLC_AMD_HeaderExt_Type	)	
Comment			
FixPartExt	RLC AMD Header FixPart		
	Ext Type		
FlexPart	RLC_PDU_Header_FlexPa	opt	
	rt Type		

#### RLC\_AMD\_HeaderSegExt\_Type

TTCN-3 Record	TTCN-3 Record Type			
Name	RLC_AMD_HeaderSegExt_	RLC_AMD_HeaderSegExt_Type		
Comment				
FixPartSegExt	RLC AMD Header FixPart			
	SegExt Type			
SegmentPart	RLC AMD Header Segme	opt	present in case of AMD Seg PDU only	
	ntPartExt_Type			
FlexPart	RLC_PDU_Header_FlexPa	opt		
	rt Type			

#### RLC\_AMD\_PDU\_Type

TTCN-3 Record Type		
Name	RLC_AMD_PDU_Type	
Comment		
Header	RLC AMD Header Type	
Data	RLC DataFieldList Type	

#### RLC\_AMD\_PDU\_Ext\_Type

TTCN-3 Record	TTCN-3 Record Type		
Name	RLC_AMD_PDU_Ext_Type		
Comment			
HeaderExt	RLC AMD HeaderExt Typ		
	<u>e</u>		
Data	RLC_DataFieldList_Type		

#### RLC\_AMD\_PDU\_SegExt\_Type

TTCN-3 Record	TTCN-3 Record Type		
Name	RLC_AMD_PDU_SegExt_Type		
Comment			
HeaderSegExt	RLC AMD HeaderSegExt		
	Type		
Data	RLC_DataFieldList_Type		

### F.4.1.2.5 AM\_Status

AM Status PDU (TS 36.322, clause 6.2.1.6)

#### **AM\_Status: Basic Type Definitions**

TTCN-3 Basic Types				
RLC_Status_Padding_Ty	bitstring length (17)	NOTE:		
pe		in TTCN-3 length restriction cannot be done		
		inline in record definition		
		=> explicit type definition necessary		

#### RLC\_Status\_ACK\_Type

TTCN-3 Record	TTCN-3 Record Type		
Name	RLC_Status_ACK_Type		
Comment			
ACK_SN	B10 Type	Acknowledgement SN (TS 36.322, clause 6.2.2.14)	
Extn1	B1 Type	0 - a set of NACK_SN, E1 and E2 does not follow.	
		1 - a set of NACK_SN, E1 and E2 follows.	

#### RLC\_Status\_ACK\_Ext\_Type

TTCN-3 Record Type			
Name	RLC_Status_ACK_Ext_Type		
Comment			
ACK_SN_Ext	B16 Type	Acknowledgement SN (TS 36.322, clause 6.2.2.14)	
Extn1	B1 Type	0 - a set of NACK_SN, E1 and E2 does not follow.	
		1 - a set of NACK_SN, E1 and E2 follows.	

## RLC\_Status\_SegOffset\_Type

TTCN-3 Reco	rd Type	
Name	RLC_Status_SegOffset_Ty	pe
Comment		
Start	B15_Type	SOstart field indicates the position of the first byte of the portion of the AMD PDU in bytes within the Data field of the AMD PDU
End	B15 Type	SOend field indicates the position of the last byte of the portion of the AMD PDU in bytes within the Data field of the AMD PDU. The special SOend value '111111111111111B is used to indicate that the missing portion of the AMD PDU includes all bytes to the last byte of the AMD PDU

#### RLC\_Status\_SegOffset\_Ext\_Type

TTCN-3 Record Type			
Name	RLC_Status_SegOffse	RLC Status SegOffset Ext Type	
Comment	_	•	
Start	B16 Type	SOstart field indicates the position of the first byte of the portion of the AMD PDU in bytes within the Data field of the AMD PDU	
End	B16_Type	SOend field indicates the position of the last byte of the portion of the AMD PDU in bytes within the Data field of the AMD PDU. The special SOend value '1111111111111111B is used to indicate that the missing portion of the AMD PDU includes all bytes to the last byte of the AMD PDU	

#### RLC\_Status\_NACK\_Type

TTCN-3 Record	TTCN-3 Record Type			
Name	RLC_Status_NACK_Type			
Comment				
NACK_SN	B10 Type			
Extn1	B1 Type		0 - A set of NACK_SN, E1 and E2 does not follow.	
			1 - A set of NACK_SN, E1 and E2 follows.	
Extn2	B1_Type		0 - A set of SOstart and SOend does not follow for this	
			NACK_SN.	
			1 - A set of SOstart and SOend follows for this NACK_SN.	
SO	RLC Status SegOffset Ty	opt		
	<u>pe</u>	-		

#### RLC\_Status\_NACK\_List\_Type

TTCN-3 Record of Type		
Name	RLC_Status_NACK_List_Type	
Comment		
record of RLC_Status_NACK_Type		

#### RLC\_Status\_NACK\_Ext\_Type

TTCN-3 Record	TTCN-3 Record Type			
Name	RLC_Status_NACK_Ext_Type			
Comment				
NACK_SN_Ext	B16_Type			
Extn1	B1_Type		0 - A set of NACK_SN, E1 and E2 does not follow.	
			1 - A set of NACK_SN, E1 and E2 follows.	
Extn2	B1 Type		0 - A set of SOstart and SOend does not follow for this	
			NACK_SN.	
			1 - A set of SOstart and SOend follows for this NACK_SN.	
SO	RLC Status SegOffset Ext	opt		
	<u>Type</u>			

## RLC\_Status\_NACK\_Ext\_List\_Type

TTCN-3 Record of Type			
Name	Name RLC_Status_NACK_Ext_List_Type		
Comment			
record of RLC Status NACK Ext Type			

#### **RLC\_AM\_StatusPDU\_Type**

TTCN-3 Record Type			
Name	RLC_AM_StatusPDU_Type		
Comment	RLC STATUS PDU (TS 36.32	22, cla	use 6.2.1.6)
D_C	B1 Type		0 - Control PDU
			1 - Data PDU
CP_Type	B3_Type		000 - STATUS PDU
			001111 - Reserved (=> PDU to be discarded by the receiving
			entity for this release of the protocol)
Ack	RLC Status ACK Type		ACK_SN and E1 bit
NackList	RLC_Status_NACK_List_T	opt	presence depends on Extn1 bit of Ack filed
	<u>ype</u>		(RLC_Status_ACK_Type)
Padding	RLC Status Padding Type	opt	17 bit padding if needed for octet alignment

#### RLC\_AM\_StatusPDU\_Ext\_Type

TTCN-3 Record Type			
Name	RLC_AM_StatusPDU_Ext_T	RLC_AM_StatusPDU_Ext_Type	
Comment	RLC STATUS PDU (TS 36.32	22, cla	use 6.2.1.6)
D_C	B1 Type		0 - Control PDU
			1 - Data PDU
CP_Type	B3_Type		000 - STATUS PDU
			001111 - Reserved (=> PDU to be discarded by the receiving
			entity for this release of the protocol)
Ack_Ext	RLC Status ACK Ext Typ		ACK_SN and E1 bit
	<u>e</u>		
Nack_Ext_List	RLC_Status_NACK_Ext_Li	opt	presence depends on Extn1 bit of Ack field
	st Type		(RLC_Status_ACK_Type)
Padding	RLC Status Padding Type	opt	17 bit padding if needed for octet alignment

## F.4.1.3 PDCP

PDCP user plane SDU and PDU definitions

NOTE:

To allow direct encoding the definition for PDCP Data PDU is split into data PDU with long/short sequence number

#### **PDCP: Basic Type Definitions**

TTCN-3 Basic Types		
PDCP_SDU_Type	octetstring	

#### PDCP\_SDUList\_Type

TTCN-3 Record of Type		
Name	PDCP_SDUList_Type	
Comment		
record of PDCP SDU Type		

#### PDCP\_DataPdu\_LongSN\_Type

TTCN-3 Record	TTCN-3 Record Type		
Name	PDCP_DataPdu_LongSN_Type		
Comment	User plane PDCP Data PDU w	vith long sequence number (TS 36.323, clause 6.2.3)	
D_C	B1_Type	0 - Control PDU 1 - Data PDU	
Reserved	B3_Type	3 reserved bits	
SequenceNum ber	B12 Type	12 bit sequence number	
SDU	PDCP SDU Type	content (octetstring)	

#### PDCP\_DataPdu\_ShortSN\_Type

TTCN-3 Record Type		
Name	PDCP_DataPdu_ShortSN_Type	
Comment	User plane PDCP Data PDU w	vith short sequence number (TS 36.323, clause 6.2.4)
D_C	B1_Type	0 - Control PDU 1 - Data PDU
SequenceNum ber	B7 Type	7 bit sequence number
SDU	PDCP_SDU_Type	content (octetstring)

#### PDCP\_DataPdu\_ExtSN\_Type

TTCN-3 Record Type			
Name	PDCP_DataPdu_ExtSN_Type		
Comment	User plane PDCP Data PDU with extended sequence number (TS 36.323, clause 6.2.9)		
D_C	B1 Type	0 - Control PDU	
		1 - Data PDU	
SequenceNum	B15_Type	15 bit sequence number	
ber			
SDU	PDCP_SDU_Type	content (octetstring)	

## PDCP\_DataPdu\_18bitSN\_Type

TTCN-3 Record	TTCN-3 Record Type		
Name	PDCP_DataPdu_18bitSN_Type		
Comment	User plane PDCP Data PDU v	with 18 bit sequence number (TS 36.323, clause 6.2.11)	
D_C	B1_Type	0 - Control PDU	
		1 - Data PDU	
PollingBit	B1 Type	1 - indicates the UE is requested to send a PDCP status report or	
		a LWA status report for LWA	
Reserved	B4_Type	4 reserved bits	
SequenceNum	B18 Type	18 bit sequence number	
ber			
SDU	PDCP SDU Type	content (octetstring)	

## PDCP\_DataPdu\_LongSN\_UDC\_Type

TTCN-3 Record Type			
Name	PDCP_DataPdu_LongSN_UDC_Type		
Comment	User plane PDCP Data PDU wit	h long sequence number for UDC (TS 36.323, clause 6.2.14)	
D_C	B1 Type	0 - Control PDU 1 - Data PDU	
Reserved	B3_Type	3 reserved bits	
SequenceNum ber	B12_Type	12 bit sequence number	
FU	B1 Type	Packet is not compressed using UDC protocol     Packet is compressed using UDC protocol	
FR	B1_Type	<ul><li>0 - Compression buffer is not reset</li><li>1 - Compression buffer has been reset</li></ul>	
Reserved2	B2 Type	2 reserved bits	
Checksum	B4 Type	4 validation bits for the compression buffer content	
SDU	PDCP SDU Type	content (octetstring)	

## PDCP\_DataPdu\_ExtSN\_UDC\_Type

TTCN-3 Record Type			
Name	PDCP_DataPdu_ExtSN_UDC_Type		
Comment	User plane PDCP Data PDU w	vith long sequence number for UDC (TS 36.323, clause 6.2.15)	
D_C	B1 Type	0 - Control PDU	
		1 - Data PDU	
SequenceNum	B15_Type	15 bit sequence number	
ber			
FU	B1 Type	0 - Packet is not compressed using UDC protocol	
		1 - Packet is compressed using UDC protocol	
FR	B1_Type	0 - Compression buffer is not reset	
		1 - Compression buffer has been reset	
Reserved2	B2 Type	2 reserved bits	
Checksum	B4 Type	4 validation bits for the compression buffer content	
SDU	PDCP SDU Type	content (octetstring)	

#### PDCP\_DataPdu\_18bitSN\_UDC\_Type

TTCN-3 Record Type			
Name	PDCP_DataPdu_18bitSN_UDC_Type		
Comment	User plane PDCP Data PDU with	n long sequence number for UDC (TS 36.323, clause 6.2.16)	
D_C	B1 Type	0 - Control PDU	
		1 - Data PDU	
PollingBit	B1_Type	1 - indicates the UE is requested to send a PDCP status report or	
		a LWA status report for LWA	
Reserved	B4 Type	4 reserved bits	
SequenceNum	B18 Type	18 bit sequence number	
ber			
FU	B1_Type	0 - Packet is not compressed using UDC protocol	
		1 - Packet is compressed using UDC protocol	
FR	B1 Type	0 - Compression buffer is not reset	
		1 - Compression buffer has been reset	
Reserved2	B2_Type	2 reserved bits	
Checksum	B4_Type	4 validation bits for the compression buffer content	
SDU	PDCP_SDU_Type	content (octetstring)	

#### PDCP\_DataPdu\_SLRB\_Type

TTCN-3 Record Type			
Name	PDCP_DataPdu_SLRB_Type		
Comment	User plane PDCP Data PDU f	or SLRB (TS 36.323, clause 6.2.10.1)	
SDU_Type	B3 Type	000 - IP 001 - ARP 010 - PC5 Signaling 011 - Non-IP 100 - 111 reserved	
PGK_Index	B5 Type	5 LSBs of PGK Identity (TS 33.303, clause 6.2.3)	
PTK_Identity	B16 Type	PTK Identity (TS 33.303, clause 6.2.3)	
SequenceNum ber	B16 Type	16 bit sequence number	
SDU	PDCP_SDU_Type	content (octetstring)	

#### PDCP\_DataPdu\_SLRB\_1to1\_Type

TTCN-3 Record Type			
Name	PDCP_DataPdu_SLRB_1to1_Type		
Comment	User plane PDCP Data PDU for SLRB (TS 36.323, clause 6.2.10.2)		
SDU_Type	B3_Type		
Reserved	B5 Type	5 reserved bits	
KD_sess_ID	B16 Type	KD_sess Identity (TS 33.303, clause 6.5.3.1)	
SequenceNum ber	B16 Type	16 bit sequence number	
SDU	PDCP SDU Type	content (octetstring)	
MAC_I	O4_Type	MAC-I	

## PDCP\_Ctrl\_ROHC\_FB\_PDU\_Type

TTCN-3 Record Type				
Name	PDCP_Ctrl_ROHC_F	PDCP_Ctrl_ROHC_FB_PDU_Type		
Comment	PDCP Control PDU fo	PDCP Control PDU for interspersed ROHC feedback packet (TS 36.323, clause 6.2.5)		
D_C	B1 Type	0 - Control PDU		
		1 - Data PDU		
PDU_Type	B3_Type	000 - PDCP status report		
·		001 - Header Compression Feedback Information		
		010 - LWA status report		
		011 - LWA end-marker packet		
		100111 - reserved		
Reserved	B4 Type			
ROHC_FB	octetstring	Contains one ROHC packet with only feedback, i.e. a ROHC packet that is not associated with a PDCP		

## PDCP\_Ctrl\_StatusReport\_Type

TTCN-3 Recor	TTCN-3 Record Type			
Name	PDCP_Ctrl_StatusRe	PDCP_Ctrl_StatusReport_Type		
Comment	PDCP Control PDU fo	or PDCP statu	s report (TS 36.323, clause 6.2.6)	
D_C	B1_Type		0 - Control PDU	
			1 - Data PDU	
PDU_Type	B3 Type		000 - PDCP status report	
			001 - Header Compression Feedback Information	
			010 - LWA status report	
			011 - LWA end-marker packet	
			100111 - reserved	
FMS	B12_Type		PDCP SN of the first missing PDCP SDU.	
Bitmap	octetstring	opt	The MSB of the first octet of the type "Bitmap" indicates whether or not the PDCP SDU with the SN (FMS + 1) modulo 4096 has been received and, optionally decompressed correctly.  0 - PDCP SDU with PDCP SN = (FMS + bit position) modulo 4096 is missing in the receiver.  The bit position of Nth bit in the Bitmap is N, i.e. the bit position of the first bit in the Bitmap is 1.  1 - PDCP SDU with PDCP SN = (FMS + bit position) modulo 4096 does not need to be retransmitted.  The bit position of Nth bit in the Bitmap is N, i.e. the bit position of the first bit in the Bitmap is 1.	

## PDCP\_Ctrl\_StatusReportExt\_Type

TTCN-3 Reco	TTCN-3 Record Type			
Name	PDCP_Ctrl_StatusReportExt_Type			
Comment	PDCP Control PDU for	PDCP status	s report using a 15 bit SN (TS 36.323, clause 6.2.6)	
D_C	B1 Type		0 - Control PDU 1 - Data PDU	
PDU_Type	B3_Type		000 - PDCP status report 001 - Header Compression Feedback Information 010 - LWA status report 011 - LWA end-marker packet 100111 - reserved	
Reserved	B5 Type		5 reserved bits	
FMS_Ext	B15 Type		PDCP SN of the first missing PDCP SDU.	
Bitmap	octetstring	opt	The MSB of the first octet of the type "Bitmap" indicates whether or not the PDCP SDU with the SN (FMS + 1) modulo (Maximum_PDCP_SN + 1) has been received and, optionally decompressed correctly.  0 - PDCP SDU with PDCP SN = (FMS + bit position) modulo (Maximum_PDCP_SN + 1) is missing in the receiver.  The bit position of Nth bit in the Bitmap is N, i.e. the bit position of the first bit in the Bitmap is 1.  1 - PDCP SDU with PDCP SN = (FMS + bit position) modulo (Maximum_PDCP_SN + 1) does not need to be retransmitted.  The bit position of Nth bit in the Bitmap is N, i.e. the bit position of the first bit in the Bitmap is 1.	

## PDCP\_Ctrl\_StatusReport\_18bitSN\_Type

TTCN-3 Record	TTCN-3 Record Type			
Name	PDCP_Ctrl_StatusReport_18bitSN_Type			
Comment	PDCP Control PDU for PDCF	statu	s report using a 18 bit SN (TS 36.323, clause 6.2.6)	
D_C	B1 Type		0 - Control PDU 1 - Data PDU	
PDU_Type	B3_Type		000 - PDCP status report 001 - Header Compression Feedback Information 010 - LWA status report 011 - LWA end-marker packet 100111 - reserved	
Reserved	B2_Type		2 reserved bits	
FMS_18bitSN	B18 Type		PDCP SN of the first missing PDCP SDU.	
Bitmap	octetstring	opt	The MSB of the first octet of the type "Bitmap" indicates whether or not the PDCP SDU with the SN (FMS + 1) modulo (Maximum_PDCP_SN + 1) has been received and, optionally decompressed correctly.  0 - PDCP SDU with PDCP SN = (FMS + bit position) modulo (Maximum_PDCP_SN + 1) is missing in the receiver.  The bit position of Nth bit in the Bitmap is N, i.e. the bit position of the first bit in the Bitmap is 1.  1 - PDCP SDU with PDCP SN = (FMS + bit position) modulo (Maximum_PDCP_SN + 1) does not need to be retransmitted.  The bit position of Nth bit in the Bitmap is N, i.e. the bit position of the first bit in the Bitmap is 1.	

## PDCP\_Ctrl\_LWA\_StatusReport\_Type

TTCN-3 Record Type			
Name	PDCP_Ctrl_LWA_Stat	PDCP_Ctrl_LWA_StatusReport_Type	
Comment	PDCP Control PDU for	LWA status report (TS 36.323, clause 6.2.12)	
D_C	B1_Type	0 - Control PDU	
		1 - Data PDU	
PDU_Type	B3_Type	000 - PDCP status report	
		001 - Header Compression Feedback Information	
		010 - LWA status report	
		011 - LWA end-marker packet	
		100111 - reserved	
FMS	B12 Type	PDCP SN of the first missing PDCP SDU.	
HRW	B12 Type	PDCP SN of the PDCP SDU received on WLAN with highest	
		associated PDCP COUNT value.	
NMP	B12_Type	Number of Missing PDCP PDUs with PDCP SNs below HRW	
		starting from and including FMS.	

## PDCP\_Ctrl\_LWA\_StatusReportExt\_Type

TTCN-3 Record Type			
Name	PDCP_Ctrl_LWA_Sta	PDCP_Ctrl_LWA_StatusReportExt_Type	
Comment	PDCP Control PDU fo	or LWA status report (TS 36.323, clause 6.2.12)	
D_C	B1_Type	0 - Control PDU	
		1 - Data PDU	
PDU_Type	B3_Type	000 - PDCP status report	
		001 - Header Compression Feedback Information	
		010 - LWA status report	
		011 - LWA end-marker packet	
		100111 - reserved	
Reserved	B5 Type	5 reserved bits	
FMS_Ext	B15 Type	PDCP SN of the first missing PDCP SDU.	
Reserved2	B1 Type	1 reserved bit	
HRW_Ext	B15 Type	PDCP SN of the PDCP SDU received on WLAN with highest	
		associated PDCP COUNT value.	
Reserved3	B1_Type	1 reserved bit	
NMP_Ext	B15_Type	Number of Missing PDCP PDUs with PDCP SNs below HRW	
	· —	starting from and including FMS.	

#### PDCP\_Ctrl\_LWA\_StatusReport\_18bitSN\_Type

TTCN-3 Record	TTCN-3 Record Type			
Name	PDCP_Ctrl_LWA_StatusReport_18bitSN_Type			
Comment	PDCP Control PDU for LWA statu	s report (TS 36.323, clause 6.2.12)		
D_C	B1 Type 0 - Control PDU 1 - Data PDU			
PDU_Type	B3 Type	000 - PDCP status report 001 - Header Compression Feedback Information 010 - LWA status report 011 - LWA end-marker packet 100111 - reserved		
Reserved	B2 Type	2 reserved bits		
FMS_18bitSN	B18 Type	PDCP SN of the first missing PDCP SDU.		
HRW_18bitSN	B18 Type	PDCP SN of the PDCP SDU received on WLAN with highest associated PDCP COUNT value.		
Reserved2	B4_Type	4 reserved bits		
NMP_18bitSN	B18_Type	Number of Missing PDCP PDUs with PDCP SNs below HRW starting from and including FMS.		

## ${\bf PDCP\_Ctrl\_LWA\_EndMarker\_Type}$

TTCN-3 Record Type			
Name	PDCP_Ctrl_LWA_EndMarke	r_Typ	e
Comment	PDCP Control PDU for LWA 6	end ma	arker (TS 36.323, clause 6.2.13)
D_C	B1 Type		0 - Control PDU
			1 - Data PDU
PDU_Type	B3_Type		000 - PDCP status report
			001 - Header Compression Feedback Information
			010 - LWA status report
			011 - LWA end-marker packet
			100111 - reserved
LSN	B12 Type		PDCP SN of the last PDCP PDU for which the data part is
			ciphered with the key used before PDCP re-establishment.

#### PDCP\_Ctrl\_LWA\_EndMarkerExt\_Type

TTCN-3 Record	TTCN-3 Record Type		
Name	PDCP_Ctrl_LWA_EndMarkerExt_Type		
Comment	PDCP Control PDU for LWA 6	end marker (TS 36.323, clause 6.2.13)	
D_C	B1 Type	0 - Control PDU 1 - Data PDU	
PDU_Type	B3 Type	000 - PDCP status report 001 - Header Compression Feedback Information 010 - LWA status report 011 - LWA end-marker packet 100111 - reserved	
Reserved	B5 Type	5 reserved bits	
LSN_Ext	B15_Type	PDCP SN of the last PDCP PDU for which the data part is ciphered with the key used before PDCP re-establishment.	

#### PDCP\_Ctrl\_LWA\_EndMarker\_18bitSN\_Type

TTCN-3 Record	TTCN-3 Record Type		
Name	PDCP_Ctrl_LWA_EndMarke	r_18bitSN_Type	
Comment	PDCP Control PDU for LWA end marker (TS 36.323, clause 6.2.13)		
D_C	B1 Type	0 - Control PDU	
		1 - Data PDU	
PDU_Type	B3 Type	000 - PDCP status report	
		001 - Header Compression Feedback Information	
		010 - LWA status report	
		011 - LWA end-marker packet	
		100111 - reserved	
Reserved	B2 Type	2 reserved bits	
LSN_18bitSN	B18 Type	PDCP SN of the last PDCP PDU for which the data part is	
		ciphered with the key used before PDCP re-establishment.	

#### PDCP\_Ctrl\_UDC\_FB\_PDU\_Type

TTCN-3 Record Type			
Name	PDCP_Ctrl_UDC_FB_PDU	PDCP_Ctrl_UDC_FB_PDU_Type	
Comment	PDCP Control PDU for UDC	C feedback packet (TS 36.323, clause 6.2.17)	
D_C	B1 Type	0 - Control PDU 1 - Data PDU	
PDU_Type	B3 Type	100 - UDC feedback packet	
FE	B1_Type	0 - No Error 1 - Checksum Error Notification	
Reserved	B3 Type		

#### PDCP\_Ctrl\_EHC\_FB\_PDU\_Type

TTCN-3 Record Type				
Name	PDCP_Ctrl_EHC_FB_PDU_T	PDCP_Ctrl_EHC_FB_PDU_Type		
Comment	PDCP Control PDU for EHC for	PDCP Control PDU for EHC feedback packet (TS 36.323, clause 6.2.18)		
D_C	B1 Type	0 - Control PDU		
		1 - Data PDU		
PDU_Type	B3_Type	101 - EHC feedback packet		
Reserved	B4_Type			
EHC_FB	O1_Type	Contains EHC packet with only feedback		

#### PDCP\_PDU\_Type

TTCN-3 Union T	ype	
Name	PDCP_PDU_Type	
Comment		
DataLongSN	PDCP_DataPdu_LongSN_Type	user plane PDCP data PDU with 12 Bit Seq Number
DataShortSN	PDCP_DataPdu_ShortSN_Type	user plane PDCP data PDU with 7 Bit Seq Number
DataExtSN	PDCP_DataPdu_ExtSN_Type	user plane PDCP data PDU with 15 Bit Seq Number
Data_18bitSN	PDCP_DataPdu_18bitSN_Type	user plane PDCP data PDU with 18 Bit Seq Number
RohcFeedback	PDCP Ctrl ROHC FB PDU Typ	PDCP Control PDU for interspersed ROHC feedback packet
	<u>e</u>	
StatusReport	PDCP Ctrl StatusReport Type	PDCP Control PDU for PDCP status report
StatusReportEx t	PDCP Ctrl StatusReportExt Typ e	PDCP Control PDU for PDCP status report using a 15 bit SN
StatusReport_1	PDCP_Ctrl_StatusReport_18bitS	PDCP Control PDU for PDCP status report using a 18 bit SN
8bitSN	N Type	·
LWA_StatusRe	PDCP Ctrl LWA StatusReport T	PDCP Control PDU for LWA status report
port	ype	
LWA_StatusRe	PDCP_Ctrl_LWA_StatusReportEx	PDCP Control PDU for LWA status report using a 15 bit SN
portExt	t Type	
LWA_StatusRe	PDCP Ctrl LWA StatusReport 1	PDCP Control PDU for LWA status report using a 18 bit SN
port_18bitSN	8bitSN_Type	
DataSLRB	PDCP_DataPdu_SLRB_Type	user plane PDCP Data PDU for SLRB
DataSLRB_1to	PDCP_DataPdu_SLRB_1to1_Typ	user plane PDCP Data PDU for SLRB one to one communication
1	<u>e</u>	
LWA_EndMark	PDCP Ctrl LWA EndMarker Ty	PDCP Control PDU for LWA end marker
er	<u>pe</u>	
LWA_EndMark	PDCP_Ctrl_LWA_EndMarkerExt_	PDCP Control PDU for LWA end marker using a 15 bit SN
erExt	<u>Type</u>	
LWA_EndMark	PDCP Ctrl LWA EndMarker 18	PDCP Control PDU for LWA end marker using a 18 bit SN
er_18bitSN	bitSN_Type	
DataLongSN_U	PDCP DataPdu LongSN UDC	user plane PDCP data PDU with 12 Bit Seq Number for UDC
DC	<u>Type</u>	
DataExtSN_UD	PDCP DataPdu ExtSN UDC Ty	user plane PDCP data PDU with 15 Bit Seq Number for UDC
С	<u>pe</u>	
Data18bitSN_U	PDCP DataPdu 18bitSN UDC	user plane PDCP data PDU with 18 Bit Seq Number for UDC
DC	<u>Type</u>	
UdcFeedback	PDCP_Ctrl_UDC_FB_PDU_Type	PDCP Control PDU for UDC feedback packet
EhcFeedback	PDCP Ctrl EHC FB PDU Type	PDCP Control PDU for EHC feedback packet

#### PDCP\_PDUList\_Type

TTCN-3 Record of Type		
Name PDCP_PDUList_Type		
Comment		
record of PDCP_PDU_Type		

## F.4.2 DRB\_Primitive\_Definitions

Primitive definitions to send/receive data PDUs over DRB's

## F.4.2.1 DRB\_Common

## L2DataList\_Type

TTCN-3 Union	TTCN-3 Union Type		
Name	L2DataList_Type		
Comment	MAC:		
	acc. to rel-8 protocols there is not r	. ,	
	any MAC PDU is completely include	led in one subframe	
	RLC:		
	one or more RLC PDUs per TTI (e.g. RLC Data + Status PDU on a	logical channel:	
	more than one RLC Data PDU in o		
	any RLC PDU is completely included in one subframe		
	PDCP:		
	one or more PDUs per TTI; one PI	DCP PDU may be included in more than one subframe	
MacPdu	MAC_PDUList_Type	SS configuration: RLC TM mode, MAC no header removal	
		(PDCP is not configured)	
RlcPdu	RLC PDUList Type	SS configuration: RLC TM mode, MAC header removal (PDCP is	
		not configured)	
PdcpPdu	PDCP_PDUList_Type	SS configuration: RLC AM/UM mode, PDCP no header removal	
PdcpSdu	PDCP_SDUList_Type	SS configuration: RLC AM/UM mode, PDCP header removal	
NrPdcpSdu	PDCP_SDUList_Type	SS configuration: RLC AM/UM mode, PDCP header removal	
RlcSdu	RLC SDUList Type	SS configuration: RLC UM mode with no PDCP, for example	
		MRB	

#### HarqProcessAssignment\_Type

TTCN-3 Union	TTCN-3 Union Type		
Name	HarqProcessAssignment_	Туре	
Comment	in DL the HARQ process id	may be specified by the test case or automatically assigned by SS	
Id	HarqProcessId Type	HARQ process as specified by the test case NOTE1: the scope of this type is only for data being sent in one TTI; if data needs more than one TTI the HarqProcessId is undefined for the 2nd TTI onward what shall be handled as an error at the SS; SS may send a SYSTEM_IND indicating an error in this case; NOTE2: The initial value of the NDI shall be the same for all HARQ processes and cells	
Automatic	Null_Type	HARQ process id automatically assigned by SS	

## F.4.2.2 Downlink

## DRB\_DataPerSubframe\_DL\_Type

TTCN-3 Record	Туре	
Name	DRB_DataPerSubframe_DL_Ty	/pe
Comment	common definition for one or several PDUs/SDUs; in EUTRA the DL data is sent in the subframe given by the subframe offset; in NBIOT the DL transmission is scheduled in the search space candidate given by "SubframeOffset" for NBIOT it specifies the NOTE 1: For MAC and RLC PDUs a single PDU is always sent in one subframe; SS shall raise an error indication (using SYSTEM_IND) when that is not possible NOTE 2: For PDCP the data may be spread over more than one subframe (segmented by the RLC); the TTCN implemetation is responsible to calculate appropriate offsets accordingly; the exact timing depends on (and is exactly specified by) configuration of the DL scheduling; SS shall raise an error when there is any conflict	
SubframeOffset	integer	EUTRA: Subframe offset relative to the absolute timing information given in the common part of the ASP; NBIOT: Offset of the search space candidate relative to the (default) search space candidate as configured for the NPDCCH UE specific search space; the search space candidate is in the next search space starting at or after the point in time given by the timing information of the common part of the ASP NOTE 1: Notes: Acc. to TS 36.523-3, clause 7.3.3 in case of TDD or half-duplex configuration only subframes available for DL are taken into consideration NOTE 2: if a PDCP PDU or SDU takes more than one subframe, SubframeOffset specifies the first TTI
HarqProcess PduSduList	HarqProcessAssignment T op ype  L2DataList Type	

## DRB\_DataPerSubframeList\_DL\_Type

TTCN-3 Record of Typ	De Company of the Com
Name	DRB_DataPerSubframeList_DL_Type
Comment	list of user plane data to be sent in sub-frames given by the SubframeOffset in the single elements of the list; Timing: the start time for the whole sequence is given by the timing info of the ASP (common information); the timing for the respective data pdus is given by the SubframeOffset relative to the common timing info; design consideration: repetitions of this sequence are not foreseen (in which case the subframe offset could not be related to the timing info of the ASP)
record of DRB DataPe	erSubframe DL Type

#### L2Data\_Request\_Type

TTCN-3 Record Type		
Name	L2Data_Request_Type	
Comment	NOTE: formal type definition to allow later enhancements;	
	L2Data_Request_Type defines a sequence of subframes in which data shall be sent	
SubframeDataL	DRB DataPerSubframeList	
ist	DL Type	

## F.4.2.3 Uplink

#### DRB\_DataPerSubframe\_UL\_Type

TTCN-3 Record	TTCN-3 Record Type			
Name	DRB_DataPerSubframe_UL_Type			
Comment	common definition for one or several PDUs/SDUs being received in one subframe or to receive one PDCP PDU or SDU being spread over more than one TTI; NOTE:			
		There is a fix relation between HARQ process id and subframe in UL		
	=> it is not necessary to include	de HARQ process id for UL data		
PduSduList	L2DataList Type	list of PDUs/SDUs being received in one TTI; elements of the list appear in the same order as the PDUs/SDUs in the MAC PDU; for PDCP when a PDU or SDU takes more than one TTI the list only contains this PDU or SDU		
NoOfTTIs	integer	in case of PDCP: number of TTIs the SDU or PDU has taken NOTE 1: for the time being the NoOfTTIs is not checked by TTCN-3 and may be set to 1 by SS; NOTE 2: the timing info in common part of the ASP refers to the last TTI NOTE 3: when NoOfTTIs > 1 => PduSduList shall only contain one PDCP PDU or SDU in case of MAC or RLC PDUs: NoOfTTIs shall always be 1 (acc. to TS 36.321 MAC is not doing segmentation of RLC PDUs and acc. to TS 36.322, clause 6.2.2.2 the maximum RLC data is calculated to fit into a MAC PDU and RLC does segmentation accordingly)		

#### L2Data\_Indication\_Type

TTCN-3 Record Type			
Name	L2Data_Indication_Type		
Comment	NOTE: formal type definition to allow later enhancements; L2Data_Indication_Type defines data being received in a single subframe i.e. PDUs of subsequent TTIs are indicated in separated ASPs		
SubframeData	DRB_DataPerSubframe_U L_Type	·	

# F.5 NasEmu\_AspTypes\_NBIOT

System interface between NAS emulation and system adaptor

# F.5.1 System\_Interface

#### NBIOT\_RRC\_PDU\_REQ

TTCN-3 Reco	ord Type	
Name	NBIOT_RRC_PDU_REQ	
Comment		
Common	NB ReqAspCommonPart Type	CellId: identifier of the cell RoutingInfo: SRB0, SRB1, SRB1bis TimingInfo: Now in normal cases; For latency tests TimingInfo can be set to the SFN/subframe in which the RRC messages shall be sent out NOTE 1: if the RRC PDU is too long to be sent in one TTI the TimingInfo corresponds to the first TTI NOTE 2: the TimingInfo is not changed by the NAS Emu (i.e. the timing info as coming from the test case (SRB_COMMON_REQ) is handed through by the NAS Emu) ControlInfo CnfFlag:=false; FollowOnFlag true: Indicates that the message(s) to be sent on the same TTI will follow NOTE 1: If the TimingInfo is not the same for messages to be sent on the same TTI, the SS shall produce an error NOTE 2: the follow on flag applies only for messages of the same SRB false: Indicates that no more message(s) will follow
RrcPdu	NB_RRC_MSG_Request_T ype	

#### NBIOT\_RRC\_PDU\_IND

TTCN-3 Reco	TTCN-3 Record Type		
Name	NBIOT_RRC_PDU_IND		
Comment	common ASP to receive PDUs	s from SRB0, SRB1, SRB1bis	
Common	NB_IndAspCommonPart_T ype	NB_IndAspCommonPart_T	
RrcPdu	NB_RRC_MSG_Indication_ Type	-	

#### NASEMU\_NBIOT\_SYSTEM\_PORT

TTCN-3 Port Type		
Name	NASEMU_NBIOT_SYSTEM_PORT	
Comment	NASEMU PTC: Port for Sending/Receiving data to/from the SYSTEM Interface	
out	NBIOT_RRC_PDU_REQ	
in	NBIOT_RRC_PDU_IND	

# F.6 NBIOT\_CommonDefs

# F.6.1 NBIOT\_Common\_Types

## NBIOT\_CellId\_Type

TTCN-3 Enumerated T	Гуре
Name	NBIOT_CellId_Type
Comment	
nbiot_Cell_NonSpecif	
ic	
nbiot_Cell1	
nbiot_Cell2	
nbiot_Cell3	
nbiot_Cell4	
nbiot_Cell5	
nbiot_Cell6	
nbiot_Cell10	
nbiot_Cell11	
nbiot_Cell12	
nbiot_Cell13	
nbiot_Cell14	
nbiot_Cell18	
nbiot_Cell23	
nbiot_Cell50	
nbiot_Cell51	
nbiot_Cell52	
nbiot_Cell53	
nbiot_Cell54	
nbiot_Cell55	
nbiot_Cell56	
nbiot_Cell57	
nbiot_Cell58	
nbiot_Cell59	
nbiot_Cell60	
nbiot_Cell61	
nbiot_Cell62	
nbiot_Cell63	

#### NB\_CarrierFreq\_Type

TTCN-3 Record Type		
Name	NB_CarrierFreq_Type	
Comment		
DL	CarrierFreq_NB_r13	
UL	CarrierFreq_NB_r13	

#### NB\_RRC\_MSG\_Request\_Type

TTCN-3 Union Type		
Name	NB_RRC_MSG_Request_Type	
Comment	DL RRC PDU on CCCH or DCCH	
Ccch	DL_CCCH_Message_NB	
Dcch	DL_DCCH_Message_NB	

#### NB\_RRC\_MSG\_Indication\_Type

TTCN-3 Union Type		
Name	NB_RRC_MSG_Indication_Type	
Comment	UL RRC PDU on CCCH or DCCH	
Ccch	UL_CCCH_Message_NB	
Dcch	UL_DCCH_Message_NB	

# F.6.2 NBIOT\_RRC\_Nested\_Types

## **NBIOT\_RRC\_Nested\_Types: Basic Type Definitions**

TTCN-3 Basic Types		
NB OperationModeInfo T	MasterInformationBlock_NB.operationM	
ype	odeInfo_r13	
NB_SchedulingInfoSIB1_	MasterInformationBlock_NB.schedulingI	
Type	nfoSIB1_r13	
NB_SiWindowLength_Typ	SystemInformationBlockType1_NB.si_	
e	WindowLength_r13	
NB_EutraControlRegionSi	SystemInformationBlockType1_NB.eutr	
ze_Type	aControlRegionSize_r13	
NB_SiPeriodicity_Type	SchedulingInfoList_NB_r13[0].si_Periodi	
NB_on enountry_1 ype	city_r13	
NB_SiRepetitionPattern_T	SchedulingInfoList_NB_r13[0].si_Repetit	
ype	ionPattern_r13	
NB_SiTransportBlockSize	SchedulingInfoList_NB_r13[0].si_TB_r1	
_Type	3	
NPDCCH_NumRepetition	NPDCCH_ConfigDedicated_NB_r13.np	
s_UESS_Type	dcch_NumRepetitions_r13	
NPDCCH_StartSF_UESS_	NPDCCH_ConfigDedicated_NB_r13.np	
Type NPDCCH Offset UESS T	dcch_StartSF_USS_r13  NPDCCH_ConfigDedicated_NB_r13.np	
ype	dcch_Offset_USS_r13	
NPDCCH_NumRepetition	PCCH_Config_NB_r13.npdcch_NumRe	
s_Type1CSS_Type	petitionPaging_r13	
NPDCCH_NumRepetition	NPRACH_Parameters_NB_r13.npdcch_	
s_Type2CSS_Type	NumRepetitions_RA_r13	
NPDCCH_StartSF_Type2	NPRACH_Parameters_NB_r13.npdcch_	
CSS_Type	StartSF_CSS_RA_r13	
NPDCCH_Offset_Type2C	NPRACH_Parameters_NB_r13.npdcch_	
SS_Type	Offset_RA_r13	
NB_SC_MCCH_CarrierCo	SystemInformationBlockType20_NB_r1	
nfig_Type	4.sc_mcch_CarrierConfig_r14	
NB_SC_MCCH_Repetition	SystemInformationBlockType20_NB_r1	
Period_Type	4.sc_mcch_RepetitionPeriod_r14	
NB_SC_MCCH_Offset_Ty	SystemInformationBlockType20_NB_r1	
pe	4.sc_mcch_Offset_r14	
NB_SC_MCCH_Modificati	SystemInformationBlockType20_NB_r1	
onPeriod_Type	4.sc_mcch_ModificationPeriod_r14	
NB_SC_MCCH_Schedulin	SystemInformationBlockType20_NB_r1	
gInfo_Type	4.sc_mcch_SchedulingInfo_r14	
NPDCCH_NumRepetition	SC_MTCH_Info_NB_r14.npdcch_NumR	
s_SC_MTCH_Type	epetitions_SC_MTCH_r14	
NPDCCH_StartSF_SC_MT		
CH_Type	F_SC_MTCH_r14	
NPDCCH_Offset_SC_MTC	SC_MTCH_Info_NB_r14.npdcch_Offset	
H_Type	_SC_MTCH_r14	
NPDCCH_NPDSCH_MaxT	SC_MTCH_Info_NB_r14.npdcch_NPDS	
BS_SC_MTCH_Type	CH_MaxTBS_SC_MTCH_r14	
NB_SC_MTCH_CarrierCo	SC_MTCH_Info_NB_r14.sc_mtch_Carri	
nfig_Type	erConfig_r14	

## F.6.3 NBIOT\_ASP\_CommonPart

Definition of ASP common parts for REQ-, CNF- and IND-ASPs

## F.6.3.1 NBIOT\_ASP\_CommonPart\_Definitions

## F.6.3.1.1 NBIOT\_Routing\_Info

#### **NBIOT\_CommonDefs: Constant Definitions**

TTCN-3 Basic Types			
tsc_NB_MaxRB	integer	2 + 2	2 DRBs + 2 SRBs
tsc_SRB1bis	integer	3	

#### NBIOT\_Routing\_Info: Basic Type Definitions

TTCN-3 Basic Types		
NB_SRB_Identity_Type	integer (tsc SRB0, tsc SRB1,	
	tsc_SRB1bis)	

#### NB\_RadioBearerId\_Type

TTCN-3 Union Type		
Name	NB_RadioBearerId_Type	
Comment		
Srb	NB SRB Identity Type	
Drb	EUTRA ASN1 DRB Identity Ty	
	<u>pe</u>	
ScMrb	SC_MRB_Identity_Type	

#### NB\_RoutingInfo\_Type

TTCN-3 Union Type			
Name	NB_RoutingInfo_Type		
Comment			
None	Null Type		
L2Test	Null_Type	to be used to let the NAS emulator route back encoded an RRC message back to the test case instead of forwarding it to the SS	
RadioBearerId	NB RadioBearerId Type		

## F.6.3.2 REQ\_ASP\_CommonPart

#### NB\_ReqAspCommonPart\_Type

TTCN-3 Record Type		
Name	NB_ReqAspCommonPart_Type	
Comment		
CellId	NBIOT Cellid Type	
RoutingInfo	NB RoutingInfo Type	
TimingInfo	TimingInfo Type	
ControlInfo	RegAspControlInfo Type	

### F.6.3.3 NBIOT\_CNF\_ASP\_CommonPart

#### NB\_CnfAspCommonPart\_Type

TTCN-3 Record Type		
Name	NB_CnfAspCommonPart_Type	
Comment		
CellId	NBIOT Cellid Type	
RoutingInfo	NB RoutingInfo Type	
TimingInfo	TimingInfo_Type	•
Result	ConfirmationResult Type	

### F.6.3.4 NBIOT\_IND\_ASP\_CommonPart

#### NB\_IndAspCommonPart\_Type

TTCN-3 Record Type		
Name	NB_IndAspCommonPart_Type	
Comment		
CellId	NBIOT Cellid Type	
RoutingInfo	NB RoutingInfo Type	
TimingInfo	TimingInfo_Type	
Status	IndicationStatus_Type	

### F.7 NBIOT\_Imported\_EUTRA\_ASN1\_Types

#### NBIOT\_Imported\_EUTRA\_ASN1\_Types: Basic Type Definitions

TTCN-3 Basic Types		
EUTRA_ASN1_DRB_Ident	DRB_Identity	
ity_Type		
EUTRA_ASN1_PhysCellId	PhysCellId	
_Type	·	
EUTRA_ASN1_C_RNTI_T	C_RNTI	
ype		
EUTRA_ASN1_Ciphering	CipheringAlgorithm_r12	
Algorithm_r12_Type		
EUTRA_ASN1_DI_Bandwi	CarrierBandwidthEUTRA.dl_Bandwidth	
dth_Type		

### F.8 NBIOT\_ASP\_VirtualNoiseDefs

ASP definitions for virtual noise generation in NBIOT cells.

The noise is configured for an already existing NBIOT cell.

For UEs with 2 antenna connectors the AWGN (Additive white Gaussian noise) signals applied to each receiver antenna connector shall be uncorrelated.

#### NBIOT\_ASP\_VirtualNoiseDefs: Basic Type Definitions

TTCN-3 Basic Types				
NBIOT_VngConfigConfir	Null Type			
m_Type				

### NBIOT\_VngConfigInfo\_Type

TTCN-3 Record Type			
Name	NBIOT_VngConfigInfo_Type	9	
Comment			
NocLevel	integer		Noc level; calculation is according to 36.523-3 cl 7.22

### NBIOT\_VngConfigRequest\_Type

TTCN-3 Unior	TTCN-3 Union Type		
Name	NBIOT_VngConfigRequest_Type		
Comment	configure/activate noise for a given cell; NOTE: it is assumed the the associated NBIOT cell has been created beforehand		
Configure	NBIOT VngConfigInfo Type	configuration of the virtual noise generator; regardless of the power level the noise generator is off before it gets activated for this cell; in case the configuration needs to be changed during a test, the noise generator shall be deactivated for this cell	
Activate	Null Type	noise is activated (switched on) for the given cell acc. to the previous configuration; while being active the configuration shall not be modified	
Deactivate	Null_Type	deactivate noise for given cell	

### NBIOT\_VNG\_CTRL\_REQ

TTCN-3 Record	TTCN-3 Record Type			
Name	NBIOT_VNG_CTRL_REQ			
Comment				
Common	NB_ReqAspCommonPart_ Type	CellId: as for the associated NBIOT cell RoutingInfo: None TimingInfo: Now ControlInfo: CnfFlag:=true; FollowOnFlag:=false		
Request	NBIOT VngConfigRequest Type			

### NBIOT\_VNG\_CTRL\_CNF

TTCN-3 Record	TTCN-3 Record Type			
Name	NBIOT_VNG_CTRL_CNF			
Comment				
Common	NB CnfAspCommonPart T ype		TimingInfo is ignored by TTCN (apart from EnquireTiming) => SS may set TimingInfo to "None"	
Confirm	NBIOT VngConfigConfirm Type			

### NBIOT\_VNG\_PORT

TTCN-3 Port Type		
Name	NBIOT_VNG_PORT	
Comment	NBIOT PTC: Port for virtual noise generator	
out	NBIOT VNG CTRL REQ	
in	NBIOT VNG CTRL CNF	

### F.9 CommonDefs

### **CommonDefs: Basic Type Definitions**

TTCN-3 Basic Types		
B1_Type	bitstring length(1)	
B2_Type	bitstring length(2)	
B3_Type	bitstring length(3)	
B4_Type	bitstring length(4)	
B5_Type	bitstring length(5)	
B6_Type	bitstring length(6)	
B7_Type	bitstring length(7)	
B7_15_Type	bitstring length(715)	NOTE: length restriction can only be a range but not two destinct lengths
B8_Type	bitstring length(8)	but not two destinct lengths
B10_Type	bitstring length(0)	
B11_Type	bitstring length(11)	
B12_Type	bitstring length(12)	
B15_Type	bitstring length(15)	
B16_Type	bitstring length(16)	
B18_Type	bitstring length(18)	
B32_Type	bitstring length(32)	
B128_Type	bitstring length(128)	
B128_Key_Type	B128 Type	128 bit security key
O1_Type	octetstring length(1)	
O4_Type	octetstring length(4)	
Null_Type	boolean (true)	dummy type for 'typeless' fields in unions
PdcpCountValue_Type	B32 Type	

#### $Indication And Control Mode\_Type$

TTCN-3 Enumerated Type		
Name	IndicationAndControlMode_Type	
Comment		
enable		
disable		

## F.10 CommonAspDefs

### F.10.1 Cell\_Configuration\_Common

### CellTimingInfo\_Type

TTCN-3 Record Type			
Name	CellTimingInfo_Type		
Comment	Cell Timing		
TcOffset	integer (063)	opt	For NR according to TS 38.211 clause 4.1 Ts/Tc = 64 with Tc = 1/(480000 * 4096) and Ts = 1/(15000 * 2048) as for EUTRA; => for NR to specify granularity per Tc; for EUTRA to be set to 0 (and/or to be ignored by the SS)
Tcell	integer (0307199)		frame duration Tf = 307200 * Ts = 10ms; System Time Unit Ts = 1/(15000 * 2048)
SfnOffset	integer (01023)		
HsfnOffset	integer (01023)		

### F.10.2 MAC\_Layer

#### TransmissionRepetition\_Type

TTCN-3 Union Type		
Name	TransmissionRepetition_Type	
Comment		
Continuous	Null Type	
NumOfCycles	integer (1infinity)	

#### RAR\_RapIdCtrl\_Type

TTCN-3 Union	Туре	
Name	RAR_RapIdCtrl_Type	
Comment		
Automatic	Null Type	SS shall automatically use same RAPID as received from the UE
Unmatched	Null Type	SS shall use RAPID being different from preamble sent by the UE; SS shall calculate this RAPID acc. to RAPID := (RAPID + 363) mod 64 if single RAR is transmitted in a MAC PDU then only 3 is added if multiple RAR's are transmitted in MAC PDU, then for first unmatched RAR 3 is added, second unmatched 4 is added, third unmatched 5 is added and so on

### F.10.3 System\_Indications

#### HARQ\_Type

TTCN-3 Enumerated Type		
Name	HARQ_Type	
Comment	ack represents HARQ ACK; nack represents HARQ NACK	
ack		
nack		

### F.10.4 ASP\_CommonPart

Definition of ASP common parts for REQ-, CNF- and IND-ASPs

### F.10.4.1 ASP\_CommonPart\_Definitions

### F.10.4.1.1 Routing\_Info

#### CommonAspDefs: Constant Definitions

TTCN-3 Basic Types			
tsc_SRB0	integer	0	
tsc SRB1	integer	1	

### F.10.4.1.2 Timing\_Info

### Timing\_Info: Basic Type Definitions

TTCN-3 Basic Types		
SystemFrameNumber_Ty	integer (01023)	
pe		
SubFrameNumber_Type	integer (09)	
HyperSystemFrameNumb	SystemFrameNumberInfo_Type	
erInfo_Type		

### SubFrameInfo\_Type

TTCN-3 Union Type		
Name	SubFrameInfo_Type	
Comment		
Number	SubFrameNumber Type	
Any	Null Type	no specific sub-frame (valid for REQ ASPs only)

### ${\bf SystemFrameNumberInfo\_Type}$

TTCN-3 Union Type		
Name	SystemFrameNumberInfo_Type	
Comment		
Number	SystemFrameNumber Type	
Any	Null Type	no specific frame number (valid for REQ ASPs only)

### SlotOffset\_Type

TTCN-3 Union Type		
Name	SlotOffset_Type	
Comment	slots per subframe according to TS 38.211 Table 4.3.2-1	
Numerology0	Null Type	mu=0; only one slot per subframe
Numerology1	integer (01)	mu=1; 2 slots per subframe
Numerology2	integer (03)	mu=2; 4 slots per subframe
Numerology3	integer (07)	mu=3; 8 slots per subframe
Numerology4	integer (015)	mu=4; 16 slots per subframe

### SlotTimingInfo\_Type

TTCN-3 Union	TTCN-3 Union Type		
Name	SlotTimingInfo_Type	SlotTimingInfo_Type	
Comment	EUTRA, NBIOT: REQ ASPs: TTCN shall set the SlotTimingInfo to "FirstSlot" for EUTRA, NBIOT addressing the whole subframe IND ASPs: TTCN shall ignore the SlotTimingInfo sent by the SS for EUTRA, NBIOT NR: REQ ASPs: Any:=true only if the slot number is not relevant, in which case the SS may choose the next available slot of the given subframe IND ASPs: Any:=true only if there is no slot information available for the particular kind of indication		
SlotOffset	SlotOffset_Type	to address a particular slot in a subframe	
FirstSlot	Null_Type	to address the first slot independent from the numerology (REQ ASPs only) or for REQ ASPs in EUTRA and NBIOT	
Any	Null Type	for IND ASPs in EUTRA and NBIOT or if slot number is not relevant or not available	

#### SubFrameTiming\_Type

TTCN-3 Record Type		
Name	SubFrameTiming_Type	
Comment		
SFN	SystemFrameNumberInfo Type	
Subframe	SubFrameInfo_Type	
HSFN	HyperSystemFrameNumber Info Type	
Slot	SlotTimingInfo_Type	

### TimingInfo\_Type

TTCN-3 Union T	TTCN-3 Union Type		
Name	TimingInfo_Type		
Comment			
SubFrame	SubFrameTiming Type		
Now	Null Type	to be used in REQ ASPs when there is no 'activation time'	
None	Null Type	only to be used in SYSTEM_CTRL_CNF or NR_SYSTEM_CTRL_CNF but not for EnquireTiming	

### F.10.4.2 REQ\_ASP\_CommonPart

### ReqAspControlInfo\_Type

TTCN-3 Record	TCN-3 Record Type		
Name	ReqAspControlInfo_Type		
Comment			
CnfFlag	boolean	true => SS shall send CNF: when the REQ is with no timing information (no activation time), SS shall send the confirmation when the configuration is done, i.e. when the test case may continue. Example: when there is a configuration followed by a send event it shall not be necessary to have a wait timer in between but the CNF triggers the send event. If there are other triggers e.g. like the UE sending a message, CnfFlag shall be set to false by the test case to avoid racing conditions with the CNF and the signalling message. When there is an activation time SS shall send the CNF after the configuration has been scheduled; that means SS shall not wait until the activation time has been expired. When FollowOnFlag is true, CnfFlag shall be set to false.	
FollowOnFlag	boolean	false => no further (related) information true: further related information will be sent to SS (semantics depending on respective ASP)	

### F.10.4.3 CNF\_ASP\_CommonPart

### ConfirmationResult\_Type

TTCN-3 Union Type			
Name	ConfirmationResult_Type		
Comment			
Success	Null Type		
Error	integer	may contain SS specific error code; this will not be evaluated by TTCN	

### F.10.4.4 IND\_ASP\_CommonPart

#### IntegrityErrorIndication\_Type

TTCN-3 Record Type			
Name	IntegrityErrorIndication_Type		
Comment			
Nas	boolean	NAS Integrity: set to true when received MAC does not match calculated MAC	
Pdcp	boolean	PDCP Integrity: set to true when received MAC does not match calculated MAC	

#### ErrorIndication\_Type

TTCN-3 Record Type			
Name	ErrorIndication_Type		
Comment			
Integrity	IntegrityErrorIndication Typ e	Integrity error: received MAC does not match calculated MAC	
System	integer	any other error: may be SS specific error code; this will not be evaluated by TTCN; e.g. an error shall be raised when the UE requests retransmission of an RLC PDU	

#### IndicationStatus\_Type

TTCN-3 Union Type		
Name	IndicationStatus_Type	
Comment		
Ok	Null Type	
Error	ErrorIndication Type	

### F.11 EUTRA\_NB\_ASP\_TypeDefs

Type definitions for configuration of the system simulator;

Common design principles:

Semantics of OMIT: for all TTCN-3 type definitions used in ASPs omit means "keep as it is" =>

- on initial configuration in general all fields shall be provided
- no default values for fields are foreseen
- if necessary non-existence of information shall be explicitly configured (e.g. with a union of "no configuration" and "configuration parameters"
- fields within structures imported from the core spec are excepted from this rule

### F.11.1 Cell\_Configuration

Specific Info for Cell Configuration Primitive

### F.11.1.1 Cell\_Configuration\_Common

#### **EUTRA\_NB\_ASP\_TypeDefs: Constant Definitions**

TTCN-3 Basic Types			
tsc_CellAttenuation	Attenuation_Type	{Off:=true}	
_Off			

#### **Cell\_Configuration\_Common: Basic Type Definitions**

TTCN-3 Basic Types		
InitialAttenuation_Type	Attenuation Type	Attenuation restricted to 'Off'
	(tsc CellAttenuation Off)	

#### Attenuation\_Type

TTCN-3 Union Type			
Name	Attenuation_Type		
Comment	attenuation of the reference power		
Value	integer (0149)	cell power reference power reduced by the given attenuation (value is in dB)	
Off	Null_Type	even though in TS 36.508 -145dBm for LTE and -150dBm for NB-IoT is given for a non suitable cell we specify an explicit "Off" value here	

#### InitialCellPower\_Type

TTCN-3 Record	TTCN-3 Record Type			
Name	InitialCellPower_Type			
Comment				
MaxReference Power	AbsoluteCellPower Type	maximum value of cell reference power (RS EPRE in dBm/15kHz as per TS 36.508, clause 4.3.4.1); a cell is initialised with this reference power; its value is the upper bound of the cell power during the test case		
Attenuation	InitialAttenuation_Type	initial attenuation		

### EUTRA\_CyclicPrefix\_Type

TTCN-3 Enumerated Type		
Name	EUTRA_CyclicPrefix_Type	
Comment	NOTE: in DL extended cyclic prefix depends on sub-carrier spacing	
normal		
extended		

### F.11.1.2 Uplink\_Physical\_Layer\_Configuration

#### SS\_TimingAdvanceConfig\_Type

TTCN-3 Union Type		
Name	SS_TimingAdvanceConfig_Type	
Comment		
InitialValue	RACH TimingAdvance Type	initial value corresponding to what is sent to the UE in RACH response (range acc. 11 bit value; 0 in normal cases)
Relative	TimingAdvanceIndex Type	timing advance command to adjust changes of timing advance acc. to TS 36.213, clause 4.2.3; (range acc. 6 bit value: -3132)

### F.11.1.3 Common\_MAC\_Configuration

Transport channel and MAC related procedures and configuration

### Common\_MAC\_Configuration: Basic Type Definitions

TTCN-3 Basic Types	TTCN-3 Basic Types		
TimingAdvanceIndex_Typ	integer (063)	acc. to TS 36.321, clause 6.1.3.5 "Timing	
е		Advance Command MAC Control Element"	
		and TS 36.213, clause 4.2.3 "Transmission	
		timing adjustments"	
TimingAdvance_Period_T	integer (400, 600, 1020, 1530, 2040,	the values correspond to 80 % of	
ype	4090, 8190)	TimeAlignmentTimer (acc. to TS 36.523-3,	
		clause 7.2)	
		(TS 36.331, clause 6.3.2: sf500, sf750,	
		sf1280, sf1920, sf2560, sf5120, sf10240)	
		rounded to nearest multiple of 10	

### UplinkTimeAlignment\_AutoSynch\_Type

TTCN-3 Record Type		
Name	UplinkTimeAlignment_AutoSynch_Type	
Comment		
TimingAdvance	TimingAdvanceIndex Type	
TA_Period	TimingAdvance Period Ty	time period after which TA MAC control elements need to be
	<u>pe</u>	automatically transmitted
TA_Repetition	TransmissionRepetition_Ty	number of TA MAC control element repetitions to be
	<u>pe</u>	automatically transmitted or 'Continuous'

### UplinkTimeAlignment\_Synch\_Type

TTCN-3 Union	TTCN-3 Union Type	
Name	UplinkTimeAlignment_Synch_Type	
Comment		
None	Null Type	no PUCCH Synchronisation applied
Auto	UplinkTimeAlignment AutoSynch _Type	SS automatically maintains PUCCH synchronization at UE If the cell is a - Rel 10 or earlier cell - or Rel 11 or later Pcell - or the Rel-11 or later scell with no STAG-ID configured, the TAG-ID is set to '00' i.e. P-TAG in Timing advance MCE If the cell is Rel 11 scell with STAG-ID configured, the configured stag-ID is used as TAG-ID in Timing advance MCE

### F.11.1.4 Random\_Access\_Procedure

### Random\_Access\_Procedure: Basic Type Definitions

TTCN-3 Basic Types		
RACH_TimingAdvance_T	integer (02047)	11 bit timing advance as used in RACH
ype		response (absolute value)

### ContentionResolution\_ContainedDlschSdu\_Type

TTCN-3 Union T	TTCN-3 Union Type		
Name	ContentionResolution_ContainedDlschSdu_Type		
Comment			
RIcPduCCCH	octetstring	octetstring of an RLC PDU containing e.g. the RRC Connection Setup; to be sent in the same MAC PDU as the MAC Contention Resolution Control Element (Msg4)	
PdcpSduDCCH	octetstring	octetstring of a PDCP SDU containing e.g. the RRC Connection Resume; to be sent in the same MAC PDU as the MAC Contention Resolution Control Element (Msg4); the SS shall - apply integrity protection, - add a PDCP header accordingly, - add an AM RLC header, according to TS 36.523-3 clause 7A.8a and clause 7A.13 The logical channel id to be used for the MAC DL-SCH SDU shall be '00001'B corresponding to SRB1	
None	Null Type	MAC PDU containing the MAC Contention Resolution Control Element does not contain an RLC PDU (i.e. RRC Connection Setup is sent in another PDU)	

### ${\bf Contention Resolution\_Contained Id\_Type}$

TTCN-3 Union	TTCN-3 Union Type		
Name	ContentionResolution_ContainedId_Type		
Comment			
XorMask	ContentionResolutionId Type	When SS receives Contention Resolution ID from the UE, SS shall XOR it with the given mask and use this as Contention Resolution ID; this allows to get an unmatching Contention Resolution ID; in normal cases mask shall be set to tsc_ContentionResolutionId_Unchanged (i.e. the Contention Resolution ID remains unchanged)	
None	Null Type	MAC Contention Resolution Control Element is not contained in the MAC PDU sent out as response on Msg3	

### $TCRNTI\_ContentionResolutionMacPdu\_Type$

TTCN-3 Record	TTCN-3 Record Type		
Name	TCRNTI_ContentionResolutionMacPdu_Type		
Comment	NOTE:		
	Either ContainedId or Contain	nedRlcPdu (or both) shall not be 'none';	
	(if no Contention Resolution M	Mac Pdu shall be sent,	
	TCRNTI_ContentionResolutionCtrl_Type.NoContResolID shall be used instead)		
ContainedId	ContentionResolution Cont	Either the Contention Resolution ID as received from the UE	
	<u>ainedId Type</u>	or a modified Contention Resolution ID (XorMask !=	
		tsc_ContentionResolutionId_Unchanged)	
		or no Contention Resolution ID at all	
ContainedRlcP	ContentionResolution Cont	the MAC PDU containing the MAC Contention Resolution Control	
du	ainedDlschSdu_Type	Element may contain the RRC Connection Setup;	
		in this case the RRC PDU shall be completely encoded been	
		contained in an RLC PDU	

### ${\tt TCRNTI\_ContentionResolutionCtrl\_Type}$

TTCN-3 Union T	TTCN-3 Union Type		
Name	TCRNTI_ContentionResolutionCtrl_Type		
Comment		m Access Response with a RRC Connection Request on CCCH ume initial Random Access Procedure (TS 36.300, clause back to the UE	
MacPdu	TCRNTI ContentionResolutionMa cPdu_Type	MAC PDU containing the Contention Resolution ID and optionally an RRC PDU (RRC Connection Setup)	
MacPdu_CRC_	TCRNTI_ContentionResolutionMa	same as MacPdu (see above),	
Error	cPdu_Type	but SS shall generate CRC error by toggling CRC bits;	
		no retransmissions shall be made as UE shall not send a NACK	
NoContResolID	Null_Type	SS shall not include contention resolution ID (i.e. no MAC PDU	
		shall be sent);	
		used for contention resolution fail case	

### TempC\_RNTI\_Type

TTCN-3 Union 1	уре	
Name	TempC_RNTI_Type	
Comment		
SameAsC_RN TI	Null Type	in the RA response SS shall use the same C-RNTI as configured in ActiveCellConfig_Type; this is useful for initial random access
Explicit	C_RNTI	in the RA response SS shall use different value as configured in ActiveCellConfig_Type; this can be used when the UE already is in RRC_CONNECTED to have a temporary C-RNTI different from the one used by the UE; NOTE: when the UE is not in RRC_CONNECTED there shall be no explicit temp. C-RNTI since then the UE would assume this value as C-RNTI

### $Random Access Back of fIndicator\_Type$

TTCN-3 Union Type		
Name	RandomAccessBackoffIndicator_Type	
Comment		
None	Null Type	normal case, no back off indicator included
Index	integer (015)	Backoff Parameter values acc. TS 36.321, clause 7.2;
		values 012 are defined, 1315 may be used in error case

### F.12 EUTRA\_NB\_CommonDefs

### F.12.1 Common\_Types

#### Common\_Types: Basic Type Definitions

TTCN-3 Basic Types		
LogicalChannelld_Type	integer (010)	acc. TS 36.331, clause 6.3.2 and clause 6.7.3.2 for DRBs DTCH- LogicalChannelldentity is INTEGER (310); additionally we have 02 for the SRBs
HarqProcessId_Type	integer (014)	The values 07 represent the ID of HARQ process ID; value range 014 is for TDD
ContentionResolutionId_ Type	bitstring length(48)	used in EUTRA_ASP_DrbDefs and EUTRA_ASP_Typedefs
AbsoluteCellPower_Type	integer (-1500)	absolute cell power (dBm)

### F.12.2 RRC\_Nested\_Types

#### RRC\_Nested\_Types: Basic Type Definitions

TTCN-3 Basic Types		
IntegrityProtAlgorithm_Ty	SecurityAlgorithmConfig.integrityProtAlg	
pe	orithm	

### F.12.3 L2Data\_CommonDefs

 $Common \ definitions \ of \ L2 \ control \ elements \ used \ in \ L2 \ messages \ (EUTRA\_NB\_ASP\_L2DataDefs) \ as \ well \ as \ for \ SS \ configuration \ (EUTRA\_ASP\_TypeDefs)$ 

#### L2Data\_CommonDefs: Basic Type Definitions

TTCN-3 Basic Types		
MAC_CTRL_ScellActDeac	ScellBitMap Type	36.321 clause 6.1.3.8
t_Type		

#### ScellBitMap\_Type

TTCN-3 Record Type		
Name	ScellBitMap_Type	
Comment		
Value	B7 Type	7 MSB bits the C Fields C7 to C1. 1 => the corresponding Scell is Active 0 => Inactive
Reserved	B1_Type	LSBit Reserved. Shall be set to 0

### PH\_Record\_Type

TTCN-3 Reco	TTCN-3 Record Type									
Name	PH_Record_Type	PH_Record_Type								
Comment	36.321 clause 6.1.3.6a									
P_Bit	B1 Type		P bit: 1 indicates the UE applies power backoff due to power management							
V_Bit	B1_Type		V bit: Indicates if the PH value is based on a real transmission or a reference format.  For Type 1 PH, V=0 indicates real transmission on PUSCH and V=1 indicates that a PUSCH reference format is used							
Valve	B6 Type		The power headroom level. Ph Type 2 (if configured) for Pcell and Type 1 for Pcell and Scell							
Reserved	B2 Type	opt	2 reservid bits. Present if V=1							
PCMaxc	B6 Type	opt	Present if V=1							

### PH\_RecordList\_Type

TTCN-3 Record of T	TTCN-3 Record of Type							
Name	PH_RecordList_Type							
Comment	If simultaneousPUCCH-PUSCH is not configured at least oneType 1 PH record for Pcell is present.  Additional one record per Scell for which respective 'C' bit is set as 1.  If simultaneousPUCCH-PUSCH is configured then one PH Type 2 record for P cell followed by PH Type 1 record for P cell is present.  Additional one record per Scell for which respective 'C' bit is set as 1							
record length(19) of	PH Record Type							

### MAC\_CTRL\_ExtPowerHeadRoom\_Type

TTCN-3 Record	TTCN-3 Record Type								
Name	MAC_CTRL_ExtPowerHeadRoom_Type								
Comment									
EPH_Octet1	ScellBitMap Type								
PH_RecordList	PH RecordList Type	At least one record for Pcell is present.  Additional one record per Scell for which respective 'C' bit is set as 1							

### DC\_PH\_RecordList\_Type

TTCN-3 Record of T	TTCN-3 Record of Type								
Name	DC_PH_RecordList_Type								
Comment	If simultaneousPUCCH-PUSCH is not configured at least oneType 1 PH record for Pcell is present.  Additional one record per PScell/Scell for which respective 'C' bit is set as 1.  If simultaneousPUCCH-PUSCH is configured then one PH Type 2 record for Pcell followed one PH Type 2 record for PScell followed by PH Type 1 record for Pcell is present.  Additional one record per PSCell/Scell for which respective 'C' bit is set as 1								
record length(110)	of PH Record Type								

### ${\tt MAC\_CTRL\_DC\_PowerHeadRoom\_Type}$

TTCN-3 Record	FTCN-3 Record Type									
Name	MAC_CTRL_DC_PowerHead	MAC_CTRL_DC_PowerHeadRoom_Type								
Comment										
DC_PH_Octet1	ScellBitMap_Type									
DC_PH_Recor dList	DC_PH_RecordList_Type	At least one record for Pcell is present.  Additional one record per PScell/Scell for which respective 'C' bit								
		is set as 1								

### F.12.4 SC\_PTM\_Types

### SC\_MRB\_Identity\_Type

TTCN-3 Record	TTCN-3 Record Type								
Name	SC_MRB_Identity_Type	SC_MRB_Identity_Type							
Comment									
MbmsSessionI nfo	MBMSSessionInfo_r13								

### F.13 References to TTCN-3

References to TTCN-3		
NBIOT_ASP_TypeD efs	Common/NBIOT_ASP_TypeDefs.ttcn	Rev 25341
NBIOT_ASP_SrbDef s	Common/NBIOT_ASP_SrbDefs.ttcn	Rev 20533
NBIOT_ASP_L2Data Defs	Common/NBIOT_ASP_L2DataDefs.ttcn	Rev 20533
EUTRA_NB_ASP_L 2DataDefs	Common4G/EUTRA_NB_ASP_L2DataDefs.ttcn	Rev 29170
NasEmu_AspTypes _NBIOT	NasEmulation/NasEmu_AspTypes_NBIOT.ttcn	Rev 17143
NBIOT_CommonDef s	Common/NBIOT_CommonDefs.ttcn	Rev 23347
NBIOT_Imported_E UTRA_ASN1_Types	Common/NBIOT_Imported_EUTRA_ASN1_Types.ttcn	Rev 22128
NBIOT_ASP_Virtual NoiseDefs	Common/NBIOT_ASP_VirtualNoiseDefs.ttcn	Rev 20533
CommonDefs	Common/CommonDefs.ttcn	Rev 29315
CommonAspDefs	Common/CommonAspDefs.ttcn	Rev 29378
EUTRA_NB_ASP_T ypeDefs	Common4G/EUTRA_NB_ASP_TypeDefs.ttcn	Rev 22128
EUTRA_NB_Commo nDefs	Common4G/EUTRA_NB_CommonDefs.ttcn	Rev 27418

# Annex G (informative): Change history

Date	TSG#	TSG Doc.	CR	Rev	Subject/Comment	Old	New
2008-05					Creation of draft TS		0.0.2
2008-08					Add test models	0.0.2	0.1.0
2008-10					Add ASPs and state model	0.1.1	0.3.0
2008-12					Add details of UL/DL scheduling and cell configurations	0.4.0	0.5.0
2009-02					Change naming conventions, add more design considerations	0.5.0	1.0.0
2009-03	RAN#43	RP-090271			Presentation for Information	1.0.0	1.0.2
2009-03					Add Upper tester interface	1.0.2	1.1.0
2009-04					Improved DL scheduling	1.1.0	1.2.0
2009-06					Add normative annex D for ASP definitions	1.2.0	1.3.0
2009-08					General update	1.3.0	1.4.0
2009-09					Style /format check from ETSI EditHelp	1.4.0	1.4.1
2009-09	RAN#45	RP-090753			Presentation of v2.0.0 for approval	1.4.1	2.0.0
2009-09	1.0.0.0	1 0007.00			Updated to 8.0.0 with no change	2.0.0	8.0.0
2009-12	RAN#46	RP-091122	0001	1_	LTE ASP clarifications and update	8.0.0	8.1.0
2009-12	RAN#46	RP-091119		<u> </u>	CR to 36.523-3: Add new e-mail agreed LTE TTCN test cases in	8.0.0	8.1.0
2003-12	11/11/1/1/10	1031113	0002		the TC list of Annex A and update Annex D	0.0.0	0.1.0
2009-12	RAN#46	R5s090180	0003	-	Resubmission of GCF WI 81 LTE RRC test case 8.1.2.1 on wk42 TTCN	8.0.0	8.1.0
2000 12	D 4 N # 4 C	DE-000120	0004			0.00	0.4.0
2009-12	RAN#46	R5s090139		-	Addition of GCF WI 81 LTE RRC test case 8.1.1.1	8.0.0	8.1.0
2009-12	RAN#46	R5s090144		+	Addition of GCF WI 81 LTE RRC test case 8.1.3.1	8.0.0	8.1.0
2009-12	RAN#46	R5s090163		-	Addition of GCF WI 82 EUTRA NAS test case 9.2.1.1.2	8.0.0	8.1.0
2009-12	RAN#46	R5s090141		-	Addition of GCF WI 81 LTE MAC test case 7.1.1.1	8.0.0	8.1.0
2009-12	RAN#46	R5s090160		-	Addition of GCF WI 81 EUTRA RLC test case 7.2.3.1	8.0.0	8.1.0
2009-12	RAN#46	R5s090156		-	Addition of GCF WI 81 EUTRA RLC test case 7.2.3.2	8.0.0	8.1.0
2009-12	RAN#46	R5s090154		-	Addition of GCF WI 82 EPC test case 9.2.2.2.1	8.0.0	8.1.0
2009-12	RAN#46	R5s090165		-	Addition of GCF WI 81 EUTRA RLC test case 7.2.3.3	8.0.0	8.1.0
2009-12	RAN#46	R5s090171		-	Addition of GCF WI 81 EUTRA MAC test case 7.1.3.3	8.0.0	8.1.0
2009-12	RAN#46	R5s090176	0013	-	Addition of GCF WI 82 EPC test case 9.3.2.1	8.0.0	8.1.0
2009-12	RAN#46	R5s090174	0014	-	Addition of GCF WI 81 EUTRA MAC test case 7.1.3.7	8.0.0	8.1.0
2009-12	RAN#46	R5s090178		1-	Addition of GCF WI 81 EUTRA MAC test case 7.1.3.6	8.0.0	8.1.0
2009-12	RAN#46	R5s090198		-	Addition of GCF WI 81 EUTRA PDCP test case 7.3.3.1	8.0.0	8.1.0
2009-12	RAN#46	R5s090204		-	Addition of GCF WI 81 EUTRA PDCP test case 7.3.3.4	8.0.0	8.1.0
2009-12	RAN#46	R5s090202		1_	Addition of GCF WI 81 EUTRA PDCP test case 7.3.3.3	8.0.0	8.1.0
2009-12	RAN#46	R5s090200		1_	Addition of GCF WI 81 EUTRA PDCP test case 7.3.3.2	8.0.0	8.1.0
2009-12	RAN#46	R5s090196		<u> </u>	Addition of GCF WI 81 EUTRA PDCP test case 7.3.4.2	8.0.0	8.1.0
2009-12	RAN#46	R5s090194		1_	Addition of GCF WI 81 EUTRA PDCP test case 7.3.4.1	8.0.0	8.1.0
2010-03	RAN#47	R5-100103		+	An additional option for IP address allocation in test cases using UE		8.2.0
2010-03	IXAN#41	K3-100103	0090		test mode	0.1.0	0.2.0
2010-03	RAN#47	R5-101049	0081	-	Add a new clause for postamble in a UTRA/GERAN cell	8.1.0	8.2.0
2010-03	RAN#47	R5-101050	0082	2	Routine maintenance of TS 36.523-3	8.1.0	8.2.0
2010-03	RAN#47	RP-100147	0022	1	CR to 36.523-3: Add new verified and e-mail agreed TTCN test cases in the TC lists in 36.523-3 (prose), Annex A	8.1.0	8.2.0
2010-03	RAN#47	R5s090209	0076	-	Addition of GCF WI 81 LTE Idle Mode test case 6.1.2.2 on wk42 TTCN	8.1.0	8.2.0
2010-03	RAN#47	R5s090210	0075	-	Addition of GCF WI 82 EPC test case 9.1.3.1	8.1.0	8.2.0
2010-03	RAN#47	R5s090212	0078	-	Addition of GCF WI 82 EPC test case 9.2.3.1.5	8.1.0	8.2.0
2010-03	RAN#47	R5s090214	0077	-	Addition of GCF WI 81 EUTRA MAC test case 7.1.4.15	8.1.0	8.2.0
2010-03	RAN#47	R5s090217	0072	-	Addition of GCF WI 81 EUTRA RLC test case 7.2.3.5	8.1.0	8.2.0
2010-03	RAN#47	R5s090219	0073	-	Addition of GCF WI 81 EUTRA RLC test case 7.2.3.17	8.1.0	8.2.0
2010-03	RAN#47	R5s090222	0074	-	Addition of GCF WI 81 EUTRA RLC test case 7.2.3.20	8.1.0	8.2.0
2010-03	RAN#47	R5s090306	0045	-	Addition of GCF WI 81 LTE RRC test case 8.5.4.1	8.1.0	8.2.0
2010-03	RAN#47	R5s090310	0038	1-	Addition of GCF WI-82 EPC test case 9.1.2.1	8.1.0	8.2.0

Date	TSG #	TSG Doc.	CR	Rev	Subject/Comment	Old	New
2010-03	RAN#47	R5s090314	0030	-	Addition of GCF WI 81 EUTRA RLC test case 7.2.2.1	8.1.0	8.2.0
2010-03	RAN#47	R5s090316	0049	-	Addition of GCF WI 81 EUTRA RLC test case 7.2.2.2	8.1.0	8.2.0
2010-03	RAN#47	R5s090318	0042	-	Addition of GCF WI 81 EUTRA RLC test case 7.2.2.3	8.1.0	8.2.0
2010-03	RAN#47	R5s090320	0041	-	Addition of GCF WI 81 EUTRA RLC test case 7.2.2.4	8.1.0	8.2.0
2010-03	RAN#47	R5s090322	0028	-	Correction to test step f_GetPDNAddress	8.1.0	8.2.0
2010-03	RAN#47	R5s090331	0024	-	Resubmission of GCF WI-81 LTE RRC test case 8.2.2.1 on ATS_wk47	8.1.0	8.2.0
2010-03	RAN#47	R5s090333	0025	-	Resubmission of GCF WI-81 LTE RRC test case 8.2.2.2 on ATS_wk47	8.1.0	8.2.0
2010-03	RAN#47	R5s090335	0023	-	Resubmission of GCF WI-81 LTE RRC test case 8.2.3.1 on ATS_wk47	8.1.0	8.2.0
2010-03	RAN#47	R5s090337	0027	-	Correction to EUTRA MAC test cases 7.1.3.3 and 7.1.3.7	8.1.0	8.2.0
2010-03	RAN#47	R5s090340	0040	-	Addition of GCF WI 81 EUTRA RLC test case 7.2.2.5.1	8.1.0	8.2.0
2010-03	RAN#47	R5s090342	0039	-	Addition of GCF WI 81 EUTRA RLC test case 7.2.2.5.2	8.1.0	8.2.0
2010-03	RAN#47	R5s090345	0043	-	Addition of GCF WI 81 EUTRA MAC test case 7.1.1.2	8.1.0	8.2.0
2010-03	RAN#47	R5s090347	0048	-	Addition of GCF WI 81 EUTRA MAC test case 7.1.2.2	8.1.0	8.2.0
2010-03	RAN#47	R5s090349	0033	-	Addition of GCF WI 81 EUTRA MAC test case 7.1.2.3	8.1.0	8.2.0
2010-03	RAN#47	R5s090351	0034	-	Addition of GCF WI 81 EUTRA MAC test case 7.1.2.4	8.1.0	8.2.0
2010-03	RAN#47	R5s090353	0035	-	Addition of GCF WI 81 EUTRA MAC test case 7.1.2.5	8.1.0	8.2.0
2010-03	RAN#47	R5s090355	0047	-	Addition of GCF WI 81 EUTRA MAC test case 7.1.2.7	8.1.0	8.2.0
2010-03	RAN#47	R5s090357	0032	-	Addition of GCF WI 81 EUTRA MAC test case 7.1.2.9	8.1.0	8.2.0
2010-03	RAN#47	R5s090359	0050	-	Addition of GCF WI 81 EUTRA MAC test case 7.1.4.4	8.1.0	8.2.0
2010-03	RAN#47	R5s090361	0026	-	Correction of GCF WI 81 EUTRA RLC test case 7.2.3.2	8.1.0	8.2.0
2010-03	RAN#47	R5s090362	0031	-	Addition of GCF WI 81 EUTRA MAC test case 7.1.4.13	8.1.0	8.2.0
2010-03	RAN#47	R5s090364	0054	-	Addition of GCF WI 81 EUTRA MAC test case 7.1.3.1	8.1.0	8.2.0
2010-03	RAN#47	R5s090366	0046	-	Addition of GCF WI 82 EPC test case 9.3.1.1	8.1.0	8.2.0
2010-03	RAN#47	R5s090368	0029	-	Addition of GCF WI 81 EUTRA MAC test case 7.1.4.5	8.1.0	8.2.0
2010-03	RAN#47	R5s090373	0037	-	TTCN corrections from LTE ATS_wk51 regression testing	8.1.0	8.2.0
2010-03	RAN#47	R5s090375	0056	-	Addition of GCF WI 81 EUTRA RLC test case 7.2.3.8	8.1.0	8.2.0
2010-03	RAN#47	R5s090377	0055	-	Addition of GCF WI 81 EUTRA MAC test case 7.1.4.6	8.1.0	8.2.0
2010-03	RAN#47	R5s090379	0036	-	Correction to EPC test case 9.2.3.1.5	8.1.0	8.2.0
2010-03	RAN#47	R5s100001	0044	-	Correction to EUTRA RLC test case 7.2.3.17	8.1.0	8.2.0
2010-03	RAN#47	R5s100002	0052	-	Addition of GCF WI 81 EUTRA RLC test case 7.2.3.14	8.1.0	8.2.0
2010-03	RAN#47	R5s100004	0059	-	Addition of GCF WI 81 EUTRA RLC test case 7.2.2.6	8.1.0	8.2.0
2010-03	RAN#47	R5s100006	0050	-	Addition of GCF WI 81 EUTRA RLC test case 7.2.2.7	8.1.0	8.2.0
2010-03	RAN#47	R5s100008	0056	-	Addition of GCF WI 82 LTE NAS test case 9.2.1.1.1	8.1.0	8.2.0
2010-03	RAN#47	R5s100012	0053	-	Addition of GCF WI 81 EUTRA PDCP test case 7.3.1.1	8.1.0	8.2.0
2010-03	RAN#47	R5s100014	0051	-	Addition of GCF WI 81 EUTRA RLC test case 7.2.2.9	8.1.0	8.2.0

Date	TSG#	TSG Doc.	CR	Rev	Subject/Comment	Old	New
2010-03	RAN#47	R5s100016	0058	-	Addition of GCF WI 81 EUTRA RLC test case 7.1.4.1	8.1.0	8.2.0
2010-03	RAN#47	R5s100018	0053	-	Addition of GCF WI 81 EUTRA RLC test case 7.2.3.4	8.1.0	8.2.0
2010-03	RAN#47	R5s100020	0052	-	Summary of regression errors in wk51 LTE ATS	8.1.0	8.2.0
2010-03	RAN#47	R5s100021	0051	-	Addition of GCF WI 81 EUTRA MAC test case 7.1.3.4	8.1.0	8.2.0
2010-03	RAN#47	R5s100024	0054	-	Addition of GCF WI-082 EPC test case 13.1.1	8.1.0	8.2.0
2010-03	RAN#47	R5s100029	0057	-	Addition of GCF WI 81 EUTRA Idle Mode test case 6.1.2.4	8.1.0	8.2.0
2010-03	RAN#47	R5s100031	0058	-	Addition of GCF WI 81 EUTRA RLC test case 7.2.3.10	8.1.0	8.2.0
2010-03	RAN#47	R5s100039	0055	-	Addition of GCF WI 81 EUTRA RLC test case 7.2.3.18	8.1.0	8.2.0
2010-03	RAN#47	R5s100041	0057	-	Addition of GCF WI 81 EUTRA MAC test case 7.1.4.7	8.1.0	8.2.0
2010-03	RAN#47	R5s100043	0070	-	Addition of GCF WI 81 LTE MAC test case 7.1.4.10	8.1.0	8.2.0
2010-03	RAN#47	R5s100047	0071	-	Corrections of GCF WI 81 EUTRA RLC test cases 7.2.3.1, 7.2.3.4, and 7.2.3.5.	8.1.0	8.2.0
2010-03	RAN#47	R5s100049	0059	-	Regression CR for LTE wk03 ATS	8.1.0	8.2.0
2010-03	RAN#47	R5s100053	0079	-	Correction of GCF WI 81 EUTRA RLC test case 7.2.3.8	8.1.0	8.2.0
2010-03	RAN#47	R5s100054	0080	-	Addition of GCF WI 81 EUTRA RLC test case 7.2.3.15	8.1.0	8.2.0
2010-06	RAN#48	RP-100515	0084	-	CR to 36.523-3: Add new verified and e-mail agreed TTCN test cases in the TC lists in 36.523-3 (prose), Annex A	8.2.0	8.3.0
2010-06	RAN#48	R5-103845	0141	-	Specification of default UL grant type and exception TC list	8.2.0	8.3.0
2010-06	RAN#48	R5-103846	0142	-	Routine maintenance of TS 36.523-3	8.2.0	8.3.0
2010-06	RAN#48	R5-103847	0143	-	Align the postambles with the new specified UTRA test end states and UE attach implementation capabilities	8.2.0	8.3.0
2010-06	RAN#48	R5s100057	0085	-	Addition of GCF WI-081 RRC test case 8.2.1.1	8.2.0	8.3.0
2010-06	RAN#48	R5s100065	0086	-	Correction of GCF WI 81 EUTRA RLC test case 7.2.2.5.2	8.2.0	8.3.0
2010-06	RAN#48	R5s100068	0092	-	Regression CR for LTE wk07 ATS	8.2.0	8.3.0
2010-06	RAN#48	R5s100072	0091	-	Correction to EPC test case 9.2.2.2.1	8.2.0	8.3.0
2010-06	RAN#48	R5s100073	0090	-	Correction to LTE MAC test case 7.1.2.3 and 7.1.4.5	8.2.0	8.3.0
2010-06	RAN#48	R5s100074	0087	-	Addition of GCF WI 81 EUTRA MAC test case 7.1.3.5	8.2.0	8.3.0
2010-06	RAN#48	R5s100076	0089	-	Corrections to GCF WI-81 EUTRA RLC test cases 7.2.2.1, 7.2.2.3 and 7.2.2.5.1.	8.2.0	8.3.0
2010-06	RAN#48	R5s100077	0088	-	Correction to 'EUTRA_NASSteps.ttcn' module (here: APN IE)	8.2.0	8.3.0
2010-06	RAN#48	R5s100078	0113	-	Addition of GCF WI 81 EUTRA RLC test case 7.2.2.8	8.2.0	8.3.0
2010-06	RAN#48	R5s100080	0112	-	Addition of GCF WI 81 EUTRA NAS test case 7.2.3.16	8.2.0	8.3.0
2010-06	RAN#48	R5s100082	0109	-	Addition of GCF WI 81 EUTRA PDCP test case 7.3.1.2	8.2.0	8.3.0
2010-06	RAN#48	R5s100086	0108	-	Addition of GCF WI 82 EPC test case 9.1.2.4	8.2.0	8.3.0
2010-06	RAN#48	R5s100088	0107	-	Addition of GCF WI 82 EPC test case 9.1.2.5	8.2.0	8.3.0
2010-06	RAN#48	R5s100090	0106	-	Addition of GCF WI 82 EPC test case 9.2.3.1.8	8.2.0	8.3.0
2010-06	RAN#48	R5s100092	0110	-	Addition of GCF WI 82 EPC test case 9.1.4.2	8.2.0	8.3.0
2010-06	RAN#48	R5s100094	0105	-	Addition of GCF WI 82 EPC test case 9.3.1.7a	8.2.0	8.3.0
2010-06	RAN#48	R5s100096	0104	-	Addition of GCF WI 82 EPC test case 9.3.1.7	8.2.0	8.3.0

Date	TSG #	TSG Doc.	CR	Rev	Subject/Comment	Old	New
2010-06	RAN#48	R5s100098	0111	-	Addition of GCF WI 82 EPC test case 9.1.3.2	8.2.0	8.3.0
2010-06	RAN#48	R5s100100	0093	-	Addition of GCF WI 81 EUTRA RAB test case 12.2.1	8.2.0	8.3.0
2010-06	RAN#48	R5s100102	0103	-	Addition of GCF WI 81 EUTRA MAC test case 7.1.4.16	8.2.0	8.3.0
2010-06	RAN#48	R5s100104	0099	-	Addition of GCF WI 81 EUTRA RLC test case 7.2.2.10	8.2.0	8.3.0
2010-06	RAN#48	R5s100106	0102	-	Addition of GCF WI -081 test case 8.2.1.3	8.2.0	8.3.0
2010-06	RAN#48	R5s100109	0131	-	Addition of GCF WI-082 EUTRA EPS test case 9.4.1	8.2.0	8.3.0
2010-06	RAN#48	R5s100111	0101	-	Addition of GCF WI 82 EPC NAS test case 9.4.3	8.2.0	8.3.0
2010-06	RAN#48	R5s100113	0100	-	Addition of GCF WI 82 EPC test case 9.4.4	8.2.0	8.3.0
2010-06	RAN#48	R5s100116	0094	-	Regression CR for LTE wk11 ATS	8.2.0	8.3.0
2010-06	RAN#48	R5s100117	0098	-	Addition of GCF WI 82 EPC test case 9.4.2	8.2.0	8.3.0
2010-06	RAN#48	R5s100127	0097	-	Resubmission of GCF WI 82 EPC test case 9.1.2.3	8.2.0	8.3.0
2010-06	RAN#48	R5s100130	0095	-	Resubmission of GCF WI 81 EUTRA MAC test case 7.1.4.8	8.2.0	8.3.0
2010-06	RAN#48	R5s100132	0096	-	Addition of GCF WI 82 EPC test case 9.2.2.1.6	8.2.0	8.3.0
2010-06	RAN#48	R5s100135	0136	-	Baseline upgrade to December-09 Rel-8	8.2.0	8.3.0
2010-06	RAN#48	R5s100136	0130	-	Correction to the test step f_TestcaseIsL2Testcase	8.2.0	8.3.0
2010-06	RAN#48	R5s100137	0129	-	Correction to PDCCH candidate selection based on channel bandwidth under test	8.2.0	8.3.0
2010-06	RAN#48	R5s100138	0127	-	Addition of GCF WI-081 MAC test case 7.1.2.1	8.2.0	8.3.0
2010-06	RAN#48	R5s100140	0128	-	Regression CR for LTE/SAE ATS_10wk11	8.2.0	8.3.0
2010-06	RAN#48	R5s100141	0125	-	Correction to GCF WI 81 EUTRA MAC test case 7.1.3.5	8.2.0	8.3.0
2010-06	RAN#48	R5s100142	0126	-	Correction to EUTRA RLC test case 7.2.3.10	8.2.0	8.3.0
2010-06	RAN#48	R5s100143	0118	-	Addition of GCF WI 81 EUTRA RLC test case 7.2.3.9	8.2.0	8.3.0
2010-06	RAN#48	R5s100145	0119	-	Addition of GCF WI 81 EUTRA RLC test case 7.2.3.13	8.2.0	8.3.0
2010-06	RAN#48	R5s100147	0122	-	Addition of GCF WI 81 EUTRA PDCP test case 7.3.6.1	8.2.0	8.3.0
2010-06	RAN#48	R5s100149	0120	-	Addition of GCF WI 81 EUTRA RRC test case 8.3.1.1	8.2.0	8.3.0
2010-06	RAN#48	R5s100151	0121	-	Addition of GCF WI 81 EUTRA RRC test case 8.5.1.5	8.2.0	8.3.0
2010-06	RAN#48	R5s100153	0123	-	Addition of GCF WI 82 EPC EMM test case 9.2.2.1.1	8.2.0	8.3.0
2010-06	RAN#48	R5s100155	0117	-	Addition of GCF WI 81 EUTRA MAC test case 7.1.7.1.1	8.2.0	8.3.0
2010-06	RAN#48	R5s100157	0116	-	Addition of GCF WI 81 EUTRA MAC test case 7.1.7.1.2	8.2.0	8.3.0
2010-06	RAN#48	R5s100159	0114	-	Addition of GCF WI 81 EUTRA MAC test case 7.1.7.1.3	8.2.0	8.3.0
2010-06	RAN#48	R5s100161	0115	-	Addition of GCF WI 81 EUTRA MAC test case 7.1.7.1.4	8.2.0	8.3.0
2010-06	RAN#48	R5s100163	0124	-	Correction to MME Group ID to set MSB to 1	8.2.0	8.3.0
2010-06	RAN#48	R5s100169	0132	-	Correction of GCF WI-082 EPC test cases 9.1.2.3, 9.1.2.4 and 9.1.2.5	8.2.0	8.3.0
2010-06	RAN#48	R5s100172	0133	-	Further regression CR for LTE/SAE 10wk11 ATS	8.2.0	8.3.0
2010-06	RAN#48	R5s100176	0135	-	Addition of GCF WI 81 EUTRA RRC test case 8.3.1.2	8.2.0	8.3.0
2010-06	RAN#48	R5s100178	0137	-	Addition of GCF WI 81 EUTRA RRC test case 8.2.4.3	8.2.0	8.3.0
2010-06	RAN#48	R5s100180	0138	-	Addition of GCF WI 81 EUTRA RLC test case 7.2.2.11	8.2.0	8.3.0

Date	TSG #	TSG Doc.	CR	Rev	Subject/Comment	Old	New
2010-06	RAN#48	R5s100182	0139	-	Regression CR for LTE wk11 ATS	8.2.0	8.3.0
2010-06	RAN#48	R5s100183	0134	-	Corrections to EUTRA RLC and PDCP test cases	8.2.0	8.3.0
2010-09	RAN#49	R5-104796	0145	-	Routine maintenance of TS 36.523-3	8.3.0	8.4.0
2010-09	RAN#49	R5-104197	0144	-	Addition of MMI command 'DISABLE EPS CAPABILITY'	8.3.0	8.4.0
2010-09	RAN#49	RP-100826	0146	-	CR to 36.523-3: Add new verified and e-mail agreed TTCN test cases in the TC lists in 36.523-3 (prose), Annex A	8.3.0	8.4.0
2010-09	-	-	-	-	Updated the lists of approved test cases for FDD and LCR TDD in Annex A to align with TTCN.	8.3.0	8.4.0
2010-09	RAN#49	R5s100198	0175	-	LTE_TDD : Addition of GCF WI 91 EUTRA RRC test case 8.2.3.1	8.3.0	8.4.0
2010-09	RAN#49	R5s100302	0200	-	Regression CR for LTE/SAE iwd_10wk22 ATS	8.3.0	8.4.0
2010-09	RAN#49	R5s100268	0281	-	Addition of GCF WI 81 EUTRA MAC test case 7.1.6.1	8.3.0	8.4.0
2010-09	RAN#49	R5s100298	0206	-	Addition of GCF WI 81 EUTRA PDCP test case 7.3.5.3	8.3.0	8.4.0
2010-09	RAN#49	R5s100260	0187	-	LTE_TDD : Addition of GCF WI 91 EUTRA MAC test case 7.1.1.2	8.3.0	8.4.0
2010-09	RAN#49	R5s100300	0205	-	Correction to EPC test case 9.3.1.1	8.3.0	8.4.0
2010-09	RAN#49	R5s100226	0194	-	LTE_TDD: Addition of GCF WI 91 EUTRA RLC test case 7.2.3.5	8.3.0	8.4.0
2010-09	RAN#49	R5s100274	0155	-	Regression CR for LTE wk17 ATS	8.3.0	8.4.0
2010-09	RAN#49	R5s100249	0191	-	LTE_TDD: Addition of GCF WI 91 EUTRA RLC test case 7.2.2.1	8.3.0	8.4.0
2010-09	RAN#49	R5s100228	0163	-	LTE_TDD : Addition of GCF WI 91 EUTRA RLC test case 7.2.3.17	8.3.0	8.4.0
2010-09	RAN#49	R5s100293	0279	-	Addition of GCF WI 81 EUTRA DRB test case 12.2.2	8.3.0	8.4.0
2010-09	RAN#49	R5s100224	0195	-	LTE_TDD: Addition of GCF WI 81 EUTRA RLC test case 7.2.3.4	8.3.0	8.4.0
2010-09	RAN#49	R5s100270	0280	-	Addition of GCF WI 81 EUTRA MAC test case 7.1.6.2	8.3.0	8.4.0
2010-09	RAN#49	R5s100266	0152	-	Addition of GCF WI 81 EUTRA RLC test case 7.2.3.7	8.3.0	8.4.0
2010-09	RAN#49	R5s100295	0207	-	Addition of GCF WI 82 ESM test case 10.2.1	8.3.0	8.4.0
2010-09	RAN#49	R5s100210	0170	-	LTE_TDD : Addition of GCF WI 91 EUTRA MAC test case 7.1.2.7	8.3.0	8.4.0
2010-09	RAN#49	R5s100287	0182	-	Correction to TFT filter identifier and precedence values	8.3.0	8.4.0
2010-09	RAN#49	R5s100222	0164	-	LTE_TDD : Addition of GCF WI 91 EUTRA RLC test case 7.2.3.3	8.3.0	8.4.0
2010-09	RAN#49	R5s100214	0168	-	LTE_TDD : Addition of GCF WI 91 EUTRA RLC test case 7.2.2.3	8.3.0	8.4.0
2010-09	RAN#49	R5s100189	0150	-	Regression CR for LTE wk17 ATS	8.3.0	8.4.0
2010-09	RAN#49	R5s100220	0165	-	LTE_TDD : Addition of GCF WI 91 EUTRA RLC test case 7.2.3.2	8.3.0	8.4.0
2010-09	RAN#49	R5s100272	0157	-	Corrections to EUTRA MAC test case.	8.3.0	8.4.0
2010-09	RAN#49	R5s100187	0149	-	Addition of GCF WI 81 EUTRA RRC test case 8.3.1.5	8.3.0	8.4.0
2010-09	RAN#49	R5s100273	0156	-	Corrections to EUTRA RLC test case 7.2.2.6 and 7.2.2.10	8.3.0	8.4.0
2010-09	RAN#49	R5s100279	0181	-	Regression CR for LTE wk22 ATS	8.3.0	8.4.0
2010-09	RAN#49	R5s100208	0171	-	LTE_TDD : Addition of GCF WI 91 EUTRA MAC test case 7.1.2.5	8.3.0	8.4.0
2010-09	RAN#49	R5s100256	0154	-	Addition of GCF WI 81 EUTRA RLC test case 7.2.3.21	8.3.0	8.4.0
2010-09	RAN#49	R5s100283	0184	-	Addition of GCF WI 81 EUTRA PDCP test case 7.3.1.3	8.3.0	8.4.0
2010-09	RAN#49	R5s100291	0180	-	Addition of GCF WI 81 EUTRA MAC test case 7.1.2.6	8.3.0	8.4.0
2010-09	RAN#49	R5s100301	0204	-	Correction to EUTRA test case 7.1.4.6	8.3.0	8.4.0

Date	TSG#	TSG Doc.	CR	Rev	Subject/Comment	Old	New
2010-09	RAN#49	R5s100196	0176	-	LTE_TDD: Addition of GCF WI 91 EUTRA RRC test case 8.2.2.2	8.3.0	8.4.0
2010-09	RAN#49	R5s100258	0188	-	LTE_TDD: Addition of GCF WI 91 EUTRA RLC test case 7.2.3.1	8.3.0	8.4.0
2010-09	RAN#49	R5s100234	0160	-	LTE_TDD : Addition of GCF WI 91 EUTRA PDCP test case 7.3.3.3	8.3.0	8.4.0
2010-09	RAN#49	R5s100303	0217	-	Addition of GCF WI 81 EUTRA MAC test case 7.1.7.2.1	8.3.0	8.4.0
2010-09	RAN#49	R5s100285	0220	-	LTE_TDD : Addition of GCF WI 92 EUTRA Multi layer test case 13.1.1	8.3.0	8.4.0
2010-09	RAN#49	R5s100247	0192	-	LTE_TDD: Addition of GCF WI 81 EUTRA PDCP test case 7.3.3.4	8.3.0	8.4.0
2010-09	RAN#49	R5s100238	0158	-	LTE_TDD : Addition of GCF WI 91 EUTRA PDCP test case 7.3.4.2	8.3.0	8.4.0
2010-09	RAN#49	R5s100240	0148	-	Addition of GCF WI 81 EUTRA RRC test case 8.2.4.2	8.3.0	8.4.0
2010-09	RAN#49	R5s100236	0159	-	LTE_TDD : Addition of GCF WI 91 EUTRA PDCP test case 7.3.4.1	8.3.0	8.4.0
2010-09	RAN#49	R5s100262	0186	-	LTE_TDD : Addition of GCF WI 91 EUTRA MAC test case 7.1.3.5	8.3.0	8.4.0
2010-09	RAN#49	R5s100305	0203	-	Addition of GCF WI 81 EUTRA PDCP test case 7.3.5.2	8.3.0	8.4.0
2010-09	RAN#49	R5s100216	0167	-	LTE_TDD : Addition of GCF WI 91 EUTRA RLC test case 7.2.2.4	8.3.0	8.4.0
2010-09	RAN#49	R5s100218	0166	-	LTE_TDD : Addition of GCF WI 91 EUTRA RLC test case 7.2.2.9	8.3.0	8.4.0
2010-09	RAN#49	R5s100264	0153	-	Addition of GCF WI 81 EUTRA RLC test case 7.2.3.6	8.3.0	8.4.0
2010-09	RAN#49	R5s100281	0185	-	Addition of GCF WI 81 EUTRA Idle Mode test case 6.1.2.3	8.3.0	8.4.0
2010-09	RAN#49	R5s100194	0177	-	LTE_TDD: Addition of GCF WI 91 EUTRA RRC test case 8.2.2.1	8.3.0	8.4.0
2010-09	RAN#49	R5s100190	0179	-	LTE_TDD : Addition of GCF WI 91 EUTRA RRC test case 8.1.1.1	8.3.0	8.4.0
2010-09	RAN#49	R5s100202	0173	-	LTE_TDD : Addition of GCF WI 91 EUTRA MAC test case 7.1.1.1	8.3.0	8.4.0
2010-09	RAN#49	R5s100204	0172	-	LTE_TDD : Addition of GCF WI 91 EUTRA MAC test case 7.1.2.2	8.3.0	8.4.0
2010-09	RAN#49	R5s100253	0189	-	LTE_TDD: Addition of GCF WI 91 EUTRA RRC test case 8.1.3.1	8.3.0	8.4.0
2010-09	RAN#49	R5s100251	0190	-	LTE_TDD: Addition of GCF WI 91 EUTRA RLC test case 7.2.2.2	8.3.0	8.4.0
2010-09	RAN#49	R5s100245	0193	-	LTE_TDD: Addition of GCF WI 91 EUTRA PDCP test case 7.3.3.2	8.3.0	8.4.0
2010-09	RAN#49	R5s100200	0174	-	LTE_TDD : Addition of GCF WI 81 EUTRA RRC test case 8.5.4.1	8.3.0	8.4.0
2010-09	RAN#49	R5s100288	0183	-	Addition of GCF WI 82 EPC Multi-layer test case 13.2.1	8.3.0	8.4.0
2010-09	RAN#49	R5s100192	0178	-	LTE_TDD : Addition of GCF WI 91 EUTRA RRC test case 8.1.2.1	8.3.0	8.4.0
2010-09	RAN#49	R5s100230	0162	-	LTE_TDD : Addition of GCF WI 91 EUTRA RLC test case 7.2.3.20	8.3.0	8.4.0
2010-09	RAN#49	R5s100242	0147	-	Addition of GCF WI 81 EUTRA RRC test case 8.2.4.5	8.3.0	8.4.0
2010-09	RAN#49	R5s100307	0202	-	Addition of GCF WI 81 EUTRA PDCP test case 7.3.5.4	8.3.0	8.4.0
2010-09	RAN#49	R5s100309	0201	-	Addition of GCF WI 81 EUTRA PDCP test case 7.3.5.5	8.3.0	8.4.0
2010-09	RAN#49	R5s100311	0197	-	Addition of GCF WI-081 EUTRA RRC test case 8.1.2.5	8.3.0	8.4.0
2010-09	RAN#49	R5s100313	0199	-	Addition of GCF WI 82 ESM test case 10.5.1	8.3.0	8.4.0
2010-09	RAN#49	R5s100317	0198	_	Addition of GCF WI 81 EUTRA RRC test case 8.1.2.7	8.3.0	8.4.0
2010-09	RAN#49	R5s100319	0196	_	Addition of GCF WI 81 EUTRA RRC test case 8.5.1.3	8.3.0	8.4.0
2010-09	RAN#49	R5s100321	0219	-	Correction to EUTRA MAC 7.1.7.1.x test cases	8.3.0	8.4.0
2010-09	RAN#49	R5s100322	0218	-	Addition of GCF WI 82 EPC test case 9.2.1.1.20	8.3.0	8.4.0
2010-09	RAN#49	R5s100324	0216	-	Addition of GCF WI 81 EUTRA RRC test case 8.5.1.1	8.3.0	8.4.0
2010-09	RAN#49	R5s100326	0215	-	Addition of GCF WI 82 EPC test case 10.6.1	8.3.0	8.4.0

Date	TSG#	TSG Doc.	CR	Rev	Subject/Comment	Old	New
2010-09	RAN#49	R5s100329	0211	-	LTE_TDD: Addition of GCF WI 91 EUTRA MAC test case 7.1.2.3	8.3.0	8.4.0
2010-09	RAN#49	R5s100331	0210	-	LTE_TDD: Addition of GCF WI 91 EUTRA MAC test case 7.1.2.9	8.3.0	8.4.0
2010-09	RAN#49	R5s100333	0209	-	LTE_TDD: Addition of GCF WI 91 EUTRA MAC test case 7.1.4.1	8.3.0	8.4.0
2010-09	RAN#49	R5s100335	0244	-	LTE_TDD: Addition of GCF WI 91 EUTRA MAC test case 7.1.7.1.2	8.3.0	8.4.0
2010-09	RAN#49	R5s100337	0243	-	LTE_TDD: Addition of GCF WI 91 EUTRA MAC test case 7.1.7.1.4	8.3.0	8.4.0
2010-09	RAN#49	R5s100339	0208	-	LTE_TDD: Addition of GCF WI 91 EUTRA RLC-UM test case 7.2.2.5.1	8.3.0	8.4.0
2010-09	RAN#49	R5s100341	0212	-	LTE_TDD: Addition of GCF WI 91 EUTRA RLC-UM test case 7.2.2.6	8.3.0	8.4.0
2010-09	RAN#49	R5s100343	0213	-	LTE_TDD: Addition of GCF WI 91 EUTRA RLC test case 7.2.2.7	8.3.0	8.4.0
2010-09	RAN#49	R5s100345	0242	-	LTE_TDD: Addition of GCF WI 91 EUTRA DRB test case 12.2.1	8.3.0	8.4.0
2010-09	RAN#49	R5s100347	0214	-	Correction of GCF WI-081 E-UTRA PDCP test case 7.3.6.1	8.3.0	8.4.0
2010-09	RAN#49	R5s100348	0221	-	Addition of GCF WI-081 E-UTRA RRC test case 8.1.3.4	8.3.0	8.4.0
2010-09	RAN#49	R5s100350	0264	-	Addition of GCF WI-082 EMM test case 9.2.1.1.9	8.3.0	8.4.0
2010-09	RAN#49	R5s100184	0151	-	TTCN Correction to 36.523-3 LTE/SAE NAS definition of LAIList	8.3.0	8.4.0
2010-09	RAN#49	R5s100232	0161	-	LTE_TDD : Addition of GCF WI 91 EUTRA PDCP test case 7.3.3.1	8.3.0	8.4.0
2010-09	RAN#49	R5s100352	0263	-	Addition of GCF WI-082 EMM test case 9.2.1.1.10	8.3.0	8.4.0
2010-09	RAN#49	R5s100354	0233	-	Corrections to EUTRA MAC test case 7.1.3.1	8.3.0	8.4.0
2010-09	RAN#49	R5s100356	0232	-	Corrections to EUTRA Idle Mode Testcases 6.1.2.3	8.3.0	8.4.0
2010-09	RAN#49	R5s100358	0241	-	Addition of GCF WI 82 EPC test case 9.2.1.1.14	8.3.0	8.4.0
2010-09	RAN#49	R5s100360	0286	-	Addition of GCF WI 82 ESM test case 10.3.1	8.3.0	8.4.0
2010-09	RAN#49	R5s100362	0285	-	Addition of GCF WI 82 ESM test case 10.7.1	8.3.0	8.4.0
2010-09	RAN#49	R5s100364	0293	-	Addition of GCF WI 82 ESM test case 10.7.2	8.3.0	8.4.0
2010-09	RAN#49	R5s100366	0240	-	LTE_TDD: Addition of GCF WI 91 EUTRA MAC test case 7.1.3.1	8.3.0	8.4.0
2010-09	RAN#49	R5s100368	0239	-	LTE_TDD: Addition of GCF WI 91 EUTRA MAC test case 7.1.3.3	8.3.0	8.4.0
2010-09	RAN#49	R5s100370	0238	-	LTE_TDD: Addition of GCF WI 91 EUTRA MAC test case 7.1.3.4	8.3.0	8.4.0
2010-09	RAN#49	R5s100372	0237	-	LTE_TDD: Addition of GCF WI 91 EUTRA MAC test case 7.1.3.6	8.3.0	8.4.0
2010-09	RAN#49	R5s100374	0236	-	LTE_TDD: Addition of GCF WI 91 EUTRA MAC test case 7.1.3.7	8.3.0	8.4.0
2010-09	RAN#49	R5s100376	0235	-	LTE_TDD: Addition of GCF WI 91 EUTRA MAC test case 7.1.4.4	8.3.0	8.4.0
2010-09	RAN#49	R5s100378	0234	-	LTE_TDD: Addition of GCF WI 91 EUTRA MAC test case 7.1.4.13	8.3.0	8.4.0
2010-09	RAN#49	R5s100380	0231	-	Corrections to EUTRA EMM Testcases 9.2.1.1.20	8.3.0	8.4.0
2010-09	RAN#49	R5s100381	0227	-	LTE_TDD: Addition of GCF WI 91 EUTRA MAC test case 7.1.2.6	8.3.0	8.4.0
2010-09	RAN#49	R5s100383	0226	-	LTE_TDD: Addition of GCF WI 91 EUTRA RLC test case 7.2.3.18	8.3.0	8.4.0
2010-09	RAN#49	R5s100385	0230	-	Correction to EUTRA DRB test cases 12.2.1, 12.2.2, 12.2.3, 12.2.4	8.3.0	8.4.0
2010-09	RAN#49	R5s100386	0229	-	Correction to GCF WI-081 EUTRA RLC Testcase 7.2.3.10	8.3.0	8.4.0
2010-09	RAN#49	R5s100387	0228	-	Correction to GCF WI-081 EUTRA RLC Testcase 7.2.3.16	8.3.0	8.4.0
2010-09	RAN#49	R5s100388	0224	-	LTE_TDD: Addition of GCF WI 91 EUTRA RLC test case 7.2.2.5.2	8.3.0	8.4.0
2010-09	RAN#49	R5s100390	0223	-	LTE_TDD: Addition of GCF WI 91 EUTRA RRC test case 8.2.1.1	8.3.0	8.4.0
2010-09	RAN#49	R5s100392	0225	-	Correction to the function fl_EUTRA_InitPhysicalCellId	8.3.0	8.4.0

Date	TSG#	TSG Doc.	CR	Rev	Subject/Comment	Old	New
2010-09	RAN#49	R5s100394	0222	-	Addition of GCF WI 82 EPC test case 9.2.3.1.2	8.3.0	8.4.0
2010-09	RAN#49	R5s100398	0262	-	Regression CR for LTE wk26 ATS	8.3.0	8.4.0
2010-09	RAN#49	R5s100400	0300	-	LTE_TDD: Addition of GCF WI 91 EUTRA Idle Mode test case 6.1.2.2	8.3.0	8.4.0
2010-09	RAN#49	R5s100402	0299	-	LTE_TDD: Addition of GCF WI 91 EUTRA PDCP test case 7.3.1.1	8.3.0	8.4.0
2010-09	RAN#49	R5s100405	0253	-	LTE_TDD:Corrections to EUTRA RLC test cases regarding subframe offset calculation for TDD	8.3.0	8.4.0
2010-09	RAN#49	R5s100406	0261	-	LTE_TDD: Addition of GCF WI 91 EUTRA RLC AM test case 7.2.3.6	8.3.0	8.4.0
2010-09	RAN#49	R5s100212	0169	-		8.3.0	8.4.0
2010-09	RAN#49	R5s100408	0260	-	LTE_TDD: Addition of GCF WI 91 EUTRA RLC AM test case 7.2.3.7	8.3.0	8.4.0
2010-09	RAN#49	R5s100412	0259	-	LTE_TDD: Addition of GCF WI 91 EUTRA RLC AM test case 7.2.3.8	8.3.0	8.4.0
2010-09	RAN#49	R5s100414	0258	-	LTE_TDD: Addition of GCF WI 91 EUTRA RLC AM test case 7.2.3.9	8.3.0	8.4.0
2010-09	RAN#49	R5s100416	0257	-	LTE_TDD: Addition of GCF WI 91 EUTRA RLC AM test case 17.2.3.14	8.3.0	8.4.0
2010-09	RAN#49	R5s100418	0256	-	LTE_TDD: Addition of GCF WI 91 EUTRA RLC AM test case 7.2.3.15	8.3.0	8.4.0
2010-09	RAN#49	R5s100420	0278	-	LTE_TDD: Addition of GCF WI 91 EUTRA MAC test case 7.1.4.8	8.3.0	8.4.0
2010-09	RAN#49	R5s100422	0277	-	LTE_TDD: Addition of GCF WI 91 EUTRA MAC test case 7.1.7.1.1	8.3.0	8.4.0
2010-09	RAN#49	R5s100424	0275	-	LTE_TDD: Addition of GCF WI 91 EUTRA RLC UM test case 7.2.2.8	8.3.0	8.4.0
2010-09	RAN#49	R5s100426	0274	-	LTE_TDD: Addition of GCF WI 91 EUTRA RLC AM test case 7.2.3.13	8.3.0	8.4.0
2010-09	RAN#49	R5s100430	0289	-	LTE_TDD: Addition of GCF WI 91 EUTRA RLC AM test case 7.2.3.21	8.3.0	8.4.0
2010-09	RAN#49	R5s100432	0273	-	LTE_TDD: Addition of GCF WI 91 EUTRA PDCP test case 7.3.1.2	8.3.0	8.4.0
2010-09	RAN#49	R5s100434	0272	-	LTE_TDD: Addition of GCF WI 91 EUTRA PDCP test case 7.3.6.1	8.3.0	8.4.0
2010-09	RAN#49	R5s100436	0271	-	LTE_TDD: Addition of GCF WI 91 EUTRA RRC test case 8.2.1.3	8.3.0	8.4.0
2010-09	RAN#49	R5s100438	0270	-	LTE_TDD: Addition of GCF WI 91 EUTRA RRC test case 8.3.1.1	8.3.0	8.4.0
2010-09	RAN#49	R5s100440	0269	-	LTE_TDD: Addition of GCF WI 91 EUTRA RRC test case 8.3.1.2	8.3.0	8.4.0
2010-09	RAN#49	R5s100442	0268	-	LTE_TDD: Addition of GCF WI 91 EUTRA RRC test case 8.5.1.5	8.3.0	8.4.0
2010-09	RAN#49	R5s100444	0267	-	LTE_TDD: Addition of GCF WI 91 EUTRA DRB test case 12.2.2	8.3.0	8.4.0
2010-09	RAN#49	R5s100446	0276	-	LTE_TDD: Addition of GCF WI 91 EUTRA MAC test case 7.1.7.2.1	8.3.0	8.4.0
2010-09	RAN#49	R5s100457	0255	-	Correction of GCF WI-081 E-UTRA MAC test case 7.1.2.4	8.3.0	8.4.0
2010-09	RAN#49	R5s100458	0254	-	Correction of GCF WI-081 E-UTRA MAC test case 7.1.2.7	8.3.0	8.4.0
2010-09	RAN#49	R5s100459	0250	-	Corrections to GCF WI-081EUTRA RRC Testcase 8.5.1.1	8.3.0	8.4.0
2010-09	RAN#49	R5s100461	0249	-	Corrections to GCF WI-082 EUTRA ESM Testcase 10.6.1	8.3.0	8.4.0
2010-09	RAN#49	R5s100462	0252	-	Correction of GCF WI-081 E-UTRA MAC test case 7.1.3.1	8.3.0	8.4.0
2010-09	RAN#49	R5s100463	0251	-	Correction of GCF WI-081 E-UTRA MAC test case 7.1.3.4	8.3.0	8.4.0
2010-09	RAN#49	R5s100464	0288	-	Addition of GCF WI 82 ESM test case 10.4.1	8.3.0	8.4.0
2010-09	RAN#49	R5s100466	0247	-	Regression CR for LTE wk26 ATS	8.3.0	8.4.0
2010-09	RAN#49	R5s100468	0248	_	Corrections to GCF WI-081EUTRA RLC Testcase 7.2.3.4	8.3.0	8.4.0
2010-09	RAN#49	R5s100469	0265	-	Corrections to GCF WI-081EUTRA DRB Testcase 12.2.1 and 12.2.2	8.3.0	8.4.0
2010-09	RAN#49	R5s100472	0287	-	LTE_TDD: Addition of GCF WI 91 EUTRA RLC test case 7.2.2.11	8.3.0	8.4.0
2010-09	RAN#49	R5s100475	0266	-	Addition of GCF WI 81 EUTRA Idle Mode test case 6.1.2.6	8.3.0	8.4.0

Date	TSG #	TSG Doc.	CR	Rev	Subject/Comment	Old	New
2010-09	RAN#49	R5s100477	0298	-	Addition of GCF WI-081 E-UTRA RRC test case 8.2.4.6	8.3.0	8.4.0
2010-09	RAN#49	R5s100479	0246	-	Corrections to GCF WI-082 EUTRA ESM Testcase 10.6.1	8.3.0	8.4.0
2010-09	RAN#49	R5s100485	0245	-	Regression CR for LTE/SAE 10wk26 ATS [Revision of R5s100485]	8.3.0	8.4.0
2010-09	RAN#49	R5s100487	0284	-	Addition of GCF WI 82 EMM test case 9.2.3.1.1	8.3.0	8.4.0
2010-09	RAN#49	R5s100489	0283	-	LTE_TDD: Addition of GCF WI 91 EUTRA PDCP test case 7.3.1.3	8.3.0	8.4.0
2010-09	RAN#49	R5s100491	0282	-	Addition of GCF WI-081 E-UTRA RRC test case 8.3.1.8	8.3.0	8.4.0
2010-09	RAN#49	R5s100495	0290	-	Addition of GCF WI-081 E-UTRA RRC test case 8.3.1.3	8.3.0	8.4.0
2010-09	RAN#49	R5s100496	0292	-	Addition of GCF WI 81 EUTRA RRC test case 8.2.4.1	8.3.0	8.4.0
2010-09	RAN#49	R5s100498	0291	-	Addition of GCF WI 81 EUTRA RRC test case 8.2.4.7	8.3.0	8.4.0
2010-09	RAN#49	R5s100500	0297	-	Addition of GCF WI 81 EUTRA IDLE MODE test case 6.1.2.8	8.3.0	8.4.0
2010-09	RAN#49	R5s100503	0295	-	Addition of GCF WI-081 E-UTRA Idle Mode test case 6.1.2.11	8.3.0	8.4.0
2010-09	RAN#49	R5s100505	0294	-	Addition of GCF WI-081 E-UTRA Idle Mode test case 6.1.2.15	8.3.0	8.4.0
2010-09	RAN#49	R5s100507	0296	-	Addition of GCF WI 81 EUTRA IDLE MODE test case 6.1.2.9	8.3.0	8.4.0
2010-12	RAN#50	R5-106578	0301	-	Clarification on cell power change time	8.4.0	8.5.0
2010-12	RAN#50	R5-106675	0302	-	LTE test model updates	8.4.0	8.5.0
2010-12	RAN#50	RP-101151	0303	-	CR to 36.523-3: Add new verified and e-mail agreed TTCN test	8.4.0	8.5.0
2010-12	RAN#50	R5s100399	0307	-	cases in the TC lists in 36.523-3 (prose), Annex A  Corrections to EUTRA RLC test case 7.2.3.2, 7.2.3.5, 7.2.3.18,	8.4.0	8.5.0
2010-12	RAN#50	R5s100448	0381	-	7.2.3.10 LTE_TDD: Addition of GCF WI 91 EUTRA Idle Mode test case	8.4.0	8.5.0
2010-12	RAN#50	R5s100450	0380	-	6.1.2.4 LTE_TDD: Addition of GCF WI 91 EUTRA MAC test case 7.1.2.1	8.4.0	8.5.0
2010-12	RAN#50	R5s100454	0379	-	LTE_TDD: Addition of GCF WI 92 EUTRA Multi-layer test case	8.4.0	8.5.0
2010-12	RAN#50	R5s100470	0305	-	Addition of GCF WI 82 ESM test case 10.8.1	8.4.0	8.5.0
2010-12	RAN#50	R5s100473	0309	-	Addition of GCF WI 81 EUTRA MAC test case 7.1.4.3	8.4.0	8.5.0
2010-12	RAN#50	R5s100493	0306	-	Addition of GCF WI-081 E-UTRA RRC test case 8.3.1.9	8.4.0	8.5.0
2010-12	RAN#50	R5s100513	0304	-	LTE_TDD: Correction to f_EUTRA_SS_ConfigureActiveCell to	8.4.0	8.5.0
2010-12	RAN#50	R5s100515	0320	-	configure Tcell and sfn offset Correction to GCF WI-081 E-UTRA RRC test case 8.2.4.5	8.4.0	8.5.0
2010-12	RAN#50	R5s100516	0319	-	Addition of GCF WI 81 EUTRA RRC test case 8.3.1.10	8.4.0	8.5.0
2010-12	RAN#50	R5s100520	0318	-	Regression CR for LTE wk33 ATS	8.4.0	8.5.0
2010-12	RAN#50	R5s100522	0308	-	Addition of GCF WI 81 EUTRA MAC test case 7.1.4.11	8.4.0	8.5.0
2010-12	RAN#50	R5s100524	0316	-	Correction to GCF WI-081 E-UTRA RRC test cases 8.2.4.x	8.4.0	8.5.0
2010-12	RAN#50	R5s100525	0317	-	Addition of GCF WI 81 EUTRA MAC test case 7.1.2.8	8.4.0	8.5.0
2010-12	RAN#50	R5s100527	0315	-	Addition of GCF WI 81 EUTRA Idle Mode test case 6.1.2.7	8.4.0	8.5.0
2010-12	RAN#50	R5s100529	0314	-	Addition of GCF WI 81 EUTRA MAC test case 7.1.4.12	8.4.0	8.5.0
2010-12	RAN#50	R5s100531	0310	-	Correction of GCF WI-081 E-UTRA RLC test case 7.2.3.9	8.4.0	8.5.0
2010-12	RAN#50	R5s100532	0325	-	Corrections to GCF WI-081EUTRA MAC Testcase 7.1.1.1	8.4.0	8.5.0
2010-12	RAN#50	R5s100533	0313	-	Corrections to GCF WI-081 EUTRA MAC Testcase 7.1.4.10	8.4.0	8.5.0
2010-12	RAN#50	R5s100535	0312	-	Corrections to Usage of Float Values in LTE TTCN ATS	8.4.0	8.5.0
2010-12	RAN#50	R5s100536	0311	-	Correction to GCF WI-082 E_UTRA EMM test case 9.2.3.1.5	8.4.0	8.5.0

Date	TSG #	TSG Doc.	CR	Rev	Subject/Comment	Old	New
2010-12	RAN#50	R5s100538	0321	-	Regression CR for LTE wk37 ATS	8.4.0	8.5.0
2010-12	RAN#50	R5s100539	0324	-	Correction to GCF WI-081 E-UTRA RRC test cases 8.1.2.7	8.4.0	8.5.0
2010-12	RAN#50	R5s100541	0323	-	Addition of GCF WI 81 EUTRA RRC test case 8.1.3.5	8.4.0	8.5.0
2010-12	RAN#50	R5s100545	0322	-	Addition of GCF WI 82 EMM test case 9.2.1.1.1a	8.4.0	8.5.0
2010-12	RAN#50	R5s100548	0328	-	Correction of GCF WI-081 EUTRA RRC test case 8.2.4.6	8.4.0	8.5.0
2010-12	RAN#50	R5s100549	0327	-	Correction of GCF WI-082 EPC test case 10.7.2	8.4.0	8.5.0
2010-12	RAN#50	R5s100550	0326	-	Correction of GCF WI-082 EPC test case 10.3.1	8.4.0	8.5.0
2010-12	RAN#50	R5s100555	0338	-	Correction to GCF WI-082 EMM test case 9.2.3.1.8	8.4.0	8.5.0
2010-12	RAN#50	R5s100556	0329	-	Regression TTCN CR for IWD D10_wk37 ATS	8.4.0	8.5.0
2010-12	RAN#50	R5s100557	0337	-	Correction to AT commands used in LTE ATS	8.4.0	8.5.0
2010-12	RAN#50	R5s100558	0336	-	Correction of GCF WI-081 EUTRA MAC test case 7.1.4.16	8.4.0	8.5.0
2010-12	RAN#50	R5s100559	0335	-	Correction to L2 test cases to allow HARQ retransmissions	8.4.0	8.5.0
2010-12	RAN#50	R5s100560	0334	-	Correction to GCF WI-081 EUTRA PDCP test cases 7.3.5.x	8.4.0	8.5.0
2010-12	RAN#50	R5s100561	0333	-	Correction to GCF WI-081 EUTRA RRC test case 8.2.4.5	8.4.0	8.5.0
2010-12	RAN#50	R5s100562	0332	-	Correction to GCF WI-081 EUTRA PDCP test case 7.3.5.4	8.4.0	8.5.0
2010-12	RAN#50	R5s100563	0330	-	Correction to GCF WI-081 EUTRA MAC test case 7.1.3.7	8.4.0	8.5.0
2010-12	RAN#50	R5s100564	0331	-	Correction to GCF WI-081 EUTRA RRC test case 8.5.1.1	8.4.0	8.5.0
2010-12	RAN#50	R5s100566	0341	-	Correction to GCF WI-081 EUTRA RLC test case 7.2.3.14	8.4.0	8.5.0
2010-12	RAN#50	R5s100571	0386	-	Correction of GCF WI-081 E-UTRA MAC test case 7.1.4.5	8.4.0	8.5.0
2010-12	RAN#50	R5s100572	0340	-	Correction of GCF WI-081 E-UTRA MAC test case 7.1.2.3	8.4.0	8.5.0
2010-12	RAN#50	R5s100573	0347	-	Correction to GCF WI-081 EUTRA RRC Testcase 8.2.4.3	8.4.0	8.5.0
2010-12	RAN#50	R5s100576	0339	-	Correction to GCF WI-081 EUTRA RRC Testcase 8.2.4.1	8.4.0	8.5.0
2010-12	RAN#50	R5s100579	0343	-	Correction to GCF WI-081 EUTRA PDCP test case 7.3.5.5	8.4.0	8.5.0
2010-12	RAN#50	R5s100580	0342	-	Correction to GCF WI-081 EUTRA RRC Testcase 8.3.1.10	8.4.0	8.5.0
2010-12	RAN#50	R5s100582	0352	-	Addition of GCF WI 82 EMM test case 9.2.1.1.15	8.4.0	8.5.0
2010-12	RAN#50	R5s100584	0351	-	Addition of GCF WI 82 EMM test case 9.2.1.1.17	8.4.0	8.5.0
2010-12	RAN#50	R5s100586	0385	-	Addition of GCF WI 82 EMM SMS test case 11.1.1	8.4.0	8.5.0
2010-12	RAN#50	R5s100588	0384	-	Addition of GCF WI 82 EMM SMS test case 11.1.2	8.4.0	8.5.0
2010-12	RAN#50	R5s100590	0350	-	Addition of GCF WI 81 EUTRA test case 6.1.2.5	8.4.0	8.5.0
2010-12	RAN#50	R5s100592	0349	-	Correction to GCF WI-081 EUTRA MAC Testcase 7.1.3.6	8.4.0	8.5.0
2010-12	RAN#50	R5s100593	0348	-	Correction to GCF WI-081 EUTRA MAC Testcase 7.1.4.13	8.4.0	8.5.0
2010-12	RAN#50	R5s100595	0346	-	Correction to GCF WI-081 EUTRA RLC Testcase 7.2.2.11	8.4.0	8.5.0
2010-12	RAN#50	R5s100597	0345	-	Addition of GCF WI 81 EUTRA RRC test case 9.2.1.1.13	8.4.0	8.5.0
2010-12	RAN#50	R5s100604	0383	-	Addition of GCF WI 82 EMM SMS test case 11.1.3	8.4.0	8.5.0
2010-12	RAN#50	R5s100606	0382	-	Addition of GCF WI 82 EMM SMS test case 11.1.4	8.4.0	8.5.0
2010-12	RAN#50	R5s100608	0344	-	Correction of GCF WI-081 E-UTRA TAU	8.4.0	8.5.0
2010-12	RAN#50	R5s100610	0367	-	Addition of GCF WI 82 EMM test case 9.2.1.1.7	8.4.0	8.5.0

Date	TSG#	TSG Doc.	CR	Rev	Subject/Comment	Old	New
2010-12	RAN#50	R5s100614	0364	-	LTE_TDD: Addition of GCF WI 91 EUTRA Idle Mode test case 6.1.2.3	8.4.0	8.5.0
2010-12	RAN#50	R5s100616	0363	-	LTE_TDD: Addition of GCF WI 91 EUTRA MAC test case 7.1.2.8	8.4.0	8.5.0
2010-12	RAN#50	R5s100618	0362	-	LTE_TDD: Addition of GCF WI 91 EUTRA MAC test case 7.1.4.5	8.4.0	8.5.0
2010-12	RAN#50	R5s100620	0361	-	LTE_TDD: Addition of GCF WI 91 EUTRA MAC test case 7.1.4.6	8.4.0	8.5.0
2010-12	RAN#50	R5s100622	0360	-	LTE_TDD: Addition of GCF WI 91 EUTRA MAC test case 7.1.4.7	8.4.0	8.5.0
2010-12	RAN#50	R5s100624	0366	-	Addition of GCF WI 82 EMM test case 9.2.3.1.4	8.4.0	8.5.0
2010-12	RAN#50	R5s100626	0359	-	LTE_TDD: Addition of GCF WI 91 EUTRA MAC test case 7.1.4.10	8.4.0	8.5.0
2010-12	RAN#50	R5s100628	0358	-	LTE_TDD: Addition of GCF WI 91 EUTRA MAC test case 7.1.4.16	8.4.0	8.5.0
2010-12	RAN#50	R5s100632	0357	-	LTE_TDD: Addition of GCF WI 91 EUTRA RLC test case 7.2.3.10	8.4.0	8.5.0
2010-12	RAN#50	R5s100634	0356	-	LTE_TDD: Addition of GCF WI 91 EUTRA RLC test case 7.2.3.16	8.4.0	8.5.0
2010-12	RAN#50	R5s100636	0355	-	LTE_TDD: Addition of GCF WI 91 EUTRA RRC test case 8.2.4.3	8.4.0	8.5.0
2010-12	RAN#50	R5s100638	0354	-	LTE_TDD: Addition of GCF WI 91 EUTRA RRC test case 8.5.1.1	8.4.0	8.5.0
2010-12	RAN#50	R5s100640	0365	-	Addition of GCF WI 82 EMM test case 9.2.1.2.4	8.4.0	8.5.0
2010-12	RAN#50	R5s100642	0353	-	LTE_TDD: Addition of GCF WI 91 EUTRA MAC test case 7.1.7.1.3	8.4.0	8.5.0
2010-12	RAN#50	R5s100644	0378	-	LTE_TDD: Addition of GCF WI 91 EUTRA Idle Mode test case 6.1.2.6	8.4.0	8.5.0
2010-12	RAN#50	R5s100646	0377	-	LTE_TDD: Addition of GCF WI 91 EUTRA RRC test case 8.1.2.5	8.4.0	8.5.0
2010-12	RAN#50	R5s100648	0376	-	LTE_TDD: Addition of GCF WI 91 EUTRA RRC test case 8.2.4.2	8.4.0	8.5.0
2010-12	RAN#50	R5s100650	0375	-	LTE_TDD: Addition of GCF WI 91 EUTRA RRC test case 8.2.4.5	8.4.0	8.5.0
2010-12	RAN#50	R5s100652	0374	-	LTE_TDD: Addition of GCF WI 91 EUTRA RRC test case 8.3.1.5	8.4.0	8.5.0
2010-12	RAN#50	R5s100654	0373	-	LTE_TDD: Addition of GCF WI 91 EUTRA RRC test case 8.3.1.8	8.4.0	8.5.0
2010-12	RAN#50	R5s100656	0372	-	LTE_TDD: Addition of GCF WI 91 EUTRA RRC test case 8.5.1.3	8.4.0	8.5.0
2010-12	RAN#50	R5s100658	0368	-	LTE_TDD: Addition of GCF WI 91 EUTRA MAC test case 7.1.4.11	8.4.0	8.5.0
2010-12	RAN#50	R5s100660	0371	-	Addition of GCF WI 82 EMM test case 9.2.2.2.2	8.4.0	8.5.0
2010-12	RAN#50	R5s100662	0370	-	Addition of GCF WI 82 EMM test case 9.2.1.2.1	8.4.0	8.5.0
2010-12	RAN#50	R5s100664	0369	-	Addition of GCF WI 82 EMM test case 9.2.3.2.1	8.4.0	8.5.0
2010-12	RAN#50	R5s100669	0390	-	LTE_TDD: Addition of GCF WI 91 EUTRA PDCP test case 7.3.5.4	8.4.0	8.5.0
2010-12	RAN#50	R5s100671	0389	-	LTE_TDD: Addition of GCF WI 91 EUTRA RRC test case 8.2.4.1	8.4.0	8.5.0
2010-12	RAN#50	R5s100673	0388	-	LTE_TDD: Addition of GCF WI 91 EUTRA RRC test case 8.3.1.9	8.4.0	8.5.0
2010-12	RAN#50	R5s100675	0398	-	Addition of GCF WI 81 EUTRA IDLE MODE test case 6.1.1.1	8.4.0	8.5.0
2010-12	RAN#50	R5s100678	0401	-	Addition of GCF WI 81 RRC test case 8.3.1.7	8.4.0	8.5.0
2010-12	RAN#50	R5s100680	0400	-	Addition of GCF WI 81 EUTRA RRC test case 8.1.2.3	8.4.0	8.5.0
2010-12	RAN#50	R5s100682	0399	-	Addition of GCF WI 81 EUTRA RRC test case 8.1.1.2	8.4.0	8.5.0
2010-12	RAN#50	R5s100688	0397	-	Addition of GCF WI 82 EMM test case 9.2.1.1.21	8.4.0	8.5.0
2010-12	RAN#50	R5s100690	0396	-	Addition of GCF WI 84 EMM test case 9.2.1.1.22	8.4.0	8.5.0
2010-12	RAN#50	R5s100692	0402	-	Regression CR for LTE wk42 ATS	8.4.0	8.5.0
2010-12	RAN#50	R5s100693	0393	-	Addition of GCF WI 82 ESM test case 10.8.2	8.4.0	8.5.0
2010-12	RAN#50	R5s100695	0392	-	Addition of GCF WI 82 ESM test case 10.8.3	8.4.0	8.5.0

Date	TSG#	TSG Doc.	CR	Rev	Subject/Comment	Old	New
2010-12	RAN#50	R5s100697	0391	-	Addition of GCF WI 82 EMM test case 9.3.1.17	8.4.0	8.5.0
2010-12	RAN#50	R5s100699	0395	-	Addition of GCF WI 82 EUTRA DRB test case 12.2.3	8.4.0	8.5.0
2010-12	RAN#50	R5s100701	0394	-	Addition of GCF WI 82 EMM test case 9.2.1.1.19	8.4.0	8.5.0
2010-12	RAN#50	R5s100703	0387	-	Addition of GCF WI 81 EUTRA RRC test case 8.1.1.6	8.4.0	8.5.0
2010-12	RAN#50	R5s100705	0408	-	Addition of GCF Priority 3 E-UTRA RRC test case 8.2.1.7	8.4.0	8.5.0
2010-12	RAN#50	R5s100707	0407	-	Addition of GCF Priority 3 E-UTRA RRC test case 8.5.1.2	8.4.0	8.5.0
2010-12	RAN#50	R5s100709	0406	-	Correction of GCF WI-081 Test Case 7.1.4.5	8.4.0	8.5.0
2010-12	RAN#50	R5s100712	0405	-	Addition of GCF WI 82 ESM test case 10.7.3	8.4.0	8.5.0
2010-12	RAN#50	R5s100714	0404	-	Addition of GCF WI 81 EUTRA RRC test case 8.2.4.4	8.4.0	8.5.0
2010-12	RAN#50	R5s100720	0403	-	Addition of GCF WI 82 Multilayer test case 13.3.1.1	8.4.0	8.5.0
2010-12	RAN#50	R5s100722	0409	-	Addition of GCF WI 82 EMM test case 9.2.1.1.23	8.4.0	8.5.0
2010-12	RAN#50	R5s100724	0414	-	Correction to IP address allocation and ESM cause for condition IPv4viaNAS_TestMode	8.4.0	8.5.0
2010-12	RAN#50	R5s100725	0413	-	Correction of the q-RxLevMin value in the sib5 interFreqCarrierFreqList	8.4.0	8.5.0
2010-12	RAN#50	R5s100726	0411	-	LTE_TDD: Resubmission of GCF WI 91 EUTRA RLC test case 7.2.2.10	8.4.0	8.5.0
2010-12	RAN#50	R5s100728	0412	-	Addition of GCF WI 82 EMM test case 9.3.1.16	8.4.0	8.5.0
2010-12	RAN#50	R5s100730	0410	-	Addition of GCF WI 82 EMM test case 9.2.2.1.2	8.4.0	8.5.0
2010-12	RAN#50	R5s100732	0422	-	LTE_TDD: Addition of GCF WI 91 EUTRA Idle mode test case 6.1.2.11	8.4.0	8.5.0
2010-12	RAN#50	R5s100734	0421	-	LTE_TDD: Addition of GCF WI 91 EUTRA Idle mode test case 6.1.2.8	8.4.0	8.5.0
2010-12	RAN#50	R5s100738	0419	-	LTE_TDD: Addition of GCF WI 91 EUTRA RRC test case 8.3.1.3	8.4.0	8.5.0
2010-12	RAN#50	R5s100740	0418	-	LTE_TDD: Addition of GCF WI 93 EUTRA RRC test case 8.3.1.7	8.4.0	8.5.0
2010-12	RAN#50	R5s100742	0417	-	LTE_TDD: Addition of GCF WI 91 EUTRA PDCP test case 7.3.5.5	8.4.0	8.5.0
2010-12	RAN#50	R5s100744	0416	-	Addition of GCF WI 82 Multilayer test case 13.3.1.2	8.4.0	8.5.0
2010-12	RAN#50	R5s100746	0415	-	Addition of GCF WI 82 ESM test case 10.7.4	8.4.0	8.5.0
2010-12	RAN#50	R5s100748	0423	-	Addition of GCF P3 E-UTRA ESM test case 10.5.3	8.4.0	8.5.0
2010-12	RAN#50	R5s100750	0424	-	Addition of GCF P3 E-UTRA EMM test case 9.2.3.1.13	8.4.0	8.5.0
2010-12	RAN#50	R5s100754	0425	-	Correction of GCF WI-081 EPC test case 9.1.2.5	8.4.0	8.5.0
2010-12	RAN#50	R5s100755	0426	-	Correction of GCF WI-081 EMM test case 9.2.3.1.5 and 9.2.3.1.8	8.4.0	8.5.0
2010-12	RAN#50	R5s100758	0434	-	Addition of GCF WI-82 P3 E-UTRA EMM test case 9.2.3.1.14	8.4.0	8.5.0
2010-12	RAN#50	R5s100760	0432	-	Correction of GCF WI-081 EPC test case 12.2.1 and 12.2.2	8.4.0	8.5.0
2010-12	RAN#50	R5s100761	0433	-	Correction of GCF WI-081 ESM test case 10.6.1, 10.4.1, 10.5.1, 10.5.3	8.4.0	8.5.0
2010-12	RAN#50	R5s100766	0431	-	Correction to GCF WI 81 EUTRA IDLE MODE test case 6.1.2.9	8.4.0	8.5.0
2010-12	RAN#50	R5s100767	0430	-	Correction to GCF WI 81 EUTRA MAC test case 7.1.4.1	8.4.0	8.5.0
2010-12	RAN#50	R5s100768	0429	-	Correction to GCF WI 82 EPC SMS test cases 11.1.3 and 11.1.4	8.4.0	8.5.0
2010-12	RAN#50	R5s100769	0428	-	Correction to GCF WI 81 EUTRA MAC test case 7.1.2.8	8.4.0	8.5.0
2010-12	RAN#50	R5s100784	0427	-	Addition of GCF WI 82 EMM test case 9.2.1.1.16	8.4.0	8.5.0
2010-12	RAN#50	R5s100787	0420	-	LTE_TDD: Addition of GCF WI 91 EUTRA RRC test case 8.1.1.6	8.4.0	8.5.0
2011-03	RAN#51	RP-110170	0436	-	CR to 36.523-3: Add new verified and e-mail agreed TTCN test cases in the TC lists in 36.523-3 (prose), Annex A	8.5.0	8.6.0

Date	TSG #	TSG Doc.	CR	Rev	Subject/Comment	Old	New
2011-03	RAN#51	R5-110803	0435	-	Routine maintenance of LTE test model and postambles	8.5.0	8.6.0
2011-03	RAN#51	R5s100751	0470	-	Addition of GCF WI-081 EUTRA RRC InterRAT test case 8.3.2.3	8.5.0	8.6.0
2011-03	RAN#51	R5s100772	0456	-	Correction to GCF WI 81 EUTRA MAC test case 7.1.4.12	8.5.0	8.6.0
2011-03	RAN#51	R5s100773	0455	-	Correction to GCF WI 82 EPC SMS test cases 11.1.1, 11.1.2, 11.1.3, 11.1.4	8.5.0	8.6.0
2011-03	RAN#51	R5s100774	0513	-	LTE_TDD: Addition of GCF WI 91 EUTRA Idle mode test case 6.1.2.15	8.5.0	8.6.0
2011-03	RAN#51	R5s100776	0512	-	LTE_TDD: Addition of GCF WI 91 EUTRA MAC test case 7.1.4.3	8.5.0	8.6.0
2011-03	RAN#51	R5s100778	0511	-	LTE_TDD: Addition of GCF WI 91 EUTRA PDCP test case 7.3.5.3	8.5.0	8.6.0
2011-03	RAN#51	R5s100780	0485	-	Addition of GCF WI 82 EMM test case 9.2.2.2.14	8.5.0	8.6.0
2011-03	RAN#51	R5s100782	0510	-	LTE_TDD: Addition of GCF WI 91 EUTRA RRC test case 8.2.1.7	8.5.0	8.6.0
2011-03	RAN#51	R5s100789	0509	-	Addition of GCF P3 E-UTRA EMM test case 9.1.2.6	8.5.0	8.6.0
2011-03	RAN#51	R5s100792	0508	-	Correction to EMM test cases 9.2.1.1.14, 9.2.3.1.2 and 10.4.1	8.5.0	8.6.0
2011-03	RAN#51	R5s100793	0507	-	Addition of GCF P3 E-UTRA EMM test case 9.2.2.1.7	8.5.0	8.6.0
2011-03	RAN#51	R5s100795	0506	-	Addition of GCF P3 E-UTRA EMM test case 9.2.3.1.9a	8.5.0	8.6.0
2011-03	RAN#51	R5s100799	0505	-	Correction of GCF WI 82 ESM test case 10.4.1	8.5.0	8.6.0
2011-03	RAN#51	R5s100800	0517	-	Correction to GCF WI-082 ESM test case 10.4.1	8.5.0	8.6.0
2011-03	RAN#51	R5s100801	0469	-	Correction to GCF WI-081 PDCP / RRC intra-LTE intercell HO test	8.5.0	8.6.0
2011-03	RAN#51	R5s100802	0516	-	Cases Correction to GCF WI-081 EUTRA PDCP test case 7.3.1.3	8.5.0	8.6.0
2011-03	RAN#51	R5s100803	0502	-	Regression CR for LTE WK42 ATS	8.5.0	8.6.0
2011-03	RAN#51	R5s100811	0515	-	Addition of GCF P3 E-UTRA EMM test case 9.2.1.1.25	8.5.0	8.6.0
2011-03	RAN#51	R5s100812	0468	-	Correction to GCF WI 82 EMM test case 9.2.1.2.1	8.5.0	8.6.0
2011-03	RAN#51	R5s100813	0467	-	Correction to GCF WI 82 EMM test case 9.2.2.2.2	8.5.0	8.6.0
2011-03	RAN#51	R5s100815	0514	-	Addition of GCF P3 E-UTRA EMM test case 9.2.1.1.26	8.5.0	8.6.0
2011-03	RAN#51	R5s100817	0466	-	Addition of GCF WI 82 EMM test case 9.2.3.1.28	8.5.0	8.6.0
2011-03	RAN#51	R5s100819	0465	-	Addition of GCF WI-082 EMM test case 9.2.3.1.27	8.5.0	8.6.0
2011-03	RAN#51	R5s100821	0464	-	LTE_TDD: Addition of GCF WI 91 EUTRA MAC test case 7.1.2.4	8.5.0	8.6.0
2011-03	RAN#51	R5s100825	0463	-	LTE_TDD: Addition of GCF WI 91 EUTRA Idle mode test case 6.1.2.7	8.5.0	8.6.0
2011-03	RAN#51	R5s100827	0458	-	Addition of GCF WI 81 EUTRA RRC test case 8.1.2.2	8.5.0	8.6.0
2011-03	RAN#51	R5s100829	0457	-	LTE_TDD: Addition of GCF WI 91 EUTRA Idle Mode test case 6.1.2.9	8.5.0	8.6.0
2011-03	RAN#51	R5s100831	0462	-	LTE_TDD: Addition of GCF WI 91 EUTRA RRC test case 8.1.3.4	8.5.0	8.6.0
2011-03	RAN#51	R5s100833	0461	-	LTE_TDD: Addition of GCF WI 91 EUTRA RRC test case 8.1.3.5	8.5.0	8.6.0
2011-03	RAN#51	R5s100835	0454	-	LTE_TDD: Addition of GCF WI 91 EUTRA Idle Mode test case	8.5.0	8.6.0
2011-03	RAN#51	R5s100837	0460	-	6.1.1.1 LTE_TDD: Addition of GCF WI 91 EUTRA RRC test case 8.2.4.6	8.5.0	8.6.0
2011-03	RAN#51	R5s100839	0459	-	LTE_TDD: Addition of GCF WI 91 EUTRA DRB test case 12.2.3	8.5.0	8.6.0
2011-03	RAN#51	R5s100848	0484	-	Addition of GCF WI 81 LTE-C2K test case 8.3.2.7	8.5.0	8.6.0
2011-03	RAN#51	R5s100850	0478	-	Addition of GCF WI 81 RRC test case 8.3.3.1	8.5.0	8.6.0
2011-03	RAN#51	R5s100852	0453	-	Addition of GCF WI 81 EUTRA MAC test case 7.1.3.9	8.5.0	8.6.0
2011-03	RAN#51	R5s100854	0452	-	Addition of GCF WI 82 Multilayer test case 13.4.1.2	8.5.0	8.6.0

Date	TSG #	TSG Doc.	CR	Rev	Subject/Comment	Old	New
2011-03	RAN#51	R5s100856	0437	-	Addition of GCF WI-82 EMM test case 9.2.3.1.23	8.5.0	8.6.0
2011-03	RAN#51	R5s100858	0451	-	Addition of GCF WI-82 EMM test case 9.2.3.1.19	8.5.0	8.6.0
2011-03	RAN#51	R5s100860	0450	-	Correction to GCF WI 82 EMM test cases 9.2.1.1.21 and 9.2.1.1.22	8.5.0	8.6.0
2011-03	RAN#51	R5s100863	0449	-	LTE_TDD: Addition of GCF WI 91 EUTRA MAC test case 7.1.4.12	8.5.0	8.6.0
2011-03	RAN#51	R5s100865	0448	-	LTE_TDD: Addition of GCF WI 91 EUTRA RRC test case 8.1.2.2	8.5.0	8.6.0
2011-03	RAN#51	R5s100867	0447	-	LTE_TDD: Addition of GCF WI 92 Multilayer test case 13.3.1.1	8.5.0	8.6.0
2011-03	RAN#51	R5s100869	0446	-	LTE_TDD: Addition of GCF WI 92 Multilayer test case 13.4.1.2	8.5.0	8.6.0
2011-03	RAN#51	R5s100871	0473	-	Addition of GCF WI 81 EUTRA RRC test case 8.1.3.6	8.5.0	8.6.0
2011-03	RAN#51	R5s100873	0474	-	Addition of GCF WI 81 EUTRA Idlemode test case 6.2.3.5	8.5.0	8.6.0
2011-03	RAN#51	R5s100876	0445	-	Correction to GCF WI 82 EMM test case 9.2.3.1.14	8.5.0	8.6.0
2011-03	RAN#51	R5s100877	0444	-	Addition of GCF WI 82 EMM test case 9.2.2.1.8	8.5.0	8.6.0
2011-03	RAN#51	R5s100879	0477	-	Addition of GCF WI 81 EUTRA test case 8.3.1.11	8.5.0	8.6.0
2011-03	RAN#51	R5s100881	0443	-	LTE_TDD: Addition of GCF WI 91 EUTRA MAC test case 7.1.3.9	8.5.0	8.6.0
2011-03	RAN#51	R5s100883	0476	-	Addition of GCF WI 82 EMM test case 9.2.2.1.9	8.5.0	8.6.0
2011-03	RAN#51	R5s110001	0442	-	Correction to GCF WI 81 EUTRA RRC test case 8.1.2.3	8.5.0	8.6.0
2011-03	RAN#51	R5s110002	0440	-	Correction to GCF WI 82 ESM test case 10.8.2	8.5.0	8.6.0
2011-03	RAN#51	R5s110003	0441	-	LTE_TDD: Addition of GCF WI 91 EUTRA RRC test case 8.1.2.3	8.5.0	8.6.0
2011-03	RAN#51	R5s110005	0439	-	Correction to GCF WI 81 EUTRA RRC test case 8.3.1.7	8.5.0	8.6.0
2011-03	RAN#51	R5s110006	0438	-	Correction to GCF WI 82 EMM test case 9.1.2.6	8.5.0	8.6.0
2011-03	RAN#51	R5s110007	0475	-	Correction to EMM test cases	8.5.0	8.6.0
2011-03	RAN#51	R5s110008	0472	-	Regression CR for iwd-EUTRA-B2009-12_D10wk49 ATS	8.5.0	8.6.0
2011-03	RAN#51	R5s110009	0471	-	LTE_TDD: Addition of GCF WI 91 EUTRA RRC test case 8.5.1.2	8.5.0	8.6.0
2011-03	RAN#51	R5s110011	0483	-	Correction to GCF WI-082 ESM test cases 10.4.1 and 10.5.1 ((IP address assignment for second PDN)	8.5.0	8.6.0
2011-03	RAN#51	R5s110012	0482	-	Correction to GCF WI-081 MAC test case 7.2.3.10	8.5.0	8.6.0
2011-03	RAN#51	R5s110013	0481	-	Correction to GCF WI-081 EUTRA MAC test cases 7.1.7.x	8.5.0	8.6.0
2011-03	RAN#51	R5s110014	0480	-	Addition of GCF WI-081 EUTRA Idle Mode test case 6.2.2.1	8.5.0	8.6.0
2011-03	RAN#51	R5s110016	0479	-	Correction of RV values used in Dci1C scheduling for SI (BCCH)	8.5.0	8.6.0
2011-03	RAN#51	R5s110019	0492	-	Regression CR for LTE WK49 ATS	8.5.0	8.6.0
2011-03	RAN#51	R5s110020	0493	-	Addition of GCF WI 81 EUTRA test case 8.3.1.4	8.5.0	8.6.0
2011-03	RAN#51	R5s110024	0490	-	Addition of GCF WI 82 EMM test case 9.2.3.1.16	8.5.0	8.6.0
2011-03	RAN#51	R5s110026	0491	-	Addition of GCF WI 82 EMM test case 9.2.1.1.24	8.5.0	8.6.0
2011-03	RAN#51	R5s110028	0489	-	Addition of GCF WI 82 EMM test case 9.2.3.1.25	8.5.0	8.6.0
2011-03	RAN#51	R5s110030	0488	-	Correction to GCF WI 81 EUTRA RLC test case 7.2.3.21	8.5.0	8.6.0
2011-03	RAN#51	R5s110031	0501	-	Addition of GCF WI 81 EUTRA Idle Mode test case 6.2.3.3	8.5.0	8.6.0
2011-03	RAN#51	R5s110033	0487	-	Correction to GCF WI 81 EUTRA PDCP test case 7.3.5.2	8.5.0	8.6.0
2011-03	RAN#51	R5s110034	0486	-	Correction to use of DCI combination 1 (5 MHz) with 9 PRBs	8.5.0	8.6.0
2011-03	RAN#51	R5s110035	0499	-	Correction of NAS type definition in TS 36.523-3	8.5.0	8.6.0

Date	TSG#	TSG Doc.	CR	Rev	Subject/Comment	Old	New
2011-03	RAN#51	R5s110036	0498	-	Correction to GCF WI 81 EUTRA MAC test case 7.1.4.6	8.5.0	8.6.0
2011-03	RAN#51	R5s110037	0497	-	Correction to GCF WI 81 EUTRA RRC test case 8.3.2.3	8.5.0	8.6.0
2011-03	RAN#51	R5s110038	0496	-	Addition of GCF WI 82 EMM test case 9.3.2.2	8.5.0	8.6.0
2011-03	RAN#51	R5s110040	0495	-	Addition of GCF WI 82 EMM test case 9.3.2.2a	8.5.0	8.6.0
2011-03	RAN#51	R5s110042	0494	-	Addition of GCF WI 81 EUTRA IDLE MODE test case 6.1.2.13	8.5.0	8.6.0
2011-03	RAN#51	R5s110046	0500	-	Correction of TTCN for EMM inter-RAT / inter-frequency test cases	8.5.0	8.6.0
2011-03	RAN#51	R5s110051	0504	-	Correction to GCF WI-082 E-UTRA test case 13.3.1.1	8.5.0	8.6.0
2011-03	RAN#51	R5s110052	0520	-	Correction to GCF WI-082 E-UTRA test case 9.2.3.1.8	8.5.0	8.6.0
2011-03	RAN#51	R5s110054	0519	-	Correction to GCF WI-082 E-UTRA ESM test cases 10.8.1 and	8.5.0	8.6.0
2011-03	RAN#51	R5s110055	0518	-	10.8.3 Correction to GCF WI-082 E-UTRA ESM test case 10.4.1	8.5.0	8.6.0
2011-03	RAN#51	R5s110057	0503	-	Correction to GCF WI-081 MAC test case 7.1.2.6	8.5.0	8.6.0
2011-03	RAN#51	R5s110060	0523	-	Correction to GCF WI-081 E-UTRA MAC Testcase 7.1.2.9	8.5.0	8.6.0
2011-03	RAN#51	R5s110061	0521	-	Correction to GCF WI 81 EUTRA Idle Mode test case 6.2.3.3	8.5.0	8.6.0
2011-03	RAN#51	R5s110062	0522	-	Correction to GCF WI 81 EUTRA Idle Mode test case 6.2.3.5	8.5.0	8.6.0
2011-03	RAN#51	R5s110064	0525	-	Correction to GCF WI 82 SMS test cases	8.5.0	8.6.0
2011-03	RAN#51	R5s110068	0529	-	Addition of GCF WI 82 EMM test case 9.2.3.1.26	8.5.0	8.6.0
2011-03	RAN#51	R5s110070	0528	-	Correction to GCF WI 82 EMM test case 9.2.1.1.24	8.5.0	8.6.0
2011-03	RAN#51	R5s110073	0527	-	Addition of GCF WI 81 RRC test case 8.2.4.9	8.5.0	8.6.0
2011-03	RAN#51	R5s110075	0526	-	Addition of GCF WI 82 EMM test case 9.2.2.1.3	8.5.0	8.6.0
2011-03	RAN#51	R5s110077	0524	-	Correction to GCF WI-081 MAC test case 7.1.4.4	8.5.0	8.6.0
2011-03	RAN#51	R5s110078	0533	-	Correction to GCF WI-082 NAS common module	8.5.0	8.6.0
2011-03	RAN#51	R5s110084	0531	-	Correction to GCF WI-082 E-UTRA EMM Testcase 9.2.2.1.9	8.5.0	8.6.0
2011-03	RAN#51	R5s110085	0530	-	Correction to GCF WI-081 E-UTRA MAC Testcase 7.1.4.13	8.5.0	8.6.0
2011-03	RAN#51	R5s110086	0532	-	Correction to GCF WI 82 ESM test case 10.4.1	8.5.0	8.6.0
2011-06	RAN#52	RP-110656	0536	-	CR to 36.523-3: Add new verified and e-mail agreed TTCN test cases in the TC lists in 36.523-3 (prose), Annex A	8.6.0	9.0.0
2011-06	RAN#52	R5-112665	0535	-	Routine maintenance of LTE test model and postambles	8.6.0	9.0.0
2011-06	RAN#52	R5s110081	0564	-	Addition of GCF WI-081 EUTRA RRC InterRAT test case 8.1.3.8	8.6.0	9.0.0
2011-06	RAN#52	R5s110087	0582	-	Addition of GCF WI 81 EUTRA idle mode test case 6.2.2.2	8.6.0	9.0.0
2011-06	RAN#52	R5s110089	0545	-	Addition of GCF WI 81 RRC test case 8.1.1.4	8.6.0	9.0.0
2011-06	RAN#52	R5s110091	0544	-	Correction to GCF WI-082 test case 11.1.3 and 11.1.4	8.6.0	9.0.0
2011-06	RAN#52	R5s110092	0543	-	Correction to GCF WI-081 EUTRA PDCP test cases 7.3.4.1 and 7.3.4.2	8.6.0	9.0.0
2011-06	RAN#52	R5s110094	0542	-	Resubmission of GCF WI 82 EMM test case 9.2.1.2.10	8.6.0	9.0.0
2011-06	RAN#52	R5s110096	0541	-	Correction to EUTRA MAC test case 7.1.4.3	8.6.0	9.0.0
2011-06	RAN#52	R5s110097	0540	-	Correction to EUTRA MAC test case 7.1.2.6	8.6.0	9.0.0
2011-06	RAN#52	R5s110098	0539	-	Correction to EUTRA RRC test case 8.2.4.7	8.6.0	9.0.0
2011-06	RAN#52	R5s110099	0538	-	Addition of GCF WI 82 EUTRA EMM test case 9.3.1.15	8.6.0	9.0.0
2011-06	RAN#52	R5s110101	0537	-	Correction to GCF WI 82 ESM test cases 10.7.2 & 10.8.1	8.6.0	9.0.0

Date	TSG#	TSG Doc.	CR	Rev	Subject/Comment	Old	New
2011-06	RAN#52	R5s110109	0563	-	Addition of GCF WI 82 EUTRA EMM test case 9.3.1.3	8.6.0	9.0.0
2011-06	RAN#52	R5s110112	0562	-	Correction to GCF WI-081 EUTRA <> UTRAN test cases 8.3.2.3, 8.1.3.6, 6.2.3.3, 6.2.3.5.	8.6.0	9.0.0
2011-06	RAN#52	R5s110114	0561	-	Correction to GCF WI-082 EMM test case 9.2.3.1.23	8.6.0	9.0.0
2011-06	RAN#52	R5s110115	0560	-	Correction to GCF WI-081 E-UTRA MAC test case 7.1.2.9	8.6.0	9.0.0
2011-06	RAN#52	R5s110116	0559	-	Correction to GCF WI-082 E-UTRA EMM test case 9.2.1.1.24	8.6.0	9.0.0
2011-06	RAN#52	R5s110117	0558	-	Correction to GCF WI-081 PDCP test cases 7.3.4.1 and 7.3.4.2	8.6.0	9.0.0
2011-06	RAN#52	R5s110118	0557	-	Correction to EMM test cases 9.2.1.1.1 and 9.2.1.1.20	8.6.0	9.0.0
2011-06	RAN#52	R5s110120	0555	-	Correction to GCF WI-081 EUTRA MAC test case 7.1.4.11	8.6.0	9.0.0
2011-06	RAN#52	R5s110121	0556	-	Correction to GCF WI-081 EUTRA PDCP test case 7.3.5.2	8.6.0	9.0.0
2011-06	RAN#52	R5s110122	0554	-	Correction to previously accepted R5s110034 (( DCI combi 1 / 5 MHz / with 9 PRBs)	8.6.0	9.0.0
2011-06	RAN#52	R5s110123	0586	-	Addition of GCF WI 81 EUTRA RRC test case 8.5.2.1	8.6.0	9.0.0
2011-06	RAN#52	R5s110125	0553	-	Correction EUTRA and EMM test cases	8.6.0	9.0.0
2011-06	RAN#52	R5s110127	0552	-	Addition of GCF WI 81 EUTRA idle mode test case 6.2.3.6	8.6.0	9.0.0
2011-06	RAN#52	R5s110129	0551	-	Addition of GCF WI 82 EMM test case 9.2.1.2.2	8.6.0	9.0.0
2011-06	RAN#52	R5s110131	0550	-	Addition of GCF WI 82 EMM test case 9.2.1.2.11	8.6.0	9.0.0
2011-06	RAN#52	R5s110133	0548	-	Addition of GCF WI 82 EMM test case 9.2.3.1.10	8.6.0	9.0.0
2011-06	RAN#52	R5s110135	0547	-	Addition of GCF WI 82 EMM test case 9.2.3.1.11	8.6.0	9.0.0
2011-06	RAN#52	R5s110137	0546	-	Addition of GCF WI 82 EMM test case 9.2.3.1.12	8.6.0	9.0.0
2011-06	RAN#52	R5s110139	0549	-	Correction to EMM test cases	8.6.0	9.0.0
2011-06	RAN#52	R5s110140	0579	-	Addition of GCF WI 82 EMM test case 9.2.3.1.15	8.6.0	9.0.0
2011-06	RAN#52	R5s110142	0581	-	Correction to GCF WI-082 EMM test case 9.1.3.1	8.6.0	9.0.0
2011-06	RAN#52	R5s110143	0578	-	Addition of GCF WI 82 EUTRA EMM test case 9.2.1.2.3	8.6.0	9.0.0
2011-06	RAN#52	R5s110145	0577	-	Addition of GCF WI 82 EUTRA EMM test case 9.2.3.2.3	8.6.0	9.0.0
2011-06	RAN#52	R5s110147	0580	-	Correction to GCF WI-081 EUTRA MAC test case 7.1.4.4	8.6.0	9.0.0
2011-06	RAN#52	R5s110149	0575	-	Correction to EUTRA SS security configuration steps	8.6.0	9.0.0
2011-06	RAN#52	R5s110150	0576	-	Correction to EMM test case 9.2.3.1.14	8.6.0	9.0.0
2011-06	RAN#52	R5s110151	0574	-	Addition of GCF WI 82 EMM test case 9.2.1.1.12	8.6.0	9.0.0
2011-06	RAN#52	R5s110153	0573	-	Correction to GCF WI-081 IDLE MODE test case 6.1.1.1	8.6.0	9.0.0
2011-06	RAN#52	R5s110154	0571	-	Correction to EUTRA_AspCommon_Templates.ttcn	8.6.0	9.0.0
2011-06	RAN#52	R5s110155	0572	-	Addition of GCF WI 82 EMM test case 9.2.3.3.6	8.6.0	9.0.0
2011-06	RAN#52	R5s110157	0570	-	Correction to EMM test case 9.2.1.1.26	8.6.0	9.0.0
2011-06	RAN#52	R5s110158	0569	-	Addition of GCF WI 82 EMM test case 9.2.1.2.13	8.6.0	9.0.0
2011-06	RAN#52	R5s110160	0568	-	LTE_TDD: Addition of GCF WI 91 EUTRA Idle mode test case 6.1.2.13	8.6.0	9.0.0
2011-06	RAN#52	R5s110162	0567	-	LTE_TDD: Addition of GCF WI 91 EUTRA RRC test case 8.3.1.10	8.6.0	9.0.0
2011-06	RAN#52	R5s110164	0566	-	LTE_TDD: Addition of GCF WI 92 EUTRA Multi-Layer test case 13.3.1.2	8.6.0	9.0.0
2011-06	RAN#52	R5s110166	0565	-	Addition of GCF WI 81 EUTRA Idle mode test case 6.3.6	8.6.0	9.0.0
2011-06	RAN#52	R5s110168	0620	-	Regression CR for LTE wk11 ATS	8.6.0	9.0.0

Date	TSG#	TSG Doc.	CR	Rev	Subject/Comment	Old	New
2011-06	RAN#52	R5s110170	0585	-	Correction to EMM test case 9.2.3.1.4	8.6.0	9.0.0
2011-06	RAN#52	R5s110171	0618	-	Regression CR for LTE wk11 ATS	8.6.0	9.0.0
2011-06	RAN#52	R5s110172	0584	-	Correction to EMM test case 9.2.3.1.5	8.6.0	9.0.0
2011-06	RAN#52	R5s110173	0619	-	Correction to EUTRA MAC test cases 7.1.6.1 and 7.1.6.2	8.6.0	9.0.0
2011-06	RAN#52	R5s110174	0583	-	Correction to the use of Grant Allocation Type 2 in LTE wk11 ATS	8.6.0	9.0.0
2011-06	RAN#52	R5s110176	0615	-	Baseline upgrade of E-UTRA ATS to March-11 in Rel-9	8.6.0	9.0.0
2011-06	RAN#52	R5s110177	0608	-	Addition of GCF WI 82 EMM test case 9.3.1.4	8.6.0	9.0.0
2011-06	RAN#52	R5s110179	0607	-	Addition of GCF WI 82 EMM test case 9.3.1.5	8.6.0	9.0.0
2011-06	RAN#52	R5s110181	0606	-	LTE_TDD: Addition of GCF WI 91 EUTRA PDCP test case 7.3.5.2	8.6.0	9.0.0
2011-06	RAN#52	R5s110183	0605	-	LTE_TDD: Addition of GCF WI 91 EUTRA RRC test case 8.1.2.7	8.6.0	9.0.0
2011-06	RAN#52	R5s110185	0604	-	LTE_TDD: Addition of GCF WI 91 EUTRA RRC test case 8.2.4.7	8.6.0	9.0.0
2011-06	RAN#52	R5s110187	0603	-	Addition of GCF WI 82 EMM test case 9.2.1.2.5	8.6.0	9.0.0
2011-06	RAN#52	R5s110189	0602	-	Addition of GCF WI 82 EMM test case 9.2.1.2.7	8.6.0	9.0.0
2011-06	RAN#52	R5s110192	0601	-	Addition of GCF WI 82 EMM test case 9.2.1.2.6	8.6.0	9.0.0
2011-06	RAN#52	R5s110194	0598	-	Addition of GCF WI 82 EMM test case 9.2.1.2.8	8.6.0	9.0.0
2011-06	RAN#52	R5s110196	0600	-	Correction to EUTRA RRC test case 8.2.4.7	8.6.0	9.0.0
2011-06	RAN#52	R5s110197	0599	-	LTE_TDD: Addition of GCF WI 91 EUTRA RRC test case 8.1.1.2	8.6.0	9.0.0
2011-06	RAN#52	R5s110199	0626	-	Addition of GCF WI 82 EMM test case 9.2.1.2.15	8.6.0	9.0.0
2011-06	RAN#52	R5s110201	0596	-	Correction to EUTRA test cases 7.1.3.9, 7.2.3.6, 7.2.3.18	8.6.0	9.0.0
2011-06	RAN#52	R5s110202	0597	-	Addition of GCF WI 82 EMM test case 9.2.3.2.9	8.6.0	9.0.0
2011-06	RAN#52	R5s110204	0595	-	Addition of GCF WI 82 EMM test case 9.2.1.2.9	8.6.0	9.0.0
2011-06	RAN#52	R5s110206	0594	-	Correction to EMM SMS test cases 11.1.3 and 11.1.4	8.6.0	9.0.0
2011-06	RAN#52	R5s110207	0593	-	Correction of GCF WI 81 RLC test case 7.2.2.11	8.6.0	9.0.0
2011-06	RAN#52	R5s110208	0591	-	Correction to ESM test case 10.7.3	8.6.0	9.0.0
2011-06	RAN#52	R5s110209	0590	-	Correction to EMM test cases 9.2.1.2.1 and 9.2.2.2.2	8.6.0	9.0.0
2011-06	RAN#52	R5s110210	0592	-	Addition of GCF WI 81 EUTRA Idle Mode test case 6.2.3.4	8.6.0	9.0.0
2011-06	RAN#52	R5s110212	0589	-	Correction to EMM test case 9.1.2.6	8.6.0	9.0.0
2011-06	RAN#52	R5s110213	0588	-	Correction to TFT templates	8.6.0	9.0.0
2011-06	RAN#52	R5s110214	0587	-	Correction to EMM test case 9.2.1.1.1a	8.6.0	9.0.0
2011-06	RAN#52	R5s110215	0611	-	Corrections to LTE / WCDMA InterRAT test cases	8.6.0	9.0.0
2011-06	RAN#52	R5s110216	0624	-	Addition of GCF WI-081 EUTRA RRC test case 8.4.1.2	8.6.0	9.0.0
2011-06	RAN#52	R5s110218	0610	-	Correction to GCF WI-082 EMM test case 9.1.3.2	8.6.0	9.0.0
2011-06	RAN#52	R5s110219	0609	-	Correction to EUTRA and EMM test cases	8.6.0	9.0.0
2011-06	RAN#52	R5s110222	0617	-	Corrections to GCF WI-081 RLC test case 7.2.3.6	8.6.0	9.0.0
2011-06	RAN#52	R5s110223	0616	-	Correction of GCF WI81 MAC test case 7.1.2.9	8.6.0	9.0.0
2011-06	RAN#52	R5s110226	0614	-	Correction to EUTRA MAC test case 7.1.4.3	8.6.0	9.0.0
2011-06	RAN#52	R5s110227	0613	-	Correction to EMM test case 9.2.2.1.2	8.6.0	9.0.0

Date	TSG #	TSG Doc.	CR	Rev	Subject/Comment	Old	New
2011-06	RAN#52	R5s110228	0612	-	Correction to EMM test cases 9.4.1, 9.4.2, 9.4.3, 9.4.4	8.6.0	9.0.0
2011-06	RAN#52	R5s110230	0623	-	Correction to GCF WI-082 EMM test cases 9.3.1.7 and 9.3.1.7a	8.6.0	9.0.0
2011-06	RAN#52	R5s110232	0622	-	Correction to EMM MRAT test cases	8.6.0	9.0.0
2011-06	RAN#52	R5s110233	0621	-	Correction of type record VoiceDomainPref	8.6.0	9.0.0
2011-06	RAN#52	R5s110234	0625	-	Correction to EMM test case 9.2.1.1.19	8.6.0	9.0.0
2011-06	RAN#52	R5s110235	0630	-	Correction of UL EARFCN for FDD Band 19	8.6.0	9.0.0
2011-06	RAN#52	R5s110236	0629	-	Addition of GCF WI 81 EUTRA MAC test case 7.1.5.2	8.6.0	9.0.0
2011-06	RAN#52	R5s110238	0628	-	Addition of GCF WI 81 EUTRA MAC test case 7.1.5.4	8.6.0	9.0.0
2011-06	RAN#52	R5s110242	0627	-	Correction to LTE ATS	8.6.0	9.0.0
2011-06	RAN#52	R5s110243	0631	-	Correction to GCF WI-081 MAC test case 7.2.3.10	8.6.0	9.0.0
2011-06	RAN#52	R5s110244	0632	-	Correction to EUTRA/EMM test cases	8.6.0	9.0.0
2011-06	-	-	-	-	Correction in history table: removal of R5-112253.	9.0.0	9.0.1
2011-09	RAN#53	RP-111161	0634	-	CR to 36.523-3: Add new verified and e-mail agreed TTCN test	9.0.1	9.1.0
2011-09	RAN#53	R5-113734	0633	-	cases in the TC lists in 36.523-3 (prose), Annex A Routine maintenance and updates	9.0.1	9.1.0
2011-09	RAN#53	R5s110245	0642	-	Addition of GCF WI 81 EUTRA RRC test case 8.1.2.8	9.0.1	9.1.0
2011-09	RAN#53	R5s110247	0643	-	Addition of GCF WI 81 EUTRA RRC test case 8.1.2.6	9.0.1	9.1.0
2011-09	RAN#53	R5s110249	0644	-	Addition of GCF WI 81 EUTRA RRC test case 8.5.1.4	9.0.1	9.1.0
2011-09	RAN#53	R5s110251	0646	-	Addition of GCF WI 82 EMM test case 9.2.3.2.15	9.0.1	9.1.0
2011-09	RAN#53	R5s110253	0650	-	Addition of GCF WI 82 EMM test case 9.2.3.2.5	9.0.1	9.1.0
2011-09	RAN#53	R5s110255	0649	-	Addition of GCF WI 82 EMM test case 9.2.3.2.6	9.0.1	9.1.0
2011-09	RAN#53	R5s110257	0648	-	Addition of GCF WI 82 EMM test case 9.2.3.2.7	9.0.1	9.1.0
2011-09	RAN#53	R5s110259	0645	-	Addition of GCF WI 82 EMM test case 9.2.3.2.10	9.0.1	9.1.0
2011-09	RAN#53	R5s110261	0647	-	Addition of GCF WI 82 EMM test case 9.2.3.2.12	9.0.1	9.1.0
2011-09	RAN#53	R5s110263	0640	-	Addition of GCF WI 81 EUTRA RRC test case 8.1.1.3	9.0.1	9.1.0
2011-09	RAN#53	R5s110265	0641	-	Addition of GCF WI 82 EMM test case 9.2.3.2.8	9.0.1	9.1.0
2011-09	RAN#53	R5s110267	0672	-	Addition of GCF WI 82 EMM test case 9.2.3.2.4	9.0.1	9.1.0
2011-09	RAN#53	R5s110269	0639	-	Addition of GCF WI 86 EUTRA EMM test case 9.2.3.2.11	9.0.1	9.1.0
2011-09	RAN#53	R5s110271	0671	-	Addition of GCF WI 82 EMM test case 9.2.3.2.2	9.0.1	9.1.0
2011-09	RAN#53	R5s110273	0638	-	Addition of GCF WI 81 EUTRA RRC test case 8.2.4.8	9.0.1	9.1.0
2011-09	RAN#53	R5s110275		-	Correction to the ESM test case 10.4.1	9.0.1	9.1.0
2011-09	RAN#53	R5s110276		-	Addition of GCF WI 81 EUTRA Idle mode test case 6.2.2.6	9.0.1	9.1.0
2011-09	RAN#53	R5s110278		-	Miscellaneous corrections to inter-RAT LTE-UTRAN ATS	9.0.1	9.1.0
2011-09	RAN#53	R5s110279		-	Regression CR for LTE wk15 ATS	9.0.1	9.1.0
2011-09	RAN#53	R5s110282		-	Correction of GCF WI 81 EUTRA EMM test case 9.2.3.1.25	9.0.1	9.1.0
2011-09	RAN#53	R5s110285		<u> </u>	Addition of GCF WI 81 EUTRA RRC test case 8.1.2.13	9.0.1	9.1.0
2011-09	RAN#53	R5s110287		<u> </u>	Addition of GCF WI 81 EUTRA RRC test case 8.1.2.13	9.0.1	9.1.0
				[	Addition of GCF WI 82 ESM test case 10.8.5		9.1.0
2011-09	RAN#53	R5s110289	OOOO	[	Addition of GCF WF62 ESIVETEST Case 10.8.5	9.0.1	9.1.0

Date	TSG #	TSG Doc.	CR	Rev	Subject/Comment	Old	New
2011-09	RAN#53	R5s110291	0665	-	Addition of GCF WI-081 E-UTRA Idle Mode test case 6.1.2.10	9.0.1	9.1.0
2011-09	RAN#53	R5s110293	0664	-	Addition of GCF WI-082 E-UTRA ESM testcase 10.7.5	9.0.1	9.1.0
2011-09	RAN#53	R5s110295	0658	-	Correction to EUTRA_ConfigurationSteps	9.0.1	9.1.0
2011-09	RAN#53	R5s110296	0657	-	Correction to EUTRA_Timing	9.0.1	9.1.0
2011-09	RAN#53	R5s110297	0656	-	Correction to EUTRA MAC test cases 7.1.6.x	9.0.1	9.1.0
2011-09	RAN#53	R5s110298	0663	-	LTE_TDD: Addition of GCF WI 91 EUTRA RRC test case 8.1.2.6	9.0.1	9.1.0
2011-09	RAN#53	R5s110300	0662	-	LTE_TDD: Addition of GCF WI 91 EUTRA RRC test case 8.1.2.13	9.0.1	9.1.0
2011-09	RAN#53	R5s110302	0661	-	LTE_TDD :Addition of GCF WI 91 EUTRA RRC test case 8.5.1.4	9.0.1	9.1.0
2011-09	RAN#53	R5s110303	0655	-	Correction to EUTRA PDCP test case 7.3.5.3	9.0.1	9.1.0
2011-09	RAN#53	R5s110306	0660	-	Correction to EUTRA Paging procedure	9.0.1	9.1.0
2011-09	RAN#53	R5s110307	0654	-	Correction to EMM test cases 9.2.1.1.1a, 9.2.2.1.1, 9.2.2.1.8, 9.2.3.2.11 and 9.3.1.16	9.0.1	9.1.0
2011-09	RAN#53	R5s110308	0653	-	Correction to EMM test cases 9.2.3.1.15 and 9.2.3.1.18	9.0.1	9.1.0
2011-09	RAN#53	R5s110309	0652	-	Improving LTE/SAE test cases by indicating the need for special	9.0.1	9.1.0
2011-09	RAN#53	R5s110310	0678	-	Test USIM settings Correction to EUTRA RRC test case 8.5.1.2	9.0.1	9.1.0
2011-09	RAN#53	R5s110311	0659	-	Addition of GCF WI-082 E-UTRA ESM testcase 10.8.6	9.0.1	9.1.0
2011-09	RAN#53	R5s110313	0651	-	Correction to GCF WI-082 ESM test cases 10.2.1. and 10.4.1	9.0.1	9.1.0
2011-09	RAN#53	R5s110314	0676	-	Modification of f_EUTRA_CellInfo_GetAntennaInfoCommon	9.0.1	9.1.0
2011-09	RAN#53	R5s110315	0677	-	Correction to EUTRA Idle Mode test case 6.2.3.4	9.0.1	9.1.0
2011-09	RAN#53	R5s110317	0675	-	Correction to EMM test case 9.2.3.1.16	9.0.1	9.1.0
2011-09	RAN#53	R5s110318	0681	-	Regression CR for LTE wk23 ATS	9.0.1	9.1.0
2011-09	RAN#53	R5s110319	0674	-	Correction to EUTRA test case 6.1.2.6	9.0.1	9.1.0
2011-09	RAN#53	R5s110320	0673	-	Addition of GCF WI 81 EUTRA DRB test case 12.3.1	9.0.1	9.1.0
2011-09	RAN#53	R5s110322	0692	-	Correction to GCF WI 86 RRC test case 8.1.3.6	9.0.1	9.1.0
2011-09	RAN#53	R5s110323	0691	-	Addition of GCF WI-081 E-UTRA IDLE MODE testcase 6.1.2.12	9.0.1	9.1.0
2011-09	RAN#53	R5s110325	0690	-	Addition of GCF WI-081 E-UTRA IDLE MODE testcase 6.1.2.14	9.0.1	9.1.0
2011-09	RAN#53	R5s110327	0689	-	Addition of GCF WI 81 EUTRA DRB test case 12.2.4	9.0.1	9.1.0
2011-09	RAN#53	R5s110329	0687	-	Correction to GCF WI 81 EUTRA RRC test case 8.3.1.7	9.0.1	9.1.0
2011-09	RAN#53	R5s110330	0688	-	Addition of GCF WI 81 EUTRA DRB test case 12.3.4	9.0.1	9.1.0
2011-09	RAN#53	R5s110336	0686	-	Addition of GCF WI 81 EUTRA DRB test case 12.3.2	9.0.1	9.1.0
2011-09	RAN#53	R5s110338	0685	-	Addition of GCF WI 81 EUTRA DRB test case 12.3.3	9.0.1	9.1.0
2011-09	RAN#53	R5s110340	0716	-	Regression CR for LTE wk23 ATS	9.0.1	9.1.0
2011-09	RAN#53	R5s110341	0684	-	Correction to configuration of EUTRA SIB scheduling	9.0.1	9.1.0
2011-09	RAN#53	R5s110342	0682	-	Correction to f_EUTRA_SS_SetupSchedulingInfo and	9.0.1	9.1.0
2011-09	RAN#53	R5s110346	0683	-	f_EUTRA_IdleUpdated_Step5_14 Addition of GCF WI 82 EMM test case 9.2.3.2.17	9.0.1	9.1.0
2011-09	RAN#53	R5s110348	0715	-	Correction to EUTRA NAS cells initialization	9.0.1	9.1.0
2011-09	RAN#53	R5s110350	0680	-	Correction to GCF WI-081 RRC test case 8.5.4.1	9.0.1	9.1.0
2011-09	RAN#53	R5s110351	0679	-	Regression CR for LTE wk23 MRAT Testcases	9.0.1	9.1.0

Date	TSG #	TSG Doc.	CR	Rev	Subject/Comment	Old	New
2011-09	RAN#53	R5s110352	0711	-	Correction to GCF WI 81 EUTRA RRC test case 8.3.3.1	9.0.1	9.1.0
2011-09	RAN#53	R5s110353	0710	-	Correction of frequencies used for LTE Band 6, 14, 17 and 38	9.0.1	9.1.0
2011-09	RAN#53	R5s110354	0709	-	Addition of GCF WI 81 EUTRA RRC test case 8.3.1.6	9.0.1	9.1.0
2011-09	RAN#53	R5s110356	0708	-	Correction to EUTRA RRC test cases 8.2.4.1, 8.2.4.4 and 8.2.4.7	9.0.1	9.1.0
2011-09	RAN#53	R5s110357	0707	-	LTE_TDD: Addition of GCF WI 91 EUTRA RRC test case 8.3.1.6	9.0.1	9.1.0
2011-09	RAN#53	R5s110359	0706	-	Addition of GCF WI 82 EMM test case 9.2.3.1.18	9.0.1	9.1.0
2011-09	RAN#53	R5s110361	0705	-	LTE_TDD: Addition of GCF WI 91 EUTRA RRC test case 8.2.4.8	9.0.1	9.1.0
2011-09	RAN#53	R5s110363	0704	-	Correction to GCF WI 86 EMM test cases 9.2.3.2.5, 9.2.3.2.6 and 9.2.3.2.7	9.0.1	9.1.0
2011-09	RAN#53	R5s110364	0703	-	Correction of GCF WI 82 EMM test cases 9.2.1.2.5,TC 9.2.1.2.6 and TC 9.2.1.2.7	9.0.1	9.1.0
2011-09	RAN#53	R5s110365	0702	-	Correction to GCF WI-082 ESM test cases 10.2.1 and 10.4.1	9.0.1	9.1.0
2011-09	RAN#53	R5s110368	0701	-	Correction to EMM test case 9.2.1.2.11	9.0.1	9.1.0
2011-09	RAN#53	R5s110369	0700	-	Addition of GCF WI 82 EMM test case 9.2.1.1.11	9.0.1	9.1.0
2011-09	RAN#53	R5s110371	0699	-	Addition of GCF WI 81 Idle Mode test case 6.2.1.2	9.0.1	9.1.0
2011-09	RAN#53	R5s110373	0698	-	Addition of GCF WI-082 E-UTRA ESM testcase 10.8.7	9.0.1	9.1.0
2011-09	RAN#53	R5s110375	0697	-	Addition of GCF WI-082 E-UTRA ESM testcase 10.8.4	9.0.1	9.1.0
2011-09	RAN#53	R5s110377	0696	-	Addition of GCF WI-087 EUTRA Idle mode InterRAT test case	9.0.1	9.1.0
2011-09	RAN#53	R5s110382	0695	-	6.2.2.7 Correction to EUTRA RRC test case 8.4.1.2	9.0.1	9.1.0
2011-09	RAN#53	R5s110383	0694	-	Correction of EUTRA RLC test case 7.2.3.9	9.0.1	9.1.0
2011-09	RAN#53	R5s110384	0693	-	Addition of GCF WI 82 EMM test case 9.2.3.1.17	9.0.1	9.1.0
2011-09	RAN#53	R5s110386	0714	-	Correction to UTRAN common modules in LTE ATS	9.0.1	9.1.0
2011-09	RAN#53	R5s110389	0713	-	Correction to GCF WI81 RLC test case 7.2.3.17	9.0.1	9.1.0
2011-09	RAN#53	R5s110394	0712	-	Correction of RLC and MAC test cases for TDD scheduling	9.0.1	9.1.0
2011-09	RAN#53	R5s110395	0732	-	Correction to EMM test cases	9.0.1	9.1.0
2011-09	RAN#53	R5s110396	0719	-	Correction to EUTRA RRC test case 8.5.1.2	9.0.1	9.1.0
2011-09	RAN#53	R5s110397	0726	-	LTE_TDD: Addition of GCF WI 81 EUTRA test case 6.1.2.12	9.0.1	9.1.0
2011-09	RAN#53	R5s110399	0725	-	LTE_TDD: Addition of GCF WI 81 EUTRA test case 6.1.2.14	9.0.1	9.1.0
2011-09	RAN#53	R5s110401	0724	-	LTE_TDD: Addition of GCF WI 81 EUTRA RRC test case 8.1.1.3	9.0.1	9.1.0
2011-09	RAN#53	R5s110403	0723	-	LTE_TDD: Addition of GCF WI 81 EUTRA RRC test case 8.1.1.4	9.0.1	9.1.0
2011-09	RAN#53	R5s110405	0722	-	LTE_TDD: Addition of GCF WI 81 EUTRA RRC test case 8.3.1.4	9.0.1	9.1.0
2011-09	RAN#53	R5s110407	0721	-	LTE_TDD: Addition of GCF WI 81 EUTRA RRC test case 8.1.2.8	9.0.1	9.1.0
2011-09	RAN#53	R5s110409	0720	-	LTE_TDD: Addition of GCF WI 81 E-UTRA DRB test case 12.2.4	9.0.1	9.1.0
2011-09	RAN#53	R5s110411	0717	-	Correction of MAC test cases 7.1.4.15 and 7.1.4.16 for TDD	9.0.1	9.1.0
2011-09	RAN#53	R5s110412	0718	-	scheduling LTE_TDD: Addition of GCF WI-091 E-UTRA RRC testcase 8.2.4.4	9.0.1	9.1.0
2011-09	RAN#53	R5s110414	0738	-	LTE_TDD: Addition of GCF WI 91 EUTRA MAC test case 7.1.5.2	9.0.1	9.1.0
2011-09	RAN#53	R5s110416	0737	-	LTE_TDD: Addition of GCF WI 91 EUTRA MAC test case 7.1.5.4	9.0.1	9.1.0
2011-09	RAN#53	R5s110418	0794	-	Correction to GCF WI-081 EUTRA PDCP test cases 7.3.4.1 and	9.0.1	9.1.0
2011-09	RAN#53	R5s110421	0736	-	7.3.4.2 Correction to GCF WI-086 /-087 EMM test case 9.2.1.2.15	9.0.1	9.1.0

Date	TSG #	TSG Doc.	CR	Rev	Subject/Comment	Old	New
2011-09	RAN#53	R5s110422	0735	-	Correction to GCF WI-081 EUTRA MAC test case 7.1.5.x	9.0.1	9.1.0
2011-09	RAN#53	R5s110423	0734	-	Correction to GCF WI-082 EMM test case 9.2.1.2.2	9.0.1	9.1.0
2011-09	RAN#53	R5s110424	0733	-	Correction to GCF WI-082 EMM test case 9.2.3.1.26	9.0.1	9.1.0
2011-09	RAN#53	R5s110425	0731	-	Corrections required for IPv6	9.0.1	9.1.0
2011-09	RAN#53	R5s110426	0730	-	Correction to GCF WI 82 EMM test cases 9.2.3.1.9a and 9.2.3.1.23	9.0.1	9.1.0
2011-09	RAN#53	R5s110427	0729	-	Correction to EUTRA EMM test cases 9.4.1, 9.4.2, 9.4.3, 9.4.4,	9.0.1	9.1.0
2011-09	RAN#53	R5s110428	0728	-	9.1.3.2 and 9.2.1.1.1a  LTE_TDD: Addition of GCF WI 081 EUTRA Idle Mode test case	9.0.1	9.1.0
2011-09	RAN#53	R5s110430	0727	-	6.3.6 Correction to Multilayer test case 13.3.1.2	9.0.1	9.1.0
2011-09	RAN#53	R5s110431	0772	-	Correction to UTRAN Default Handling in LTE/SAE ATS	9.0.1	9.1.0
2011-09	RAN#53	R5s110432	0771	-	Correction to ESM testcase 10.7.5	9.0.1	9.1.0
2011-09	RAN#53	R5s110433	0770	-	Correction to LTE<>GERAN Testcases	9.0.1	9.1.0
2011-09	RAN#53	R5s110435	0788	-	Addition of GCF WI-086 E-UTRA RRC testcase 8.3.2.4	9.0.1	9.1.0
2011-09	RAN#53	R5s110437	0768	-	LTE_TDD: Addition of GCF WI-091 E-UTRA RRC testcase 8.3.1.11	9.0.1	9.1.0
2011-09	RAN#53	R5s110439	0769	-	Addition of GCF WI 82 EMM test case 9.1.5.1	9.0.1	9.1.0
2011-09	RAN#53	R5s110441	0762	-	Correction to GCF WI-081 EUTRA RRC test case 8.2.4.7	9.0.1	9.1.0
2011-09	RAN#53	R5s110443	0767	-	Correction to GCF WI 82 EMM test cases 9.3.1.4 and 9.3.1.5	9.0.1	9.1.0
2011-09	RAN#53	R5s110445	0760	-	Correction to GCF WI-085 Interband Testcase 6.1.2.5	9.0.1	9.1.0
2011-09	RAN#53	R5s110446	0765	-	Correction to GCF WI-082 EMM Testcase 9.2.3.1.4	9.0.1	9.1.0
2011-09	RAN#53	R5s110447	0764	-	Correction to GCF WI-081 RRC Testcase 8.1.3.5	9.0.1	9.1.0
2011-09	RAN#53	R5s110448	0783	-	Correction to GCF WI-082 EMM Testcases 9.2.1.2.10 and	9.0.1	9.1.0
2011-09	RAN#53	R5s110449	0763	-	9.2.3.1.26 Corrections required to support IPv6	9.0.1	9.1.0
2011-09	RAN#53	R5s110456	0766	-	Correction to GCF WI-081 EUTRA MAC test cases 7.1.3.9 and	9.0.1	9.1.0
2011-09	RAN#53	R5s110461	0761	-	7.1.4.12 Correction to constant tsc_EUTRA_DelayForCellSelection	9.0.1	9.1.0
2011-09	RAN#53	R5s110462	0759	-	Addition of GCF WI-082 EMM test case 9.2.3.3.5	9.0.1	9.1.0
2011-09	RAN#53	R5s110464	0758	-	Addition of GCF WI-081 EUTRA MAC test case 7.1.5.5	9.0.1	9.1.0
2011-09	RAN#53	R5s110465	0747	-	Correction to UTRAN PS RB Establishment	9.0.1	9.1.0
2011-09	RAN#53	R5s110466	0749	-	Corrections to UTRAN GMM Service Request	9.0.1	9.1.0
2011-09	RAN#53	R5s110468	0756	-	Correction to the Idle Mode test case 6.1.2.10	9.0.1	9.1.0
2011-09	RAN#53	R5s110469	0757	-	Addition of GCF WI-081 EUTRA RRC test case 8.2.1.6	9.0.1	9.1.0
2011-09	RAN#53	R5s110472	0755	-	Correction of EMM test cases 9.2.3.2.11, 9.2.1.1.13	9.0.1	9.1.0
2011-09	RAN#53	R5s110473	0754	-	Correction to EUTRA MAC test case 7.1.3.5	9.0.1	9.1.0
2011-09	RAN#53	R5s110474		-	Correction to GCF WI-091 EUTRA RLC test cases	9.0.1	9.1.0
2011-09	RAN#53	R5s110475		-	Improvement to EUTRA IRAT preamble	9.0.1	9.1.0
2011-09	RAN#53	R5s110476		-	Correction to EMM test case 9.3.1.17	9.0.1	9.1.0
2011-09	RAN#53	R5s110478		-	Correction to EMM test case 9.2.3.1.5	9.0.1	9.1.0
2011-09	RAN#53	R5s110481		-	LTE_TDD: Addition of GCF WI 91 EUTRA DRB test case 12.3.1	9.0.1	9.1.0
	RAN#53	R5s110483		1	LTE_TDD: Addition of GCF WI 91 EUTRA DRB test case 12.3.2	9.0.1	9.1.0

Date	TSG #	TSG Doc.	CR	Rev	Subject/Comment	Old	New
2011-09	RAN#53	R5s110485	0744	-	LTE_TDD: Addition of GCF WI 91 EUTRA DRB test case 12.3.3	9.0.1	9.1.0
2011-09	RAN#53	R5s110487	0743	-	LTE_TDD: Addition of GCF WI 91 EUTRA DRB test case 12.3.4	9.0.1	9.1.0
2011-09	RAN#53	R5s110489	0748	-	Correction to AT command to initiate CS speech call	9.0.1	9.1.0
2011-09	RAN#53	R5s110491	0742	-	Correction of EUTRA Idle Mode test cases 6.1.2.10	9.0.1	9.1.0
2011-09	RAN#53	R5s110492	0793	-	Addition of GCF WI-088 EUTRA –HRPD InterRAT test case 8.1.3.9	9.0.1	9.1.0
2011-09	RAN#53	R5s110494	0792	-	Addition of GCF WI-088 EUTRA –HRPD InterRAT test case 6.2.2.3	9.0.1	9.1.0
2011-09	RAN#53	R5s110496	0791	-	Addition of GCF WI-088 EUTRA –HRPD InterRAT test case 6.2.3.8	9.0.1	9.1.0
2011-09	RAN#53	R5s110498	0775	-	Correction to GCF-WI-082 EMM test case 9.2.1.1.7	9.0.1	9.1.0
2011-09	RAN#53	R5s110499	0739	-	Correction to GCF WI-082 EUTRA Multi-Layer test case 13.3.1.2	9.0.1	9.1.0
2011-09	RAN#53	R5s110500	0741	-	Correction of GCF WI 82 ESM test cases 10.7.3 and 10.8.3	9.0.1	9.1.0
2011-09	RAN#53	R5s110505	0740	-	Addition of GCF WI 81 EUTRA RRC test case 8.2.4.12	9.0.1	9.1.0
2011-09	RAN#53	R5s110509	0786	-	Addition of GCF WI 81 EUTRA test case 6.1.1.2	9.0.1	9.1.0
2011-09	RAN#53	R5s110511	0785	-	Addition of GCF WI 81 EUTRA test case 6.1.1.4	9.0.1	9.1.0
2011-09	RAN#53	R5s110513	0782	-	Addition of GCF WI-081 E-UTRA MAC testcase 7.1.5.1	9.0.1	9.1.0
2011-09	RAN#53	R5s110515	0784	-	Correction to WI-086 EUTRA Idle Mode Testcase 6.2.3.4	9.0.1	9.1.0
2011-09	RAN#53	R5s110516	0781	-	Regression TTCN CR for IWD_wk27 ATS	9.0.1	9.1.0
2011-09	RAN#53	R5s110517	0780	-	Correction to GCF WI-082 'SMS over SGs' test cases 11.1.x	9.0.1	9.1.0
2011-09	RAN#53	R5s110518	0779	-	Correction to GCF WI-082 EMM test case 9.2.3.1.17	9.0.1	9.1.0
2011-09	RAN#53	R5s110519	0789	-	Addition of GCF WI-086 E-UTRA Idle Mode testcase 6.2.3.13	9.0.1	9.1.0
2011-09	RAN#53	R5s110521	0774	-	Correction to GCF WI-082 EMM test case 9.2.1.2.1	9.0.1	9.1.0
2011-09	RAN#53	R5s110526	0778	-	Correction to EUTRA RLC test case 7.2.3.16	9.0.1	9.1.0
2011-09	RAN#53	R5s110527	0773	-	Correction to GCF WI-082 EMM test case 9.2.1.1.1a	9.0.1	9.1.0
2011-09	RAN#53	R5s110528	0790	-	Addition of GCF WI 81 EUTRA Test Case 6.1.1.3	9.0.1	9.1.0
2011-09	RAN#53	R5s110530	0776	-	Addition of GCF WI-081 E-UTRA RRC testcase 8.2.1.5	9.0.1	9.1.0
2011-09	RAN#53	R5s110532	0777	-	LTE_TDD: Addition of GCF WI 91 EUTRA RRC test case 8.2.4.12	9.0.1	9.1.0
2011-09	RAN#53	R5s110534	0787	-	LTE_TDD: Addition of GCF WI 91 EUTRA RRC test case 8.2.1.6	9.0.1	9.1.0
2011-09	RAN#53	R5s110546	0795	-	Correction to GCF WI-082 EMM test case 9.2.1.1.24	9.0.1	9.1.0
2011-09	RAN#53	R5s110551	0796	-	Correction to EMM test case 9.2.1.2.3	9.0.1	9.1.0
2011-09	RAN#53	R5s110552	0798	-	Correction to EUTRA MAC test case 7.1.6.1 and 7.1.6.2	9.0.1	9.1.0
2011-09	RAN#53	R5s110553	0797	-	LTE_TDD: Addition of GCF WI-091 EUTRA MAC testcase 7.1.5.1	9.0.1	9.1.0
2011-12	RAN#54	R5-115770	0799	-	Routine maintenance and updates for EUTRA test model	9.1.0	9.2.0
2011-12	RAN#54	RP-111588	0800	-	CR to 36.523-3: Add new verified and e-mail agreed TTCN test	9.1.0	9.2.0
2011-12	RAN#54	R5s110549	0801	-	cases in the TC lists in 36.523-3 (prose), Annex A Addition of GCF WI 82 EMM test case 9.3.1.6	9.1.0	9.2.0
2011-12	RAN#54	R5s110547	0802	-	Addition of GCF WI 86 EUTRA Idle Mode test case 6.2.2.5	9.1.0	9.2.0
2011-12	RAN#54	R5s110575	0803	-	Correction to GCF WI-087 Idle Mode Testcases 6.2.2.6	9.1.0	9.2.0
2011-12	RAN#54	R5s110573	0804	-	Addition of GCF WI-081 E-UTRA MAC testcase 7.1.5.3	9.1.0	9.2.0
2011-12	RAN#54	R5s110571	0805	-	Correction to EUTRA MAC test case 7.1.5.4	9.1.0	9.2.0

Date	TSG#	TSG Doc.	CR	Rev	Subject/Comment	Old	New
2011-12	RAN#54	R5s110570	0806	-	Correction to AT commands	9.1.0	9.2.0
2011-12	RAN#54	R5s110569	0807	-	Correction to GCF WI-086 EMM Testcases 9.2.1.2.11	9.1.0	9.2.0
2011-12	RAN#54	R5s110568	8080	-	Correction to GCF WI-082 EMM Testcases 9.2.3.1.17	9.1.0	9.2.0
2011-12	RAN#54	R5s110566	0809	-	Addition of GCF WI82 EMM test case 9.2.3.1.22	9.1.0	9.2.0
2011-12	RAN#54	R5s110565	0810	-	Correction to GCF WI-081 RRC test case 8.5.4.1	9.1.0	9.2.0
2011-12	RAN#54	R5s110444	0811	-	Correction to GCF WI-081 EUTRA RRC Testcase 8.2.4.7	9.1.0	9.2.0
2011-12	RAN#54	R5s110563	0812	-	Correction to GCF WI-086 EUTRA RRC Testcase 8.4.1.2	9.1.0	9.2.0
2011-12	RAN#54	R5s110561	0813	-	Addition of GCF WI 82 EMM Test Case 9.2.1.2.12	9.1.0	9.2.0
2011-12	RAN#54	R5s110560	0814	-	Correction to GCF WI-081 EUTRA RRC test case 8.2.4.7	9.1.0	9.2.0
2011-12	RAN#54	R5s110558	0815	-	Correction to GCF WI-091 EUTRA MAC test cases 7.1.4.15 + 7.1.4.16 and RLC test case 7.2.3.15	9.1.0	9.2.0
2011-12	RAN#54	R5s110556	0816	-	Addition of GCF WI 81 EUTRA Test Case 6.1.1.6	9.1.0	9.2.0
2011-12	RAN#54	R5s110559	0817	-	Correction to GCF WI-081 EUTRA RRC Testcase 8.2.4.12	9.1.0	9.2.0
2011-12	RAN#54	R5s110555	0818	-	Correction of GCF WI 91 RLC test case 7.2.3.17	9.1.0	9.2.0
2011-12	RAN#54	R5s110587	0819	-	Correction to EMM test case 9.2.1.1.20	9.1.0	9.2.0
2011-12	RAN#54	R5s110580	0820	-	Addition of GCF WI 86 Multilayer Test Case 13.1.2	9.1.0	9.2.0
2011-12	RAN#54	R5s110588	0821	-	Correction to GCF WI-086 Idle Mode Testcases 6.2.3.13	9.1.0	9.2.0
2011-12	RAN#54	R5s110584	0822	-	Correction to EMM test case 9.1.5.1	9.1.0	9.2.0
2011-12	RAN#54	R5s110585	0823	-	Addition of GCF WI-081 E-UTRA MAC testcase 7.1.7.1.6	9.1.0	9.2.0
2011-12	RAN#54	R5s110582	0824	-	Addition of GCF WI-081 E-UTRA MAC testcase 7.1.7.1.5	9.1.0	9.2.0
2011-12	RAN#54	R5s110572	0825	-	Correction of DRB test cases 12.3.1,12.3.2,12.3.3,12.3.4	9.1.0	9.2.0
2011-12	RAN#54	R5s110576	0826	-	Correction to GCF WI-081 EUTRA MAC test case 7.1.3.9	9.1.0	9.2.0
2011-12	RAN#54	R5s110598	0827	-	Addition of GCF WI-086 EUTRA RRC test case 8.3.3.2	9.1.0	9.2.0
2011-12	RAN#54	R5s110603	0828	-	Corrections to the IP component	9.1.0	9.2.0
2011-12	RAN#54	R5s110593	0829	-	Regression CR for LTE wk37 ATS	9.1.0	9.2.0
2011-12	RAN#54	R5s110604	0830	-	Addition of GCF WI-082 ESM test case 10.9.1	9.1.0	9.2.0
2011-12	RAN#54	R5s110634	0831	-	Correction to GCF WI 82 ESM test case 10.3.1	9.1.0	9.2.0
2011-12	RAN#54	R5s110633	0832	-	Correction to function f_UT_ManualPLMN_Select	9.1.0	9.2.0
2011-12	RAN#54	R5s110632	0833	-	Correction to EMM test cases	9.1.0	9.2.0
2011-12	RAN#54	R5s110631	0834	-	Correction to GCF WI-082 Idle Mode Testcases 9.3.2.2 and	9.1.0	9.2.0
2011-12	RAN#54	R5s110623	0835	-	9.3.2.2a  Correction to GCF WI-081 E-UTRA MIMO DRB Test Case	9.1.0	9.2.0
2011-12	RAN#54	R5s110610	0836	-	Testcases 12.3.1, 12.3.2, 12.3.3 and 12.3.4 LTE_TDD: Addition of GCF WI-095 EUTRA RRC test case 8.2.4.9	9.1.0	9.2.0
2011-12	RAN#54	R5s110608	0837	-	LTE_TDD: Addition of GCF WI-095 EUTRA Idle Mode test case	9.1.0	9.2.0
2011-12	RAN#54	R5s110621	0838	-	6.1.2.5 LTE_TDD: Addition of GCF WI-091 EUTRA MAC testcase 7.1.5.5	9.1.0	9.2.0
2011-12	RAN#54	R5s110619	0839	-	LTE_TDD: Addition of GCF WI-091 EUTRA MAC testcase 7.1.5.3	9.1.0	9.2.0
2011-12	RAN#54	R5s110607	0840	-	Correction to GCF WI-86 EMM test case 9.2.3.3.5	9.1.0	9.2.0
2011-12	RAN#54	R5s110618	0841	-	Correction to LTE wk37 ATS	9.1.0	9.2.0
2011-12	RAN#54	R5s110616	0842	-	LTE_TDD: Addition of GCF WI-091 EUTRA Idle mode testcase	9.1.0	9.2.0
					6.1.2.10		

Date	TSG #	TSG Doc.	CR	Rev	Subject/Comment	Old	New
2011-12	RAN#54	R5s110614	0843	-	LTE_TDD: Addition of GCF WI-091 EUTRA MAC testcase 7.1.7.1.6	9.1.0	9.2.0
2011-12	RAN#54	R5s110612	0844	-	LTE_TDD: Addition of GCF WI-091 EUTRA MAC testcase 7.1.7.1.5	9.1.0	9.2.0
2011-12	RAN#54	R5s110596	0845	-	Regression CR for LTE IWD_wk37	9.1.0	9.2.0
2011-12	RAN#54	R5s110594	0846	-	Addition of GCF WI-082 E-UTRA EMM testcase 9.2.3.2.1a	9.1.0	9.2.0
2011-12	RAN#54	R5s110591	0847	-	LTE_TDD: Addition of GCF WI 97 EUTRA Idle mode test case 6.2.2.7	9.1.0	9.2.0
2011-12	RAN#54	R5s110589	0848	-		9.1.0	9.2.0
2011-12	RAN#54	R5s110577	0849	-	Correction to EMM test case 9.2.3.2.3	9.1.0	9.2.0
2011-12	RAN#54	R5s110643	0850	-	Addition of GCF WI 82 EMM test case 9.2.2.1.4	9.1.0	9.2.0
2011-12	RAN#54	R5s110641	0851	-	Correction to EMM test case 9.2.3.1.17	9.1.0	9.2.0
2011-12	RAN#54	R5s110639	0852	-	Addition of GCF WI 81 EUTRA MAC test case 7.1.4.14	9.1.0	9.2.0
2011-12	RAN#54	R5s110637	0853	-	Addition of GCF WI 82 EMM test case 9.3.1.12a	9.1.0	9.2.0
2011-12	RAN#54	R5s110636	0854	-	Correction of GCF WI81 EUTRA Idle Mode in test case 6.1.1.3	9.1.0	9.2.0
2011-12	RAN#54	R5s110600	0855	-	Addition of GCF WI-088 EUTRA –1xRTT InterRAT test case 6.2.2.4	9.1.0	9.2.0
2011-12	RAN#54	R5s110658	0856	-	Correction to Timing Issues in Case of Big RRC + NAS Messages in EUTRA Testcases	9.1.0	9.2.0
2011-12	RAN#54	R5s110657	0857	-	Correction of GERAN Common Functions and Type Definitions in	9.1.0	9.2.0
2011-12	RAN#54	R5s110655	0858	-	LTE / SAE ATS Addition of GCF WI-086 EUTRA-UTRA Idle Mode test case	9.1.0	9.2.0
2011-12	RAN#54	R5s110653	0859	-	6.2.3.32 Addition of GCF WI-086 EUTRA-UTRA Idle Mode test case	9.1.0	9.2.0
2011-12	RAN#54	R5s110651	0860	-	6.2.3.31 Addition of GCF WI-086 EUTRA-UTRA Idle Mode test case 6.2.2.8	9.1.0	9.2.0
2011-12	RAN#54	R5s110649	0861	-	Addition of GCF WI-086 E-UTRA EMM testcase 9.2.3.2.14	9.1.0	9.2.0
2011-12	RAN#54	R5s110647	0862	-	Addition of GCF WI-086 E-UTRA EMM testcase 9.2.2.1.10	9.1.0	9.2.0
2011-12	RAN#54	R5s110666	0863	-	Correction to GCF WI-081 EUTRA MAC Testcase 7.1.4.14	9.1.0	9.2.0
2011-12	RAN#54	R5s110602	0864	-	Removal of SRB0 from SS SRB / DRB handling functions	9.1.0	9.2.0
2011-12	RAN#54	R5s110659	0865	-	Correction to GCF WI-081 EUTRA RAB test cases 12.3.x	9.1.0	9.2.0
2011-12	RAN#54	R5s110682	0866	-	Correction to Type Def. in LTE/SAE ATS	9.1.0	9.2.0
2011-12	RAN#54	R5s110680	0867	-	LTE_TDD: Addition of GCF WI-091 EUTRA Idle mode testcase	9.1.0	9.2.0
2011-12	RAN#54	R5s110678	0868	-	6.1.1.3  LTE_TDD: Addition of GCF WI-091 EUTRA Idle mode testcase	9.1.0	9.2.0
2011-12	RAN#54	R5s110676	0869	-	6.1.1.4  LTE_TDD: Addition of GCF WI-091 EUTRA Idle mode testcase	9.1.0	9.2.0
2011-12	RAN#54	R5s110675	0870	-	6.1.1.2  Corrections to GCF WI82 ESM test case 10.5.3	9.1.0	9.2.0
2011-12	RAN#54	R5s110674	0871	-	Correction to GCF WI-081 EUTRA RRC Testcase 8.1.2.13	9.1.0	9.2.0
2011-12	RAN#54	R5s110673	0872	-	Corrections to GCF WI82 ESM test case 10.3.1	9.1.0	9.2.0
2011-12	RAN#54	R5s110645	0873	-	Corrections to GCF WI82 ESM test case 10.9.1	9.1.0	9.2.0
2011-12	RAN#54	R5s110646	0874	-	Correction to GCF WI81 Idle Mode test case 6.1.2.14	9.1.0	9.2.0
2011-12	RAN#54	R5s110688	0875	-	Correction to EMM test case 9.2.3.1.1	9.1.0	9.2.0
2011-12	RAN#54	R5s110685	0876	-	Correction required to EMM test case 9.2.3.2.1a	9.1.0	9.2.0
2011-12	RAN#54	R5s110695	0877	-	Correction to Multi-Layer test case 13.1.2	9.1.0	9.2.0
2011-12	RAN#54	R5s110697	0878	-	Correction to EUTRA MAC test case 7.1.7.1.5 and 7.1.7.1.6	9.1.0	9.2.0
2011-12	RAN#54	R5s110694	0879	-	Correction to EMM test case 9.2.2.1.3	9.1.0	9.2.0

Date	TSG #	TSG Doc.	CR	Rev	Subject/Comment	Old	New
2011-12	RAN#54	R5s110687	0880	-	Correction to GCF WI-081 EUTRA MAC test case 7.1.3.9	9.1.0	9.2.0
2011-12	RAN#54	R5s110690	0881	-	Addition of GCF WI-086 EUTRA-UTRA Idle Mode test case 6.2.1.3	9.1.0	9.2.0
2011-12	RAN#54	R5s110696	0882	-	Correction to Idle mode test case 6.2.2.6	9.1.0	9.2.0
2011-12	RAN#54	R5s110699	0883	-	Addition of GCF WI-087 EUTRA RRC test case 8.3.3.3	9.1.0	9.2.0
2011-12	RAN#54	R5s110702	0884	-	Correction to EMM test case 9.3.1.6	9.1.0	9.2.0
2011-12	RAN#54	R5s110701	0885	-	Correction to EMM test case 9.3.1.17	9.1.0	9.2.0
2011-12	RAN#54	R5s110698	0886	-	Correction to EUTRA MAC test cases 7.1.6.1 and 7.1.6.2	9.1.0	9.2.0
2011-12	RAN#54	R5s110705	0887	-	Correction to EMM test case 9.2.3.2.14	9.1.0	9.2.0
2011-12	RAN#54	R5s110683	0888	-	Addition of GCF WI-086 EUTRA-UTRA (HSPA) RRC test case 8.4.1.4	9.1.0	9.2.0
2011-12	RAN#54	R5s110710	0889	-	Correction to EMM test case 9.2.1.1.24	9.1.0	9.2.0
2011-12	RAN#54	R5s110709	0890	-	Correction to EUTRA MAC test cases 7.1.7.1.1, 7.1.7.1.2, 7.1.7.1.3, 7.1.7.1.4, 7.1.7.1.5, 7.1.7.1.6 and 7.1.7.2.1 for LTE band 25	9.1.0	9.2.0
2011-12	RAN#54	R5s110708	0891	-	Correction to EUTRA RRC test case 8.1.2.8	9.1.0	9.2.0
2011-12	RAN#54	R5s110707	0892	-	Correction to RRC test case 8.2.4.8	9.1.0	9.2.0
2011-12	RAN#54	R5s110706	0893	-	Correction to MAC test case 7.1.2.3	9.1.0	9.2.0
2011-12	RAN#54	R5s110692	0894	-	Correction to EMM test cases 9.2.1.1.20 and 9.2.1.1.26	9.1.0	9.2.0
2011-12	RAN#54	R5s110693	0895	-	Correction to MAC test case 7.1.4.5	9.1.0	9.2.0
2011-12	RAN#54	R5s110718	0896	-	Addition of GCF WI-086 E-UTRA EMM testcase 9.2.3.2.13	9.1.0	9.2.0
2011-12	RAN#54	R5s110724	0898	-	Addition of GCF WI 88 EUTRA test case 8.3.2.6	9.1.0	9.2.0
2011-12	RAN#54	R5s110721	0899	-	Addition of GCF WI 87 EUTRA test case 8.3.2.1	9.1.0	9.2.0
2011-12	RAN#54	R5s110720	0900	-	Correction of LTE GERAN test cases	9.1.0	9.2.0
2012-03	RAN#55	R5-120721	0901	-	Routine maintenance and updates for EUTRA test model	9.2.0	9.3.0
2012-03	RAN#55	R5s110667	0971	-	Addition of GCF WI-081 E-UTRA ETWS testcase 14.1	9.2.0	9.3.0
2012-03	RAN#55	R5s110726	0970	-	Addition of GCF WI 86 EMM Test Case 9.2.3.3.1	9.2.0	9.3.0
2012-03	RAN#55	R5s110731	0960	-	Correction to GCF WI-082 EMM test case 9.2.2.1.6	9.2.0	9.3.0
2012-03	RAN#55	R5s110737	0968	-	Correction to EMM test case 9.2.2.1.6	9.2.0	9.3.0
2012-03	RAN#55	R5s110738	0969	-	Correction to EUTRA RRC test case 8.3.3.2	9.2.0	9.3.0
2012-03	RAN#55	R5s110739	0967	-	Correction to EUTRA MAC TBS test cases	9.2.0	9.3.0
2012-03	RAN#55	R5s110740	0966	-	Correction to EUTRA MAC test cases	9.2.0	9.3.0
2012-03	RAN#55	R5s110741	0965	-	Correction to GCF WI-088 Inter-RAT cell selection test cases 6.2.2.3 & 6.2.2.4	9.2.0	9.3.0
2012-03	RAN#55	R5s110742	0978	-	Types mismatch in f_UTRAN_CellInfo_GetNMO	9.2.0	9.3.0
2012-03	RAN#55	R5s110743	0974	-	Correction to EUTRA test cases to configure measurement gaps	9.2.0	9.3.0
2012-03	RAN#55	R5s110744	0964	-	Correction to EMM test cases	9.2.0	9.3.0
2012-03	RAN#55	R5s110746	0963	-	Correction to EUTRA RRC test cases 8.2.1.5 and 8.2.1.6	9.2.0	9.3.0
2012-03	RAN#55	R5s110747	0962	-	Addition of GCF WI 86,87 EUTRA test case 9.2.1.2.1b	9.2.0	9.3.0
2012-03	RAN#55	R5s110749	0977	-	Modification of template cas_RL_Modify_DPCHInfo_FDD	9.2.0	9.3.0
2012-03	RAN#55	R5s110750	0973	-	Correction to SMS over SG test cases 11.1.1 and 11.1.2	9.2.0	9.3.0

Date	TSG #	TSG Doc.	CR	Rev	Subject/Comment	Old	New
2012-03	RAN#55	R5s110751	0972	-	Correction to SMS over SG test cases 11.1.3 and 11.1.4	9.2.0	9.3.0
2012-03	RAN#55	R5s110752	0976	-	Correction to f_UTRAN_RB_SetUp	9.2.0	9.3.0
2012-03	RAN#55	R5s110753	0913	-	Correction to calls to f_EUTRA_SetSIB6_InterFreqCarrierFreqList_F8	9.2.0	9.3.0
2012-03	RAN#55	R5s110754	0975	-	Correction to GCF WI-086 Inter-RAT Handover testcases 8.4.1.2 & 8.4.1.4	9.2.0	9.3.0
2012-03	RAN#55	R5s110757	0914	-	Correction to f_EUTRA_TAU_Check	9.2.0	9.3.0
2012-03	RAN#55	R5s110759	0912	-	Addition of GCF WI 81 EUTRA test case 14.2	9.2.0	9.3.0
2012-03	RAN#55	R5s110761	0961	-	Addition of GCF WI 81 EUTRA test case 14.1	9.2.0	9.3.0
2012-03	RAN#55	R5s110763	0911	-	Addition of GCF WI87 EUTRA Idle Mode test case 6.2.3.1	9.2.0	9.3.0
2012-03	RAN#55	R5s110765	0910	-	Addition of EUTRA test case 8.3.1.9a	9.2.0	9.3.0
2012-03	RAN#55	R5s110767	0909	-	Addition of EUTRA test case 8.3.1.11a	9.2.0	9.3.0
2012-03	RAN#55	R5s110771	0908	-	Correction to UTRA RRC establishment cause and check of UTRA QoS params	9.2.0	9.3.0
2012-03	RAN#55	R5s110773	0907	-	Corrections to IPv6	9.2.0	9.3.0
2012-03	RAN#55	R5s110776	0924	-	Correction to LTE wk49 ATS	9.2.0	9.3.0
2012-03	RAN#55	R5s110777	0905	-	Regression CR for EUTRA EMM Testcases for D11wk49 ATS	9.2.0	9.3.0
2012-03	RAN#55	R5s110778	0906	-	Correction to GCF WI-082 EUTRA ESM Testcases 10.8.5, 10.8.6,	9.2.0	9.3.0
2012-03	RAN#55	R5s110779	0904	-	10.9.1  Correction to GCF WI-086 EUTRA Idle Mode Testcases 6.2.3.31	9.2.0	9.3.0
2012-03	RAN#55	R5s110782	0934	-	Correction to UTRAN SIB segmentation	9.2.0	9.3.0
2012-03	RAN#55	R5s110783	0933	-	Correction to GCF WI-081 EUTRA Idle Mode Testcase 6.1.2.13	9.2.0	9.3.0
2012-03	RAN#55	R5s110785	0903	-	Correction to GCF WI-081 RLC test cases 7.2.3.10 and 7.2.3.13	9.2.0	9.3.0
2012-03	RAN#55	R5s110787	0932	-	Correction to GCF WI-086 EUTRA Multi Layer Testcase 13.1.2	9.2.0	9.3.0
2012-03	RAN#55	R5s110788	0931	-	Correction to GCF WI-086 EUTRA RRC Testcase 8.4.1.4 and	9.2.0	9.3.0
2012-03	RAN#55	R5s110789	0930	-	8.4.12 Correction to GCF WI-082 EUTRA EMM Testcase 9.2.3.1.26	9.2.0	9.3.0
2012-03	RAN#55	R5s110790	0929	-	Correction to GCF WI-081 EUTRA RRC Testcase 8.3.1.7	9.2.0	9.3.0
2012-03	RAN#55	R5s110791	0928	-	Addition of GCF WI-086 E-UTRA EMM testcase 9.2.3.1.6	9.2.0	9.3.0
2012-03	RAN#55	R5s110801	0927	-	Addition of GCF WI-086 E-UTRA EMM testcase 9.2.3.3.4	9.2.0	9.3.0
2012-03	RAN#55	R5s120002	0926	-	Correction to function fl_RequestPDPContext	9.2.0	9.3.0
2012-03	RAN#55	R5s120003	0925	-	Correction to GCF WI-081 testcase 8.3.1.7	9.2.0	9.3.0
2012-03	RAN#55	R5s120006	0923	-	Correction to GCF WI-086 EUTRA RRC Testcase 8.3.3.2	9.2.0	9.3.0
2012-03	RAN#55	R5s120007	0948	-	LTE_TDD: Addition of GCF WI-091 EUTRA RRC testcase 8.2.1.5	9.2.0	9.3.0
2012-03	RAN#55	R5s120009	0947	-	Addition of GCF WI 81 EUTRA MAC test case 7.1.4.7a	9.2.0	9.3.0
2012-03	RAN#55	R5s120011	0946	-	LTE_TDD: Addition of GCF WI-091 EUTRA MAC testcase 7.1.4.7a	9.2.0	9.3.0
2012-03	RAN#55	R5s120013	0945	-	Addition of GCF WI 82 EMM Test Case 9.2.1.1.18	9.2.0	9.3.0
2012-03	RAN#55	R5s120016	0922	-	Addition of GCF WI87 EUTRA Idle Mode test case 6.2.3.14	9.2.0	9.3.0
2012-03	RAN#55	R5s120019	0921	-	Correction to EUTRA Idle Mode test case 6.2.1.3	9.2.0	9.3.0
2012-03	RAN#55	R5s120020	0920	-	Correction to EUTRA Idle Mode test case 6.1.2.13	9.2.0	9.3.0
2012-03	RAN#55	R5s120021	0919	-	Correction to EUTRA RRC test case 8.3.2.6	9.2.0	9.3.0
2012-03	RAN#55	R5s120022	0918	-	Correction to EMM test cases 9.2.2.2.2 and 9.3.2.2a	9.2.0	9.3.0

Date	TSG#	TSG Doc.	CR	Rev	Subject/Comment	Old	New
2012-03	RAN#55	R5s120023	0917	-	Correction to MAC test case 7.1.4.12	9.2.0	9.3.0
2012-03	RAN#55	R5s120024	0915	-	Correction to EUTRA RRC test cases 8.2.1.5	9.2.0	9.3.0
2012-03	RAN#55	R5s120025	0916	-	Addition of GCF WI-087 E-UTRA PLMN Selection testcase 6.2.1.4	9.2.0	9.3.0
2012-03	RAN#55	R5s120027	0944	-	Addition of GCF WI87 EUTRA Idle Mode test case 6.2.1.6	9.2.0	9.3.0
2012-03	RAN#55	R5s120029	0943	-	Addition of GCF WI-088 EUTRA-1xRTT test case 6.2.3.10	9.2.0	9.3.0
2012-03	RAN#55	R5s120033	0942	-	Correction to EUTRA RRC test cases 8.3.1.11	9.2.0	9.3.0
2012-03	RAN#55	R5s120034	0941	-	Correction to EMM test case 9.2.3.1.4	9.2.0	9.3.0
2012-03	RAN#55	R5s120035	0940	-	Correction to RLC test case 7.2.3.8 and MAC test case 7.1.7.2.1	9.2.0	9.3.0
2012-03	RAN#55	R5s120036	0939	-	Correction to GCF WI-081 EUTRA RRC Testcase 8.2.4.4	9.2.0	9.3.0
2012-03	RAN#55	R5s120037	0982	-	Addition of GCF WI-081 EUTRA MAC test case 7.1.8.1	9.2.0	9.3.0
2012-03	RAN#55	R5s120039	0938	-	Correction to EUTRA test cases 8.3.1.9 and 8.3.1.10	9.2.0	9.3.0
2012-03	RAN#55	R5s120040	0937	-	Correction to EUTRA MAC test cases 7.1.7.2.1, 7.1.6.1 and 7.1.6.2	9.2.0	9.3.0
2012-03	RAN#55	R5s120048	0936	-	Correction to EUTRA RRC test cases 8.3.3.2 and 8.3.3.3	9.2.0	9.3.0
2012-03	RAN#55	R5s120049	0935	-	Correction to GCF WI-086 Multi-Layer test case 13.1.2	9.2.0	9.3.0
2012-03	RAN#55	R5s120050	0953	-	Correction to GERAN modules in LTE ATS_wk49	9.2.0	9.3.0
2012-03	RAN#55	R5s120051	0952	-	Correction to GCF WI-088 EUTRA-HRPD test case 6.2.2.3	9.2.0	9.3.0
2012-03	RAN#55	R5s120052	0951	-	Correction to EUTRA_Measurement_Specific_Templates in LTE ATS wk49	9.2.0	9.3.0
2012-03	RAN#55	R5s120053	0954	-	Correction to GCF WI-081 EUTRA RRC Testcase 9.2.3.1.16	9.2.0	9.3.0
2012-03	RAN#55	R5s120054	0955	-	Addition of GCF WI 81 EUTRA MAC test case 7.1.3.2	9.2.0	9.3.0
2012-03	RAN#55	R5s120056	0950	-	Correction to TLLI deletion at GPRS detach	9.2.0	9.3.0
2012-03	RAN#55	R5s120057	0949	-	Correction to GCF WI-085 Interband test case 6.1.2.5 and 8.2.4.9	9.2.0	9.3.0
2012-03	RAN#55	R5s120059	0981	-	LTE_TDD Addition of GCF WI-091 EUTRA MAC test case 7.1.8.1	9.2.0	9.3.0
2012-03	RAN#55	R5s120061	0958	-	Correction to GCF WI-082 EUTRA NAS test case 9.2.1.1.7	9.2.0	9.3.0
2012-03	RAN#55	R5s120062	0957	-	Correction to GCF WI-081 EUTRA RRC test cases 8.5.1.2 and 8.5.1.4	9.2.0	9.3.0
2012-03	RAN#55	R5s120065	0956	-	Correction to EUTRA Idle Mode test cases 6.1.1.3, 6.1.2.7	9.2.0	9.3.0
2012-03	RAN#55	R5s120067	0959	-	Correction to EMM testcase 9.2.3.3.4	9.2.0	9.3.0
2012-03	RAN#55	R5s120068	0990	-	Addition of GCF WI-086 UTRAN-EUTRA RRC test case 8.1.3.7	9.2.0	9.3.0
2012-03	RAN#55	R5s120070	0989	-	Addition of GCF WI-086 UTRAN-EUTRA Multi-Layer test case 13.1.4	9.2.0	9.3.0
2012-03	RAN#55	R5s120072	0979	-	Correction to EMM testcase 9.2.1.2.1b	9.2.0	9.3.0
2012-03	RAN#55	R5s120073	0980	-	Correction to EutraBand_Type	9.2.0	9.3.0
2012-03	RAN#55	R5s120074	0983	-	Addition of GCF WI-088 EUTRA-1xRTT RRC test case 8.1.3.10	9.2.0	9.3.0
2012-03	RAN#55	R5s120076	0987	-	Correction to ICMPv6 template in LTE/SAE ATS_12wk05	9.2.0	9.3.0
2012-03	RAN#55	R5s120077	0984	-	Correction to EMM testcases 9.2.3.1.17 and 9.2.3.1.19	9.2.0	9.3.0
2012-03	RAN#55	R5s120078	0988	-	Correction to EUTRA Idle Mode test case 6.1.1.2	9.2.0	9.3.0
2012-03	RAN#55	R5s120079	0986	-	Correction to GCF WI-082 EMM test case 9.2.1.2.3	9.2.0	9.3.0
2012-03	RAN#55	R5s120080	0985	-	Correction to GCF WI-082 ESM test case 10.8.7	9.2.0	9.3.0
2012-03	RAN#55	RP-120188	0902	-	CR to 36.523-3: Add new verified and e-mail agreed TTCN test cases in the TC lists in 36.523-3 (prose), Annex A	9.2.0	9.3.0

Date	TSG #	TSG Doc.	CR	Rev	Subject/Comment	Old	New
2012-06	RAN#56	R5-121777	0991	-	Update of Timing parameters of E-UTRAN TDD cells	9.3.0	9.4.0
2012-06	RAN#56	R5s120082	1156	-	Correction to EUTRA RRC test case 8.3.2.6	9.3.0	9.4.0
2012-06	RAN#56	R5s120083	1155	-	Correction to EUTRA MAC testcase 7.1.4.14	9.3.0	9.4.0
2012-06	RAN#56	R5s120084	1154	-	Correction to EMM testcase 9.2.1.1.25	9.3.0	9.4.0
2012-06	RAN#56	R5s120086	1153	-	Addition of GCF WI 86 Multilayer test case 13.1.15	9.3.0	9.4.0
2012-06	RAN#56	R5s120088	1152	-	Correction to EUTRA MAC test cases 7.1.4.7a	9.3.0	9.4.0
2012-06	RAN#56	R5s120089	1150	-	Correction to EMM testcase 9.2.3.1.23	9.3.0	9.4.0
2012-06	RAN#56	R5s120090	1149	-	Correction to EUTRA Idle mode test case 6.2.3.14	9.3.0	9.4.0
2012-06	RAN#56	R5s120091	1151	-	Correction to EUTRA Idle mode test case 6.2.3.1	9.3.0	9.4.0
2012-06	RAN#56	R5s120095	1148	-	Correction to EUTRA testcases	9.3.0	9.4.0
2012-06	RAN#56	R5s120096	1147	-	Correction to EMM test case 9.2.3.2.17	9.3.0	9.4.0
2012-06	RAN#56	R5s120097	1146	-	Correction to LTE IRAT test cases	9.3.0	9.4.0
2012-06	RAN#56	R5s120098	1145	-	Correction to UTRAN Component in LTE ATS_12wk05	9.3.0	9.4.0
2012-06	RAN#56	R5s120099	1142	-	Correction to EUTRA Test Case 8.2.1.5 and 8.2.1.6	9.3.0	9.4.0
2012-06	RAN#56	R5s120100	1143	-	Correction to EUTRA EMM test case 9.2.1.2.11	9.3.0	9.4.0
2012-06	RAN#56	R5s120101	1144	-	Correction to DCI2 configuration	9.3.0	9.4.0
2012-06	RAN#56	R5s120102	1141	-	Addition of GCF WI-081 EUTRA Idle Mode test case 6.3.1	9.3.0	9.4.0
2012-06	RAN#56	R5s120104	1139	-	Correction to GCF WI-082 EMM test case 9.2.3.1.17	9.3.0	9.4.0
2012-06	RAN#56	R5s120106	1140	-	Correction to GERAN paging group calculation in LTE	9.3.0	9.4.0
2012-06	RAN#56	R5s120109	1138	-	ATS_12wk05 Addition of GCF WI-082 EMM test case 9.2.3.1.9	9.3.0	9.4.0
2012-06	RAN#56	R5s120111	1136	-	Addition of GCF WI-086 EUTRA –UTRAN test case 13.1.16	9.3.0	9.4.0
2012-06	RAN#56	R5s120113	1137	-	Addition of GCF WI-086 EUTRA <>UTRA testcase 13.4.2.1	9.3.0	9.4.0
2012-06	RAN#56	R5s120115	1134	-	Addition of EUTRA Hybrid CSG Cell test case 6.4.1	9.3.0	9.4.0
2012-06	RAN#56	R5s120117	1135	-	Addition of GCF WI-086 EUTRA <>UTRA testcase 13.1.5	9.3.0	9.4.0
2012-06	RAN#56	R5s120119	1108	-	Regression CR for LTE wk09 ATS	9.3.0	9.4.0
2012-06	RAN#56	R5s120121	1133	-	Correction to TA transmission in wk09 TTCN	9.3.0	9.4.0
2012-06	RAN#56	R5s120122	1131	-	Correction to GCF WI-086 UTRAN-EUTRA test case 6.2.2.8	9.3.0	9.4.0
2012-06	RAN#56	R5s120124	1132	-	Correction to EUTRA RRC test case 8.1.1.3	9.3.0	9.4.0
2012-06	RAN#56	R5s120125	1130	-	Correction to EMM testcase 9.2.1.1.23, 9.2.3.2.4, 9.2.3.2.14,	9.3.0	9.4.0
2012-06	RAN#56	R5s120127	1126	-	9.2.3.2.2, 9.2.3.2.17 Correction to GCF WI-086 EUTRA-UTRAN test case 9.2.3.3.4	9.3.0	9.4.0
2012-06	RAN#56	R5s120129	1128	-	Correction to the implementation of SI 2 quarter message	9.3.0	9.4.0
2012-06	RAN#56	R5s120130	1129	-	Correction to WI-081 EUTRA Idle Mode Testcase 6.1.2.13	9.3.0	9.4.0
2012-06	RAN#56	R5s120132	1127	-	Correction to WI-086 EUTRA EMM Testcase 9.2.1.1.11	9.3.0	9.4.0
2012-06	RAN#56	R5s120133	1124	-	Correction to GCF WI-086 EUTRA EMM Testcase 9.2.1.2.11	9.3.0	9.4.0
2012-06	RAN#56	R5s120134	1125	-	Correction to EUTRA Auxiliary Functions in LTE/SAE ATS_12wk09	9.3.0	9.4.0
2012-06	RAN#56	R5s120135	1123	-	Correction to GCF WI-081 EUTRA MAC test cases 7.1.7.x	9.3.0	9.4.0
2012-00				1	i e e e e e e e e e e e e e e e e e e e		1

Date	TSG #	TSG Doc.	CR	Rev	Subject/Comment	Old	New
2012-06	RAN#56	R5s120137	1122	-	Correction to GCF WI-086 EUTRA EMM Testcase 9.2.3.3.1	9.3.0	9.4.0
2012-06	RAN#56	R5s120138	1121	-	Correction to GCF WI-86 EUTRA RRC Testcase 8.4.1.2 and 8.4.1.4	9.3.0	9.4.0
2012-06	RAN#56	R5s120139	1109	-	Addition of GCF WI-086 EUTRA <>UTRA testcase 13.3.2.1	9.3.0	9.4.0
2012-06	RAN#56	R5s120141	1119	-	Correction to UTRAN function f_UTRAN_GMM_RAU	9.3.0	9.4.0
2012-06	RAN#56	R5s120142	1118	-	Correction to f_EUTRA_IdleUpdated_Step14_15	9.3.0	9.4.0
2012-06	RAN#56	R5s120143	1117	-	Correction to GCF WI-086 EUTRA-UTRAN test case 9.2.3.2.9	9.3.0	9.4.0
2012-06	RAN#56	R5s120144	1116	-	LTE_TDD: Addition of GCF WI-091 EUTRA MAC testcase 7.1.4.14	9.3.0	9.4.0
2012-06	RAN#56	R5s120146	1115	-	Addition of EUTRA Idle Mode testcase 6.1.2.7a	9.3.0	9.4.0
2012-06	RAN#56	R5s120148	1112	-	Addition of EUTRA Idle Mode testcase 6.1.2.8a	9.3.0	9.4.0
2012-06	RAN#56	R5s120150	1111	-	Addition of GCF WI-091 EUTRA Idle Mode testcase 6.1.2.9a	9.3.0	9.4.0
2012-06	RAN#56	R5s120152	1114	-	Addition of EUTRA Idle Mode testcase 6.1.1.2a	9.3.0	9.4.0
2012-06	RAN#56	R5s120154	1113	-	Addition of EUTRA Idle Mode testcase 6.1.1.3b	9.3.0	9.4.0
2012-06	RAN#56	R5s120156	1110	-	Addition of EMM EUTRA <>UTRA testcase 9.2.1.2.1d	9.3.0	9.4.0
2012-06	RAN#56	R5s120158	1106	-	Addition of EUTRA Idle Mode testcase 6.1.1.6a	9.3.0	9.4.0
2012-06	RAN#56	R5s120160	1107	-	Addition of EUTRA Idle Mode testcase 6.1.1.1b	9.3.0	9.4.0
2012-06	RAN#56	R5s120162	1105	-	Correction to EMM test case 9.2.1.2.15	9.3.0	9.4.0
2012-06	RAN#56	R5s120165	1102	-	LTE_TDD: Addition of GCF WI-097 EUTRA Idle mode test case	9.3.0	9.4.0
2012-06	RAN#56	R5s120167	1103	-	6.2.1.4  LTE_TDD: Addition of GCF WI-097 EUTRA Idle mode test case	9.3.0	9.4.0
2012-06	RAN#56	R5s120169	1104	-	6.2.2.6  LTE_TDD: Addition of GCF WI-097 EUTRA Idle mode test case 6.2.3.14	9.3.0	9.4.0
2012-06	RAN#56	R5s120173	1101	-	LTE_TDD: Addition of EUTRA Idle mode test case 6.1.1.3b	9.3.0	9.4.0
2012-06	RAN#56	R5s120175	1100	-	LTE_TDD: Addition of EUTRA Idle mode test case 6.1.2.7a	9.3.0	9.4.0
2012-06	RAN#56	R5s120178	1032	-	Baseline upgrade of LTE ATS to March-12 in Rel-10	9.3.0	9.4.0
2012-06	RAN#56	R5s120179	1099	-	LTE_TDD: Addition of GCF WI-097 EUTRA Idle mode test case	9.3.0	9.4.0
2012-06	RAN#56	R5s120181	1097	-	6.2.1.6  LTE_TDD: Addition of GCF WI-097 EUTRA Idle mode test case	9.3.0	9.4.0
2012-06	RAN#56	R5s120183	1098	-	6.2.2.2  LTE_TDD: Addition of GCF WI-097 EUTRA Idle mode test case	9.3.0	9.4.0
2012-06	RAN#56	R5s120185	1093	-	6.2.3.1 LTE_TDD: Addition of GCF WI-092 EMM test case 9.2.1.1.12	9.3.0	9.4.0
2012-06	RAN#56	R5s120187	1094	-	LTE_TDD: Addition of GCF WI-092 EMM test case 9.2.3.1.10	9.3.0	9.4.0
2012-06	RAN#56	R5s120189	1095	-	LTE_TDD: Addition of GCF WI-092 EMM test case 9.2.3.1.11	9.3.0	9.4.0
2012-06	RAN#56	R5s120191	1096	-	LTE_TDD: Addition of GCF WI-092 EMM test case 9.2.3.1.12	9.3.0	9.4.0
2012-06	RAN#56	R5s120193	1091	-	LTE_TDD: Addition of GCF WI-092 EMM test case 9.3.1.4	9.3.0	9.4.0
2012-06	RAN#56	R5s120195	1092	-	LTE_TDD: Addition of GCF WI-092 EMM test case 9.3.1.5	9.3.0	9.4.0
2012-06	RAN#56	R5s120197	1090	-	Correction to EUTRA test case 7.1.4.12	9.3.0	9.4.0
2012-06	RAN#56	R5s120198	1089	-	Addition of GCF WI 81 EUTRA MAC test case 7.1.4.2	9.3.0	9.4.0
2012-06	RAN#56	R5s120200	1088	-	Correction to EUTRA test case 7.1.3.2	9.3.0	9.4.0
2012-06	RAN#56	R5s120201	1087	-	Correction to GCF WI-081 EUTRA RRC test case 8.2.1.5	9.3.0	9.4.0
2012-06	RAN#56	R5s120202	1085	-	LTE_TDD: Addition of GCF WI-092 EMM test case 9.2.1.1.11	9.3.0	9.4.0
2012-06	RAN#56	R5s120204	1086	-	LTE_TDD: Addition of GCF WI-092 EMM test case 9.2.3.1.18	9.3.0	9.4.0

2012-06   RANISS6   R55120205 (1004   Update of default bandwidth for signalling conformance tests in E-   9.3.0   9.4.0	Date	TSG #	TSG Doc.	CR	Rev	Subject/Comment	Old	New
2012-06   RANISS6   R55120207   1063   Correction to GCF WI-098 FIRCE test case 8.1.3.8   9.30   9.4	2012-06	RAN#56	R5s120206	1084	-		9.3.0	9.4.0
2012-06 RAN#56 R5s120210 1080 - Correction to GCF Wi-082 EMM test case 8.2.4.9 9.3.0 9.4.0 2012-06 RAN#56 R5s120211 1079 - Correction to EMM testcase 9.2.3.1.26 9.3.0 9.4.0 2012-06 RAN#56 R5s120212 1076 - Correction to EMM testcase 9.2.3.2.1a 9.3.0 9.4.0 2012-06 RAN#56 R5s120212 1076 - Correction to EMM testcase 9.2.3.2.1a 9.3.0 9.4.0 2012-06 RAN#56 R5s120213 1077 - Correction to EMM testcase 9.2.2.1.8 9.3.0 9.4.0 2012-06 RAN#56 R5s120214 1076 - LTE_TDD: Addition of GCF Wi-082 EMM test case 9.2.3.1.16 9.3.0 9.4.0 2012-06 RAN#56 R5s120216 1075 - Correction to EMM testcase 9.2.3.1.16 9.3.0 9.4.0 2012-06 RAN#56 R5s120218 1075 - Correction to EMM testcase 9.2.3.1.16 9.3.0 9.4.0 2012-06 RAN#56 R5s120218 1075 - Correction to GCF Wi-082 EMM test case 9.2.3.1.1 9.3.0 9.4.0 2012-06 RAN#56 R5s120219 1070 - Addition of GCF Wi-082 EMM test case 9.2.3.1.1 9.3.0 9.4.0 2012-06 RAN#56 R5s120221 1070 - Addition of GCF Wi-087 EMM testcase 9.2.3.1.1 9.3.0 9.4.0 2012-06 RAN#56 R5s120221 1070 - Addition of GCF Wi-087 EMM testcase 9.2.3.1.1 9.3.0 9.4.0 2012-06 RAN#56 R5s120221 1070 - Addition of GCF Wi-087 EMM test case 9.2.3.1.5 9.3.0 9.4.0 2012-06 RAN#56 R5s120221 1070 - Addition of GCF Wi-087 EMM test case 9.2.3.1.9 9.3.0 9.4.0 2012-06 RAN#56 R5s120221 1080 - Correction to default Packet Application type 9.3.0 9.4.0 2012-06 RAN#56 R5s120228 1066 - Addition of GCF Wi-082 EMM test case 9.2.3.2.1c 9.3.0 9.4.0 2012-06 RAN#56 R5s120230 1067 - Addition of GCF Wi-082 EMM test case 9.2.3.2.1c 9.3.0 9.4.0 2012-06 RAN#56 R5s120231 1060 - Addition of GCF Wi-082 EMM test case 9.2.3.2.16 9.3.0 9.4.0 2012-06 RAN#56 R5s120231 1060 - Addition of GCF Wi-082 EMM test case 9.2.3.2.16 9.3.0 9.4.0 2012-06 RAN#56 R5s120234 1066 - Addition of GCF Wi-082 EMM test case 9.2.3.2.16 9.3.0 9.4.0 2012-06 RAN#56 R5s120234 1066 - Addition of GCF Wi-082 EMM test case 9.2.3.2.2 9.3.0 9.4.0 2012-06 RAN#56 R5s120234 1066 - LTE_TDD: Addition of GCF Wi-087 EMM test case 9.2.1.2.7 9.3.0 9.4.0 2012-06 RAN#56 R5s120234 1065 - LTE_TDD: Addition of GCF Wi-087 EMM test cas	2012-06	RAN#56	R5s120207	1083	-		9.3.0	9.4.0
2012-06 RAN#56 R5s120210 1080	2012-06	RAN#56	R5s120208	1082	-	Correction to EUTRA test case 8.1.3.8	9.3.0	9.4.0
2012-06   RAN#56   R5s120211   1079   Correction to GCF WI-082 EMM test case 9.2.3.1.26   9.3.0   9.4.0	2012-06	RAN#56	R5s120209	1081	-	Correction to GCF WI-085 Interband test case 8.2.4.9	9.3.0	9.4.0
2012-06   RAN#56   R5s120212   1078   - Correction to EMM testcase 9.2.3.2.1a   9.3.0   9.4.0	2012-06	RAN#56	R5s120210	1080	-	Correction to EMM testcase 9.2.3.3.5	9.3.0	9.4.0
2012-06   RAN#56   R5s120213   1077   Correction to EMM test case 9.2.2.1.8   9.3.0   9.4.0	2012-06	RAN#56	R5s120211	1079	-	Correction to GCF WI-082 EMM test case 9.2.3.1.26	9.3.0	9.4.0
2012-06   RAN#56   R5s120214   1076	2012-06	RAN#56	R5s120212	1078	-	Correction to EMM testcase 9.2.3.2.1a	9.3.0	9.4.0
Correction to GCF Wi-082 EMM test case 9.2.3.1.16   9.3.0   9.4.0	2012-06	RAN#56	R5s120213	1077	-	Correction to EMM test case 9.2.2.1.8	9.3.0	9.4.0
2012-06 RAN#56 R6s12021 1070 - Addition of GCF WI-087 EMM testcase 9.2.3.4.1 9.3.0 9.4.0 2012-06 RAN#56 R6s120221 1070 - Addition of GCF WI-087 EMM testcase 6.2.3.15 9.3.0 9.4.0 2012-06 RAN#56 R6s120221 1070 - Addition of GCF WI-082 EMM test case 6.2.3.15 9.3.0 9.4.0 2012-06 RAN#56 R6s120221 1070 - Correction to default Packet Application type 9.3.0 9.4.0 2012-06 RAN#56 R6s120224 1071 - Correction to GCF WI-082 EMM test case 9.2.3.1.9 9.3.0 9.4.0 2012-06 RAN#56 R6s120227 1099 - Correction to GCF WI-082 EMM test case 9.2.3.1.9 9.3.0 9.4.0 2012-06 RAN#56 R6s120228 1068 - Addition of GCF WI-082 EMM test case 9.2.3.1.20 9.3.0 9.4.0 2012-06 RAN#56 R6s120232 1066 - Addition of GCF WI-082 EMM test case 9.2.3.1.20 9.3.0 9.4.0 2012-06 RAN#56 R6s120232 1066 - Addition of GCF WI-082 EMM test case 9.2.3.1.20 9.3.0 9.4.0 2012-06 RAN#56 R6s120232 1066 - Addition of GCF WI-082 EMM test case 9.2.3.1.20 9.3.0 9.4.0 2012-06 RAN#56 R6s120234 1064 - LTE_TDD: Addition of GCF WI-097 EMM test case 9.2.1.2.5 9.3.0 9.4.0 2012-06 RAN#56 R6s120234 1064 - LTE_TDD: Addition of GCF WI-097 EMM test case 9.2.1.2.5 9.3.0 9.4.0 2012-06 RAN#56 R6s120233 1062 - LTE_TDD: Addition of GCF WI-097 EMM test case 9.2.1.2.15 9.3.0 9.4.0 2012-06 RAN#56 R6s120234 1065 - Correction to EUTRA-HRPD test case 6.2.3.8 9.3.0 9.4.0 2012-06 RAN#56 R6s120243 1065 - Correction to EUTRA-HRPD test case 6.2.3.8 9.3.0 9.4.0 2012-06 RAN#56 R6s120243 1065 - Correction to EUTRA-HRPD test case 6.2.3.8 9.3.0 9.4.0 2012-06 RAN#56 R6s120243 1065 - Correction to EUTRA-HRPD test case 6.2.3.8 9.3.0 9.4.0 2012-06 RAN#56 R6s120243 1055 - LTE_TDD: Addition of GCF WI-097 EUTRA RRC testcase 8.3.2.1 9.3.0 9.4.0 2012-06 RAN#56 R6s120251 1057 - LTE_TDD: Addition of GCF WI-097 EUTRA RRC testcase 8.3.2.1 9.3.0 9.4.0 2012-06 RAN#56 R6s120251 1057 - LTE_TDD: Addition of GCF WI-097 EUTRA RRC testcase 8.3.2.1 9.3.0 9.4.0 2012-06 RAN#56 R6s120251 1055 - LTE_TDD: Addition of GCF WI-097 EMM test case 9.2.1.2.11 9.3.0 9.4.0 2012-06 RAN#56 R6s120256 1056 - LTE_TDD: Addition of GCF WI-097 EMM test c	2012-06	RAN#56	R5s120214	1076	-	LTE_TDD: Addition of GCF WI-091 EUTRA MAC testcase 7.1.3.2	9.3.0	9.4.0
2012-06   RAN#56   R5s120220   1073   . Correction to the template cs. 508. UplinkPowerControlDedicated_Default cs. 508. UplinkPowerControlOpeControlDedicated_Default cs. 508. UplinkPowerControlOpeC	2012-06	RAN#56	R5s120216	1075	-	Correction to GCF WI-082 EMM test case 9.2.3.1.16	9.3.0	9.4.0
cs_508_UplinkPowerControlDedicated_Default           2012-06         RAN#56         R5s120221         1070         -         Addition of GCF WI-087 EUTRA - GERAN test case 6.2.3.15         3.3.0         9.4.0           2012-06         RAN#56         R5s120223         1072         -         Correction to default Packet Application type         9.3.0         9.4.0           2012-06         RAN#56         R5s120224         1071         -         Correction to GCF WI-082 EMM test case 9.2.3.1.9         9.3.0         9.4.0           2012-06         RAN#56         R5s120227         1069         -         Correction to EUTRA test case 9.2.3.1.9         9.3.0         9.4.0           2012-06         RAN#56         R5s120230         1067         -         Addition of EMM EUTRA → JUTRA testcase 9.2.3.2.1c         9.3.0         9.4.0           2012-06         RAN#56         R5s120230         1066         -         Addition of GCF WI-082 EMM test case 9.2.3.2.10         9.3.0         9.4.0           2012-06         RAN#56         R5s120231         1066         -         LTE_TDD: Addition of GCF WI-087 EMM test case 9.2.1.2.5         9.3.0         9.4.0           2012-06         RAN#56         R5s120231         1063         -         LTE_TDD: Addition of GCF WI-097 EMM test case 9.2.1.2.7         9.3.0	2012-06	RAN#56	R5s120218	1074	-	Addition of GCF WI-087 EMM testcase 9.2.3.4.1	9.3.0	9.4.0
2012-06 RAN#56 R5s120221 1070 - Addition of GCF WI-087 EUTRA - GERÄN test case 6.2.3.15 9.3.0 9.4.0 2012-06 RAN#56 R5s120223 1072 - Correction to default Packet Application type 9.3.0 9.4.0 2012-06 RAN#56 R5s120227 1069 - Correction to EUTRA test case 9.2.3.1.9 9.3.0 9.4.0 2012-06 RAN#56 R5s120228 1068 - Addition of EMM EUTRA → UTRA test case 9.2.3.2.1c 9.3.0 9.4.0 2012-06 RAN#56 R5s120232 1066 - Addition of GCF WI-082 EMM test case 9.2.3.1.20 9.3.0 9.4.0 2012-06 RAN#56 R5s120232 1066 - Addition of GCF WI-082 EMM test case 9.2.3.2.16 9.3.0 9.4.0 2012-06 RAN#56 R5s120238 1063 - LTE_TDD: Addition of GCF WI-097 EMM test case 9.2.1.2.5 9.3.0 9.4.0 2012-06 RAN#56 R5s120238 1062 - LTE_TDD: Addition of GCF WI-097 EMM test case 9.2.1.2.7 9.3.0 9.4.0 2012-06 RAN#56 R5s120234 1064 - LTE_TDD: Addition of GCF WI-097 EMM test case 9.2.1.2.15 9.3.0 9.4.0 2012-06 RAN#56 R5s120238 1062 - LTE_TDD: Addition of GCF WI-097 EMM test case 9.2.1.2.7 9.3.0 9.4.0 2012-06 RAN#56 R5s120244 1060 - Addition of GCF WI-097 EMM test case 9.2.1.2.15 9.3.0 9.4.0 2012-06 RAN#56 R5s120244 1060 - Addition of GCF WI-097 EMM test case 9.2.1.2.15 9.3.0 9.4.0 2012-06 RAN#56 R5s120244 1060 - Addition of GCF WI-097 EMM test case 9.2.1.2.15 9.3.0 9.4.0 2012-06 RAN#56 R5s120246 1059 - LTE_TDD: Addition of GCF WI-097 EMM test case 9.2.1.2.15 9.3.0 9.4.0 2012-06 RAN#56 R5s120246 1059 - LTE_TDD: Addition of GCF WI-097 EMM test case 9.2.3.2.5 9.3.0 9.4.0 2012-06 RAN#56 R5s120250 1047 - Correction to EUTRA-HRPD test case 8.5.4.1 9.3.0 9.4.0 2012-06 RAN#56 R5s120251 1057 - LTE_TDD: Addition of GCF WI-097 EMM test case 9.2.3.2.5 9.3.0 9.4.0 2012-06 RAN#56 R5s120251 1057 - LTE_TDD: Addition of GCF WI-097 EMM test case 9.2.3.2.5 9.3.0 9.4.0 2012-06 RAN#56 R5s120251 1057 - LTE_TDD: Addition of GCF WI-097 EMM test case 9.2.3.2.5 9.3.0 9.4.0 2012-06 RAN#56 R5s120251 1057 - LTE_TDD: Addition of GCF WI-097 EMM test case 9.2.3.2.5 9.3.0 9.4.0 2012-06 RAN#56 R5s120251 1057 - Correction to EMM testcase 9.2.3.2.17 9.3.0 9.4.0 2012-06 RAN#56 R5s120251 1054 - LTE_TDD: Addit	2012-06	RAN#56	R5s120220	1073	-		9.3.0	9.4.0
2012-06 RAN#56 R5s120224 1071 - Correction to GCF WI-082 EMM test case 9.2.3.1.9 9.3.0 9.4.0 2012-06 RAN#56 R5s120227 1069 - Correction to EUTRA test case 6.1.1.4 9.3.0 9.4.0 2012-06 RAN#56 R5s120228 1068 - Addition of EMM EUTRA ⇒UTRA testcase 9.2.3.2.1c 9.3.0 9.4.0 2012-06 RAN#56 R5s120230 1067 - Addition of GCF WI-082 EMM test case 9.2.3.1.20 9.3.0 9.4.0 2012-06 RAN#56 R5s120231 1066 - Addition of GCF WI-082 EMM test case 9.2.3.2.16 9.3.0 9.4.0 2012-06 RAN#56 R5s120232 1066 - Addition of GCF WI-082 EMM test case 9.2.1.2.5 9.3.0 9.4.0 2012-06 RAN#56 R5s120234 1064 - LTE_TDD: Addition of GCF WI-097 EMM test case 9.2.1.2.5 9.3.0 9.4.0 2012-06 RAN#56 R5s120238 1062 - LTE_TDD: Addition of GCF WI-097 EMM test case 9.2.1.2.6 9.3.0 9.4.0 2012-06 RAN#56 R5s120234 1065 - LTE_TDD: Addition of GCF WI-097 EMM test case 9.2.1.2.7 9.3.0 9.4.0 2012-06 RAN#56 R5s120240 1061 - LTE_TDD: Addition of GCF WI-097 EMM test case 9.2.1.2.15 9.3.0 9.4.0 2012-06 RAN#56 R5s120243 1065 - Correction to EUTRA-HRPD test case 6.2.3.8 9.3.0 9.4.0 2012-06 RAN#56 R5s120244 1060 - Addition of GCF WI-097 EUTRA RRC testcase 8.3.2.2 9.3.0 9.4.0 2012-06 RAN#56 R5s120248 1058 - LTE_TDD: Addition of GCF WI-097 EUTRA RRC testcase 8.3.2.1 9.3.0 9.4.0 2012-06 RAN#56 R5s120248 1058 - LTE_TDD: Addition of GCF WI-097 EUTRA RRC testcase 8.3.2.1 9.3.0 9.4.0 2012-06 RAN#56 R5s120251 1057 - LTE_TDD: Addition of GCF WI-097 EUTRA RRC testcase 8.3.2.1 9.3.0 9.4.0 2012-06 RAN#56 R5s120251 1057 - LTE_TDD: Addition of GCF WI-097 EMM test case 9.2.3.2.5 9.3.0 9.4.0 2012-06 RAN#56 R5s120251 1057 - LTE_TDD: Addition of GCF WI-097 EMM test case 9.2.3.2.6 9.3.0 9.4.0 2012-06 RAN#56 R5s120251 1057 - LTE_TDD: Addition of GCF WI-097 EMM test case 9.2.3.2.7 9.3.0 9.4.0 2012-06 RAN#56 R5s120251 1057 - LTE_TDD: Addition of GCF WI-097 EMM test case 9.2.3.2.7 9.3.0 9.4.0 2012-06 RAN#56 R5s120251 1057 - LTE_TDD: Addition of GCF WI-097 EMM test case 9.2.3.2.7 9.3.0 9.4.0 2012-06 RAN#56 R5s120251 1057 - Correction to EMM testcase 9.2.3.1.18 9.3.0 9.4.0 9.3.0 9.4.0 2012-06 RAN#56 R5s	2012-06	RAN#56	R5s120221	1070	-		9.3.0	9.4.0
2012-06 RAN#56 R5s120227 1069 - Correction to EUTRA test case 6.1.1.4 9.3.0 9.4.0 2012-06 RAN#56 R5s120228 1068 - Addition of EMM EUTRA ⇔UTRA testcase 9.2.3.2.1c 9.3.0 9.4.0 2012-06 RAN#56 R5s120230 1067 - Addition of GCF WI-082 EMM test case 9.2.3.1.20 9.3.0 9.4.0 2012-06 RAN#56 R5s120232 1066 - Addition of GCF WI-082 EMM test case 9.2.3.2.16 9.3.0 9.4.0 2012-06 RAN#56 R5s120232 1066 - Addition of GCF WI-082 EMM test case 9.2.3.2.16 9.3.0 9.4.0 2012-06 RAN#56 R5s120234 1064 - LTE_TDD: Addition of GCF WI-097 EMM test case 9.2.1.2.5 9.3.0 9.4.0 2012-06 RAN#56 R5s120238 1062 - LTE_TDD: Addition of GCF WI-097 EMM test case 9.2.1.2.6 9.3.0 9.4.0 2012-06 RAN#56 R5s120234 1061 - LTE_TDD: Addition of GCF WI-097 EMM test case 9.2.1.2.15 9.3.0 9.4.0 2012-06 RAN#56 R5s120240 1061 - LTE_TDD: Addition of GCF WI-097 EMM test case 9.2.1.2.15 9.3.0 9.4.0 2012-06 RAN#56 R5s120243 1065 - Correction to EUTRA-HRPD test case 6.2.3.8 9.3.0 9.4.0 2012-06 RAN#56 R5s120244 1060 - Addition of GCF WI-097 EUTRA RRC testcase 8.3.2.2 9.3.0 9.4.0 2012-06 RAN#56 R5s120248 1058 - LTE_TDD: Addition of GCF WI-097 EUTRA RRC testcase 8.3.2.2 9.3.0 9.4.0 2012-06 RAN#56 R5s120248 1058 - LTE_TDD: Addition of GCF WI-097 EUTRA RRC testcase 8.3.2.1 9.3.0 9.4.0 2012-06 RAN#56 R5s120248 1058 - LTE_TDD: Addition of GCF WI-097 EUTRA RRC testcase 8.3.2.1 9.3.0 9.4.0 2012-06 RAN#56 R5s120251 1057 - LTE_TDD: Addition of GCF WI-097 EMM test case 9.2.3.2.5 9.3.0 9.4.0 2012-06 RAN#56 R5s120253 1055 - LTE_TDD: Addition of GCF WI-097 EMM test case 9.2.3.2.6 9.3.0 9.4.0 2012-06 RAN#56 R5s120253 1055 - LTE_TDD: Addition of GCF WI-097 EMM test case 9.2.3.2.7 9.3.0 9.4.0 2012-06 RAN#56 R5s120251 1057 - LTE_TDD: Addition of GCF WI-097 EMM test case 9.2.1.2.11 9.3.0 9.4.0 2012-06 RAN#56 R5s120253 1055 - LTE_TDD: Addition of GCF WI-097 EMM test case 9.2.3.2.7 9.3.0 9.4.0 2012-06 RAN#56 R5s120253 1055 - LTE_TDD: Addition of GCF WI-097 EMM test case 9.2.1.2.11 9.3.0 9.4.0 2012-06 RAN#56 R5s120263 1055 - Correction to EMM testcase 9.2.3.1.16 9.2.1.21, 9.3.0 9.4.0 2012-06 R	2012-06	RAN#56	R5s120223	1072	-	Correction to default Packet Application type	9.3.0	9.4.0
2012-06 RAN#56 R5s120228 1068 - Addition of EMM EUTRA SUTRA testcase 9.2.3.2.1c 9.3.0 9.4.0 2012-06 RAN#56 R5s120230 1067 - Addition of GCF WI-082 EMM test case 9.2.3.1.20 9.3.0 9.4.0 2012-06 RAN#56 R5s120232 1066 - Addition of GCF WI-082 EMM test case 9.2.3.2.16 9.3.0 9.4.0 2012-06 RAN#56 R5s120234 1064 - LTE_TDD: Addition of GCF WI-097 EMM test case 9.2.1.2.5 9.3.0 9.4.0 2012-06 RAN#56 R5s120234 1063 - LTE_TDD: Addition of GCF WI-097 EMM test case 9.2.1.2.6 9.3.0 9.4.0 2012-06 RAN#56 R5s120238 1062 - LTE_TDD: Addition of GCF WI-097 EMM test case 9.2.1.2.7 9.3.0 9.4.0 2012-06 RAN#56 R5s120240 1061 - LTE_TDD: Addition of GCF WI-097 EMM test case 9.2.1.2.15 9.3.0 9.4.0 2012-06 RAN#56 R5s120243 1065 - Correction to EUTRA-HRPD test case 6.2.3.8 9.3.0 9.4.0 2012-06 RAN#56 R5s120244 1060 - Addition of GCF WI-097 EUTRA RRC testcase 8.3.2.2 9.3.0 9.4.0 2012-06 RAN#56 R5s120248 1059 - LTE_TDD: Addition of GCF WI-097 EUTRA RRC testcase 8.3.2.2 9.3.0 9.4.0 2012-06 RAN#56 R5s120248 1058 - LTE_TDD: Addition of GCF WI-097 EUTRA RRC testcase 8.3.2.1 9.3.0 9.4.0 2012-06 RAN#56 R5s120251 1057 - LTE_TDD: Addition of GCF WI-097 EUTRA RRC testcase 8.3.2.1 9.3.0 9.4.0 2012-06 RAN#56 R5s120253 1055 - LTE_TDD: Addition of GCF WI-097 EMM test case 9.2.3.2.5 9.3.0 9.4.0 2012-06 RAN#56 R5s120253 1055 - LTE_TDD: Addition of GCF WI-097 EMM test case 9.2.3.2.5 9.3.0 9.4.0 2012-06 RAN#56 R5s120257 1054 - LTE_TDD: Addition of GCF WI-097 EMM test case 9.2.3.2.7 9.3.0 9.4.0 2012-06 RAN#56 R5s120257 1054 - LTE_TDD: Addition of GCF WI-097 EMM test case 9.2.3.2.7 9.3.0 9.4.0 2012-06 RAN#56 R5s120257 1054 - LTE_TDD: Addition of GCF WI-097 EMM test case 9.2.3.2.7 9.3.0 9.4.0 2012-06 RAN#56 R5s120257 1054 - LTE_TDD: Addition of GCF WI-097 EMM test case 9.2.3.2.7 9.3.0 9.4.0 2012-06 RAN#56 R5s120257 1054 - LTE_TDD: Addition of GCF WI-097 EMM test case 9.2.1.2.11 9.3.0 9.4.0 2012-06 RAN#56 R5s120257 1054 - LTE_TDD: Addition of GCF WI-097 EMM test case 9.2.1.2.11 9.3.0 9.4.0 2012-06 RAN#56 R5s120261 1052 - Correction to EMM testcase 9.2.3.1.18 9.3.0 9	2012-06	RAN#56	R5s120224	1071	-	Correction to GCF WI-082 EMM test case 9.2.3.1.9	9.3.0	9.4.0
2012-06 RAN#56 R5s120232 1066 - Addition of GCF WI-082 EMM test case 9.2.3.1.20 9.3.0 9.4.0 2012-06 RAN#56 R5s120232 1066 - Addition of GCF WI-082 EMM test case 9.2.3.2.16 9.3.0 9.4.0 2012-06 RAN#56 R5s120234 1064 - LTE_TDD: Addition of GCF WI-097 EMM test case 9.2.1.2.5 9.3.0 9.4.0 2012-06 RAN#56 R5s120236 1063 - LTE_TDD: Addition of GCF WI-097 EMM test case 9.2.1.2.6 9.3.0 9.4.0 2012-06 RAN#56 R5s120238 1062 - LTE_TDD: Addition of GCF WI-097 EMM test case 9.2.1.2.7 9.3.0 9.4.0 2012-06 RAN#56 R5s120243 1065 - LTE_TDD: Addition of GCF WI-097 EMM test case 9.2.1.2.15 9.3.0 9.4.0 2012-06 RAN#56 R5s120244 1060 - Addition of GCF WI-097 EMM test case 9.2.1.2.15 9.3.0 9.4.0 2012-06 RAN#56 R5s120244 1060 - Addition of GCF WI-097 EMR test case 8.3.2.2 9.3.0 9.4.0 2012-06 RAN#56 R5s120248 1059 - LTE_TDD: Addition of GCF WI-097 EUTRA RRC testcase 8.3.2.2 9.3.0 9.4.0 2012-06 RAN#56 R5s120248 1059 - LTE_TDD: Addition of GCF WI-097 EUTRA RRC testcase 8.3.2.1 9.3.0 9.4.0 2012-06 RAN#56 R5s120248 1059 - LTE_TDD: Addition of GCF WI-097 EUTRA RRC testcase 8.3.2.1 9.3.0 9.4.0 2012-06 RAN#56 R5s120250 1047 - Correction to GCF WI-097 EUTRA RRC testcase 8.3.2.1 9.3.0 9.4.0 2012-06 RAN#56 R5s120251 1057 - LTE_TDD: Addition of GCF WI-097 EMM test case 9.2.3.2.5 9.3.0 9.4.0 2012-06 RAN#56 R5s120251 1057 - LTE_TDD: Addition of GCF WI-097 EMM test case 9.2.3.2.6 9.3.0 9.4.0 2012-06 RAN#56 R5s120255 1056 - LTE_TDD: Addition of GCF WI-097 EMM test case 9.2.3.2.7 9.3.0 9.4.0 2012-06 RAN#56 R5s120259 1053 - LTE_TDD: Addition of GCF WI-097 EMM test case 9.2.1.2.9 9.3.0 9.4.0 2012-06 RAN#56 R5s120259 1053 - LTE_TDD: Addition of GCF WI-097 EMM test case 9.2.1.2.1 9.3.0 9.4.0 2012-06 RAN#56 R5s120259 1053 - LTE_TDD: Addition of GCF WI-097 EMM test case 9.2.1.2.1 9.3.0 9.4.0 2012-06 RAN#56 R5s120259 1053 - LTE_TDD: Addition of GCF WI-097 EMM test case 9.2.1.2.1 9.3.0 9.4.0 2012-06 RAN#56 R5s120259 1053 - LTE_TDD: Addition of GCF WI-097 EMM test case 9.2.1.2.1 9.3.0 9.4.0 2012-06 RAN#56 R5s120259 1053 - Correction to EMM testcase 9.2.3.1.75 9.2.3	2012-06	RAN#56	R5s120227	1069	-	Correction to EUTRA test case 6.1.1.4	9.3.0	9.4.0
2012-06   RAN#56   R5s120232   1066   -   Addition of GCF WI-082 EMM test case 9.2.3.2.16   9.3.0   9.4.0	2012-06	RAN#56	R5s120228	1068	-	Addition of EMM EUTRA <>UTRA testcase 9.2.3.2.1c	9.3.0	9.4.0
2012-06 RAN#56 R5s120234 1064 - LTE_TDD: Addition of GCF WI-097 EMM test case 9.2.1.2.5 9.3.0 9.4.0 2012-06 RAN#56 R5s120236 1063 - LTE_TDD: Addition of GCF WI-097 EMM test case 9.2.1.2.6 9.3.0 9.4.0 2012-06 RAN#56 R5s120238 1062 - LTE_TDD: Addition of GCF WI-097 EMM test case 9.2.1.2.7 9.3.0 9.4.0 2012-06 RAN#56 R5s120240 1061 - LTE_TDD: Addition of GCF WI-097 EMM test case 9.2.1.2.15 9.3.0 9.4.0 2012-06 RAN#56 R5s120243 1065 - Correction to EUTRA-HRPD test case 6.2.3.8 9.3.0 9.4.0 2012-06 RAN#56 R5s120244 1060 - Addition of GCF WI-097 EUTRA RRC testcase 8.3.2.2 9.3.0 9.4.0 2012-06 RAN#56 R5s120246 1059 - LTE_TDD: Addition of GCF WI-097 EUTRA RRC testcase 8.3.2.2 9.3.0 9.4.0 2012-06 RAN#56 R5s120248 1058 - LTE_TDD: Addition of GCF WI-097 EUTRA RRC testcase 8.3.2.1 9.3.0 9.4.0 2012-06 RAN#56 R5s120251 1057 - LTE_TDD: Addition of GCF WI-097 EMM test case 9.2.3.2.5 9.3.0 9.4.0 2012-06 RAN#56 R5s120253 1055 - LTE_TDD: Addition of GCF WI-097 EMM test case 9.2.3.2.6 9.3.0 9.4.0 2012-06 RAN#56 R5s120253 1055 - LTE_TDD: Addition of GCF WI-097 EMM test case 9.2.3.2.6 9.3.0 9.4.0 2012-06 RAN#56 R5s120255 1056 - LTE_TDD: Addition of GCF WI-097 EMM test case 9.2.3.2.7 9.3.0 9.4.0 2012-06 RAN#56 R5s120255 1056 - LTE_TDD: Addition of GCF WI-097 EMM test case 9.2.3.2.7 9.3.0 9.4.0 2012-06 RAN#56 R5s120255 1056 - LTE_TDD: Addition of GCF WI-097 EMM test case 9.2.3.2.7 9.3.0 9.4.0 2012-06 RAN#56 R5s120255 1056 - LTE_TDD: Addition of GCF WI-097 EMM test case 9.2.3.2.7 9.3.0 9.4.0 2012-06 RAN#56 R5s120261 1052 - Correction to EMM testcase 9.2.3.2.17 9.3.0 9.4.0 2012-06 RAN#56 R5s120262 1051 - Correction to EMM testcase 9.2.3.1.18 9.3.0 9.4.0 2012-06 RAN#56 R5s120263 1049 - Correction to EMM testcase 9.2.3.1.25, 9.2.3.1.26, 9.2.1.1.23, 9.3.0 9.4.0 2012-06 RAN#56 R5s120264 1050 - Correction to EMM testcase 9.2.3.1.25, 9.2.3.1.26, 9.2.1.1.23, 9.3.0 9.4.0 2012-06 RAN#56 R5s120264 1050 - Correction to EMM testcase 9.2.3.1.25, 9.2.3.1.26, 9.2.1.1.23, 9.3.0 9.4.0 2012-06 RAN#56 R5s120264 1050 - Correction to EMM testcase 9.2.3.1.25, 9.	2012-06	RAN#56	R5s120230	1067	-	Addition of GCF WI-082 EMM test case 9.2.3.1.20	9.3.0	9.4.0
2012-06 RAN#56 R5s120236 1063 - LTE_TDD: Addition of GCF WI-097 EMM test case 9.2.1.2.6 9.3.0 9.4.0 2012-06 RAN#56 R5s120238 1062 - LTE_TDD: Addition of GCF WI-097 EMM test case 9.2.1.2.7 9.3.0 9.4.0 2012-06 RAN#56 R5s120240 1061 - LTE_TDD: Addition of GCF WI-097 EMM test case 9.2.1.2.15 9.3.0 9.4.0 2012-06 RAN#56 R5s120243 1065 - Correction to EUTRA-HRPD test case 6.2.3.8 9.3.0 9.4.0 2012-06 RAN#56 R5s120244 1060 - Addition of GCF WI-087 EUTRA RRC testcase 8.3.2.2 9.3.0 9.4.0 2012-06 RAN#56 R5s120246 1059 - LTE_TDD: Addition of GCF WI-097 EUTRA RRC testcase 8.3.2.2 9.3.0 9.4.0 2012-06 RAN#56 R5s120248 1058 - LTE_TDD: Addition of GCF WI-097 EUTRA RRC testcase 8.3.2.1 9.3.0 9.4.0 2012-06 RAN#56 R5s120250 1047 - Correction to GCF WI-097 EUTRA RRC testcase 8.3.2.1 9.3.0 9.4.0 2012-06 RAN#56 R5s120251 1057 - LTE_TDD: Addition of GCF WI-097 EMM test case 9.2.3.2.5 9.3.0 9.4.0 2012-06 RAN#56 R5s120253 1055 - LTE_TDD: Addition of GCF WI-097 EMM test case 9.2.3.2.6 9.3.0 9.4.0 2012-06 RAN#56 R5s120255 1056 - LTE_TDD: Addition of GCF WI-097 EMM test case 9.2.3.2.7 9.3.0 9.4.0 2012-06 RAN#56 R5s120257 1054 - LTE_TDD: Addition of GCF WI-097 EMM test case 9.2.3.2.7 9.3.0 9.4.0 2012-06 RAN#56 R5s120259 1053 - LTE_TDD: Addition of GCF WI-097 EMM test case 9.2.1.2.1 9.3.0 9.4.0 2012-06 RAN#56 R5s120259 1053 - LTE_TDD: Addition of GCF WI-097 EMM test case 9.2.1.2.1 9.3.0 9.4.0 2012-06 RAN#56 R5s120259 1053 - LTE_TDD: Addition of GCF WI-097 EMM test case 9.2.1.2.11 9.3.0 9.4.0 2012-06 RAN#56 R5s120261 1052 - Correction to EMM testcase 9.2.3.2.17 9.3.0 9.4.0 2012-06 RAN#56 R5s120263 1059 - Correction to EMM testcase 9.2.3.2.1.1.18 9.3.0 9.4.0 2012-06 RAN#56 R5s120263 1049 - Correction to EMM testcase 9.2.3.1.26, 9.2.1.1.23, 9.3.0 9.4.0 2012-06 RAN#56 R5s120264 1050 - Correction to EMM testcase 9.2.3.1.26, 9.2.1.1.23, 9.3.0 9.4.0 2012-06 RAN#56 R5s120264 1050 - Correction to EMM testcase 9.2.3.1.26, 9.2.1.1.23, 9.3.0 9.4.0 2012-06 RAN#56 R5s120264 1050 - Correction to EMM testcase 9.2.3.1.26, 9.2.1.1.23, 9.3.0 9.4.0 2012-06 RAN#5	2012-06	RAN#56	R5s120232	1066	-	Addition of GCF WI-082 EMM test case 9.2.3.2.16	9.3.0	9.4.0
2012-06 RAN#56 R5s120238 1062 - LTE_TDD: Addition of GCF WI-097 EMM test case 9.2.1.2.7 9.3.0 9.4.0 2012-06 RAN#56 R5s120240 1061 - LTE_TDD: Addition of GCF WI-097 EMM test case 9.2.1.2.15 9.3.0 9.4.0 2012-06 RAN#56 R5s120243 1065 - Correction to EUTRA-HRPD test case 6.2.3.8 9.3.0 9.4.0 2012-06 RAN#56 R5s120244 1060 - Addition of GCF WI-087 EUTRA RRC testcase 8.3.2.2 9.3.0 9.4.0 2012-06 RAN#56 R5s120246 1059 - LTE_TDD: Addition of GCF WI-097 EUTRA RRC testcase 8.3.2.2 9.3.0 9.4.0 2012-06 RAN#56 R5s120248 1058 - LTE_TDD: Addition of GCF WI-097 EUTRA RRC testcase 8.3.2.1 9.3.0 9.4.0 2012-06 RAN#56 R5s120250 1047 - Correction to GCF WI-081 EUTRA test case 8.5.4.1 9.3.0 9.4.0 2012-06 RAN#56 R5s120251 1057 - LTE_TDD: Addition of GCF WI-097 EMM test case 9.2.3.2.5 9.3.0 9.4.0 2012-06 RAN#56 R5s120253 1055 - LTE_TDD: Addition of GCF WI-097 EMM test case 9.2.3.2.6 9.3.0 9.4.0 2012-06 RAN#56 R5s120255 1056 - LTE_TDD: Addition of GCF WI-097 EMM test case 9.2.3.2.7 9.3.0 9.4.0 2012-06 RAN#56 R5s120257 1054 - LTE_TDD: Addition of GCF WI-097 EMM test case 9.2.3.2.7 9.3.0 9.4.0 2012-06 RAN#56 R5s120257 1054 - LTE_TDD: Addition of GCF WI-097 EMM test case 9.2.1.2.9 9.3.0 9.4.0 2012-06 RAN#56 R5s120259 1053 - LTE_TDD: Addition of GCF WI-097 EMM test case 9.2.1.2.11 9.3.0 9.4.0 2012-06 RAN#56 R5s120261 1052 - Correction to EMM testcase 9.2.3.2.17 9.3.0 9.4.0 2012-06 RAN#56 R5s120263 1059 - Correction to EMM testcase 9.2.3.1.1.18 9.3.0 9.4.0 2012-06 RAN#56 R5s120263 1049 - Correction to EMM testcase 9.2.3.1.25, 9.2.3.1.26, 9.2.1.1.23, 9.3.0 9.4.0 2012-06 RAN#56 R5s120264 1050 - Correction to EMM testcase 9.2.3.1.25, 9.2.3.1.26, 9.2.1.1.23, 9.3.0 9.4.0	2012-06	RAN#56	R5s120234	1064	-	LTE_TDD: Addition of GCF WI-097 EMM test case 9.2.1.2.5	9.3.0	9.4.0
2012-06   RAN#56   R5s120240   1061   -   LTE_TDD: Addition of GCF WI-097 EMM test case 9.2.1.2.15   9.3.0   9.4.0	2012-06	RAN#56	R5s120236	1063	-	LTE_TDD: Addition of GCF WI-097 EMM test case 9.2.1.2.6	9.3.0	9.4.0
2012-06   RAN#56   R5s120243   1065   Correction to EUTRA-HRPD test case 6.2.3.8   9.3.0   9.4.0	2012-06	RAN#56	R5s120238	1062	-	LTE_TDD: Addition of GCF WI-097 EMM test case 9.2.1.2.7	9.3.0	9.4.0
2012-06         RAN#56         R5s120244         1060         -         Addition of GCF WI-087 EUTRA RRC testcase 8.3.2.2         9.3.0         9.4.0           2012-06         RAN#56         R5s120246         1059         -         LTE_TDD: Addition of GCF WI-097 EUTRA RRC testcase 8.3.2.2         9.3.0         9.4.0           2012-06         RAN#56         R5s120248         1058         -         LTE_TDD: Addition of GCF WI-097 EUTRA RRC testcase 8.3.2.1         9.3.0         9.4.0           2012-06         RAN#56         R5s120250         1047         -         Correction to GCF WI-081 EUTRA test case 8.5.4.1         9.3.0         9.4.0           2012-06         RAN#56         R5s120251         1057         -         LTE_TDD: Addition of GCF WI-097 EMM test case 9.2.3.2.5         9.3.0         9.4.0           2012-06         RAN#56         R5s120253         1055         -         LTE_TDD: Addition of GCF WI-097 EMM test case 9.2.3.2.6         9.3.0         9.4.0           2012-06         RAN#56         R5s120257         1054         -         LTE_TDD: Addition of GCF WI-097 EMM test case 9.2.1.2.9         9.3.0         9.4.0           2012-06         RAN#56         R5s120261         1052         -         Correction to EMM testcase 9.2.3.2.17         9.3.0         9.4.0           2012-06<	2012-06	RAN#56	R5s120240	1061	-	LTE_TDD: Addition of GCF WI-097 EMM test case 9.2.1.2.15	9.3.0	9.4.0
2012-06   RAN#56   R5s120246   1059   -   LTE_TDD: Addition of GCF WI-097 EUTRA RRC testcase 8.3.2.2   9.3.0   9.4.0	2012-06	RAN#56	R5s120243	1065	-	Correction to EUTRA-HRPD test case 6.2.3.8	9.3.0	9.4.0
2012-06 RAN#56 R5s120250 1047 - Correction to GCF WI-097 EUTRA RRC testcase 8.3.2.1 9.3.0 9.4.0  2012-06 RAN#56 R5s120250 1047 - Correction to GCF WI-081 EUTRA test case 8.5.4.1 9.3.0 9.4.0  2012-06 RAN#56 R5s120251 1057 - LTE_TDD: Addition of GCF WI-097 EMM test case 9.2.3.2.5 9.3.0 9.4.0  2012-06 RAN#56 R5s120253 1055 - LTE_TDD: Addition of GCF WI-097 EMM test case 9.2.3.2.6 9.3.0 9.4.0  2012-06 RAN#56 R5s120255 1056 - LTE_TDD: Addition of GCF WI-097 EMM test case 9.2.3.2.7 9.3.0 9.4.0  2012-06 RAN#56 R5s120257 1054 - LTE_TDD: Addition of GCF WI-097 EMM test case 9.2.1.2.9 9.3.0 9.4.0  2012-06 RAN#56 R5s120259 1053 - LTE_TDD: Addition of GCF WI-097 EMM test case 9.2.1.2.9 9.3.0 9.4.0  2012-06 RAN#56 R5s120261 1052 - Correction to EMM testcase 9.2.3.2.17 9.3.0 9.4.0  2012-06 RAN#56 R5s120262 1051 - Correction to EMM testcase 9.2.1.1.18 9.3.0 9.4.0  2012-06 RAN#56 R5s120263 1049 - Correction to EMM testcase 9.2.2.1.10 9.3.0 9.4.0  2012-06 RAN#56 R5s120264 1050 - Correction to EMM testcase 9.2.3.1.26, 9.2.1.1.23, 9.3.0 9.4.0	2012-06	RAN#56	R5s120244	1060	-	Addition of GCF WI-087 EUTRA RRC testcase 8.3.2.2	9.3.0	9.4.0
2012-06 RAN#56 R5s120250 1047 - Correction to GCF WI-081 EUTRA test case 8.5.4.1 9.3.0 9.4.0  2012-06 RAN#56 R5s120251 1057 - LTE_TDD: Addition of GCF WI-097 EMM test case 9.2.3.2.5 9.3.0 9.4.0  2012-06 RAN#56 R5s120253 1055 - LTE_TDD: Addition of GCF WI-097 EMM test case 9.2.3.2.6 9.3.0 9.4.0  2012-06 RAN#56 R5s120255 1056 - LTE_TDD: Addition of GCF WI-097 EMM test case 9.2.3.2.7 9.3.0 9.4.0  2012-06 RAN#56 R5s120257 1054 - LTE_TDD: Addition of GCF WI-097 EMM test case 9.2.1.2.9 9.3.0 9.4.0  2012-06 RAN#56 R5s120259 1053 - LTE_TDD: Addition of GCF WI-097 EMM test case 9.2.1.2.11 9.3.0 9.4.0  2012-06 RAN#56 R5s120261 1052 - Correction to EMM testcase 9.2.3.2.17 9.3.0 9.4.0  2012-06 RAN#56 R5s120263 1049 - Correction to EMM testcase 9.2.1.1.18 9.3.0 9.4.0  2012-06 RAN#56 R5s120263 1049 - Correction to EMM testcase 9.2.3.1.25, 9.2.3.1.26, 9.2.1.1.23, 9.3.0 9.4.0	2012-06	RAN#56	R5s120246	1059	-	LTE_TDD: Addition of GCF WI-097 EUTRA RRC testcase 8.3.2.2	9.3.0	9.4.0
2012-06         RAN#56         R5s120251         1057         -         LTE_TDD: Addition of GCF WI-097 EMM test case 9.2.3.2.5         9.3.0         9.4.0           2012-06         RAN#56         R5s120253         1055         -         LTE_TDD: Addition of GCF WI-097 EMM test case 9.2.3.2.6         9.3.0         9.4.0           2012-06         RAN#56         R5s120255         1056         -         LTE_TDD: Addition of GCF WI-097 EMM test case 9.2.3.2.7         9.3.0         9.4.0           2012-06         RAN#56         R5s120257         1054         -         LTE_TDD: Addition of GCF WI-097 EMM test case 9.2.1.2.9         9.3.0         9.4.0           2012-06         RAN#56         R5s120259         1053         -         LTE_TDD: Addition of GCF WI-097 EMM test case 9.2.1.2.11         9.3.0         9.4.0           2012-06         RAN#56         R5s120261         1052         -         Correction to EMM testcase 9.2.3.2.17         9.3.0         9.4.0           2012-06         RAN#56         R5s120262         1051         -         Correction to EMM testcase 9.2.1.1.18         9.3.0         9.4.0           2012-06         RAN#56         R5s120264         1050         -         Correction to EMM testcase 9.2.3.1.25, 9.2.3.1.26, 9.2.1.1.23, 9.3.0         9.4.0	2012-06	RAN#56	R5s120248	1058	-	LTE_TDD: Addition of GCF WI-097 EUTRA RRC testcase 8.3.2.1	9.3.0	9.4.0
2012-06         RAN#56         R5s120253         1055         -         LTE_TDD: Addition of GCF WI-097 EMM test case 9.2.3.2.6         9.3.0         9.4.0           2012-06         RAN#56         R5s120255         1056         -         LTE_TDD: Addition of GCF WI-097 EMM test case 9.2.3.2.7         9.3.0         9.4.0           2012-06         RAN#56         R5s120257         1054         -         LTE_TDD: Addition of GCF WI-097 EMM test case 9.2.1.2.9         9.3.0         9.4.0           2012-06         RAN#56         R5s120259         1053         -         LTE_TDD: Addition of GCF WI-097 EMM test case 9.2.1.2.11         9.3.0         9.4.0           2012-06         RAN#56         R5s120261         1052         -         Correction to EMM testcase 9.2.3.2.17         9.3.0         9.4.0           2012-06         RAN#56         R5s120262         1051         -         Correction to EMM testcase 9.2.1.1.18         9.3.0         9.4.0           2012-06         RAN#56         R5s120263         1049         -         Correction to EMM testcase 9.2.3.1.25, 9.2.3.1.26, 9.2.1.1.23,         9.3.0         9.4.0           2012-06         RAN#56         R5s120264         1050         -         Correction to EMM testcase 9.2.3.1.25, 9.2.3.1.26, 9.2.1.1.23,         9.3.0         9.4.0	2012-06	RAN#56	R5s120250	1047	-	Correction to GCF WI-081 EUTRA test case 8.5.4.1	9.3.0	9.4.0
2012-06         RAN#56         R5s120255         1056         -         LTE_TDD: Addition of GCF WI-097 EMM test case 9.2.3.2.7         9.3.0         9.4.0           2012-06         RAN#56         R5s120257         1054         -         LTE_TDD: Addition of GCF WI-097 EMM test case 9.2.1.2.9         9.3.0         9.4.0           2012-06         RAN#56         R5s120259         1053         -         LTE_TDD: Addition of GCF WI-097 EMM test case 9.2.1.2.11         9.3.0         9.4.0           2012-06         RAN#56         R5s120261         1052         -         Correction to EMM testcase 9.2.3.2.17         9.3.0         9.4.0           2012-06         RAN#56         R5s120262         1051         -         Correction to EMM testcase 9.2.1.1.18         9.3.0         9.4.0           2012-06         RAN#56         R5s120263         1049         -         Correction to EMM testcase 9.2.3.1.26, 9.2.3.1.26, 9.2.1.1.23,         9.3.0         9.4.0           2012-06         RAN#56         R5s120264         1050         -         Correction to EMM testcase 9.2.3.1.25, 9.2.3.1.26, 9.2.1.1.23,         9.3.0         9.4.0	2012-06	RAN#56	R5s120251	1057	-	LTE_TDD: Addition of GCF WI-097 EMM test case 9.2.3.2.5	9.3.0	9.4.0
2012-06       RAN#56       R5s120257       1054       -       LTE_TDD: Addition of GCF WI-097 EMM test case 9.2.1.2.9       9.3.0       9.4.0         2012-06       RAN#56       R5s120259       1053       -       LTE_TDD: Addition of GCF WI-097 EMM test case 9.2.1.2.11       9.3.0       9.4.0         2012-06       RAN#56       R5s120261       1052       -       Correction to EMM testcase 9.2.3.2.17       9.3.0       9.4.0         2012-06       RAN#56       R5s120262       1051       -       Correction to EMM testcase 9.2.1.1.18       9.3.0       9.4.0         2012-06       RAN#56       R5s120263       1049       -       Correction to EMM testcase 9.2.2.1.10       9.3.0       9.4.0         2012-06       RAN#56       R5s120264       1050       -       Correction to EMM testcase 9.2.3.1.25, 9.2.3.1.26, 9.2.1.1.23,       9.3.0       9.4.0	2012-06	RAN#56	R5s120253	1055	-	LTE_TDD: Addition of GCF WI-097 EMM test case 9.2.3.2.6	9.3.0	9.4.0
2012-06       RAN#56       R5s120259       1053       -       LTE_TDD: Addition of GCF WI-097 EMM test case 9.2.1.2.11       9.3.0       9.4.0         2012-06       RAN#56       R5s120261       1052       -       Correction to EMM testcase 9.2.3.2.17       9.3.0       9.4.0         2012-06       RAN#56       R5s120262       1051       -       Correction to EMM testcase 9.2.1.1.18       9.3.0       9.4.0         2012-06       RAN#56       R5s120263       1049       -       Correction to EMM testcase 9.2.2.1.10       9.3.0       9.4.0         2012-06       RAN#56       R5s120264       1050       -       Correction to EMM testcase 9.2.3.1.25, 9.2.3.1.26, 9.2.1.1.23,       9.3.0       9.4.0	2012-06	RAN#56	R5s120255	1056	-	LTE_TDD: Addition of GCF WI-097 EMM test case 9.2.3.2.7	9.3.0	9.4.0
2012-06       RAN#56       R5s120261       1052       -       Correction to EMM testcase 9.2.3.2.17       9.3.0       9.4.0         2012-06       RAN#56       R5s120262       1051       -       Correction to EMM testcase 9.2.1.1.18       9.3.0       9.4.0         2012-06       RAN#56       R5s120263       1049       -       Correction to EMM testcase 9.2.2.1.10       9.3.0       9.4.0         2012-06       RAN#56       R5s120264       1050       -       Correction to EMM testcase 9.2.3.1.25, 9.2.3.1.26, 9.2.1.1.23,       9.3.0       9.4.0	2012-06	RAN#56	R5s120257	1054	-	LTE_TDD: Addition of GCF WI-097 EMM test case 9.2.1.2.9	9.3.0	9.4.0
2012-06   RAN#56   R5s120262   1051   -	2012-06	RAN#56	R5s120259	1053	-	LTE_TDD: Addition of GCF WI-097 EMM test case 9.2.1.2.11	9.3.0	9.4.0
2012-06   RAN#56   R5s120263   1049   -	2012-06	RAN#56	R5s120261	1052	-	Correction to EMM testcase 9.2.3.2.17	9.3.0	9.4.0
2012-06 RAN#56 R5s120264 1050 - Correction to EMM testcase 9.2.3.1.25, 9.2.3.1.26, 9.2.1.1.23, 9.3.0 9.4.0	2012-06	RAN#56	R5s120262	1051	-	Correction to EMM testcase 9.2.1.1.18	9.3.0	9.4.0
	2012-06	RAN#56	R5s120263	1049	-	Correction to EMM testcase 9.2.2.1.10	9.3.0	9.4.0
9.3.1.4, 9.3.1.5 and 9.3.1.6	2012-06	RAN#56	R5s120264	1050	-		9.3.0	9.4.0

Date	TSG#	TSG Doc.	CR	Rev	Subject/Comment	Old	New
2012-06	RAN#56	R5s120265	1048	-	Correction to EMM test cases 9.2.3.1.9, 9.2.1.2.1b, 9.2.2.1.4 and 9.2.3.2.1b	9.3.0	9.4.0
2012-06	RAN#56	R5s120266	1045	-	Correction of GCF WI 86 Multilayer test case 13.1.2	9.3.0	9.4.0
2012-06	RAN#56	R5s120271	1046	-	Correction to GCF WI-086 EUTRA EMM Testcase 9.2.3.3.5	9.3.0	9.4.0
2012-06	RAN#56	R5s120274	1044	-	Correction to EMM Test Cases	9.3.0	9.4.0
2012-06	RAN#56	R5s120275	1043	-	LTE_TDD: Addition of EUTRA Idle mode test case 6.1.1.1b	9.3.0	9.4.0
2012-06	RAN#56	R5s120277	1042	-	LTE_TDD: Addition of EUTRA Idle mode test case 6.1.2.8a	9.3.0	9.4.0
2012-06	RAN#56	R5s120279	1041	-	LTE_TDD: Addition of EUTRA Idle mode test case 6.1.2.9a	9.3.0	9.4.0
2012-06	RAN#56	R5s120281	1039	-	LTE_TDD: Addition of EUTRA Idle mode test case 6.1.1.2a	9.3.0	9.4.0
2012-06	RAN#56	R5s120283	1040	-	LTE_TDD: Addition of EUTRA Idle mode test case 6.1.1.6a	9.3.0	9.4.0
2012-06	RAN#56	R5s120287	1038	-	Addition of GCF WI-087 EUTRA - GERAN test case 6.2.3.16	9.3.0	9.4.0
2012-06	RAN#56	R5s120289	1037	-	Correction to Timing Calculation on EUTRA Cells	9.3.0	9.4.0
2012-06	RAN#56	R5s120290	1036	-	Correction for SIB 7 default contents	9.3.0	9.4.0
2012-06	RAN#56	R5s120291	1035	-	Correction to GCF WI-082 EMM test case 9.2.3.1.16	9.3.0	9.4.0
2012-06	RAN#56	R5s120292	1034	-	LTE_TDD: Addition of EUTRA RRC test case 8.1.2.9	9.3.0	9.4.0
2012-06	RAN#56	R5s120294	1033	-	Correction to template cdr_RRC_ConnReqWith_v860ext	9.3.0	9.4.0
2012-06	RAN#56	R5s120295	1031	-	LTE_TDD: Addition of GCF WI-092 EMM test case 9.2.3.1.17	9.3.0	9.4.0
2012-06	RAN#56	R5s120297	1030	-	Correction to EUTRA MAC test case 7.1.4.10	9.3.0	9.4.0
2012-06	RAN#56	R5s120298	1029	-	Correction to GCF WI-082 EUTRA CSG Testcase 9.2.3.1.9	9.3.0	9.4.0
2012-06	RAN#56	R5s120301	1028	-	Addition of GCF WI 86 Multilayer test case 13.1.3	9.3.0	9.4.0
2012-06	RAN#56	R5s120303	1027	-	Correction for GERAN message definitions	9.3.0	9.4.0
2012-06	RAN#56	R5s120304	1026	-	Correction to GCF WI-081 EUTRA MAC testcase 7.1.8.1	9.3.0	9.4.0
2012-06	RAN#56	R5s120305	1025	-	Correction for EMM testcase 9.2.3.1.22	9.3.0	9.4.0
2012-06	RAN#56	R5s120306	1024	-	LTE_TDD: Addition of GCF WI-097 EUTRA - GERAN test case 6.2.3.15	9.3.0	9.4.0
2012-06	RAN#56	R5s120308	1023	-	Addition of GCF WI 86 Multilayer test case 13.4.2.4	9.3.0	9.4.0
2012-06	RAN#56	R5s120310	1022	-	Correction to EUTRA test case 8.3.2.2	9.3.0	9.4.0
2012-06	RAN#56	R5s120312	1021	-	Correction to GCF WI-086 EUTRA Multilayer Testcase 13.4.2.1	9.3.0	9.4.0
2012-06	RAN#56	R5s120313	1017	-	Correction to GCF WI-081 EUTRA MAC Testcase 7.1.4.12	9.3.0	9.4.0
2012-06	RAN#56	R5s120314	1018	-	Correction to GCF WI-081 EUTRA EPC testcase 9.2.1.1.2 and 9.2.2.1.8	9.3.0	9.4.0
2012-06	RAN#56	R5s120315	1019	-	Correction to GCF WI-089 EUTRA RRCTestcase 8.3.2.6	9.3.0	9.4.0
2012-06	RAN#56	R5s120316	1020	-	Correction to GCF WI-081 EUTRA MAC SPS testcase 7.1.4.2	9.3.0	9.4.0
2012-06	RAN#56	R5s120317	1015	-	Correction to GCF WI-086 EUTRA Multilayer Testcase 13.4.2.1	9.3.0	9.4.0
2012-06	RAN#56	R5s120318	1016	-	Correction to EUTRA Idle Mode Testcase 6.1.2.8a and 6.1.2.9a	9.3.0	9.4.0
2012-06	RAN#56	R5s120320	1014	-	Correction to EMM test case 9.2.3.3.1	9.3.0	9.4.0
2012-06	RAN#56	R5s120321	1013	-	Correction to UTRA SIB19 for IE "qRxLevMinEUTRA"	9.3.0	9.4.0
2012-06	RAN#56	R5s120322	1012	-	Correction of EUTRA Idle Mode Testcase 6.1.1.1b	9.3.0	9.4.0
2012-06	RAN#56	R5s120323	1011	-	Correction for GERAN SI2Quater message content	9.3.0	9.4.0
2012-06	RAN#56	R5s120325	1010	-	Correction to GCF WI-087 EUTRAN EMM Testcase 9.2.1.2.9	9.3.0	9.4.0

Date	TSG#	TSG Doc.	CR	Rev	Subject/Comment	Old	New
2012-06	RAN#56	R5s120326	1009	-	Correction to GCF WI-082 EUTRA CSG Testcase 9.2.1.1.18	9.3.0	9.4.0
2012-06	RAN#56	R5s120327	1007	-	Correction of GCF WI-082 EUTRA EMM Testcase 9.2.3.2.4	9.3.0	9.4.0
2012-06	RAN#56	R5s120328	1008	-	Correction of GCF WI-086 EUTRA EMM Testcase 9.2.3.3.5	9.3.0	9.4.0
2012-06	RAN#56	R5s120329	1006	-	Addition of GCF WI-082 EUTRA CSG Testcase 9.3.1.18	9.3.0	9.4.0
2012-06	RAN#56	R5s120334	1005	-	Correction to the Band applicability of single frequency operation test cases	9.3.0	9.4.0
2012-06	RAN#56	R5s120335	1004	-	LTE_TDD: Addition of GCF WI-097 Idle mode test case 6.2.3.16	9.3.0	9.4.0
2012-06	RAN#56	R5s120338	1003	-	Correction to GCF WI-082 EUTRA CSG Testcase 9.2.1.1.18	9.3.0	9.4.0
2012-06	RAN#56	R5s120339	1001	-	Correction to GCF WI-087 EUTRA EMM Testcase 9.2.1.2.8	9.3.0	9.4.0
2012-06	RAN#56	R5s120340	1002	-	LTE_TDD: Addition of GCF WI-092 EMM test case 9.2.3.1.15	9.3.0	9.4.0
2012-06	RAN#56	R5s120342	1000	-	Correction to GCF WI-086 EUTRA Multilayer Testcase 13.1.5	9.3.0	9.4.0
2012-06	RAN#56	R5s120344	0999	-	Correction to GCF WI-081 EUTRA MAC SPS testcase 7.1.4.14	9.3.0	9.4.0
2012-06	RAN#56	R5s120345	0998	-	Correction to GCF WI-091 EUTRA RLC test cases 7.2.3.10 and 7.2.3.13	9.3.0	9.4.0
2012-06	RAN#56	R5s120346	0997	-	Correction to EMM test case 9.2.1.2.1d	9.3.0	9.4.0
2012-06	RAN#56	R5s120347	0996	-	Correction to EMM test case 9.2.1.1.7	9.3.0	9.4.0
2012-06	RAN#56	RP-120653	0995	-	CR to 36.523-3: Add new verified and e-mail agreed TTCN test	9.3.0	9.4.0
2012-06	RAN#56	R5-121779	0992	-	cases in the TC lists in 36.523-3 (prose), Annex A 36523-3 routine maintenance and updates	9.4.0	10.0.0
2012-06	RAN#56	R5-121850	0993	-	Correction to Postamble Procedure for E-UTRAN to GERAN tests	9.4.0	10.0.0
2012-06	RAN#56	R5-122121	0994	-	Add new guidelines for TC executions	9.4.0	10.0.0
2012-09	RAN#57	R5-123081	1157	-	Update the guidelines for TC executions	10.0.0	10.1.0
2012-09	RAN#57	R5-123245	1158	-	Correction to postamble procedure of EUTRAN-GERAN test cases	10.0.0	10.1.0
2012-09	RAN#57	R5-123310	1159	-	Removal of technical content in 36.523-3 v9.4.0 and substitution	10.0.0	10.1.0
2012-09	RAN#57	R5-123740	1160	-	with pointer to the next Release 36523-3: Routine maintenance and updates	10.0.0	10.1.0
2012-09	RAN#57	R5s120348	1161	-	Addition of Rel-9 EUTRA RRC test case 8.1.2.14	10.0.0	10.1.0
2012-09	RAN#57	R5s120350	1162	-	Addition of GCF WI-087 EUTRA-GERAN test case 6.2.3.21	10.0.0	10.1.0
2012-09	RAN#57	R5s120352	1163	-	LTE_TDD : Addition of GCF WI-091 EUTRA MAC Testcase	10.0.0	10.1.0
2012-09	RAN#57	R5s120354	1164	-	7.1.6.1  LTE_TDD : Addition of GCF WI-091 EUTRA MAC Testcase	10.0.0	10.1.0
2012-09	RAN#57	R5s120356	1165	-	7.1.6.2 Correction to EMM test case 9.2.3.4.1	10.0.0	10.1.0
2012-09	RAN#57	R5s120357	1166	-	Correction to GERAN paging group calculation	10.0.0	10.1.0
2012-09	RAN#57	R5s120358	1167	-	Addition of GCF WI 86 EMM test case 9.2.3.3.5a	10.0.0	10.1.0
2012-09	RAN#57	R5s120360	1168	-	Enhanced decoding of GERAN Types in LTE/SAE ATS	10.0.0	10.1.0
2012-09	RAN#57	R5s120361	1169	-	Correction to Manual PLMN Selection after Switch On in LTE/SAE	10.0.0	10.1.0
2012-09	RAN#57	R5s120366	1170	-	ATS  Correction to template  "cds_DL_CommonInformation_CompressedMode_FDD" in	10.0.0	10.1.0
2012-09	RAN#57	R5s120367	1171	-	LTE/SAE ATS Addition of GCF WI-082 EMM CSG test case 9.2.1.2.14	10.0.0	10.1.0
2012-09	RAN#57	R5s120369	1172	-	Correction to EUTRA MAC test case 7.1.1.2	10.0.0	10.1.0
2012-09	RAN#57	R5s120370	1173	-	Correction to EUTRA MAC test case 7.1.4.7a	10.0.0	10.1.0
2012-09	RAN#57	R5s120371	1174	-	Correction to DRX parameter in the Tracking Area Update Request	10.0.0	10.1.0
					message	1	

Date	TSG#	TSG Doc.	CR	Rev	Subject/Comment	Old	New
2012-09	RAN#57	R5s120372	1175	-	Addition of GCF WI-087 EUTRA testcase 8.4.3.2	10.0.0	10.1.0
2012-09	RAN#57	R5s120374	1176	-	Addition of GCF WI-087 EUTRA testcase 8.4.3.3	10.0.0	10.1.0
2012-09	RAN#57	R5s120377	1177	-	Correction to EUTRA SIB 6 content for combination C10	10.0.0	10.1.0
2012-09	RAN#57	R5s120378	1178	-	Addition of GCF WI-086 EUTRA -UTRAN test case 9.2.3.3.2	10.0.0	10.1.0
2012-09	RAN#57	R5s120380	1179	-	Correction to EMM test case 9.3.1.18	10.0.0	10.1.0
2012-09	RAN#57	R5s120381	1180	-	Addition of GCF WI 86 LTE<>UTRAN test case 9.2.3.3.3	10.0.0	10.1.0
2012-09	RAN#57	R5s120383	1181	-	Correction to Uplink F4 Frequency for EUTRA Band 5	10.0.0	10.1.0
2012-09	RAN#57	R5s120386	1182	-	LTE_TDD : Addition of GCF WI-097 EUTRA EMM Testcase 9.2.1.2.8	10.0.0	10.1.0
2012-09	RAN#57	R5s120390	1183	-	LTE_TDD : Addition of GCF WI-097 EUTRA EMM Testcase 9.2.3.2.9	10.0.0	10.1.0
2012-09	RAN#57	R5s120393	1184	-	Addition of Rel9 EUTRA RRC Testcase 8.2.1.8	10.0.0	10.1.0
2012-09	RAN#57	R5s120395	1185	-	LTE_TDD : Addition of Rel9 EUTRA RRC Testcase 8.1.2.14	10.0.0	10.1.0
2012-09	RAN#57	R5s120397	1186	-	Addition of GCF WI-086 EUTRA<>UTRA HSPA Handover Testcase 8.4.1.5	10.0.0	10.1.0
2012-09	RAN#57	R5s120399	1187	-	LTE_TDD: Addition of Rel9 EUTRA RRC Testcase 8.2.1.8	10.0.0	10.1.0
2012-09	RAN#57	R5s120401	1188	-	LTE_TDD: Addition of GCF WI-097 EUTRA test case 6.2.3.21	10.0.0	10.1.0
2012-09	RAN#57	R5s120403	1189	-	Addition of GCF WI-088 EUTRA Idle Mode Testcase 6.2.3.7	10.0.0	10.1.0
2012-09	RAN#57	R5s120405	1190	-	LTE_TDD: Addition of GCF WI-096 EUTRA test case 8.3.2.3	10.0.0	10.1.0
2012-09	RAN#57	R5s120407	1191	-	Addition of GCF WI-088 EUTRA<>CDMA200 1XRTT Testcase 6.2.3.9	10.0.0	10.1.0
2012-09	RAN#57	R5s120409	1192	-	Addition of EMM testcase 9.2.1.1.1b	10.0.0	10.1.0
2012-09	RAN#57	R5s120411	1193	-	Addition of EMM testcase 9.2.1.1.13a	10.0.0	10.1.0
2012-09	RAN#57	R5s120413	1194	-	Addition of EMM testcase 9.2.1.1.15a	10.0.0	10.1.0
2012-09	RAN#57	R5s120415	1195	-	Addition of EMM testcase 9.2.1.1.16a	10.0.0	10.1.0
2012-09	RAN#57	R5s120417	1196	-	Addition of EMM testcase 9.2.3.1.18a	10.0.0	10.1.0
2012-09	RAN#57	R5s120419	1197	-	Addition of EMM testcase 9.2.1.1.7a	10.0.0	10.1.0
2012-09	RAN#57	R5s120421	1198	-	Addition of EMM testcase 9.2.3.1.15a	10.0.0	10.1.0
2012-09	RAN#57	R5s120423	1199	-	Addition of GCF WI-087 EUTRA - GERAN test case 6.2.3.17	10.0.0	10.1.0
2012-09	RAN#57	R5s120425	1200	-	Addition of GCF WI-087 EUTRA - GERAN test case 6.2.3.18	10.0.0	10.1.0
2012-09	RAN#57	R5s120427	1201	-	Correction to GCF WI-086 EUTRA EMM Testcase 9.2.1.2.1b	10.0.0	10.1.0
2012-09	RAN#57	R5s120431	1202	-	Addition of Rel 9 EUTRA RRC Interband Testcase 8.2.4.13	10.0.0	10.1.0
2012-09	RAN#57	R5s120433	1203	-	Addition of Rel9 EUTRA RRC Interband Testcase 8.1.3.11	10.0.0	10.1.0
2012-09	RAN#57	R5s120436	1204	-	Addition of Rel-9 EUTRA-HRPD Idle Mode test case 6.2.3.7a	10.0.0	10.1.0
2012-09	RAN#57	R5s120440	1205	-	Correction to GCF WI-086 EMM test case 9.2.3.3.4	10.0.0	10.1.0
2012-09	RAN#57	R5s120442		-	LTE_TDD: Addition of GCF WI-097 EMM test case 9.2.1.2.13	10.0.0	10.1.0
2012-09	RAN#57	R5s120446	1207	-	LTE_TDD: Addition of Rel9 EUTRA RRC Interband Testcase 8.1.3.11	10.0.0	10.1.0
2012-09	RAN#57	R5s120448	1208	-	LTE_TDD: Addition of Rel 9 EUTRA RRC Interband Testcase 8.2.4.13	10.0.0	10.1.0
2012-09	RAN#57	R5s120450	1209	_	Addition of Rel9 EUTRA RRC Interband Testcase 8.1.3.12	10.0.0	10.1.0
2012-09	RAN#57	R5s120452	1210	-	LTE_TDD: Addition of GCF WI-097 EMM test case 9.2.3.2.8	10.0.0	10.1.0
2012-09	RAN#57	R5s120455	1211	-	Correction to GCF WI-086 EUTRA-UTRAN Multi-layer test case 13.1.4	10.0.0	10.1.0

Date	TSG #	TSG Doc.	CR	Rev	Subject/Comment	Old	New
2012-09	RAN#57	R5s120456	1212	-	Addition of Rel9 EUTRA RRC Interband Testcase 8.2.4.15	10.0.0	10.1.0
2012-09	RAN#57	R5s120458	1213	-	Addition of GCF WI-086 EUTRA EMM Testcase 9.2.1.2.1c	10.0.0	10.1.0
2012-09	RAN#57	R5s120461	1214	-	Correction to EMM test case 9.2.1.2.1d	10.0.0	10.1.0
2012-09	RAN#57	R5s120462	1215	-	Correction to	10.0.0	10.1.0
2012-09	RAN#57	R5s120463	1216	-	f_UTRAN_PhyChReconf_InterRatCompresseModeActivate Correction to EMM test case 9.2.3.1.4	10.0.0	10.1.0
2012-09	RAN#57	R5s120464	1217	-	Correction to EMM test case 9.2.1.1.24	10.0.0	10.1.0
2012-09	RAN#57	R5s120465	1218	-	Addition of GCF WI-088 EUTRA<>CDMA200 1XRTT RRC	10.0.0	10.1.0
2012-09	RAN#57	R5s120469	1219	-	Testcase 8.3.2.9 Correction to function f_EUTRA_Capability in LTE/SAE ATS	10.0.0	10.1.0
2012-09	RAN#57	R5s120470	1220	-	Correction to usage of IP packets in EUTRA Test Mode B for IPv6-	10.0.0	10.1.0
2012-09	RAN#57	R5s120473	1221	-	Only UEs Addition of Rel 9 EUTRA RRC Interband Testcase 8.2.4.14	10.0.0	10.1.0
2012-09	RAN#57	R5s120475	1222	-	Correction to GCF WI-081 EUTRA MAC DRX testcase 7.1.6.1	10.0.0	10.1.0
2012-09	RAN#57	R5s120476	1223	-	Correction for GERAN SI2Quater message content	10.0.0	10.1.0
2012-09	RAN#57	R5s120477	1224	-	Correction to EUTRA Idle mode test case 6.2.2.2	10.0.0	10.1.0
2012-09	RAN#57	R5s120478	1225	-	Correction to GCF WI-086 EMM Testcase 9.2.3.3.5	10.0.0	10.1.0
2012-09	RAN#57	R5s120479	1226	-	Correction to ESM testcases 10.8.5 and 10.8.6	10.0.0	10.1.0
2012-09	RAN#57	R5s120480	1227	-	Correction to function f_EUTRA_RmvFbdnPLMN and CSG test	10.0.0	10.1.0
2012-09	RAN#57	R5s120481	1228	-	Correction to Multilayer test case 13.4.2.4	10.0.0	10.1.0
2012-09	RAN#57	R5s120482	1229	-	Correction to EMM test case 9.2.3.3.2	10.0.0	10.1.0
2012-09	RAN#57	R5s120483	1230	-	Correction GCF WI-082 EUTRA EMM Testcase 9.2.3.1.23	10.0.0	10.1.0
2012-09	RAN#57	R5s120484	1231	-	Correction GCF WI-086 EUTRA EMM Testcase 9.2.3.2.9	10.0.0	10.1.0
2012-09	RAN#57	R5s120485	1232	-	Correction GCF WI-086 EUTRA Multilayer Testcase 13.1.3	10.0.0	10.1.0
2012-09	RAN#57	R5s120486	1233	-	Correction GCF WI-086 EUTRA EMM Testcase 9.2.3.2.1c	10.0.0	10.1.0
2012-09	RAN#57	R5s120487	1234	-	Correction GCF WI-081 EUTRA MAC Testcase 7.1.4.12	10.0.0	10.1.0
2012-09	RAN#57	R5s120488	1235	-	Correction to EUTRA RRC test case 8.5.4.1	10.0.0	10.1.0
2012-09	RAN#57	R5s120489	1236	-	Correction GCF WI-086 EUTRA Idle Mode Testcase 6.2.1.2	10.0.0	10.1.0
2012-09	RAN#57	R5s120490	1237	-	Addition of GCF WI-086 EUTRA-UTRAN test case 8.4.2.2	10.0.0	10.1.0
2012-09	RAN#57	R5s120492	1238	-	LTE_TDD: Addition of Rel 9 EUTRA RRC Interband Testcase	10.0.0	10.1.0
2012-09	RAN#57	R5s120494	1239	-	8.2.4.14 Correction for GERAN Packet Uplink Assignment template	10.0.0	10.1.0
2012-09	RAN#57	R5s120497	1240	-	Correction to EUTRA RRC test case 8.1.3.7	10.0.0	10.1.0
2012-09	RAN#57	R5s120498	1241	-	Addition of GCF WI-087 Multi-layer test case 13.1.7	10.0.0	10.1.0
2012-09	RAN#57	R5s120500	1242	-	Addition of EUTRA Multi-layer test case 13.1.8	10.0.0	10.1.0
2012-09	RAN#57	R5s120502	1243	-	Addition of GCF WI-087 EUTRA - GERAN test case 6.2.3.19	10.0.0	10.1.0
2012-09	RAN#57	R5s120504	1244	-	Addition of GCF WI-087 Multi-layer test case 13.1.9	10.0.0	10.1.0
2012-09	RAN#57	R5s120506	1245	-	Correction to Rel9 EUTRA RRC testcase 8.2.1.8	10.0.0	10.1.0
2012-09	RAN#57	R5s120507		-	Correction to EMM test case 9.2.1.2.13	10.0.0	10.1.0
2012-09	RAN#57	R5s120508	1247	-	Correction to EMM test case 9.1.5.1	10.0.0	10.1.0
2012-09	RAN#57	R5s120509	1248	-	Addition of GCF WI-087 Multi-layer test case 13.1.10	10.0.0	10.1.0
			Ī		,		1

Date	TSG#	TSG Doc.	CR	Rev	Subject/Comment	Old	New
2012-09	RAN#57	R5s120511	1249	-	Correction to f_UT_ConfigureCombinedAttach and	10.0.0	10.1.0
2012-09	RAN#57	R5s120515	1250	-	f_UT_ConfigureEPSAttach Addition of GCF WI-087 Multi-layer test case 6.2.3.20	10.0.0	10.1.0
2012-09	RAN#57	R5s120517	1251	-	Addition of Rel9 EUTRA<>CDMA2000 1xRTT Testcase 6.2.3.9a	10.0.0	10.1.0
2012-09	RAN#57	R5s120519	1252	-	Correction to GERAN Type Defs in LTE/SAE ATS	10.0.0	10.1.0
2012-09	RAN#57	R5s120520	1253	-	Correction to initial 'Power Off' MMI command in LTE/SAE ATS	10.0.0	10.1.0
2012-09	RAN#57	R5s120521	1254	-	Addition of GCF WI-087 EUTRA - GERAN test case 6.2.3.24	10.0.0	10.1.0
2012-09	RAN#57	R5s120523	1255	-	Correction to function f_SelectionExpr	10.0.0	10.1.0
2012-09	RAN#57	R5s120524	1256	-	Addition of Rel9 EUTRA<>CDMA2000 1xRTT Testcase 6.2.3.10a	10.0.0	10.1.0
2012-09	RAN#57	R5s120527	1257	-	Correction to GCF WI-087 testcase 6.2.3.16	10.0.0	10.1.0
2012-09	RAN#57	R5s120528	1258	-	Correction to Selection Expression for EMM test case 9.2.3.2.4 and 9.2.1.2.4	10.0.0	10.1.0
2012-09	RAN#57	R5s120529	1259	-	Correction of GCF WI-086 EMM testcase 9.2.3.2.1a	10.0.0	10.1.0
2012-09	RAN#57	R5s120531	1260	-	Correction to multiLayer test case 13.1.3	10.0.0	10.1.0
2012-09	RAN#57	R5s120532	1261	-	Correction to EMM test case 9.2.3.3.5a	10.0.0	10.1.0
2012-09	RAN#57	R5s120533	1262	-	Correction to WI-086 EUTRA-UTRAN EMM Testcase 9.2.3.2.14	10.0.0	10.1.0
2012-09	RAN#57	R5s120534	1263	-	Correction to function fl_EUTRA_CheckNoAttach_Common	10.0.0	10.1.0
2012-09	RAN#57	R5s120535	1264	-	Addition of GCF WI-086 UTRA<>EUTRA HSPA Handover	10.0.0	10.1.0
2012-09	RAN#57	R5s120551	1265	-	Testcase 8.4.2.4  Correction to GCF WI-086 RRC test case 8.4.1.5	10.0.0	10.1.0
2012-09	RAN#57	R5s120552	1266	-	Addition of GCF WI-089 EUTRA test case 8.3.2.5	10.0.0	10.1.0
2012-09	RAN#57	R5s120554	1267	-	Addition of Rel-9 EUTRA-HRPD Idle Mode test case 6.2.3.8a	10.0.0	10.1.0
2012-09	RAN#57	R5s120556	1268	-	LTE_TDD: Addition of GCF WI-097 EUTRA Idle Mode testcase 6.2.3.17	10.0.0	10.1.0
2012-09	RAN#57	R5s120558	1269	-	LTE_TDD: Addition of GCF WI-097 EUTRA Idle Mode testcase 6.2.3.18	10.0.0	10.1.0
2012-09	RAN#57	R5s120560	1270	-	LTE_TDD: Addition of GCF WI-097 EMM test case 9.2.3.2.11	10.0.0	10.1.0
2012-09	RAN#57	R5s120562	1271	-	LTE_TDD: Addition of GCF WI-097 EMM test case 9.2.3.4.1	10.0.0	10.1.0
2012-09	RAN#57	R5s120564	1272	-	Correction to GCF WI-086 EUTRA-UTRAN test case 9.2.2.1.10	10.0.0	10.1.0
2012-09	RAN#57	R5s120565	1273	-	Correction to EUTRA RRC test case 8.1.3.7	10.0.0	10.1.0
2012-09	RAN#57	R5s120566	1274	-	Correction to applicability for test case 6.1.2.15	10.0.0	10.1.0
2012-09	RAN#57	R5s120567	1275	-	Correction to EMM test case 9.2.3.4.1	10.0.0	10.1.0
2012-09	RAN#57	R5s120568	1276	-	Addition of GCF WI-089 EUTRA test case 6.2.1.1	10.0.0	10.1.0
2012-09	RAN#57	R5s120570	1277	-	Addition of GCF WI-087 LTE<>GERAN Multilayer Testcase 13.3.2.2	10.0.0	10.1.0
2012-09	RAN#57	R5s120572	1278	-	Correction EUTRA<>GERAN Testcases using Multiple GERAN Cell	10.0.0	10.1.0
2012-09	RAN#57	R5s120573	1279	-	Correction to EUTRA<>UTRA Band IX Testcases	10.0.0	10.1.0
2012-09	RAN#57	R5s120574	1280	-	Correction to GCF WI-087 EUTRA EMM testcase 9.2.3.2.13	10.0.0	10.1.0
2012-09	RAN#57	R5s120575	1281	-	Correction to EMM test cases 9.3.1.4, 9.3.1.5, 9.3.1.6	10.0.0	10.1.0
2012-09	RAN#57	R5s120576	1282	-	Correction for function fl_ConvertPLMN	10.0.0	10.1.0
2012-09	RAN#57	R5s120579	1283	-	Correction to GCF WI-087 EUTRA EMM testcase 9.2.3.2.8	10.0.0	10.1.0
2012-09	RAN#57	R5s120580	1284	-	LTE_TDD: Addition of EUTRA test case 8.1.3.12	10.0.0	10.1.0
2012-09	RAN#57	R5s120582	1285	-	LTE_TDD: Addition of EUTRA test case 8.2.4.15	10.0.0	10.1.0

Date	TSG #	TSG Doc.	CR	Rev	Subject/Comment	Old	New
2012-09	RAN#57	R5s120584	1286	-	Correction to EUTRA EMM testcase 9.2.3.3.5a	10.0.0	10.1.0
2012-09	RAN#57	R5s120585	1287	-	Correction to GCF WI-082 EMM testcases 9.2.3.1.10, 9.2.3.1.11, 9.2.3.1.12 and 9.2.3.1.16	10.0.0	10.1.0
2012-09	RAN#57	R5s120586	1288	-	Correction to Common IRAT NAS templates in LTE/SAE ATS	10.0.0	10.1.0
2012-09	RAN#57	R5s120587	1289	-	Correction to LTE<>GERAN test cases	10.0.0	10.1.0
2012-09	RAN#57	R5s120588	1290	-	LTE_TDD: Addition of GCF WI-097 EUTRA test case 6.2.3.19	10.0.0	10.1.0
2012-09	RAN#57	R5s120590	1291	-	LTE_TDD: Addition of GCF WI-097 EUTRA test case 6.2.3.20	10.0.0	10.1.0
2012-09	RAN#57	R5s120592	1292	-	LTE_TDD: Addition of GCF WI-097 Multilayer test case 13.1.7	10.0.0	10.1.0
2012-09	RAN#57	R5s120594	1293	-	LTE_TDD: Addition of GCF WI-097 Multilayer test case 13.1.8	10.0.0	10.1.0
2012-09	RAN#57	R5s120600	1294	-	Correction to GCF WI-087 EUTRA Multilayer testcase 13.1.9	10.0.0	10.1.0
2012-09	RAN#57	R5s120602	1295	-	Correction for GERAN cell selection parameters	10.0.0	10.1.0
2012-09	RAN#57	R5s120604	1296	-	Correction to GCF WI-086 EMM test case 9.2.3.3.3	10.0.0	10.1.0
2012-09	RAN#57	RP-121107	1297	-	CR to 36.523-3: Add new verified and e-mail agreed TTCN test cases in the TC lists in 36.523-3 (prose), Annex A	10.0.0	10.1.0
2012-12	RAN#58	R5-125091	1298	-	Correction to system information scheduling in section 7.7.2	10.1.0	10.2.0
2012-12	RAN#58	R5-125093	1299	-	Correction to delay after RRC CONN REL in section 7.18	10.1.0	10.2.0
2012-12	RAN#58	R5-125127	1300	-	Update guidelines for TC executions	10.1.0	10.2.0
2012-12	RAN#58	R5-125133	1301	-	New PIXIT to minimize loopback delay	10.1.0	10.2.0
2012-12	RAN#58	R5-125278	1302	-	Change of default value for px_RRC_CipheringAlgorithm	10.1.0	10.2.0
2012-12	RAN#58	R5-125755	1303	-	36523-3: Routine maintenance and updates	10.1.0	10.2.0
2012-12	RAN#58	R5s120597	1304	-	Correction to UT function for "UE Switch On" in LTE/SAE ATS	10.1.0	10.2.0
2012-12	RAN#58	R5s120611	1305	-	LTE_TDD: Addition of GCF WI-091 EUTRA Idle mode testcase 6.1.1.6	10.1.0	10.2.0
2012-12	RAN#58	R5s120613	1306	-	LTE_TDD: Addition of GCF WI-091 EUTRA RRC test case 8.3.3.1	10.1.0	10.2.0
2012-12	RAN#58	R5s120615	1307	-	Correction for GERAN initialisation functions	10.1.0	10.2.0
2012-12	RAN#58	R5s120617	1308	-	Addition of GCF WI-081 EUTRA Manual CSG Testcase 6.3.5	10.1.0	10.2.0
2012-12	RAN#58	R5s120619	1309	-	LTE_TDD: Addition of GCF WI-097 EMM testcase 9.2.3.2.13	10.1.0	10.2.0
2012-12	RAN#58	R5s120623	1310	-	Correction to EUTRA RRC test case 8.5.4.1	10.1.0	10.2.0
2012-12	RAN#58	R5s120628	1311	-	Correction to EMM test case 9.2.3.1.17	10.1.0	10.2.0
2012-12	RAN#58	R5s120629	1312	-	Correction to EUTRA MAC test case 7.1.3.9	10.1.0	10.2.0
2012-12	RAN#58	R5s120632	1313	-	LTE_TDD: Addition of GCF WI-092 EMM testcase 9.3.1.6	10.1.0	10.2.0
2012-12	RAN#58	R5s120634	1314	-	Correction to EUTRA MAC test case 7.1.6.1	10.1.0	10.2.0
2012-12	RAN#58	R5s120637	1315	-	Correction to EUTRA-GERAN Multi-Layer test cases 13.1.7, 13.1.8, 13.1.9 and 13.1.10	10.1.0	10.2.0
2012-12	RAN#58	R5s120638	1316	-	Correction to EUTRA-GERAN Idle Mode test case 6.2.3.17	10.1.0	10.2.0
2012-12	RAN#58	R5s120639	1317	-	Correction to EMM test case 9.2.3.3.5a	10.1.0	10.2.0
2012-12	RAN#58	R5s120641	1318	-	Correction to EUTRA test cases	10.1.0	10.2.0
2012-12	RAN#58	R5s120642	1319	-	Correction to function f_IPv4IPv6_IcmpEchoReply	10.1.0	10.2.0
2012-12	RAN#58	R5s120643	1320	-	LTE_TDD: Addition of GCF WI-097 EMM testcase 9.2.3.2.14	10.1.0	10.2.0
2012-12	RAN#58	R5s120647	1321	-	Addition of EUTRA test case 6.1.2.15b	10.1.0	10.2.0
2012-12	RAN#58	R5s120649	1322	-	Addition of GCF WI-086 EMM test case 9.2.3.2.1b	10.1.0	10.2.0

Date	TSG#	TSG Doc.	CR	Rev	Subject/Comment	Old	New
2012-12	RAN#58	R5s120651	1323	-	Addition of GCF WI-151 LTE FDD-TDD Inter-mode test case 6.1.1.3a	10.1.0	10.2.0
2012-12	RAN#58	R5s120653	1324	-	Addition of GCF WI-151 LTE FDD-TDD Inter-mode test case 8.1.3.11a	10.1.0	10.2.0
2012-12	RAN#58	R5s120655	1325	-	Addition of GCF WI-151 LTE FDD-TDD Inter-mode test case 8.2.4.10	10.1.0	10.2.0
2012-12	RAN#58	R5s120657	1326	-	Correction for GERAN PTC initialisation	10.1.0	10.2.0
2012-12	RAN#58	R5s120658	1327	-	Correction to EUTRA MAC test case 7.1.6.2	10.1.0	10.2.0
2012-12	RAN#58	R5s120659	1328	_	Correction to EUTRA InterRAT test function	10.1.0	10.2.0
2012-12	RAN#58	R5s120660	1329	-	Correction to EUTRA InterRAT Testcases	10.1.0	10.2.0
2012-12	RAN#58	R5s120661	1330	-	Addition of GCF WI-151 LTE FDD-TDD Inter-mode test case 6.1.1.1a	10.1.0	10.2.0
2012-12	RAN#58	R5s120663	1331	-	Addition of GCF WI-151 LTE FDD-TDD Inter-mode test case 13.4.1.3	10.1.0	10.2.0
2012-12	RAN#58	R5s120666	1332	-	Correction to Selection Expressions in LTE/SAE ATS	10.1.0	10.2.0
2012-12	RAN#58	R5s120667	1333	-	Correction to EUTRA MAC Testcase 7.1.3.9	10.1.0	10.2.0
2012-12	RAN#58	R5s120668	1334	-	Correction to EUTRA GCF WI-086 Multilayer Testcase 13.1.3	10.1.0	10.2.0
2012-12	RAN#58	R5s120669	1335	-	Correction to EUTRA GCF WI-086 EMM Testcase 9.2.1.2.1b	10.1.0	10.2.0
2012-12	RAN#58	R5s120670	1336	-	Correction to EUTRA Idle Mode test case 6.2.3.15	10.1.0	10.2.0
2012-12	RAN#58	R5s120671	1337	-	Correction to EUTRA GCF WI-086 RRC Testcase 8.4.1.5	10.1.0	10.2.0
2012-12	RAN#58	R5s120672	1338	-	Correction to Multilayer test case 13.4.2.4	10.1.0	10.2.0
2012-12	RAN#58	R5s120673	1339	-	Correction to f_UTRAN_CS_Fallback_WithHandover function	10.1.0	10.2.0
2012-12	RAN#58	R5s120675	1340	-	Addition of Rel 9 EUTRA RRC Interband Testcase 8.3.1.12	10.1.0	10.2.0
2012-12	RAN#58	R5s120677	1341	-	Addition of Rel 9 EUTRA RRC Interband Testcase 8.3.1.14	10.1.0	10.2.0
2012-12	RAN#58	R5s120679	1342	-	Addition of Rel 9 EUTRA RRC Interband Testcase 13.4.1.4	10.1.0	10.2.0
2012-12	RAN#58	R5s120681	1343	-	Addition of Rel 9 EUTRA RRC Interband Testcase 8.3.1.15	10.1.0	10.2.0
2012-12	RAN#58	R5s120683	1344	-	Correction to EUTRA EMM Testcase 9.2.3.1.23 and 9.2.3.2.3	10.1.0	10.2.0
2012-12	RAN#58	R5s120684	1345	-	Correction to GCF WI-081 EUTRA CSG Testcase 6.3.5	10.1.0	10.2.0
2012-12	RAN#58	R5s120685	1346	-	Correction to Idle ModeTest Cases 6.1.1.3, 6.1.1.3b and 6.2.1.4.	10.1.0	10.2.0
2012-12	RAN#58	R5s120686	1347	-	Correction to GCF WI-086 UTRA<>EUTRA RRC Testcases 8.4.2.2 & 8.4.2.4	10.1.0	10.2.0
2012-12	RAN#58	R5s120688	1348	-	Correction to GCF WI-086 EUTRA EMM Testcase 9.2.3.3.2	10.1.0	10.2.0
2012-12	RAN#58	R5s120689	1349	-	LTE_TDD: Addition of GCF WI-097 EUTRA RRC Testcase 8.4.3.2	10.1.0	10.2.0
2012-12	RAN#58	R5s120693	1350	-	Addition of GCF WI-151 LTE FDD-TDD Inter-mode test case 8.2.4.13a	10.1.0	10.2.0
2012-12	RAN#58	R5s120695	1351	-	Corrections to Eutra EMM Test case 9.2.3.4.1	10.1.0	10.2.0
2012-12	RAN#58	R5s120696	1352	-	Corrections to EUTRA EMM Test case 9.2.3.1.16	10.1.0	10.2.0
2012-12	RAN#58	R5s120697	1353	-	Correction to GCF WI-086 EMM test case 9.2.3.3.3	10.1.0	10.2.0
2012-12	RAN#58	R5s120698	1354	-	Corrections to EMM test case 9.2.1.1.7a	10.1.0	10.2.0
2012-12	RAN#58	R5s120699	1355	-	Corrections to Multi-layer test case 13.1.9	10.1.0	10.2.0
2012-12	RAN#58	R5s120700	1356	-	Addition of Rel-9 LTE Multi-layer Procedures test case 13.3.1.3	10.1.0	10.2.0
2012-12	RAN#58	R5s120702	1357	-	Correction to EUTRA EMM Testcase 9.2.3.2.3	10.1.0	10.2.0
2012-12	RAN#58	R5s120703	1358	-	Corrections to EMM test case 9.2.3.34	10.1.0	10.2.0
2012-12	RAN#58	R5s120704	1359	-	Addition of Rel 9 EUTRA RRC Interband Testcase 8.3.1.13	10.1.0	10.2.0

Date	TSG#	TSG Doc.	CR	Rev	Subject/Comment	Old	New
2012-12	RAN#58	R5s120706	1360	-	Corrections to EUTRA RRC test case 8.5.4.1	10.1.0	10.2.0
2012-12	RAN#58	R5s120707	1361	-	Corrections to EUTRA EMM test case 9.2.3.3.1	10.1.0	10.2.0
2012-12	RAN#58	R5s120708	1362	-	Corrections to EUTRA Idle Mode Test case 6.2.3.19	10.1.0	10.2.0
2012-12	RAN#58	R5s120709	1363	-	Addition of Rel-9 LTE Multi-layer Procedures test case 13.4.1.5	10.1.0	10.2.0
2012-12	RAN#58	R5s120711	1364	-	Correction to GCF WI-086 EUTRA EMM Testcase 9.2.3.3.4.	10.1.0	10.2.0
2012-12	RAN#58	R5s120713	1365	-	Addition of GCF WI-151 EUTRA FDD-TDD Testcase 8.3.1.12a	10.1.0	10.2.0
2012-12	RAN#58	R5s120715	1366	-	Corrections to EMM test case 9.2.3.3.5a	10.1.0	10.2.0
2012-12	RAN#58	R5s120719	1367	-	Correction to UTRAN functions	10.1.0	10.2.0
2012-12	RAN#58	R5s120720	1368	-	Corrections to function f_EUTRA_RmvFbdnPLMN function	10.1.0	10.2.0
2012-12	RAN#58	R5s120721	1369	-	Corrections to EMM test case 9.2.2.1.3	10.1.0	10.2.0
2012-12	RAN#58	R5s120722	1370	-	Addition of GCF WI-151 LTE FDD-TDD Inter-mode test case 8.3.1.14a	10.1.0	10.2.0
2012-12	RAN#58	R5s120724	1371	-	Correction to EMM test case 9.2.1.2.15	10.1.0	10.2.0
2012-12	RAN#58	R5s120725	1372	-	Addition of GCF WI-151 LTE FDD-TDD Inter-mode test case 8.3.1.13a	10.1.0	10.2.0
2012-12	RAN#58	R5s120727	1373	-	Corrections to IMS procedures in LTE test suite	10.1.0	10.2.0
2012-12	RAN#58	R5s120728	1374	-	Correction to EUTRA EMM test case 9.2.3.3.5	10.1.0	10.2.0
2012-12	RAN#58	R5s120738	1375	-	LTE_TDD: Addition of GCF WI-096 Idle Mode test case 6.2.1.2	10.1.0	10.2.0
2012-12	RAN#58	R5s120740	1376	-	LTE_TDD: Addition of GCF WI-096 Idle Mode test case 6.2.2.1	10.1.0	10.2.0
2012-12	RAN#58	R5s120742	1377	-	LTE_TDD: Addition of GCF WI-096 Idle Mode test case 6.2.2.8	10.1.0	10.2.0
2012-12	RAN#58	R5s120744	1378	-	LTE_TDD: Addition of GCF WI-096 Idle Mode test case 6.2.3.3	10.1.0	10.2.0
2012-12	RAN#58	R5s120746	1379	-	LTE_TDD: Addition of GCF WI-096 Idle Mode test case 6.2.3.5	10.1.0	10.2.0
2012-12	RAN#58	R5s120748	1380	-	LTE_TDD: Addition of GCF WI-096 Idle Mode test case 6.2.3.6	10.1.0	10.2.0
2012-12	RAN#58	R5s120750	1381	-	LTE_TDD: Addition of GCF WI-096 Idle Mode test case 6.2.3.13	10.1.0	10.2.0
2012-12	RAN#58	R5s120752	1382	-	LTE_TDD: Addition of GCF WI-096 Idle Mode test case 6.2.3.31	10.1.0	10.2.0
2012-12	RAN#58	R5s120754	1383	-	LTE_TDD: Addition of GCF WI-096 Idle Mode test case 6.2.3.32	10.1.0	10.2.0
2012-12	RAN#58	R5s120756	1384	-	LTE_TDD: Addition of GCF WI-096 RRC test case 8.1.3.6	10.1.0	10.2.0
2012-12	RAN#58	R5s120758	1385	-	LTE_TDD: Addition of GCF WI-096 RRC test case 8.5.2.1	10.1.0	10.2.0
2012-12	RAN#58	R5s120760	1386	-	LTE_TDD: Addition of GCF WI-096 EMM test case 9.2.1.2.1b	10.1.0	10.2.0
2012-12	RAN#58	R5s120762	1387	-	LTE_TDD: Addition of GCF WI-096 EMM test case 9.2.2.1.10	10.1.0	10.2.0
2012-12	RAN#58	R5s120764	1388	-	LTE_TDD: Addition of GCF WI-096 EMM test case 9.2.3.3.3	10.1.0	10.2.0
2012-12	RAN#58	R5s120768	1389	-	Corrections to Multi-layer test cases 13.1.7,13.1.8,13.1.9,13.1.10	10.1.0	10.2.0
2012-12	RAN#58	R5s120769	1390	-	Correction to fl_EUTRA_RRC_Procedure_Latency function	10.1.0	10.2.0
2012-12	RAN#58	R5s120770	1391	-	Correction to GCF WI-086 EUTRA<>UTRA Testcases 6.2.1.3 and 8.3.3.2	10.1.0	10.2.0
2012-12	RAN#58	R5s120771	1392	-	Correction to GCF WI-082 EUTRA Multilayer Testcase 13.3.1.2	10.1.0	10.2.0
2012-12	RAN#58	R5s120772	1393	-	Addition of Rel 9 GCF WI-151 EUTRA RRC Testcase 6.1.2.16	10.1.0	10.2.0
2012-12	RAN#58	R5s120774	1394	-	Addition of GCF WI-087 Multi layer test case 13.4.2.5	10.1.0	10.2.0
2012-12	RAN#58	R5s120776	1395	-	Addition of Rel-9 EUTRA-UTRAN RRC test case 8.1.3.6a	10.1.0	10.2.0
2012-12	RAN#58	R5s120778	1396	-	Correction to GCF WI-086 E-UTRA to UTRAN RRC test case 8.4.1.5	10.1.0	10.2.0

Date	TSG #	TSG Doc.	CR	Rev	Subject/Comment	Old	New
2012-12	RAN#58	R5s120779	1397	-	LTE_TDD : Addition of Rel9 EUTRA Multilayer Testcase 13.3.1.3	10.1.0	10.2.0
2012-12	RAN#58	R5s120781	1398	-	LTE_TDD : Addition of Rel9 EUTRA Multilayer Testcase 13.4.1.5	10.1.0	10.2.0
2012-12	RAN#58	R5s120783	1399	-	Addition of Rel 9 RSRQ Idle Mode Testcase 6.1.2.2a	10.1.0	10.2.0
2012-12	RAN#58	R5s120785	1400	-	Addition of GCF WI-151 EUTRA FDD-TDD Intermode Testcase 6.1.2.15a	10.1.0	10.2.0
2012-12	RAN#58	R5s120787	1401	-	Correction to EMM Test Case 9.2.1.2.1d	10.1.0	10.2.0
2012-12	RAN#58	R5s120788	1402	-	Correction to GCF WI-086 EUTRA EMM Testcase 9.2.1.2.1d	10.1.0	10.2.0
2012-12	RAN#58	R5s120789	1403	-	Correction to EUTRA Idle Mode Testcase 6.1.2.9a	10.1.0	10.2.0
2012-12	RAN#58	R5s120790	1404	-	Correction to GCF WI-086 EMM test case 9.2.3.3.2	10.1.0	10.2.0
2012-12	RAN#58	R5s120791	1405	-	Corrections to EUTRA Idle Mode Test Cases	10.1.0	10.2.0
2012-12	RAN#58	R5s120793	1406	-	Correction to GCF WI-087 LTE<>GERAN Testcase 6.2.3.24	10.1.0	10.2.0
2012-12	RAN#58	R5s120797	1407	-	LTE_TDD: Addition of GCF WI-096 Idle Mode test case 6.2.3.6	10.1.0	10.2.0
2012-12	RAN#58	R5s120799	1408	-	Correction to f_UTRAN_LocationUpdate_WithoutLAUReq function	10.1.0	10.2.0
2012-12	RAN#58	R5s120800	1409	-	Correction to ESM test cases 10.8.5 and 10.8.6	10.1.0	10.2.0
2012-12	RAN#58	R5s120801	1410	-	Correction to Idle Mode test case 6.2.2.2	10.1.0	10.2.0
2012-12	RAN#58	R5s120802	1411	-	Correction to GERAN XID procedure	10.1.0	10.2.0
2012-12	RAN#58	R5s120808	1412	-	Addition of Rel9 EUTRA RRC test case 8.5.1.6	10.1.0	10.2.0
2012-12	RAN#58	R5s120810	1413	-	Corrections to EUTRA RRC test case 8.5.4.1	10.1.0	10.2.0
2012-12	RAN#58	R5s120811	1414	-	Correction to Idle Mode test case 6.2.1.1	10.1.0	10.2.0
2012-12	RAN#58	R5s120812	1415	-	Addition of GCF WI-151 EUTRA FDD-TDD Inter-mode test case 8.2.4.14a.	10.1.0	10.2.0
2012-12	RAN#58	R5s120815	1416	-	Correction to EUTRA Idle Mode Test Case 6.2.1.4	10.1.0	10.2.0
2012-12	RAN#58	R5s120817	1417	-	Addition of GCF WI-151 EUTRA FDD-TDD Inter-mode test case 8.2.4.15a.	10.1.0	10.2.0
2012-12	RAN#58	R5s120819	1418	-	Correction to f_UTRAN_CS_Fallback_WithHandover function	10.1.0	10.2.0
2012-12	RAN#58	R5s120820	1419	-	Correction to EUTRA Multi Layer test case 13.3.2.2	10.1.0	10.2.0
2012-12	RAN#58	R5s120821	1420	-	Correction to f_GetTestcaseAttrib_Eutra_Release function	10.1.0	10.2.0
2012-12	RAN#58	R5s120822	1421	-	Correction to GCF WI-081 MAC test cases 7.1.7.1.x and 7.1.7.2.1	10.1.0	10.2.0
2012-12	RAN#58	R5s120823	1422	-	for Band 18.  Correction to GCF WI-086 EUTRA RRC Testcase 8.4.1.5	10.1.0	10.2.0
2012-12	RAN#58	R5s120824	1423	-	Correction to GCF WI-087 EUTRA RRC Testcase 9.2.1.2.1b	10.1.0	10.2.0
2012-12	RAN#58	R5s120825	1424	-	Correction to GCF WI-086 EUTRA EMM Testcase 9.2.3.2.1b	10.1.0	10.2.0
2012-12	RAN#58	R5s120826	1425	-	Correction to Rel9 EUTRA Multilayer Testcase 13.3.1.3	10.1.0	10.2.0
2012-12	RAN#58	R5s120827	1426	-	Addition of Rel9 EUTRA RRC Interband Testcase 8.3.1.16.	10.1.0	10.2.0
2012-12	RAN#58	R5s120829	1427	-	Correction to GCF WI-086 EUTRA EMM Testcase 9.2.1.2.1c	10.1.0	10.2.0
2012-12	RAN#58	R5s120831	1428	-	Correction to GCF WI-086 EUTRA EMM Testcase 9.2.3.2.1c	10.1.0	10.2.0
2012-12	RAN#58	R5s120832	1429	-	Correction to GCF WI-082 EUTRA CSG Testcase 6.3.5	10.1.0	10.2.0
2012-12	RAN#58	R5s120833	1430	-	Correction to GCF WI-087 EUTRA EMM Testcase 9.2.1.2.13	10.1.0	10.2.0
2012-12	RAN#58	R5s120834	1431	-	Correction to GCF WI-086 EUTRA EMM Testcase 9.2.3.2.1b	10.1.0	10.2.0
2012-12	RAN#58	R5s120835	1432	-	Correction to GCF WI-087 EUTRA EMM Testcases 9.2.3.2.3, 9.2.1.2.1b, 9.2.3.2.1b	10.1.0	10.2.0
2012-12	RAN#58	R5s120836	1433	-	Correction to Rel 9 GCF WI-151 EUTRA RRC Testcase 6.1.2.15a	10.1.0	10.2.0

Date	TSG #	TSG Doc.	CR	Rev	Subject/Comment	Old	New
2012-12	RAN#58	R5s120837	1434	-	Correction to GCF WI-087 EUTRA EMM Testcase 9.2.3.4.1	10.1.0	10.2.0
2012-12	RAN#58	R5s120838	1435	-	Correction to GCF WI-087 EUTRA EMM Testcase 9.2.3.1.6	10.1.0	10.2.0
2012-12	RAN#58	R5s120839	1436	-	Correction to Rel9 EUTRA Hybrid Cell Testcase 6.4.1	10.1.0	10.2.0
2012-12	RAN#58	R5s120841	1437	-	Correction to Rel 9 GCF WI-151 EUTRA RRC Testcase 6.1.1.3a	10.1.0	10.2.0
2012-12	RAN#58	R5s120842	1438	-	Correction to Testcase Release Applicability of Rel9 EUTRA Testcases.	10.1.0	10.2.0
2012-12	RAN#58	R5s120843	1439	-	LTE_TDD : Addition of Rel9 GCF WI-150 EUTRA RSRQ Idle Mode Testcase 6.1.2.2a	10.1.0	10.2.0
2012-12	RAN#58	RP-121670	1440	-	CR to 36.523-3: Add new verified and e-mail agreed TTCN test cases in the TC lists in 36.523-3 (prose), Annex A	10.1.0	10.2.0
2013-03	RAN#59	R5-130670	1441	-	36523-3: Routine maintenance and updates	10.2.0	10.3.0
2013-03	RAN#59	R5-130693	1442	-	36523-3: Introduce CA test model and ASP	10.2.0	10.3.0
2013-03	RAN#59	R5s120830	1443	-	Correction to GCF WI-087 EUTRA EMM testcase 9.2.3.3.5	10.2.0	10.3.0
2013-03	RAN#59	R5s120849	1444	-	Correction to f_UTRAN_CellInfo_SetMultiplePLMNIdentities	10.2.0	10.3.0
2013-03	RAN#59	R5s120852	1445	-	Corrections to Redirection Test Cases	10.2.0	10.3.0
2013-03	RAN#59	R5s120853	1446	-	Correction to EUTRA Idle Mode Test Case 6.2.3.13	10.2.0	10.3.0
2013-03	RAN#59	R5s120854	1447	-	LTE_TDD : Addition of Rel9 EUTRA Interband Testcase 8.3.1.12	10.2.0	10.3.0
2013-03	RAN#59	R5s120856	1448	-	LTE_TDD : Addition of Rel9 EUTRA Interband Testcase 8.3.1.14	10.2.0	10.3.0
2013-03	RAN#59	R5s120860	1449	-	Corrections to Rel9 EUTRA RRC Test case 8.3.1.16	10.2.0	10.3.0
2013-03	RAN#59	R5s120861	1450	-	Correction to GCF WI-87 EUTRA Multilayer Testcase 13.3.2.2	10.2.0	10.3.0
2013-03	RAN#59	R5s120862	1451	-	LTE_TDD : Addition of Rel9 EUTRA Interband Testcase 8.3.1.15	10.2.0	10.3.0
2013-03	RAN#59	R5s120864	1452	-	LTE_TDD : Addition of Rel9 EUTRA RRC Testcase 8.5.1.6	10.2.0	10.3.0
2013-03	RAN#59	R5s120866	1453	-	Correction to GCF WI-87 EUTRA EMM Testcase 9.2.3.3.5a	10.2.0	10.3.0
2013-03	RAN#59	R5s120867	1454	-	Corrections to EUTRA EMM Test cases	10.2.0	10.3.0
2013-03	RAN#59	R5s120868	1455	-	Correction to EUTRA WI-086 Multilayer Testcase 13.1.3	10.2.0	10.3.0
2013-03	RAN#59	R5s120869	1456	-	Correction to EUTRA RRC Test Case 8.3.1.11a	10.2.0	10.3.0
2013-03	RAN#59	R5s120870	1457	-	Correction to EUTRA RRC Test Cases 8.2.4.15 and 8.2.4.15a	10.2.0	10.3.0
2013-03	RAN#59	R5s120871	1458	-	LTE_TDD: Correction to UTRA-TDD RRC RAB Template	10.2.0	10.3.0
2013-03	RAN#59	R5s120872	1459	-	LTE_TDD: Correction to GCF WI-086 EUTRA EMM Testcase 9.2.1.2.5,9.2.1.2.6 and 9.2.1.2.7	10.2.0	10.3.0
2013-03	RAN#59	R5s120873	1460	-	LTE_TDD: Correction to GCF WI-096 EUTRA EMM Testcase 9.2.1.2.15	10.2.0	10.3.0
2013-03	RAN#59	R5s120876	1461	-	Correction to EUTRA Idle Mode Test Case 6.1.1.3a	10.2.0	10.3.0
2013-03	RAN#59	R5s120878	1462	-	Correction to EMM test case 9.2.3.2.3	10.2.0	10.3.0
2013-03	RAN#59	R5s120879	1463	-	Addition of GCF WI-150 Rel-9 EUTRA RSRQ test case 6.1.2.3a	10.2.0	10.3.0
2013-03	RAN#59	R5s120883	1464	-	Addition of GCF WI-150 Rel9 RSRQ Idle Mode Testcase 6.1.2.17	10.2.0	10.3.0
2013-03	RAN#59	R5s120885	1465	-	Correction to GCF WI-82 EUTRA EMM Testcase 9.2.1.1.23	10.2.0	10.3.0
2013-03	RAN#59	R5s120886	1466	-	Correction to GCF WI-82 EUTRA EMM Testcase 9.2.2.1.6	10.2.0	10.3.0
2013-03	RAN#59	R5s120888	1467	-	Correction to GCF WI-82 EUTRA EMM Testcase 9.2.1.1.24	10.2.0	10.3.0
2013-03	RAN#59	R5s120889	1468	-	Correction to GCF WI-87 EUTRA EMM Testcase 9.2.1.2.15	10.2.0	10.3.0
2013-03	RAN#59	R5s120890	1469	-	Correction to declarations based on XSD types in LTE Test Suite.	10.2.0	10.3.0
2013-03	RAN#59	R5s120891	1470	-	Addition of GCF WI-159 Rel-9 LTE Pre-registration at 1xRTT test case 13.4.4.1	10.2.0	10.3.0

Date	TSG#	TSG Doc.	CR	Rev	Subject/Comment	Old	New
2013-03	RAN#59	R5s120893	1471	-	Correction to EMM Test Cases 9.2.1.1.12, 9.2.3.1.12 and 9.2.3.1.18	10.2.0	10.3.0
2013-03	RAN#59	R5s120894	1472	-	Correction to GCF WI-87 EUTRA EMM Testcase 9.2.3.1.6	10.2.0	10.3.0
2013-03	RAN#59	R5s120895	1473	-	Correction to GCF WI-81 EUTRA Idle Mode Testcase 6.1.2.9a	10.2.0	10.3.0
2013-03	RAN#59	R5s120896	1474	-	Correction to GCF WI-82 EUTRA EMM Testcase 9.2.3.1.27	10.2.0	10.3.0
2013-03	RAN#59	R5s120897	1475	-	Correction to GCF WI-86 EUTRA EMM Testcase 9.2.3.2.1c	10.2.0	10.3.0
2013-03	RAN#59	R5s120898	1476	-	Addition of GCF WI-159 Rel-9 LTE Pre-registration at 1xRTT test case 13.4.4.5	10.2.0	10.3.0
2013-03	RAN#59	R5s120900	1477	-	Correction to GCF WI-86 EUTRA EMM Testcase 9.2.3.2.1a	10.2.0	10.3.0
2013-03	RAN#59	R5s120901	1478	-	Correction to GCF WI-82 EUTRA EMM Testcase 9.2.1.2.3	10.2.0	10.3.0
2013-03	RAN#59	R5s120902	1479	-	Correction to EMM test case 9.2.2.1.3	10.2.0	10.3.0
2013-03	RAN#59	R5s120903	1480	-	Correction to SNDCP Ports in LTE<>GERAN	10.2.0	10.3.0
2013-03	RAN#59	R5s120904	1481	-	Correction to EUTRA<> UTRA Testcases	10.2.0	10.3.0
2013-03	RAN#59	R5s120905	1482	-	Addition of GCF WI-150 Rel-9 EUTRA RSRQ test case 6.1.2.18	10.2.0	10.3.0
2013-03	RAN#59	R5s120908	1483	-	Correction to EUTRA RRC test cases 8.4.3.2 and 8.4.3.3	10.2.0	10.3.0
2013-03	RAN#59	R5s120909	1484	-	Correction to EUTRA Idle Mode test case 6.2.3.31	10.2.0	10.3.0
2013-03	RAN#59	R5s120910	1485	-	Correction to GCF WI-081 EUTRA MAC Testcase 7.1.2.3	10.2.0	10.3.0
2013-03	RAN#59	R5s120911	1486	-	Correction to GCF WI-081 EUTRA RRC Testcase 8.1.2.6	10.2.0	10.3.0
2013-03	RAN#59	R5s120912	1487	-	Correction to GCF WI-156 EUTRA Interband Testcase 8.2.4.14	10.2.0	10.3.0
2013-03	RAN#59	R5s120913	1488	-	Addition of GCF WI-088 LTE-1xRTT test case 8.3.2.10	10.2.0	10.3.0
2013-03	RAN#59	R5s120915	1489	-	Addition of GCF WI-088 LTE-HRPD test case 8.3.2.8	10.2.0	10.3.0
2013-03	RAN#59	R5s120917	1490	-	Correction to EUTRA EMM Test case 9.2.3.2.12	10.2.0	10.3.0
2013-03	RAN#59	R5s120918	1491	-	Correction to GCF WI-87 EUTRA EMM Testcase 9.2.3.3.5	10.2.0	10.3.0
2013-03	RAN#59	R5s120919	1492	-	Correction to GCF WI-87 EUTRA Multilayer testcase 13.3.2.2	10.2.0	10.3.0
2013-03	RAN#59	R5s120920	1493	-	Correction to GCF WI-087 LTE<>GERAN Testcase 13.4.2.5	10.2.0	10.3.0
2013-03	RAN#59	R5s120921	1494	-	Correction to EUTRA RRC Test Case 8.2.4.15a	10.2.0	10.3.0
2013-03	RAN#59	R5s120922	1495	-	Correction to EMM test case 9.2.3.3.2	10.2.0	10.3.0
2013-03	RAN#59	R5s120923	1496	-	Correction to EMM test case 9.2.1.2.1c	10.2.0	10.3.0
2013-03	RAN#59	R5s120925	1497	-	Addition of GCF WI-150 Rel-9 EUTRA RSRQ test case 8.3.1.3a	10.2.0	10.3.0
2013-03	RAN#59	R5s120933	1498	-	Correction to EMM Test Case 9.2.3.1.17	10.2.0	10.3.0
2013-03	RAN#59	R5s120935	1499	-	Correction to GCF WI-086 UTRA<>EUTRA RRC Testcases 8.4.2.2 and 8.4.2.4	10.2.0	10.3.0
2013-03	RAN#59	R5s120937	1500	-	Correction to EUTRA RRC test case 8.1.3.7	10.2.0	10.3.0
2013-03	RAN#59	R5s120938	1501	-	Correction to EUTRA Idle Mode test case 6.2.3.3	10.2.0	10.3.0
2013-03	RAN#59	R5s120939	1502	-	Addition of GCF WI-087 EUTRA Idle Mode test case 6.2.3.23	10.2.0	10.3.0
2013-03	RAN#59	R5s120941	1503	-	Correction to EUTRA RRC test cases 8.4.2.2 and 8.4.2.4	10.2.0	10.3.0
2013-03	RAN#59	R5s120942	1504	-	Correction to GCF WI-086 EUTRA EMM testcase 9.2.3.2.13	10.2.0	10.3.0
2013-03	RAN#59	R5s120943		-	Correction to function f_EUTRA_TrackingAreaUpdateFromAnotherRAT_WithoutRRCConneReq	10.2.0	10.3.0
2013-03	RAN#59	R5s120944	1506	-	Correction to f_EUTRA_TrackingAreaUpdateFromAnotherRAT_WithoutRRCConneReq	10.2.0	10.3.0

2013-03		TSG Doc.	CR	Rev	Subject/Comment	Old	New
	RAN#59	R5s120951	1507	-	LTE_TDD: Correction to RAU procedure of UTRA	10.2.0	10.3.0
2013-03	RAN#59	R5s120952	1508	-	LTE_TDD : Correction to GCF WI-096 EUTRA Idle Mode Test	10.2.0	10.3.0
2013-03	RAN#59	R5s120953	1509	-	Case 6.2.3.4  LTE_TDD: Correction to RLC CONFIG in CS12.2K Scenario of	10.2.0	10.3.0
2013-03	RAN#59	R5s120954	1510	-	LTE_TDD: Corrections to DL Common Information in RB SETUP	10.2.0	10.3.0
2013-03	RAN#59	R5s120955	1511	-	message of UTRA LTE_TDD: Corrections to Physical Channel Parameters used in	10.2.0	10.3.0
2013-03	RAN#59	R5s120956	1512	-	PS64K Scenario of UTRA LTE_TDD: Corrections to Physical Channel Parameters used in	10.2.0	10.3.0
2013-03	RAN#59	R5s120958	1513	-	CS12.2K Scenario of UTRA  LTE_TDD: Addition of EUTRA Multi-layer Test case 13.1.9	10.2.0	10.3.0
2013-03	RAN#59	R5s120960	1514	-	LTE_TDD: Addition of EUTRA Multi-layer Test case 13.1.10	10.2.0	10.3.0
2013-03	RAN#59	R5s120963	1515	-	Correction to EUTRA EMM Testcases 9.2.1.2.11 and 9.2.1.2.12	10.2.0	10.3.0
2013-03	RAN#59	R5s120964	1516	-	Addition of EUTRA Idle mode Test case 6.2.3.5a	10.2.0	10.3.0
2013-03	RAN#59	R5s120967	1517	-	Corrections to EUTRA-GERAN test cases 6.2.3.1 and 9.2.3.4.1	10.2.0	10.3.0
2013-03	RAN#59	R5s120968	1518	-	Correction to EMM test case 9.2.3.2.3 in Voice-Centric Mode in	10.2.0	10.3.0
2013-03	RAN#59	R5s130000	1519	-	EUTRA-UTRAN path Correction to EMM test case 9.2.2.1.10	10.2.0	10.3.0
2013-03	RAN#59	R5s130002	1520	-	LTE_TDD: Addition of EUTRA Idle Mode Test Case 6.2.3.4	10.2.0	10.3.0
2013-03	RAN#59	R5s130004	1521	-	LTE_TDD: Addition of EMM Test Case 9.2.3.2.1a	10.2.0	10.3.0
2013-03	RAN#59	R5s130006	1522	-	LTE_TDD: Addition of EMM Test Case 9.2.3.3.6	10.2.0	10.3.0
2013-03	RAN#59	R5s130008	1523	-	Correction to SIB5 definition for UTRAN-TDD (1.28 Mcps)	10.2.0	10.3.0
2013-03	RAN#59	R5s130009	1524	-	Correction to template	10.2.0	10.3.0
2013-03	RAN#59	R5s130010	1525	-	cds_RadioBearerSetup_r9_IEs_64k_PS_TDD Correction to EUTRA RRC Test Case 8.4.2.2	10.2.0	10.3.0
2013-03	RAN#59	R5s130013	1526	-	LTE_TDD: Addition of GCF WI-097 EMM test case 9.2.3.2.1b	10.2.0	10.3.0
2013-03	RAN#59	R5s130017	1527	-	LTE_TDD: Addition of GCF WI-150 Rel-9 EUTRA RSRQ test case	10.2.0	10.3.0
2013-03	RAN#59	R5s130019	1528	-	6.1.2.18 Correction to EUTRA RRC Test Case 8.4.3.3	10.2.0	10.3.0
2013-03	RAN#59	R5s130020	1529	-	Addition of Rel9 RSRQ Idle Mode Testcase 6.2.3.4a	10.2.0	10.3.0
2013-03	RAN#59	R5s130022	1530	-	LTE_TDD: Addition of GCF WI-150 Rel-9 EUTRA RSRQ test case	10.2.0	10.3.0
2013-03	RAN#59	R5s130024	1531	-	6.1.2.17 LTE_TDD: Addition of Rel9 EUTRA RSRQ Testcase 8.3.1.3a	10.2.0	10.3.0
2013-03	RAN#59	R5s130026	1532	-	LTE_TDD: Addition of GCF WI-150 Rel-9 EUTRA RSRQ test case	10.2.0	10.3.0
2013-03	RAN#59	R5s130034	1533	-	6.1.2.3a Correction to EMM Test Case 9.2.3.2.9	10.2.0	10.3.0
2013-03	RAN#59	R5s130037	1534	-	Correction to EUTRA RRC test case 8.2.4.14a	10.2.0	10.3.0
2013-03	RAN#59	R5s130038	1535	-	Correction to f_RoutingTable_ChangeEutraCell function	10.2.0	10.3.0
2013-03	RAN#59	R5s130040	1536	-	Correction to EUTRA EMM Testcases 9.2.1.1.15, 9.2.1.1.15a,	10.2.0	10.3.0
2013-03	RAN#59	R5s130043	1537	-	9.2.1.1.16, 9.2.1.1.16a in Ipv6 LTE_TDD: Addition of GCF WI-097 EMM test case 9.2.3.2.3	10.2.0	10.3.0
2013-03	RAN#59	R5s130045	1538	-	Correction to EUTRA ICMP Echo Reply function	10.2.0	10.3.0
2013-03	RAN#59	R5s130046	1539	-	Correction to EMM test case 9.2.1.1.24	10.2.0	10.3.0
2013-03	RAN#59	R5s130050	1540	-	Correction to EUTRA-GERAN test cases 6.2.3.1 and 9.2.3.4.1	10.2.0	10.3.0
2013-03	RAN#59	R5s130051	1541	-	Correction to EUTRA RRC test case 8.3.2.9	10.2.0	10.3.0
2013-03	RAN#59	R5s130052	1542	-	Correction to Test case 8.1.3.7	10.2.0	10.3.0
2013-03	RAN#59	R5s130055	1543	-	Addition of GCF WI-151 LTE FDD-TDD Inter-mode test case 8.3.1.15a	10.2.0	10.3.0

Date	TSG#	TSG Doc.	CR	Rev	Subject/Comment	Old	New
2013-03	RAN#59	R5s130057	1544	-	Addition of GCF WI-088 LTE-1xRTT Inter-RAT test case 8.4.7.4	10.2.0	10.3.0
2013-03	RAN#59	R5s130060	1545	-	Correction to EUTRA-GERAN test case 6.2.3.1	10.2.0	10.3.0
2013-03	RAN#59	R5s130061	1546	-	Addition of Rel9 RSRQ Idle Mode Testcase 6.2.3.3a	10.2.0	10.3.0
2013-03	RAN#59	R5s130064	1547	-	Correction to f_EUTRA_Capability function	10.2.0	10.3.0
2013-03	RAN#59	R5s130067	1548	-	Correction to EMM test case 9.1.5.1	10.2.0	10.3.0
2013-03	RAN#59	R5s130068	1549	-	Correction to LTE FDD-TDD Intermode test case 8.2.4.14a	10.2.0	10.3.0
2013-03	RAN#59	R5s130069	1550	-	Correction to EUTRA Idle Mode test case 6.1.1.1	10.2.0	10.3.0
2013-03	RAN#59	R5s130076	1551	-	Correction to EUTRA Idle Mode Test Case 6.1.2.13	10.2.0	10.3.0
2013-03	RAN#59	R5s130077	1552	-	Correction to ESM Test Case 10.4.1	10.2.0	10.3.0
2013-03	RAN#59	R5s130083	1553	-	Correction to Test case 9.2.1.2.1c	10.2.0	10.3.0
2013-03	RAN#59	R5s130084	1554	-	Addition of Rel9 EUTRA<>UTRA RSRQ RRC Testcase 8.3.2.3a	10.2.0	10.3.0
2013-03	RAN#59	R5s130088	1555	-	Correction to EUTRA RRC Test Case 8.5.4.1	10.2.0	10.3.0
2013-03	RAN#59	RP-130151	1556	-	CR to 36.523-3: Add new verified and e-mail agreed TTCN test cases in the TC lists in 36.523-3 (prose), Annex A	10.2.0	10.3.0
2013-06	RAN#60	R5-131868	1561	-		10.3.0	10.4.0
2013-06	RAN#60	RP-130618	1678	-	CR to 36.523-3: Add new verified and e-mail agreed TTCN test cases in the TC lists in 36.523-3 (prose), Annex A	10.3.0	10.4.0
2013-06	RAN#60	R5s130050	1563	-	Correction to EUTRA-GERAN test cases 6.2.3.1 and 9.2.3.4.1	10.3.0	10.4.0
2013-06	RAN#60	R5s130065	1564	-	Addition of GCF WI-151 LTE FDD-TDD Inter-mode test case	10.3.0	10.4.0
2013-06	RAN#60	R5s130078	1565	-	8.3.1.16a Addition of Rel 9 EUTRA PWS Test cases 18.1.2	10.3.0	10.4.0
2013-06	RAN#60	R5s130081	1566	-	Addition of Rel-9 EUTRA PWS test case 18.1.1	10.3.0	10.4.0
2013-06	RAN#60	R5s130086	1567	-	LTE_TDD: Addition of GCF WI-099 Multi-RAT test case 6.2.1.1	10.3.0	10.4.0
2013-06	RAN#60	R5s130089	1568	-	Correction to EUTRA Multi-Layer Test Cases 13.1.x	10.3.0	10.4.0
2013-06	RAN#60	R5s130090	1569	-	Addition of GCF WI-159 LTE-1xRTT CSFB Handover test case	10.3.0	10.4.0
2013-06	RAN#60	R5s130092	1570	-	8.4.7.9 Correction to EMM Test Case 9.2.1.1.20	10.3.0	10.4.0
2013-06	RAN#60	R5s130094	1571	-	LTE_TDD: Addition of EMM Test Case 9.2.3.1.6	10.3.0	10.4.0
2013-06	RAN#60	R5s130097	1572	-	Addition of GCF WI-088 LTE-1xRTT CSFB Emergency Call test	10.3.0	10.4.0
2013-06	RAN#60	R5s130100	1573	-	case 13.1.17  Correction to E-UTRA EMM testcases 9.2.1.1.7a, 9.2.3.1.16,	10.3.0	10.4.0
2013-06	RAN#60	R5s130103	1574	-	9.2.3.1.18 , 9.2.3.1.18a, 9.2.3.2.10 and 9.2.3.2.2 Addition of Rel 9 EUTRA PWS(CMAS) Test cases 18.1.3	10.3.0	10.4.0
2013-06	RAN#60	R5s130105	1575	-	Addition of GCF WI-088 LTE-1xRTT CSFB test case 8.4.7.3	10.3.0	10.4.0
2013-06	RAN#60	R5s130107	1576	-	Correction to handling of security capabilities in EUTRA Testcases	10.3.0	10.4.0
2013-06	RAN#60	R5s130110	1577	-	LTE_TDD: Addition of GCF WI-099 Multi-RAT test case 8.3.2.6	10.3.0	10.4.0
2013-06	RAN#60	R5s130112	1578	-	Correction to EUTRA Idle Mode Test Case 6.1.1.3a	10.3.0	10.4.0
2013-06	RAN#60	R5s130113	1579	-	Correction to 36.523 IMS preamble part with IPsec enabled	10.3.0	10.4.0
2013-06	RAN#60	R5s130116	1580	-	Correction to Security Procedure for EUTRA TDD<>TDSDMA	10.3.0	10.4.0
2013-06	RAN#60	R5s130117	1581	-	Testcases  Correction to EUTRA EMM Test Case 9.2.1.2.3	10.3.0	10.4.0
2013-06	RAN#60	R5s130122	1582	-	Corrections to ESM test cases 10.3.1 and 10.9.1	10.3.0	10.4.0
2013-06	RAN#60	R5s130127	1583	-	Addition of GCF WI-151 LTE FDD-TDD Inter-mode test case	10.3.0	10.4.0
2013-06	RAN#60	R5s130129	1584	-	6.1.1.4a  Correction to EUTRA RRC Test Case 8.3.2.2	10.3.0	10.4.0

Date	TSG #	TSG Doc.	CR	Rev	Subject/Comment	Old	New
2013-06	RAN#60	R5s130131	1585	-	Correction to EMM Test Case 9.2.3.1.19	10.3.0	10.4.0
2013-06	RAN#60	R5s130132	1586	-	Correction to px_CipherAlg PIXIT type	10.3.0	10.4.0
2013-06	RAN#60	R5s130135	1587	-	Clarification for modifies of 'record of' record in TTCN3 core language	10.3.0	10.4.0
2013-06	RAN#60	R5s130137	1588	-	Correction to GCF WI-086 EUTRA Multilayer Testcase 13.1.5	10.3.0	10.4.0
2013-06	RAN#60	R5s130138	1589	-	Correction to Idle Mode Test Case 6.1.2.17	10.3.0	10.4.0
2013-06	RAN#60	R5s130140	1590	-	Correction to EUTRA RRC Test Case 8.2.4.14a	10.3.0	10.4.0
2013-06	RAN#60	R5s130141	1591	-	Correction to EUTRA RRC Test Case 8.3.1.16a	10.3.0	10.4.0
2013-06	RAN#60	R5s130142	1592	-	Correction to EUTRA RRC Test Case 8.4.2.2	10.3.0	10.4.0
2013-06	RAN#60	R5s130143	1593	-	Correction to GCF WI-082 testcase 9.3.1.6 (LTE-UTRA)	10.3.0	10.4.0
2013-06	RAN#60	R5s130144	1594	-	Correction to GCF WI-086 testcase 8.4.1.5	10.3.0	10.4.0
2013-06	RAN#60	R5s130161	1595	-	LTE_TDD: Addition of GCF WI-096 RRC test case 8.1.3.7	10.3.0	10.4.0
2013-06	RAN#60	R5s130163	1596	-	LTE_TDD: Addition of GCF WI-096 TD-LTE<>TDSDMA Testcase 13.4.2.4	10.3.0	10.4.0
2013-06	RAN#60	R5s130165	1597	-	Correction to Support of UTRAN band 19	10.3.0	10.4.0
2013-06	RAN#60	R5s130166	1598	-	Correction to EMM Test Case 9.2.3.3.2	10.3.0	10.4.0
2013-06	RAN#60	R5s130169	1599	-	Addition of Rel 9 EUTRA Multiple MO-SMS over SGs/Idle mode Test case 11.1.5	10.3.0	10.4.0
2013-06	RAN#60	R5s130171	1600	-	Addition of Rel 9 Multiple MO-SMS over SGs / Active mode Test cases 11.1.6.	10.3.0	10.4.0
2013-06	RAN#60	R5s130173	1601	-	Correction to GCF WI-086 EUTRA EMM Test case 9.2.3.3.2	10.3.0	10.4.0
2013-06	RAN#60	R5s130174	1602	-	Correction to GCF WI-086 EUTRA EMM Test case 9.2.3.2.1a	10.3.0	10.4.0
2013-06	RAN#60	R5s130175	1603	-	Correction to EMM Test Case 9.2.3.2.3	10.3.0	10.4.0
2013-06	RAN#60	R5s130179	1604	-	Correction to EUTRA EMM Test Cases	10.3.0	10.4.0
2013-06	RAN#60	R5s130180	1605	-	Correction to EMM Test Case 9.2.3.3.5a	10.3.0	10.4.0
2013-06	RAN#60	R5s130185	1606	-	Correction to check of establishment cause in EUTRA-UTRA Idle Irat test cases	10.3.0	10.4.0
2013-06	RAN#60	R5s130189	1607	-	Correction to EUTRA RRC Test Case 8.3.2.6	10.3.0	10.4.0
2013-06	RAN#60	R5s130190	1608	-	Addition of EUTRA Idle Mode Test Case 6.2.3.23	10.3.0	10.4.0
2013-06	RAN#60	R5s130192	1609	-	Correction for GCF WI-086 EUTRA EMM test cases 9.2.3.2.9	10.3.0	10.4.0
2013-06	RAN#60	R5s130195	1610	-	Baseline upgrade of TTCN-3 ATSs to March-13 in Rel-11	10.3.0	10.4.0
2013-06	RAN#60	R5s130201	1611	-	Addition of Rel-9 EMM test case 9.1.3.3	10.3.0	10.4.0
2013-06	RAN#60	R5s130206	1612	-	Corrections to EUTRA RRC test cases 8.2.4.14, 8.2.4.14a and 8.3.1.16a	10.3.0	10.4.0
2013-06	RAN#60	R5s130207	1613	-	Correction to EUTRA Idle Mode Test Case 6.2.3.15	10.3.0	10.4.0
2013-06	RAN#60	R5s130208	1614	-	Addition of EUTRA Idle Mode Test Case 6.2.3.1a	10.3.0	10.4.0
2013-06	RAN#60	R5s130210	1615	-	LTE_TDD: Correction of RV value for SI3, SI4 and SI5 in EUTRA	10.3.0	10.4.0
2013-06	RAN#60	R5s130211	1616	-	LTE_TDD: Addition of GCF WI-096 test case 6.2.1.3	10.3.0	10.4.0
2013-06	RAN#60	R5s130215	1617	-	LTE_TDD: Addition of GCF WI-096 test cases 8.4.1.2	10.3.0	10.4.0
2013-06	RAN#60	R5s130217	1618	-	LTE_TDD: Addition of GCF WI-096 test cases 8.4.1.4	10.3.0	10.4.0
2013-06	RAN#60	R5s130219	1619	-	LTE_TDD: Addition of GCF WI-096 test cases 8.4.2.2	10.3.0	10.4.0
2013-06	RAN#60	R5s130221	1620	-	LTE_TDD: Addition of GCF WI-096 test cases 8.4.2.4	10.3.0	10.4.0
2013-06	RAN#60	R5s130225	1621	-	LTE_TDD: Addition of GCF WI-096 test case 9.2.3.3.1	10.3.0	10.4.0

Date	TSG#	TSG Doc.	CR	Rev	Subject/Comment	Old	New
2013-06	RAN#60	R5s130227	1622	-	LTE_TDD: Addition of GCF WI-096 test case 9.2.3.3.2	10.3.0	10.4.0
2013-06	RAN#60	R5s130229	1623	-	LTE_TDD: Addition of GCF WI-096 test case 9.2.3.3.5	10.3.0	10.4.0
2013-06	RAN#60	R5s130237	1624	-	Correction to EUTRA RRC Test Case 8.5.4.1	10.3.0	10.4.0
2013-06	RAN#60	R5s130238	1625	-	Correction to EUTRA Multi Layer Test Case 13.4.2.5	10.3.0	10.4.0
2013-06	RAN#60	R5s130239	1626	-	Correction to EUTRA-GERAN Idle mode test case 6.2.3.1	10.3.0	10.4.0
2013-06	RAN#60	R5s130240	1627	-	Correction to EUTRA EMM test case 9.2.2.1.8	10.3.0	10.4.0
2013-06	RAN#60	R5s130241	1628	-	Additional corrections to EUTRA-GERAN Idle Mode test case	10.3.0	10.4.0
2013-06	RAN#60	R5s130243	1629	-	6.2.3.23 on top of R5s130190 LTE_TDD: Addition of GCF WI-096 test case 9.2.1.2.1d	10.3.0	10.4.0
2013-06	RAN#60	R5s130245	1630	-	LTE_TDD: Addition of GCF WI-096 test case 13.1.2	10.3.0	10.4.0
2013-06	RAN#60	R5s130250	1631	-	Correction of GCF WI-088 Inter-RAT Measurements test case	10.3.0	10.4.0
2013-06	RAN#60	R5s130251	1632	-	8.3.2.8  Correction of GCF WI-088 EUTRA-1XRTT test case 8.3.2.10	10.3.0	10.4.0
2013-06	RAN#60	R5s130252	1633	-	Renaming Condition Types in Selection Expressions	10.3.0	10.4.0
2013-06	RAN#60	R5s130253	1634	-	LTE_TDD: Addition of GCF WI-097 test case 13.3.2.2	10.3.0	10.4.0
2013-06	RAN#60	R5s130255	1635	-	Correction to EUTRA EMM Test Case 9.2.3.2.9	10.3.0	10.4.0
2013-06	RAN#60	R5s130257	1636	-	Correction to template car_G_LLC_XID_IndAny	10.3.0	10.4.0
2013-06	RAN#60	R5s130258	1637	-	Correction to GCF WI-087 EUTRA-GERAN test case 8.4.3.3	10.3.0	10.4.0
2013-06	RAN#60	R5s130259	1638	-	Correction to GCF WI 086 testcase 9.2.3.2.1b	10.3.0	10.4.0
2013-06	RAN#60	R5s130260	1639	-	Corrections to functions f_GERAN_EnterU10_MT and	10.3.0	10.4.0
2013-06	RAN#60	R5s130268	1640	-	f_GERAN_EnterU10_MO_WithoutRRConnEst Correction to EUTRA RRC Test Case 8.3.2.3	10.3.0	10.4.0
2013-06	RAN#60	R5s130269	1641	-	Correction to EUTRA RRC Test Case 8.5.4.1	10.3.0	10.4.0
2013-06	RAN#60	R5s130270	1642	-	Addition of GCF WI-151 LTE FDD-TDD Inter-mode test case	10.3.0	10.4.0
2013-06	RAN#60	R5s130273	1643	-	8.1.3.12a Correction to EUTRA EMM Test Case 9.2.2.1.3	10.3.0	10.4.0
2013-06	RAN#60	R5s130275	1644	-	Correction to function  f_EUTRA_TrackingAreaUpdateFromAnotherRAT_WithoutRRCCon	10.3.0	10.4.0
2013-06	RAN#60	R5s130276	1645	-	neReq Correction to EUTRA Idle Mode Test Case 6.2.3.3a	10.3.0	10.4.0
2013-06	RAN#60	R5s130286	1646	-	LTE_TDD: Correction to f_UTRAN_CellInfo_Init_TDD function	10.3.0	10.4.0
2013-06	RAN#60	R5s130287	1647	-	Correction to EUTRA EMM Test Case 9.2.1.2.1c	10.3.0	10.4.0
2013-06	RAN#60	R5s130292	1648	-	LTE_TDD: Addition of Rel-9 EUTRA Multi-Layer test case 13.4.1.4	10.3.0	10.4.0
2013-06	RAN#60	R5s130300	1649	-	LTE_TDD: Addition of GCF WI-096 TD-LTE<>TDSDMA Testcase	10.3.0	10.4.0
2013-06	RAN#60	R5s130302	1650	-	8.3.2.4 Addition of GCF WI-088 EUTRA<>HRPD Inter-RAT test case	10.3.0	10.4.0
2013-06	RAN#60	R5s130305	1651	-	8.3.3.4 Correction to GCF WI-081 EUTRA MAC test case 7.1.1.2	10.3.0	10.4.0
2013-06	RAN#60	R5s130307	1652	-	Correction to PDU Type Definition PAGINGRESPONSE message	10.3.0	10.4.0
2013-06	RAN#60	R5s130308	1653	-	Correction to EUTRA RRC Test Case 8.4.1.5	10.3.0	10.4.0
2013-06	RAN#60	R5s130310	1654	-	Correction to UTRAN Capability information Procedure in EUTRA	10.3.0	10.4.0
2013-06	RAN#60	R5s130312	1655	-	Testcases Correction to EUTRA Multi-layer Test Case 13.3.1.3	10.3.0	10.4.0
2013-06	RAN#60	R5s130313	1656	-	Correction to GCF WI-082 E-UTRA EMM test case 9.1.2.6	10.3.0	10.4.0
2013-06	RAN#60	R5s130314	1657	-	Correction to GCF WI-151 LTE FDD-TDD Inter-mode test case	10.3.0	10.4.0
					8.1.3.12a		

Date	TSG#	TSG Doc.	CR	Rev	Subject/Comment	Old	New
2013-06	RAN#60	R5s130316	1658	-	LTE_TDD: Addition of GCF WI-096 TD-LTE<>TDSDMA Testcase	10.3.0	10.4.0
2013-06	RAN#60	R5s130318	1659	-	13.3.2.1 LTE_TDD: Addition of GCF WI-096 TD-LTE<>TDSDMA Testcase	10.3.0	10.4.0
2013-06	RAN#60	R5s130320	1660	-	9.2.1.2.1c  Correction to function f_DeriveSuppEutraBandsFromPics	10.3.0	10.4.0
2013-06	RAN#60	R5s130321			Correction to EMM TC 9.2.1.1.24	10.3.0	
		R5s130322					
2013-06	RAN#60			-		10.3.0	
2013-06	RAN#60	R5s130324		-	Correction to GCF WI-086 E-UTRA EMM testcase 9.2.1.2.8	10.3.0	
2013-06	RAN#60	R5s130325	1664	-	Correction to the EMM Test Case 9.2.3.3.5a	10.3.0	10.4.0
2013-06	RAN#60	R5s130326	1665	-	Correction to Eutra Idle Mode TC 6.2.3.1a	10.3.0	10.4.0
2013-06	RAN#60	R5s130327	1666	-	Correction to manual PLMN selection test cases 6.1.1.3, 6.1.1.3a, 6.1.1.3b, 6.2.1.4, 9.2.1.1.13 and 9.2.1.1.13a	10.3.0	10.4.0
2013-06	RAN#60	R5s130329	1667	-	Correction to IXIT px_MaxNumberROHC_ContextSessions in module EUTRA_Parameters in LTE TTCN suite.	10.3.0	10.4.0
2013-06	RAN#60	R5s130330	1668	-	Correction to EUTRA RRC test case 8.1.2.8	10.3.0	10.4.0
2013-06	RAN#60	R5s130331	1669	-	Correction for EUTRA RRC test case 8.1.3.7	10.3.0	10.4.0
2013-06	RAN#60	R5s130337	1670	-	Correction of RRC test case 8.5.4.1	10.3.0	10.4.0
2013-06	RAN#60	R5s130338	1671	-	LTE_TDD: Addition of GCF WI-096 EMM test case 9.2.3.3.4	10.3.0	10.4.0
2013-06	RAN#60	R5s130340	1672	-	Correction to GCF WI-086 testcase 9.2.2.2.2	10.3.0	10.4.0
2013-06	RAN#60	R5s130341	1673	_	Correction in LLC XID negotiation	10.3.0	
2013-06	RAN#60	R5s130342			·	10.3.0	
					8.4.2.4		
2013-06	RAN#60	R5s130344			cases 8.3.2.8 and 8.3.2.10	10.3.0	
2013-06	RAN#60	R5s130345		-		10.3.0	
2013-06	RAN#60	R5s130347	1677	-	Local guard timer for common preamble functions	10.3.0	10.4.0
2013-06	RAN#60	R5-131068	1557	-	Update of CDMA2000 specification references: Clause 2 of TS 36.523-3	10.4.0	11.0.0
2013-06	RAN#60	R5-131070	1558	-	Update of CDMA2000 specification references: PIXIT for TS 36.523-3	10.4.0	11.0.0
2013-06	RAN#60	R5-131125	1559	-		10.4.0	11.0.0
2013-06	RAN#60	R5-131129	1560	-	36523-3: Routine maintenance and updates	10.4.0	11.0.0
2013-06	RAN#60	R5-131870	1562	-		10.4.0	11.0.0
2013-09	RAN#61	R5-133612	1680	-	36.523-3 36523-3: Routine maintenance and updates	11.0.0	11.1.0
2013-09	RAN#61	R5s130352	1681	-	LTE_TDD: Addition of GCF WI-096 test case 13.1.4	11.0.0	11.1.0
2013-09	RAN#61	R5s130356	1682	-	LTE_TDD: Addition of GCF WI-096 test case 13.1.16	11.0.0	11.1.0
2013-09	RAN#61	R5s130376	1698	-	Improved guidance of the test operator during ETWS and CMAS	11.0.0	11.1.0
2013-09	RAN#61	R5s130378		_	test case execution	11.0.0	
2013-09	RAN#61	R5s130379		_	·	11.0.0	
					6.2.3.33		
2013-09	RAN#61	R5s130382		_	via NAS signalling in 36.523 Suite	11.0.0	
2013-09	RAN#61	R5s130384		-		11.0.0	
2013-09	RAN#61	R5s130385		<u> </u>	Correction to Idle mode test cases 6.2.3.4a	11.0.0	11.1.0
2013-09	RAN#61	R5s130388	1704	-	Addition of GCF WI-162 LTE-A Carrier Aggregation RRC inter-band test case 8.5.1.7.2	11.0.0	11.1.0
2013-09	RAN#61	R5s130389	1705	-		11.0.0	11.1.0
2013-09	RAN#61	R5s130395	1706	-	Addition of LTE-A (Rel-10) Carrier Aggregation MAC test case 7.1.4.18	11.0.0	11.1.0

Date	TSG#	TSG Doc.	CR	Rev	Subject/Comment	Old	New
2013-09	RAN#61	R5s130397	1707	-	Addition of LTE-A (Rel-10) Carrier Aggregation RRC test case	11.0.0	11.1.0
2013-09	RAN#61	R5s130400	1708	-	8.3.1.18.2 Addition of LTE-A (Rel-10) Carrier Aggregation RRC test case 8.3.1.17.2	11.0.0	11.1.0
2013-09	RAN#61	R5s130402	1709	-	Addition of LTE-A (Rel-10) Carrier Aggregation RRC test case 8.3.1.22.2	11.0.0	11.1.0
2013-09	RAN#61	R5s130404	1710	-	Addition of LTE-A (Rel-10) Carrier Aggregation RRC test case 8.2.2.3.2	11.0.0	11.1.0
2013-09	RAN#61	R5s130406	1711	-	Addition of LTE-A Carrier Aggregation RRC inter-band test case 8.2.2.4.2	11.0.0	11.1.0
2013-09	RAN#61	R5s130408	1712	-	Addition of LTE-A Carrier Aggregation RRC inter-band test case 8.2.2.5.2	11.0.0	11.1.0
2013-09	RAN#61	R5s130413	1713	-	Re-verification of EMM Test Case 9.2.3.4.1	11.0.0	11.1.0
2013-09	RAN#61	R5s130417	1714	-	Correction to template cr_SingleAccessCapAny in LTE ATS	11.0.0	11.1.0
2013-09	RAN#61	R5s130418	1683	-	LTE_TDD : Correction to EUTRA RRC TC 8.3.1.16	11.0.0	11.1.0
2013-09	RAN#61	R5s130419	1715	-	LTE/SAE ATS cleanup ( moving "modulepar" PICS to 'parameters.ttcn')	11.0.0	11.1.0
2013-09	RAN#61	R5s130420	1716	-	Correction to Eutra RRC TC 8.5.1.2	11.0.0	11.1.0
2013-09	RAN#61	R5s130422	1717	-	Addition of GCF WI-162 LTE-A Carrier Aggregation RRC handover test case 8.2.4.18.2	11.0.0	11.1.0
2013-09	RAN#61	R5s130426	1718	-	Correction to EUTRA multi layer Test Case 13.3.1.3	11.0.0	11.1.0
2013-09	RAN#61	R5s130428	1719	-	Correction to EUTRA EMM TC 9.2.2.1.3	11.0.0	11.1.0
2013-09	RAN#61	R5s130429	1720	-	Correction to EMM test case 9.2.2.2.2	11.0.0	11.1.0
2013-09	RAN#61	R5s130431	1721	-	Correction to function f_EUTRA_ActivateAdditionalPDNOnDef()	11.0.0	11.1.0
2013-09	RAN#61	R5s130432	1722	-	Correction to RLC Explicit size for FACH configuration in UTRA	11.0.0	11.1.0
2013-09	RAN#61	R5s130433	1723	-	Correction to function f_UTRAN_Init	11.0.0	11.1.0
2013-09	RAN#61	R5s130434	1724	-	Correction to testcase 9.2.3.2.3 & 9.2.3.2.1b	11.0.0	11.1.0
2013-09	RAN#61	R5s130436	1725	-	Correction to EUTRA Multi-Layer Test Case 13.1.9	11.0.0	11.1.0
2013-09	RAN#61	R5s130438	1726	-	Correction to GCF WI-082 EUTRA EMM Testcase 9.1.4.2	11.0.0	11.1.0
2013-09	RAN#61	R5s130440	1727	-	Correction to GCF WI-151 EUTRA FDD-TDD Testcase 8.3.1.13a	11.0.0	11.1.0
2013-09	RAN#61	R5s130441	1728	-	Correction to GCF WI-151 EUTRA FDD-TDD Testcase 8.3.1.16a	11.0.0	11.1.0
2013-09	RAN#61	R5s130442	1729	-	Correction to EUTRA RRC Test Case 8.2.4.14	11.0.0	11.1.0
2013-09	RAN#61	R5s130443	1730	-	Correction to GCF WI-151 EUTRA FDD-TDD Testcase 8.3.1.15a	11.0.0	11.1.0
2013-09	RAN#61	R5s130444	1731	-	Correction to EMM Test Case 9.2.3.1.6	11.0.0	11.1.0
2013-09	RAN#61	R5s130447	1684	-	LTE_TDD: Addition to GCF WI-096 EUTRA EMM test case 9.2.3.2.1c	11.0.0	11.1.0
2013-09	RAN#61	R5s130451	1732	-	Correction to GCF WI-086 EUTRA EMM Testcase 9.2.3.2.3	11.0.0	11.1.0
2013-09	RAN#61	R5s130452	1733	-	Correction to the naming convention of ASN.1 type controlChannelDRXInfoTDD128 for TD LTE<>TDSDMA testcases	11.0.0	11.1.0
2013-09	RAN#61	R5s130453	1734	-	Correction to Generic IMS Registration procedure	11.0.0	11.1.0
2013-09	RAN#61	R5s130455	1735	-	Correction to functions in f_EUTRA_Preamble_EmptyCSG_AllowedList()	11.0.0	11.1.0
2013-09	RAN#61	R5s130456	1736	-	Correction to EMM Test Cases 9.2.3.2.1b and 9.2.1.2.1b	11.0.0	11.1.0
2013-09	RAN#61	R5s130471	1737	-	GCF Priority 1 - Corrections to EUTRA RRC Test Case 8.2.4.13a	11.0.0	11.1.0
2013-09	RAN#61	R5s130479	1738	-	Correction to EMM TC 9.2.3.2.1b	11.0.0	11.1.0
2013-09	RAN#61	R5s130481	1739	-	Correction to EUTRA Idle Mode TC 6.4.1	11.0.0	11.1.0
2013-09	RAN#61	R5s130482	1740	-	Correction to EMM test cases 9.2.3.3.5 and 9.2.3.2.3	11.0.0	11.1.0
2013-09	RAN#61	R5s130483	1685	-	LTE_TDD: Addition of GCF WI-162 LTE-A Carrier Aggregation RRC intra-band test case 8.5.1.7.1	11.0.0	11.1.0

Date	TSG #	TSG Doc.	CR	Rev	Subject/Comment	Old	New
2013-09	RAN#61	R5s130485	1686	-	LTE_TDD: Addition of GCF WI-162 LTE-A Carrier Aggregation RRC intra-band test case 8.2.2.4.1	11.0.0	11.1.0
2013-09	RAN#61	R5s130487	1687	-	LTE_TDD: Addition of GCF WI-162 LTE-A Carrier Aggregation RRC intra-band test case 8.2.2.5.1	11.0.0	11.1.0
2013-09	RAN#61	R5s130489	1741	-	Addition of GCF WI-162 LTE-A Carrier Aggregation RRC intra-band test case 8.5.1.7.1	11.0.0	11.1.0
2013-09	RAN#61	R5s130493	1742	-	Addition of GCF WI-162 LTE-A Carrier Aggregation RRC intra-band test case 8.2.2.5.1	11.0.0	11.1.0
2013-09	RAN#61	R5s130495	1743	-	Addition of GCF WI-154/ee1 EUTRA IMS Emergency Call test case 8.1.2.11	11.0.0	11.1.0
2013-09	RAN#61	R5s130498	1744	-	Corrections to PLMN values for UTRAN band VI	11.0.0	11.1.0
2013-09	RAN#61	R5s130501	1745	-	Correction to AddressInfo in PktDataProtoAddr	11.0.0	11.1.0
2013-09	RAN#61	R5s130502	1746	-	Correction to Test Case Selection Expressions for TC 6.2.2.5	11.0.0	11.1.0
2013-09	RAN#61	R5s130503	1747	-	Correction to f_EUTRA_508RRC_AddModRel_Scell_Common function	11.0.0	11.1.0
2013-09	RAN#61	R5s130505	1748	-	TTCN Correction in Test case 8.5.4.1 for optional IE checking in UE Capability Information	11.0.0	11.1.0
2013-09	RAN#61	R5s130506	1749	-	Correction to GCF WI-086 EUTRA Multilayer Testcase 13.4.2.1	11.0.0	11.1.0
2013-09	RAN#61	R5s130507	1750	-	Correction to Selection Expressions for SMS over SGs test cases.	11.0.0	11.1.0
2013-09	RAN#61	R5s130512	1751	-	Correction to IP Handing for EUTRA<>UTRA Testcases	11.0.0	11.1.0
2013-09	RAN#61	R5s130513	1752	-	Correction to the System Information for EUTRA Testcases	11.0.0	11.1.0
2013-09	RAN#61	R5s130520	1753	-	Correction to EUTRA Idle Mode TC 6.2.2.5	11.0.0	11.1.0
2013-09	RAN#61	R5s130521	1688	-	LTE_TDD: Addition of GCF WI-096 test case 6.2.2.5	11.0.0	11.1.0
2013-09	RAN#61	R5s130523	1689	-	LTE_TDD: Addition to GCF WI-096 EUTRA Multilayer test case 13.4.2.1	11.0.0	11.1.0
2013-09	RAN#61	R5s130527	1754	-	Addition of LTE-A ZUC test case 7.3.3.5 for FDD	11.0.0	11.1.0
2013-09	RAN#61	R5s130529	1755	-	Addition of LTE-A ZUC test case 7.3.3.6 for FDD	11.0.0	11.1.0
2013-09	RAN#61	R5s130531	1756	-	Addition of LTE-A ZUC test case 7.3.4.3 for FDD	11.0.0	11.1.0
2013-09	RAN#61	R5s130533	1757	-	Addition of LTE-A ZUC test case 9.4.5 for FDD	11.0.0	11.1.0
2013-09	RAN#61	R5s130535	1758	-	Addition of LTE-A ZUC test case 9.4.6 for FDD	11.0.0	11.1.0
2013-09	RAN#61	R5s130537	1759	-	Correction to f_UT_CheckETWS_CMAS_NoAlert	11.0.0	11.1.0
2013-09	RAN#61	R5s130538	1690	-	LTE_TDD: Addition of GCF WI-169 test case 8.1.3.6a	11.0.0	11.1.0
2013-09	RAN#61	R5s130540	1760	-	Correction to GCF WI-081 EUTRA MAC Testcase 7.1.5.1	11.0.0	11.1.0
2013-09	RAN#61	R5s130545	1761	-	Correction to LTE-GERAN test case 13.4.2.5	11.0.0	11.1.0
2013-09	RAN#61	R5s130546	1762	-	Correction to LTE-GERAN Idle Mode testcase 6.2.3.1	11.0.0	11.1.0
2013-09	RAN#61	R5s130547	1763	-	Correction to GCF WI-096 EUTRA EMM Testcase 9.2.3.2.1b	11.0.0	11.1.0
2013-09	RAN#61	R5s130548	1691	-	LTE_TDD : Addition of LTE-A ZUC test case 7.3.3.5	11.0.0	11.1.0
2013-09	RAN#61	R5s130550	1692	-	LTE_TDD : Addition of LTE-A ZUC test case 7.3.3.6	11.0.0	11.1.0
2013-09	RAN#61	R5s130552	1693	-	LTE_TDD : Addition of LTE-A ZUC test case 7.3.4.3	11.0.0	11.1.0
2013-09	RAN#61	R5s130554	1694	-	LTE_TDD : Addition of LTE-A ZUC test case 9.4.6	11.0.0	11.1.0
2013-09	RAN#61	R5s130556	1695	-	LTE_TDD : Addition of LTE-A ZUC test case 9.4.5	11.0.0	11.1.0
2013-09	RAN#61	R5s130558	1764	-	Correction to Ciphering configuration for UTRA TDD	11.0.0	11.1.0
2013-09	RAN#61	R5s130559	1765	-	Correction to DL RB0 configuration and BCCH configuration for	11.0.0	11.1.0
2013-09	RAN#61	R5s130577	1696	-	UTRA TDD  LTE_TDD: Addition of GCF WI-169 test case 6.2.3.4a	11.0.0	11.1.0
2013-09	RAN#61	R5s130587	1766	-	Addition of HeNB test case 6.3.9	11.0.0	11.1.0

Date	TSG #	TSG Doc.	CR	Rev	Subject/Comment	Old	New
2013-09	RAN#61	R5s130589	1767	-	Correction to EMM Testcase 9.2.1.2.11	11.0.0	11.1.0
2013-09	RAN#61	RP-131108	1697	-	CR to 36.523-3: Add new verified and e-mail agreed TTCN test cases in the TC lists in 36.523-3 (prose), Annex A	11.0.0	11.1.0
2013-12	RAN#62	R5-135000	1768	-	36523-3: Routine maintenance and updates	11.1.0	11.2.0
2013-12	RAN#62	R5s130491	1769	-	Addition of GCF WI-162 LTE-A Carrier Aggregation RRC intra-band test case 8.2.2.4.1	11.1.0	11.2.0
2013-12	RAN#62	R5s130525	1770	-	Addition of LTE-A Minimization of Drive Tests (MDT)test case 8.6.2.1	11.1.0	11.2.0
2013-12	RAN#62	R5s130561	1771	-	Addition of GCF WI-086 Multi-Layer SRVCC test case 13.4.3.1	11.1.0	11.2.0
2013-12	RAN#62	R5s130563	1772	-	Addition of MDT test case 8.6.4.1	11.1.0	11.2.0
2013-12	RAN#62	R5s130566	1773	-	Addition of LTE-A Minimization of Drive Tests (MDT) test case 8.6.2.6	11.1.0	11.2.0
2013-12	RAN#62	R5s130568	1774	-	Addition of LTE-A Minimization of Drive Tests (MDT) test case 8.6.2.7	11.1.0	11.2.0
2013-12	RAN#62	R5s130577	1775	-	LTE_TDD: Addition of GCF WI-169 test case 6.2.3.4a	11.1.0	11.2.0
2013-12	RAN#62	R5s130582	1776	-	Addition of LTE MDT test case 8.6.2.4	11.1.0	11.2.0
2013-12	RAN#62	R5s130584	1777	-	Addition of LTE MDT test case 8.6.2.2	11.1.0	11.2.0
2013-12	RAN#62	R5s130589	1778	-	Correction to EMM Testcase 9.2.1.2.11	11.1.0	11.2.0
2013-12	RAN#62	R5s130591	1779	-	Addition of LTE-A Minimization of Drive Tests (MDT) test case 8.6.2.5	11.1.0	11.2.0
2013-12	RAN#62	R5s130593	1780	-	Addition of LTE MDT test case 8.6.4.2	11.1.0	11.2.0
2013-12	RAN#62	R5s130600	1781	-	Addition of GCF WI-159 EUTRA-1xRTT eCSFB test case 8.4.7.6	11.1.0	11.2.0
2013-12	RAN#62	R5s130602	1782	-	Addition of GCF WI-159 EUTRA-1xRTT eCSFB test case 8.4.7.7	11.1.0	11.2.0
2013-12	RAN#62	R5s130604	1783	-	LTE_TDD : Correction to RRC Testcase 8.4.1.4	11.1.0	11.2.0
2013-12	RAN#62	R5s130605	1784	-	LTE_TDD : Correction in f_SS_DL_DPCH_ModifySRB_to_HS_DSCH function	11.1.0	11.2.0
2013-12	RAN#62	R5s130606	1785	-	LTE_TDD: Addition to GCF WI-096 EUTRA Multilayer test case 13.1.3	11.1.0	11.2.0
2013-12	RAN#62	R5s130608	1786	-	Correction to LTE-A Carrier Aggregation test cases 8.2.2.3.x	11.1.0	11.2.0
2013-12	RAN#62	R5s130610	1787	-	Correction to EMM Test Case 9.3.1.4 and 9.3.1.5	11.1.0	11.2.0
2013-12	RAN#62	R5s130615	1788	-	Addition of LTE-A Minimization of Drive Tests (MDT) test case 8.6.4.6	11.1.0	11.2.0
2013-12	RAN#62	R5s130617	1789	-	Correction to EUTRA Idle Mode Test Case 6.2.3.1a	11.1.0	11.2.0
2013-12	RAN#62	R5s130622	1790	-	TTCN Correction in EMM test case 9.2.3.1.17	11.1.0	11.2.0
2013-12	RAN#62	R5s130623	1791	-	LTE_TDD: Addition of GCF WI-156 EUTRA RRC measurement test case 8.3.1.16	11.1.0	11.2.0
2013-12	RAN#62	R5s130629	1792	-	Correction in Test case applicability for CA test cases	11.1.0	11.2.0
2013-12	RAN#62	R5s130631	1793	-	Addition of GCF WI-162 LTE-A Carrier Aggregation MAC test case 7.1.4.21	11.1.0	11.2.0
2013-12	RAN#62	R5s130633	1794	-	Correction of test case 7.1.5.1	11.1.0	11.2.0
2013-12	RAN#62	R5s130634	1795	-	Correction of test case 9.2.3.2.10 and 9.3.1.7a	11.1.0	11.2.0
2013-12	RAN#62	R5s130636	1796	-	Addition of Multilayer test case 13.1.2a	11.1.0	11.2.0
2013-12	RAN#62	R5s130639	1797	-	Addition of LTE-A Minimization of Drive Tests (MDT) test case 8.6.4.3	11.1.0	11.2.0
2013-12	RAN#62	R5s130641	1798	-	Correction to idle mode test case 6.2.3.1	11.1.0	11.2.0
2013-12	RAN#62	R5s130642	1799	-	Correction to RLC test case 7.2.2.3	11.1.0	11.2.0
2013-12	RAN#62	R5s130643	1800	-	Addition of (Rel-9) EUTRA RRC Measurement test case 8.3.1.23	11.1.0	11.2.0
2013-12	RAN#62	R5s130645	1801	-	Addition of (Rel-9) EUTRA RRC Measurement test case 8.3.1.25	11.1.0	11.2.0
2013-12	RAN#62	R5s130647	1802	-	Correction to Ciphering configuration for EUTRA<>UTRA Testcases	11.1.0	11.2.0

Date	TSG#	TSG Doc.	CR	Rev	Subject/Comment	Old	New
2013-12	RAN#62	R5s130648	1803	-	Correction to GCF WI-082 EUTRA ESM Testcase 10.6.1	11.1.0	11.2.0
2013-12	RAN#62	R5s130649	1804	-	Correction to GCF WI-151 EUTRA FDD<>TDD Testcase 8.2.4.13a	11.1.0	11.2.0
2013-12	RAN#62	R5s130650	1805	-	Correction to GCF WI-151 EUTRA FDD<>TDD Testcase 8.3.1.15a	11.1.0	11.2.0
2013-12	RAN#62	R5s130651	1806	-	Correction to GCF WI-154 IMS Emergency Call over EPS / EUTRA	11.1.0	11.2.0
2013-12	RAN#62	R5s130652	1807	-	Testcase 8.1.2.11 LTE_TDD: Addition of (Rel-9) EUTRA RRC Measurement test case 8.3.1.23	11.1.0	11.2.0
2013-12	RAN#62	R5s130654	1808	-	LTE_TDD: Addition of (Rel-9) EUTRA RRC Measurement test case 8.3.1.24	11.1.0	11.2.0
2013-12	RAN#62	R5s130656	1809	-	LTE_TDD: Addition of EMM test case 9.2.3.3.5a	11.1.0	11.2.0
2013-12	RAN#62	R5s130658	1810	-	LTE_TDD : Addition of Multi-layer test case 13.1.2a	11.1.0	11.2.0
2013-12	RAN#62	R5s130660	1811	-	Correction required to IMS Registration procedure	11.1.0	11.2.0
2013-12	RAN#62	R5s130661	1812	-	LTE_TDD: Correction to GCF WI-096 TD_LTE<>TDSDMA Testcase 8.4.1.4	11.1.0	11.2.0
2013-12	RAN#62	R5s130662	1813	-	LTE_TDD: Correction to GCF WI-096 TD_LTE<>TDSDMA Testcase 13.1.4	11.1.0	11.2.0
2013-12	RAN#62	R5s130663	1814	-	LTE_TDD: Addition of (Rel-9) EUTRA RRC Measurement test case 8.3.1.25	11.1.0	11.2.0
2013-12	RAN#62	R5s130665	1815	-	LTE_TDD: Addition of (Rel-9) EUTRA RRC Measurement test case 8.3.1.26	11.1.0	11.2.0
2013-12	RAN#62	R5s130667	1816	-	LTE_TDD: Addition of (Rel-9) EUTRA RRC Measurement test case 8.3.1.27	11.1.0	11.2.0
2013-12	RAN#62	R5s130669	1817	-		11.1.0	11.2.0
2013-12	RAN#62	R5s130671	1818	-	Addition of (Rel-9) EUTRA RRC Measurement test case 8.3.1.26	11.1.0	11.2.0
2013-12	RAN#62	R5s130676	1819	-	LTE_TDD : Addition of EMM test case 9.2.2.1.3	11.1.0	11.2.0
2013-12	RAN#62	R5s130678	1820	-	Correction in function f_UTRAN_CS_Fallback_WithHandover()	11.1.0	11.2.0
2013-12	RAN#62	R5s130680	1821	-	Correction in function f_EUTRA_SendAuthParameters() and related functions	11.1.0	11.2.0
2013-12	RAN#62	R5s130682	1822	-	Correction for applicability for SMS test cases 11.1.5 and 11.1.6	11.1.0	11.2.0
2013-12	RAN#62	R5s130683	1823	-	Correction for EUTRA Idle Mode test case 6.1.2.17	11.1.0	11.2.0
2013-12	RAN#62	R5s130688	1824	-	LTE_TDD: Addition of LTE-A Carrier Aggregation MAC test case 7.1.4.18	11.1.0	11.2.0
2013-12	RAN#62	R5s130690	1825	-	Correction to LTE-A Carrier Aggregation RRC test cases 8.3.1.18.x	11.1.0	11.2.0
2013-12	RAN#62	R5s130693	1826	-	Correction for EMM Test Case 9.2.3.4.1	11.1.0	11.2.0
2013-12	RAN#62	R5s130695	1827	-	Correction to RRC TC 8.3.1.13	11.1.0	11.2.0
2013-12	RAN#62	R5s130696	1828	-	LTE_TDD: Addition of GCF WI-162 LTE-A Carrier Aggregation MAC test case 7.1.4.21	11.1.0	11.2.0
2013-12	RAN#62	R5s130699	1829	-	Correction of GCF WI-086 E-UTRA EMM Test case 9.2.3.3.4	11.1.0	11.2.0
2013-12	RAN#62	R5s130700	1830	-	Correction to MDT test case 8.6.2.4	11.1.0	11.2.0
2013-12	RAN#62	R5s130703	1831	-	Correction for RRC test case 8.5.1.3	11.1.0	11.2.0
2013-12	RAN#62	R5s130704	1832	-	LTE_TDD: Correction in cs_TrChInfoTrCHListDL_336_148_TDD template	11.1.0	11.2.0
2013-12	RAN#62	R5s130705	1833	-	Correction to function cs_TrLogMappingPCH_FACH_PS_TDD	11.1.0	11.2.0
2013-12	RAN#62	R5s130707	1834	-	Correction to test case 9.2.1.2.1b and 9.2.1.2.1c	11.1.0	11.2.0
2013-12	RAN#62	R5s130708	1835	-	Correction to MDT test case 8.6.2.6.	11.1.0	11.2.0
2013-12	RAN#62	R5s130709		-	Correction to test case 9.2.3.2.3	11.1.0	11.2.0
2013-12	RAN#62	R5s130711	1837	-	LTE_TDD: Addition of EUTRA Multi-layer test case 13.1.5	11.1.0	11.2.0
2013-12	RAN#62	R5s130713	1838	-	Correction to test case LTE-UTRA test case 6.2.3.33	11.1.0	11.2.0
2013-12	RAN#62	R5s130717	1839	-	Correction to GCF WI-151 EUTRA FDD-TDD test case 8.3.1.13a	11.1.0	11.2.0

Date	TSG#	TSG Doc.	CR	Rev	Subject/Comment	Old	New
2013-12	RAN#62	R5s130718	1840	-	Correction to GCF WI-151 EUTRA FDD-TDD test case 8.3.1.16a	11.1.0	11.2.0
2013-12	RAN#62	R5s130720	1841	-	Correction of (Rel-9) EUTRA RRC Measurement test case 8.3.1.25	11.1.0	11.2.0
2013-12	RAN#62	R5s130721	1842	-	Correction to EUTRA EMM test case 9.2.3.2.1b	11.1.0	11.2.0
2013-12	RAN#62	R5s130722	1843	-	Correction to EUTRA EMM test case 9.2.3.2.3	11.1.0	11.2.0
2013-12	RAN#62	R5s130723	1844	-	LTE_TDD: Addition of GCF WI-169 test case 8.3.2.11	11.1.0	11.2.0
2013-12	RAN#62	R5s130725	1845	-	LTE_TDD: Addition of GCF WI-169 test case 8.3.2.3a	11.1.0	11.2.0
2013-12	RAN#62	R5s130727	1846	-	Correction of (Rel-9) EUTRA RRC Measurement test case 8.3.1.26	11.1.0	11.2.0
2013-12	RAN#62	R5s130730	1847	-	Correction to PLMN MCC conversion functions	11.1.0	11.2.0
2013-12	RAN#62	R5s130731	1848	-	Addition of LTE-A Carrier Aggregation RRC test case 8.2.4.21.2	11.1.0	11.2.0
2013-12	RAN#62	R5s130733	1849	-	Addition of (Rel-9) EUTRA RRC Measurement test case 8.3.1.27	11.1.0	11.2.0
2013-12	RAN#62	R5s130735	1850	-	Corrections to EUTRA Idle Mode Test case 6.2.1.1	11.1.0	11.2.0
2013-12	RAN#62	R5s130736	1851	-	Correction to EUTRA RRC Test case 8.1.1.6	11.1.0	11.2.0
2013-12	RAN#62	R5s130741	1852	-	Correction of Rel-9 EUTRA RRC Measurement test case 8.3.1.26	11.1.0	11.2.0
2013-12	RAN#62	R5s130744	1853	-	LTE_TDD : Addition of RRC test case 8.3.2.5	11.1.0	11.2.0
2013-12	RAN#62	R5s130745	1854	-	Correction to MDT test case 8.6.2.6	11.1.0	11.2.0
2013-12	RAN#62	R5s130748	1855	-	Addition of GCF WI-154/ee1 IMS Emergency Call over EPS test case 11.2.1	11.1.0	11.2.0
2013-12	RAN#62	R5s130752	1856	-	LTE_TDD : Addition of LTE-A CA RRC test case 8.2.2.3.1	11.1.0	11.2.0
2013-12	RAN#62	R5s130762	1857	-	Correction to GCF WI-086 EUTRA EMM Test case 9.2.3.3.5	11.1.0	11.2.0
2013-12	RAN#62	R5s130763	1858	-	Correction to GCF WI-088 EUTRA<>HRPD Inter-RAT test case 8.3.3.4	11.1.0	11.2.0
2013-12	RAN#62	R5s130772	1859	-	Correction to test case 9.2.3.2.1a	11.1.0	11.2.0
2013-12	RAN#62	R5s130773	1860	-	correction to f_UTRAN_CS_Fallback_WithRedirection_WithoutRRCConnEst	11.1.0	11.2.0
2013-12	RAN#62	R5s130774	1861	-	Correction to test case 9.2.1.2.8 and 9.2.3.2.8	11.1.0	11.2.0
2013-12	RAN#62	R5s130775	1862	-	Correction to test case 13.4.2.4	11.1.0	11.2.0
2013-12	RAN#62	R5s130777	1863	-	Correction to LTE-GERAN test cases on SNDCP and IP config	11.1.0	11.2.0
2013-12	RAN#62	R5s130778	1864	-	Correction to GCF WI-086 EUTRA Testcases 6.2.3.31 and 9.2.3.3.1	11.1.0	11.2.0
2013-12	RAN#62	R5s130782	1865	-	Addition of LTE-A Carrier Aggregation RRC Handover test cases 8.2.4.17.2	11.1.0	11.2.0
2013-12	RAN#62	R5s130784	1866	-	Addition of LTE-A Carrier Aggregation RRC Handover test cases 8.2.4.20.2	11.1.0	11.2.0
2013-12	RAN#62	R5s130786	1867	-	LTE_TDD: Addition of GCF WI-091 EUTRA Idle Mode CSG test case 6.3.1	11.1.0	11.2.0
2013-12	RAN#62	R5s130788	1868	-	Addition of LTE-A Carrier Aggregation RRC Handover test cases 8.2.4.19.2	11.1.0	11.2.0
2013-12	RAN#62	R5s130797	1869	-	Correction to common function  ôf_UTRAN_CS_Fallback_WithHandoverö	11.1.0	11.2.0
2013-12	RAN#62	R5s130807	1870	-	Correction to SRVCC test case 13.4.3.1	11.1.0	11.2.0
2013-12	RAN#62	R5s130812	1871	-	Re-verification of HeNB test case 6.3.9	11.1.0	11.2.0
2013-12	RAN#62	R5s130814	1872	-	Correction to EMM test cases 9.2.1.2.1d and 9.2.3.2.1c	11.1.0	11.2.0
2013-12	RAN#62	R5s130817	1873	-	Correction to ESM test case 10.8.7	11.1.0	11.2.0
2013-12	RAN#62	R5s130819	1874	-	LTE_TDD: Addition of EUTRA Idle Mode CSG test case 6.4.1	11.1.0	11.2.0
2013-12	RAN#62	R5s130825	1875	-	Addition of Rel-9 EUTRA RRC test case 8.3.2.11	11.1.0	11.2.0
2013-12	RAN#62	R5s130828	1876	-	Correction to RRC test case 8.5.4.1	11.1.0	11.2.0

Date	TSG #	TSG Doc.	CR	Rev	Subject/Comment	Old	New
2013-12	RAN#62	R5s130829	1877	-	Addition of Rel-9 EUTRA Idle Mode MFBI test case 6.1.2.19	11.1.0	11.2.0
2013-12	RAN#62	R5s130831	1878	-	Addition of Rel-9 EUTRA Idle Mode MFBI test case 6.1.2.20	11.1.0	11.2.0
2013-12	RAN#62	R5s130833	1879	-	LTE_TDD : Addition of Multi-layer test case 13.1.15	11.1.0	11.2.0
2013-12	RAN#62	R5s130837	1880	-	Addition of GCF WI-156 EUTRA Idle Mode MFBI test case 6.1.2.21	11.1.0	11.2.0
2013-12	RAN#62	R5s130839	1881	-	LTE_TDD : Addition of HeNB test case 6.3.9	11.1.0	11.2.0
2013-12	RAN#62	R5s130841	1882	-	Addition of Rel-9 EUTRA RRC MFBI test case 8.2.4.22	11.1.0	11.2.0
2013-12	RAN#62	R5s130845	1883	-	Correction to LTE-A CA test case 8.2.4.17.2	11.1.0	11.2.0
2013-12	RAN#62	R5s130851	1884	-	Correction to common function	11.1.0	11.2.0
2013-12	RAN#62	R5s130852	1885	-		11.1.0	11.2.0
2013-12	RAN#62	R5s130856	1886	-	case 8.3.1.17.1 Correction to MultiLayer test case 13.1.2a	11.1.0	11.2.0
2013-12	RAN#62	R5s130857	1887	-	Correction to EMM test case 9.2.3.2.3	11.1.0	11.2.0
2013-12	RAN#62	R5s130858	1888	-	Addition of EUTRA<>UTRA Hybrid CSG Cell test case 6.4.5	11.1.0	11.2.0
2013-12	RAN#62	R5s130860	1889	-	Corrections to EUTRA FDD-TDD test case 8.3.1.16a	11.1.0	11.2.0
2013-12	RAN#62	R5s130863	1890	-	Correction to EUTRA RRC Test case 8.5.4.1	11.1.0	11.2.0
2013-12	RAN#62	R5s130864	1891	-	LTE_TDD : Addition of LTE-A CA RRC test case 8.3.1.22.1	11.1.0	11.2.0
2013-12	RAN#62	R5s130866	1892	-	Addition of LTE-A CA RRC test case 8.3.1.22.1	11.1.0	11.2.0
2013-12	RAN#62	RP-131869	1893	-	CR to 36.523-3: Add new verified and e-mail agreed TTCN test	11.1.0	11.2.0
2014-03	RAN#63	R5-140787	1894	-	cases in the TC lists in 36.523-3 (prose), Annex A Addition to test execution guidelines for EUTRA CA inter-band test	11.2.0	11.3.0
2014-03	RAN#63	R5-140788	1895	-	cases for band combination with 29A CA Enhancements: Test Model	11.2.0	11.3.0
2014-03	RAN#63	R5-141113	1896	-	Routine maintenance and updates	11.2.0	11.3.0
2014-03	RAN#63	R5s130876	1897	-	LTE_TDD : Addition of LTE-A CA RRC test case 8.3.1.18.1	11.2.0	11.3.0
2014-03	RAN#63	R5s130879	1898	-	Correction of GCF WI-087 Multilayer Testcases TC 13.1.8, 13.1.9	11.2.0	11.3.0
2014-03	RAN#63	R5s130880	1899	-	Correction to GCF WI-082 EUTRA ESM Testcase 10.6.1	11.2.0	11.3.0
2014-03	RAN#63	R5s130883	1900	-	Correction to LTE-GERAN test cases on SNDCP and IP config	11.2.0	11.3.0
2014-03	RAN#63	R5s130886	1901	-	LTE_TDD : Addition of GCF WI-082 EMM test case 9.2.3.1.15a	11.2.0	11.3.0
2014-03	RAN#63	R5s130888	1902	-	LTE_TDD : Addition of GCF WI-082 EMM test case 9.2.3.1.18a	11.2.0	11.3.0
2014-03	RAN#63	R5s130890	1903	-	Addition of RRC MDT test case 8.6.6.1	11.2.0	11.3.0
2014-03	RAN#63	R5s130895	1904	-	LTE_TDD: Addition of Rel-9 EUTRA RRC Measurement test case	11.2.0	11.3.0
2014-03	RAN#63	R5s130898	1905	-	8.3.1.13 Correction to Test Frequencies for CA Band Combinations	11.2.0	11.3.0
2014-03	RAN#63	R5s130899	1906	-		11.2.0	11.3.0
2014-03	RAN#63	R5s130902	1907	-	8.1.2.11 Correction of the setting of Location services indicators in all POS	11.2.0	11.3.0
2014-03	RAN#63	R5s130903	1908	-	TCs Correction to GCF WI-081 EUTRA RRC Test Case 8.2.1.5	11.2.0	11.3.0
2014-03	RAN#63	R5s130904	1909	-	Correction to GCF WI-081 Multilayer SRVCC Test Case 13.4.3.1	11.2.0	11.3.0
2014-03	RAN#63	R5s130915	1910	  -	Correction to Idle Mode Testcase 6.2.3.15	11.2.0	11.3.0
2014-03	RAN#63	R5s130917	1911	  -	13wk43 regression CRs related to IMS Emergency Call test cases	11.2.0	11.3.0
2014-03	RAN#63	R5s130918	1912	  -	Addition of EUTRA Hybrid CSG Cell test case 6.4.2	11.2.0	11.3.0
2014-03	RAN#63	R5s130920	1913	-	LTE_TDD: Addition of EUTRA Hybrid CSG Cell test case 6.4.2	11.2.0	11.3.0

Date	TSG#	TSG Doc.	CR	Rev	Subject/Comment	Old	New
2014-03	RAN#63	R5s130922	1914	-	Addition of GCF WI-086 EUTRA <>UTRA CSG test case 6.3.3	11.2.0	11.3.0
2014-03	RAN#63	R5s130929	1915	-	Correction to GCF WI-086 EUTRA Idle Mode Testcase 6.2.3.31	11.2.0	11.3.0
2014-03	RAN#63	R5s130933	1916	-	LTE_TDD : Addition of EUTRA Idle Mode test case 6.1.2.15b	11.2.0	11.3.0
2014-03	RAN#63	R5s130935	1917	-	LTE_TDD : Addition of EUTRA Idle Mode MFBI test case 6.1.2.19	11.2.0	11.3.0
2014-03	RAN#63	R5s130937	1918	-	LTE_TDD : Addition of EUTRA Idle Mode MFBI test case 6.1.2.20	11.2.0	11.3.0
2014-03	RAN#63	R5s130939	1919	-	LTE_TDD : Addition of EUTRA RRC test case 8.3.1.9a	11.2.0	11.3.0
2014-03	RAN#63	R5s130941	1920	-	LTE_TDD : Addition of EUTRA RRC test case 8.3.1.11a	11.2.0	11.3.0
2014-03	RAN#63	R5s130943	1921	-	LTE_TDD : Addition of EUTRA Idle mode test case 6.2.3.1a	11.2.0	11.3.0
2014-03	RAN#63	R5s130946	1922	-	LTE_TDD: Addition of GCF WI-162 LTE-A Carrier Aggregation RRC test case 8.2.4.17.1	11.2.0	11.3.0
2014-03	RAN#63	R5s130949	1923	-	Correction for GCF WI-081 EUTRA MAC test case 7.1.3.6	11.2.0	11.3.0
2014-03	RAN#63	R5s130951	1924	-	Correction to GCF WI-81 EUTRA RRC latency test cases 8.2.1.5 and 8.2.1.6	11.2.0	11.3.0
2014-03	RAN#63	R5s130960	1925	-	Correction to GCF WI-162 LTE-A CA test case 8.3.1.18.2	11.2.0	11.3.0
2014-03	RAN#63	R5s130961	1926	-	LTE_TDD : Addition of EUTRA RRC MFBI test case 8.2.4.22	11.2.0	11.3.0
2014-03	RAN#63	R5s130964	1927	-	Corrections to LTE-A CA test case 8.2.4.19.2	11.2.0	11.3.0
2014-03	RAN#63	R5s130965	1928	-	Correction to QuantityConfig in Measurement Configuration of EUTRA Testcases	11.2.0	11.3.0
2014-03	RAN#63	R5s130967	1929	-	Addition of EUTRA RRC test case 8.1.3.12b	11.2.0	11.3.0
2014-03	RAN#63	R5s130969	1930	-	Correction of Rel-9 EUTRA Idle Mode MFBI test case 6.1.2.20	11.2.0	11.3.0
2014-03	RAN#63	R5s130970	1931	-	Correction to GCF WI-086 E-UTRA EMM testcase 9.2.1.2.8	11.2.0	11.3.0
2014-03	RAN#63	R5s130971	1932	-	Corrections for LTE-A week49 TTCN delivery	11.2.0	11.3.0
2014-03	RAN#63	R5s130975	1933	-	Addition of EUTRA RRC MDT test case 8.6.6.2	11.2.0	11.3.0
2014-03	RAN#63	R5s130977	1934	-	Correction to f_EUTRA_IdleUpdated_Step14_15 and test case 8.1.2.11	11.2.0	11.3.0
2014-03	RAN#63	R5s130979	1935	-	Addition of GCF WI-162 LTE-A Carrier Aggregation test case 8.4.2.7.2	11.2.0	11.3.0
2014-03	RAN#63	R5s130982	1936	-	Correction of test cases 8.2.4.14a, 8.3.1.15a and 8.3.1.16a	11.2.0	11.3.0
2014-03	RAN#63	R5s130984	1937	-	LTE_TDD: Correction of default UE_TXPWR_MAX_RACH	11.2.0	11.3.0
2014-03	RAN#63	R5s130986	1938	-	Correction of EUTRA Rel-9 Home eNB Enh test case 6.4.2	11.2.0	11.3.0
2014-03	RAN#63	R5s130987	1939	-	Correction of GCF WI-154 EUTRA Emergency Call Test Case 11.2.1	11.2.0	11.3.0
2014-03	RAN#63	R5s130988	1940	-	Addition of GCF WI-154 IMS Emergency Call over EPS test case 11.2.2	11.2.0	11.3.0
2014-03	RAN#63	R5s130989	1941	-	Addition of GCF WI-154 IMS Emergency Call over EPS test case 11.2.4	11.2.0	11.3.0
2014-03	RAN#63	R5s130991	1942	-	Correction to CA test case 8.3.1.22	11.2.0	11.3.0
2014-03	RAN#63	R5s130992	1943	-	Addition of EMM testcase 9.2.1.1.7b	11.2.0	11.3.0
2014-03	RAN#63	R5s130994	1944	-	Correction to GERAN ASP G_CLLC_XID_REQ	11.2.0	11.3.0
2014-03	RAN#63	R5s130995	1945	-	LTE_TDD : Addition of EUTRA Idle mode test case 6.3.3	11.2.0	11.3.0
2014-03	RAN#63	R5s130997	1946	-	LTE_TDD: Addition of EUTRA Idle Mode HeNB test case 6.4.5	11.2.0	11.3.0
2014-03	RAN#63	R5s131000	1947	-	Addition of GCF WI-103 Rel-8 test case 9.2.1.1.28	11.2.0	11.3.0
2014-03	RAN#63	R5s131002	1948	-	Correction of GCF WI-151 EUTRA FDD-TDD Testcase 8.3.1.12a	11.2.0	11.3.0
2014-03	RAN#63	R5s131003	1949	-	Correction of GCF WI-082 EUTRA CSG Testcase 9.2.3.2.16	11.2.0	11.3.0
2014-03	RAN#63	R5s131013	1950	-	Correction to functions f_UTRAN_ConfigureCipheringBeforeHO and f_UTRAN_ConfigureCipheringBeforeHO_SRVCC	11.2.0	11.3.0

Date	TSG #	TSG Doc.	CR	Rev	Subject/Comment	Old	New
2014-03	RAN#63	R5s131014	1951	-	LTE_TDD: Addition of GCF WI-162 LTE-A Carrier Aggregation RRC test case 8.2.4.18.1	11.2.0	11.3.0
2014-03	RAN#63	R5s131016	1952	-	LTE_TDD: Addition of GCF WI-162 LTE-A Carrier Aggregation RRC test case 8.2.4.19.1	11.2.0	11.3.0
2014-03	RAN#63	R5s131018	1953	-	LTE_TDD: Addition of GCF WI-162 LTE-A Carrier Aggregation RRC test case 8.2.4.20.1	11.2.0	11.3.0
2014-03	RAN#63	R5s131020	1954	-	LTE_TDD: Addition of GCF WI-162 LTE-A Carrier Aggregation RRC test case 8.2.4.21.1	11.2.0	11.3.0
2014-03	RAN#63	R5s131022	1955	-	Addition of GCF WI-162 LTE-A Carrier Aggregation RRC test case 8.2.4.18.1	11.2.0	11.3.0
2014-03	RAN#63	R5s131024	1956	-	Addition of GCF WI-162 LTE-A Carrier Aggregation RRC test case 8.2.4.17.1	11.2.0	11.3.0
2014-03	RAN#63	R5s131026	1957	-	Addition of GCF WI-162 LTE-A Carrier Aggregation RRC test case 8.2.4.21.1	11.2.0	11.3.0
2014-03	RAN#63	R5s131032	1958	-	Addition of GCF WI-162 LTE-A Carrier Aggregation RRC test case 8.2.4.19.1	11.2.0	11.3.0
2014-03	RAN#63	R5s131034	1959	-	Correction to GCF WI-081 Multilayer SRVCC Test Case 13.4.3.1	11.2.0	11.3.0
2014-03	RAN#63	R5s131035	1960	-	Addition of LTE-A Minimization of Drive Tests (MDT) Testcase 8.6.2.8	11.2.0	11.3.0
2014-03	RAN#63	R5s131037	1961	-	Addition of LTE-A Minimization of Drive Tests (MDT) Testcase 8.6.6.3	11.2.0	11.3.0
2014-03	RAN#63	R5s131039	1962	-	Correction of GCF WI-162 CA test cases 8.3.1.22.1/2, 8.2.4.18.1/2 and 8.2.4.19.1/2	11.2.0	11.3.0
2014-03	RAN#63	R5s131041	1963	-	Corrections required for LTE-A Band 29.	11.2.0	11.3.0
2014-03	RAN#63	R5s131042	1964	-	Correction to EUTRA RRC Test Case 8.3.1.16a	11.2.0	11.3.0
2014-03	RAN#63	R5s140002	1965	-	Correction of test cases 13.1.7 and 13.1.9	11.2.0	11.3.0
2014-03	RAN#63	R5s140007	1966	-	LTE_TDD: Correction of Midamble Configuration	11.2.0	11.3.0
2014-03	RAN#63	R5s140009	1967	-	Correction to LTE-A Carrier-Aggregation RRC test case 8.3.1.18.x	11.2.0	11.3.0
2014-03	RAN#63	R5s140010	1968	-	Correction to LTE-A Carrier-Aggregation RRC test case 8.2.2.3.x	11.2.0	11.3.0
2014-03	RAN#63	R5s140011	1969	-	Addition of LTE-A NIMTC test case 9.2.1.1.27	11.2.0	11.3.0
2014-03	RAN#63	R5s140031	1970	-	Addition of GCF WI-154 IMS Emergency Call over EPS test case 8.1.2.12	11.2.0	11.3.0
2014-03	RAN#63	R5s140032	1971	-	Correction of GCF WI-86 EUTRA<>UTRA SRVCC test cases 13.4.3.1	11.2.0	11.3.0
2014-03	RAN#63	R5s140041	1972	-	Addition of LTE-A NIMTC test case 9.2.1.1.2a	11.2.0	11.3.0
2014-03	RAN#63	R5s140045	1973	-	Correction to GCF WI-087 EMM Test Case 9.2.3.4.1	11.2.0	11.3.0
2014-03	RAN#63	R5s140046	1974	-	Correction of test frequencies for UTRAN band VI in EUTRAN test cases	11.2.0	11.3.0
2014-03	RAN#63	R5s140072	1975	-	Correction to EUTRA EMM test cases 9.2.1.2.1b, 9.2.1.2.1c and 9.2.3.2.1b	11.2.0	11.3.0
2014-03	RAN#63	R5s140074	1976	-		11.2.0	11.3.0
2014-03	RAN#63	R5s140075	1977	-	Addition of LTE-A NIMTC test case 9.2.3.1.5a	11.2.0	11.3.0
2014-03	RAN#63	R5s140078	1978	-	Correction to EUTRA RRC Inter-RAT Measurements test case 8.3.2.2	11.2.0	11.3.0
2014-03	RAN#63	R5s140084	1979	-		11.2.0	11.3.0
2014-03	RAN#63	RP-140314	1980	-	CR to 36.523-3: Add new verified and e-mail agreed TTCN test cases in the TC lists in 36.523-3 (prose), Annex A	11.2.0	11.3.0
2014-06	RAN#64	R5-142272	1981	-	felCIC: Test Method	11.3.0	11.4.0
2014-06	RAN#64	R5-142917	1982	-	Addition of operating restrictions for EUTRA MFBI test cases	11.3.0	11.4.0
2014-06	RAN#64	R5-142919	1984	-	Correction to Postambles for E-UTRA to UTRA test for IMS de- registration procedures	11.3.0	11.4.0
2014-06	RAN#64	R5-142985	1985	-	Routine maintenance and updates	11.3.0	11.4.0
2014-06	RAN#64	R5-142987	1986	-	Addition of MFBI Band IXIT	11.3.0	11.4.0
2014-06	RAN#64	R5s130983	1987	-	Correction of test case TC_9_2_1_2_1c	11.3.0	11.4.0

Date	TSG #	TSG Doc.	CR	Rev	Subject/Comment	Old	New
2014-06	RAN#64	R5s140020	1988	-	Addition of Rel-9 MultiLayer SRVCC test case 13.4.3.6	11.3.0	11.4.0
2014-06	RAN#64	R5s140022	1989	-	Addition of MultiLayer SRVCC test case 13.4.3.4	11.3.0	11.4.0
2014-06	RAN#64	R5s140027	1990	-	Addition of GCF WI-154 IMS Emergency Call over EPS test case 11.2.5	11.3.0	11.4.0
2014-06	RAN#64	R5s140043	1991	-	Addition of Rel-9 MultiLayer SRVCC test case 13.4.3.5	11.3.0	11.4.0
2014-06	RAN#64	R5s140049	1992	-	LTE_TDD: Addition of Rel-10 MDT test case 8.6.2.1	11.3.0	11.4.0
2014-06	RAN#64	R5s140051	1993	-	LTE_TDD: Addition of Rel-10 MDT test case 8.6.2.2	11.3.0	11.4.0
2014-06	RAN#64	R5s140053	1994	-	LTE_TDD: Addition of Rel-10 MDT test case 8.6.2.4	11.3.0	11.4.0
2014-06	RAN#64	R5s140055	1995	-	LTE_TDD: Addition of Rel-10 MDT test case 8.6.2.5	11.3.0	11.4.0
2014-06	RAN#64	R5s140057	1996	-	LTE_TDD: Addition of Rel-10 MDT test case 8.6.2.7	11.3.0	11.4.0
2014-06	RAN#64	R5s140059	1997	-	LTE_TDD: Addition of Rel-10 MDT test case 8.6.4.1	11.3.0	11.4.0
2014-06	RAN#64	R5s140061	1998	-	LTE_TDD: Addition of Rel-10 MDT test case 8.6.4.2	11.3.0	11.4.0
2014-06	RAN#64	R5s140063	1999	-	LTE_TDD: Addition of Rel-10 MDT test case 8.6.4.6	11.3.0	11.4.0
2014-06	RAN#64	R5s140065	2000	-	LTE_TDD: Addition of Rel-10 MDT test case 8.6.2.8	11.3.0	11.4.0
2014-06	RAN#64	R5s140067	2001	-	Addition of LTE-A Minimization of Drive Tests (MDT) Testcase 8.6.4.5	11.3.0	11.4.0
2014-06	RAN#64	R5s140069	2002	-	LTE_TDD: Addition of LTE-A Minimization of Drive Tests (MDT) Testcase 8.6.4.5	11.3.0	11.4.0
2014-06	RAN#64	R5s140073	2003	-	Correction Correction to GCF WI-150 multilayer test case 13.4.1.5	11.3.0	11.4.0
2014-06	RAN#64	R5s140083	2004	-	Corrections of GCF WI-162 LTE-A CA inter-band test cases for band combination with Band 29A	11.3.0	11.4.0
2014-06	RAN#64	R5s140094	2005	-	Addition of GCF WI-086 EUTRA<>UTRA CSG test case 6.3.4	11.3.0	11.4.0
2014-06	RAN#64	R5s140096	2006	-	Addition of GCF WI-086 MultiLayer SRVCC test case 13.4.3.2	11.3.0	11.4.0
2014-06	RAN#64	R5s140101	2007	-	LTE_TDD: Addition of GCF WI-097 EUTRA<>GERAN test case 8.3.3.3	11.3.0	11.4.0
2014-06	RAN#64	R5s140102	2008	-	LTE_TDD: Addition of GCF WI-097 Multi-layer test case 13.4.2.5	11.3.0	11.4.0
2014-06	RAN#64	R5s140104	2009	-	Correction to EMM test case 9.3.1.18	11.3.0	11.4.0
2014-06	RAN#64	R5s140107	2010	-	Correction to GCF WI-081 RLC test case 7.2.2.4	11.3.0	11.4.0
2014-06	RAN#64	R5s140108	2011	-	Correction to LTE-GERAN Multi-layer test case 13.3.2.2	11.3.0	11.4.0
2014-06	RAN#64	R5s140109	2012	-	Correction to EMM test case 9.2.3.1.12	11.3.0	11.4.0
2014-06	RAN#64	R5s140110	2013	-	Addition of LTE-A Minimization of Drive Tests (MDT) Test case 8.6.2.3	11.3.0	11.4.0
2014-06	RAN#64	R5s140112	2014	-	LTE_TDD: Addition of LTE-A Minimization of Drive Tests (MDT) Test case 8.6.2.3	11.3.0	11.4.0
2014-06	RAN#64	R5s140118	2015	-	Correction to EUTRA EMM Test Case 9.2.1.2.1b/ 9.2.1.2.1c	11.3.0	11.4.0
2014-06	RAN#64	R5s140119	2016	-	Correction of Test Case 9.2.3.4.1	11.3.0	11.4.0
2014-06	RAN#64	R5s140120	2017	-	LTE_TDD: Correction of Test Case 8.1.3.7	11.3.0	11.4.0
2014-06	RAN#64	R5s140129	2018	-	Addition of Rel-9 Home eNB test case 8.3.4.2	11.3.0	11.4.0
2014-06	RAN#64	R5s140131	2019	-	Addition of Rel-9 Home eNB test case 8.3.4.3	11.3.0	11.4.0
2014-06	RAN#64	R5s140138	2020	-	Correction to WI-151 RRC FDD<>TDD Test Case 8.2.4.15a	11.3.0	11.4.0
2014-06	RAN#64	R5s140139	2021	-	Addition of GCF WI-164 LTE eMBMS Test case 17.1.1	11.3.0	11.4.0
2014-06	RAN#64	R5s140144	2022	-	Correction to GCF WI-086 EMM Test Case 9.2.3.3.1	11.3.0	11.4.0
2014-06	RAN#64	R5s140145	2023	-	Correction to GCF WI-087 Idle Mode test case 6.2.3.16	11.3.0	11.4.0
2014-06	RAN#64	R5s140146	2024	-	Correction to Selection Expressions C130 and C63	11.3.0	11.4.0

Date	TSG#	TSG Doc.	CR	Rev	Subject/Comment	Old	New
2014-06	RAN#64	R5s140147	2025	-	Addition of LTE-A Minimization of Drive Tests (MDT) Test case 8.6.4.4	11.3.0	11.4.0
2014-06	RAN#64	R5s140149	2026	-		11.3.0	11.4.0
2014-06	RAN#64	R5s140150	2027	-		11.3.0	11.4.0
2014-06	RAN#64	R5s140152	2028	-	LTE_TDD: Addition of Synchronisation Parameters of SYNC_UL	11.3.0	11.4.0
2014-06	RAN#64	R5s140153	2029	-	Addition of LTE-A NIMTC test case 10.5.4	11.3.0	11.4.0
2014-06	RAN#64	R5s140155	2030	-	Correction to EMM test cases 9.2.1.1.18 and 9.2.1.2.14	11.3.0	11.4.0
2014-06	RAN#64	R5s140158	2031	-	Addition of Multi-Layer SRVCC test case 13.4.3.3	11.3.0	11.4.0
2014-06	RAN#64	R5s140160	2032	-	Correction for IMS emergency call test cases	11.3.0	11.4.0
2014-06	RAN#64	R5s140161	2033	-	Corrections to Multi-Layer SRVCC test cases 13.4.3.x	11.3.0	11.4.0
2014-06	RAN#64	R5s140162	2034	-	Correction to GCF WI-082 EMM test case 9.2.1.1.7a	11.3.0	11.4.0
2014-06	RAN#64	R5s140167	2035	-	Correction to EUTRA MDT test Case 8.6.6.2	11.3.0	11.4.0
2014-06	RAN#64	R5s140169	2036	-	Correction to GCF WI-154 IMS Emergency Call over EPS test case 11.2.1	11.3.0	11.4.0
2014-06	RAN#64	R5s140170	2037	-	Correction to GCF WI-154 IMS Emergency Call over EPS test case 11.2.2	11.3.0	11.4.0
2014-06	RAN#64	R5s140179	2038	-	TTCN Correction for EUTRA EMM Test case 9.2.3.1.6	11.3.0	11.4.0
2014-06	RAN#64	R5s140181	2039	-	Correction to GCF WI-082 EMM Test Case 9.2.3.3.4	11.3.0	11.4.0
2014-06	RAN#64	R5s140182	2040	-	Correction to GCF WI-167 EUTRA Inter-RAT test case 6.2.3.3a	11.3.0	11.4.0
2014-06	RAN#64	R5s140183	2041	-	Correction to EUTRA Test Case 6.1.1.4a	11.3.0	11.4.0
2014-06	RAN#64	R5s140184	2042	-	Correction to QuantityConfig in Measurement Configuration of	11.3.0	11.4.0
2014-06	RAN#64	R5s140188	2043	-	EUTRA Testcases  Correction to GCF WI-086 Multilyer SRVCC test Case 13.4.3.2	11.3.0	11.4.0
2014-06	RAN#64	R5s140189	2044	-	Correction to EUTRA Testcases	11.3.0	11.4.0
2014-06	RAN#64	R5s140190	2045	-	Addition of GCF WI-164 LTE eMBMS Test case 17.1.2	11.3.0	11.4.0
2014-06	RAN#64	R5s140192	2046	-	Addition of GCF WI-164 LTE eMBMS Test case 17.1.3	11.3.0	11.4.0
2014-06	RAN#64	R5s140195	2047	-	Addition of LTE-A NIMTC test case 6.1.1.7	11.3.0	11.4.0
2014-06	RAN#64	R5s140198	2048	-	Addition of GCF WI-162 LTE-A Carrier Aggregation test case 8.4.2.7.1	11.3.0	11.4.0
2014-06	RAN#64	R5s140200	2049	-	Addition of GCF WI-164 LTE eMBMS Test case 17.1.4	11.3.0	11.4.0
2014-06	RAN#64	R5s140202	2050	-	Correction to test frequencies for LTE FDD band 28	11.3.0	11.4.0
2014-06	RAN#64	R5s140205	2051	-	Correction to GCF WI-162 LTE-A CA Testcase 8.2.2.3.2	11.3.0	11.4.0
2014-06	RAN#64	R5s140206	2052	-	Addition of GCF WI-164 LTE eMBMS Test case 17.2.1	11.3.0	11.4.0
2014-06	RAN#64	R5s140208	2053	-	Addition of GCF WI-164 LTE eMBMS Test case 17.2.2	11.3.0	11.4.0
2014-06	RAN#64	R5s140210	2054	-	Addition of GCF WI-164 LTE eMBMS Test case 17.2.3	11.3.0	11.4.0
2014-06	RAN#64	R5s140212	2055	-	LTE_TDD: Addition of Rel-9 EUTRA RRC Interband test case	11.3.0	11.4.0
2014-06	RAN#64	R5s140214	2056	-	8.1.3.12b  Correction of GCF WI-151 EUTRA FDD-TDD Inter-mode test case 8.2.4.15a	11.3.0	11.4.0
2014-06	RAN#64	R5s140215	2057	-	Correction to GCF WI-082 EMM test case 9.3.1.18	11.3.0	11.4.0
2014-06	RAN#64	R5s140216	2058	-	Correction to GCF WI-177 EUTRA testcase 8.6.4.4	11.3.0	11.4.0
2014-06	RAN#64	R5s140217	2059	-	Correction to GCF WI-88 EUTRA<>C2K testcase 8.3.2.8	11.3.0	11.4.0
2014-06	RAN#64	R5s140218	2060	-	Correction to GCF WI-88 EUTRA<>C2K testcase 8.3.2.10	11.3.0	11.4.0
2014-06	RAN#64	R5s140222	2061	-	Correction to GCF WI-082 EMM Test Case 9.2.3.1.16	11.3.0	11.4.0

Date	TSG#	TSG Doc.	CR	Rev	Subject/Comment	Old	New
2014-06	RAN#64	R5s140223	2062	-	LTE_TDD : Addition of GCF WI-087 EUTRAN RRC test case	11.3.0	11.4.0
2014-06	RAN#64	R5s140225	2063	-	8.4.3.3  Correction to GCF WI-150 Multi-layer Test Case 13.4.1.5	11.3.0	11.4.0
2014-06	RAN#64	R5s140226	2064	-	Correction to GCF WI-086 EUTRA EMM Test Case 9.2.3.3.5a	11.3.0	11.4.0
2014-06	RAN#64	R5s140230	2065	-	LTE_TDD: Addition of LTE-A Minimization of Drive Tests (MDT)	11.3.0	11.4.0
2014-06	RAN#64	R5s140233	2066	-	Testcase 8.6.4.4  Correction to RACH TFS CCCH Configuration (LTE-TDSCDMA)	11.3.0	11.4.0
2014-06	RAN#64	R5s140234	2067	-	Correction to implementation of 34.229-1 Annex C.31 procedure for SRVCC test case 13.4.3.6	11.3.0	11.4.0
2014-06	RAN#64	R5s140235	2068	-	Correction to GCF WI-167 EUTRA Rel9 SRVCC test Case 13.4.3.6	11.3.0	11.4.0
2014-06	RAN#64	R5s140240	2069	-	Correction to GCF WI-086 EUTRA EMM Test Case 9.2.1.2.1c and 9.2.1.2.1b	11.3.0	11.4.0
2014-06	RAN#64	R5s140241	2070	-	Correction to add CA band combination CA_1A-26A	11.3.0	11.4.0
2014-06	RAN#64	R5s140244	2071	-	LTE_TDD: Addition of LTE-A Minimization of Drive Tests (MDT) Testcase 8.6.2.6	11.3.0	11.4.0
2014-06	RAN#64	R5s140246	2072	-	LTE_TDD: Addition of LTE-A Minimization of Drive Tests (MDT) Testcase 8.6.6.1	11.3.0	11.4.0
2014-06	RAN#64	R5s140248	2073	-	LTE_TDD: Addition of LTE-A Minimization of Drive Tests (MDT) Testcase 8.6.6.2	11.3.0	11.4.0
2014-06	RAN#64	R5s140250	2074	-	LTE_TDD: Addition of LTE-A Minimization of Drive Tests (MDT) Testcase 8.6.6.3	11.3.0	11.4.0
2014-06	RAN#64	R5s140252	2075	-	Correction to EMM test case 9.2.1.2.14	11.3.0	11.4.0
2014-06	RAN#64	R5s140258	2076	-	Correction to LTE-A Carrier Aggregation test case 8.2.4.20.x	11.3.0	11.4.0
2014-06	RAN#64	R5s140259	2077	-	Correction to GCF WI-086 Multi-Layer SRVCC test case 13.4.3.2	11.3.0	11.4.0
2014-06	RAN#64	R5s140260	2078	-	Correction to GCF WI-087 EMM test case 9.2.3.3.5	11.3.0	11.4.0
2014-06	RAN#64	R5s140263	2079	-	Corrections for multilayer SRVCC test cases	11.3.0	11.4.0
2014-06	RAN#64	R5s140267	2080	-	Correction to GCF WI-86 EUTRA RRC test case 8.3.3.2	11.3.0	11.4.0
2014-06	RAN#64	R5s140268	2081	-	Correction of GCF WI-082 EUTRA EMM test case 9.1.5.1	11.3.0	11.4.0
2014-06	RAN#64	R5s140273	2082	-	Correction to f_UTRAN_RB_SetUp_PS_RAB	11.3.0	11.4.0
2014-06	RAN#64	R5s140274	2083	-	Correction to f_GetTestcaseAttrib_DICcchMsgInSeparateMacPdu	11.3.0	11.4.0
2014-06	RAN#64	R5s140277	2084	-	Addition of GCF WI-165 LTE eMBMS Test case 17.3.2	11.3.0	11.4.0
2014-06	RAN#64	R5s140279	2085	-	Correction to CSG related EMM test cases	11.3.0	11.4.0
2014-06	RAN#64	R5s140280	2086	-	Addition of GCF WI-164 LTE eMBMS Test case 17.1.5	11.3.0	11.4.0
2014-06	RAN#64	R5s140282	2087	-	Addition of GCF WI-165 LTE eMBMS Test case 17.3.1	11.3.0	11.4.0
2014-06	RAN#64	R5s140286	2088	-	Corrections for LTE<>GERAN test cases 6.2.3.1, 6.2.3.1a and 9.2.3.4.1	11.3.0	11.4.0
2014-06	RAN#64	R5s140287	2089	-	Corrections for emergency call test cases 11.2.2 and 11.2.4	11.3.0	11.4.0
2014-06	RAN#64	R5s140289	2090	-	LTE_TDD: Addition of Rel-9 Home eNB test case 8.3.4.1	11.3.0	11.4.0
2014-06	RAN#64	R5s140291	2091	-	LTE_TDD: Addition of Rel-9 Home eNB test case 8.3.4.2	11.3.0	11.4.0
2014-06	RAN#64	R5s140298	2092	-	Addition of Rel-9 EUTRA Home eNB test case 8.3.4.5	11.3.0	11.4.0
2014-06	RAN#64	R5s140300	2093	-	Correction of GCF WI-87 Testcase 6.2.3.21 for Ipv6 Over GERAN	11.3.0	11.4.0
2014-06	RAN#64	R5s140301	2094	-	Addition of GCF WI-87 LTE GERAN Test case 6.2.3.28	11.3.0	11.4.0
2014-06	RAN#64	R5s140305	2095	-	Addition of Rel-10 EPS Enhancements EPS FDD <>UTRAN test Case 8.6.5.1	11.3.0	11.4.0
2014-06	RAN#64	R5s140309	2096	-	Correction to GCF WI-086 EUTRA RRC test cases 8.4.1.2 and 8.4.1.4	11.3.0	11.4.0
2014-06	RAN#64	R5s140310	2097	-	LTE_TDD : Addition of GCF WI-164 LTE eMBMS test case 17.1.1	11.3.0	11.4.0
2014-06	RAN#64	R5s140312	2098	-	LTE_TDD : Addition of GCF WI-164 LTE eMBMS test case 17.1.2	11.3.0	11.4.0

2014-06 RANJ64 R5s140322 2100	New
9,2,3,1,20a     9,2,3,1,20a     1,3,0       1,3,0	0 11.4.0
2014-06 RAN#64 R5s140332 2100 - Correction for GCF WI-086 E-UTRA EMM testcase 9.2.3.2.1.4 11.3.0 1 2014-06 RAN#64 R5s140332 2100 - Correction to GCF WI-159 Pre-registration at 1xRTT testcase 11.3.0 1 3.4.4.1 1.3.0 1 2014-06 RAN#64 R5s140335 2100 - Correction to function f_UTRAN_ConfigureIntegrityAfterHO() 11.3.0 1 2014-06 RAN#64 R5s140336 2104 - Addition of Rel-9 EUTRA Home eNB test case 8.3.4.4 11.3.0 1 2014-06 RAN#64 R5s140340 2105 - Correction to GCF WI-086 EUTRA TDD <tdsdma -="" 1="" 11.3.0="" 13.4.1.5="" 2014-06="" 2106="" 2107="" 2109="" 2110="" 2112="" 2113="" 2114="" 6.1.1.7="" 8.3.3.2="" 8.4.3.3="" 9.2.3.3.5="" addition="" case="" correction="" emm="" enhancement="" eutra="" fdd="" gcf="" lte-a="" lte-wcdma="" lte_tdd:="" measurement="" multilayer="" nimtc="" of="" r5s140340="" r5s140348="" r5s140360="" ran#64="" rcc="" rel-9="" rel10="" rrc="" test="" testcase="" to="" wi-086="" wi-150="" wi-182="">-GCFRAN test case 8.6.7.2 2 2014-06 RAN#64 R5s140360 2116 - Correction to GCF WI-182 LTE-A Rel10 Enhancement EUTRA FDD&gt;-GCFRAN test case 8.6.7.2 2 2014-06 RAN#64 R5s140360 2116 - CORRECTION OF WI-182 LTE-A Rel10 Enhancement EUTRA FDD&gt;-GCFRAN test case 8.6.7.2 2 2014-06 RAN#64 R5s140360 2116 - CORRECTION OF WI-182 LTE-A Rel10 Enhancement EUTRA FDD&gt;-GCFRAN test case 8.6.7.2 2 2014-06 RAN#64 R5s140360 2116 - CORRECTION OF WI-182 LTE-A Rel10 Enhancement EUTRA FDD&gt;-GCFRAN test case 8.6.7.2 2 2014-06 RAN#64 R5s140370 2119 - Addition of GCF WI-182 EUTRA-SUTRA SRVCC Testcase 11.3.0 1 2014-06 RAN#64 R5s140370 2119 - Addition of WI-162 LTE-A Carrier Aggregation test case 8.2.2</tdsdma>	0 11.4.0
2014-06 RAN#64 R5s140336 2103 - Correction to function f_UTRAN_ConfigureIntegrityAtterHO() 11.3.0 1 2014-06 RAN#64 R5s140336 2104 - Addition of Rel-9 EUTRA Home eNB test case 8.3.4.4 11.3.0 1 2014-06 RAN#64 R5s140340 2105 - Correction to GCF WI-096 EUTRA TDD→TDSDMA test case 11.3.0 1 2014-06 RAN#64 R5s140341 2106 - Correction to GCF WI-097 EUTRA EMM testcase 9.2.3.3.5 11.3.0 1 2014-06 RAN#64 R5s140342 2107 - Correction to GCF WI-087 EUTRA EMM testcase 9.2.3.3.5 11.3.0 1 2014-06 RAN#64 R5s140348 2109 - Correction to WI-103 IMS MTSI Testcase 9.2.1.1.28 11.3.0 1 2014-06 RAN#64 R5s140349 2110 - Correction to GCF WI-087 EUTRA RRC test case 8.4.3.3 11.3.0 1 2014-06 RAN#64 R5s140349 2110 - Correction to GCF WI-87 E-UTRA RRC test case 8.4.3.3 11.3.0 1 2014-06 RAN#64 R5s140352 2111 - LTE_TDD. Addition of LTE-WCDMA RRC Measurement test case 13.3.3 2 2014-06 RAN#64 R5s140352 2111 - LTE_TDD. Addition of LTE-WCDMA RRC Measurement test case 8.4.1.5 11.3.0 1 2014-06 RAN#64 R5s140362 2114 - Addition of GCF WI-182 LTE-A Rel10 Enhancement EUTRA PDD→GERAN test case 8.6.7.2 2 2014-06 RAN#64 R5s140362 2114 - Addition of GCF WI-182 LTE-A Rel10 Enhancement EUTRA PDD→GERAN test case 8.6.7.2 2 2014-06 RAN#64 R5s140367 2117 - Correction to GCF WI-182 LTE-A Rel10 Enhancement EUTRA RS140366 2116 - Correction to GCF WI-182 LTE-A Rel10 Enhancement EUTRA RS140366 2116 - Correction to GCF WI-182 LTE-A Rel10 Enhancement EUTRA RS140366 2116 - Correction to EUTRA DEVELOPMENT RAN#64 R5s140367 2117 - Correction to GCF WI-182 LTE-A Rel10 Enhancement EUTRA RS140366 2116 - Correction to EUTRA DEVELOPMENT RAN#64 R5s140367 2117 - Correction to EUTRA DEVELOPMENT RAN#64 R5s140367 2117 - Correction to EUTRA DEVELOPMENT RAN#64 R5s140367 2119 - Addition of GCF WI-182 EUTRA DEVELOPMENT RAN#64 R5s140367 2119 - Addition of GCF WI-086 EUTRA ADDITA RAN#64 R5s140368 2118 - Addition of GCF WI-086 EUTRA ADDITA RAN#64 R5s140368 2127 - Addition of EUTRA-UTRAN Rel-9 Home eNB test case 8.2.3.1 11.3.0 1 2014-06 RAN#64 R5s140368 2127 - Addition of WI-162 LTE-A Carrier A	0 11.4.0
2014-06 RAN#64 R5s140335 2103 . Correction to function f_UTRAN_ConfigureIntegrityAfterHO() 11.3.0 1 2014-06 RAN#64 R5s140369 2104 . Addition of Rel-9 EUTRA Home eNB test case 8.3.4.4 11.3.0 1 2014-06 RAN#64 R5s140340 2105 . Correction to GCF WI-096 EUTRA TDD⇔TDSDMA test case 11.3.0 1 2014-06 RAN#64 R5s140344 2107 . Correction to GCF WI-096 EUTRA TDD⇔TDSDMA test case 8.3.3.2 11.3.0 1 2014-06 RAN#64 R5s140346 2108 . Correction to GCF WI-096 EUTRA RRC test case 8.3.3.2 11.3.0 1 2014-06 RAN#64 R5s140346 2108 . Correction to WI-103 IMS MTSI Testcase 9.2.1.1.28 11.3.0 1 2014-06 RAN#64 R5s140349 2110 . Correction to GCF WI-150 rel-9 multilayer test case 13.4.1.5 11.3.0 1 2014-06 RAN#64 R5s140349 2110 . Correction to GCF WI-150 rel-9 multilayer test case 8.4.3.3 11.3.0 1 2014-06 RAN#64 R5s140352 2111 . LTE_TDD: Addition of LTE-WCDMA RRC Measurement test case 13.3.2 1 2014-06 RAN#64 R5s140361 2113 . Correction to LTE-WCDMA RRC Measurement test case 8.4.1.5 11.3.0 1 2014-06 RAN#64 R5s140362 2114 . Addition of GCF WI-18LTE-A Rel10 Enhancement EUTRA FDD⇔GERAN test case 8.6.7.2 2 2014-06 RAN#64 R5s140368 2116 . Addition of GCF WI-18LTE-A Rel10 Enhancement EUTRA FDD⇔GERAN test case 8.6.7.2 2 2014-06 RAN#64 R5s140369 2116 . Correction to EGF WI-18LTE-A Rel10 Enhancement EUTRA FDD⇔GERAN test case 8.6.5.2 2 2014-06 RAN#64 R5s140369 2116 . Correction to SGF WI-18LTE-A Rel10 Enhancement EUTRA FDD⇔GERAN test case 8.6.5.2 2 2014-06 RAN#64 R5s140369 2116 . Correction to EUTRA WIRTA SDR-0⇔GERAN test case 8.6.7.2 2 2014-06 RAN#64 R5s140369 2116 . Correction to EUTRA SDR-0⇔GERAN test case 8.6.5.2 2 2014-06 RAN#64 R5s140369 2116 . Correction to EUTRA WIRTA SDR-0⇔GERAN test case 8.6.3.1 2 2014-06 RAN#64 R5s140369 2118 . Correction to EUTRA WIRTA SDR-0⇔GERAN test case 8.6.3.1 2 2014-06 RAN#64 R5s140369 2118 . Correction to EUTRA WIRTA SDR-0⇔GERAN test case 8.6.3.1 11.3.0 1 2014-06 RAN#64 R5s140389 2121 . Addition of WIRTA SDR-0⇔GERAN test case 8.6.3.1 11.3.0 1 2014-06 RAN#64 R5s140389 2121 . Addition of WIRTA SDR-0⇔GERAN test case 8.6.3.	0 11.4.0
2014-06 RAN#64 R5s140340 2105 - Correction to GCF WI-096 EUTRA TDD->TDSDMA test case 11.3.0 1 2014-06 RAN#64 R5s140341 2106 - Correction to GCF WI-096 EUTRA EMM testcase 9.2.3.3.5 11.3.0 1 2014-06 RAN#64 R5s140346 2108 - Correction to GCF WI-096 EUTRA RRC test case 6.3.3.2 11.3.0 1 2014-06 RAN#64 R5s140346 2108 - Correction to WI-103 IMS MTSI Testcase 9.2.1.1.28 11.3.0 1 2014-06 RAN#64 R5s140346 2109 - Correction to WI-103 IMS MTSI Testcase 9.2.1.1.28 11.3.0 1 2014-06 RAN#64 R5s140349 2110 - Correction to GCF WI-150 rel-9 multilayer test case 13.4.1.5 11.3.0 1 2014-06 RAN#64 R5s140349 2110 - Correction to GCF WI-150 rel-9 multilayer test case 8.4.3.3 11.3.0 1 2014-06 RAN#64 R5s140352 2111 - LTE_TDD: Addition of LTE-WCDMA RRC Measurement test case 8.3.3.2 11.2 LTE_TDD: Addition of LTE-HSPA RRC Handover test case 8.4.1.5 11.3.0 1 2014-06 RAN#64 R5s140362 2114 - Addition of GCF WI-182 LTE-A Rel10 Enhancement EUTRA PDD->GERAN test case 8.6.7.2 11.2 LTE_TDD: AGDITION CORPER TO SERVICE AND SE	0 11.4.0
2014-06   RAN#64   R5s140341   2106   Correction to GCF WI-087 EUTRA EMM testcase 9.2.3.3.5   11.3.0   12014-06   RAN#64   R5s140344   2107   Correction of GCF WI-086 EUTRA RRC test case 8.3.3.2   11.3.0   12014-06   RAN#64   R5s140346   2108   Correction to WI-103 IMS MTSI Testcase 9.2.1.1.28   11.3.0   12014-06   RAN#64   R5s140348   2109   Correction to GCF WI-150 rel-9 multilayer test case 13.4.1.5   11.3.0   12014-06   RAN#64   R5s140349   2110   Correction to GCF WI-150 rel-9 multilayer test case 8.4.3.3   11.3.0   12014-06   RAN#64   R5s140349   2110   Correction to GCF WI-87 E-UTRA RRC test case 8.4.3.3   11.3.0   13.3.2   2014-06   RAN#64   R5s140354   2112   LTE_TDD: Addition of LTE-WCDMA RRC Measurement test case 13.3.2   2014-06   RAN#64   R5s140364   2115   Correction to LTE-A NIMTC test case 6.1.1.7   11.3.0   12014-06   RAN#64   R5s140364   2115   Correction to GCF WI-182 LTE-A Rel10 Enhancement EUTRA FDD=SERAN test case 8.6.7.2   LTE_TDD: Addition of GCF WI-181 LTE-A Rel10 Enhancement   11.3.0   12014-06   RAN#64   R5s140366   2116   Correction to GCF WI-181 Rel-10 EPS Enhancement EUTRA EUTRA TDD=SERAN test case 8.6.7.2   Correction to GCF WI-181 Rel-10 EPS Enhancement   11.3.0   12014-06   RAN#64   R5s140367   2117   Correction to GCF WI-181 Rel-10 EPS Enhancement   11.3.0   12014-06   RAN#64   R5s140369   2118   Correction to GCF WI-181 Rel-10 EPS Enhancement   11.3.0   12014-06   RAN#64   R5s140369   2118   Correction to GCF WI-181 Rel-10 EPS Enhancement   11.3.0   12014-06   RAN#64   R5s140369   2118   Correction to GCF WI-181 Rel-10 EPS Enhancement   11.3.0   12014-06   RAN#64   R5s140369   2118   Correction to GCF WI-181 Rel-10 EPS Enhancement   11.3.0   12014-06   RAN#64   R5s140370   2119   Addition of GCF WI-181 Rel-10 EPS Enhancement   11.3.0   12014-06   RAN#64   R5s140370   2120   Addition of GCF WI-181 Rel-10 EPS Enhancement   11.3.0   12014-06   RAN#64   R5s140369   2120   Addition of GCF WI-182 EUTRA-UTRAN CSG test case 6.3.2   11.3.0   12014-06   RAN#64   R5s140381   2125   Ad	0 11.4.0
2014-06 RAN#64 R5s140341 2106 . Correction to GCF WI-087 EUTRA EMM testcase 9.2.3.3.5 11.3.0 1 2014-06 RAN#64 R5s140344 2107 . Correction of GCF WI-086 EUTRA RRC test case 8.3.3.2 11.3.0 1 2014-06 RAN#64 R5s140348 2109 . Correction to WI-103 IMS MTSI Testcase 9.2.1.1.28 11.3.0 1 2014-06 RAN#64 R5s140349 2110 . Correction to GCF WI-150 rel-9 multilayer test case 13.4.1.5 11.3.0 1 2014-06 RAN#64 R5s140349 2110 . Correction to GCF WI-150 rel-9 multilayer test case 8.4.3.3 11.3.0 1 2014-06 RAN#64 R5s140352 2111 . LTE_TDD: Addition of LTE-WCDMA RRC Measurement test case 8.4.1.5 11.3.0 1 2014-06 RAN#64 R5s140361 2113 . Correction to LTE-A NIMTC test case 8.4.1.7 11.3.0 1 2014-06 RAN#64 R5s140362 2114 . Addition of GCF WI-182 LTE-A Rel10 Enhancement EUTRA FDD-⇔GERAN test case 8.6.7.2 11.3.0 1 2014-06 RAN#64 R5s140362 2116 . LTE_TDD: Addition of GCF WI-184 LTE-A Rel10 Enhancement EUTRA FDD-⇔GERAN test case 8.6.7.2 11.3.0 1 2014-06 RAN#64 R5s140367 2117 . Correction to GCF WI-182 LTE-A Rel10 Enhancement EUTRA FDD-⇔GERAN test case 8.6.7.2 11.3.0 1 2014-06 RAN#64 R5s140367 2117 . Correction to GCF WI-181 Rel-10 EPS Enhancements EPS FDD 11.3.0 1 2014-06 RAN#64 R5s140370 2119 . Addition of GCF WI-182 LTE-A Rel10 Enhancement EUTRA FDD-⇔GERAN test case 8.6.7.2 1 2014-06 RAN#64 R5s140370 2119 . Addition of GCF WI-182 LTE-A Rel10 Enhancement EUTRA FDD-⇔GERAN test case 8.6.7.2 1 2014-06 RAN#64 R5s140370 2119 . Addition of GCF WI-182 LTE-A Rel10 Enhancement EPS FDD 11.3.0 1 2014-06 RAN#64 R5s140370 2119 . Addition of GCF WI-182 Rel-20	0 11.4.0
2014-06 RAN#64 R5s140346 2108 - Correction to WI-103 IMS MTSI Testcase 9.2.1.1.28 11.3.0 1 2014-06 RAN#64 R5s140348 2109 - Corrections to GCF WI-150 rel-9 multilayer test case 13.4.1.5 11.3.0 1 2014-06 RAN#64 R5s140349 2110 - Correction to GCF WI-87 E-UTRA RRC test case 8.4.3.3 11.3.0 1 2014-06 RAN#64 R5s140352 2111 - LTE_TDD: Addition of LTE-WCDMA RRC Measurement test case 11.3.0 1 2014-06 RAN#64 R5s140354 2112 - LTE_TDD: Addition of LTE-HSPA RRC Handover test case 8.4.1.5 11.3.0 1 2014-06 RAN#64 R5s140361 2113 - Correction to LTE-A NIMTC test case 6.1.1.7 11.3.0 1 2014-06 RAN#64 R5s140362 2114 - Addition of GCF WI-182 LTE-A Rel10 Enhancement EUTRA FDD>-GERAN test case 8.6.7.2 2014-06 RAN#64 R5s140366 2116 - Correction to GCF WI-181 Rel-10 EPS Enhancement 11.3.0 1 2014-06 RAN#64 R5s140366 2116 - Correction to GCF WI-181 Rel-10 EPS Enhancement EUTRA FDD>-GERAN test case 8.6.7.2 2014-06 RAN#64 R5s140367 2117 - Correction to GCF WI-181 Rel-10 EPS Enhancement EPS FDD 11.3.0 1 2014-06 RAN#64 R5s140369 2118 - Correction to BCF WI-181 Rel-10 EPS Enhancement EPS FDD 13.3.0 1 2014-06 RAN#64 R5s140369 2118 - Correction to BCF WI-181 Rel-10 EPS Enhancement EPS FDD 13.3.0 1 2014-06 RAN#64 R5s140370 2119 - Addition of GCF WI-181 Rel-10 EPS Enhancement EPS FDD 13.3.3 1 2014-06 RAN#64 R5s140370 2119 - Addition of GCF WI-086 EUTRA-UTRAN CSG test case 6.3.7 11.3.0 1 2014-06 RAN#64 R5s140372 2120 - Addition of GCF WI-086 EUTRA-UTRAN CSG test case 6.3.7 11.3.0 1 2014-06 RAN#64 R5s140372 2121 - Addition of WI-162 LTE-A Carrier Aggregation test case 8.2.2.3.1 11.3.0 1 2014-06 RAN#64 R5s140385 2127 - Addition of WI-162 LTE-A Carrier Aggregation test case 8.2.2.3.1 11.3.0 1 2014-06 RAN#64 R5s140385 2127 - Addition of WI-162 LTE-A Carrier Aggregation test case 8.3.1.18.1 11.3.0 1 2014-06 RAN#64 R5s140385 2127 - Addition of WI-162 LTE-A Carrier Aggregation test case 8.3.1.18.1 11.3.0 1 2014-06 RAN#64 R5s140385 2127 - Addition of WI-162 LTE-A Carrier Aggregation test case 8.3.1.18.1 11.3.0 1 2014-06 RAN#64 R5s140386 2128 - Addition of	0 11.4.0
2014-06 RAN#64 R5s140348 2109 - Corrections to GCF WI-150 rel-9 multilayer test case 13.4.1.5 11.3.0 1 2014-06 RAN#64 R5s140349 2110 - Correction to GCF WI-87 E-UTRA RRC test case 8.4.3.3 11.3.0 1 2014-06 RAN#64 R5s140352 2111 - LTE_TDD: Addition of LTE-WCDMA RRC Measurement test case 11.3.0 1 2014-06 RAN#64 R5s140352 2111 - LTE_TDD: Addition of LTE-HSPA RRC Handover test case 8.4.1.5 11.3.0 1 2014-06 RAN#64 R5s140361 2113 - Correction to LTE-A NIMTC test case 6.1.1.7 11.3.0 1 2014-06 RAN#64 R5s140362 2114 - Addition of GCF WI-182 LTE-A Rel10 Enhancement EUTRA FDD>-SERAN test case 8.6.7.2 11.3.0 1 2014-06 RAN#64 R5s140362 2116 - Correction to GCF WI-181 LTE-A Rel10 Enhancement EUTRA FDD>-SERAN test case 8.6.7.2 11.3.0 1 2014-06 RAN#64 R5s140366 2116 - Correction to GCF WI-181 Rel-10 EPS Enhancements EPS FDD 11.3.0 1 2014-06 RAN#64 R5s140367 2117 - Correction to B.3.1.13a 11.3.0 1 2014-06 RAN#64 R5s140369 2118 - Correction to B.3.1.13a 11.3.0 1 2014-06 RAN#64 R5s140369 2118 - Correction to B.3.1.13a 11.3.0 1 2014-06 RAN#64 R5s140370 2119 - Addition of GCF WI-172 EUTRA->UTRA aSRVCC Testcase 11.3.0 1 2014-06 RAN#64 R5s140372 2120 - Addition of GCF WI-086 EUTRA-UTRAN CSG test case 6.4.3 11.3.0 1 2014-06 RAN#64 R5s140372 2120 - Addition of GCF WI-086 EUTRA-UTRAN CSG test case 6.4.3 11.3.0 1 2014-06 RAN#64 R5s140372 2120 - Addition of WI-162 LTE-A Carrier Aggregation test case 8.2.2.3.1 11.3.0 1 2014-06 RAN#64 R5s140372 2121 - Addition of WI-162 LTE-A Carrier Aggregation test case 8.2.2.3.1 11.3.0 1 2014-06 RAN#64 R5s140385 2127 - Addition of WI-162 LTE-A Carrier Aggregation test case 8.3.1.17.1 11.3.0 1 2014-06 RAN#64 R5s140385 2127 - Addition of WI-162 LTE-A Carrier Aggregation test case 8.3.1.18.1 11.3.0 1 2014-06 RAN#64 R5s140385 2127 - Addition of WI-162 LTE-A Carrier Aggregation test case 8.3.1.18.1 11.3.0 1 2014-06 RAN#64 R5s140385 2127 - Addition of WI-162 LTE-A Carrier Aggregation test case 8.3.1.18.1 11.3.0 1 2014-06 RAN#64 R5s140386 2127 - Addition of WI-162 LTE-A Carrier Aggregation test case 8.3.1.18.1	0 11.4.0
2014-06 RAN#64 R5s140349 2110 - Correction to GCF WI-87 E-UTRA RRC test case 8.4.3.3 11.3.0 1 2014-06 RAN#64 R5s140352 2111 - LTE_TDD: Addition of LTE-WCDMA RRC Measurement test case 11.3.0 1 2014-06 RAN#64 R5s140354 2112 - LTE_TDD: Addition of LTE-HSPA RRC Handover test case 8.4.1.5 11.3.0 1 2014-06 RAN#64 R5s140361 2113 - Correction to LTE-A NIMTC test case 6.1.1.7 11.3.0 1 2014-06 RAN#64 R5s140362 2114 - Addition of GCF WI-182 LTE-A Rel10 Enhancement EUTRA FDD≥-GERAN test case 8.6.7.2 2014-06 RAN#64 R5s140366 2116 - Correction to GCF WI-184 LTE-A Rel10 Enhancement EUTRA FDD≥-GERAN test case 8.6.7.2 2014-06 RAN#64 R5s140367 2117 - Correction to GCF WI-181 Rel-10 EPS Enhancements EPS FDD 11.3.0 1 2014-06 RAN#64 R5s140367 2117 - Correction to GCF WI-181 Rel-10 EPS Enhancements EPS FDD 11.3.0 1 2014-06 RAN#64 R5s140370 2119 - Addition of GCF WI-181 Rel-10 EPS Enhancements EPS FDD 13.3.3.9 2014-06 RAN#64 R5s140370 2119 - Addition of GCF WI-181 Rel-10 EPS Enhancements EPS FDD 13.3.3.9 2014-06 RAN#64 R5s140372 2120 - Addition of GCF WI-181 Rel-10 EPS Enhancements EPS FDD 13.3.0 1 2014-06 RAN#64 R5s140372 2120 - Addition of GCF WI-181 Rel-10 EPS Enhancements EPS FDD 13.3.3.9 2014-06 RAN#64 R5s140372 2120 - Addition of GCF WI-181 Rel-10 EPS Enhancements EPS FDD 13.3.3.0 1 2014-06 RAN#64 R5s140372 2120 - Addition of GCF WI-181 Rel-10 EPS Enhancements EPS FDD 13.3.3.0 1 2014-06 RAN#64 R5s140372 2121 - Addition of GCF WI-181 EPS Enhancements EPS FDD 13.3.3.0 1 2014-06 RAN#64 R5s140372 2121 - Addition of GCF WI-181 EPS Enhancements EPS FDD 13.3.3.0 1 2014-06 RAN#64 R5s140374 2121 - Addition of GCF WI-182 EUTRA-UTRAN CSG test case 6.4.3 11.3.0 1 2014-06 RAN#64 R5s140382 2122 - Addition of WI-162 LTE-A Carrier Aggregation test case 8.2.2.3.1 11.3.0 1 2014-06 RAN#64 R5s140383 2126 - Addition of WI-162 LTE-A Carrier Aggregation test case 8.3.1.18.1 11.3.0 1 2014-06 RAN#64 R5s140389 2128 - Addition of WI-162 LTE-A Carrier Aggregation test case 8.3.1.18.1 11.3.0 1 2014-06 RAN#64 R5s140389 2129 - Correction to GCF WI-087 EMM t	0 11.4.0
2014-06 RAN#64 R5s140352 2111 - LTE_TDD: Addition of LTE-WCDMA RRC Measurement test case 11.3.0 1 8.3.3.2 LTE_TDD: Addition of LTE-HSPA RRC Handover test case 8.4.1.5 11.3.0 1 11.3.0	0 11.4.0
8.3.3.2  2014-06 RAN#64 R5s140354 2112 - LTE_TDD: Addition of LTE-HSPA RRC Handover test case 8.4.1.5 11.3.0 1  2014-06 RAN#64 R5s140361 2113 - Correction to LTE-A NIMTC test case 6.1.1.7 11.3.0 1  2014-06 RAN#64 R5s140362 2114 - Addition of GCF WI-182 LTE-A Rel10 Enhancement EUTRA FDD≈-GERAN test case 8.6.7.2  2014-06 RAN#64 R5s140364 2115 - LTE_TDD: Addition of GCF WI-184 LTE-A Rel10 Enhancement EUTRA FDD≈-GERAN test case 8.6.7.2  2014-06 RAN#64 R5s140366 2116 - Correction to GCF WI-181 Rel-10 EPS Enhancements EPS FDD + SUTRAN test Case 8.6.5.1  2014-06 RAN#64 R5s140367 2117 - Correction to GCF WI-181 Rel-10 EPS Enhancements EPS FDD + SUTRAN test Case 8.6.5.1  2014-06 RAN#64 R5s140369 2118 - Correction to test case 9.1.5.1, Table 9.1.5.1.3.3-1: EMM INFORMATION (step 1, Table 9.1.5.1.3.2-1)  2014-06 RAN#64 R5s140370 2119 - Addition of GCF WI-172 EUTRA>-UTRA aSRVCC Testcase 13.4.3.9  2014-06 RAN#64 R5s140372 2120 - Addition of GCF WI-086 EUTRA-UTRAN CSG test case 6.4.3 11.3.0 1  2014-06 RAN#64 R5s140372 2121 - Addition of EUTRA-UTRAN Rel-9 Home eNB test case 6.4.3 11.3.0 1  2014-06 RAN#64 R5s140379 2122 - Corrections to function 1 EUTRA-GOBRRC_AddModRel_Scell_Common 11.3.0 1  2014-06 RAN#64 R5s140379 2124 - Addition of WI-162 LTE-A Carrier Aggregation test case 8.2.4.20.1 11.3.0 1  2014-06 RAN#64 R5s140389 2125 - Addition of WI-162 LTE-A Carrier Aggregation test case 8.3.1.17.1 11.3.0 1  2014-06 RAN#64 R5s140389 2126 - Addition of WI-162 LTE-A Carrier Aggregation test case 8.3.1.18.1 11.3.0 1  2014-06 RAN#64 R5s140389 2128 - LTE_TDD: Addition of WI-162 LTE-A Carrier Aggregation test case 8.3.1.18.1 11.3.0 1  2014-06 RAN#64 R5s140389 2129 - Correction to GCF WI-172 EUTRA SUTRA aSRVCC Testcase 11.3.0 1  2014-06 RAN#64 R5s140389 2129 - Correction to GCF WI-172 EUTRA SUTRA aSRVCC Testcase 11.3.0 1  2014-06 RAN#64 R5s140399 2129 - Correction to GCF WI-172 EUTRA SUTRA aSRVCC Testcase 11.3.0 1  2014-06 RAN#64 R5s140397 2131 - Addition of LTE-A Inter-RAT MDT test case 8.6.3.1 11.3.0 1	0 11.4.0
2014-06 RAN#64 R5s140354 2112 - LTE_TDD: Addition of LTE-HSPA RRC Handover test case 8.4.1.5 11.3.0 1 2014-06 RAN#64 R5s140361 2113 - Correction to LTE-A NIMTC test case 6.1.1.7 11.3.0 1 2014-06 RAN#64 R5s140362 2114 - Addition of GCF WI-182 LTE-A Rel10 Enhancement EUTRA FDD>⇒GERAN test case 8.6.7.2 11.3.0 1 2014-06 RAN#64 R5s140362 2115 - LTE_TDD: Addition of GCF WI-184 LTE-A Rel10 Enhancement 11.3.0 1 2014-06 RAN#64 R5s140366 2116 - Correction to GCF WI-181 Rel-10 EPS Enhancements EPS FDD 11.3.0 1 2014-06 RAN#64 R5s140367 2117 - Correction to GCF WI-181 Rel-10 EPS Enhancements EPS FDD 11.3.0 1 2014-06 RAN#64 R5s140369 2118 - Correction to test case 9.1.5.1, Table 9.1.5.1.3.3-1; EMM 11.3.0 1 2014-06 RAN#64 R5s140370 2119 - Addition of GCF WI-181 ASRVCC Testcase 13.4.3.9 11.3.0 1 2014-06 RAN#64 R5s140372 2120 - Addition of GCF WI-086 EUTRA-UTRAN CSG test case 6.3.7 11.3.0 1 2014-06 RAN#64 R5s140372 2120 - Addition of EUTRA-UTRAN Rel-9 Home eNB test case 6.4.3 11.3.0 1 2014-06 RAN#64 R5s140372 2121 - Addition of WI-162 LTE-A Carrier Aggregation test case 8.2.2.3.1 11.3.0 1 2014-06 RAN#64 R5s140379 2124 - Addition of WI-162 LTE-A Carrier Aggregation test case 8.2.4.20.1 11.3.0 1 2014-06 RAN#64 R5s140389 2125 - Addition of WI-162 LTE-A Carrier Aggregation test case 8.3.1.17.1 11.3.0 1 2014-06 RAN#64 R5s140389 2126 - Addition of WI-162 LTE-A Carrier Aggregation test case 8.3.1.17.1 11.3.0 1 2014-06 RAN#64 R5s140389 2126 - Addition of WI-162 LTE-A Carrier Aggregation test case 8.3.1.18.1 11.3.0 1 2014-06 RAN#64 R5s140389 2127 - Addition of WI-162 LTE-A Carrier Aggregation test case 8.1.1.3.0 1 2014-06 RAN#64 R5s140389 2127 - Addition of WI-162 LTE-A Carrier Aggregation test case 8.1.1.3.0 1 2014-06 RAN#64 R5s140389 2127 - Addition of WI-162 LTE-A Carrier Aggregation test case 8.1.3.1.1 11.3.0 1 2014-06 RAN#64 R5s140389 2129 - Correction to GCF WI-081 EUTRA SOBRAC SAGRAC	0 11.4.0
2014-06 RAN#64 R5s140362 2114 - Addition of GCF WI-182 LTE-A Rel10 Enhancement EUTRA FDD     11.3.0 1 PDD       2014-06 RAN#64 R5s140362 2114 - EUTRA TDD     - Addition of GCF WI-184 LTE-A Rel10 Enhancement EUTRA PDD     11.3.0 1 PDD       2014-06 RAN#64 R5s140366 2116 - EUTRA TDD     - Correction to GCF WI-181 Rel-10 EPS Enhancements EPS FDD     11.3.0 1 PDD       2014-06 RAN#64 R5s140367 2117 - Correction to GCF WI-181 Rel-10 EPS Enhancements EPS FDD     11.3.0 1 PDD       2014-06 RAN#64 R5s140369 2118 - Correction to test case 8.6.5.1     - Correction to test case 9.1.5.1, Table 9.1.5.1.3.3-1: EMM     11.3.0 1 PDD       2014-06 RAN#64 R5s140370 2119 - Addition of GCF WI-172 EUTRA>UTRA SRVCC Testcase     13.4.3.9       2014-06 RAN#64 R5s140372 2120 - Addition of GCF WI-086 EUTRA-UTRAN CSG test case 6.3.7     11.3.0 1 PDD       2014-06 RAN#64 R5s140374 2121 - Addition of EUTRA-UTRAN Rel-9 Home eNB test case 6.4.3     11.3.0 1 PDD       2014-06 RAN#64 R5s140377 2123 - Addition of WI-162 LTE-A Carrier Aggregation test case 8.2.4.20.1     11.3.0 1 PDD       2014-06 RAN#64 R5s140381 2125 - Addition of WI-162 LTE-A Carrier Aggregation test case 8.3.1.17.1     11.3.0 1 PDD       2014-06 RAN#64 R5s140385 2127 - Addition of WI-162 LTE-A Carrier Aggregation test case 8.3.1.18.1     11.3.0 1 PDD       2014-06 RAN#64 R5s140385 2127 - Addition of WI-162 LTE-A Carrier Aggregation test case 8.3.1.18.1     11.3.0 1 PDD       2014-06 RAN#64 R5s140385 2127 - Addition of WI-162 LTE-A Carrier Aggregation test case 8.3.1.18.1     11.3.0 1 PDD       2014-06 RAN#64 R5s140385 2127 - Addition of WI-162 LTE-A Ca	0 11.4.0
FDD	0 11.4.0
2014-06 RAN#64 R5s140364 2115 - LTE_TD: Addition of GCF WI-184 LTE-A Rel10 Enhancement	0 11.4.0
2014-06   RAN#64   R5s140366   2116   Correction to GCF WI-181 ReI-10 EPS Enhancements EPS FDD   11.3.0   1	0 11.4.0
2014-06   RAN#64   R5s140367   2117   -	0 11.4.0
IINFORMATION (step 1, Table 9.1.5.1.3.2-1)   2014-06   RAN#64   R5s140370   2119   - Addition of GCF WI-172 EUTRA⇔UTRA aSRVCC Testcase   11.3.0   1   2014-06   RAN#64   R5s140372   2120   - Addition of GCF WI-086 EUTRA-UTRAN CSG test case 6.3.7   11.3.0   1   2014-06   RAN#64   R5s140374   2121   - Addition of EUTRA-UTRAN Rel-9 Home eNB test case 6.4.3   11.3.0   1   2014-06   RAN#64   R5s140376   2122   - Corrections to function   f_EUTRA_508RRC_AddModRel_Scell_Common   2014-06   RAN#64   R5s140377   2123   - Addition of WI-162 LTE-A Carrier Aggregation test case 8.2.2.3.1   11.3.0   1   2014-06   RAN#64   R5s140379   2124   - Addition of WI-162 LTE-A Carrier Aggregation test case 8.2.4.20.1   11.3.0   1   2014-06   RAN#64   R5s140381   2125   - Addition of WI-162 LTE-A Carrier Aggregation test case 8.3.1.17.1   11.3.0   1   2014-06   RAN#64   R5s140383   2126   - Addition of WI-162 LTE-A Carrier Aggregation test case 8.3.1.18.1   11.3.0   1   2014-06   RAN#64   R5s140385   2127   - Addition of GCF WI-172 EUTRA⇔UTRA aSRVCC Testcase   11.3.0   1   2014-06   RAN#64   R5s140392   2128   - LTE_TDD : Addition of WI-162 LTE-A Carrier Aggregation test case   11.3.0   1   2014-06   RAN#64   R5s140394   2129   - Correction to GCF WI-081 EUTRA Idle mode test case   6.3.1   11.3.0   1   2014-06   RAN#64   R5s140396   2130   - Correction to GCF WI-087 EMM test case   9.2.3.3.5   11.3.0   1   2014-06   RAN#64   R5s140397   2131   - Addition of LTE-A Inter-RAT MDT test case   8.2.4.14   11.3.0   1   2014-06   RAN#64   R5s140397   2131   - Addition of GCF WI-156 EUTRA RRC test case   8.2.4.14   11.3.0   1   2014-06   RAN#64   R5s140397   2131   - Addition of GCF WI-156 EUTRA RRC test case   8.2.4.14   11.3.0   1   2014-06   RAN#64   R5s140397   2131   - Addition of GCF WI-156 EUTRA RRC test case   8.2.4.14   11.3.0   1   2014-06   RAN#64   R5s140397   2131   - Addition of GCF WI-156 EUTRA RRC test case   8.2.4.14   11.3.0   1   2014-06   RAN#64   R5s140397   2131   - Addition of GCF WI-156 EUTRA RRC test case   8.2.4.14	0 11.4.0
2014-06         RAN#64         R5s140370         2119         - Addition of GCF WI-172 EUTRA<>UTRA aSRVCC Testcase         11.3.0         1           2014-06         RAN#64         R5s140372         2120         - Addition of GCF WI-086 EUTRA-UTRAN CSG test case 6.3.7         11.3.0         1           2014-06         RAN#64         R5s140374         2121         - Addition of EUTRA-UTRAN Rel-9 Home eNB test case 6.4.3         11.3.0         1           2014-06         RAN#64         R5s140376         2122         - Corrections to function f_EUTRA_508RRC_AddModRel_Scell_Common         11.3.0         1           2014-06         RAN#64         R5s140377         2123         - Addition of WI-162 LTE-A Carrier Aggregation test case 8.2.4.20.1         11.3.0         1           2014-06         RAN#64         R5s140381         2125         - Addition of WI-162 LTE-A Carrier Aggregation test case 8.3.1.17.1         11.3.0         1           2014-06         RAN#64         R5s140383         2126         - Addition of WI-162 LTE-A Carrier Aggregation test case 8.3.1.18.1         11.3.0         1           2014-06         RAN#64         R5s140385         2127         - Addition of GCF WI-172 EUTRA         UTRA SRVCC Testcase         11.3.0         1           2014-06         RAN#64         R5s140394         2129         - Corr	0 11.4.0
2014-06         RAN#64         R5s140372         2120         - Addition of GCF WI-086 EUTRA-UTRAN CSG test case 6.3.7         11.3.0         1           2014-06         RAN#64         R5s140374         2121         - Addition of EUTRA-UTRAN Rel-9 Home eNB test case 6.4.3         11.3.0         1           2014-06         RAN#64         R5s140376         2122         - Corrections to function f EUTRA-S08RRC_AddModRel_Scell_Common         11.3.0         1           2014-06         RAN#64         R5s140377         2123         - Addition of WI-162 LTE-A Carrier Aggregation test case 8.2.2.3.1         11.3.0         1           2014-06         RAN#64         R5s140379         2124         - Addition of WI-162 LTE-A Carrier Aggregation test case 8.2.4.20.1         11.3.0         1           2014-06         RAN#64         R5s140381         2125         - Addition of WI-162 LTE-A Carrier Aggregation test case 8.3.1.17.1         11.3.0         1           2014-06         RAN#64         R5s140383         2126         - Addition of WI-162 LTE-A Carrier Aggregation test case 8.3.1.18.1         11.3.0         1           2014-06         RAN#64         R5s140385         2127         - Addition of GCF WI-172 EUTRA         UTRA aSRVCC Testcase 13.4.3.11         11.3.0         1           2014-06         RAN#64         R5s140394         21	0 11.4.0
2014-06   RAN#64   R5s140376   2122   -	0 11.4.0
F_EUTRA_508RRC_AddModRel_Scell_Common	0 11.4.0
2014-06       RAN#64       R5s140377       2123       -       Addition of WI-162 LTE-A Carrier Aggregation test case 8.2.2.3.1       11.3.0       1         2014-06       RAN#64       R5s140379       2124       -       Addition of WI-162 LTE-A Carrier Aggregation test case 8.2.4.20.1       11.3.0       1         2014-06       RAN#64       R5s140381       2125       -       Addition of WI-162 LTE-A Carrier Aggregation test case 8.3.1.17.1       11.3.0       1         2014-06       RAN#64       R5s140383       2126       -       Addition of WI-162 LTE-A Carrier Aggregation test case 8.3.1.18.1       11.3.0       1         2014-06       RAN#64       R5s140385       2127       -       Addition of GCF WI-172 EUTRA -       UTRA aSRVCC Testcase       11.3.0       1         2014-06       RAN#64       R5s140392       2128       -       LTE-TDD: Addition of WI-162 LTE-A Carrier Aggregation test case       11.3.0       1         2014-06       RAN#64       R5s140394       2129       -       Correction to GCF WI-081 EUTRA Idle mode test case 6.3.1       11.3.0       1         2014-06       RAN#64       R5s140397       2131       -       Addition of LTE-A Inter-RAT MDT test case 8.6.3.1       11.3.0       1         2014-06       RAN#64       R5s140402	0 11.4.0
2014-06 RAN#64 R5s140381 2125 - Addition of WI-162 LTE-A Carrier Aggregation test case 8.3.1.17.1 11.3.0 1 2014-06 RAN#64 R5s140385 2127 - Addition of GCF WI-172 EUTRA<>UTRA aSRVCC Testcase 11.3.0 1 2014-06 RAN#64 R5s140392 2128 - LTE_TDD: Addition of WI-162 LTE-A Carrier Aggregation test case 11.3.0 1 2014-06 RAN#64 R5s140392 2128 - LTE_TDD: Addition of WI-162 LTE-A Carrier Aggregation test case 11.3.0 1 2014-06 RAN#64 R5s140394 2129 - Correction to GCF WI-081 EUTRA Idle mode test case 6.3.1 11.3.0 1 2014-06 RAN#64 R5s140396 2130 - Correction to GCF WI-087 EMM test case 9.2.3.3.5 11.3.0 1 2014-06 RAN#64 R5s140397 2131 - Addition of LTE-A Inter-RAT MDT test case 8.6.3.1 11.3.0 1 2014-06 RAN#64 R5s140402 2132 - Correction to GCF WI-156 EUTRA RRC test case 8.2.4.14 11.3.0 1	0 11.4.0
2014-06 RAN#64 R5s140383 2126 - Addition of WI-162 LTE-A Carrier Aggregation test case 8.3.1.18.1 11.3.0 1 2014-06 RAN#64 R5s140392 2128 - LTE_TDD: Addition of WI-162 LTE-A Carrier Aggregation test case 11.3.0 1 2014-06 RAN#64 R5s140394 2129 - Correction to GCF WI-081 EUTRA Idle mode test case 6.3.1 11.3.0 1 2014-06 RAN#64 R5s140396 2130 - Correction to GCF WI-087 EMM test case 9.2.3.3.5 11.3.0 1 2014-06 RAN#64 R5s140397 2131 - Addition of LTE-A Inter-RAT MDT test case 8.6.3.1 11.3.0 1 2014-06 RAN#64 R5s140402 2132 - Correction to GCF WI-156 EUTRA RRC test case 8.2.4.14 11.3.0 1	0 11.4.0
2014-06       RAN#64       R5s140385       2127       - Addition of GCF WI-172 EUTRA<>UTRA aSRVCC Testcase       11.3.0       1         2014-06       RAN#64       R5s140392       2128       - LTE_TDD: Addition of WI-162 LTE-A Carrier Aggregation test case       11.3.0       1         2014-06       RAN#64       R5s140394       2129       - Correction to GCF WI-081 EUTRA Idle mode test case 6.3.1       11.3.0       1         2014-06       RAN#64       R5s140396       2130       - Correction to GCF WI-087 EMM test case 9.2.3.3.5       11.3.0       1         2014-06       RAN#64       R5s140397       2131       - Addition of LTE-A Inter-RAT MDT test case 8.6.3.1       11.3.0       1         2014-06       RAN#64       R5s140402       2132       - Correction to GCF WI-156 EUTRA RRC test case 8.2.4.14       11.3.0       1	0 11.4.0
13.4.3.11   2014-06   RAN#64   R5s140392   2128   -   LTE_TDD : Addition of WI-162 LTE-A Carrier Aggregation test case   11.3.0   1	0 11.4.0
2014-06         RAN#64         R5s140392         2128         -         LTE_TDD: Addition of WI-162 LTE-A Carrier Aggregation test case 11.3.0 1 8.4.2.7.1           2014-06         RAN#64         R5s140394         2129         -         Correction to GCF WI-081 EUTRA Idle mode test case 6.3.1         11.3.0 1 1 1.3.0	0 11.4.0
2014-06         RAN#64         R5s140394         2129         -         Correction to GCF WI-081 EUTRA Idle mode test case 6.3.1         11.3.0         1           2014-06         RAN#64         R5s140396         2130         -         Correction to GCF WI-087 EMM test case 9.2.3.3.5         11.3.0         1           2014-06         RAN#64         R5s140397         2131         -         Addition of LTE-A Inter-RAT MDT test case 8.6.3.1         11.3.0         1           2014-06         RAN#64         R5s140402         2132         -         Correction to GCF WI-156 EUTRA RRC test case 8.2.4.14         11.3.0         1	0 11.4.0
2014-06 RAN#64 R5s140397 2131 - Addition of LTE-A Inter-RAT MDT test case 8.6.3.1 11.3.0 1 2014-06 RAN#64 R5s140402 2132 - Correction to GCF WI-156 EUTRA RRC test case 8.2.4.14 11.3.0 1	0 11.4.0
2014-06 RAN#64 R5s140402 2132 - Correction to GCF WI-156 EUTRA RRC test case 8.2.4.14 11.3.0 1	0 11.4.0
	0 11.4.0
	0 11.4.0
2014-06 RAN#64 R5s140403 2133 - Correction of EUTRA MDT test Cases 8.6.2.3, 8.6.2.6, 8.6.2.7 and 11.3.0 1 8.6.2.8.	0 11.4.0
	0 11.4.0
	0 11.4.0

Date	TSG #	TSG Doc.	CR	Rev	Subject/Comment	Old	New
2014-06	RAN#64	R5s140411	2136	-	Correction to applicability condition C81 for Multi-layer test case 13.1.4 & 13.1.5	11.3.0	11.4.0
2014-06	RAN#64	R5s140414	2137	-	Correction to GCF WI-082 EMM Test Case 9.2.3.1.12	11.3.0	11.4.0
2014-06	RAN#64	R5s140421	2138	-	Addition of GCF WI-172 EUTRA<>UTRA aSRVCC Testcase 13.4.3.14	11.3.0	11.4.0
2014-06	RAN#64	R5s140423	2139	-	Correction to GCF WI-156 EUTRA RRC test case 8.2.4.15a	11.3.0	11.4.0
2014-06	RAN#64	R5s140424	2140	-	Addition of Rel-10 MDT test case 8.6.2.9	11.3.0	11.4.0
2014-06	RAN#64	R5s140431	2141	-	Addition of GCF WI-172 EUTRA<>UTRA aSRVCC Testcase 13.4.3.16	11.3.0	11.4.0
2014-06	RAN#64	R5s140440	2142	-	LTE_TDD: Addition of LTE eMBMS Testcase 17.1.4	11.3.0	11.4.0
2014-06	RAN#64	R5s140442	2143	-	LTE_TDD: Addition of LTE eMBMS Testcase 17.2.1	11.3.0	11.4.0
2014-06	RAN#64	RP-140823	2144	-	CR to 36.523-3: Add new verified and e-mail agreed TTCN test cases in the TC lists in 36.523-3 (prose), Annex A	11.3.0	11.4.0
2014-09	RAN#65	R5-144219	2145	-	Routine maintenance and updates	11.4.0	11.5.0
2014-09	RAN#65	R5-144399	2146	-	Correction to the guideline of EUTRA CA test execution on Band 29	11.4.0	11.5.0
2014-09	RAN#65	R5-144678	2147	-	Correction to the calculation in Test method for RRC signalling	11.4.0	11.5.0
2014-09	RAN#65	RP-141582	2301	-	latency CR to 36.523-3: Add new verified and e-mail agreed TTCN test	11.4.0	11.5.0
2014-09	RAN#65	R5s140127	2148	-	cases in the TC lists in 36.523-3 (prose), Annex A Addition of Rel-9 Home eNB test case 8.3.4.1	11.4.0	11.5.0
2014-09	RAN#65	R5s140331	2149	-	Correction to SRVCC test case 13.4.3.2	11.4.0	11.5.0
2014-09	RAN#65	R5s140333	2150	-	Correction to GCF WI-159 Pre-registration at 1xRTT testcase	11.4.0	11.5.0
2014-09	RAN#65	R5s140412	2151	-	13.4.4.5 Addition of LTE-A Minimization of Drive Tests (MDT) Testcase	11.4.0	11.5.0
2014-09	RAN#65	R5s140427	2152	-	8.6.11.1 Correction to SRVCC testcases 13.4.3.4 and 13.4.3.5	11.4.0	11.5.0
2014-09	RAN#65	R5s140429	2153	-	Addition of GCF WI-164 eMBMS test case 17.2.4	11.4.0	11.5.0
2014-09	RAN#65	R5s140444	2154	-	Correction to GCF WI-081 EUTRA Idle mode Test Case 6.1.2.8a	11.4.0	11.5.0
2014-09	RAN#65	R5s140447	2155	-	Correction to common function in NAS Authentication module	11.4.0	11.5.0
2014-09	RAN#65	R5s140448	2156	-	LTE_TDD : Addition of GCF WI-086 EUTRA-UTRAN CSG test	11.4.0	11.5.0
2014-09	RAN#65	R5s140450	2157	-	case 6.3.7  LTE_TDD : Addition of EUTRA-UTRAN Rel-9 Home eNB test case	11.4.0	11.5.0
2014-09	RAN#65	R5s140455	2158	-	6.4.3 LTE_TDD: Addition of LTE eMBMS Testcase 17.2.2	11.4.0	11.5.0
2014-09	RAN#65	R5s140457	2159	-	LTE_TDD: Addition of LTE eMBMS Testcase 17.2.3	11.4.0	11.5.0
2014-09	RAN#65	R5s140459	2160	-	Addition of GCF WI-172 EUTRA<>UTRA aSRVCC Testcase	11.4.0	11.5.0
2014-09	RAN#65	R5s140461	2161	-	13.4.3.13 Correction of GCF WI-167 EUTRA RRC test case 8.3.2.11	11.4.0	11.5.0
2014-09	RAN#65	R5s140465	2162	-	LTE_TDD: Addition of Rel-9 Home eNB test case 8.3.4.4	11.4.0	11.5.0
2014-09	RAN#65	R5s140467	2163	-	Correction of GCF WI-167 EUTRA Inter-RAT test cases 6.2.3.4a	11.4.0	11.5.0
2014-09	RAN#65	R5s140468	2164	-	and 6.2.3.5a  Correction to f_UTRAN_RB_SetUp_PS_RAB	11.4.0	11.5.0
2014-09	RAN#65	R5s140470	2165	-	Addition of Rel-10 MDT test case 8.6.1.1	11.4.0	11.5.0
2014-09	RAN#65	R5s140472	2166	-	Correction to definition of O13_Type	11.4.0	11.5.0
2014-09	RAN#65	R5s140473	2167	-	Correction of GCF WI-086 EUTRA<>UTRAN CSG test case 6.3.7	11.4.0	11.5.0
2014-09	RAN#65	R5s140474	2168	-	Correction of EUTRA-UTRAN HomeENB test case 6.4.3	11.4.0	11.5.0
2014-09	RAN#65	R5s140475	2169	-	Correction to function	11.4.0	11.5.0
2014-09	RAN#65	R5s140476	2170	-	f_UTRAN_CS_Fallback_WithRedirection_WithoutRRCConnEst.  Correction to function f_SS_Config_64kPS_DCH4_RAB for	11.4.0	11.5.0
2014-09	RAN#65	R5s140477	2171	-	TD_LTE<>TDSDMA Correction to GCF WI-086 EUTRA EMM Test Case 9.2.1.2.1c	11.4.0	11.5.0

Date	TSG#	TSG Doc.	CR	Rev	Subject/Comment	Old	New
2014-09	RAN#65	R5s140478	2172	-	Addition of GCF WI-172 EUTRA<>UTRA aSRVCC Testcase	11.4.0	11.5.0
2014-09	RAN#65	R5s140480	2173	-	13.4.3.15  Correction to IMS Emergency Call test case 11.2.5	11.4.0	11.5.0
2014-09	RAN#65	R5s140481	2174	-	Correction to GCF WI-086 UTRA<>EUTRA HSPA Handover Testcase 8.4.2.4	11.4.0	11.5.0
2014-09	RAN#65	R5s140482	2175	-	Correction for SI 2 quater message for EUTRA<>UTRA<>GERAN	11.4.0	11.5.0
2014-09	RAN#65	R5s140483	2176	-	test case 8.3.2.6  Correction to GCF WI-156 EUTRA RRC test case 8.2.4.15a	11.4.0	11.5.0
2014-09	RAN#65	R5s140484	2177	-	LTE_TDD: Addition of LTE eMBMS Testcase 17.1.5	11.4.0	11.5.0
2014-09	RAN#65	R5s140488	2178	-	LTE_TDD: Addition of LTE eMBMS Testcase 17.3.2	11.4.0	11.5.0
2014-09	RAN#65	R5s140492	2179	-	Correction of test cases 8.3.1.12a, 8.3.1.15, 8.3.1.16 and 8.6.4.4	11.4.0	11.5.0
2014-09	RAN#65	R5s140493	2180	-	Correction to template cr_G_AttachReq_EUTRANCap	11.4.0	11.5.0
2014-09	RAN#65	R5s140496	2181	-	Correction to Rel-9 EUTRA Home eNB test case 8.3.4.5	11.4.0	11.5.0
2014-09	RAN#65	R5s140497	2182	-	Correction to GCF WI-081 EUTRA RRC Test Case 8.2.1.5	11.4.0	11.5.0
2014-09	RAN#65	R5s140498	2183	-	Addition of WI-162 LTE-A Carrier Aggregation MAC test case 7.1.3.11.2	11.4.0	11.5.0
2014-09	RAN#65	R5s140501	2184	-	Correction for EUTRA RRC MDT re-establishment test cases	11.4.0	11.5.0
2014-09	RAN#65	R5s140503	2185	-	Correction to GCF WI-086 EUTRA RRC handover test cases 8.4.2.2 and 8.4.2.4	11.4.0	11.5.0
2014-09	RAN#65	R5s140505	2186	-	Correction to eMBMS common functions	11.4.0	11.5.0
2014-09	RAN#65	R5s140506	2187	-	Correction to SIB 6 contents for EUTRA<>UTRA test cases using UTRA Band VI	11.4.0	11.5.0
2014-09	RAN#65	R5s140507	2188	-	Addition of WI-162 LTE-A Carrier Aggregation MAC test case 7.1.3.11.1	11.4.0	11.5.0
2014-09	RAN#65	R5s140509	2189	-	Extension of EUTRA common functions for MAC test cases	11.4.0	11.5.0
2014-09	RAN#65	R5s140513	2190	-	Correction to GCF WI-087 EMM Test Case 9.2.3.4.1	11.4.0	11.5.0
2014-09	RAN#65	R5s140514	2191	-	Addition of Rel-10 elCIC test case 8.3.1.21	11.4.0	11.5.0
2014-09	RAN#65	R5s140520	2192	-	Correction of test cases 8.4.2.4	11.4.0	11.5.0
2014-09	RAN#65	R5s140526	2193	-	Correction of LTE-A Minimization of Drive Tests (MDT) Testcase 8.6.3.1	11.4.0	11.5.0
2014-09	RAN#65	R5s140527	2194	-	Correction of GCF WI-162 LTE-A CA inter-band test cases for band combination with Band 29A	11.4.0	11.5.0
2014-09	RAN#65	R5s140528	2195	-	Correction to test case applicability conditions	11.4.0	11.5.0
2014-09	RAN#65	R5s140529	2196	-	Correction to GCF WI-086 EUTRA Idle mode test case 6.2.3.31	11.4.0	11.5.0
2014-09	RAN#65	R5s140530	2197	-	Correction to LTE-IRAT test cases 8.4.2.2 and 8.4.2.4	11.4.0	11.5.0
2014-09	RAN#65	R5s140531	2198	-	Correction to GCF WI-162 LTE-A Carrier Aggregation MAC test case 7.1.3.11.1/7.1.3.11.2	11.4.0	11.5.0
2014-09	RAN#65	R5s140533	2199	-	Correction to EUTRA MDT test Case 8.6.2.3	11.4.0	11.5.0
2014-09	RAN#65	R5s140534	2200	-	Correction of LTE-A Minimization of Drive Tests (MDT) Test case 8.6.2.8	11.4.0	11.5.0
2014-09	RAN#65	R5s140535	2201	-	Correction to GCF WI-181 EUTRA EPS FDD <>UTRAN test Case 8.6.5.1	11.4.0	11.5.0
2014-09	RAN#65	R5s140537	2202	-	Correction of GCF WI-182 EUTRA FDD<>GERAN test case 8.6.7.2	11.4.0	11.5.0
2014-09	RAN#65	R5s140539	2203	-	Correction to EUTRA eMBMS function  f_EUTRA_SetSysinfoCombination_MBMS	11.4.0	11.5.0
2014-09	RAN#65	R5s140540	2204	-		11.4.0	11.5.0
2014-09	RAN#65	R5s140541	2205	-	Corrections of GCF WI-162 LTE-A CA Testcase 8.2.2.3.x for Band 29A	11.4.0	11.5.0
2014-09	RAN#65	R5s140543	2206	-	Correction of EUTRA RRC Measurement test case 8.3.1.27	11.4.0	11.5.0
2014-09	RAN#65	R5s140544	2207	-	Correction to EUTRA RRC Measurement test case 8.3.3.3	11.4.0	11.5.0
2014-09	RAN#65	R5s140545	2208	-	Correction to GCF WI-082 EUTRA RRC handover test cases 8.4.1.2 and 8.4.1.4	11.4.0	11.5.0

Date	TSG#	TSG Doc.	CR	Rev	Subject/Comment	Old	New
2014-09	RAN#65	R5s140546	2209	-	LTE_TDD : Correction in RRC test case 8.4.1.5 in	11.4.0	11.5.0
2014-09	RAN#65	R5s140547	2210	-	LTE_TDD<>TDSCDMA path  Correction to GCF WI-081 EUTRA Idle mode test Case 6.1.1.3	11.4.0	11.5.0
2014-09	RAN#65	R5s140548	2211	_	Correction of test cases 7.1.4.5	11.4.0	
2014-09	RAN#65	R5s140549			Correction to GCF WI-086 EMM test case 9.2.3.3.2	11.4.0	
2014-09	RAN#65	R5s140550		-	Correction to EUTRA Idle Mode HeNB test case 6.4.3	11.4.0	
2014-09	RAN#65	R5s140552		-	Correction to UTRAN postamble function f_UTRAN_Postamble	11.4.0	
2014-09	RAN#65	R5s140554	2215	-	Correction for GCF WI-086 EUTRA EMM Test case 9.2.3.1.6	11.4.0	11.5.0
2014-09	RAN#65	R5s140555	2216	-	Correction in common function f_GERAN_GPRSAttach()	11.4.0	11.5.0
2014-09	RAN#65	R5s140556	2217	-	Correction of GCF WI-086 EUTRA<>UTRAN CSG test case 6.3.7	11.4.0	11.5.0
2014-09	RAN#65	R5s140557	2218	-	Correction to EUTRA Idle Mode MFBI test Case 6.1.2.21	11.4.0	11.5.0
2014-09	RAN#65	R5s140560	2219	-	Correction to EMM test case 9.2.1.1.28	11.4.0	11.5.0
2014-09	RAN#65	R5s140562	2220	-	Correction to EUTRA RRC HeNB test case 8.3.4.1	11.4.0	11.5.0
2014-09	RAN#65	R5s140563	2221	-	Correction to EUTRA RRC HeNB test case 8.3.4.4	11.4.0	11.5.0
2014-09	RAN#65	R5s140564	2222	-	Correction to EUTRA-UTRAN Multi-Layer SRVCC test case 13.4.3.2	11.4.0	11.5.0
2014-09	RAN#65	R5s140568	2223	-	Correction to EMM test case 9.2.3.1.20a	11.4.0	11.5.0
2014-09	RAN#65	R5s140570	2224	-	Correction to IMS Emergency Call over EPS test case 11.2.2	11.4.0	11.5.0
2014-09	RAN#65	R5s140572	2225	-	Correction for GCF WI-172 EUTRA<>UTRA aSRVCC Testcase 13.4.3.14	11.4.0	11.5.0
2014-09	RAN#65	R5s140573	2226	-	Correction for GCF WI-086 EUTRA<>UTRA SRVCC Testcase 13.4.3.2	11.4.0	11.5.0
2014-09	RAN#65	R5s140574	2227	-	Correction to Multi-layer test case 13.1.3	11.4.0	11.5.0
2014-09	RAN#65	R5s140575	2228	-	LTE_TDD: Addition of WI-162 LTE-A Carrier Aggregation MAC test case 7.1.3.11.1	11.4.0	11.5.0
2014-09	RAN#65	R5s140578	2229	-	Correction for GCF WI-172 EUTRA<>UTRA aSRVCC Testcase 13.4.3.16	11.4.0	11.5.0
2014-09	RAN#65	R5s140579	2230	-	Correction for GCF WI-086 EUTRA<>UTRA SRVCC Testcase 13.4.3.4	11.4.0	11.5.0
2014-09	RAN#65	R5s140582	2231	-		11.4.0	11.5.0
2014-09	RAN#65	R5s140583	2232	-	Correction for GCF WI-167 EUTRA<>UTRA SRVCC Testcase 13.4.3.6	11.4.0	11.5.0
2014-09	RAN#65	R5s140584	2233	-	Correction of GERAN Common function fl_GERAN_TLLI_Update	11.4.0	11.5.0
2014-09	RAN#65	R5s140585	2234	-	Correction to EUTRA eMBMS test case 17.2.4	11.4.0	11.5.0
2014-09	RAN#65	R5s140586	2235	-	Correction to EUTRA Idle Mode MFBI test Case 6.1.2.20	11.4.0	11.5.0
2014-09	RAN#65	R5s140587	2236	-	Correction for aSRVCC test cases	11.4.0	11.5.0
2014-09	RAN#65	R5s140588	2237	-	Addition of GCF WI-154 IMS Emergency Call over EPS test case 11.2.8	11.4.0	11.5.0
2014-09	RAN#65	R5s140589	2238	-	Correction for GCF WI-172 EUTRA<>UTRA aSRVCC Testcase 13.4.3.7	11.4.0	11.5.0
2014-09	RAN#65	R5s140590	2239	-	Correction for GCF WI-172 EUTRA<>UTRA aSRVCC Testcase	11.4.0	11.5.0
2014-09	RAN#65	R5s140591	2240	-	Correction for GCF WI-172 EUTRA<>UTRA aSRVCC Testcase	11.4.0	11.5.0
2014-09	RAN#65	R5s140592	2241	-	Correction for GCF WI-172 EUTRA<>UTRA aSRVCC Testcase 13.4.3.11	11.4.0	11.5.0
2014-09	RAN#65	R5s140593	2242	-	Correction to EUTRA RRC MDT test case 8.6.6.2	11.4.0	11.5.0
2014-09	RAN#65	R5s140594	2243	-	Correction to EUTRA RRC HeNB test case 8.3.4.1	11.4.0	11.5.0
2014-09	RAN#65	R5s140595	2244	-	Correction for GCF WI-172 EUTRA<>UTRA aSRVCC Testcase	11.4.0	11.5.0
2014-09	RAN#65	R5s140596	2245	-	Correction to EMM test case 9.2.1.1.28	11.4.0	11.5.0

Date	TSG #	TSG Doc.	CR	Rev	Subject/Comment	Old	New
2014-09	RAN#65	R5s140601	2246	-	Correction to EUTRA RRC test cases 8.2.4.14 and 8.2.4.14a	11.4.0	11.5.0
2014-09	RAN#65	R5s140604	2247	-	Correction for GCF WI-172 EUTRA<>UTRA aSRVCC Testcase 13.4.3.15	11.4.0	11.5.0
2014-09	RAN#65	R5s140607	2248	-	LTE_TDD : Correction to EUTRAN TDD eMBMS TC 17.1.4	11.4.0	11.5.0
2014-09	RAN#65	R5s140608	2249	-	LTE_TDD : Correction in SIB13 notificationSF-Index-r9 for eMBMS test cases	11.4.0	11.5.0
2014-09	RAN#65	R5s140609	2250	-	Correction to EUTRAN eMBMS TC 17.3.2	11.4.0	11.5.0
2014-09	RAN#65	R5s140610	2251	-	Correction to EUTRA eMBMS function	11.4.0	11.5.0
2014-09	RAN#65	R5s140617	2252	-	f_EUTRA_SetSysinfoCombination_MBMS  Correction to EUTRA Idle mode test case 6.2.3.23	11.4.0	11.5.0
2014-09	RAN#65	R5s140618	2253	-	Corrections for SS configuration in IMS voice call test cases	11.4.0	11.5.0
2014-09	RAN#65	R5s140619	2254	-	Correction to EUTRA RRC MDT test case 8.6.7.1	11.4.0	11.5.0
2014-09	RAN#65	R5s140620	2255	-	Corrections for multilayer EUTRA->GERAN SRVCC test case 13.4.3.3	11.4.0	11.5.0
2014-09	RAN#65	R5s140624	2256	-	Correction to LTE-A Carrier Aggregation MAC test cases	11.4.0	11.5.0
2014-09	RAN#65	R5s140625	2257	-	7.1.3.11.1/7.1.3.11.2  Correction to GCF WI-088 EUTRA<>1xRTT Test case 8.3.2.10	11.4.0	11.5.0
2014-09	RAN#65	R5s140626	2258	-	Correction to LTE-A Minimization of Drive Tests (MDT) test case 8.6.4.6	11.4.0	11.5.0
2014-09	RAN#65	R5s140627	2259	-	Correction to GCF WI-082 EUTRA RRC handover test case 8.4.1.5	11.4.0	11.5.0
2014-09	RAN#65	R5s140635	2260	-	Correction to multilayer aSRVCC test 13.4.3.15	11.4.0	11.5.0
2014-09	RAN#65	R5s140636	2261	-	Correction to GCF WI-151 EUTRA RRC test cases 8.2.4.14a and 8.3.1.16a	11.4.0	11.5.0
2014-09	RAN#65	R5s140643	2262	-	Correction to GCF WI-081 EUTRA RRC Test Case 8.5.4.1	11.4.0	11.5.0
2014-09	RAN#65	R5s140648	2263	-	Correction to GCF WI-087 EUTRA Idle mode Test Case 6.2.3.28	11.4.0	11.5.0
2014-09	RAN#65	R5s140649	2264	-	Corrections to GCF WI-154 IMS Emergency Call test case 11.2.4	11.4.0	11.5.0
2014-09	RAN#65	R5s140650	2265	-	Correction to GCF WI-086 EUTRA EMM Testcase 9.2.3.2.1b	11.4.0	11.5.0
2014-09	RAN#65	R5s140651	2266	-	Correction of GCF WI-082 EUTRA EMM Testcase 9.1.5.1	11.4.0	11.5.0
2014-09	RAN#65	R5s140657	2267	-	Correction to GCF WI-154 IMS Emergency Call test case 11.2.5	11.4.0	11.5.0
2014-09	RAN#65	R5s140658	2268	-	Correction to WI-086 EUTRA EMM Testcase 9.2.3.3.4	11.4.0	11.5.0
2014-09	RAN#65	R5s140659	2269	-	Correction to GCF WI-086 EUTRA Multilayer Test case 13.4.2.1	11.4.0	11.5.0
2014-09	RAN#65	R5s140660	2270	-	Correction to WI-086 EUTRA EMM Testcase 9.2.3.3.1	11.4.0	11.5.0
2014-09	RAN#65	R5s140664	2271	-	Correction to EUTRA RRC test cases 8.2.4.14a, 8.2.4.15, 8.3.1.16a	11.4.0	11.5.0
2014-09	RAN#65	R5s140670	2272	-	Correction to EUTRA RRC HeNB Testcase 8.3.4.1	11.4.0	11.5.0
2014-09	RAN#65	R5s140671	2273	-	Correction to LTE-A Carrier Aggregation Handover test cases 8.2.4.21.x	11.4.0	11.5.0
2014-09	RAN#65	R5s140674	2274	-	Correction to GCF WI-87 Multi-Layer SRVCC test cases 13.4.3.3	11.4.0	11.5.0
2014-09	RAN#65	R5s140675	2275	-	and 13.4.3.5  Corrections to GCF WI-154 IMS Emergency Call test cases 11.2.2 and 11.2.4	11.4.0	11.5.0
2014-09	RAN#65	R5s140677	2276	-	Corrections to GCF WI-087 EUTRA<>GERAN SRVCC test case 13.4.3.3	11.4.0	11.5.0
2014-09	RAN#65	R5s140679	2277	-	Correction to GCF WI-81 EUTRA MIMO test cases 7.1.7.1.5 and	11.4.0	11.5.0
2014-09	RAN#65	R5s140680	2278	-	7.1.7.1.6 for CAT-6 and higher categories  Correction to GCF WI-81 EUTRA MIMO Testcase 7.1.7.2.1 for	11.4.0	11.5.0
2014-09	RAN#65	R5s140682	2279	-	CAT-6 and higher categories  LTE TDD : Addition of MAC test case 7.1.4.2	11.4.0	11.5.0
2014-09	RAN#65	R5s140684	2280	-	LTE_TDD : Addition of Idle mode test case 6.3.5	11.4.0	11.5.0
2014-09	RAN#65	R5s140686	2281	-	Addition of GCF WI-172 multilayer aSRVCC test case 13.4.3.8	11.4.0	11.5.0
2014-09	RAN#65	R5s140688	2282	-	LTE_TDD: Correction to RRC Testcase 8.1.3.7 in LTE_TDD<>TDSCDMA path	11.4.0	11.5.0

Date	TSG#	TSG Doc.	CR	Rev	Subject/Comment	Old	New
2014-09	RAN#65	R5s140689	2283	-	LTE_TDD : Addition of EUTRA RRC HeNB test case 8.3.4.3	11.4.0	11.5.0
2014-09	RAN#65	R5s140691	2284	-	Addition of GCF WI-162 LTE-A Carrier Aggregation MAC test case	11.4.0	11.5.0
2014-09	RAN#65	R5s140693	2285	-	7.1.9.1.1 Addition of GCF WI-162 LTE-A Carrier Aggregation MAC test case	11.4.0	11.5.0
2014-09	RAN#65	R5s140697	2286	-	7.1.9.1.2 Addition of multilayer aSRVCC test case 13.4.3.24	11.4.0	11.5.0
2014-09	RAN#65	R5s140699	2287	-	Addition of multilayer aSRVCC test case 13.4.3.26	11.4.0	11.5.0
2014-09	RAN#65	R5s140701	2288	-	Corrections to EMM test case 9.2.3.1.6 on EUTRA<>GERAN path	11.4.0	11.5.0
2014-09	RAN#65	R5s140702	2289	-	Correction to EUTRA RRC InterRAT measurement on HRPD test	11.4.0	11.5.0
2014-09	RAN#65	R5s140703	2290	-	Case 8.3.2.8 Addition of multilayer aSRVCC test case 13.4.3.27	11.4.0	11.5.0
2014-09	RAN#65	R5s140705	2291	-	Addition of multilayer aSRVCC test case 13.4.3.28	11.4.0	11.5.0
2014-09	RAN#65	R5s140707	2292	-	Correction to function f_ConfigureULGrant_MaxTBSupported	11.4.0	11.5.0
2014-09	RAN#65	R5s140710	2293	-	Correction to SRVCC test case 13.4.3.2	11.4.0	11.5.0
2014-09	RAN#65	R5s140711	2294	-	Addition of multilayer aSRVCC test case 13.4.3.25	11.4.0	11.5.0
2014-09	RAN#65	R5s140714	2295	-	Addition of multilayer aSRVCC test case 13.4.3.30	11.4.0	11.5.0
2014-09	RAN#65	R5s140716	2296	-	Addition of Rel-9 EUTRA<>UTRA Idle Mode HeNB test case 6.4.6	11.4.0	11.5.0
2014-09	RAN#65	R5s140720	2297	-	Corrections to EUTRA PDCP test case 7.3.4.1,7.3.4.2 and 7.3.4.3	11.4.0	11.5.0
2014-09	RAN#65	R5s140721	2298	-	Addition of Rel-10 EUTRA RRC elCIC test case 8.3.1.19	11.4.0	11.5.0
2014-09	RAN#65	R5s140723	2299	-	LTE_TDD: Addition of GCF WI-162 LTE-A Carrier Aggregation	11.4.0	11.5.0
2014-09	RAN#65	R5s140725	2300	-	MAC test case 7.1.9.1.1  Addition of GCF WI-086 EUTRA Idle Mode HeNB test case 6.3.4	11.4.0	11.5.0
2014-12	RAN#66	R5-145713	2302	-	Harmonization of CA terminology (36.523-3)	11.5.0	11.6.0
2014-12	RAN#66	R5-145754	2304	-	Routine maintenance and updates	11.5.0	11.6.0
2014-12	RAN#66	R5s140672	2305	-	Correction to SRS config dedicated for EUTRA Testcases	11.5.0	11.6.0
2014-12	RAN#66	R5s140708	2306	-	Addition of GCF WI-154 IMS Emergency Call over EPS test case	11.5.0	11.6.0
2014-12	RAN#66	R5s140728	2307	-	11.2.11  Correction to fl_EUTRA_RRC_Procedure_Latency	11.5.0	11.6.0
2014-12	RAN#66	R5s140729	2308	-	Correction to EUTRA Idle Mode HeNB test case 6.4.5	11.5.0	11.6.0
2014-12	RAN#66	R5s140730	2309	-	Corrections to EUTRA->GERAN SRVCC test cases	11.5.0	11.6.0
2014-12	RAN#66	R5s140731	2310	-	Addition of IMS emergency call test case 11.2.10	11.5.0	11.6.0
2014-12	RAN#66	R5s140733	2311	-	Addition of LTE Advanced bSRVCC test case 13.4.3.18	11.5.0	11.6.0
2014-12	RAN#66	R5s140735	2312	-	Addition of LTE Advanced bSRVCC test case 13.4.3.20	11.5.0	11.6.0
2014-12	RAN#66	R5s140737	2313	-	Addition of LTE Advanced bSRVCC test case 13.4.3.23	11.5.0	11.6.0
2014-12	RAN#66	R5s140741	2314	-	Addition of Rel-10 MDT test case 8.6.4.7	11.5.0	11.6.0
2014-12	RAN#66	R5s140743	2315	-	Addition of Rel-10 MDT test case 8.6.6.4	11.5.0	11.6.0
2014-12	RAN#66	R5s140745	2316	-	Addition of EUTRA-UTRAN Rel-9 Home eNB test case 6.4.4	11.5.0	11.6.0
2014-12	RAN#66	R5s140747	2317	_	Addition of LTE Advanced bSRVCC test case 13.4.3.21	11.5.0	11.6.0
2014-12	RAN#66	R5s140749	2318	_	Correction to GCF WI-086 EUTRA RRC Testcase 8.3.2.4	11.5.0	11.6.0
2014-12	RAN#66	R5s140750	2319	_	Addition of multilayer bSRVCC test case 13.4.3.19	11.5.0	11.6.0
2014-12	RAN#66	R5s140752	2320	-	Addition of multilayer bSRVCC test case 13.4.3.22	11.5.0	11.6.0
2014-12	RAN#66	R5s140754	2321	-	Correction to EUTRA Idle Mode test case 6.1.1.3a	11.5.0	11.6.0

Date	TSG #	TSG Doc.	CR	Rev	Subject/Comment	Old	New
2014-12	RAN#66	R5s140757	2322	-	Addition of GCF WI-178 LTE Advanced eMBMS-SC test case	11.5.0	11.6.0
2014-12	RAN#66	R5s140759	2323	-	Addition of GCF WI-178 LTE Advanced eMBMS-SC test case	11.5.0	11.6.0
2014-12	RAN#66	R5s140761	2324	-	17.4.1a Addition of GCF WI-178 LTE Advanced eMBMS-SC test case	11.5.0	11.6.0
2014-12	RAN#66	R5s140763	2325	-	LTE_TDD: Addition of Rel-10 MDT test case 8.6.3.1	11.5.0	11.6.0
2014-12	RAN#66	R5s140765	2326	-	LTE_TDD: Addition of Rel-10 MDT test case 8.6.4.3	11.5.0	11.6.0
2014-12	RAN#66	R5s140767	2327	-	LTE_TDD: Addition of GCF WI-183 Rel-10 MDT test case 8.6.5.1	11.5.0	11.6.0
2014-12	RAN#66	R5s140771	2328	-	Correction to EUTRA RSRQ testcases 6.1.2.17, 6.1.2.18, 6.1.2.2a,	11.5.0	11.6.0
2014-12	RAN#66	R5s140772	2329	-	6.1.2.3a, 8.3.1.25, 8.3.1.27 and 8.3.1.3a Correction to GCF WI-150 MFBI test case 6.1.2.20	11.5.0	11.6.0
2014-12	RAN#66	R5s140774		-	Correction to comments tag in f_TC_8_1_3_12a_EUTRA()		11.6.0
2014-12	RAN#66	R5s140775		-	Correction of GCF WI-162 LTE-A Carrier Aggregation test case	11.5.0	
2014-12	RAN#66	R5s140776			8.4.2.7.1 and 8.4.2.7.2 in Band29  Correction to EUTRA HomeNB testcase 6.4.3		11.6.0
2014-12	RAN#66	R5s140778			Correction to IE "TMSI Based NRI Container"		11.6.0
2014-12	RAN#66	R5s140778		<u></u>	Correction to EUTRA-UTRAN Idle Mode HeNB test case 6.4.6		11.6.0
				-	Correction to GCF WI-156 EUTRA RRC testcase 8.1.3.11		
2014-12	RAN#66	R5s140787		-			11.6.0
2014-12	RAN#66	R5s140790		-	Corrections to EUTRA RRC test case 8.1.2.12		11.6.0
2014-12	RAN#66	R5s140792		-	Corrections to IMS Emergency Call test case 11.2.4		11.6.0
2014-12	RAN#66	R5s140793	2338	-	Correction to GCF WI-086 RRC Test Case 8.3.2.4		11.6.0
2014-12	RAN#66	R5s140794	2339	-	LTE_TDD : Addition of Rel-10 elClC test case 8.3.1.19	11.5.0	11.6.0
2014-12	RAN#66	R5s140798	2340	-	Correction to GCF WI-154 IMS Emergency call Testcase 8.1.2.11	11.5.0	11.6.0
2014-12	RAN#66	R5s140799	2341	-	Correction to EUTRA Idle Mode HeNB test case 6.4.2	11.5.0	11.6.0
2014-12	RAN#66	R5s140804	2342	-	Addition of GCF WI-159 Pre-registration at 1xRTT testcase 13.4.4.2	11.5.0	11.6.0
2014-12	RAN#66	R5s140806	2343	-	Addition of GCF WI-159 EUTRA<>1xRTT Testcase 8.4.7.5	11.5.0	11.6.0
2014-12	RAN#66	R5s140808	2344	-	Addition of GCF WI-159 EUTRA<>1xRTT Testcase 8.4.7.8	11.5.0	11.6.0
2014-12	RAN#66	R5s140810	2345	-	Addition of GCF WI-159 EUTRA<>1xRTT Testcase 8.4.7.10	11.5.0	11.6.0
2014-12	RAN#66	R5s140812	2346	-	Correction to EMM test case 9.2.1.1.28	11.5.0	11.6.0
2014-12	RAN#66	R5s140814	2347	-	LTE_TDD : Addition of Rel-10 elClC test case 8.3.1.21	11.5.0	11.6.0
2014-12	RAN#66	R5s140816	2348	-	Addition of GCF WI-178 LTE Advanced eMBMS-SC test case	11.5.0	11.6.0
2014-12	RAN#66	R5s140818	2349	-	LTE_TDD: Addition of LTE-A additional special subframe	11.5.0	11.6.0
2014-12	RAN#66	R5s140821	2350	-	configuration test case 7.1.3.12  Addition of GCF WI-178 LTE Advanced eMBMS-SC test case	11.5.0	11.6.0
2014-12	RAN#66	R5s140823	2351	-	Addition of GCF WI-178 LTE Advanced eMBMS-SC test case	11.5.0	11.6.0
2014-12	RAN#66	R5s140825	2352	-	17.4.3a LTE_TDD : Addition of EUTRA Idle mode test case 6.2.3.23	11.5.0	11.6.0
2014-12	RAN#66	R5s140827	2353	-	LTE_TDD : Addition of Idle mode test case 6.2.3.24	11.5.0	11.6.0
2014-12	RAN#66	R5s140829	2354	-	Correction to EUTRA RRC test case 8.2.4.15a	11.5.0	11.6.0
2014-12	RAN#66	R5s140830		-	LTE_TDD : Addition of EUTRA<>UTRAN Rel-9 HeNB test case	11.5.0	11.6.0
2014-12	RAN#66	R5s140832	2356	-	6.4.4 Correction to GCF WI-086 EMM Test Case 9.2.3.3.4		11.6.0
2014-12	RAN#66	R5s140833		-	Correction to GCF WI-162 EUTRA RRC test case 8.2.4.20.X	11.5.0	
2014-12	RAN#66	R5s140834		-	Correction to function f_EUTRA_InitSystemInformation5		11.6.0
	00	551 15554		ĺ	2 marginal to random		

Date	TSG#	TSG Doc.	CR	Rev	Subject/Comment	Old	New
2014-12	RAN#66	R5s140835	2359	-	Correction to GCF WI-172 EUTRA<>UTRA aSRVCC Testcases 13.4.3.9, 13.4.3.11, 13.4.3.16 and 13.4.3.14	11.5.0	11.6.0
2014-12	RAN#66	R5s140836	2360	-	Addition of GCF WI-178 LTE Advanced eMBMS-SC test case 17.4.8	11.5.0	11.6.0
2014-12	RAN#66	R5s140838	2361	-	Addition of GCF WI-178 LTE Advanced eMBMS-SC test case 17.4.6	11.5.0	11.6.0
2014-12	RAN#66	R5s140840	2362	-	Addition of GCF WI-178 LTE Advanced eMBMS-SC test case 17.4.2	11.5.0	11.6.0
2014-12	RAN#66	R5s140842	2363	-	Addition of GCF WI-178 LTE Advanced eMBMS-SC test case 17.4.2a	11.5.0	11.6.0
2014-12	RAN#66	R5s140845	2364	-	Correction to GCF WI-086 EUTRA RRC test case 8.3.2.4	11.5.0	11.6.0
2014-12	RAN#66	R5s140846	2365	-	Correction to GCF WI-154 IMS emergency call test case 11.2.10	11.5.0	11.6.0
2014-12	RAN#66	R5s140847	2366	-	Correction to GCF WI-154 IMS Emergency Call over EPS test case 11.2.8	11.5.0	11.6.0
2014-12	RAN#66	R5s140848	2367	-	Correction to GCF WI-081 EUTRA RRC test case 8.1.1.2	11.5.0	11.6.0
2014-12	RAN#66	R5s140849	2368	-	Correction to CA / RRC connection reconfiguration tests 8.4.2.7.X	11.5.0	11.6.0
2014-12	RAN#66	R5s140851	2369	-	LTE_TDD : Addition of EUTRA eMBMS test case 17.2.4	11.5.0	11.6.0
2014-12	RAN#66	R5s140853	2370	-	Correction to GCF WI-086 EUTRA EMM test cases 9.2.1.2.1b and 9.2.1.2.1c	11.5.0	11.6.0
2014-12	RAN#66	R5s140854	2371	-	Correction to GCF WI-154 IMS Emergency Call test case 11.2.5	11.5.0	11.6.0
2014-12	RAN#66	R5s140857	2372	-	Correction to EUTRA RRC handover Test Cases 8.4.1.2, 8.4.1.4, 8.4.1.5	11.5.0	11.6.0
2014-12	RAN#66	R5s140858	2373	-	Correction of f_EUTRA_508Check_TrackingAreaUpdating_AfterHO and f_UTRAN_GMM_RAU functions.	11.5.0	11.6.0
2014-12	RAN#66	R5s140860	2374	-	LTE_TDD: Addition of Rel-11 LTE-A eMBMS-SC test case 17.4.4	11.5.0	11.6.0
2014-12	RAN#66	R5s140862	2375	-	LTE_TDD : Addition of LTE-A eMBMS-SC test case 17.4.6	11.5.0	11.6.0
2014-12	RAN#66	R5s140864	2376	-	LTE_TDD: Addition of GCF WI-178 LTE Advanced eMBMS-SC test case 17.4.5	11.5.0	11.6.0
2014-12	RAN#66	R5s140866	2377	-	LTE_TDD : Addition of LTE-A eMBMS-SC test case 17.4.8	11.5.0	11.6.0
2014-12	RAN#66	R5s140868	2378	-	LTE_TDD: Addition of GCF WI-178 LTE Advanced eMBMS-SC test case 17.4.3	11.5.0	11.6.0
2014-12	RAN#66	R5s140870	2379	-	LTE_TDD: Addition of GCF WI-178 LTE Advanced eMBMS-SC test case 17.4.3a	11.5.0	11.6.0
2014-12	RAN#66	R5s140873	2380	-	Correction to GCF WI-154 IMS Emergency Call test case 11.2.1 and 11.2.2	11.5.0	11.6.0
2014-12	RAN#66	R5s140874	2381	-	Correction to GCF WI-154 IMS Emergency Call test case 8.1.2.12	11.5.0	11.6.0
2014-12	RAN#66	R5s140875	2382	-	Correction to GCF WI-082 EUTRA RRC handover test cases 8.4.1.2, 8.4.1.4, 8.4.1.5	11.5.0	11.6.0
2014-12	RAN#66	R5s140876	2383	-	Correction to common function  f_GERAN_508CheckCampOnNewGeranCell()	11.5.0	11.6.0
2014-12	RAN#66	R5s140892	2384	-	Corrections to GCF WI-086 EMM Test cases 9.2.3.3.2 and 9.2.3.3.3	11.5.0	11.6.0
2014-12	RAN#66	R5s140893	2385	-	Correction to GCF WI-162 EUTRA MAC CA Test cases 7.1.9.1.x	11.5.0	11.6.0
2014-12	RAN#66	R5s140894	2386	-	Correction to common function f_AuthenticationInit()	11.5.0	11.6.0
2014-12	RAN#66	R5s140898	2387	-	Correction for GCF WI-087 multilayer SRVCC test case 13.4.3.3	11.5.0	11.6.0
2014-12	RAN#66	R5s140899	2388	-	Correction for GCF WI-087 multilayer SRVCC test case 13.4.3.5	11.5.0	11.6.0
2014-12	RAN#66	R5s140900	2389	-	Correction for template cr_AUTHENTICATION_FAIL_Any	11.5.0	11.6.0
2014-12	RAN#66	R5s140901	2390	-	Correction to GCF WI-086 EUTRA<>UTRA SRVCC testcases 13.4.3.4 and 13.4.3.5	11.5.0	11.6.0
2014-12	RAN#66	R5s140902	2391	-	Correction to GCF WI-172 EUTRA<>UTRA aSRVCC testcases 13.4.3.9 and 13.4.3.11	11.5.0	11.6.0
2014-12	RAN#66	R5s140903	2392	-	Correction to EUTRA bSRVCC testcases 13.4.3.20 and 13.4.3.23	11.5.0	11.6.0
2014-12	RAN#66	R5s140904	2393	-	Correction to GCF WI-172 EUTRA<>GERAN aSRVCC testcases 13.4.3.26 and 13.4.3.28	11.5.0	11.6.0
2014-12	RAN#66	R5s140906	2394	-	Correction to GCF WI-159 Pre-registration at 1xRTT testcase 13.4.4.1	11.5.0	11.6.0

Date	TSG#	TSG Doc.	CR	Rev	Subject/Comment	Old	New
2014-12	RAN#66	R5s140907	2395	-	Addition of LTE test case 9.1.2.7	11.5.0	11.6.0
2014-12	RAN#66	R5s140910	2396	-	Correction to template	11.5.0	11.6.0
2014-12	RAN#66	R5s140913	2397	-	cr_MeasResultNeighCells_measResultListUTRA_2Entries_FDD Correction to GCF WI-082 EMM test case 9.1.5.1	11.5.0	11.6.0
2014-12	RAN#66	R5s140915	2398	-	Correction to eMBMS Rel-9 test case 17.1.3	11.5.0	11.6.0
2014-12	RAN#66	R5s140917	2399	-	Correction to GCF WI-172 EUTRA<>GERAN aSRVCC testcases	11.5.0	11.6.0
2014-12	RAN#66	R5s140918	2400	-	13.4.3.26  Correction to GCF WI-172 EUTRA<>GERAN aSRVCC testcases	11.5.0	11.6.0
2014-12	RAN#66	R5s140921			13.4.3.28  Correction to WI-086 EUTRA Multi-layer test case 13.1.3		11.6.0
				[	·		
2014-12	RAN#66	R5s140922		-	LTE_TDD: Addition of GCF WI-162 LTE-A Interband CA test case 8.2.2.4.2		11.6.0
2014-12	RAN#66	R5s140924	2403	-	LTE_TDD: Addition of GCF WI-162 LTE-A Interband CA test case 8.2.2.5.2	11.5.0	11.6.0
2014-12	RAN#66	R5s140926	2404	-	LTE_TDD: Addition of GCF WI-162 LTE-A Interband CA test case 8.2.4.18.2	11.5.0	11.6.0
2014-12	RAN#66	R5s140928	2405	-	LTE_TDD: Addition of GCF WI-162 LTE-A Interband CA test case 8.2.4.21.2	11.5.0	11.6.0
2014-12	RAN#66	R5s140930	2406	-	LTE_TDD: Addition of GCF WI-162 LTE-A Interband CA test case	11.5.0	11.6.0
2014-12	RAN#66	R5s140932	2407	-	8.3.1.22.2  LTE_TDD: Addition of GCF WI-162 LTE-A Interband CA test case	11.5.0	11.6.0
2014-12	RAN#66	R5s140936	2408	-	8.5.1.7.2  Correction to the function f_GERAN_LLC_XIDReset()	11.5.0	11.6.0
2014-12	RAN#66	R5s140937	2409	-	LTE_TDD: Addition of GCF WI-162 LTE-A Interband CA test case	11.5.0	11.6.0
2014-12	RAN#66	R5s140939	2410	-	8.2.2.3.2 LTE_TDD: Addition of GCF WI-162 LTE-A Interband CA test case	11.5.0	11.6.0
2014-12	RAN#66	R5s140941		_	8.2.4.17.2  LTE_TDD: Addition of GCF WI-162 LTE-A Interband CA test case		11.6.0
					8.2.4.19.2		
2014-12	RAN#66	R5s140943		-	LTE_TDD: Addition of GCF WI-162 LTE-A Interband CA test case 8.2.4.20.2		11.6.0
2014-12	RAN#66	R5s140945		-	LTE_TDD: Addition of GCF WI-162 LTE-A Interband CA test case 8.3.1.17.2	11.5.0	
2014-12	RAN#66	R5s140947	2414	-	LTE_TDD: Addition of GCF WI-162 LTE-A Interband CA test case 8.3.1.18.2	11.5.0	11.6.0
2014-12	RAN#66	R5s140949	2415	-	Corrections for GCF WI-154 IMS Emergency Call test case 11.2.11	11.5.0	11.6.0
2014-12	RAN#66	R5s140950	2416	-	Correction to aSRVCC test cases 13.4.3.x	11.5.0	11.6.0
2014-12	RAN#66	R5s140951	2417	-	Corrections for GCF WI-154 IMS Emergency Call test case 11.2.8	11.5.0	11.6.0
2014-12	RAN#66	R5s140952	2418	-	LTE_TDD : Addition of bSRVCC EUTRA<>GERAN testcase	11.5.0	11.6.0
2014-12	RAN#66	R5s140954	2419	-	13.4.3.22   LTE_TDD : Addition of aSRVCC EUTRA<>GERAN testcase	11.5.0	11.6.0
2014-12	RAN#66	R5s140956	2420	-	13.4.3.24   LTE_TDD : Addition of aSRVCC EUTRA<>GERAN testcase	11.5.0	11.6.0
2014-12	RAN#66	R5s140961	2421	-	13.4.3.27   Corrections for GCF WI-154 IMS Emergency Call test case 11.2.10	11.5.0	11.6.0
2014-12	RAN#66	R5s140962		-	Correction for multilayer bSRVCC test cases		11.6.0
2014-12	RAN#66	R5s140964			Correction in common function f_GERAN_GPRSAttach()		11.6.0
				[	v		
2014-12	RAN#66	R5s140965		-	Correction for GCF WI-154 IMS Emergency Call test case 11.2.5	11.5.0	
2014-12	RAN#66	R5s140978		-	LTE_TDD: Addition of GCF WI-162 LTE-A Interband CA Inter-RAT test case 8.4.2.7.2		11.6.0
2014-12	RAN#66	R5s140985	2426	-	LTE_TDD : Addition of EUTRA<>GERAN aSRVCC testcase 13.4.3.25 in TDD	11.5.0	11.6.0
2014-12	RAN#66	R5s140987	2427	-	LTE_TDD: Addition of GCF WI-172 LTE-GERAN aSRVCC test case 13.4.3.30	11.5.0	11.6.0
2014-12	RAN#66	R5s140995	2428	-	Addition of EMM test case 9.2.1.1.30	11.5.0	11.6.0
2014-12	RAN#66	R5s140998	2429	-	LTE_TDD : Addition of Rel-10 MDT test case 8.6.1.1	11.5.0	11.6.0
2014-12	RAN#66	R5s141000	2430	-	LTE_TDD : Addition of Rel-10 MDT test case 8.6.2.9	11.5.0	11.6.0

Date	TSG #	TSG Doc.	CR	Rev	Subject/Comment	Old	New
2014-12	RAN#66	R5s141002	2431	-	LTE_TDD : Addition of Rel-10 MDT test case 8.6.4.7	11.5.0	11.6.0
2014-12	RAN#66	R5s141004	2432	-	LTE_TDD : Addition of Rel-10 MDT test case 8.6.6.4	11.5.0	11.6.0
2014-12	RAN#66	R5s141006	2433	-	Corrections for GCF WI-086 EUTRA<>GERAN SRVCC test cases 13.4.3.5	11.5.0	11.6.0
2014-12	RAN#66	R5s141007	2434	-	Corrections to multilayer SRVCC test case 13.4.3.22	11.5.0	11.6.0
2014-12	RAN#66	R5s141008	2435	-	Correction to EUTRA<>GERAN bSRVCC test cases 13.4.3.23	11.5.0	11.6.0
2014-12	RAN#66	R5s141009	2436	-	Correction to GCF WI-172 EUTRA<>GERAN aSRVCC test cases 13.4.3.26	11.5.0	11.6.0
2014-12	RAN#66	R5s141010	2437	-	Correction to GCF WI-172 EUTRA<>GERAN aSRVCC test cases 13.4.3.28	11.5.0	11.6.0
2014-12	RAN#66	R5s141014	2438	-	Addition of LTE-A Rel-11 felCIC test case 8.2.2.8	11.5.0	11.6.0
2014-12	RAN#66	R5s141016	2439	-	Correction to GCF WI-081 EUTRA RRC Testcase 8.5.4.1	11.5.0	11.6.0
2014-12	RAN#66	R5s141018	2440	-	Addition of GCF WI-178 LTE-A eMBMS-SC test case 17.4.7	11.5.0	11.6.0
2014-12	RAN#66	R5s141021	2441	-	Correction to GCF WI-154 IMS Emergency Call test case 11.2.11	11.5.0	11.6.0
2014-12	RAN#66	R5s141022	2442	-	Correction to EUTRA bSRVCC testcase 13.4.3.23	11.5.0	11.6.0
2014-12	RAN#66	R5s141023	2443	-	Correction to GCF WI-172 EUTRA<>GERAN aSRVCC testcase 13.4.3.26 and 13.4.3.28	11.5.0	11.6.0
2014-12	RAN#66	R5s141024	2444	-	LTE_TDD: Addition of GCF WI-87 LTE-GERAN SRVCC test case 13.4.3.3	11.5.0	11.6.0
2014-12	RAN#66	R5s141026	2445	-	LTE_TDD: Addition of GCF WI-87 LTE-GERAN SRVCC test case 13.4.3.5	11.5.0	11.6.0
2014-12	RAN#66	R5s141028	2446	-		11.5.0	11.6.0
2014-12	RAN#66	R5s141030	2447	-	LTE_TDD: Addition of GCF WI-172 LTE-UTRAN aSRVCC test case 13.4.3.9	11.5.0	11.6.0
2014-12	RAN#66	R5s141032	2448	-	LTE_TDD: Addition of GCF WI-172 LTE-UTRAN aSRVCC test case 13.4.3.11	11.5.0	11.6.0
2014-12	RAN#66	R5s141034	2449	-	LTE_TDD: Addition of GCF WI-172 LTE-UTRAN aSRVCC test case 13.4.3.13	11.5.0	11.6.0
2014-12	RAN#66	R5s141036	2450	-	LTE_TDD: Addition of GCF WI-172 LTE-UTRAN aSRVCC test case 13.4.3.15	11.5.0	11.6.0
2014-12	RAN#66	R5s141038	2451	-	LTE_TDD: Addition of LTE-UTRAN bSRVCC test case 13.4.3.19	11.5.0	11.6.0
2014-12	RAN#66	R5s141040	2452	-	LTE_TDD: Addition of LTE-UTRAN bSRVCC test case 13.4.3.20	11.5.0	11.6.0
2014-12	RAN#66	R5s141043	2453	-	LTE_TDD : Addition of Rel-11 LTE-A eMBMS-SC test case 17.4.7	11.5.0	11.6.0
2014-12	RAN#66	R5s141045	2454	-	Correction to eMBMS test cases 17.1.3	11.5.0	11.6.0
2014-12	RAN#66	R5s141046	2455	-	LTE_TDD : Addition of LTE Advanced Rel-11 eMBMS-SC test case 17.4.2	11.5.0	11.6.0
2014-12	RAN#66	R5s141048	2456	-	LTE_TDD : Addition of LTE Advanced Rel-11 eMBMS-SC test case 17.4.2a	11.5.0	11.6.0
2014-12	RAN#66	R5s141057	2457	-	LTE_TDD : Addition of EUTRA<>GERAN bSRVCC testcase 13.4.3.23	11.5.0	11.6.0
2014-12	RAN#66	R5s141060	2458	-	LTE_TDD: Addition of LTE-GERAN bSRVCC test case 13.4.3.21	11.5.0	11.6.0
2014-12	RAN#66	R5s141099	2459	-	LTE TDD/UTRA FDD:Addition of EUTRA<>UTRA aSRVCC testcase 13.4.3.7	11.5.0	11.6.0
2014-12	RAN#66	R5s141101	2460	-	LTE TDD/UTRA FDD:Addition of EUTRA<>UTRA aSRVCC testcase 13.4.3.8	11.5.0	11.6.0
2014-12	RAN#66	R5s141103	2461	-	LTE TDD/UTRA FDD:Addition of EUTRA<>UTRA aSRVCC testcase 13.4.3.10	11.5.0	11.6.0
2014-12	RAN#66	R5s141105	2462	-	LTE TDD/UTRA FDD:Addition of EUTRA<>UTRA aSRVCC testcase 13.4.3.14	11.5.0	11.6.0
2014-12	RAN#66	R5s141107	2463	-	LTE TDD/UTRA FDD:Addition of EUTRA<>UTRA aSRVCC testcase 13.4.3.16	11.5.0	11.6.0
2014-12	RAN#66	R5s141109	2464	-	LTE_TDD: Addition of GCF WI-178 LTE Advanced eMBMS-SC test case 17.4.1	11.5.0	11.6.0
2014-12	RAN#66	R5s141111	2465	-	LTE_TDD : Addition of LTE-A eMBMS-SC test case 17.4.1a	11.5.0	11.6.0
2014-12	RAN#66	R5s141132	2466	-	Correction of GCF WI-162 LTE-A Carrier Aggregation test case 8.4.2.7.1 and 8.4.2.7.2 in Band29	11.5.0	11.6.0

Date	TSG#	TSG Doc.	CR	Rev	Subject/Comment	Old	New
2014-12	RAN#66	R5s141137	2467	-	Correction to GCF WI-087 EUTRA EMM testcase 9.2.3.3.5	11.5.0	11.6.0
2014-12	RAN#66	R5s141145	2468	-	Corrections for 2nd PDN handling in 36.523-3 test model	11.5.0	11.6.0
2014-12	RAN#66	R5s141146	2469	-	Corrections to GCF WI-172 EUTRA aSRVCC<>GERAN test case 13.4.3.30	11.5.0	11.6.0
2014-12	RAN#66	R5s141149	2470	-	Correction to the Multiple PDN handling during initial registration	11.5.0	11.6.0
2014-12	RAN#66	R5s141157	2471	-	Correction of GCF WI-086 EUTRA<>UTRA SRVCC test case 13.4.3.2	11.5.0	11.6.0
2014-12	RAN#66	R5s141158	2472	-	Correction to GERAN postamble function f_GERAN_SwitchPowerOff()	11.5.0	11.6.0
2014-12	RAN#66	R5s141160	2473	-	Correction to Rel-11 eMBMS-SC test cases 17.4.1 + 17.4.1a	11.5.0	11.6.0
2014-12	RAN#66	R5s141161	2474	-	Correction to GCF WI-179 EUTRA NIMTC test case 10.5.4	11.5.0	11.6.0
2014-12	RAN#66	R5s141164	2475	-	Correction to f_UTRAN_CellInfo_SetPLMNIdentity for Band VI	11.5.0	11.6.0
2014-12	RAN#66	R5s141165	2476	-	LTE_TDD: Addition of Rel-11 LTE-A felCIC test case 8.2.2.8	11.5.0	11.6.0
2014-12	RAN#66	R5s141167	2477	-	Addition of Rel-11 LTE-A eMDT test case 8.6.8.1	11.5.0	11.6.0
2014-12	RAN#66	R5s141169	2478	-	LTE_TDD : Addition of Rel-11 LTE-A eMDT test case 8.6.8.1	11.5.0	11.6.0
2014-12	RAN#66	R5s141171	2479	-	Addition of Rel-11 LTE-A eMDT test case 8.6.8.2	11.5.0	11.6.0
2014-12	RAN#66	R5s141173	2480	-	LTE_TDD: Addition of Rel-11 LTE-A eMDT test case 8.6.8.2	11.5.0	11.6.0
2014-12	RAN#66	R5s141175	2481	-	Addition of Rel-11 LTE-A eMDT test case 8.6.8.3	11.5.0	11.6.0
2014-12	RAN#66	R5s141177	2482	-	LTE_TDD: Addition of Rel-11 LTE-A eMDT test case 8.6.8.3	11.5.0	11.6.0
2014-12	RAN#66	R5s141179	2483	-	Addition of Rel-11 LTE-A eMDT test case 8.6.2.3a	11.5.0	11.6.0
2014-12	RAN#66	R5s141182	2484	-	LTE_TDD: Addition of Rel-11 LTE-A eMDT test case 8.6.2.3a	11.5.0	11.6.0
2014-12	RAN#66	R5s141189	2485	-	Addition of Rel-11 LTE-A eMDT test case 8.6.6.7	11.5.0	11.6.0
2014-12	RAN#66	R5s141191	2486	-	LTE_TDD: Addition of Rel-11 LTE-A eMDT test case 8.6.6.7	11.5.0	11.6.0
2014-12	RAN#66	R5s141193	2487	-	Addition of Rel-11 LTE-A eMDT test case 8.6.6.5	11.5.0	11.6.0
2014-12	RAN#66	R5s141195	2488	-	LTE_TDD: Addition of Rel-11 LTE-A eMDT test case 8.6.6.5	11.5.0	11.6.0
2014-12	RAN#66	R5s141203	2489	-	Correction to function fl_CheckTimingInfoOneTTI	11.5.0	11.6.0
2014-12	RAN#66	R5s141204	2490	-	Correction to the template cs_UE_CapabilityEnqAll	11.5.0	11.6.0
2014-12	RAN#66	R5s141205	2491	-	Correction to EUTRA SRVCC Testcases 13.4.3.4 and 13.4.3.5	11.5.0	11.6.0
2014-12	RAN#66	R5s141206	2492	-	Correction to GCF WI-154 IMS Emergency TCs 8.1.2.11	11.5.0	11.6.0
2014-12	RAN#66	R5s141211	2493	-	Correction to GCF WI-082 EMM test case 9.2.1.1.7	11.5.0	11.6.0
2014-12	RAN#66	R5s141213	2494	-	LTE_TDD: Correction to WI-091 testcase 8.2.1.5 and 8.2.1.6	11.5.0	11.6.0
2014-12	RAN#66	R5s141214	2495	-	Addition of GCF WI-179 EUTRA NIMTC Testcase 6.1.1.7a	11.5.0	11.6.0
2014-12	RAN#66	R5s141218	2496	-	Correction to SRVCC and aSRVCC failure test cases	11.5.0	11.6.0
2014-12	RAN#66	R5s141220	2497	-	Correction to f_UTRAN_UE_CapabilityInformation() function	11.5.0	11.6.0
2014-12	RAN#66	R5-145714	2303	-	Band 30: Guidance on test execution	11.6.0	12.0.0
2014-12	RAN#66	RP-142065	2498	-	CR to 36.523-3: Add new verified and e-mail agreed TTCN test	11.6.0	12.0.0
2015-03	RAN#67	R5-150123	2499	-	cases in the TC lists in 36.523-3 (prose), Annex A Routine maintenance for TS 36.523-3	12.0.0	12.1.0
2015-03	RAN#67	R5-150356	2500	-	rSRVCC Test Model	12.0.0	12.1.0
2015-03	RAN#67	RP-150334	2625	-	CR to 36.523-3: Add new verified and e-mail agreed TTCN test	12.0.0	12.1.0
2015-03	RAN#67	R5s140966	2501	-	cases in the TC lists in 36.523-3 (prose), Annex A  Correction to GCF WI-177 EUTRA MDT Test cases 8.6.4.5	12.0.0	12.1.0

Date	TSG #	TSG Doc.	CR	Rev	Subject/Comment	Old	New
2015-03	RAN#67	R5s141159	2502	-	Correction to test case 9.1.5.1, function fl_TC_9_1_5_1_Body() in NAS_EMMInformation.ttcn	12.0.0	12.1.0
2015-03	RAN#67	R5s141198	2503	-	Addition of Rel-11 LTE-A eMDT test case 8.6.4.8	12.0.0	12.1.0
2015-03	RAN#67	R5s141200	2504	-	LTE_TDD: Addition of Rel-11 LTE-A eMDT test case 8.6.4.8	12.0.0	12.1.0
2015-03	RAN#67	R5s141219	2505	-	Corrrection to function f_GERAN_CreatePhyCombinedCellControlCh	12.0.0	12.1.0
2015-03	RAN#67	R5s141228	2506	-	Addition of Rel-11 EUTRA RRC eMDT test case 8.6.2.10	12.0.0	12.1.0
2015-03	RAN#67	R5s141230	2507	-	LTE_TDD: Addition of Rel-11 EUTRA RRC eMDT test case 8.6.2.10	12.0.0	12.1.0
2015-03	RAN#67	R5s141233	2508	-	Addition of GCF WI-162 EUTRA RRC Carrier Aggregation test case 8.2.4.16.1	12.0.0	12.1.0
2015-03	RAN#67	R5s141235	2509	-	Addition of GCF WI-162 LTE-A Carrier Aggregation RRC test case 8.2.4.16.2	12.0.0	12.1.0
2015-03	RAN#67	R5s141239	2510	-	LTE_TDD: Addition of GCF WI-191 LTE-A additional special subframe configuration test case 7.1.3.13	12.0.0	12.1.0
2015-03	RAN#67	R5s141241	2511	-	Correction to common function  f_GetTestcaseAttrib_DICcchMsgInSeparateMacPdu() for eMDT  test cases	12.0.0	12.1.0
2015-03	RAN#67	R5s141245	2512	-	Addition of LTE-A Carrier Aggregation test case 8.2.4.23.2	12.0.0	12.1.0
2015-03	RAN#67	R5s141247	2513	-	Addition of LTE-A (Rel-11) Carrier Aggregation test case 8.2.2.5.3	12.0.0	12.1.0
2015-03	RAN#67	R5s141249	2514	-	Addition of LTE-A (Rel-11) Carrier Aggregation test case 8.2.4.17.3	12.0.0	12.1.0
2015-03	RAN#67	R5s141251	2515	-	Addition of LTE-A (Rel-11) Carrier Aggregation test case 8.2.4.21.3	12.0.0	12.1.0
2015-03	RAN#67	R5s141253	2516	-	Addition of LTE-A (Rel-11) Carrier Aggregation test case 8.3.1.17.3	12.0.0	12.1.0
2015-03	RAN#67	R5s141255	2517	-	Addition of LTE-A (Rel-11) Carrier Aggregation test case 8.3.1.18.3	12.0.0	12.1.0
2015-03	RAN#67	R5s141257	2518	-	Addition of LTE-A (Rel-11) Carrier Aggregation test case 8.3.1.22.3	12.0.0	12.1.0
2015-03	RAN#67	R5s141259	2519	-	Addition of LTE-A (Rel-11) Carrier Aggregation test case 8.5.1.7.3	12.0.0	12.1.0
2015-03	RAN#67	R5s141261	2520	-	Addition of LTE-A (Rel-11) Carrier Aggregation test case 8.2.2.3.3	12.0.0	12.1.0
2015-03	RAN#67	R5s141263	2521	-	Addition of LTE-A (Rel-11) Carrier Aggregation test case 8.2.2.4.3	12.0.0	12.1.0
2015-03	RAN#67	R5s141265	2522	-	Addition of LTE-A (Rel-11) Carrier Aggregation test case 8.2.4.23.3	12.0.0	12.1.0
2015-03	RAN#67	R5s141267	2523	-	LTE_TDD: Addition of GCF WI-156 MFBI Idle Mode test case 6.1.2.21	12.0.0	12.1.0
2015-03	RAN#67	R5s141269	2524	-	LTE_TDD: Addition of LTE-A Enhanced Minimization of Drive Tests (eMDT) Testcase 8.6.11.1	12.0.0	12.1.0
2015-03	RAN#67	R5s141271	2525	-		12.0.0	12.1.0
2015-03	RAN#67	R5s141275	2526	-	Addition of LTE-A Carrier Aggregation test case 8.2.4.23.1	12.0.0	12.1.0
2015-03	RAN#67	R5s141277	2527	-	LTE_TDD : Correction to GCF WI-086 EUTRA RRC test case 8.1.3.7	12.0.0	12.1.0
2015-03	RAN#67	R5s141278	2528	-	Addition of Rel-11 LTE-A Carrier Aggregation MAC test case 7.1.9.1.3	12.0.0	12.1.0
2015-03	RAN#67	R5s141280	2529	-	Addition of Rel-11 LTE-A Carrier Aggregation RRC test case 8.2.4.16.3	12.0.0	12.1.0
2015-03	RAN#67	R5s141282	2530	-	Addition of Rel-11 LTE-A Carrier Aggregation test case 8.2.4.18.3	12.0.0	12.1.0
2015-03	RAN#67	R5s141284	2531	-	Addition of Rel-11 LTE-A Carrier Aggregation test case 8.2.4.20.3	12.0.0	12.1.0
2015-03	RAN#67	R5s141288	2532	-	Addition of LTE-A (Rel-11) CA Handover from UTRAN test case 8.4.2.7.3	12.0.0	12.1.0
2015-03	RAN#67	R5s141292	2533	-	Addition of Rel-11 LTE-A eMDT test case 8.6.2.12	12.0.0	12.1.0
2015-03	RAN#67	R5s141294	2534	-	LTE_TDD: Addition of Rel-11 LTE-A eMDT test case 8.6.2.12	12.0.0	12.1.0
2015-03	RAN#67	R5s141297	2535	-	Addition of Rel-11 LTE-A eMDT test case 8.6.4.9	12.0.0	12.1.0
2015-03	RAN#67	R5s141299	2536	-	LTE_TDD: Addition of Rel-11 LTE-A eMDT test case 8.6.4.9	12.0.0	12.1.0
2015-03	RAN#67	R5s141301	2537	-	Addition of Rel-11 LTE-A eMDT test case 8.6.6.6	12.0.0	12.1.0

Date	TSG #	TSG Doc.	CR	Rev	Subject/Comment	Old	New
2015-03	RAN#67	R5s141303	2538	-	LTE_TDD: Addition of Rel-11 LTE-A eMDT test case 8.6.6.6	12.0.0	12.1.0
2015-03	RAN#67	R5s141305	2539	-	Addition of Rel-11 LTE-A eMDT test case 8.6.8.5	12.0.0	12.1.0
2015-03	RAN#67	R5s141307	2540	-	Addition of Rel-11 LTE-A eMDT test case 8.6.8.6	12.0.0	12.1.0
2015-03	RAN#67	R5s141309	2541	-	LTE_TDD: Addition of Rel-11 LTE-A eMDT test case 8.6.8.6	12.0.0	12.1.0
2015-03	RAN#67	R5s141311	2542	-	Addition of Rel-11 LTE-A eMDT test case 8.6.2.11	12.0.0	12.1.0
2015-03	RAN#67	R5s141313	2543	-	LTE_TDD: Addition of Rel-11 LTE-A eMDT test case 8.6.2.11	12.0.0	12.1.0
2015-03	RAN#67	R5s141317	2544	-	Correction to GCF WI-081 EUTRA RRC test case 8.5.1.4 and WI-082 EMM test case 9.2.3.1.9a	12.0.0	12.1.0
2015-03	RAN#67	R5s141319	2545	-	Addition of LTE-A Carrier Aggregation test case 8.2.4.23.1	12.0.0	12.1.0
2015-03	RAN#67	R5s141324	2546	-	Correction to function fl_IP_AddrServers_Stop	12.0.0	12.1.0
2015-03	RAN#67	R5s141325	2547	-	Correction to Importing of Parameters in UTRAN_RAB_Functions for LTE, POS and IMS test suites	12.0.0	12.1.0
2015-03	RAN#67	R5s141327	2548	-	Correction to GCF WI-082 EUTRA ESM Test cases 10.4.1	12.0.0	12.1.0
2015-03	RAN#67	R5s141331	2549	-	LTE_TDD : Correction to EUTRA MAC TDD-SSC test cases 7.1.3.12, 7,1,3,12a, 7.1.3.13, 7.1.3.13a	12.0.0	12.1.0
2015-03	RAN#67	R5s141332	2550	-	Correction to common function f_GERAN_SwitchPowerOff()	12.0.0	12.1.0
2015-03	RAN#67	R5s141334	2551	-	Correction to WI-086 EUTRA Multi-layer test cases 13.1.2, 13.1.2a, 13.1.3, 13.1.15	12.0.0	12.1.0
2015-03	RAN#67	R5s141338	2552	-	Correction of LTE-A Carrier Aggregation test cases 8.3.1.18.x	12.0.0	12.1.0
2015-03	RAN#67	R5s141339	2553	-	Addition of GCF WI-154 IMS Emergency Call test case 11.2.3	12.0.0	12.1.0
2015-03	RAN#67	R5s141345	2554	-	Correction of GCF WI-154 IMS Emergency Call over EPS test case 11.2.1	12.0.0	12.1.0
2015-03	RAN#67	R5s141349	2555	-	Correction to f_EUTRA_CA_InitFrequenciesInterBand() function for CA_3A-7A_Rev band combination	12.0.0	12.1.0
2015-03	RAN#67	R5s141352	2556	-	Correction of GCF WI-178 LTE-A eMBMS-SC test case 17.4.3	12.0.0	12.1.0
2015-03	RAN#67	R5s141354	2557	-	Correction of GCF WI-178 LTE-A eMBMS-SC test case 17.4.7	12.0.0	12.1.0
2015-03	RAN#67	R5s141358	2558	-	Correction of GCF WI-178 LTE-A eMBMS-SC test case 17.4.1	12.0.0	12.1.0
2015-03	RAN#67	R5s141361	2559	-	Correction to EUTRA multilayer aSRVCC test case 13.4.3.28	12.0.0	12.1.0
2015-03	RAN#67	R5s141362	2560	-	Correction to EUTRA bSRVCC testcases 13.4.3.19	12.0.0	12.1.0
2015-03	RAN#67	R5s141363	2561	-	Correction to function f_SS_HS_DSCH_PDSCH_Cfg_DPCH_Modify_TDD	12.0.0	12.1.0
2015-03	RAN#67	R5s141364	2562	-	Correction of GCF WI-178 LTE-A eMBMS-SC test case 17.4.2	12.0.0	12.1.0
2015-03	RAN#67	R5s141365	2563	-	LTE_TDD : Correction to Multilayer test case 13.4.2.4	12.0.0	12.1.0
2015-03	RAN#67	R5s141366	2564	-	Correction of GCF WI-150 MFBI Testcase 6.1.2.20	12.0.0	12.1.0
2015-03	RAN#67	R5s141367	2565	-	Correction of QCI value in EPS bearer context no.2	12.0.0	12.1.0
2015-03	RAN#67	R5s141368	2566	-	Addition of Rel-8 EUTRA Idle Mode LTE<>GERAN test case 6.2.3.29	12.0.0	12.1.0
2015-03	RAN#67	R5s141371	2567	-	Correction to LTE-A CA test cases 8.2.4.16.x, 8.2.4.18.3 and 8.2.4.20.3	12.0.0	12.1.0
2015-03	RAN#67	R5s141372	2568	-	Correction to EUTRA<>UTRA bSRVCC testcase 13.4.3.20	12.0.0	12.1.0
2015-03	RAN#67	R5s141373	2569	-	Correction to LTE-A CA test case 7.1.9.1.3	12.0.0	12.1.0
2015-03	RAN#67	R5s141374	2570	-	Correction to GCF WI-164 eMBMS test case 17.1.3	12.0.0	12.1.0
2015-03	RAN#67	R5s141375	2571	-	Addition of GCF WI-103 ESM test case 10.4.2	12.0.0	12.1.0
2015-03	RAN#67	R5s141384	2572	-	Correction to LTE-GERAN aSRVCC test cases 13.4.3.26 & 13.4.3.28	12.0.0	12.1.0
2015-03	RAN#67	R5s141385	2573	-	LTE_TDD : Addition of GCF WI-172 LTE-GERAN aSRVCC test case 13.4.3.26	12.0.0	12.1.0
2015-03	RAN#67	R5s141387	2574	-	LTE_TDD : Addition of GCF WI-172 LTE-GERAN aSRVCC test case 13.4.3.28	12.0.0	12.1.0

Date	TSG #	TSG Doc.	CR	Rev	Subject/Comment	Old	New
2015-03	RAN#67	R5s141389	2575	-	Corrections to coordinate XID and IPv6 procedures	12.0.0	12.1.0
2015-03	RAN#67	R5s141393	2576	-	Correction to multilayer bSRVCC test case 13.4.3.21	12.0.0	12.1.0
2015-03	RAN#67	R5s141394	2577	-	Correction to EUTRA RRC Inter-mode test case 8.2.4.15a	12.0.0	12.1.0
2015-03	RAN#67	R5s141395	2578	-	Addition of Rel-11 LTE-A CA MAC test case 7.1.3.11.3	12.0.0	12.1.0
2015-03	RAN#67	R5s141397	2579	-	LTE_TDD: Addition of Rel-11 LTE-A eMDT test case 8.6.8.5	12.0.0	12.1.0
2015-03	RAN#67	R5s141399	2580	-	Corrections to IMS emergency call test case 11.2.5	12.0.0	12.1.0
2015-03	RAN#67	R5s141400	2581	-	Correction to GCF WI-082 SMS over SGs test cases 11.1.3, 11.1.4, 11.1.5, 11.1.6	12.0.0	12.1.0
2015-03	RAN#67	R5s150001	2582	-	Updates to multi-PDNs implementation for CDMA2000-related procedures	12.0.0	12.1.0
2015-03	RAN#67	R5s150003	2583	-	Addition of Rel-8 EUTRA Idle Mode LTE<>GERAN test case 6.2.3.26	12.0.0	12.1.0
2015-03	RAN#67	R5s150005	2584	-	Addition of EMM test case 9.2.1.1.29	12.0.0	12.1.0
2015-03	RAN#67	R5s150007	2585	-	LTE_TDD: Addition of LTE-A Carrier Aggregation MAC test case 7.1.9.1.2	12.0.0	12.1.0
2015-03	RAN#67	R5s150009	2586	-	Correction to GCF WI-086 EMM test case 9.2.3.3.1	12.0.0	12.1.0
2015-03	RAN#67	R5s150010	2587	-	Correction to GCF WI-081 Idle mode test cases 6.1.1.4, 6.1.1.6 and 6.1.1.6a.	12.0.0	12.1.0
2015-03	RAN#67	R5s150019	2588	-	Correction to LTE-GERAN test case 6.2.3.1a	12.0.0	12.1.0
2015-03	RAN#67	R5s150026	2589	-	Correction of GCF WI-178 LTE-A eMBMS-SC test case 17.4.1, 17.4.1a, 17.4.3, 17.4.3a 17.4.4	12.0.0	12.1.0
2015-03	RAN#67	R5s150031	2590	-	Corrections for LTE test case execution with IMS-enabled device	12.0.0	12.1.0
2015-03	RAN#67	R5s150034	2591	-	Correction to EUTRA test cases 8.2.4.14a and 8.2.4.15	12.0.0	12.1.0
2015-03	RAN#67	R5s150036	2592	-	Corrections for eMDT test case 8.6.2.3a and 8.6.2.10	12.0.0	12.1.0
2015-03	RAN#67	R5s150037	2593	-	Correction to LTE-A Carrier Aggregation Enhancement test cases	12.0.0	12.1.0
2015-03	RAN#67	R5s150038	2594	-	Implementation of Prose CR R5-145793	12.0.0	12.1.0
2015-03	RAN#67	R5s150053	2595	-	Corrections to IMS emergency call test case 11.2.3	12.0.0	12.1.0
2015-03	RAN#67	R5s150057	2596	-	Corrections to EUTRA Testcases with IMS enabled UE	12.0.0	12.1.0
2015-03	RAN#67	R5s150062	2597	-	Addition of EUTRA DRX Testcase 7.1.6.3	12.0.0	12.1.0
2015-03	RAN#67	R5s150066	2598	-	LTE_TDD:Addition of EUTRA DRX Testcase 7.1.6.3	12.0.0	12.1.0
2015-03	RAN#67	R5s150070	2599	-	Correction to GCF WI-162 LTE-A CA test cases 7.1.9.1.x	12.0.0	12.1.0
2015-03	RAN#67	R5s150071	2600	-	Correction to GCF WI-087 EUTRA EMM test case 9.2.1.2.1b	12.0.0	12.1.0
2015-03	RAN#67	R5s150074	2601	-	Correction for IP_PTC for IMS-enabled UEs	12.0.0	12.1.0
2015-03	RAN#67	R5s150076	2602	-	Addition of Rel-11 LTE-A eMDT test case 8.6.4.10	12.0.0	12.1.0
2015-03	RAN#67	R5s150078	2603	-	LTE_TDD: Addition of Rel-11 LTE-A eMDT test case 8.6.4.10	12.0.0	12.1.0
2015-03	RAN#67	R5s150081	2604	-	Correction to GCF WI-159 LTE<> 1xRTT testcase 13.4.4.1	12.0.0	12.1.0
2015-03	RAN#67	R5s150082	2605	-	Multi-PDN related correction to EUTRA RRC test case 8.1.2.8	12.0.0	12.1.0
2015-03	RAN#67	R5s150089	2606	-	Correction of GCF WI-178 LTE Advanced eMBMS-SC test case 17.4.2 & 17.4.2a	12.0.0	12.1.0
2015-03	RAN#67	R5s150090	2607	-	Correction of GCF WI-178 LTE Advanced eMBMS-SC test case 17.4.7	12.0.0	12.1.0
2015-03	RAN#67	R5s150092	2608	-	Addition of RFT-117 EUTRA MFBI Testcase 6.2.3.35	12.0.0	12.1.0
2015-03	RAN#67	R5s150096	2609	-	LTE_TDD: Addition of LTE-A Carrier Aggregation test case 8.2.2.4.3	12.0.0	12.1.0
2015-03	RAN#67	R5s150098	2610	-	LTE_TDD: Addition of LTE-A Carrier Aggregation test case 8.2.2.5.3	12.0.0	12.1.0
2015-03	RAN#67	R5s150100	2611	-	LTE_TDD:Addition of LTE-A Carrier Aggregation test case 8.2.4.18.3	12.0.0	12.1.0

2015-03 RANN67 R5s150102 2613 . LTE_TDD: Addition of LTE-A Carrier Aggregation test case 12.0.0 12.1.0 12.	Date	TSG #	TSG Doc.	CR	Rev	Subject/Comment	Old	New
2015-03   RANNef7   R6s150104   2613	2015-03	RAN#67	R5s150102	2612	-		12.0.0	12.1.0
2015-03   RANN67   R5s150108   2614	2015-03	RAN#67	R5s150104	2613	-	LTE_TDD: Addition of LTE-A Carrier Aggregation test case	12.0.0	12.1.0
2015-03 RANNe67 Rs5150113 2616 - LTE_TDD:Addition of LTE-A Carrier Aggregation MAC test case (2.0.0 12.1.0	2015-03	RAN#67	R5s150106	2614	-	LTE_TDD: Addition of LTE-A Carrier Aggregation test case	12.0.0	12.1.0
2015-03 RANN67 RSs150113 2616	2015-03	RAN#67	R5s150108	2615	-	LTE_TDD:Addition of LTE-A Carrier Aggregation test case	12.0.0	12.1.0
2015-03   RAN#67   R6s150118   2617   Further correction for LTE TC execution with IMS-enabled devices   12.0.0   12.1.0   2015-03   RAN#67   R6s150112   2618   LTE_TDD: Addition of Rel-11 LTE_CA_enh test case 8.4.2.7.3   12.0.0   12.1.0   2015-03   RAN#67   R6s150122   2619   Addition of GEA4 and A5/4 ciphering algorithms   12.0.0   12.1.0   2015-03   RAN#67   R6s150122   2620   Correction of GCF WI-87 EUTRA-GERAN Testcase 6.2.3.28   12.0.0   12.1.0   2015-03   RAN#67   R6s150132   2621   Correction of GCF WI-87 EUTRA-GERAN Testcase 6.2.3.29   12.0.0   12.1.0   13.4.3.9   1	2015-03	RAN#67	R5s150113	2616	-	LTE_TDD: Addition of LTE-A Carrier Aggregation MAC test case	12.0.0	12.1.0
2015-03   RAN#67   R5s150121   2619   - Addition of GEA4 and A5/4 ciphering algorithms   12.0.0   12.1.0   12.1.0   2015-03   RAN#67   R5s150122   2620   - Correction of GCF WI-87 EUTRA<->GERAN Testcase 6.2.3.28   12.0.0   12.1.0   12.1.0   2015-03   RAN#67   R5s150123   2621   - Correction of GCF WI-87 EUTRA<->GERAN Testcase 6.2.3.29   12.0.0   12.1.0   12.	2015-03	RAN#67	R5s150118	2617	-		12.0.0	12.1.0
2015-03 RAN#67 R5s150122 2620 - Correction of GCF WI-87 EUTRA → GERAN Testcase 6.2.3.28   12.0.0   12.1.0   22.2.0   22.1.0   22.1.0   22.2.0   22.2.0   22.2.0   22.2.0   22.2.0   22	2015-03	RAN#67	R5s150119	2618	-	LTE_TDD: Addition of Rel-11 LTE_CA_enh test case 8.4.2.7.3	12.0.0	12.1.0
2015-03 RAN#67 R5s150123 2621 - Correction of GCF WI-87 EUTRA->GERAN Testcase 6.2.3.29 12.0.0 12.1.0 2015-03 RAN#67 R5s150133 2622 - LTE_TDD-Addition of GCF WI-172 TD_LTE->TDSCDMA Testcase 12.0.0 12.1.0 13.4.3.9 12.10 13.4.3.1 12.1.0 12.2.0 12.2.0 12.1.0 12.2.0 12.2.0 12.1.0 12.2.0 12.2.0 12.1.0 12.2.0 12.2.0 12.1.0 12.2.0 12.2.0 12.1.0 12.2.0 12.2.0 12.1.0 12.2.0 12.2.0 12.1.0 12.2.0 12.2.0 12.1.0 12.2.0 12.2.0 12.1.0 12.2.0 12.2.0 12.1.0 12.2.0 12.2.0 12.2.0 12.1.0 12.2.0 12.2.0 12.2.0 12.1.0 12.2.	2015-03	RAN#67	R5s150121	2619	-	Addition of GEA4 and A5/4 ciphering algorithms	12.0.0	12.1.0
LTE_TDD:Addition of GCF WI-172 TD_LTE<>TDSCDMA Testcase   12.0.0   12.1.0	2015-03	RAN#67	R5s150122	2620	-	Correction of GCF WI-87 EUTRA<>GERAN Testcase 6.2.3.28	12.0.0	12.1.0
13.4.3.9   13.4.3.9   13.4.3.9   13.4.3.9   13.4.3.11   13.4.3.11   13.4.3.11   13.4.3.13   13.4.3.	2015-03	RAN#67	R5s150123	2621	-	Correction of GCF WI-87 EUTRA<>GERAN Testcase 6.2.3.29	12.0.0	12.1.0
2015-03   RANW67   R5s150135   2623     LTE_TDD:Addition of GCF WI-172 TD_LTE<>TDSCDMA Testcase   12.0.0   12.1.0   13.4.3.1	2015-03	RAN#67	R5s150133	2622	-		12.0.0	12.1.0
2015-03   RAN#68   R5s150137   2624   LTE_TDD:Addition of GCF WI-172 TD_LTE<>TDSCDMA Testcase   12.0.0   12.1.0   13.4.3.13	2015-03	RAN#67	R5s150135	2623	-	LTE_TDD:Addition of GCF WI-172 TD_LTE<>TDSCDMA Testcase	12.0.0	12.1.0
2015-06   RAN#68   R5-151103   2627   Sand 32 - Guidance on LTE test execution   12.1.0   12.2.0   12.2.0   2015-06   RAN#68   R5-151150   2628   Update execution guidelines for MFBI test case 6.1.2.20   12.1.0   12.2.0   2015-06   RAN#68   R5-151792   2626   1 Routine maintenance for TS 36.523-3   12.1.0   12.2.0   2015-06   RAN#68   R5-151792   2626   1 Routine maintenance for TS 36.523-3   12.1.0   12.2.0   2015-06   RAN#68   R5-151792   2626   1 Routine maintenance for TS 36.523-3   12.1.0   12.2.0   2015-06   RAN#68   - 2631   - CR to 36.523-3: Add new verified and e-mail agreed TTCN test cases in the TO lists in 36.523-3 (prose), Annex A   12.1.0   12.2.0   2015-06   RAN#68   R5-150064   2632   - Addition of EUTRA DRX Testcase 7.1.6.4   12.1.0   12.2.0   2015-06   RAN#68   R5-150072   2634   - Addition of EUTRA DRX Testcase 7.1.6.4   12.1.0   12.2.0   2015-06   RAN#68   R5-150075   2635   - Corrections for eMBMS_SC test case 17.4.7   12.1.0   12.2.0   2015-06   RAN#68   R5-150094   2636   - Addition of PTCRB RFT-119 EUTRA Idle Mode test case 6.1.1.9   12.1.0   12.2.0   2015-06   RAN#68   R5-150124   2637   - LTE_TDD: Addition of Rel-11 LTE_CA_enh test case 8.2.4.21.3   12.1.0   12.2.0   2015-06   RAN#68   R5-150126   2638   - LTE_TDD: Addition of Rel-11 LTE_CA_enh test case 8.2.4.21.3   12.1.0   12.2.0   2015-06   RAN#68   R5-150126   2638   - LTE_TDD: Addition of Rel-11 LTE_CA_enh test case 8.2.4.23.3   12.1.0   12.2.0   2015-06   RAN#68   R5-150126   2638   - LTE_TDD: Addition of LTE-A Carrier Aggregation test case   12.1.0   12.2.0   2015-06   RAN#68   R5-150128   2639   - LTE_TDD: Addition of EUTRA PLMN Selection Testcase 6.1.1.8   12.1.0   12.2.0   2015-06   RAN#68   R5-150130   2640   - LTE_TDD: Addition of EUTRA PLMN Selection Testcase 6.1.1.8   12.1.0   12.2.0   2015-06   RAN#68   R5-150140   2642   - LTE_TDD: Addition of GCF WI-097 LTE-GERAN test case   12.1.0   12.2.0   2015-06   RAN#68   R5-150140   2642   - LTE_TDD: Addition of GCF WI-097 LTE-GERAN test case   12.1.0   12.2.0   2015-06   RAN	2015-03	RAN#67	R5s150137	2624	-	LTE_TDD:Addition of GCF WI-172 TD_LTE<>TDSCDMA Testcase	12.0.0	12.1.0
2015-06 RAN#68 R5-151677 2629 - Update execution guidelines for CA test case 8.2.4.21.2   12.1.0   12.2.0	2015-06	RAN#68	R5-151103	2627	-		12.1.0	12.2.0
2015-06 RAN#68 R5-151792 2626 1 Routine maintenance for TS 36.523-3 12.1.0 12.2.0 2015-06 RAN#68 - 2631 - CR to 36.523-3: Add new verified and e-mail agreed TTCN test cases in the TC lists in 36.523-3 (prose), Annex A 12.1.0 12.2.0 2015-06 RAN#68 R5s150064 2632 - Addition of EUTRA DRX Testcase 7.1.6.4 12.1.0 12.2.0 2015-06 RAN#68 R5s150068 2633 - LTE_TDD:Addition of EUTRA DRX Testcase 7.1.6.4 12.1.0 12.2.0 2015-06 RAN#68 R5s150072 2634 - Addition of PTCRB RFT-119 EUTRA Idle Mode test case 6.1.1.8 12.1.0 12.2.0 2015-06 RAN#68 R5s150075 2635 - Corrections for eMBMS_SC test case 17.4.7 12.1.0 12.2.0 2015-06 RAN#68 R5s150094 2636 - Addition of PTCRB RFT-119 EUTRA Idle Mode test case 6.1.1.9 12.1.0 12.2.0 2015-06 RAN#68 R5s150124 2637 - LTE_TDD: Addition of Rel-11 LTE_CA_enh test case 8.2.4.21.3 12.1.0 12.2.0 2015-06 RAN#68 R5s150124 2637 - LTE_TDD: Addition of Rel-11 LTE_CA_enh test case 8.2.4.21.3 12.1.0 12.2.0 2015-06 RAN#68 R5s150126 2638 - LTE_TDD: Addition of Rel-11 LTE_CA_enh test case 8.2.4.23.3 12.1.0 12.2.0 2015-06 RAN#68 R5s150126 2638 - LTE_TDD: Addition of Rel-11 LTE_CA_enh test case 8.2.4.23.3 12.1.0 12.2.0 2015-06 RAN#68 R5s150128 2639 - LTE_TDD: Addition of Rel-11 LTE_CA_enh test case 8.2.4.23.3 12.1.0 12.2.0 2015-06 RAN#68 R5s150128 2639 - LTE_TDD: Addition of Rel-11 LTE_CA_enh test case 8.2.4.23.3 12.1.0 12.2.0 2015-06 RAN#68 R5s150130 2640 - LTE_TDD: Addition of LTE-A Carrier Aggregation test case 12.1.0 12.2.0 2015-06 RAN#68 R5s150130 2640 - LTE_TDD: Addition of EUTRA PLMN Selection Testcase 6.1.1.8 12.1.0 12.2.0 2015-06 RAN#68 R5s150130 2640 - LTE_TDD: Addition of EUTRA PLMN Selection Testcase 6.1.1.8 12.1.0 12.2.0 2015-06 RAN#68 R5s150130 2640 - LTE_TDD: Addition of EUTRA PLMN Selection Testcase 6.1.1.8 12.1.0 12.2.0 6.2.3.26, 6.2.3.28, 6.2.3.28 and 6.2.3.29 12.0 12.2.0 12.2.0 8.2.3.26 6.2.3.28 6.2.3.28 and 6.2.3.29 12.0 12.2.0 12.2.0 8.2.3.26 6.2.3.28 6.2.3.28 and 6.2.3.29 12.0 12.2.0 12.2.0 8.2.3.26 6.2.3.28 6.2.3.28 6.2.3.28 6.2.3.28 6.2.3.28 6.2.3.28 6.2.3.28 6.2.3.28 6.2.3.28 6.2.3.28 6.2.	2015-06	RAN#68	R5-151150	2628	-	Update execution guidelines for MFBI test case 6.1.2.20	12.1.0	12.2.0
2015-06 RAN#68 R5s150124 2637 - LTE_TDD: Addition of Rel-11 LTE_CA_enh test case 8.2.4.21.3 12.1.0 12.2.0 2015-06 RAN#68 R5s150126 2638 - LTE_TDD: Addition of Rel-11 LTE_CA_enh test case 8.2.4.21.3 12.1.0 12.2.0 2015-06 RAN#68 R5s150126 2638 - LTE_TDD: Addition of Rel-11 LTE_CA_enh test case 8.2.4.23.3 12.1.0 12.2.0 2015-06 RAN#68 R5s150126 2638 - LTE_TDD: Addition of Rel-11 LTE_CA_enh test case 8.2.4.23.3 12.1.0 12.2.0 2015-06 RAN#68 R5s150126 2638 - LTE_TDD: Addition of Rel-11 LTE_CA_enh test case 6.1.1.8 12.1.0 12.2.0 2015-06 RAN#68 R5s150126 2638 - LTE_TDD: Addition of Rel-11 LTE_CA_enh test case 8.2.4.23.3 12.1.0 12.2.0 2015-06 RAN#68 R5s150126 2638 - LTE_TDD: Addition of Rel-11 LTE_CA_enh test case 8.2.4.23.3 12.1.0 12.2.0 2015-06 RAN#68 R5s150126 2638 - LTE_TDD: Addition of Rel-11 LTE_CA_enh test case 8.2.4.23.3 12.1.0 12.2.0 2015-06 RAN#68 R5s150126 2638 - LTE_TDD: Addition of Rel-11 LTE_CA_enh test case 8.2.4.23.3 12.1.0 12.2.0 2015-06 RAN#68 R5s150126 2638 - LTE_TDD: Addition of Rel-11 LTE_CA_enh test case 8.2.4.23.3 12.1.0 12.2.0 2015-06 RAN#68 R5s150126 2638 - LTE_TDD: Addition of Rel-11 LTE_CA_enh test case 8.2.4.23.3 12.1.0 12.2.0 2015-06 RAN#68 R5s150128 2639 - LTE_TDD: Addition of LTE-A Carrier Aggregation test case 12.1.0 12.2.0 2015-06 RAN#68 R5s150130 2640 - LTE_TDD: Addition of LTE-A Carrier Aggregation test case 12.1.0 12.2.0 2015-06 RAN#68 R5s150130 2640 - LTE_TDD: Addition of EUTRA PLMN Selection Testcase 6.1.1.8 12.1.0 12.2.0 2015-06 RAN#68 R5s150130 2640 - LTE_TDD: Addition of EUTRA PLMN Selection Testcase 6.1.1.8 12.1.0 12.2.0 2015-06 RAN#68 R5s150140 2642 - LTE_TDD: Addition of GCF WI-097 LTE-GERAN test case 12.1.0 12.2.0 6.2.3.26, 6.2.3.28 and 6.2.3.29 2015-06 RAN#68 R5s150143 2644 - LTE_TDD: Addition of GCF WI-097 LTE-GERAN test case 12.1.0 12.2.0 6.2.3.26 RAN#68 R5s150143 2644 - LTE_TDD: Addition of GCF WI-097 LTE-GERAN test case 12.1.0 12.2.0 6.2.3.28 and 6.2.3.29 2015-06 RAN#68 R5s150143 2644 - LTE_TDD: Addition of GCF WI-097 LTE-GERAN test case 12.1.0 12.2.0 6.2.3.28 6.2.3.28 6	2015-06	RAN#68	R5-151677	2629	-	Update execution guidelines for CA test case 8.2.4.21.2	12.1.0	12.2.0
cases in the TC lists in 36,523-3 (prose), Annex A   12.1.0   12.2.0	2015-06	RAN#68	R5-151792	2626	1	Routine maintenance for TS 36.523-3	12.1.0	12.2.0
2015-06   RAN#68   R5s150064   2632   Addition of EUTRA DRX Testcase 7.1.6.4   12.1.0   12.2.0	2015-06	RAN#68	-	2631	-		12.1.0	12.2.0
Corrections for eMBMS_SC test case 17.4.7   12.1.0   12.2.0	2015-06	RAN#68	R5s150064	2632	-		12.1.0	12.2.0
2015-06   RAN#68   R5s150075   2635   Corrections for eMBMS_SC test case 17.4.7   12.1.0   12.2.0	2015-06	RAN#68	R5s150068	2633	-	LTE_TDD:Addition of EUTRA DRX Testcase 7.1.6.4	12.1.0	12.2.0
2015-06   RAN#68   R5s150094   2636   -   Addition of PTCRB RFT-119 EUTRA Idle Mode test case 6.1.1.9   12.1.0   12.2.0	2015-06	RAN#68	R5s150072	2634	-	Addition of PTCRB RFT-119 EUTRA Idle Mode test case 6.1.1.8	12.1.0	12.2.0
2015-06   RAN#68   R5s150124   2637   LTE_TDD: Addition of Rel-11 LTE_CA_enh test case 8.2.4.21.3   12.1.0   12.2.0	2015-06	RAN#68	R5s150075	2635	-	Corrections for eMBMS_SC test case 17.4.7	12.1.0	12.2.0
2015-06 RAN#68 R5s150124 2637 - LTE_TDD: Addition of Rel-11 LTE_CA_enh test case 8.2.4.21.3 12.1.0 12.2.0 2015-06 RAN#68 R5s150126 2638 - LTE_TDD: Addition of Rel-11 LTE_CA_enh test case 8.2.4.23.3 12.1.0 12.2.0 2015-06 RAN#68 R5s150126 2638 - LTE_TDD: Addition of Rel-11 LTE_CA_enh test case 8.2.4.23.3 12.1.0 12.2.0 2015-06 RAN#68 R5s150128 2639 - LTE_TDD: Addition of LTE-A Carrier Aggregation test case 8.2.4.23.3 12.1.0 12.2.0 2015-06 RAN#68 R5s150128 2639 - LTE_TDD: Addition of LTE-A Carrier Aggregation test case 8.2.2.3.3 2015-06 RAN#68 R5s150128 2639 - LTE_TDD: Addition of LTE-A Carrier Aggregation test case 12.1.0 12.2.0 2015-06 RAN#68 R5s150130 2640 - LTE_TDD: Addition of EUTRA PLMN Selection Testcase 6.1.1.8 12.1.0 12.2.0 2015-06 RAN#68 R5s150130 2640 - LTE_TDD: Addition of EUTRA PLMN Selection Testcase 6.1.1.8 12.1.0 12.2.0 2015-06 RAN#68 R5s150139 2641 - Correction of Rel-8 EUTRA Idle Mode LTE<>GERAN test case 12.1.0 12.2.0 2015-06 RAN#68 R5s150140 2642 - LTE_TDD: Addition of GCF WI-097 LTE-GERAN test case 12.1.0 12.2.0 2015-06 RAN#68 R5s150142 2643 - Correction to IMS Emergency Call test cases 11.2.2, 11.2.3 and 8.1.2.12 2015-06 RAN#68 R5s150143 2644 - LTE_TDD: Addition of GCF WI-097 LTE-GERAN test case 12.1.0 12.2.0 6.2.3.28 2015-06 RAN#68 R5s150143 2644 - LTE_TDD: Addition of GCF WI-097 LTE-GERAN test case 12.1.0 12.2.0 6.2.3.28 2015-06 RAN#68 R5s150143 2644 - LTE_TDD: Addition of GCF WI-097 LTE-GERAN test case 12.1.0 12.2.0 6.2.3.29 2015-06 RAN#68 R5s150145 2645 - LTE_TDD: Addition of GCF WI-097 LTE-GERAN test case 12.1.0 12.2.0 6.2.3.29 2015-06 RAN#68 R5s150145 2645 - LTE_TDD: Addition of GCF WI-097 LTE-GERAN test case 12.1.0 12.2.0 6.2.3.29 2015-06 RAN#68 R5s150145 2645 - LTE_TDD: Addition of GCF WI-097 LTE-GERAN test case 12.1.0 12.2.0 6.2.3.29 2015-06 RAN#68 R5s150145 2645 - LTE_TDD: Addition of GCF WI-097 LTE-GERAN test case 12.1.0 12.2.0 6.2.3.29 2015-06 RAN#68 R5s150145 2645 - LTE_TDD: Addition of GCF WI-097 LTE-GERAN test case 12.1.0 12.2.0 6.2.3.29 2015-06 RAN#68 R5s150145 2645 - LTE_TDD:	2015-06	RAN#68	R5s150094	2636	-	Addition of PTCRB RFT-119 EUTRA Idle Mode test case 6.1.1.9	12.1.0	12.2.0
2015-06 RAN#68 R5s150126 2638 - LTE_TDD: Addition of Rel-11 LTE_CA_enh test case 8.2.4.23.3 12.1.0 12.2.0 2015-06 RAN#68 R5s150126 2638 - LTE_TDD: Addition of Rel-11 LTE_CA_enh test case 8.2.4.23.3 12.1.0 12.2.0 2015-06 RAN#68 R5s150128 2639 - LTE_TDD: Addition of LTE-A Carrier Aggregation test case 8.2.4.23.3 12.1.0 12.2.0 2015-06 RAN#68 R5s150128 2639 - LTE_TDD: Addition of LTE-A Carrier Aggregation test case 8.2.2.3.3 2015-06 RAN#68 R5s150130 2640 - LTE_TDD: Addition of EUTRA PLMN Selection Testcase 6.1.1.8 12.1.0 12.2.0 2015-06 RAN#68 R5s150130 2640 - LTE_TDD: Addition of EUTRA PLMN Selection Testcase 6.1.1.8 12.1.0 12.2.0 2015-06 RAN#68 R5s150139 2641 - Correction of Rel-8 EUTRA Idle Mode LTE<>GERAN test cases 12.1.0 12.2.0 2015-06 RAN#68 R5s150140 2642 - LTE_TDD: Addition of GCF WI-097 LTE-GERAN test case 12.1.0 12.2.0 2015-06 RAN#68 R5s150142 2643 - Correction to IMS Emergency Call test cases 11.2.2, 11.2.3 and 8.1.2.12 2015-06 RAN#68 R5s150143 2644 - LTE_TDD: Addition of GCF WI-097 LTE-GERAN test case 12.1.0 12.2.0 2015-06 RAN#68 R5s150143 2644 - LTE_TDD: Addition of GCF WI-097 LTE-GERAN test case 12.1.0 12.2.0 2015-06 RAN#68 R5s150145 2645 - LTE_TDD: Addition of GCF WI-097 LTE-GERAN test case 12.1.0 12.2.0 2015-06 RAN#68 R5s150145 2645 - LTE_TDD: Addition of GCF WI-097 LTE-GERAN test case 12.1.0 12.2.0 2015-06 RAN#68 R5s150145 2645 - LTE_TDD: Addition of GCF WI-097 LTE-GERAN test case 12.1.0 12.2.0 2015-06 RAN#68 R5s150145 2645 - LTE_TDD: Addition of GCF WI-097 LTE-GERAN test case 12.1.0 12.2.0	2015-06	RAN#68	R5s150124	2637	-	LTE_TDD: Addition of Rel-11 LTE_CA_enh test case 8.2.4.21.3	12.1.0	12.2.0
2015-06 RAN#68 R5s150126 2638 - LTE_TDD: Addition of Rel-11 LTE_CA_enh test case 8.2.4.23.3 12.1.0 12.2.0 2015-06 RAN#68 R5s150128 2639 - LTE_TDD: Addition of LTE-A Carrier Aggregation test case 12.1.0 12.2.0 2015-06 RAN#68 R5s150128 2639 - LTE_TDD: Addition of LTE-A Carrier Aggregation test case 12.1.0 12.2.0 2015-06 RAN#68 R5s150128 2640 - LTE_TDD: Addition of EUTRA PLMN Selection Testcase 6.1.1.8 12.1.0 12.2.0 2015-06 RAN#68 R5s150130 2640 - LTE_TDD: Addition of EUTRA PLMN Selection Testcase 6.1.1.8 12.1.0 12.2.0 2015-06 RAN#68 R5s150139 2641 - Correction of Rel-8 EUTRA Idle Mode LTE<>GERAN test cases 12.1.0 12.2.0 2015-06 RAN#68 R5s150140 2642 - LTE_TDD: Addition of GCF WI-097 LTE-GERAN test case 12.1.0 12.2.0 2015-06 RAN#68 R5s150142 2643 - Correction to IMS Emergency Call test cases 11.2.2, 11.2.3 and 12.1.0 12.2.0 2015-06 RAN#68 R5s150143 2644 - LTE_TDD: Addition of GCF WI-097 LTE-GERAN test case 12.1.0 12.2.0 2015-06 RAN#68 R5s150143 2644 - LTE_TDD: Addition of GCF WI-097 LTE-GERAN test case 12.1.0 12.2.0 2015-06 RAN#68 R5s150145 2645 - LTE_TDD: Addition of GCF WI-097 LTE-GERAN test case 12.1.0 12.2.0 2015-06 RAN#68 R5s150145 2645 - LTE_TDD: Addition of GCF WI-097 LTE-GERAN test case 12.1.0 12.2.0 2015-06 RAN#68 R5s150145 2645 - LTE_TDD: Addition of GCF WI-097 LTE-GERAN test case 12.1.0 12.2.0	2015-06	RAN#68	R5s150124	2637	-	LTE_TDD: Addition of Rel-11 LTE_CA_enh test case 8.2.4.21.3	12.1.0	12.2.0
2015-06 RAN#68 R5s150128 2639 - LTE_TDD: Addition of LTE-A Carrier Aggregation test case 8.2.2.3.3  2015-06 RAN#68 R5s150128 2639 - LTE_TDD: Addition of LTE-A Carrier Aggregation test case 12.1.0 12.2.0  2015-06 RAN#68 R5s150130 2640 - LTE_TDD: Addition of EUTRA PLMN Selection Testcase 6.1.1.8 12.1.0 12.2.0  2015-06 RAN#68 R5s150130 2640 - LTE_TDD: Addition of EUTRA PLMN Selection Testcase 6.1.1.8 12.1.0 12.2.0  2015-06 RAN#68 R5s150130 2641 - Correction of Rel-8 EUTRA Idle Mode LTE<>GERAN test cases 12.1.0 12.2.0  2015-06 RAN#68 R5s150140 2642 - LTE_TDD: Addition of GCF WI-097 LTE-GERAN test case 12.1.0 12.2.0  2015-06 RAN#68 R5s150142 2643 - Correction to IMS Emergency Call test cases 11.2.2, 11.2.3 and 12.1.0 12.2.0  2015-06 RAN#68 R5s150143 2644 - LTE_TDD: Addition of GCF WI-097 LTE-GERAN test case 12.1.0 12.2.0  8.1.2.12 LTE_TDD: Addition of GCF WI-097 LTE-GERAN test case 12.1.0 12.2.0  8.1.2.12 LTE_TDD: Addition of GCF WI-097 LTE-GERAN test case 12.1.0 12.2.0  8.1.2.12 LTE_TDD: Addition of GCF WI-097 LTE-GERAN test case 12.1.0 12.2.0  8.1.2.12 LTE_TDD: Addition of GCF WI-097 LTE-GERAN test case 12.1.0 12.2.0  8.1.2.12 LTE_TDD: Addition of GCF WI-097 LTE-GERAN test case 12.1.0 12.2.0  8.1.2.12 LTE_TDD: Addition of GCF WI-097 LTE-GERAN test case 12.1.0 12.2.0	2015-06	RAN#68	R5s150126	2638	-	LTE_TDD: Addition of Rel-11 LTE_CA_enh test case 8.2.4.23.3	12.1.0	12.2.0
8.2.2.3.3   2015-06   RAN#68   R5s150128   2639   - LTE_TDD: Addition of LTE-A Carrier Aggregation test case   12.1.0   12.2.0   8.2.2.3.3   2015-06   RAN#68   R5s150130   2640   - LTE_TDD: Addition of EUTRA PLMN Selection Testcase 6.1.1.8   12.1.0   12.2.0   2015-06   RAN#68   R5s150130   2640   - LTE_TDD: Addition of EUTRA PLMN Selection Testcase 6.1.1.8   12.1.0   12.2.0   2015-06   RAN#68   R5s150139   2641   - Correction of Rel-8 EUTRA Idle Mode LTE<>GERAN test cases   12.1.0   12.2.0   6.2.3.26, 6.2.3.28   and 6.2.3.29   2015-06   RAN#68   R5s150140   2642   - LTE_TDD: Addition of GCF WI-097 LTE-GERAN test case   12.1.0   12.2.0   6.2.3.26   2015-06   RAN#68   R5s150142   2643   - Correction to IMS Emergency Call test cases 11.2.2, 11.2.3 and   8.1.2.12   2015-06   RAN#68   R5s150143   2644   - LTE_TDD: Addition of GCF WI-097 LTE-GERAN test case   12.1.0   12.2.0   6.2.3.28   2015-06   RAN#68   R5s150145   2645   - LTE_TDD: Addition of GCF WI-097 LTE-GERAN test case   12.1.0   12.2.0   6.2.3.28   2015-06   RAN#68   R5s150145   2645   - LTE_TDD: Addition of GCF WI-097 LTE-GERAN test case   12.1.0   12.2.0   6.2.3.29   2015-06   RAN#68   R5s150145   2645   - LTE_TDD: Addition of GCF WI-097 LTE-GERAN test case   12.1.0   12.2.0   2015-06   2	2015-06	RAN#68	R5s150126	2638	-	LTE_TDD: Addition of Rel-11 LTE_CA_enh test case 8.2.4.23.3	12.1.0	12.2.0
2015-06         RAN#68         R5s150128         2639         -         LTE_TDD: Addition of LTE-A Carrier Aggregation test case         12.1.0         12.2.0           2015-06         RAN#68         R5s150130         2640         -         LTE_TDD: Addition of EUTRA PLMN Selection Testcase 6.1.1.8         12.1.0         12.2.0           2015-06         RAN#68         R5s150130         2640         -         LTE_TDD: Addition of EUTRA PLMN Selection Testcase 6.1.1.8         12.1.0         12.2.0           2015-06         RAN#68         R5s150139         2641         -         Correction of Rel-8 EUTRA Idle Mode LTE         GERAN test cases         12.1.0         12.2.0           2015-06         RAN#68         R5s150140         2642         -         LTE_TDD: Addition of GCF WI-097 LTE-GERAN test case         12.1.0         12.2.0           2015-06         RAN#68         R5s150142         2643         -         Correction to IMS Emergency Call test cases 11.2.2, 11.2.3 and 8.1.2.1.2         12.1.0         12.2.0           2015-06         RAN#68         R5s150143         2644         -         LTE_TDD: Addition of GCF WI-097 LTE-GERAN test case         12.1.0         12.2.0           2015-06         RAN#68         R5s150145         2645         -         LTE_TDD: Addition of GCF WI-097 LTE-GERAN test case         12.1	2015-06	RAN#68	R5s150128	2639	-		12.1.0	12.2.0
2015-06         RAN#68         R5s150130         2640         -         LTE_TDD: Addition of EUTRA PLMN Selection Testcase 6.1.1.8         12.1.0         12.2.0           2015-06         RAN#68         R5s150130         2640         -         LTE_TDD: Addition of EUTRA PLMN Selection Testcase 6.1.1.8         12.1.0         12.2.0           2015-06         RAN#68         R5s150139         2641         -         Correction of Rel-8 EUTRA Idle Mode LTE<>GERAN test cases         12.1.0         12.2.0           2015-06         RAN#68         R5s150140         2642         -         LTE_TDD: Addition of GCF WI-097 LTE-GERAN test case         12.1.0         12.2.0           2015-06         RAN#68         R5s150142         2643         -         Correction to IMS Emergency Call test cases 11.2.2, 11.2.3 and 8.1.2.12         12.1.0         12.2.0           2015-06         RAN#68         R5s150143         2644         -         LTE_TDD: Addition of GCF WI-097 LTE-GERAN test case         12.1.0         12.2.0           2015-06         RAN#68         R5s150145         2645         -         LTE_TDD: Addition of GCF WI-097 LTE-GERAN test case         12.1.0         12.2.0           2015-06         RAN#68         R5s150145         2645         -         LTE_TDD: Addition of GCF WI-097 LTE-GERAN test case         12.1.0         12	2015-06	RAN#68	R5s150128	2639	-	LTE_TDD: Addition of LTE-A Carrier Aggregation test case	12.1.0	12.2.0
2015-06 RAN#68 R5s150149 2641 - Correction of Rel-8 EUTRA Idle Mode LTE<>GERAN test cases 12.1.0 12.2.0 6.2.3.26, 6.2.3.28 and 6.2.3.29 12.1.0 12.2.0 6.2.3.26 RAN#68 R5s150140 2642 - LTE_TDD: Addition of GCF WI-097 LTE-GERAN test case 12.1.0 12.2.0 6.2.3.26 12.1.0 12.2.0 12.	2015-06	RAN#68	R5s150130	2640	-		12.1.0	12.2.0
Correction to IMS Emergency Call test cases 11.2.2, 11.2.3 and 12.1.0   12.2.0	2015-06	RAN#68	R5s150130	2640	-	LTE_TDD: Addition of EUTRA PLMN Selection Testcase 6.1.1.8	12.1.0	12.2.0
2015-06         RAN#68         R5s150140         2642         -         LTE_TDD: Addition of GCF WI-097 LTE-GERAN test case         12.1.0         12.2.0           2015-06         RAN#68         R5s150142         2643         -         Correction to IMS Emergency Call test cases 11.2.2, 11.2.3 and 8.1.2.12         12.1.0         12.2.0           2015-06         RAN#68         R5s150143         2644         -         LTE_TDD: Addition of GCF WI-097 LTE-GERAN test case 6.2.3.28         12.1.0         12.2.0           2015-06         RAN#68         R5s150145         2645         -         LTE_TDD: Addition of GCF WI-097 LTE-GERAN test case 6.2.3.29         12.1.0         12.2.0	2015-06	RAN#68	R5s150139	2641	-		12.1.0	12.2.0
2015-06         RAN#68         R5s150142         2643         -         Correction to IMS Emergency Call test cases 11.2.2, 11.2.3 and 8.1.2.12         12.1.0         12.2.0           2015-06         RAN#68         R5s150143         2644         -         LTE_TDD: Addition of GCF WI-097 LTE-GERAN test case 6.2.3.28         12.1.0         12.2.0           2015-06         RAN#68         R5s150145         2645         -         LTE_TDD: Addition of GCF WI-097 LTE-GERAN test case 6.2.3.29         12.1.0         12.2.0	2015-06	RAN#68	R5s150140	2642	-	LTE_TDD : Addition of GCF WI-097 LTE-GERAN test case	12.1.0	12.2.0
2015-06         RAN#68         R5s150143         2644         -         LTE_TDD : Addition of GCF WI-097 LTE-GERAN test case 6.2.3.28         12.1.0         12.2.0           2015-06         RAN#68         R5s150145         2645         -         LTE_TDD : Addition of GCF WI-097 LTE-GERAN test case 6.2.3.29         12.1.0         12.2.0	2015-06	RAN#68	R5s150142	2643	-	Correction to IMS Emergency Call test cases 11.2.2, 11.2.3 and	12.1.0	12.2.0
2015-06 RAN#68 R5s150145 2645 - LTE_TDD: Addition of GCF WI-097 LTE-GERAN test case 12.1.0 12.2.0 6.2.3.29	2015-06	RAN#68	R5s150143	2644	-	LTE_TDD : Addition of GCF WI-097 LTE-GERAN test case	12.1.0	12.2.0
	2015-06	RAN#68	R5s150145	2645	-	LTE_TDD : Addition of GCF WI-097 LTE-GERAN test case	12.1.0	12.2.0
	2015-06	RAN#68	R5s150149	2646	-		12.1.0	12.2.0

Date	TSG #	TSG Doc.	CR	Rev	Subject/Comment	Old	New
2015-06	RAN#68	R5s150151	2647	-	Emergency Call test case 8.1.2.11  LTE_TDD: Addition of EUTRA RRC Connection Establishment of Emergency Call test case 8.1.2.12	12.1.0	12.2.0
2015-06	RAN#68	R5s150159	2648	-	Correction to WI 082 EUTRA Testcase 9.1.2.4 and 9.1.2.5 with IMS enabled	12.1.0	12.2.0
2015-06	RAN#68	R5s150162	2649	-	Correction for GCF WI-086 EMM test cases 9.2.3.3.1 and 9.2.3.3.4	12.1.0	12.2.0
2015-06	RAN#68	R5s150164	2650	-	Correction of function f_UT_GetEmergencyNumbers	12.1.0	12.2.0
2015-06	RAN#68	R5s150166	2651	-	Correction to EUTRA EMM Testcases with IMS enabled	12.1.0	12.2.0
2015-06	RAN#68	R5s150169	2652	-	Correction to GCF WI-086 EUTRA EPC Testcase 9.2.1.2.1c with	12.1.0	12.2.0
2015-06	RAN#68	R5s150170	2653	-	Ipv6   Correction of GCF WI-086 EUTRA EMM Testcase 9.2.1.2.1b with	12.1.0	12.2.0
2015-06	RAN#68	R5s150171	2654	-	Ipv6 Correction of LTE-A EUTRA eMDT Testcases 8.6.4.10	12.1.0	12.2.0
2015-06	RAN#68	R5s150172	2655	-	Correction of GCF WI-103 EUTRA EMM test case 10.4.2	12.1.0	12.2.0
2015-06	RAN#68	R5s150173	2656	-	Addition of Rel-11 LTE_CA_enh test case 8.2.4.19.3	12.1.0	12.2.0
2015-06	RAN#68	R5s150176	2657	-	Correction for GCF WI-082 EMM test case 9.3.1.6	12.1.0	12.2.0
2015-06	RAN#68	R5s150177	2658	-	Addition of GCF WI-154 IMS Emergency Call test case 11.2.6	12.1.0	12.2.0
2015-06	RAN#68	R5s150182	2659	-	LTE_TDD: Addition of EUTRA Idle Mode RPLMN Selection Testcase 6.1.1.9	12.1.0	12.2.0
2015-06	RAN#68	R5s150185	2660	-	Corrections to GCF WI-164 eMBMS test case 17.2.4	12.1.0	12.2.0
2015-06	RAN#68	R5s150186	2661	-	Correction to GCF WI-091 EUTRA MAC Testcase 7.1.3.2	12.1.0	12.2.0
2015-06	RAN#68	R5s150187	2662	-	Correction to GCF WI-092 EUTRA MAC Testcase 7.1.4.2	12.1.0	12.2.0
2015-06	RAN#68	R5s150188	2663	-	Correction of LTE-A Carrier Aggregation test cases 8.2.4.23.x	12.1.0	12.2.0
2015-06	RAN#68	R5s150189	2664	-	Correction to GCF WI-082 EUTRA EMM test case 9.2.3.1.9a	12.1.0	12.2.0
2015-06	RAN#68	R5s150190	2665	-	Correction to GCF WI-082 EUTRA EMM test case 9.2.2.1.1	12.1.0	12.2.0
2015-06	RAN#68	R5s150191	2666	-	Correction to RFT-119 EUTRA Idle Mode test case 6.1.1.8	12.1.0	12.2.0
2015-06	RAN#68	R5s150192	2667	-	Correction to EUTRA Idle Mode test case 6.1.1.9	12.1.0	12.2.0
2015-06	RAN#68	R5s150194	2668	-	Correction to GCF WI-081 EUTRA RRC Testcase 8.5.4.1	12.1.0	12.2.0
2015-06	RAN#68	R5s150198	2669	-	Addition of Rel-11 LTE-A eMDT test case 8.6.9.2	12.1.0	12.2.0
2015-06	RAN#68	R5s150200	2670	-	LTE_TDD: Addition of Rel-11 LTE-A eMDT test case 8.6.9.2	12.1.0	12.2.0
2015-06	RAN#68	R5s150204	2671	-	Correction for multilayer GCF WI-087 SRVCC test cases 13.4.3.4, 13.4.3.5 and 13.4.3.6	12.1.0	12.2.0
2015-06	RAN#68	R5s150206	2672	-	Correction of GCF WI-87 EUTRA<>GERAN Testcase 6.2.3.24	12.1.0	12.2.0
2015-06	RAN#68	R5s150207	2673	-	Correction of GCF WI-87 EUTRA<>GERAN Testcase 6.2.3.29	12.1.0	12.2.0
2015-06	RAN#68	R5s150209	2674	-	Correction for GCF WI-086 EMM test case 9.2.1.2.9	12.1.0	12.2.0
2015-06	RAN#68	R5s150210	2675	-	Correction for GCF WI-086 Multi-layer test case 13.1.3	12.1.0	12.2.0
2015-06	RAN#68	R5s150211	2676	-	Correction for GCF WI-086 EMM test case 9.2.3.2.11	12.1.0	12.2.0
2015-06	RAN#68	R5s150212	2677	-	Correction for GCF WI-082 EMM test case 9.2.3.1.15	12.1.0	12.2.0
2015-06	RAN#68	R5s150214	2678	-	Correction for multilayer Rel-12 bSRVCC test case 13.4.3.20	12.1.0	12.2.0
2015-06	RAN#68	R5s150215	2679	-	Correction of LTE-A Carrier Aggregation test case 8.2.4.18.3	12.1.0	12.2.0
2015-06	RAN#68	R5s150216	2680	-	Correction to EUTRA EMM Testcases with IMS enabled	12.1.0	12.2.0
2015-06	RAN#68	R5s150217	2681	-	Correction to GCF WI-081 EUTRA UE Capability Audit Testcase 8.5.4.1	12.1.0	12.2.0
2015-06	RAN#68	R5s150219	2682	-	Correction in selection expression for test case 8.3.4.1, 8.3.4.2 and 8.3.4.3	12.1.0	12.2.0

Date	TSG#	TSG Doc.	CR	Rev	Subject/Comment	Old	New
2015-06	RAN#68	R5s150220	2683	-	Correction to IMS Emergency Call test case 11.2.8	12.1.0	12.2.0
2015-06	RAN#68	R5s150221	2684	-	Correction for GCF WI-087 LTE IRAT PLMN selection test case	12.1.0	12.2.0
2015-06	RAN#68	R5s150223	2685	-	6.2.1.4 Addition of LTE-GERAN SRVCC test case 13.4.3.41	12.1.0	12.2.0
2015-06	RAN#68	R5s150225	2686	-	LTE-TDD : Addition of LTE-GERAN SRVCC test case 13.4.3.41	12.1.0	12.2.0
2015-06	RAN#68	R5s150227	2687	-	Correction to function f_ESM_EvaluateAPN	12.1.0	12.2.0
2015-06	RAN#68	R5s150229	2688	-	Correction of f_EUTRA_508RRC_AddModRel_Scell_Common	12.1.0	12.2.0
2015-06	RAN#68	R5s150230	2689	-	Correction to GCF WI-178 LTE-A eMBMS-SC test case 17.4.3a	12.1.0	12.2.0
2015-06	RAN#68	R5s150231	2690	-	Correction to EUTRA EMM Testcases 9.2.1.1.25, 9.2.1.2.2 with	12.1.0	12.2.0
2015-06	RAN#68	R5s150232	2691	-	IMS enabled Correction to MDT test case 8.6.6.4	12.1.0	12.2.0
2015-06	RAN#68	R5s150233	2692	-	Correction to the test execution guidelines for Rel-10 LTE-A CA test	12.1.0	12.2.0
2015-06	RAN#68	R5s150234	2693	-	case 8.2.4.19.2 Corrections for Rel-11 eMDT test cases	12.1.0	12.2.0
2015-06	RAN#68	R5s150235	2694	-	Corrections for Rel-11 eMDT test case 8.6.6.6	12.1.0	12.2.0
2015-06	RAN#68	R5s150238	2695	-	Correction to IMS Emergency call test case 11.2.6	12.1.0	12.2.0
2015-06	RAN#68	R5s150239	2696	-	Correction to IMS Emergency call test case 11.2.3	12.1.0	12.2.0
2015-06	RAN#68	R5s150249	2697	-	Correction for LTE<>GERAN SRVCC test cases 13.4.3.3,	12.1.0	12.2.0
2015-06	RAN#68	R5s150251	2698	-	13.4.3.21, 13.4.3.24, 13.4.3.25 and 13.4.3.27  Correction to cs_108_UE_CapabilityEnq_TDD	12.1.0	12.2.0
2015-06		R5s150252		-	LTE_TDD: Addition of GCF WI-191 LTE-A SSC-TDD test case		12.2.0
2015-06	RAN#68	R5s150254		_	7.1.3.12a  LTE_TDD: Addition of GCF WI-191 LTE-A SSC-TDD test case	12.1.0	
2015-06		R5s150256			7.1.3.13a  Correction to EUTRA EMM Testcases 9.3.1.12a, 9.2.3.1.13,		12.2.0
					9.2.3.1.14, 9.2.3.2.10, 9.3.1.7 and 9.3.1.7a with IMS enabled		
2015-06	RAN#68	R5s150257		-	Correction to ESM test case 10.4.2	12.1.0	
2015-06	RAN#68	R5s150261		-	Correction to GCF WI-81 EUTRA RRC test case 8.5.4.1	12.1.0	12.2.0
2015-06	RAN#68	R5s150262		-	Corrections to EUTRAN<>GERAN Idle Mode test case 6.2.3.28	12.1.0	
2015-06	RAN#68	R5s150263		-	Correction for LTE-A CA test cases 8.2.4.16.x	12.1.0	12.2.0
2015-06	RAN#68	R5s150268	2706	-	Corrections for GCF WI-154 IMS Emergency Call test case 11.2.4	12.1.0	12.2.0
2015-06	RAN#68	R5s150272	2707	-	Correction for GCF WI-087 EMM test case 9.2.3.1.6 in EUTRA<>GERAN path	12.1.0	12.2.0
2015-06	RAN#68	R5s150277	2708	-	Correction to IMS Emergency Call test case 11.2.5	12.1.0	12.2.0
2015-06	RAN#68	R5s150278	2709	-	Correction to EUTRA RRC test case 8.5.4.1	12.1.0	12.2.0
2015-06	RAN#68	R5s150285	2710	-	Addition of LTE-A eMBMS-SC-CA test case 17.4.10.1	12.1.0	12.2.0
2015-06	RAN#68	R5s150287	2711	-	Addition of LTE-A eMBMS-SC-CA test case 17.4.10.2	12.1.0	12.2.0
2015-06	RAN#68	R5s150291	2712	-	LTE_TDD: Addition of LTE-A Carrier Aggregation test case 8.2.4.20.3	12.1.0	12.2.0
2015-06	RAN#68	R5s150293	2713	-	Correction to GCF WI-151 LTE Interband test cases against IMS UE	12.1.0	12.2.0
2015-06	RAN#68	R5s150294	2714	-	Correction to GCF WI-154 LTE Emergency call test case 11.2.5	12.1.0	12.2.0
2015-06	RAN#68	R5s150297	2715	-	LTE_TDD: Addition of Rel-11 LTE_CA_enh test case 8.2.4.17.3	12.1.0	12.2.0
2015-06	RAN#68	R5s150300	2716	-	Addition of GCF WI-209 LTE-UTRA FE-FACH test case 6.2.4.1	12.1.0	12.2.0
2015-06	RAN#68	R5s150302	2717	-	Addition of GCF WI-209 LTE-UTRA FE-FACH test case 6.2.4.2	12.1.0	12.2.0
2015-06	RAN#68	R5s150304	2718	-	Addition of GCF WI-209 LTE-UTRA FE-FACH test case 6.2.4.3	12.1.0	12.2.0
2015-06	RAN#68	R5s150306	2719	-	Addition of GCF WI-209 LTE-UTRA FE-FACH test case 6.2.4.4	12.1.0	12.2.0

Date	TSG #	TSG Doc.	CR	Rev	Subject/Comment	Old	New
2015-06	RAN#68	R5s150310	2720	-	LTE_TDD: Addition of Rel-10 CA test case 7.1.3.11.2	12.1.0	12.2.0
2015-06	RAN#68	R5s150312	2721	-	LTE_TDD: Addition of Rel-11 CA test case 8.2.4.19.3	12.1.0	12.2.0
2015-06	RAN#68	R5s150314	2722	-	Addition of Rel-11 eMBMS_SC_CA test case 17.4.9.2	12.1.0	12.2.0
2015-06	RAN#68	R5s150315	2723	-	LTE_TDD: Addition of Rel-10 CA test case 8.2.4.23.2	12.1.0	12.2.0
2015-06	RAN#68	R5s150319	2724	-	Addition of Rel-11 eMBMS_SC_CA test case 17.4.9.1	12.1.0	12.2.0
2015-06	RAN#68	R5s150320	2725	-	Corrections to Switch-Off/Detach procedures in context of IMS- enabled UE	12.1.0	12.2.0
2015-06	RAN#68	R5s150322	2726	-	Correction to EUTRA test case 7.1.4.6	12.1.0	12.2.0
2015-06	RAN#68	R5s150324	2727	-	Addition of GCF WI-180 EUTRA<>C2K Inter-RAT test Case 8.6.7.3	12.1.0	12.2.0
2015-06	RAN#68	R5s150326	2728	-	Correction of GCF WI-87 EUTRA<>GERAN Testcase 6.2.3.26	12.1.0	12.2.0
2015-06	RAN#68	R5s150329	2729	-	Rel-12 baseline upgrade for LTE Test Suites	12.1.0	12.2.0
2015-06	RAN#68	R5s150332	2730	-	Addition of GCF WI-209 LTE-UTRA FE-FACH test case 6.2.4.6	12.1.0	12.2.0
2015-06	RAN#68	R5s150334	2731	-	Addition of GCF WI-209 LTE-UTRA FE-FACH test case 6.2.4.5	12.1.0	12.2.0
2015-06	RAN#68	R5s150338	2732	-	Dynamic DRB configuration at the SS	12.1.0	12.2.0
2015-06	RAN#68	R5s150340	2733	-	Correction of GCF WI-154 IMS Emergency call Testcase 11.2.4	12.1.0	12.2.0
2015-06	RAN#68	R5s150347	2734	-	Addition of LTE-A eMBMS-SC-CA test case 17.4.11.1	12.1.0	12.2.0
2015-06	RAN#68	R5s150349	2735	-	Addition of LTE-A eMBMS-SC-CA test case 17.4.11.2	12.1.0	12.2.0
2015-06	RAN#68	R5s150351	2736	-	Correction of GCF WI-177 Test Case 8.6.6.1	12.1.0	12.2.0
2015-06	RAN#68	R5s150354	2737	-	Correction of Test Cases 8.2.2.3.X	12.1.0	12.2.0
2015-06	RAN#68	R5s150355	2738	-	Correction of Test Cases 7.1.3.11.X	12.1.0	12.2.0
2015-06	RAN#68	R5s150356	2739	-	Correction of Test Cases 8.2.4.17.x	12.1.0	12.2.0
2015-06	RAN#68	R5s150362	2740	-	Addition of LTE-A (Rel-11) CoMP test case 7.1.10.1	12.1.0	12.2.0
2015-06	RAN#68	R5s150364	2741	-	Addition of LTE-A (Rel-11) CoMP test case 7.1.10.2	12.1.0	12.2.0
2015-06	RAN#68	R5s150369	2742	-	Correction to GCF WI-086 EUTRA Idle mode test case 6.3.7	12.1.0	12.2.0
2015-06	RAN#68	R5s150370	2743	-	Correction to GCF WI-082 EMM test case 9.3.1.18	12.1.0	12.2.0
2015-06	RAN#68	R5s150375	2744	-	Correction to DRB configuration handling in ATS_15wk18	12.1.0	12.2.0
2015-06	RAN#68	R5s150377	2745	-	LTE_TDD : Addition of GCF WI-183 LTE-UTRA MDT test case 8.6.5.1	12.1.0	12.2.0
2015-06	RAN#68	R5s150381	2746	-	Correction of GCF WI-162 EUTRA CA Testcase 7.1.3.11.x	12.1.0	12.2.0
2015-06	RAN#68	R5s150384	2747	-	Correction to GCF WI-159 Pre-registration at 1xRTT testcase 13.4.4.2	12.1.0	12.2.0
2015-06	RAN#68	R5s150385	2748	-	LTE_TDD: Addition of LTE-TDD / UTRA-FDD FE-FACH test case 6.2.4.1	12.1.0	12.2.0
2015-06	RAN#68	R5s150387	2749	-	LTE_TDD: Addition of LTE-TDD / UTRA-FDD FE-FACH test case 6.2.4.2	12.1.0	12.2.0
2015-06	RAN#68	R5s150389	2750	-	LTE_TDD: Addition of LTE-TDD / UTRA-FDD FE-FACH test case 6.2.4.3	12.1.0	12.2.0
2015-06	RAN#68	R5s150391	2751	-	LTE_TDD: Addition of LTE-TDD / UTRA-FDD FE-FACH test case 6.2.4.4	12.1.0	12.2.0
2015-06	RAN#68	R5s150393	2752	-	LTE_TDD: Addition of LTE-TDD / UTRA-FDD FE-FACH test case 6.2.4.5	12.1.0	12.2.0
2015-06	RAN#68	R5s150395	2753	-	LTE_TDD: Addition of LTE-TDD / UTRA-FDD FE-FACH test case 6.2.4.6	12.1.0	12.2.0
2015-06	RAN#68	R5s150397	2754	-	Corrrection to EUTRA MAC test case 7.1.2.6	12.1.0	12.2.0
2015-06	RAN#68	R5s150398	2755	-	Correction to GCF WI-081 RRC test case 8.5.4.1	12.1.0	12.2.0
2015-06	RAN#68	R5s150399	2756	-	Update Guard timer for EMM Test cases 9.2.1.2.9, 9.2.3.2.11, 9.2.3.1.15 and 9.2.3.1.15a	12.1.0	12.2.0

Date	TSG#	TSG Doc.	CR	Rev	Subject/Comment	Old	New
2015-06	RAN#68	R5s150400	2757	-	Correction to EUTRA EMM test case 9.1.3.3	12.1.0	12.2.0
2015-06	RAN#68	R5s150401	2758	-	Correction to GCF WI-082 EUTRA ESM Test cases 10.4.1	12.1.0	12.2.0
2015-06	RAN#68	R5s150402	2759	-	Correction to GCF WI-082 EUTRA EMM test case 9.2.1.1.21	12.1.0	12.2.0
2015-06	RAN#68	R5s150403	2760	-	Correction to GCF Wi-082 EUTRA EMM test case 9.2.1.1.22	12.1.0	12.2.0
2015-06	RAN#68	R5s150406	2761	-	Correction to LTE-A CA test cases 8.2.4.16.x	12.1.0	12.2.0
2015-06	RAN#68	R5s150407	2762	-	Correction of GCF WI 81 EUTRA MAC test case 7.1.2.8	12.1.0	12.2.0
2015-06	RAN#68	R5s150408	2763	-	Correction to GCF WI-086 EUTRA EMM Test Case 9.2.3.3.5a	12.1.0	12.2.0
2015-06	RAN#68	R5s150409	2764	-	Correction to GCF WI-082 Test cases 9.2.1.1.1a and 9.2.1.1.1b	12.1.0	12.2.0
2015-06	RAN#68	R5s150410	2765	-	Correction to GCF WI-154 EUTRA Emergency testcase 8.1.2.11	12.1.0	12.2.0
2015-06	RAN#68	R5s150411	2766	-	Correction to LTE with Pre-registration on 1xRTT test cases	12.1.0	12.2.0
2015-06	RAN#68	R5s150413	2767	-	13.4.4.1 and 13.4.4.2  Correction of GCF WI 81 EUTRA MAC test case 7.1.3.9	12.1.0	12.2.0
2015-06	RAN#68	R5s150415	2768	-	Correction of GCF WI-87 EUTRA<>GERAN Testcases 6.2.3.23,	12.1.0	12.2.0
2015-06	RAN#68	R5s150416	2769	-	6.2.3.24, 6.2.3.27,6.2.3.29  Correction of GCF WI-172 EUTRA<>GERAN aSRVCC test case	12.1.0	12.2.0
2015-06	RAN#68	R5s150417	2770	-	13.4.3.30 Correction to GCF WI-082 EUTRA Testcase 9.1.5.1	12.1.0	12.2.0
2015-06	RAN#68	R5s150422	2771	-	Correction of EUTRA-GERAN GCF WI-087 test cases 13.1.7,	12.1.0	12.2.0
2015-06	RAN#68	R5s150423	2772	-	13.1.10, 6.2.3.19 LTE_TDD: Addition of LTE-A (Rel-11) CoMP test case 7.1.10.1	12.1.0	12.2.0
2015-06	RAN#68	R5s150425	2773	-	LTE_TDD: Addition of LTE-A (Rel-11) CoMP test case 7.1.10.2	12.1.0	12.2.0
2015-06	RAN#68	R5s150427		-	Correction of GCF WI-082 EUTRA EMM test case 9.3.1.16	12.1.0	
2015-06	RAN#68	R5s150429	2775	-	Correction of EUTRA test cases 9.2.1.1.20, 9.2.3.2.17, 9.2.3.1.25	12.1.0	12.2.0
2015-06	RAN#68	R5s150430	2776	-	Correction to Multiple PDN for handling non-IMS APN	12.1.0	12.2.0
2015-06	RAN#68	R5s150431		_	LTE_TDD: Addition of LTE-A eMBMS-SC-CA test case 17.4.11.1	12.1.0	
2015-06	RAN#68	R5s150433		_	LTE_TDD: Addition of LTE-A eMBMS-SC-CA test case 17.4.11.2	12.1.0	
2015-06	RAN#68	R5s150436		_	Correction to GCF WI-082 EMM test cases 9.2.1.1.20, 9.2.3.1.25	12.1.0	
2015-06	RAN#68	R5s150438			and 9.2.3.2.17  Correction to Bandwidth initialisation of CA Testcases	12.1.0	
2015-06	RAN#68	R5s150442		_	LTE_TDD: Addition of LTE-A eMBMS-SC-CA test case 17.4.10.1	12.1.0	
2015-06	RAN#68	R5s150444			LTE_TDD: Addition of LTE-A eMBMS-SC-CA test case 17.4.10.1	12.1.0	
2015-09	RAN#69	R5-153142			Low-cost MTC: Introduction of Test Model	12.1.0	
2015-09	RAN#69	R5-153143		_	FDD-TDD CA: Introduction of Test Model	12.2.0	
2015-09	RAN#69	R5-153746		1	Routine maintenance for TS 36.523-3	12.2.0	
2015-09	RAN#69	RP-151418		_	CR to 36.523-3: Add new verified and e-mail agreed TTCN test cases in the TC lists in 36.523-3 (prose), Annex A	12.2.0	
2015-09	RAN#69	R5s150179		-	Correction to ESM test case 10.2.1	12.2.0	
2015-09	RAN#69	R5s150352		-	Correction to GCF WI-087 EUTRA EMM Testcase 9.2.2.1.3	12.2.0	
2015-09	RAN#69	R5s150440		-	Correction to function f_UTRAN_SRVCC_WithHandover	12.2.0	
2015-09	RAN#69	R5s150447		-	Correction to LTE-A CA Handover Testcases for Rel11 UEs	12.2.0	
2015-09	RAN#69	R5s150448		-	Addition of Rel-11 LTE-A eMDT test case 8.6.9.1	12.2.0	
2015-09	RAN#69	R5s150450		-	LTE_TDD: Addition of Rel-11 LTE-A eMDT test case 8.6.9.1	12.2.0	
2015-09	RAN#69	R5s150452	2793	-	Addition of Rel-11 LTE-A eMDT test case 8.6.9.3	12.2.0	12.3.0

Date	TSG#	TSG Doc.	CR	Rev	Subject/Comment	Old	New
2015-09	RAN#69	R5s150454	2866	-	LTE_TDD: Addition of Rel-11 LTE-A eMDT test case 8.6.9.3	12.2.0	12.3.0
2015-09	RAN#69	R5s150456	2867	-	LTE_TDD: Addition of GCF WI-223 EUTRA-HRPD test case	12.2.0	12.3.0
2015-09	RAN#69	R5s150458	2868	-	6.2.2.3 LTE_TDD: Addition of GCF WI-223 EUTRA-HRPD test case	12.2.0	12.3.0
2015-09	RAN#69	R5s150460	2869	-	6.2.3.7 LTE_TDD: Addition of GCF WI-224 EUTRA-HRPD test case	12.2.0	12.3.0
2015-09	RAN#69	R5s150462	2870	-	6.2.3.7a LTE_TDD: Addition of GCF WI-223 EUTRA-HRPD test case	12.2.0	12.3.0
2015-09	RAN#69	R5s150464	2871	-	6.2.3.8  LTE_TDD: Addition of GCF WI-224 EUTRA-HRPD test case	12.2.0	12.3.0
2015-09		R5s150466		_	6.2.3.8a LTE_TDD: Addition of GCF WI-223 EUTRA-HRPD test case		12.3.0
2015-09		R5s150468			LTE_TDD: Addition of GCF WI-223 EUTRA-HRPD test case		12.3.0
		R5s150470			8.3.2.7  LTE TDD: Addition of GCF WI-223 EUTRA-HRPD test case	12.2.0	
2015-09	RAN#69			_	8.3.2.8		
2015-09	RAN#69	R5s150472		-	LTE_TDD: Addition of GCF WI-223 EUTRA-HRPD test case 8.3.3.4		12.3.0
2015-09	RAN#69	R5s150474		-	LTE_TDD: Addition of EUTRA-1xRTT test case 6.2.2.4	12.2.0	
2015-09	RAN#69	R5s150476	2877	-	LTE_TDD: Addition of EUTRA-1xRTT test case 6.2.3.9	12.2.0	12.3.0
2015-09	RAN#69	R5s150478	2878	-	LTE_TDD: Addition of EUTRA-1xRTT test case 6.2.3.9a	12.2.0	12.3.0
2015-09	RAN#69	R5s150480	2879	-	LTE_TDD: Addition of EUTRA-1xRTT test case 6.2.3.10	12.2.0	12.3.0
2015-09	RAN#69	R5s150482	2880	-	LTE_TDD: Addition of EUTRA-1xRTT test case 6.2.3.10a	12.2.0	12.3.0
2015-09	RAN#69	R5s150484	2881	-	LTE_TDD: Addition of EUTRA-1xRTT test case 8.1.3.10	12.2.0	12.3.0
2015-09	RAN#69	R5s150486	2882	-	LTE_TDD: Addition of EUTRA-1xRTT test case 8.3.2.9	12.2.0	12.3.0
2015-09	RAN#69	R5s150488	2883	-	LTE_TDD: Addition of EUTRA-1xRTT test case 8.3.2.10	12.2.0	12.3.0
2015-09	RAN#69	R5s150490	2884	-	LTE_TDD: Addition of EUTRA-1xRTT test case 8.4.7.3	12.2.0	12.3.0
2015-09	RAN#69	R5s150492	2794	-	Correction to EUTRA MDT test case 8.6.4.4	12.2.0	12.3.0
2015-09	RAN#69	R5s150493	2795	-	Correction to CA NonContiguous band combination 3A-3A	12.2.0	12.3.0
2015-09	RAN#69	R5s150494	2796	-	Correction to LTE-A CA Testcases 8.2.2.3.x and 8.3.1.17.x	12.2.0	12.3.0
2015-09	RAN#69	R5s150495	2797	-	Correction to Geran MO call procedure for LTE<>GERAN	12.2.0	12.3.0
2015-09	RAN#69	R5s150496	2798	-	Testcases Correction to GCF WI-086 EMM test cases 9.2.3.3.2	12.2.0	12.3.0
2015-09	RAN#69	R5s150497	2799	-	Correction to common function	12.2.0	12.3.0
2015-09	RAN#69	R5s150498	2885	-	f_IMS_SIP_DecodeMatchAndCheckSDP() LTE_TDD: Addition of EUTRA-1xRTT test case 8.4.7.4	12.2.0	12.3.0
2015-09	RAN#69	R5s150500		_	LTE TDD: Addition of EUTRA-1xRTT test case 8.4.7.6		12.3.0
2015-09	RAN#69	R5s150502			LTE_TDD: Addition of EUTRA-1xRTT test case 8.4.7.9	12.2.0	
2015-09	RAN#69	R5s150504			LTE TDD: Addition of EUTRA-1xRTT test case 13.4.4.1		12.3.0
2015-09	RAN#69	R5s150506			LTE_TDD: Addition of EUTRA-1xRTT test case 13.4.4.5		12.3.0
2015-09	RAN#69	R5s150508		_	LTE_TDD: Addition of EUTRA-1xRTT test case 13.1.17		12.3.0
2015-09	RAN#69	R5s150510		-	Correction to GCF WI-154 IMS Emergency call test case 11.2.4		12.3.0
2015-09	RAN#69	R5s150511		-	Addition of GCF WI-227 EUTRA eMDT test case 8.6.1.2		12.3.0
2015-09	RAN#69	R5s150513		<u> </u>	Addition of Rel-11 LTE-A eMDT test case 8.6.3.4		12.3.0
2015-09	RAN#69	R5s150515	2891	-	LTE_TDD: Addition of Rel-11 LTE-A eMDT test case 8.6.3.4	12.2.0	12.3.0
2015-09	RAN#69	R5s150517	2803	-	Addition of Rel-11 LTE-A eMDT test case 8.6.5.1a	12.2.0	12.3.0
2015-09	RAN#69	R5s150519	2892	-	LTE_TDD: Addition of Rel-11 LTE-A eMDT test case 8.6.5.1a	12.2.0	12.3.0

Date	TSG #	TSG Doc.	CR	Rev	Subject/Comment	Old	New
2015-09	RAN#69	R5s150521	2804	-	Correction to GCF WI-081 EUTRA RRC Test Case 8.5.4.1	12.2.0	12.3.0
2015-09	RAN#69	R5s150523	2805	-	Correction of GCF WI-082 EUTRA IdleMode test case 6.1.2.6	12.2.0	12.3.0
2015-09	RAN#69	R5s150524	2806	-	Correction of GCF WI-151 EUTRA FDD-TDD Testcase 8.3.1.13a	12.2.0	12.3.0
2015-09	RAN#69	R5s150525	2807	-	Correction to GCF WI-154 IMS Emergency Call Testcase 11.2.8	12.2.0	12.3.0
2015-09	RAN#69	R5s150526	2808	-	Correction to GCF WI-081 EUTRA RRC Test Case 8.5.4.1	12.2.0	12.3.0
2015-09	RAN#69	R5s150527	2809	-	Correction to test cases 13.4.3.1. 13.4.3.6, 13.4.3.14, 13.4.3.16	12.2.0	12.3.0
2015-09	RAN#69	R5s150528	2810	-	Correction to DRB release in multi-PDN test cases	12.2.0	12.3.0
2015-09	RAN#69	R5s150529	2811	-	Correction of LTE-A EUTRA eMDT Testcase 8.6.11.1	12.2.0	12.3.0
2015-09	RAN#69	R5s150536	2812	-	Correction of Postamble procedure for LTE<>1xRTT Pre- registration TCs	12.2.0	12.3.0
2015-09	RAN#69	R5s150588	2813	-	Correction of Rel-11 LTE-A eMDT test case 8.6.2.11	12.2.0	12.3.0
2015-09	RAN#69	R5s150619	2893	-	LTE_TDD: Addition of GCF WI-162 Rel-10 LTE-A CA test case 8.2.4.16.1	12.2.0	12.3.0
2015-09	RAN#69	R5s150623	2814	-	Addition of GCF WI-159 LTE<>1xRTT testcase 13.1.18	12.2.0	12.3.0
2015-09	RAN#69	R5s150627	2815	-	Correction to IMS Emergency Call test case 11.2.3	12.2.0	12.3.0
2015-09	RAN#69	R5s150632	2816	-	Correction of CF WI-082 EUTRA Idle Mode test case 6.1.2.6	12.2.0	12.3.0
2015-09	RAN#69	R5s150634	2817	-	Correction to EUTRA Idle Mode test case 6.1.1.8 and 6.1.1.9	12.2.0	12.3.0
2015-09	RAN#69	R5s150635	2818	-	Correction to EUTRA MFBI test case 6.2.3.35	12.2.0	12.3.0
2015-09	RAN#69	R5s150636	2819	-	Correction of GCF WI-209 EUTRA FE-FACH test case 6.2.4.3	12.2.0	12.3.0
2015-09	RAN#69	R5s150637	2820	-	Correction to function fl_EUTRA_CheckRel10_FGls()	12.2.0	12.3.0
2015-09	RAN#69	R5s150638	2821	-	Correction to EUTRA MDT test case 8.6.4.4	12.2.0	12.3.0
2015-09	RAN#69	R5s150639	2822	-	Correction to EUTRA CA test cases 8.2.4.17.x	12.2.0	12.3.0
2015-09	RAN#69	R5s150640	2894	-	LTE_TDD: Addition of EUTRA-1xRTT test case 8.4.7.7	12.2.0	12.3.0
2015-09	RAN#69	R5s150642	2895	-	LTE_TDD: Addition of EUTRA-1xRTT test case 8.4.7.8	12.2.0	12.3.0
2015-09	RAN#69	R5s150644	2896	-	LTE_TDD: Addition of EUTRA-1xRTT test case 8.4.7.10	12.2.0	12.3.0
2015-09	RAN#69	R5s150648	2823	-	PDN handling at IP PTC	12.2.0	12.3.0
2015-09	RAN#69	R5s150650	2824	-	Correction to WI-162 Inter-RAT handover UTRA to EUTRA test 8.4.2.7.x	12.2.0	12.3.0
2015-09	RAN#69	R5s150651	2825	-	Correction for GCF WI-103 EMM test case 9.2.1.1.28	12.2.0	12.3.0
2015-09	RAN#69	R5s150652	2826	-	Correction to EUTRA eMDT test case 8.6.3.4	12.2.0	12.3.0
2015-09	RAN#69	R5s150653	2827	-	Correction of GCF WI-091 EUTRA RLC test case 7.2.2.10	12.2.0	12.3.0
2015-09	RAN#69	R5s150654	2828	-	Addition of GCF WI-209 LTE-UTRA FE-FACH test case 6.2.4.7	12.2.0	12.3.0
2015-09	RAN#69	R5s150656	2897	-	LTE_TDD: Addition of GCF WI-209 LTE-UTRA FE-FACH test case 6.2.4.7	12.2.0	12.3.0
2015-09	RAN#69	R5s150658	2829	-	Re-verification of GCF WI-200 LTE-A elCIC test case 8.3.1.21 (new test model with OCNG simulation in non-ABS subframes)	12.2.0	12.3.0
2015-09	RAN#69	R5s150660	2830	-	Correction to EUTRA eMBMS_SC_CA test cases 17.4.11.1 and 17.4.11.2	12.2.0	12.3.0
2015-09	RAN#69	R5s150661	2831	-	Correction for LTE-A CA test case 8.2.4.20.2	12.2.0	12.3.0
2015-09	RAN#69	R5s150662	2832	-	Correction of LTE_A MDT/eMDT test cases 8.6.4.5, 8.6.4.9, 8.6.5.1 and 8.6.2.12	12.2.0	12.3.0
2015-09	RAN#69	R5s150663	2833	-	Correction to common function f_EUTRA_CA_SetDIUIBandwidth()	12.2.0	12.3.0
2015-09	RAN#69	R5s150664	2834	-	Correction of LTE_A MDT/eMDT test cases	12.2.0	12.3.0
2015-09	RAN#69	R5s150669	2835	-	Addition of Rel-10 LTE-CA Inter band test case 8.2.2.3.2 in FDD+TDD band combination	12.2.0	12.3.0

Date	TSG#	TSG Doc.	CR	Rev	Subject/Comment	Old	New
2015-09	RAN#69	R5s150671	2836	-	Addition of Rel-10 LTE-CA Inter band test case 8.5.1.7.2 in	12.2.0	12.3.0
2015-09	RAN#69	R5s150673	2837	-	FDD+TDD band combination  Correction to APN name for IMS PDN in MultiPDN testing	12.2.0	12.3.0
2015-09	RAN#69	R5s150689	2838	-	Correction to UTRAN postamble function for IMS emergency call test cases	12.2.0	12.3.0
2015-09	RAN#69	R5s150696	2839	-	Addition of GCF WI-200 LTE-A elCIC test case 8.3.1.28 (new test model with OCNG simulation in non-ABS subframes)	12.2.0	12.3.0
2015-09	RAN#69	R5s150698	2898	-	LTE_TDD: Addition of GCF WI-201 LTE-A elClC test case 8.3.1.28 (new test model with OCNG simulation in non-ABS subframes)	12.2.0	12.3.0
2015-09	RAN#69	R5s150701	2840	-	Correction to test case 10.3.1 and 10.9.1	12.2.0	12.3.0
2015-09	RAN#69	R5s150703	2841	-	Correction to GCF WI-151 Measurement configuration control and reporting test 8.3.1.16a	12.2.0	12.3.0
2015-09	RAN#69	R5s150719	2899	-	LTE_TDD: Addition of Rel-10 LTE-A CA test case 8.2.4.16.2	12.2.0	12.3.0
2015-09	RAN#69	R5s150722	2842	-	Correction to GCF WI-156 Measurement configuration control and reporting test 8.3.1.16	12.2.0	12.3.0
2015-09	RAN#69	R5s150723	2843	-	Correction to eMBMS test cases 17.3.x	12.2.0	12.3.0
2015-09	RAN#69	R5s150724	2844	-	Correction to eMBMS test case 17.1.3	12.2.0	12.3.0
2015-09	RAN#69	R5s150727	2900	-	LTE_TDD: Addition of LTE<>1xRTT testcase 13.1.18	12.2.0	12.3.0
2015-09	RAN#69	R5s150729	2845	-	Corrections of GCF WI-087 and WI-097 test cases 13.1.9 and 13.1.10	12.2.0	12.3.0
2015-09	RAN#69	R5s150730	2846	-	Addition of GCF WI-227 Inter-RAT eMDT test case 8.6.10.1	12.2.0	12.3.0
2015-09	RAN#69	R5s150732	2901	-	LTE_TDD: Addition of GCF WI-227 Inter-RAT eMDT test case 8.6.10.1	12.2.0	12.3.0
2015-09	RAN#69	R5s150734	2847	-	Correction to GCF WI-81 RRC test cases 8.2.1.5 and 8.2.1.6	12.2.0	12.3.0
2015-09	RAN#69	R5s150736	2848	-	Correction to LTE<>IRAT Testcases with IMS enabled	12.2.0	12.3.0
2015-09	RAN#69	R5s150737	2849	-	Correction of test case 13.3.2.2	12.2.0	12.3.0
2015-09	RAN#69	R5s150738	2850	-	Correction to bandwidth initialization of LTE-A CA test cases	12.2.0	12.3.0
2015-09	RAN#69	R5s150740	2851	-	Correction to GCF WI-103 ESM test case 10.4.2	12.2.0	
2015-09	RAN#69	R5s150742	2852	-	Correction to IMS emergency call test cases	12.2.0	12.3.0
2015-09	RAN#69	R5s150743		-	Addition of Rel-11 LTE-A SIMTC test case 9.2.1.1.27a	12.2.0	
2015-09	RAN#69	R5s150745		-	Addition of Rel-11 LTE-A SIMTC test case 10.5.1a	12.2.0	12.3.0
2015-09	RAN#69	R5s150747	2855	-	Addition of GCF WI-210 LTE-A SIMTC test case 9.2.1.2.4a	12.2.0	12.3.0
2015-09	RAN#69	R5s150749	2856	-	Addition of GCF WI-210 LTE-A SIMTC test case 9.2.3.2.4a	12.2.0	12.3.0
2015-09	RAN#69	R5s150753	2857	-	Addition of TC 8.7.1 - Inter-RAT / UTRAN ANR measurement, logging and reporting / E-UTRAN cell.	12.2.0	12.3.0
2015-09	RAN#69	R5s150756	2858	-	Addition of Rel-11 LTE-A SIMTC test case 8.1.1.7	12.2.0	12.3.0
2015-09	RAN#69	R5s150759	2902	-	LTE_TDD: Addition of Rel-11 LTE-A SIMTC test case 8.1.1.7	12.2.0	12.3.0
2015-09	RAN#69	R5s150761	2859	-	Addition of EUTRA-GERAN IMS Emergency Call test case 11.2.12	12.2.0	12.3.0
2015-09	RAN#69	R5s150763		_	Correction to GCF WI-081 Idle mode test cases 6.1.1.4, 6.1.1.6, 6.1.1.6a	12.2.0	
2015-09	RAN#69	R5s150764	2861	-	Correction to GCF WI-178 Rel-11 eMBMS test case 17.4.5	12.2.0	12.3.0
2015-09	RAN#69	R5s150765	2862	_	Correction to LTE-A MAC CA test cases 7.1.3.11.1,7.1.3.11.2 and 7.1.3.11.3	12.2.0	12.3.0
2015-09	RAN#69	R5s150766	2863	_	Addition of LTE-A Rel-11 Carrier Aggregation test case 8.2.2.7.1	12.2.0	12.3.0
2015-09	RAN#69	R5s150768	2903		LTE_TDD: Addition of LTE-A Rel-11 Carrier Aggregation test case 8.2.2.7.1	12.2.0	
2015-09	RAN#69	R5s150770	2864	-	Correction to GCF WI-082 EMM test cases 9.3.1.7, 9.3.1.7a, 9.2.3.2.10, 9.2.3.1.13, 9.2.3.1.14.	12.2.0	
2015-09	RAN#69	-	-	-	update of the "non-specific references" in section 2 according to the approved R5-153582 and an action point on ETSI MCC		
2015-12	RAN#70	R5-155055	2906	-	Low-cost MTC: Test Model enhancement for half-duplex FDD Cat.0 UEs	12.3.0	12.4.0

Date	TSG#	TSG Doc.	CR	Rev	Subject/Comment	Old	New
2015-12	RAN#70	R5-155057	2907	-	3GPP / WLAN Radio Interworking: Introduction of Test Model	12.3.0	12.4.0
2015-12	RAN#70	R5-155058	2908	-	D2D ProSe: Introduction of Test Model	12.3.0	12.4.0
2015-12	RAN#70	R5-155909	2909	1	Editorial update of Guidelines of EUTRA MFBI test cases	12.3.0	12.4.0
2015-12	RAN#70	R5-156151	2911	1	Routine maintenance for TS 36.523-3	12.3.0	12.4.0
2015-12	RAN#70	R5s150694	2912	-	LTE_TDD: Addition of GCF WI-201 LTE-A elClC test case 8.3.1.21 ( new test model with OCNG simulation in non-ABS subframes)	12.3.0	12.4.0
2015-12	RAN#70	R5s150704	2913	-	Addition of Rel-11 EUTRA<>UTRA rSRVCC test case 13.4.3.32	12.3.0	12.4.0
2015-12	RAN#70	R5s150741	2914	-	Correction to IMS SIP De-registration procedure for xSRVCC test cases	12.3.0	12.4.0
2015-12	RAN#70	R5s150751	2915	-	Addition of Rel-11 EUTRA<>UTRA rSRVCC test case 13.4.3.34	12.3.0	12.4.0
2015-12	RAN#70	R5s150771	2916	-	Correction of Cell reselection test case 6.1.2.3	12.3.0	12.4.0
2015-12	RAN#70	R5s150772	2917	-	Correction of Intra E-UTRAN measurement test case 8.3.1.4	12.3.0	12.4.0
2015-12	RAN#70	R5s150774	2918	-	Correction to GCF WI-0150 EUTRA RRC test case 8.5.1.6	12.3.0	12.4.0
2015-12	RAN#70	R5s150777	2919	-	Correction to GCF WI-082 SMS over SGs test cases 11.1.3, 11.1.4, 11.1.5, 11.1.6	12.3.0	12.4.0
2015-12	RAN#70	R5s150778	2920	-	Addition of Rel-11 LTE-A SIMTC test case 10.5.1b	12.3.0	12.4.0
2015-12	RAN#70	R5s150782	2921	-	Addition of LTE-A 2x UL Carrier Aggregation test case 8.2.2.7.2	12.3.0	12.4.0
2015-12	RAN#70	R5s150784	2922	-	LTE_TDD: Addition of LTE-A 2x UL Carrier Aggregation test case 8.2.2.7.2	12.3.0	12.4.0
2015-12	RAN#70	R5s150787	2923	-	Addition of LTE-A 2UL Carrier Aggregation MAC test case 7.1.4.19.2	12.3.0	12.4.0
2015-12	RAN#70	R5s150789	2924	-	LTE_TDD: Addition of LTE-A 2UL Carrier Aggregation MAC test	12.3.0	12.4.0
2015-12	RAN#70	R5s150790	2925	-	case 7.1.4.19.2  LTE_TDD: Addition of LTE-A 2x UL Carrier Aggregation test case	12.3.0	12.4.0
2015-12	RAN#70	R5s150793	2926	-	8.2.2.7.3  Correction to LTE-A RRC CA test cases 8.3.1.18.1, 8.3.1.18.2 and 8.3.1.18.3	12.3.0	12.4.0
2015-12	RAN#70	R5s150794	2927	-	Correction to GCF WI-082 EMM test case 9.2.1.2.4	12.3.0	12.4.0
2015-12	RAN#70	R5s150796	2928	-	Correction to GEA4 and A5/4 Ciphering Algorithm Implementation	12.3.0	12.4.0
2015-12	RAN#70	R5s150797	2929	-	Addition of LTE-A 2UL Carrier Aggregation RACH on SCell test	12.3.0	12.4.0
2015-12	RAN#70	R5s150799	2930	-	Case 7.1.2.10.2  Correction to GCF WI-172 aSRVCC test case 13.4.3.8	12.3.0	12.4.0
2015-12	RAN#70	R5s150801	2931	-	Correction to EUTRA Idle-mode test case 6.1.2.3a	12.3.0	12.4.0
2015-12	RAN#70	R5s150802	2932	-	Correction to GCF WI-081 EUTRA Idle Mode test case 6.1.1.1b	12.3.0	12.4.0
2015-12	RAN#70	R5s150803	2933	-	Correction to LTE UTRA CSG test case 6.3.3	12.3.0	12.4.0
2015-12	RAN#70	R5s150804	2934	-	Correction to LTE-UTRA CSG test case 6.3.4	12.3.0	12.4.0
2015-12	RAN#70	R5s150806	2935	-	Correction to GCF WI-082 ESM test case 10.2.1	12.3.0	12.4.0
2015-12	RAN#70	R5s150807	2936	-	Correction to LTE-A (Rel-11) rSRVCC test case 13.4.3.34	12.3.0	12.4.0
2015-12	RAN#70	R5s150808	2937	_	Correction of 7.1.7.1.x and 7.1.7.2.1 test cases	12.3.0	12.4.0
2015-12	RAN#70	R5s150810	2938	_	Addition of Rel-11 LTE-A SIMTC test case 9.2.3.1.8a	12.3.0	12.4.0
2015-12	RAN#70	R5s150812	2939	_	Correction to GCF WI-087 EUTRA RRC Test case 8.4.3.3	12.3.0	12.4.0
2015-12	RAN#70	R5s150815	2940	-	Correction to GCF WI-087 EUTRA Idle mode Testcases 6.2.3.28,	12.3.0	12.4.0
2015-12	RAN#70	R5s150816	2941	-	6.2.3.30  Correction to GCF WI-179 LTE-NIMTC testcase 9.2.1.1.2a	12.3.0	12.4.0
2015-12	RAN#70	R5s150819	2942	-	Correction to LTE-A MAC test case 7.1.3.11.x	12.3.0	12.4.0
2015-12	RAN#70	R5s150820	2943	_	Correction to LTE-A RRC CA test cases 8.2.4.16.1,8.2.4.16.2 and 8.2.4.16.3	12.3.0	12.4.0
2015-12	RAN#70	R5s150821	2944	-	Addition of Rel-11 LTE-A SIMTC test case 9.2.3.1.8b	12.3.0	12.4.0

Date	TSG #	TSG Doc.	CR	Rev	Subject/Comment	Old	New
2015-12	RAN#70	R5s150824	2945	-	Correction to GCF WI-087 Multi-layer testcase 13.3.2.2	12.3.0	12.4.0
2015-12	RAN#70	R5s150828	2946	-	Correction to GCF WI-162 CA IRAT test case 8.4.2.7.1, 8.4.2.7.2	12.3.0	12.4.0
2015-12	RAN#70	R5s150833	2947	-	Addition of GCF WI-227 Inter-RAT eMDT test case 8.6.7.4	12.3.0	12.4.0
2015-12	RAN#70	R5s150836	2948	-	Correction to TestCases 6.2.2.2, 6.2.3.1, 6.2.3.1a	12.3.0	12.4.0
2015-12	RAN#70	R5s150837	2949	-	Correction to configuration of DRX	12.3.0	12.4.0
2015-12	RAN#70	R5s150838	2950	-	Correction to UTRAN function f_UTRAN_GMM_ServReq	12.3.0	12.4.0
2015-12	RAN#70	R5s150839	2951	-	Correction of GCF WI-081 Testcases 12.2.x and 12.3.x	12.3.0	12.4.0
2015-12	RAN#70	R5s150840	2952	-	Correction of GCF WI-082 EPC test case 9.3.2.1	12.3.0	12.4.0
2015-12	RAN#70	R5s150842	2953	-	Correction of GCF WI 82 EPC test case 9.1.2.3	12.3.0	12.4.0
2015-12	RAN#70	R5s150844	2954	-	Correction to Rel-9 eMBMS test case 17.2.4	12.3.0	12.4.0
2015-12	RAN#70	R5s150845	2955	-	Correction to SS configuration for UTRAN	12.3.0	12.4.0
2015-12	RAN#70	R5s150847	2956	-	Correction to GCF WI-162 CA testcases 8.4.2.7.x	12.3.0	12.4.0
2015-12	RAN#70	R5s150848	2957	-	Correction to GCF WI-162 TestCase 7.1.3.11.2	12.3.0	12.4.0
2015-12	RAN#70	R5s150849	2958	-	Correction to IMSs emergency call TestCases 11.2.1, 11.2.2 and 11.2.5	12.3.0	12.4.0
2015-12	RAN#70	R5s150852	2959	-	Correction of GCF WI-162-Inter test cases 8.2.2.3.x	12.3.0	12.4.0
2015-12	RAN#70	R5s150853	2960	-	Correction to GCF WI-086 SRVCC Testcases 13.4.3.x	12.3.0	12.4.0
2015-12	RAN#70	R5s150855	2961	-	Correction to IMS emergency call TestCases 11.2.6	12.3.0	12.4.0
2015-12	RAN#70	R5s150856	2962	-	Correction to Rel-11 rSRVCC test case 13.4.3.32	12.3.0	12.4.0
2015-12	RAN#70	R5s150857	2963	-	Correction of function f_EUTRA_508Check_TrackingAreaUpdating_AfterHO_Steps7to8	12.3.0	12.4.0
2015-12	RAN#70	R5s150858	2964	-	Correction to GCF WI-087 EUTRA EMM testcase 9.2.3.3.5	12.3.0	12.4.0
2015-12	RAN#70	R5s150859	2965	-	Correction to GCF WI-081 testcase 7.2.3.5	12.3.0	12.4.0
2015-12	RAN#70	R5s150860	2966	-	Correction to GCF WI-082 EUTRA EMM test case 9.2.1.1.22	12.3.0	12.4.0
2015-12	RAN#70	R5s150861	2967	-	Correction to eMBMS-SC test cases 17.4.x	12.3.0	12.4.0
2015-12	RAN#70	R5s150862	2968	-	Correction to Bandwidth in MIB in initialisation of CA Testcases	12.3.0	12.4.0
2015-12	RAN#70	R5s150863	2969	-	Correction to EMM test case 9.2.2.1.3	12.3.0	12.4.0
2015-12	RAN#70	R5s150867	2970	-	Correction to Rel-8 LTE<>GERAN test cases	12.3.0	12.4.0
2015-12	RAN#70	R5s150869	2971	-	Correction to ESM test case 10.2.1	12.3.0	12.4.0
2015-12	RAN#70	R5s150870	2972	-	Correction to Rel-10 MDT test case 8.6.4.4	12.3.0	12.4.0
2015-12	RAN#70	R5s150871	2973	-	Addition of LTE-A Rel-11 test case 8.5.4.2	12.3.0	12.4.0
2015-12	RAN#70	R5s150874	2974	-	Correction to Rel-11 SIMTC test case 10.5.1b	12.3.0	12.4.0
2015-12	RAN#70	R5s150875	2975	-	Correction of GCF WI-227-Handover failure logging test case 8.6.6.6	12.3.0	12.4.0
2015-12	RAN#70	R5s150876	2976	-	Correction of GCF WI-227 RLF logging test case 8.6.4.9	12.3.0	12.4.0
2015-12	RAN#70	R5s150877	2977	-	Correction to EMM test case 9.2.1.1.30	12.3.0	12.4.0
2015-12	RAN#70	R5s150882	2978	-	LTE_TDD: Addition of LTE-A Rel-11 test case 8.5.4.2	12.3.0	12.4.0
2015-12	RAN#70	R5s150884	2979	-	Correction of Postamble procedure for LTE<>1xRTT Pre- registration TCs	12.3.0	12.4.0
2015-12	RAN#70	R5s150887	2980	-	Correction to IMS Emergency Call test case 11.2.10	12.3.0	12.4.0
2015-12	RAN#70	R5s150899	2981	-	Correction to UTRAN postamble function for IMS emergency call	12.3.0	12.4.0
				1	test cases		

Date	TSG #	TSG Doc.	CR	Rev	Subject/Comment	Old	New
2015-12	RAN#70	R5s150901	2982	-	Correction to GCF WI-172 EUTRA<>GERAN aSRVCC testcases 13.4.3.26 and 13.4.3.28	12.3.0	12.4.0
2015-12	RAN#70	R5s150902	2983	-	Correction to test case 9.2.3.2.12 with IMS enabled	12.3.0	12.4.0
2015-12	RAN#70	R5s150903	2984	-	Correction to GCF WI-179 NiMTC test case 6.1.1.7	12.3.0	12.4.0
2015-12	RAN#70	R5s150904	2985	-	Correction to MAC layer CA test cases 7.1.4.19.x	12.3.0	12.4.0
2015-12	RAN#70	R5s150905	2986	-	Correction to LTE<>GERAN test cases 6.2.3.23, 6.2.3.24, 6.2.3.29	12.3.0	12.4.0
2015-12	RAN#70	R5s150906	2987	-	LTE_TDD: Addition of Rel-10 LTE-A NIMTC test case 6.1.1.7	12.3.0	12.4.0
2015-12	RAN#70	R5s150912	2988	-	Correction to EUTRA eMDT test case 8.6.11.1	12.3.0	12.4.0
2015-12	RAN#70	R5s150913	2989	-	Correction to TestCases 6.2.2.2, 6.2.3.1, 6.2.3.1a with IMS enabled	12.3.0	12.4.0
2015-12	RAN#70	R5s150914	2990	-	Correction to UL EARFCN for CA_4A-30A	12.3.0	12.4.0
2015-12	RAN#70	R5s150917	2991	-	Correction to SS configuration for UTRAN	12.3.0	12.4.0
2015-12	RAN#70	R5s150920	2992	-	LTE_TDD: Addition of Rel-10 LTE-A NIMTC test case 6.1.1.7a	12.3.0	12.4.0
2015-12	RAN#70	R5s150922	2993	-	Correction to LTE MAC test cases (( IMS enabled UE / Multi-PDN)	12.3.0	12.4.0
2015-12	RAN#70	R5s150923	2994	-	Correction to MDT test cases 8.6.6.1,8.6.6.2 and 8.6.6.4	12.3.0	12.4.0
2015-12	RAN#70	R5s150924	2995	-	Addition of EUTRA eMDT test case 8.6.8.4	12.3.0	12.4.0
2015-12	RAN#70	R5s150926	2996	-	LTE-TDD : Addition of EUTRA eMDT test case 8.6.8.4	12.3.0	12.4.0
2015-12	RAN#70	R5s150928	2997	-	Addition of SSAC test case 13.5.1	12.3.0	12.4.0
2015-12	RAN#70	R5s150930	2998	-	Addition of SSAC test case 13.5.2	12.3.0	12.4.0
2015-12	RAN#70	R5s150932	2999	-	Addition of SSAC test case 13.5.3	12.3.0	12.4.0
2015-12	RAN#70	R5s150935	3000	-	LTE_TDD : Addition of SSAC test case 13.5.1	12.3.0	12.4.0
2015-12	RAN#70	R5s150937	3001	-	LTE_TDD : Addition of SSAC test case 13.5.2	12.3.0	12.4.0
2015-12	RAN#70	R5s150939	3002	-	LTE_TDD : Addition of SSAC test case 13.5.3	12.3.0	12.4.0
2015-12	RAN#70	R5s150941	3003	-	Addition of 6.2.3.27 - InterRAT GCF WI-87 EUTRA<>GERAN Test case	12.3.0	12.4.0
2015-12	RAN#70	R5s150943	3004	-		12.3.0	12.4.0
2015-12	RAN#70	R5s150944	3005	-	Correction to test case 9.2.3.2.2 with IMS enabled	12.3.0	12.4.0
2015-12	RAN#70	R5s150947	3006	-	Correction for LTE test cases requiring IMS registration	12.3.0	12.4.0
2015-12	RAN#70	R5s150948	3007	-	Correction to eMBMS_SC_CA test cases 17.4.11.1 and 17.4.11.2	12.3.0	12.4.0
2015-12	RAN#70	R5s150954	3008	-	Addition of EUTRA Rel-11 eDDA test case 8.2.2.6.1	12.3.0	12.4.0
2015-12	RAN#70	R5s150957	3009	-	LTE-TDD : Addition of EUTRA Rel-11 eDDA test case 8.2.2.6.1	12.3.0	12.4.0
2015-12	RAN#70	R5s150960	3010	-	Correction to EUTRA RRC test case 8.2.4.1 (( IMS enabled UE / Multi-PDN)	12.3.0	12.4.0
2015-12	RAN#70	R5s150961	3011	-	Correction to EMM test case 9.2.2.2.1 (( IMS enabled UE / Multi-PDN)	12.3.0	12.4.0
2015-12	RAN#70	R5s150963	3012	-	Correction to EMM test cases for IMS-enabled UEs	12.3.0	12.4.0
2015-12	RAN#70	R5s150964	3013	-	Correction of f_EUTRA_508_IMSEmergencyCallLimitedService_Steps5a1_15	12.3.0	12.4.0
2015-12	RAN#70	R5s150966	3014	-	Correction to function f_TC_8_4_2_7_Common_UTRAN	12.3.0	12.4.0
2015-12	RAN#70	R5s150969	3015	-	Correction to GCF WI-082 EMM test case 9.3.1.18	12.3.0	12.4.0
2015-12	RAN#70	R5s150971	3016	-	Correction to function f_IMS_InviteRequest_MessageHeaderRX() for SRVCC test cases	12.3.0	12.4.0
2015-12	RAN#70	RP-151694	3017	-	CR to 36.523-3: Add new verified and e-mail agreed TTCN test	12.3.0	12.4.0
2016-03	RAN#71	R5-160083	3076	-	cases in the TC lists in 36.523-3 (prose), Annex A WLAN/3GPP Radio Interworking: Test Model updates	12.4.0	12.5.0

Date	TSG#	TSG Doc.	CR	Rev	Subject/Comment	Old	New
2016-03	RAN#71	R5-160637	3098	-	IXIT parameters required for ProSe TCs	12.4.0	12.5.0
2016-03	RAN#71	R5-160764	3097	1	Guideline update for 6.2.3.34	12.4.0	12.5.0
2016-03	RAN#71	R5-160779	3077	1	D2D ProSe: Test Model updates	12.4.0	12.5.0
2016-03	RAN#71	R5-160961	3088	1	Dual Connectivity: Introduction of Test Model	12.4.0	12.5.0
2016-03	RAN#71	R5-160981	3075	1	Routine maintenance for TS 36.523-3	12.4.0	12.5.0
2016-03	RAN#71	R5s150866	3122	-	Correction of GCF WI-082 test case 9.1.5.1	12.4.0	12.5.0
2016-03	RAN#71	R5s150962	3123	-	Correction to LTE-InterRAT ANR test case 8.7.1	12.4.0	12.5.0
2016-03	RAN#71	R5s150973	3124	-	LTE_TDD: Addition of EUTRA eMBMS test case 17.3.1	12.4.0	12.5.0
2016-03	RAN#71	R5s150977	3125	-	E-UTRA RRC asn.1 baseline upgrade to Rel-12 Sep-2015	12.4.0	12.5.0
2016-03	RAN#71	R5s150978	3126	-	Addition of GCF WI-103 EUTRA EMM test case 9.2.1.1.28a	12.4.0	12.5.0
2016-03	RAN#71	R5s150982	3127	-	Correction to LTE-IRAT CSG testcase 6.3.7	12.4.0	12.5.0
2016-03	RAN#71	R5s150983	3128	-	Correction to LTE CSG testcase 6.3.1	12.4.0	12.5.0
2016-03	RAN#71	R5s150984	3129	-	Correction to LTE testcase 6.3.5	12.4.0	12.5.0
2016-03	RAN#71	R5s150985	3130	-	Correction to LTE CSG testcase 6.4.1	12.4.0	12.5.0
2016-03	RAN#71	R5s150986	3131	-	Correction to LTE CSG testcase 6.4.2	12.4.0	12.5.0
2016-03	RAN#71	R5s150987	3132	-	Correction to LTE-IRAT CSG testcase 6.4.3	12.4.0	12.5.0
2016-03	RAN#71	R5s150988	3133	-	Correction to LTE-IRAT CSG testcase 6.4.4	12.4.0	12.5.0
2016-03	RAN#71	R5s150989	3134	-	Correction to LTE-IRAT CSG testcase 6.4.5	12.4.0	12.5.0
2016-03	RAN#71	R5s150990	3135	-	Correction to LTE CSG testcase 6.4.6	12.4.0	12.5.0
2016-03	RAN#71	R5s150991	3136	-	Correction to LTE CSG testcase 8.3.4.1	12.4.0	12.5.0
2016-03	RAN#71	R5s150992	3137	-	Correction to LTE CSG testcase 8.3.4.2	12.4.0	12.5.0
2016-03	RAN#71	R5s150993	3138	-	Correction to LTE CSG testcase 8.3.4.3	12.4.0	12.5.0
2016-03	RAN#71	R5s150994	3139	-	Correction to LTE CSG testcase 9.2.1.1.18	12.4.0	12.5.0
2016-03	RAN#71	R5s150995	3140	-	Correction to LTE CSG testcase 9.2.1.2.14	12.4.0	12.5.0
2016-03	RAN#71	R5s150996	3141	-	Correction to LTE CSG testcase 9.2.3.1.9	12.4.0	12.5.0
2016-03	RAN#71	R5s150997	3142	-	Correction to LTE CSG testcase 9.2.3.1.20	12.4.0	12.5.0
2016-03	RAN#71	R5s150998	3143	-	Correction to LTE CSG testcase 9.2.3.2.16	12.4.0	12.5.0
2016-03	RAN#71	R5s150999	3144	-	Correction to LTE CSG testcase 9.3.1.18	12.4.0	12.5.0
2016-03	RAN#71	R5s151000	3145	-	Correction to GCF WI-081 TestCase 7.1.4.4	12.4.0	12.5.0
2016-03	RAN#71	R5s151002	3146	-	Correction to LTE CSG testcase 8.3.4.4	12.4.0	12.5.0
2016-03	RAN#71	R5s151007	3147	-	Correction to EUTRA RRC MDT test case 8.6.6.2	12.4.0	12.5.0
2016-03	RAN#71	R5s151008	3148	-	Correction to EUTRA SSAC Emergency call testcase 13.5.3	12.4.0	12.5.0
2016-03	RAN#71	R5s151011	3149	-	Correction to IMS Emergency Call Limited Service Functionality	12.4.0	12.5.0
2016-03	RAN#71	R5s151012	3150	-	TTCN-3 Test Suites re-structuring	12.4.0	12.5.0
2016-03	RAN#71	R5s151013	3151	-	Correction to common function in ATS_15wk38	12.4.0	12.5.0
2016-03	RAN#71	R5s151015	3152	-	Correction to GCF WI-178 test case 9.2.3.4.1	12.4.0	12.5.0
2016-03	RAN#71	R5s151017	3153	-	Correction to SRVCC/aSRVCC/bSRVCC test cases	12.4.0	12.5.0

2016-03   RAN#71   R5s151022 3155   Addition of EUTRA Rel-11 eDDA test case 8.2.2.6.3   12.4.0   12.5.0	Date	TSG #	TSG Doc.	CR	Rev	Subject/Comment	Old	New
2016-03   RAN#71   R5s151022   3156   TE-TDD : Addition of EUTRA Rel-11 eDDA test case 8.2.2.6.3   12.4.0   12.5.0	2016-03	RAN#71	R5s151018	3154	-	LTE_TDD: Addition of Rel-11 LTE-A CA test case 8.2.4.16.3	12.4.0	12.5.0
2016-03   RAN#71   R5s151032   3157   Correction to TestCase 6.1.2.17   12.4.0   12.5.0	2016-03	RAN#71	R5s151020	3155	-	Addition of EUTRA Rel-11 eDDA test case 8.2.2.6.3	12.4.0	12.5.0
2016-03   RAN#71   R5s151035   3159   Correction to TestCase 9.2.3.2.2   12.4.0   12.5.0	2016-03	RAN#71	R5s151022	3156	-	LTE-TDD : Addition of EUTRA Rel-11 eDDA test case 8.2.2.6.3	12.4.0	12.5.0
2016-03   RAN#71   R5s151035   3159   Correction to TestCase 9.3.1.16   12.4.0   12.5.0   2016-03   RAN#71   R5s151037   3161   Correction to MBMS Test cases   12.4.0   12.5.0   2016-03   RAN#71   R5s151039   3162   Correction to Inter-Band EUTRAN Hendover TCs 8.2.4.13a,   12.4.0   12.5.0   2016-03   RAN#71   R5s151040   3163   Correction to GCF WI-082 EUTRA Hendover TCs 8.2.4.13a,   12.4.0   12.5.0   2016-03   RAN#71   R5s151040   3165   Correction to GCF WI-082 EUTRA EMM test case 9.2.1.1.22   12.4.0   12.5.0   2016-03   RAN#71   R5s151040   3165   Correction to GCF WI-082 EUTRA EMM test case 9.2.1.1.22   12.4.0   12.5.0   2016-03   RAN#71   R5s151043   3166   Correction to TestCase 8.2.4.15a   2.4.15a	2016-03	RAN#71	R5s151032	3157	-	Correction to TestCase 6.1.2.17	12.4.0	12.5.0
2016-03   RAN#71   R5s151036   3160   Correction to MBMS Test cases   12.4.0   12.5.0	2016-03	RAN#71	R5s151033	3158	-	Correction to TestCase 9.2.3.2.2	12.4.0	12.5.0
2016-03   RAN#71   R5s151037   3161   Correction to SS configuration for UTRAN   12.4.0   12.5.0	2016-03	RAN#71	R5s151035	3159	-	Correction to TestCase 9.3.1.16	12.4.0	12.5.0
2016-03   RAN#71   R5s151039   3162   Correction to Inter-Band EUTRAN Handover TCs 8.2.4.13a,   12.4.0   12.5.0	2016-03	RAN#71	R5s151036	3160	-	Correction to MBMS Test cases	12.4.0	12.5.0
8.2.4.15a, 8.3.1.12a, 8.3.1.13a, 8.3.1.15a   8.3.1.1	2016-03	RAN#71	R5s151037	3161	-	Correction to SS configuration for UTRAN	12.4.0	12.5.0
2016-03   RAN#71   R5s151040   3163   Correction to GCF WI-82 TC 9.2.2.1.9   12.4.0   12.5.0   12.5.0   12.6.0   12.5.	2016-03	RAN#71	R5s151039	3162	-	,	12.4.0	12.5.0
2016-03   RAN#71   R5s151042   3165   - Correction to TestCases 8.2.4.15a   12.4.0   12.5.0	2016-03	RAN#71	R5s151040	3163	-	Correction to GCF WI-82 TC 9.2.2.1.9	12.4.0	12.5.0
2016-03   RAN#71   R5s151043   3166   Correction to TestCase 7.2.3.15   12.4.0   12.5.0   12.5.0   12.4.0   12.5.0   12.6.0   1	2016-03	RAN#71	R5s151041	3164	-	Correction to GCF WI-082 EUTRA EMM test case 9.2.1.1.22	12.4.0	12.5.0
2016-03 RAN#71 R5s15044 3167 - Correction to ESM test case 10.4.2 12.4.0 12.5.0 2016-03 RAN#71 R5s15045 3168 - Correction to LTE-A CA test cases 8.2.4.18.x 12.4.0 12.5.0 2016-03 RAN#71 R5s160001 3018 - Correction to EUTRA Inter-mode measurement test case 8.3.1.14a 12.4.0 12.5.0 2016-03 RAN#71 R5s160002 3019 - Correction to EUTRA MFBI test case 6.12.22 12.4.0 12.5.0 2016-03 RAN#71 R5s160003 3020 - Addition of EUTRA MFBI test case 6.1.2.22 12.4.0 12.5.0 2016-03 RAN#71 R5s160005 3021 - Correction to function of GCF WI-086 test case 9.1.5.1 12.4.0 12.5.0 2016-03 RAN#71 R5s160007 3022 - Correction to function of GCF WI-082 test case 9.1.5.1 12.4.0 12.5.0 2016-03 RAN#71 R5s160007 3022 - Correction to TEC CSG testcase 6.3.1 12.4.0 12.5.0 2016-03 RAN#71 R5s160008 3023 - Correction to TEC CSG testcase 6.3.1 12.4.0 12.5.0 2016-03 RAN#71 R5s160008 3024 - Correction to TEC CSG testcase 6.3.4.4 12.4.0 12.5.0 2016-03 RAN#71 R5s160009 3024 - Correction to TEC CSG testcase 8.3.4.4 12.4.0 12.5.0 2016-03 RAN#71 R5s160001 3025 - Correction to EMM test case 9.2.1.1.28a 12.4.0 12.5.0 2016-03 RAN#71 R5s160010 3025 - Correction to EMM test case 9.2.1.1.28a 12.4.0 12.5.0 2016-03 RAN#71 R5s160012 3026 - Correction to ESM test case 9.2.1.1.28a 12.4.0 12.5.0 2016-03 RAN#71 R5s160012 3026 - Correction to EMM test case 9.2.1.1.28a 12.4.0 12.5.0 2016-03 RAN#71 R5s160021 3030 - Addition of LTE Inter-RAT IMS Emergency Call test case 13.1.19 12.4.0 12.5.0 2016-03 RAN#71 R5s160023 3031 - Addition of LTE Inter-RAT IMS Emergency Call test case 13.1.19 12.4.0 12.5.0 2016-03 RAN#71 R5s160033 3034 - Correction to EUTRA RRC Test case 8.2.2.3.1 & 8.2.2.3.2 12.4.0 12.5.0 2016-03 RAN#71 R5s160033 3034 - Correction to EUTRA RRC Test case 8.1.1.3 12.4.0 12.5.0 2016-03 RAN#71 R5s160033 3034 - Correction to EUTRA RRC Test case 8.2.2.3.1 & 8.2.2.3.2 12.4.0 12.5.0 2016-03 RAN#71 R5s160033 3034 - Correction to EUTRA RRC Test case 8.2.2.3.1 & 8.2.2.3.2 12.4.0 12.5.0 2016-03 RAN#71 R5s160033 3036 - Correction to EUTRA RRC CA test cases 8.2.2.3.1 & 8.2.2.3.2 12.4	2016-03	RAN#71	R5s151042	3165	-	Correction to TestCases 8.2.4.15a	12.4.0	12.5.0
2016-03 RAN#71 R5s151046 3168 - Correction to LTE-A CA test cases 8.2.4.18.x 12.4.0 12.5.0 2016-03 RAN#71 R5s151046 3169 - Correction to EUTRA Inter-mode measurement test case 8.3.1.14a 12.4.0 12.5.0 2016-03 RAN#71 R5s160001 3018 - Correction to GCF WI-086 EUTRA RRC test case 8.5.2.1 12.4.0 12.5.0 2016-03 RAN#71 R5s160002 3019 - Correction to function I_CalculateStartValue_ConnectedMode 12.4.0 12.5.0 2016-03 RAN#71 R5s160003 3020 - Addition of EUTRA MFBI test case 6.1.2.22 12.4.0 12.5.0 2016-03 RAN#71 R5s160005 3021 - Correction of GCF WI-082 test case 9.1.5.1 12.4.0 12.5.0 2016-03 RAN#71 R5s160005 3021 - Correction to I_EUTRA_SendUE_LocationInfromation 12.4.0 12.5.0 2016-03 RAN#71 R5s160009 3022 - Correction to I_EUTRA_SendUE_LocationInfromation 12.4.0 12.5.0 2016-03 RAN#71 R5s160009 3024 - Correction to LTE CSG testcase 6.3.1 12.4.0 12.5.0 2016-03 RAN#71 R5s160010 3025 - Correction to LTE CSG testcase 8.3.4.4 12.4.0 12.5.0 2016-03 RAN#71 R5s160010 3025 - Correction to GFF WI-227 eMDT test cases 8.6.8.x and 8.6.9.x 12.4.0 12.5.0 2016-03 RAN#71 R5s160010 3025 - Correction to Destamble of LTE test case 9.2.1.1.28a 12.4.0 12.5.0 2016-03 RAN#71 R5s160016 3027 - Correction to postamble of LTE test case 9.2.1.1.28a 12.4.0 12.5.0 2016-03 RAN#71 R5s160017 3028 - Correction to EMM test case 9.2.1.1.28a 12.4.0 12.5.0 2016-03 RAN#71 R5s160021 3030 - Addition of LTE Inter-RAT IMS Emergency Call test case 13.1.19 12.4.0 12.5.0 2016-03 RAN#71 R5s160023 3031 - Addition of LTE Inter-RAT IMS Emergency Call test case 13.1.20 12.5.0 2016-03 RAN#71 R5s160033 3034 - Correction to EUTRA RRC Test case 8.2.2.3.1 & 8.2.2.3.2 12.4.0 12.5.0 2016-03 RAN#71 R5s160033 3034 - Correction to EUTRA RRC Test case 8.2.2.3.1 & 8.2.2.3.2 12.4.0 12.5.0 2016-03 RAN#71 R5s160033 3034 - Correction to EUTRA RRC Test case 8.2.2.3.1 & 8.2.2.3.2 12.4.0 12.5.0 2016-03 RAN#71 R5s160033 3034 - Correction to EUTRA RRC Call Limited Service Functionality 12.4.0 12.5.0 2016-03 RAN#71 R5s160033 3034 - Correction to EUTRA RRC Call Limited Service Functionality 12.	2016-03	RAN#71	R5s151043	3166	-	Correction to TestCase 7.2.3.15	12.4.0	12.5.0
2016-03   RAN#71   R5s150046   3169   - Correction to EUTRA Inter-mode measurement test case 8.3.1.14a   12.4.0   12.5.0	2016-03	RAN#71	R5s151044	3167	-	Correction to ESM test case 10.4.2	12.4.0	12.5.0
2016-03         RAN#71         R5s160001         3018         -         Correction to GCF WI-086 EUTRA RRC test case 8.5.2.1         12.4.0         12.5.0           2016-03         RAN#71         R5s160002         3019         -         Correction to function f_CalculateStartValue_ConnectedMode         12.4.0         12.5.0           2016-03         RAN#71         R5s160003         3020         -         Addition of EUTRA MFBI test case 6.1.2.22         12.4.0         12.5.0           2016-03         RAN#71         R5s160005         3021         -         Correction of GCF WI-082 test case 9.1.5.1         12.4.0         12.5.0           2016-03         RAN#71         R5s160007         3022         -         Correction to LTE CSG testcase 6.3.1         12.4.0         12.5.0           2016-03         RAN#71         R5s160008         3023         -         Correction to LTE CSG testcase 8.3.4.4         12.4.0         12.5.0           2016-03         RAN#71         R5s160010         3025         -         Correction to GCF WI-227 eMDT test cases 8.6.8.x and 8.6.9.x         12.4.0         12.5.0           2016-03         RAN#71         R5s160012         3026         -         Corrections to EMM test case 9.2.1.1.28a         12.4.0         12.5.0           2016-03         RAN#71	2016-03	RAN#71	R5s151045	3168	-	Correction to LTE-A CA test cases 8.2.4.18.x	12.4.0	12.5.0
2016-03 RAN#71 R5s160002 3019 - Correction to function f_CalculateStartValue_ConnectedMode   12.4.0   12.5.0	2016-03	RAN#71	R5s151046	3169	-	Correction to EUTRA Inter-mode measurement test case 8.3.1.14a	12.4.0	12.5.0
2016-03 RAN#71 R5s160005 3021 - Correction of GCF WI-082 test case 9.1.5.1 12.4.0 12.5.0 2016-03 RAN#71 R5s160007 3022 - Correction to f_EUTRA_SendUE_LocationInfromation 12.4.0 12.5.0 2016-03 RAN#71 R5s160008 3023 - Correction to LTE CSG testcase 6.3.1 12.4.0 12.5.0 2016-03 RAN#71 R5s160009 3024 - Correction to LTE CSG testcase 8.3.4.4 12.4.0 12.5.0 2016-03 RAN#71 R5s160010 3025 - Correction to LTE CSG testcase 8.3.4.4 12.4.0 12.5.0 2016-03 RAN#71 R5s160010 3025 - Correction to EMM test case 9.2.1.1.28a 12.4.0 12.5.0 2016-03 RAN#71 R5s160016 3027 - Correction to postamble of LTE test case 9.2.1.1.28a 12.4.0 12.5.0 2016-03 RAN#71 R5s160016 3027 - Correction to ESM test case 10.5.3 12.4.0 12.5.0 2016-03 RAN#71 R5s160021 3028 - Correction to EUTRA_RRC_Test case 8.1.1.3 12.4.0 12.5.0 2016-03 RAN#71 R5s160021 3030 - Addition of LTE Inter-RAT_IMS_Emergency Call test case 13.1.19 12.4.0 12.5.0 2016-03 RAN#71 R5s160023 3031 - Addition of LTE Inter-RAT_IMS_Emergency Call test case 13.1.20 12.5.0 2016-03 RAN#71 R5s160025 3032 - LTE_TDD: Addition of LTE Inter-RAT_IMS_Emergency Call test case 13.1.20 12.5.0 2016-03 RAN#71 R5s160027 3033 - LTE_TDD: Addition of LTE Inter-RAT_IMS_Emergency Call test case 13.1.20 12.5.0 2016-03 RAN#71 R5s160033 3034 - Correction to LTE Emergency Call test case 13.1.20 12.5.0 2016-03 RAN#71 R5s160035 3034 - Correction to LTE Inter-RAT_IMS_Emergency Call test case 13.1.20 12.5.0 2016-03 RAN#71 R5s160035 3034 - Correction to LTE Emergency Call Limited Service Functionality 12.4.0 12.5.0 2016-03 RAN#71 R5s160035 3036 - Correction to EUTRA_RRC_CA_test case 8.2.2.3.1 & 8.2.2.3.2 12.4.0 12.5.0 2016-03 RAN#71 R5s160035 3036 - Correction to EUTRA_RRC_CA_test case 8.2.2.3.1 & 8.2.2.3.2 12.4.0 12.5.0 2016-03 RAN#71 R5s160037 3037 - Addition of EUTRA_RRC_CA_test case 8.2.2.3.1 & 8.2.2.3.2 12.4.0 12.5.0 2016-03 RAN#71 R5s160037 3037 - Addition of EUTRA_RRC_CA_test case 8.2.2.3.1 & 8.2.2.3.2 12.4.0 12.5.0 2016-03 RAN#71 R5s160037 3037 - Addition of EUTRA_RRC_CA_test case 8.2.2.3.1 & 8.2.2.3.2 12.4.0 12.5.0	2016-03	RAN#71	R5s160001	3018	-	Correction to GCF WI-086 EUTRA RRC test case 8.5.2.1	12.4.0	12.5.0
2016-03   RAN#71   R5s160005   3021   -	2016-03	RAN#71	R5s160002	3019	-	Correction to function f_CalculateStartValue_ConnectedMode	12.4.0	12.5.0
2016-03   RAN#71   R5s160007   3022   Correction to f_EUTRA_SendUE_LocationInfromation   12.4.0   12.5.0	2016-03	RAN#71	R5s160003	3020	-	Addition of EUTRA MFBI test case 6.1.2.22	12.4.0	12.5.0
2016-03 RAN#71 R5s160008 3023 - Correction to LTE CSG testcase 6.3.1 12.4.0 12.5.0 2016-03 RAN#71 R5s160009 3024 - Correction to LTE CSG testcase 8.3.4.4 12.4.0 12.5.0 2016-03 RAN#71 R5s160010 3025 - Correction of GCF WI-227 eMDT test cases 8.6.8.x and 8.6.9.x 12.4.0 12.5.0 2016-03 RAN#71 R5s160012 3026 - Corrections to EMM test case 9.2.1.1.28a 12.4.0 12.5.0 2016-03 RAN#71 R5s160016 3027 - Correction to postamble of LTE test case 9.2.1.1.28a 12.4.0 12.5.0 2016-03 RAN#71 R5s160017 3028 - Correction to ESM test case 10.5.3 12.4.0 12.5.0 2016-03 RAN#71 R5s160020 3029 - Correction to EUTRA RRC Test case 8.1.1.3 12.4.0 12.5.0 2016-03 RAN#71 R5s160021 3030 - Addition of LTE Inter-RAT IMS Emergency Call test case 13.1.19 12.4.0 12.5.0 2016-03 RAN#71 R5s160023 3031 - Addition of LTE Inter-RAT IMS Emergency Call test case 13.1.20 12.4.0 12.5.0 2016-03 RAN#71 R5s160025 3032 - LTE_TDD: Addition of LTE Inter-RAT IMS Emergency Call test case 13.1.20 12.4.0 12.5.0 2016-03 RAN#71 R5s160027 3033 - LTE_TDD: Addition of LTE Inter-RAT IMS Emergency Call test case 13.1.20 2016-03 RAN#71 R5s160033 3034 - Correction to LTE Emergency Call Limited Service Functionality 12.4.0 12.5.0 2016-03 RAN#71 R5s160033 3034 - Correction to LTE CSG testcase 6.4.5 12.4.0 12.5.0 2016-03 RAN#71 R5s160035 3036 - Correction to EUTRA RRC CA test cases 8.2.2.3.1 & 8.2.2.3.2 12.4.0 12.5.0 2016-03 RAN#71 R5s160035 3036 - Correction to EUTRA RRC CA test cases 8.2.2.3.1 & 8.2.2.3.2 12.4.0 12.5.0 2016-03 RAN#71 R5s160037 3037 - Addition of EUTRA RRC CA test cases 8.2.2.3.1 & 8.2.2.3.2 12.4.0 12.5.0 2016-03 RAN#71 R5s160037 3037 - Addition of EUTRA RRC CA test cases 8.2.2.3.1 & 8.2.2.3.2 12.4.0 12.5.0 2016-03 RAN#71 R5s160037 3037 - Addition of EUTRA RRC CA test cases 8.2.2.3.1 & 8.2.2.3.2 12.4.0 12.5.0 2016-03 RAN#71 R5s160037 3037 - Addition of EUTRA RRC CA test cases 8.2.2.3.1 & 8.2.2.3.2 12.4.0 12.5.0 2016-03 RAN#71 R5s160037 3037 - Addition of EUTRA RRC CA test cases 8.2.2.3.1 & 8.2.2.3.2 12.4.0 12.5.0 2016-03 RAN#71 R5s160037 3037 - Addition of EUTRA RR	2016-03	RAN#71	R5s160005	3021	-	Correction of GCF WI-082 test case 9.1.5.1	12.4.0	12.5.0
2016-03 RAN#71 R5s160009 3024 - Correction to LTE CSG testcase 8.3.4.4 12.4.0 12.5.0 2016-03 RAN#71 R5s160010 3025 - Correction of GCF WI-227 eMDT test cases 8.6.8.x and 8.6.9.x 12.4.0 12.5.0 2016-03 RAN#71 R5s160012 3026 - Corrections to EMM test case 9.2.1.1.28a 12.4.0 12.5.0 2016-03 RAN#71 R5s160016 3027 - Correction to postamble of LTE test case 9.2.1.1.28a 12.4.0 12.5.0 2016-03 RAN#71 R5s160017 3028 - Correction to ESM test case 10.5.3 12.4.0 12.5.0 2016-03 RAN#71 R5s160020 3029 - Correction to EUTRA RRC Test case 8.1.1.3 12.4.0 12.5.0 2016-03 RAN#71 R5s160021 3030 - Addition of LTE Inter-RAT IMS Emergency Call test case 13.1.19 12.4.0 12.5.0 2016-03 RAN#71 R5s160023 3031 - Addition of LTE Inter-RAT IMS Emergency Call test case 13.1.20 12.4.0 12.5.0 2016-03 RAN#71 R5s160025 3032 - LTE_TDD: Addition of LTE Inter-RAT IMS Emergency Call test case 13.1.20 12.4.0 12.5.0 2016-03 RAN#71 R5s160027 3033 - LTE_TDD: Addition of LTE Inter-RAT IMS Emergency Call test case 13.1.20 2016-03 RAN#71 R5s160033 3034 - Corrections to LTE Emergency Call Limited Service Functionality 12.4.0 12.5.0 2016-03 RAN#71 R5s160034 3035 - Corrections to LTE Emergency Call Limited Service Functionality 12.4.0 12.5.0 2016-03 RAN#71 R5s160035 3036 - Correction to EUTRA RRC CA test case 8.2.2.3.1 & 8.2.2.3.2 12.4.0 12.5.0 2016-03 RAN#71 R5s160037 3037 - Addition of EUTRA RRC CA test case 8.2.2.6.2 12.4.0 12.5.0 2016-03 RAN#71 R5s160037 3037 - Addition of EUTRA RRC CA test case 8.2.2.6.2 12.4.0 12.5.0	2016-03	RAN#71	R5s160007	3022	-	Correction to f_EUTRA_SendUE_LocationInfromation	12.4.0	12.5.0
2016-03   RAN#71   R5s160010   3025   Correction of GCF WI-227 eMDT test cases 8.6.8.x and 8.6.9.x   12.4.0   12.5.0	2016-03	RAN#71	R5s160008	3023	-	Correction to LTE CSG testcase 6.3.1	12.4.0	12.5.0
2016-03 RAN#71 R5s160012 3026 - Corrections to EMM test case 9.2.1.1.28a 12.4.0 12.5.0 2016-03 RAN#71 R5s160016 3027 - Correction to postamble of LTE test case 9.2.1.1.28a 12.4.0 12.5.0 2016-03 RAN#71 R5s160017 3028 - Correction to ESM test case 10.5.3 12.4.0 12.5.0 2016-03 RAN#71 R5s160020 3029 - Correction to EUTRA RRC Test case 8.1.1.3 12.4.0 12.5.0 2016-03 RAN#71 R5s160021 3030 - Addition of LTE Inter-RAT IMS Emergency Call test case 13.1.19 12.4.0 12.5.0 2016-03 RAN#71 R5s160023 3031 - Addition of LTE Inter-RAT IMS Emergency Call test case 13.1.20 12.4.0 12.5.0 2016-03 RAN#71 R5s160025 3032 - LTE_TDD: Addition of LTE Inter-RAT IMS Emergency Call test case 13.1.20 2016-03 RAN#71 R5s160027 3033 - LTE_TDD: Addition of LTE Inter-RAT IMS Emergency Call test case 13.1.20 2016-03 RAN#71 R5s160033 3034 - Corrections to LTE Emergency Call Limited Service Functionality 12.4.0 12.5.0 2016-03 RAN#71 R5s160034 3035 - Corrections to LTE Emergency Call Limited Service Functionality 12.4.0 12.5.0 2016-03 RAN#71 R5s160035 3036 - Correction to LTE CSG testcase 6.4.5 12.4.0 12.5.0 2016-03 RAN#71 R5s160035 3036 - Correction to EUTRA RRC CA test cases 8.2.2.3.1 & 8.2.2.3.2 12.4.0 12.5.0 2016-03 RAN#71 R5s160037 3037 - Addition of EUTRA RRC CA test cases 8.2.2.3.1 & 8.2.2.3.2 12.4.0 12.5.0 2016-03 RAN#71 R5s160037 3037 - Addition of EUTRA RRC CA test cases 8.2.2.3.1 & 8.2.2.3.2 12.4.0 12.5.0 2016-03 RAN#71 R5s160037 3037 - Addition of EUTRA Rel-11 eDDA test case 8.2.2.6.2	2016-03	RAN#71	R5s160009	3024	-	Correction to LTE CSG testcase 8.3.4.4	12.4.0	12.5.0
2016-03 RAN#71 R5s160016 3027 - Correction to postamble of LTE test case 9.2.1.1.28a 12.4.0 12.5.0 2016-03 RAN#71 R5s160017 3028 - Correction to ESM test case 10.5.3 12.4.0 12.5.0 2016-03 RAN#71 R5s160020 3029 - Correction to EUTRA RRC Test case 8.1.1.3 12.4.0 12.5.0 2016-03 RAN#71 R5s160021 3030 - Addition of LTE Inter-RAT IMS Emergency Call test case 13.1.19 12.4.0 12.5.0 2016-03 RAN#71 R5s160023 3031 - Addition of LTE Inter-RAT IMS Emergency Call test case 13.1.20 12.4.0 12.5.0 2016-03 RAN#71 R5s160025 3032 - LTE_TDD: Addition of LTE Inter-RAT IMS Emergency Call test case 13.1.20 12.4.0 12.5.0 2016-03 RAN#71 R5s160027 3033 - LTE_TDD: Addition of LTE Inter-RAT IMS Emergency Call test case 13.1.20 12.4.0 12.5.0 2016-03 RAN#71 R5s160037 3034 - Corrections to LTE Emergency Call Limited Service Functionality 12.4.0 12.5.0 2016-03 RAN#71 R5s160034 3035 - Correction to LTE CSG testcase 6.4.5 12.4.0 12.5.0 2016-03 RAN#71 R5s160035 3036 - Correction to EUTRA RRC CA test cases 8.2.2.3.1 & 8.2.2.3.2 12.4.0 12.5.0 2016-03 RAN#71 R5s160037 3037 - Addition of EUTRA RRC CA test case 8.2.2.6.2 12.4.0 12.5.0	2016-03	RAN#71	R5s160010	3025	-	Correction of GCF WI-227 eMDT test cases 8.6.8.x and 8.6.9.x	12.4.0	12.5.0
2016-03 RAN#71 R5s160020 3029 - Correction to EUTRA RRC Test case 8.1.1.3 12.4.0 12.5.0 2016-03 RAN#71 R5s160020 3029 - Addition of LTE Inter-RAT IMS Emergency Call test case 13.1.19 12.4.0 12.5.0 2016-03 RAN#71 R5s160023 3031 - Addition of LTE Inter-RAT IMS Emergency Call test case 13.1.20 12.4.0 12.5.0 2016-03 RAN#71 R5s160025 3032 - LTE_TDD: Addition of LTE Inter-RAT IMS Emergency Call test case 13.1.20 12.4.0 12.5.0 2016-03 RAN#71 R5s160027 3033 - LTE_TDD: Addition of LTE Inter-RAT IMS Emergency Call test case 13.1.20 2016-03 RAN#71 R5s160037 3034 - LTE_TDD: Addition of LTE Inter-RAT IMS Emergency Call test case 13.1.20 12.4.0 12.5.0 2016-03 RAN#71 R5s160037 3035 - Corrections to LTE Emergency Call Limited Service Functionality 12.4.0 12.5.0 2016-03 RAN#71 R5s160034 3035 - Correction to LTE CSG testcase 6.4.5 12.4.0 12.5.0 2016-03 RAN#71 R5s160035 3036 - Correction to EUTRA RRC CA test cases 8.2.2.3.1 & 8.2.2.3.2 12.4.0 12.5.0 2016-03 RAN#71 R5s160037 3037 - Addition of EUTRA RRC CA test case 8.2.2.6.2 12.4.0 12.5.0	2016-03	RAN#71	R5s160012	3026	-	Corrections to EMM test case 9.2.1.1.28a	12.4.0	12.5.0
2016-03 RAN#71 R5s160020 3029 - Correction to EUTRA RRC Test case 8.1.1.3 12.4.0 12.5.0 2016-03 RAN#71 R5s160021 3030 - Addition of LTE Inter-RAT IMS Emergency Call test case 13.1.19 12.4.0 12.5.0 2016-03 RAN#71 R5s160023 3031 - Addition of LTE Inter-RAT IMS Emergency Call test case 13.1.20 12.4.0 12.5.0 2016-03 RAN#71 R5s160025 3032 - LTE_TDD: Addition of LTE Inter-RAT IMS Emergency Call test case 13.1.19 12.4.0 12.5.0 2016-03 RAN#71 R5s160027 3033 - LTE_TDD: Addition of LTE Inter-RAT IMS Emergency Call test case 13.1.10 2016-03 RAN#71 R5s160033 3034 - Corrections to LTE Emergency Call Limited Service Functionality 12.4.0 12.5.0 2016-03 RAN#71 R5s160034 3035 - Correction to LTE CSG testcase 6.4.5 12.4.0 12.5.0 2016-03 RAN#71 R5s160035 3036 - Correction to EUTRA RRC CA test cases 8.2.2.3.1 & 8.2.2.3.2 12.4.0 12.5.0 2016-03 RAN#71 R5s160037 3037 - Addition of EUTRA Rel-11 eDDA test case 8.2.2.6.2 12.4.0 12.5.0	2016-03	RAN#71	R5s160016	3027	-	Correction to postamble of LTE test case 9.2.1.1.28a	12.4.0	12.5.0
2016-03 RAN#71 R5s160021 3030 - Addition of LTE Inter-RAT IMS Emergency Call test case 13.1.19 12.4.0 12.5.0  2016-03 RAN#71 R5s160023 3031 - Addition of LTE Inter-RAT IMS Emergency Call test case 13.1.20 12.4.0 12.5.0  2016-03 RAN#71 R5s160025 3032 - LTE_TDD: Addition of LTE Inter-RAT IMS Emergency Call test case 13.1.20 12.4.0 12.5.0  2016-03 RAN#71 R5s160027 3033 - LTE_TDD: Addition of LTE Inter-RAT IMS Emergency Call test case 13.1.19  2016-03 RAN#71 R5s160033 3034 - LTE_TDD: Addition of LTE Inter-RAT IMS Emergency Call test case 13.1.20  2016-03 RAN#71 R5s160033 3034 - Corrections to LTE Emergency Call Limited Service Functionality 12.4.0 12.5.0  2016-03 RAN#71 R5s160035 3036 - Correction to LTE CSG testcase 6.4.5 12.4.0 12.5.0  2016-03 RAN#71 R5s160037 3037 - Addition of EUTRA RRC CA test case 8.2.2.3.1 & 8.2.2.3.2 12.4.0 12.5.0	2016-03	RAN#71	R5s160017	3028	-	Correction to ESM test case 10.5.3	12.4.0	12.5.0
2016-03 RAN#71 R5s160023 3031 - Addition of LTE Inter-RAT IMS Emergency Call test case 13.1.20 12.4.0 12.5.0  2016-03 RAN#71 R5s160025 3032 - LTE_TDD: Addition of LTE Inter-RAT IMS Emergency Call test case 13.1.19  2016-03 RAN#71 R5s160027 3033 - LTE_TDD: Addition of LTE Inter-RAT IMS Emergency Call test case 13.1.20  2016-03 RAN#71 R5s160033 3034 - Corrections to LTE Emergency Call Limited Service Functionality 12.4.0 12.5.0  2016-03 RAN#71 R5s160034 3035 - Correction to LTE CSG testcase 6.4.5 12.4.0 12.5.0  2016-03 RAN#71 R5s160035 3036 - Correction to EUTRA RRC CA test cases 8.2.2.3.1 & 8.2.2.3.2 12.4.0 12.5.0  2016-03 RAN#71 R5s160037 3037 - Addition of EUTRA Rel-11 eDDA test case 8.2.2.6.2 12.4.0 12.5.0	2016-03	RAN#71	R5s160020	3029	-	Correction to EUTRA RRC Test case 8.1.1.3	12.4.0	12.5.0
2016-03 RAN#71 R5s160025 3032 - LTE_TDD: Addition of LTE Inter-RAT IMS Emergency Call test case 13.1.19 2016-03 RAN#71 R5s160027 3033 - LTE_TDD: Addition of LTE Inter-RAT IMS Emergency Call test 12.4.0 12.5.0 case 13.1.20 2016-03 RAN#71 R5s160033 3034 - Corrections to LTE Emergency Call Limited Service Functionality 12.4.0 12.5.0 2016-03 RAN#71 R5s160034 3035 - Correction to LTE CSG testcase 6.4.5 12.4.0 12.5.0 2016-03 RAN#71 R5s160035 3036 - Correction to EUTRA RRC CA test cases 8.2.2.3.1 & 8.2.2.3.2 12.4.0 12.5.0 2016-03 RAN#71 R5s160037 3037 - Addition of EUTRA Rel-11 eDDA test case 8.2.2.6.2 12.4.0 12.5.0	2016-03	RAN#71	R5s160021	3030	-	Addition of LTE Inter-RAT IMS Emergency Call test case 13.1.19	12.4.0	12.5.0
Case 13.1.19   Case 13.1.19   Case 13.1.19   Case 13.1.19   Case 13.1.20   Case 13.1.20   Case 13.1.20   Case 13.1.20   Case 13.1.20   Corrections to LTE Emergency Call Limited Service Functionality   12.4.0   12.5.0   Case 13.1.20   Case 13.1.	2016-03	RAN#71	R5s160023	3031	-	Addition of LTE Inter-RAT IMS Emergency Call test case 13.1.20	12.4.0	12.5.0
2016-03       RAN#71       R5s160027       3033       -       LTE_TDD: Addition of LTE Inter-RAT IMS Emergency Call test case 13.1.20       12.4.0       12.5.0         2016-03       RAN#71       R5s160033       3034       -       Corrections to LTE Emergency Call Limited Service Functionality       12.4.0       12.5.0         2016-03       RAN#71       R5s160034       3035       -       Correction to LTE CSG testcase 6.4.5       12.4.0       12.5.0         2016-03       RAN#71       R5s160035       3036       -       Correction to EUTRA RRC CA test cases 8.2.2.3.1 & 8.2.2.3.2       12.4.0       12.5.0         2016-03       RAN#71       R5s160037       3037       -       Addition of EUTRA Rel-11 eDDA test case 8.2.2.6.2       12.4.0       12.5.0	2016-03	RAN#71	R5s160025	3032	-	• • •	12.4.0	12.5.0
2016-03       RAN#71       R5s160033       3034       -       Corrections to LTE Emergency Call Limited Service Functionality       12.4.0       12.5.0         2016-03       RAN#71       R5s160034       3035       -       Correction to LTE CSG testcase 6.4.5       12.4.0       12.5.0         2016-03       RAN#71       R5s160035       3036       -       Correction to EUTRA RRC CA test cases 8.2.2.3.1 & 8.2.2.3.2       12.4.0       12.5.0         2016-03       RAN#71       R5s160037       3037       -       Addition of EUTRA Rel-11 eDDA test case 8.2.2.6.2       12.4.0       12.5.0	2016-03	RAN#71	R5s160027	3033	-	LTE_TDD: Addition of LTE Inter-RAT IMS Emergency Call test	12.4.0	12.5.0
2016-03 RAN#71 R5s160035 3036 - Correction to EUTRA RRC CA test cases 8.2.2.3.1 & 8.2.2.3.2 12.4.0 12.5.0 2016-03 RAN#71 R5s160037 3037 - Addition of EUTRA Rel-11 eDDA test case 8.2.2.6.2 12.4.0 12.5.0	2016-03	RAN#71	R5s160033	3034	-		12.4.0	12.5.0
2016-03 RAN#71 R5s160037 3037 - Addition of EUTRA Rel-11 eDDA test case 8.2.2.6.2 12.4.0 12.5.0	2016-03	RAN#71	R5s160034	3035	-	Correction to LTE CSG testcase 6.4.5	12.4.0	12.5.0
	2016-03	RAN#71	R5s160035	3036	-	Correction to EUTRA RRC CA test cases 8.2.2.3.1 & 8.2.2.3.2	12.4.0	12.5.0
2016-03 RAN#71 R5s160039 3038 - LTE-TDD : Addition of EUTRA Rel-11 eDDA test case 8.2.2.6.2 12.4.0 12.5.0	2016-03	RAN#71	R5s160037	3037	-	Addition of EUTRA Rel-11 eDDA test case 8.2.2.6.2	12.4.0	12.5.0
	2016-03	RAN#71	R5s160039	3038	-	LTE-TDD : Addition of EUTRA Rel-11 eDDA test case 8.2.2.6.2	12.4.0	12.5.0

Date	TSG #	TSG Doc.	CR	Rev	Subject/Comment	Old	New
2016-03	RAN#71	R5s160042	3040	-	Correction to UL CA inter-band test cases	12.4.0	12.5.0
2016-03	RAN#71	R5s160044	3041	-	Corrections to ESM test case 10.4.2	12.4.0	12.5.0
2016-03	RAN#71	R5s160047	3042	-	Correction to EUTRA MAC test case 7.1.4.4	12.4.0	12.5.0
2016-03	RAN#71	R5s160048	3043	-	Corrections to XID/ IPv6 handling in LTE-GERAN test cases	12.4.0	12.5.0
2016-03	RAN#71	R5s160049	3044	-	Correction to EUTRA EMM test case 9.2.3.1.6	12.4.0	12.5.0
2016-03	RAN#71	R5s160050	3045	-	Correction to EUTRA RRC test case 8.5.4.1 for multi-PDN	12.4.0	12.5.0
2016-03	RAN#71	R5s160051	3046	-	Operation Correction to EUTRA RRC test case 8.5.4.1 for IMS enabled UE	12.4.0	12.5.0
2016-03	RAN#71	R5s160053	3048	-	(Multi PDN support) Correction to LTE SSAC test case 13.5.3	12.4.0	12.5.0
2016-03	RAN#71	R5s160056	3050	-	Correction to EUTRA RRC InterRAT measurement on 1xRTT test	12.4.0	12.5.0
2016-03	RAN#71	R5s160057	3051	-	Correction to test case 9.3.1.16	12.4.0	12.5.0
2016-03	RAN#71	R5s160059	3052	-	Correction to TestCase 7.1.4.7a	12.4.0	12.5.0
2016-03	RAN#71	R5s160063	3054	-	Correction to EMM test case 9.3.1.17 for IMS-enabled UEs	12.4.0	12.5.0
2016-03	RAN#71	R5s160064	3055	-	Corrections to eMBMS_SC test case 17.4.10.1 and 17.4.10.2	12.4.0	12.5.0
2016-03	RAN#71	R5s160065	3056	-	Correction to IMS emergency test cases 13.1.19 and 13.1.20	12.4.0	12.5.0
2016-03	RAN#71	R5s160066	3057	-	Correction to EUTRA Idle Mode CSG test case 6.3.4	12.4.0	12.5.0
2016-03	RAN#71	R5s160067	3058	-	Correction to EUTRA Idle mode HeNB test case 6.4.6	12.4.0	12.5.0
2016-03	RAN#71	R5s160068	3059	-	Correction for EMM test case 9.2.2.1.3	12.4.0	12.5.0
2016-03	RAN#71	R5s160079	3062	-	Correction to test case 9.2.3.1.16 with IMS enabled	12.4.0	12.5.0
2016-03	RAN#71	R5s160080	3063	-	Correction to test case 9.2.3.1.18 with IMS enabled	12.4.0	12.5.0
2016-03	RAN#71	R5s160081	3064	-	Correction to test case 9.2.3.1.18a with IMS enabled	12.4.0	12.5.0
2016-03	RAN#71	R5s160083	3066	-	LTE_TDD: Addition of LTE-A Carrier Aggregation test case	12.4.0	12.5.0
2016-03	RAN#71	R5s160084	3067	-	7.1.4.19.1 Addition of LTE-A Carrier Aggregation test case 7.1.4.19.1	12.4.0	12.5.0
2016-03	RAN#71	R5s160091	3068	-	Correction to LTE IRAT testcase 6.3.3	12.4.0	12.5.0
2016-03	RAN#71	R5s160093	3070	-	Addition of LTE-CA Inter band test case 8.5.1.7.2 in Rel-12 FDD+TDD band combination	12.4.0	12.5.0
2016-03	RAN#71	R5s160094	3071	-	Correction to LTE IRAT testcase 6.3.4	12.4.0	12.5.0
2016-03	RAN#71	R5s160095	3072	-	Correction to LTE IRAT testcase 6.4.6	12.4.0	12.5.0
2016-03	RAN#71	R5s160097	3073	-	Correction to EUTRA EMM test cases 9.4.x on multi-PDN UE	12.4.0	12.5.0
2016-03	RAN#71	R5s160098	3074	-	Correction to EUTRA band 25 – CDMA BC 1 band combination	12.4.0	12.5.0
2016-03	RAN#71	R5s160103	3079	-	Addition of Rel-12 SSAC test case 13.5.1a	12.4.0	12.5.0
2016-03	RAN#71	R5s160104	3080	-	LTE_TDD : Addition of Rel-12 SSAC test case 13.5.1a	12.4.0	12.5.0
2016-03	RAN#71	R5s160110	3082	-	Addition of Rel-12 SSAC test case 13.5.2a	12.4.0	12.5.0
2016-03	RAN#71	R5s160112	3083	-	LTE_TDD : Addition of Rel-12 SSAC test case 13.5.2a	12.4.0	12.5.0
2016-03	RAN#71	R5s160118	3086	-	Addition of Rel-12 SSAC test case 13.5.3a	12.4.0	12.5.0
2016-03	RAN#71	R5s160120	3087	-	LTE_TDD : Addition of Rel-12 SSAC test case 13.5.3a	12.4.0	12.5.0
2016-03	RAN#71	R5s160123	3089	-	Correction to LTE IRAT MFBI test case 6.2.3.35	12.4.0	12.5.0
2016-03	RAN#71	R5s160124	3090	-	Correction to EUTRA RRC Handover test cases 8.2.4.13a, 8.3.1.12a and 8.3.1.13a	12.4.0	12.5.0
2016-03	RAN#71	R5s160126	3091	-	Correction to Cell-FACH RB setup procedure.	12.4.0	12.5.0

Date	TSG #	TSG Doc.	CR	Rev	Subject/Comment	Old	New
2016-03	RAN#71	R5s160133	3093	-	Facilitating support for IMS registration over UTRAN for Inter-RAT test cases starting in UTRAN	12.4.0	12.5.0
2016-03	RAN#71	R5s160134	3094	-	Addition of LTE-CA Inter band test case 8.2.4.19.2 in Rel-12 FDD+TDD band combination	12.4.0	12.5.0
2016-03	RAN#71	R5s160137	3095	-	Correction to RPLMN test case 6.1.1.8	12.4.0	12.5.0
2016-03	RAN#71	R5s160138	3096	-	Correction to RPLMN test case 6.1.1.9.	12.4.0	12.5.0
2016-03	RAN#71	R5s160140	3099	-	Correction to eDDA Testcase 8.2.2.6.3	12.4.0	12.5.0
2016-03	RAN#71	R5s160141	3100	-	Correction to eMDT Testcase 8.6.7.4	12.4.0	12.5.0
2016-03	RAN#71	R5s160142	3101	-	Correction to eMDT testcase 8.6.7.1	12.4.0	12.5.0
2016-03	RAN#71	R5s160144	3102	-	Correction to function f_IMS_MessageRequest_MessageHeaderRX_RSRVCC	12.4.0	12.5.0
2016-03	RAN#71	R5s160145	3103	-	Correction to LTE-A eMBMS-SC-CA test case 17.4.9.1 and 17.4.9.2	12.4.0	12.5.0
2016-03	RAN#71	R5s160146	3104	-	Correction to encoding of IMS APN name (IMS enabled UE / Multi-PDN)	12.4.0	12.5.0
2016-03	RAN#71	R5s160147	3105	-	Correction to test case 8.2.4.14a, function f_TC_8_2_4_14a_EUTRA() in RRC_Handover.ttcn	12.4.0	12.5.0
2016-03	RAN#71	R5s160154	3106	-	Correction to LTE IRAT test case 9.2.3.3.1	12.4.0	12.5.0
2016-03	RAN#71	R5s160155	3107	-	Addition of GCF WI-227 Inter-RAT eMDT test case 8.6.5.4	12.4.0	12.5.0
2016-03	RAN#71	R5s160159	3109	-	LTE_TDD - Addition of 6.2.3.27 - InterRAT GCF WI-97 EUTRA<>GERAN Test case	12.4.0	12.5.0
2016-03	RAN#71	R5s160160	3110	-	Correction for SysInfo Configuration c14	12.4.0	12.5.0
2016-03	RAN#71	R5s160163	3113	-	LTE_TDD : Addition of EUTRA Rel-11 eMDT test case 8.6.5.4	12.4.0	12.5.0
2016-03	RAN#71	R5s160172	3117	-	Correction to applicability for EUTRA MFBI test case 6.1.2.22	12.4.0	12.5.0
2016-03	RAN#71	R5s160253	3174	-	Corrections to IMS emergency call test cases	12.4.0	12.5.0
2016-03	RAN#71	RP-160124	3121	-	CR to 36.523-3: Add new verified and e-mail agreed TTCN test cases in the TC lists in 36.523-3 (prose), Annex A	12.4.0	12.5.0
2016-06	RAN#72	R5-162026	3249	-	D2D ProSe: Test Model updates	12.5.0	12.6.0
2016-06	RAN#72	R5-163035	3281	1	Dual Connectivity: Test Model updates	12.5.0	12.6.0
2016-06	RAN#72	R5-163084	3288	1	Addition of PIXIT parameter required for MFBI ehancement test case	12.5.0	12.6.0
2016-06	RAN#72	R5-163085	3248	1	Routine maintenance for TS 36.523-3	12.5.0	12.6.0
2016-06	RAN#72	R5s160296	3201	-	Correction to IMS Emergency Call test case 11.2.6	12.5.0	12.6.0
2016-06	RAN#72	R5s160298	3202	-	Addition of Rel-11 EUTRA MAC test case 7.1.2.10.1	12.5.0	12.6.0
2016-06	RAN#72	R5s160301	3204	-	Addition of Rel-11 EUTRA MAC test case 7.1.2.10.3	12.5.0	12.6.0
2016-06	RAN#72	R5s160303	3205	-	Addition of LTE-CA Inter band test case 8.2.2.3.2 in Rel-12 FDD+TDD band combination	12.5.0	12.6.0
2016-06	RAN#72	R5s160305	3206	-	Correction to Rel-10 EUTRA MAC test cases 7.1.4.18 and 7.1.4.21	12.5.0	12.6.0
2016-06	RAN#72	R5s160306	3207	-	Correction to EMM test case 9.1.3.1 for IMS-enabled UE	12.5.0	12.6.0
2016-06	RAN#72	R5s160308	3209	-	Correction to EMM test case 9.1.2.5 (Multi-PDN / IMS enabled UE)	12.5.0	12.6.0
2016-06	RAN#72	R5s160309	3210	-	Correction to EMM test case 9.1.2.7 (Multi-PDN / IMS enabled UE)	12.5.0	12.6.0
2016-06	RAN#72	R5s160315	3213	-	Addition of LTE-A CA 2UL test case 7.1.2.11.2	12.5.0	12.6.0
2016-06	RAN#72	R5s160317	3214	-	LTE_TDD: Addition of LTE-A CA 2UL test case 7.1.2.11.2	12.5.0	12.6.0
2016-06	RAN#72	R5s160319	3215	-	Correction to function f_Get_508_EPSBearerTI	12.5.0	12.6.0
2016-06	RAN#72	R5s160320	3216	-	Correction to EUTRA RRC test case 8.5.4.1	12.5.0	12.6.0
2016-06	RAN#72	R5s160321	3217	-	Correction to EMM test case 9.2.3.1.25	12.5.0	12.6.0
2016-06	RAN#72	R5s160322	3218	-	Addition of Rel-11 LTE-A CA test case 8.2.2.7.3	12.5.0	12.6.0
		•		1			i

Date	TSG #	TSG Doc.	CR	Rev	Subject/Comment	Old	New
2016-06	RAN#72	R5s160326	3219	-	Correction to testcase 7.3.5.5	12.5.0	12.6.0
2016-06	RAN#72	R5s160327	3220	-	Correction to IMS Emergency Call test case 11.2.6	12.5.0	12.6.0
2016-06	RAN#72	R5s160329	3222	-	Correction to Cell-FACH RB setup procedure	12.5.0	12.6.0
2016-06	RAN#72	R5s160330	3223	-	Correction to (x)SRVCC test cases 13.4.3.2, 13.4.3.15 and 13.4.3.18	12.5.0	12.6.0
2016-06	RAN#72	R5s160331	3224	-	Corrections to EMM test case 9.2.1.1.29	12.5.0	12.6.0
2016-06	RAN#72	R5s160333	3226	-	Correction to test case 9.2.3.2.14 with IMS enabled	12.5.0	12.6.0
2016-06	RAN#72	R5s160334	3227	-	Corrections to EMM test cases 9.2.1.1.1a and 9.2.1.1.1b for Multi-PDN UEs	12.5.0	12.6.0
2016-06	RAN#72	R5s160335	3228	-	Correction to EMM test case 9.2.3.1.16 for IMS-enabled UE	12.5.0	12.6.0
2016-06	RAN#72	R5s160336	3229	-	Corrections to Rel-12 SSAC test cases	12.5.0	12.6.0
2016-06	RAN#72	R5s160337	3230	-	Correction to EUTRA LTE-A<>IRAT TestCase 8.6.5.4	12.5.0	12.6.0
2016-06	RAN#72	R5s160340	3231	-	Correction to EMM test case 9.2.2.2.14 (IMS enabled UE / Multi-PDN)	12.5.0	12.6.0
2016-06	RAN#72	R5s160341	3232	-	Correction to usage of function f_EUTRA_RRC_ActivateSecurity	12.5.0	12.6.0
2016-06	RAN#72	R5s160342	3233	-	Correction to function	12.5.0	12.6.0
2016-06	RAN#72	R5s160343	3234	-	f_EUTRA_MobileInfo_GetUECapability_UECategoryExtn  Corrections to GCF WI-086 CSG test case 6.3.4	12.5.0	12.6.0
2016-06	RAN#72	R5s160344	3235	-	Corrections to CSG test case 6.4.6	12.5.0	12.6.0
2016-06	RAN#72	R5s160346	3237	-	Correction to function	12.5.0	12.6.0
2016-06	RAN#72	R5s160347	3238	-	f_EUTRA_508RRC_IntraLTE_HO_InterCell_Common_Steps1_12 Correction to Emergency Call test case 11.2.3	12.5.0	12.6.0
2016-06	RAN#72	R5s160348	3239	-	Correction to GCF WI-082 test case 9.2.3.1.18 with IMS enabled	12.5.0	12.6.0
2016-06	RAN#72	R5s160350	3241	-	Correction of GCF WI-082 EMM test case 9.1.5.1	12.5.0	12.6.0
2016-06	RAN#72	R5s160351	3242	-	Correction to LTE-A eMBMS-SC-CA test case 17.4.9.1 and	12.5.0	12.6.0
2016-06	RAN#72	R5s160354	3244	-	17.4.9.2. Addition of LTE-A UL CA test case 7.1.4.20.3	12.5.0	12.6.0
2016-06	RAN#72	R5s160359	3245	-	Corrections to EMM test case 9.2.1.2.1 for Multi-PDN UE	12.5.0	12.6.0
2016-06	RAN#72	R5s160360	3246	-	Corrections to EMM test case 9.2.1.1.19 for Multi-PDN UE	12.5.0	12.6.0
2016-06	RAN#72	R5s160361	3247	-	Corrections to EMM test case 9.2.1.1.24 for Multi-PDN UE	12.5.0	12.6.0
2016-06	RAN#72	R5s160362	3250	-	Corrections to EMM test case 9.2.1.1.1 for Multi-PDN UE	12.5.0	12.6.0
2016-06	RAN#72	R5s160363	3251	-	Corrections to EMM test case 9.2.1.2.1d for Multi-PDN UE	12.5.0	12.6.0
2016-06	RAN#72	R5s160365	3253	-	Correction to EUTRA LTE<>IRAT TestCase 6.2.1.2 and 6.2.1.3	12.5.0	12.6.0
2016-06	RAN#72	R5s160367	3254	-	Correction to IMS MO video call SSAC test case 13.5.2a	12.5.0	12.6.0
2016-06	RAN#72	R5s160368	3255	-	Corrections to EMM test case 9.2.1.1.18 for Multi-PDN UE	12.5.0	12.6.0
2016-06	RAN#72	R5s160369	3256	-	Corrections to EMM test case 9.2.1.2.4a for Multi-PDN UE	12.5.0	12.6.0
2016-06	RAN#72	R5s160370	3257	-	Corrections to EMM test case 9.2.1.1.26 for Multi-PDN UE	12.5.0	12.6.0
2016-06	RAN#72	R5s160376	3259	-	Corrections to EUTRA Idle Mode test case 6.1.1.4 for Multi-PDN UE	12.5.0	12.6.0
2016-06	RAN#72	R5s160383	3260	-	Corrections to EUTRA MAC test cases 7.1.2.8 and 7.1.3.9	12.5.0	12.6.0
2016-06	RAN#72	R5s160384	3261	-	LTE_TDD: Correction to EUTRA eMDT test case 8.6.8.5	12.5.0	12.6.0
2016-06	RAN#72	R5s160385	3262	-	Correction to UTRAN Registration procedure with IMS enabled for LTE-IRAT test cases	12.5.0	12.6.0
2016-06	RAN#72	R5s160386	3263	-	Corrections to EMM test case 9.2.1.1.2 for IMS-enabled UE	12.5.0	12.6.0
2016-06	RAN#72	R5s160387	3264	-	Corrections to EMM test case 9.2.2.1.2 for IMS-enabled UE	12.5.0	12.6.0

Date	TSG#	TSG Doc.	CR	Rev	Subject/Comment	Old	New
2016-06	RAN#72	R5s160388	3265	-	Correction to IMS Emergency Call test case 11.2.3 for Multi-PDN	12.5.0	12.6.0
2016-06	RAN#72	R5s160391	3266	-	Correction to GERAN ciphering setup for InterRAT test cases with	12.5.0	12.6.0
2016-06	RAN#72	R5s160393	3267	-	IMS relation Correction to test cases 9.2.3.1.15, 9.2.3.1.15a and 9.2.3.1.18a	12.5.0	12.6.0
2016-06	RAN#72	R5s160394	3268	-	with MultiPDN configuration  Correction to LTE-IRAT test cases 6.2.3.13 & 6.2.3.4 for IMS over	12.5.0	12.6.0
2016-06	RAN#72	R5s160395	3269	-	UTRA enabled UEs Correction to LTE-A eMBMS-SC-CA test case 17.4.9.1 and	12.5.0	12.6.0
2016-06	RAN#72	R5s160396	3270	-	17.4.9.2 Correction to CA / RRC connection reconfiguration test cases	12.5.0	12.6.0
2016-06	RAN#72	R5s160397	3271	-	8.2.4.17.x  Correction to f_EUTRA_508RRC_IntraLTE_CA_HO_InterCell	12.5.0	12.6.0
2016-06	RAN#72	R5s160398	3272	-	Correction to test case 7.1.4.12	12.5.0	12.6.0
2016-06	RAN#72	R5s160399	3273	-	Corrections to EMM test case 9.2.1.2.2 for IMS-enabled UE	12.5.0	12.6.0
2016-06	RAN#72	R5s160400	3274	-	Addition of PTCRB RFT-111 EUTRA Hybrid Cell TestCase 6.4.7	12.5.0	12.6.0
2016-06	RAN#72	R5s160402	3276	-	Corrections to EMM test case 9.2.1.2.3 for IMS-enabled UE		12.6.0
2016-06	RAN#72	R5s160404		-	Corrections to EMM test case 9.2.1.2.4 for Multi-PDN UE		12.6.0
2016-06	RAN#72	R5s160405		-	Corrections to testcase 11.2.8	12.5.0	
2016-06	RAN#72	R5s160407		-	Correction to NIMTC test case 10.5.4		12.6.0
2016-06		R5s160408			Corrections to EMM test case 9.2.3.2.11 for IMS-enabled UE		12.6.0
2016-06	RAN#72	R5s160412		_	Correction to GCF WI-227 Inter-RAT eMDT test case 8.6.7.4		12.6.0
2016-06	RAN#72	R5s160414		_	Corrections to EMM test case 9.2.2.2.1 for Multi-PDN UE		12.6.0
2016-06	RAN#72	R5s160415			Corrections to EMM test case 9.2.3.1.5 for Multi-PDN UE	12.5.0	
2016-06		R5s160416		-	Corrections to EMM test case 9.2.3.2.2 for IMS-enabled UE		12.6.0
2016-06		R5s160417		-	Correction to EMM test case 9.2.1.1.30	12.5.0	
2016-06	RAN#72	R5s160418		-	Correction to CMAS test case 18.1.3 for IMS enabled UE with Multi-PDN configuration		12.6.0
2016-06	RAN#72	R5s160422		-	Correction to LTE-A eMBMS-SC-CA test cases	12.5.0	
2016-06	RAN#72	R5s160423	3295	-	Corrections to testcases 13.1.19 and 13.1.20	12.5.0	12.6.0
2016-06	RAN#72	R5s160424	3296	-	LTE_TDD: Addition of Rel-11 LTE-A CA Enhancements test case 7.1.2.10.1	12.5.0	12.6.0
2016-06	RAN#72	R5s160426	3297	-	Correction to EMM test case 9.2.2.1.8 for IMS enabled UEs	12.5.0	12.6.0
2016-06	RAN#72	R5s160429	3298	-	Corrections to EMM test cases 9.2.2.1.6 and 9.2.2.1.7	12.5.0	12.6.0
2016-06	RAN#72	R5s160430	3299	-	Corrections for EMM test cases 9.2.1.1.13 and 9.2.1.2.12	12.5.0	12.6.0
2016-06	RAN#72	R5s160434	3300	-	Correction to LTE-IRAT test case 6.2.2.8 for "IMS over UTRA" enabled UEs	12.5.0	12.6.0
2016-06	RAN#72	R5s160437	3303	-	Correction to LTE-IRAT test case 6.2.3.31 for "IMS over UTRA" enabled UEs	12.5.0	12.6.0
2016-06	RAN#72	R5s160449	3312	-	Correction for EPS transaction Identifier IE	12.5.0	12.6.0
2016-06	RAN#72	R5s160452	3314	-	Correction to EMM test case 9.2.3.1.5 for Multi-PDN UEs	12.5.0	12.6.0
2016-06	RAN#72	RP-160852	3316	-	Add new verified and e-mail agreed TTCN test cases in the TC lists in 36.523-3 (prose), Annex A	12.5.0	12.6.0
2016-06	RAN#72	R5s160459	3060	1	Correction to EUTRA Idle Mode PLMN Selection test case 6.1.1.9	12.5.0	12.6.0
2016-06	RAN#72	R5s160464	3111	1	Correction to WI-82 EMM Information procedure Testcase 9.1.5.1	12.5.0	12.6.0
2016-06	RAN#72	R5s160465	3112	1	Addition of LTE-A UL CA test case 7.1.4.20.1	12.5.0	12.6.0
2016-06	RAN#72	R5s160466	3114	1	LTE_TDD: Addition of LTE-A UL CA test case 7.1.4.20.1	12.5.0	12.6.0
2016-06	RAN#72	R5s160467	3115	1	Addition of LTE-A CA 2UL test case 7.1.4.20.2	12.5.0	12.6.0

Date	TSG#	TSG Doc.	CR	Rev	Subject/Comment	Old	New
2016-06	RAN#72	R5s160468	3116	1	LTE_TDD: Addition of LTE-A CA 2UL test case 7.1.4.20.2	12.5.0	12.6.0
2016-06	RAN#72	R5s160469	3118	1	Correction to test condition C179	12.5.0	12.6.0
2016-06	RAN#72	R5s160470	3119	1	Corrections for Inter-RAT PLMN selection test case 6.2.1.2 and 6.2.1.3	12.5.0	12.6.0
2016-06	RAN#72	R5s160471	3170	1	Correction to eMDT Testcase 8.6.9.1	12.5.0	12.6.0
2016-06	RAN#72	R5s160473	3171	1	Correction to testcase 8.2.4.14	12.5.0	12.6.0
2016-06	RAN#72	R5s160474	3172	1	Correction to template cr_RRCConnectionsetupComplete_r11	12.5.0	12.6.0
2016-06	RAN#72	R5s160476	3173	1	Correction to EMM test case 9.2.1.1.30	12.5.0	12.6.0
2016-06	RAN#72	R5s160477	3175	1	Correction to RRC CA test cases 8.2.4.16.x	12.5.0	12.6.0
2016-06	RAN#72	R5s160481	3176	1	Correction to eMDT Testcase 8.6.5.1a	12.5.0	12.6.0
2016-06	RAN#72	R5s160482	3177	1	Improved handling of system interface	12.5.0	12.6.0
2016-06	RAN#72	R5s160483	3178	1	Corrections for EMM test cases 9.2.2.1.6 and 9.2.2.1.7 on IMS- enabled UEs	12.5.0	12.6.0
2016-06	RAN#72	R5s160484	3179	1	Corrections to UTRAN cell initialization functions	12.5.0	12.6.0
2016-06	RAN#72	R5s160485	3180	1	Corrections to Delay for IMS signalling	12.5.0	12.6.0
2016-06	RAN#72	R5s160486	3181	1	Correction to EMM testcase 9.1.3.1	12.5.0	12.6.0
2016-06	RAN#72	R5s160487	3182	1	Correction to EMM testcase 9.1.3.2	12.5.0	12.6.0
2016-06	RAN#72	R5s160488	3183	1	Correction to function f_EUTRA_ConnectedMode_TAU	12.5.0	12.6.0
2016-06	RAN#72	R5s160489	3184	1	Corrections to testcases 9.2.1.1.1a and 9.2.1.1.1b	12.5.0	12.6.0
2016-06	RAN#72	R5s160491	3185	1	Correction to testcase 9.2.3.2.12	12.5.0	12.6.0
2016-06	RAN#72	R5s160493	3186	1	Correction to testcase 9.2.1.2.4	12.5.0	12.6.0
2016-06	RAN#72	R5s160494	3187	1	Corrections to testcases 9.2.1.1.7 and 9.2.1.1.7a	12.5.0	12.6.0
2016-06	RAN#72	R5s160495	3188	1	Correction to GCF WI-177 TC 8.6.4.3	12.5.0	12.6.0
2016-06	RAN#72	R5s160496	3189	1	Correction to GCF WI-081 TC 8.5.1.2	12.5.0	12.6.0
2016-06	RAN#72	R5s160497	3190	1	Correction to testcase 7.1.4.7a	12.5.0	12.6.0
2016-06	RAN#72	R5s160498	3191	1	Correction to testcases 8.2.4.16.x	12.5.0	12.6.0
2016-06	RAN#72	R5s160499	3192	1	Correction to testcase 9.2.1.1.20	12.5.0	12.6.0
2016-06	RAN#72	R5s160500	3193	1	Correction to testcase 9.2.3.1.16	12.5.0	12.6.0
2016-06	RAN#72	R5s160501	3194	1	Correction to testcase 9.2.3.1.18	12.5.0	12.6.0
2016-06	RAN#72	R5s160504	3196	1	Correction to GCF WI-178 eMBMS-SC TC 17.4.5	12.5.0	12.6.0
2016-06	RAN#72	R5s160505	3197	1	Correction to GCF WI-178 eMBMS-SC TC 17.4.6	12.5.0	12.6.0
2016-06	RAN#72	R5s160506	3198	1	Correction to SSAC test case 13.5.3	12.5.0	12.6.0
2016-06	RAN#72	R5s160508	3199	1	Correction to GCF WI-227 eMDT test case 8.6.7.4	12.5.0	12.6.0
2016-06	RAN#72	R5s160509	3200	1	Correction to UE Location information procedure	12.5.0	12.6.0
2016-06	RAN#72	R5s160517	3195	1	Correction to testcase 13.5.3a	12.5.0	12.6.0
2016-09	RAN#73	R5-165260	3419	-	D2D ProSe: Test Model updates	12.6.0	12.7.0
2016-09	RAN#73	R5-165263	3420	-	eIMTA: Introduction of Test Model	12.6.0	12.7.0
2016-09	RAN#73	R5-166330	3418	2	Routine maintenance for TS 36.523-3	12.6.0	12.7.0
2016-09	RAN#73	R5s160617	3370	-	Corrections to EMM test case 9.2.1.1.19 for Multi-PDN UE	12.6.0	12.7.0

Date	TSG #	TSG Doc.	CR	Rev	Subject/Comment	Old	New
2016-09	RAN#73	R5s160619	3372	-	Corrections to LTE-UTRA testcase 6.3.3 (IMS over UTRA enabled	12.6.0	12.7.0
2016-09	RAN#73	R5s160620	3373	-	devices)  Corrections to LTE-UTRA testcase 6.3.4 (IMS over UTRA enabled devices)	12.6.0	12.7.0
2016-09	RAN#73	R5s160621	3374	-	Corrections to LTE-UTRA testcase 6.4.5 (IMS over UTRA enabled devices)	12.6.0	12.7.0
2016-09	RAN#73	R5s160622	3375	-	Corrections to LTE-UTRA testcase 6.4.6 (IMS over UTRA enabled devices)	12.6.0	12.7.0
2016-09	RAN#73	R5s160623	3376	-	Correction to EUTRA RRC test case 8.5.4.1	12.6.0	12.7.0
2016-09	RAN#73	R5s160624	3377	-	Correction to EMM test case 9.1.5.1	12.6.0	12.7.0
2016-09	RAN#73	R5s160625	3378	-	Correction to EMM test case 9.2.2.2.1 for Multi-PDN UE	12.6.0	12.7.0
2016-09	RAN#73	R5s160626	3379	-	Further corrections of test frequencies for LTE-A CA intra-band test cases	12.6.0	12.7.0
2016-09	RAN#73	R5s160627	3380	-	Correction to Rel-11 eMDT test case 8.6.9.2	12.6.0	12.7.0
2016-09	RAN#73	R5s160631	3382	-	Correction to IMS emergency call test case 11.2.12	12.6.0	12.7.0
2016-09	RAN#73	R5s160633	3384	-	Correction to EMM test cases 9.2.1.2.2 and 9.2.1.2.4	12.6.0	12.7.0
2016-09	RAN#73	R5s160635	3386	-	LTE_TDD: Addition of LTE-A Rel-12 DL-256 QAM test case 7.1.7.1.8	12.6.0	12.7.0
2016-09	RAN#73	R5s160638	3387	-	Correction to EUTRA RRC MDT test case 8.6.4.5	12.6.0	12.7.0
2016-09	RAN#73	R5s160639	3388	-	Correction to Rel-11 eMDT test case 8.6.3.4	12.6.0	12.7.0
2016-09	RAN#73	R5s160640	3389	-	Correction to the applicability of Rel-11 eMBMS_CA test case 17.4.11.2	12.6.0	12.7.0
2016-09	RAN#73	R5s160641	3390	-	Correction to EUTRA MAC test cases 7.1.6.3 and 7.1.6.4	12.6.0	12.7.0
2016-09	RAN#73	R5s160643	3391	-	Correction to Security for IMS over UTRAN functionality	12.6.0	12.7.0
2016-09	RAN#73	R5s160646	3283	1	Correction to EUTRA Idle Mode PLMN Selection test case 6.1.1.8	12.6.0	12.7.0
2016-09	RAN#73	R5s160647	3286	1	Correction to EUTRA Idle Mode PLMN Selection test case 6.1.1.9	12.6.0	12.7.0
2016-09	RAN#73	R5s160648	3293	1	Addition of Rel-12 LTE-A CA FDD-TDD test case 7.1.3.11.4	12.6.0	12.7.0
2016-09	RAN#73	R5s160649	3301	1	Correction to Handover Failure logging / Reporting of GERAN Inter- RAT measurements 8.6.7.2	12.6.0	12.7.0
2016-09	RAN#73	R5s160650	3307	1	Correction to f_EUTRA_508RRC_AddMod_1Scell	12.6.0	12.7.0
2016-09	RAN#73	R5s160651	3309	1	Addition of Rel-12 LTE-A CA FDD-TDD test case 7.1.3.11.5	12.6.0	12.7.0
2016-09	RAN#73	R5s160652	3310	1	Correction to EUTRA eMDT test case 8.6.8.2	12.6.0	12.7.0
2016-09	RAN#73	R5s160653	3311	1	Correction to EUTRA Idle mode test case 6.1.1.4	12.6.0	12.7.0
2016-09	RAN#73	R5s160657	3315	1	Correction for EMM test case 9.2.3.3.5a for IMS-enabled UE	12.6.0	12.7.0
2016-09	RAN#73	R5s160663	3335	1	Correction to test case 8.2.2.8	12.6.0	12.7.0
2016-09	RAN#73	R5s160664	3338	1	Addition of GCF WI-087 EUTRA CSG TestCase 6.3.2	12.6.0	12.7.0
2016-09	RAN#73	R5s160666	3392	-	Correction to GCF WI-081 EUTRA RRC test case 8.5.4.1	12.6.0	12.7.0
2016-09	RAN#73	R5s160667	3340	1	Corrections to Delay for IMS signalling	12.6.0	12.7.0
2016-09	RAN#73	R5s160668	3342	1	Correction to GCF WI-202 Test case 8.2.2.8	12.6.0	12.7.0
2016-09	RAN#73	R5s160670	3346	1	Correction to EUTRA<>UTRA multilayer test case 13.4.3.4	12.6.0	12.7.0
2016-09	RAN#73	R5s160671	3347	1	Corrections to f_GetSystemSpecificCapability	12.6.0	12.7.0
2016-09	RAN#73	R5s160672	3349	1	Correction to EMM test case 9.2.3.1.15	12.6.0	12.7.0
2016-09	RAN#73	R5s160673	3350	1	Correction to EMM test case 9.2.1.1.28 for Multi-PDN UEs	12.6.0	12.7.0
2016-09	RAN#73	R5s160675	3354	1	Correction to EMM test case 9.2.3.1.25	12.6.0	12.7.0
2016-09	RAN#73	R5s160680	3393	-	Corrections to LTE-UTRA testcase 8.1.3.7 (IMS over UTRA enabled devices)	12.6.0	12.7.0

Date	TSG#	TSG Doc.	CR	Rev	Subject/Comment	Old	New
2016-09	RAN#73	R5s160681	3394	-	Corrections to LTE-UTRA testcase 9.2.2.1.10 (IMS over UTRA	12.6.0	12.7.0
2016-09	RAN#73	R5s160682	3395	-	enabled devices)  Corrections to LTE-UTRA testcase 9.2.3.1.6 (IMS over UTRA	12.6.0	12.7.0
2016-09	RAN#73	R5s160683			enabled devices)  Corrections to LTE-UTRA testcase 9.2.3.3.1 (IMS over UTRA	12.6.0	
					enabled devices)		
2016-09	RAN#73	R5s160685	3398	-	Correction to MDT test case 8.6.4.4	12.6.0	12.7.0
2016-09	RAN#73	R5s160689	3400	-	Corrections to f_EUTRA_UE_DetachMO (IMS over UTRA enabled devices)	12.6.0	12.7.0
2016-09	RAN#73	R5s160690	3401	-	Corrections to LTE-UTRA testcase 8.5.2.1 (IMS over UTRA enabled devices)	12.6.0	12.7.0
2016-09	RAN#73	R5s160691	3402	-	Addition of LTE-A Rel-12 DL-256 QAM test case 7.1.7.1.11	12.6.0	12.7.0
2016-09	RAN#73	R5s160693	3403	-	Addition of LTE-A Rel-12 DL-256 QAM test case 7.1.7.1.12	12.6.0	12.7.0
2016-09	RAN#73	R5s160695	3404	-	Correction to GCF WI-150 EUTRA Idle Mode Testcase 6.1.2.18	12.6.0	12.7.0
2016-09	RAN#73	R5s160702	3408	-	LTE_TDD: Addition of LTE-A Rel-12 DL-256 QAM test case 7.1.7.1.12	12.6.0	12.7.0
2016-09	RAN#73	R5s160704	3409	-	Correction to EMM test case 9.3.1.6 for Multi-PDN UEs	12.6.0	12.7.0
2016-09	RAN#73	R5s160705	3410	-	Correction to LTE-A Carrier Aggregation MAC test cases 7.1.4.20.x	12.6.0	12.7.0
2016-09	RAN#73	R5s160707	3411	-	Correction to PCell configuration in common CA functions	12.6.0	12.7.0
2016-09	RAN#73	R5s160708	3412	-	Corrections to EMM test cases 9.2.1.2.2 and 9.2.1.2.4	12.6.0	12.7.0
2016-09	RAN#73	R5s160716	3416	-	Correction to applicability of eMBMS TCs with IMS enabled devices.	12.6.0	12.7.0
2016-09	RAN#73	R5s160719	3417	-	Correction to applicability of LTE-A CA test case 8.3.1.22.3	12.6.0	12.7.0
2016-09	RAN#73	R5s160720	3422	-	Correction to GCF WI-081 EUTRA PDCP Testcase 7.3.5.2	12.6.0	12.7.0
2016-09	RAN#73	R5s160730	3425	-	Correction to common function f_EUTRA_Calculate_PF_PO()	12.6.0	12.7.0
2016-09	RAN#73	R5s160731	3426	-	LTE_TDD: Addition of Rel-11 eMDT test case 8.6.1.2	12.6.0	12.7.0
2016-09	RAN#73	R5s160733	3427	-	LTE_TDD: Addition of Rel-11 eMDT test case 8.6.7.4	12.6.0	12.7.0
2016-09	RAN#73	R5s160738	3428	-	Correction to EUTRA MAC test cases 7.1.3.2 and 7.1.3.6	12.6.0	12.7.0
2016-09	RAN#73	R5s160739	3429	-	Correction to ESM test cases 10.8.1 and 10.8.2 for IMS-enabled device	12.6.0	12.7.0
2016-09	RAN#73	R5s160740	3430	-		12.6.0	12.7.0
2016-09	RAN#73	R5s160741	3431	-	Addition of LTE-A Rel-12 Coverage Enhancement test case 7.1.4.23	12.6.0	12.7.0
2016-09	RAN#73	R5s160746	3432	-	Correction to EUTRA MAC test cases 7.1.4.14	12.6.0	12.7.0
2016-09	RAN#73	R5s160748	3434	-	Correction to EUTRA ETWS and PWS test cases	12.6.0	12.7.0
2016-09	RAN#73	R5s160749	3435	-	Correction to EUTRA RLC test cases 7.2.2.10	12.6.0	12.7.0
2016-09	RAN#73	R5s160750	3436	-	Correction to Inter-RAT Idle mode CSG test cases 6.3.3 and 6.3.4	12.6.0	12.7.0
2016-09	RAN#73	R5s160751	3437	-	Correction to EMM test case 9.2.1.2.2	12.6.0	12.7.0
2016-09	RAN#73	R5s160752	3438	-	Correction to EMM test cases 9.2.1.1.7, 9.2.1.1.7a, 9.2.1.1.7b, 9.2.1.1.7c	12.6.0	12.7.0
2016-09	RAN#73	R5s160753	3439	-	Correction to EMM test cases 9.3.1.4, 9.3.1.5 and 9.3.1.6 for IMS-lenabled UEs	12.6.0	12.7.0
2016-09	RAN#73	R5s160756	3441	-	Correction to HSFN handling in TTCN	12.6.0	12.7.0
2016-09	RAN#73	R5s160757	3442	-	Correction to LTE<>UTRAN EMM test case 9.2.1.2.15 for IMS- enabled device	12.6.0	12.7.0
2016-09	RAN#73	R5s160758	3443	-	Corrections required for EPS_NAS_TypeDefs and NAS_24008TypeDefs	12.6.0	12.7.0
2016-09	RAN#73	R5s160762	3304	1	Correction to LTE-IRAT test case 6.3.3 for "IMS over UTRA" enabled UEs	12.6.0	12.7.0
2016-09	RAN#73	R5s160763	3305	1	Corrections to testcase 8.6.4.3	12.6.0	12.7.0
2016-09	RAN#73	R5s160764	3308	1	Corrections to IMS Emergency Call test case 11.2.3	12.6.0	12.7.0

Date	TSG#	TSG Doc.	CR	Rev	Subject/Comment	Old	New
2016-09	RAN#73	R5s160765	3317	1	Correction to applicability of Rel-11 SI-MTC test case 9.2.1.1.27a	12.6.0	12.7.0
2016-09	RAN#73	R5s160766	3319	1	Correction of test frequencies for LTE-A CA intra-band test cases	12.6.0	12.7.0
2016-09	RAN#73	R5s160767	3320	1	Addition of LTE-A Rel-12 LC-MTC test case 8.5.4.4	12.6.0	12.7.0
2016-09	RAN#73	R5s160768	3322	1	Addition of LTE-A Rel-12 LC-MTC test case 7.1.1.1a	12.6.0	12.7.0
2016-09	RAN#73	R5s160769	3323	1	Addition of LTE-A Rel-12 LC-MTC test case 7.1.3.3a	12.6.0	12.7.0
2016-09	RAN#73	R5s160770	3324	1	Addition of IMS Emergency Call test case 11.2.7	12.6.0	12.7.0
2016-09	RAN#73	R5s160771	3329	1	Correction to LTE-IRAT test case 6.3.4 for "IMS over UTRA" enabled UEs	12.6.0	12.7.0
2016-09	RAN#73	R5s160772	3330	1	Correction to LTE-IRAT test case 8.1.3.7 for "IMS over UTRA" enabled UEs	12.6.0	12.7.0
2016-09	RAN#73	R5s160775	3332	1	Correction to EUTRA MAC test case 7.1.8.1	12.6.0	12.7.0
2016-09	RAN#73	R5s160776	3336	1	Correction to test cases 7.1.3.11.x	12.6.0	12.7.0
2016-09	RAN#73	R5s160777	3337	1	Correction to EUTRA RRC InterRAT measurement on 1xRTT test case 8.3.2.10	12.6.0	12.7.0
2016-09	RAN#73	R5s160778	3351	1	Addition of LTE-A Rel-12 DL-256 QAM test case 7.1.7.1.7	12.6.0	12.7.0
2016-09	RAN#73	R5s160779	3352	1	LTE_TDD: Addition of LTE-A Rel-12 DL-256 QAM test case 7.1.7.1.7	12.6.0	12.7.0
2016-09	RAN#73	R5s160780	3353	1	Addition of LTE-A Rel-12 DL-256 QAM test case 7.1.7.1.8	12.6.0	12.7.0
2016-09	RAN#73	R5s160781	3355	1	Addition of LTE-A Rel-12 LC-MTC test case 8.5.4.4 in Half Duplex Mode	12.6.0	12.7.0
2016-09	RAN#73	R5s160782	3356	1	Addition of LTE-A Rel-12 LC-MTC test case 7.1.1.1a in Half Duplex Imode	12.6.0	12.7.0
2016-09	RAN#73	R5s160783	3357	1	Addition of LTE-A Rel-12 LC-MTC test case 7.1.3.3a in Half Duplex Imode	12.6.0	12.7.0
2016-09	RAN#73	R5s160784	3358	1	Correction to function f_EUTRA_CA_InitFrequenciesInterBand	12.6.0	12.7.0
2016-09	RAN#73	R5s160785	3359	1	Correction to function fl_DNS_AddressResolutionTable()	12.6.0	12.7.0
2016-09	RAN#73	R5s160786	3360	1	Correction to RRC connection management procedures test case 8.1.1.3	12.6.0	12.7.0
2016-09	RAN#73	R5s160787	3361	1	Correction to IMS emergency call test case 11.2.6	12.6.0	12.7.0
2016-09	RAN#73	R5s160793	3362	1	Corrections to LTE-UTRA testcases (IMS over UTRA enabled devices)	12.6.0	12.7.0
2016-09	RAN#73	R5s160795	3363	1		12.6.0	12.7.0
2016-09	RAN#73	R5s160796	3364	1	Correction to multilayer test case 13.1.9	12.6.0	12.7.0
2016-09	RAN#73	R5s160797	3365	1	Correction to R12 SSAC test cases 13.5.1a and 13.5.2a	12.6.0	12.7.0
2016-09	RAN#73	R5s160798	3366	1	Addition of LTE-A Rel-12 LC-MTC test case 6.1.2.2b (FDD Full Duplex)	12.6.0	12.7.0
2016-09	RAN#73	R5s160799	3367	1	Correction to GCF WI-171 SSAC TC 13.5.3	12.6.0	12.7.0
2016-09	RAN#73	R5s160800	3368	1	Correction to EMM test case 9.2.1.2.4	12.6.0	12.7.0
2016-09	RAN#73	R5s160801	3369	1	Correction to GCF WI-226 SSAC TC 13.5.3a	12.6.0	12.7.0
2016-09	RAN#73	R5s160810	3344	1	LTE_TDD: Addition of LTE-A CA 2UL test case 7.1.2.10.2	12.6.0	12.7.0
2016-09	RAN#73	R5s160811	3348	1	Correction to function f_EUTRA_ConfigureBigULGrant	12.6.0	12.7.0
2016-09	RAN#73	R5-166273	3421	1	eDRX: Introduction of Test Model	12.7.0	13.0.0
2016-09	RAN#73	R5-165329	3423	-	eMTC: Introduction of Test Model	12.7.0	13.0.0
2016-09	RAN#73	R5s160711	3414	-	Rel-13 baseline upgrade for LTE Test Suites	12.7.0	13.0.0
2016-09	RAN#73	RP-161433	3444	-	Add new verified and e-mail agreed TTCN test cases in the TC lists in 36.523-3 (prose), Annex A	12.7.0	13.0.0
2016-12	RAN#74	R5-168069	3488	-	D2D ProSe: Test Model updates	13.0.0	13.1.0
2016-12	RAN#74	R5-168084	3491	-	eDRX: Test Model updates	13.0.0	13.1.0

Date	TSG #	TSG Doc.	CR	Rev	Subject/Comment	Old	New
2016-12	RAN#74	R5-168098	3492	-	SC-PTM: Introduction of Test Model	13.0.0	13.1.0
2016-12	RAN#74	R5-168426	3496	-	Correction to UTRAN postamble sequence	13.0.0	13.1.0
2016-12	RAN#74	R5-169113	3490	-	eMTC: Test Model updates	13.0.0	13.1.0
2016-12	RAN#74	R5-169120	3487	-	Routine maintenance for TS 36.523-3	13.0.0	13.1.0
2016-12	RAN#74	R5-169149	3489	-	NB-IoT: Introduction of Test Model	13.0.0	13.1.0
2016-12	RAN#74	R5s160843	3461	-	Correction to EUTRA test cases for FDD half-duplex operation	13.0.0	13.1.0
2016-12	RAN#74	R5s160844	3462	-	Additional corrections to SCE_PHY test cases 7.1.7.1.x for DL 256QAM	13.0.0	13.1.0
2016-12	RAN#74	R5s160845	3463	-	Correction to EMM test case 9.2.3.3.4	13.0.0	13.1.0
2016-12	RAN#74	R5s160846	3464	-	Correction to EUTRA RRC MDT test case 8.6.6.2	13.0.0	13.1.0
2016-12	RAN#74	R5s160847	3465	-	Correction to Rel-10 EMM test case 9.2.1.1.7b	13.0.0	13.1.0
2016-12	RAN#74	R5s160849	3466	-	Corrections for EUTRA radio bearer test cases	13.0.0	13.1.0
2016-12	RAN#74	R5s160850	3467	-	Correction for EUTRA MAC test cases 7.1.4.10 and 7.1.4.18	13.0.0	13.1.0
2016-12	RAN#74	R5s160851	3468	-	Corrections to Inter-RAT Idle mode HeNB test case 6.4.6	13.0.0	13.1.0
2016-12	RAN#74	R5s160857	3471	-	Correction to EUTRA band 2 and band 25 <> CDMA BC 1 for LTE<>1xRTT test cases	13.0.0	13.1.0
2016-12	RAN#74	R5s160858	3472	-	Correction to function f_EUTRA_SS_ConfigureActiveCell()	13.0.0	13.1.0
2016-12	RAN#74	R5s160866	3473	-	Correction to IMS emergency vcall test case test case 11.2.8	13.0.0	13.1.0
2016-12	RAN#74	R5s160870	3474	-	Addition of Rel-12 LTE UEPCOP test case 9.2.1.1.7c	13.0.0	13.1.0
2016-12	RAN#74	R5s160872	3475	-	Addition of Rel-12 LTE UEPCOP test case 9.2.3.1.1a	13.0.0	13.1.0
2016-12	RAN#74	R5s160875	3477	-	Addition of LTE-A Rel-12 Coverage Enhancement test case 7.1.4.24	13.0.0	13.1.0
2016-12	RAN#74	R5s160877	3478	-	Correction to LTE-A Rel-12 DL-256QAM test cases 7.1.7.1.11 and 7.1.7.1.12	13.0.0	13.1.0
2016-12	RAN#74	R5s160880	3480	-	Addition of Rel-12 LTE-A SCM test case 13.5.4	13.0.0	13.1.0
2016-12	RAN#74	R5s160882	3481	-	Addition of Rel-12 LTE UEPCOP test case 9.2.3.1.5b	13.0.0	13.1.0
2016-12	RAN#74	R5s160884	3482	-	LTE_TDD: Addition of Rel-12 LTE-A SCM test case 13.5.4	13.0.0	13.1.0
2016-12	RAN#74	R5s160886	3483	-	Addition of testcase 13.5.5- MTSI MO video call / SCM / 0% access	13.0.0	13.1.0
2016-12	RAN#74	R5s160890	3485	-	probability skip for MTSI MO video call  Correction to handling of IMSoGERAN procedures	13.0.0	13.1.0
2016-12	RAN#74	R5s160891	3486	-	Correction to LTE-GERAN TC 6.2.2.2	13.0.0	13.1.0
2016-12	RAN#74	R5s160896	3494	-	Correction to NIMTC test case 10.5.4	13.0.0	13.1.0
2016-12	RAN#74	R5s160897	3495	-	Correction to EUTRA Idle Mode CSG test case 6.3.4	13.0.0	13.1.0
2016-12	RAN#74	R5s160902	3499	-	Correction to Idle Mode Test cases 6.1.1.8 and 6.1.1.9	13.0.0	13.1.0
2016-12	RAN#74	R5s160904	3500	-	LTE_TDD: Addition of LTE-A Rel-12 Coverage Enhancement test case 7.1.4.24	13.0.0	13.1.0
2016-12	RAN#74	R5s160906	3501	-	Correction to test case 9.2.3.2.1b	13.0.0	13.1.0
2016-12	RAN#74	R5s160907	3502	-	Correction to EMM Inter-RAT test case 9.2.3.4.1 for IMS-enabled UEs	13.0.0	13.1.0
2016-12	RAN#74	R5s160909	3504	-	Correction to common function f_GERAN_LLC_XID()	13.0.0	13.1.0
2016-12	RAN#74	R5s160914	3415	1	Correction to IMS Emergency Call test case 11.2.6	13.0.0	13.1.0
2016-12	RAN#74	R5s160915	3445	1	Correction to EUTRA CA Testcases 8.2.4.18.x and 8.2.4.21.x	13.0.0	13.1.0
2016-12	RAN#74	R5s160917	3446	1	Correction to function f_EUTRA_SetSystemInformationBlockType1_FreqBandIndicatorEx t()		13.1.0

Date	TSG#	TSG Doc.	CR	Rev	Subject/Comment	Old	New
2016-12	RAN#74	R5s160918	3447	1	Correction to GCF WI-081 EUTRA Idle Mode test case 6.1.2.15	13.0.0	13.1.0
2016-12	RAN#74	R5s160919	3448	1	Correction to GCF WI-086 EUTRA RRC test cases 8.1.3.7 and	13.0.0	13.1.0
2016-12	RAN#74	R5s160920	3449	1	8.5.2.1  Correction to LTE<>U/G test cases with pre-preamble in UTRA	13.0.0	13.1.0
2016-12	RAN#74	R5s160921	3451	1	Correction to MultiPDN handling in EUTRA Testcases	13.0.0	13.1.0
2016-12	RAN#74	R5s160922	3452	1	Enhancement to MFBI pixit	13.0.0	13.1.0
2016-12	RAN#74	R5s160924	3453	1	px_OverlappingSupportedFrequencyBand_MFBI Correction to GCF WI-167 MultiLayer test case 13.1.2a	13.0.0	13.1.0
2016-12	RAN#74	R5s160926	3455	1	Correction to Rel-10 EUTRA MDT test case 8.6.3.1	13.0.0	13.1.0
2016-12	RAN#74	R5s160928	3456	1	Correction to eMBMS-SC CA TCs 17.4.9.X, 17.4.10.X, 17.4.11.X	13.0.0	13.1.0
2016-12	RAN#74	R5s160929	3458	1	Correction to GCF WI-081 EUTRA MAC test cases TCs 7.1.7.1.x	13.0.0	13.1.0
2016-12	RAN#74	R5s160930	3459	1	Correction to measCycleSCell_r10 for EUTRA CA Testcases	13.0.0	13.1.0
2016-12	RAN#74	R5s160959	3440	2	Correction to IMS emergency call test case 11.2.10	13.0.0	13.1.0
2016-12	RAN#74	R5s160960	3450	1	Correction to GCF WI-151 EUTRA RRC testcases 8.3.1.14a and 8.2.4.15a	13.0.0	13.1.0
2016-12	RAN#74	R5s160961	3454	1	Correction to function  f_CheckUE_SupportedEUTRA_Bands_Chunk()	13.0.0	13.1.0
2016-12	RAN#74	R5s160963	3457	1	Correction to EUTRA Band2 – CDMA BC 1 band combination	13.0.0	13.1.0
2017-03	RAN#75	R5-170552	3566	-	Routine maintenance for TS 36.523-3	13.1.0	13.2.0
2017-03	RAN#75	R5-171366	-	-	LAA: Introduction of Test Model	13.1.0	13.2.0
2017-03	RAN#75	R5-171566	3568	1	eMTC: Test Model updates	13.1.0	13.2.0
2017-03	RAN#75	R5-171586	3567	1	NB-IoT: Test Model updates	13.1.0	13.2.0
2017-03	RAN#75	R5s170040	3549	-	Correction to LTE-A Rel-12 UEPCOP test case 9.2.3.1.5b	13.1.0	13.2.0
2017-03	RAN#75	R5s170042	3550	-	Correction to Rel-11 eDDA test cases Test case 8.2.2.6.2	13.1.0	13.2.0
2017-03	RAN#75	R5s170043	3551	-	Correction to common IP function fl_TCP_Close()	13.1.0	13.2.0
2017-03	RAN#75	R5s170048	3552	-	Correction to LTE-IRAT IMS Emergency Call Testcases 13.1.19 and 13.1.20	13.1.0	13.2.0
2017-03	RAN#75	R5s170049	3553	-	Correction to IMS Emergency Call test case 11.2.7	13.1.0	13.2.0
2017-03	RAN#75	R5s170051	3554	-	Corrections to EMM test case 9.2.1.2.1b for Multi-PDN UE	13.1.0	13.2.0
2017-03	RAN#75	R5s170053	3555	-	Correction to IMS Emergency Call test case 11.2.7	13.1.0	13.2.0
2017-03	RAN#75	R5s170057	3556	-	LTE_TDD: Addition of Rel-12 LTE-A SCM test case 13.5.5	13.1.0	13.2.0
2017-03	RAN#75	R5s170059	3557	-	Correction to test case 11.2.7	13.1.0	13.2.0
2017-03	RAN#75	R5s170060	3558	-	Addition of GCF WI-257 NB-IoT test case 22.4.6	13.1.0	13.2.0
2017-03	RAN#75	R5s170064	3560	-	Correction to EUTRA CA test cases	13.1.0	13.2.0
2017-03	RAN#75	R5s170068	3561	-	Addition of Test case 6.1.2.23 : Inter-Band cell reselection / MFBI frequency band priority adjustment/inter-band CA	13.1.0	13.2.0
2017-03	RAN#75	R5s170070	3562	-	Correction to function f_EUTRA_ModifySysinfo_ValueTag	13.1.0	13.2.0
2017-03	RAN#75	R5s170080	3563	-	Updates of L2 definitions to allow re-use for NB-IoT	13.1.0	13.2.0
2017-03	RAN#75	R5s170081	3564	-	Addition of GCF WI-257 NB-IoT test case 22.4.11	13.1.0	13.2.0
2017-03	RAN#75	R5s170083	3565	-	Correction to EUTRA RRC MDT test case 8.6.6.2	13.1.0	13.2.0
2017-03	RAN#75	R5s170088	3573	-	Correction to CTZE Dummy command	13.1.0	13.2.0
2017-03	RAN#75	R5s170089	3574	-	Correction to LTE-IRAT testcase 6.4.3	13.1.0	13.2.0
2017-03	RAN#75	R5s170092	3576	-	Correction to selection expression for Rel-10 MDT test case 8.6.5.1	13.1.0	13.2.0

Date	TSG #	TSG Doc.	CR	Rev	Subject/Comment	Old	New
2017-03	RAN#75	R5s170093	3577	-	Correction to GCF WI-081 TCs 7.1.7.1.1, 7.1.7.1.2 to 7.1.7.1.6	13.1.0	13.2.0
2017-03	RAN#75	R5s170094	3578	-	Correction to altstep a_UTRAN_DeactivatePDPContext_MO	13.1.0	13.2.0
2017-03	RAN#75	R5s170104	3476	1	Corrections for EUTRA PDCP test case 7.3.5.3	13.1.0	13.2.0
2017-03	RAN#75	R5s170105	3484	1	Addition of testcase 13.5.6 : MTSI MO SMS / SCM / 0% access probability skip for MTSI MO SMS over IP	13.1.0	13.2.0
2017-03	RAN#75	R5s170107	3498	1	Correction to IMS Emergency Call test case 11.2.7	13.1.0	13.2.0
2017-03	RAN#75	R5s170109	3505	1	Correction to LTE-A Rel-11 eMDT test cases 8.6.3.4, 8.6.7.4 and 8.6.9.1	13.1.0	13.2.0
2017-03	RAN#75	R5s170111	3506	1	Correction to EMM test case 9.2.3.1.25 for Multi-PDN UE	13.1.0	13.2.0
2017-03	RAN#75	R5s170119	3510	1	Correction to IMS Emergency test case 11.2.10	13.1.0	13.2.0
2017-03	RAN#75	R5s170120	3511	1	Correction to test case 8.1.1.2	13.1.0	13.2.0
2017-03	RAN#75	R5s170121	3512	1	Correction to EMM test cases for IMS enabled UEs with IMS as second PDN	13.1.0	13.2.0
2017-03	RAN#75	R5s170123	3513	1	Correction to GCF WI-227 testcases 8.6.3.4, 8.6.8.2, 8.6.6.6	13.1.0	13.2.0
2017-03	RAN#75	R5s170125	3514	1	LTE_TDD: Addition of LTE-A InterRAT CA test case 8.4.2.7.2	13.1.0	13.2.0
2017-03	RAN#75	R5s170126	3516	1	Correction to test case 8.3.1.25	13.1.0	13.2.0
2017-03	RAN#75	R5s170132	3520	1	Correction to LTE IRAT testcase 6.4.6	13.1.0	13.2.0
2017-03	RAN#75	R5s170133	3521	1	Corrections for common TTCN functions for REL-13 UEs	13.1.0	13.2.0
2017-03	RAN#75	R5s170134	3523	1	Correction for EUTRA RRC test case 8.5.4.1	13.1.0	13.2.0
2017-03	RAN#75	R5s170141	3524	1	Addition of LTE-A Rel-11 CA test case 8.5.4.3	13.1.0	13.2.0
2017-03	RAN#75	R5s170142	3525	1	LTE_TDD: Addition of LTE-A Rel-11 CA test case 8.5.4.3	13.1.0	13.2.0
2017-03	RAN#75	R5s170144	3526	1	Correction to SRVCC test case 13.4.3.2	13.1.0	13.2.0
2017-03	RAN#75	R5s170145	3529	1	Correction for mutli-layer test case 13.1.2a	13.1.0	13.2.0
2017-03	RAN#75	R5s170146	3530	1	Correction for EUTRA PDCP test case 7.3.5.3	13.1.0	13.2.0
2017-03	RAN#75	R5s170147	3531	1	Correction to selection expression conditions in function f_SelectionExpr()	13.1.0	13.2.0
2017-03	RAN#75	R5s170149	3533	1	Correction to DL and UL categories in 7.1.7.1.1 upto .6	13.1.0	13.2.0
2017-03	RAN#75	R5s170150	3535	1	Correction for EMM test case 9.2.3.3.5a	13.1.0	13.2.0
2017-03	RAN#75	R5s170151	3536	1	Correction for EUTRA RRC test case 8.4.1.5	13.1.0	13.2.0
2017-03	RAN#75	R5s170152	3537	1	Correction for EMM test case 9.2.1.2.1b	13.1.0	13.2.0
2017-03	RAN#75	R5s170153	3541	1	Correction to Idle Mode test case 6.1.1.9	13.1.0	13.2.0
2017-03	RAN#75	R5s170154	3542	1	Correction to SRVCC test cases 13.4.3.2, 13.4.3.14 and 13.4.3.16	13.1.0	13.2.0
2017-03	RAN#75	R5s170155	3543	1	Correction to LTE-A eMDT test case 8.6.6.7	13.1.0	13.2.0
2017-03	RAN#75	R5s170156	3544	1	Addition of GCF WI-257 NB-IoT test case 22.4.13	13.1.0	13.2.0
2017-03	RAN#75	R5s170157	3545	1	Addition of GCF WI-257 NB-IoT test case 22.4.2	13.1.0	13.2.0
2017-03	RAN#75	R5s170158	3546	1	Addition of GCF WI-257 NB-IoT test case 22.5.10	13.1.0	13.2.0
2017-03	RAN#75	R5s170159	3547	1	Addition of GCF WI-257 NB-IoT test case 22.5.11	13.1.0	13.2.0
2017-03	RAN#75	R5s170160	3548	1	Addition of GCF WI-257 NB-IoT test case 22.5.12	13.1.0	13.2.0
2017-03	RAN#75	R5s170161	3469	1	Correction to EMM test case 9.2.1.2.1b	13.1.0	13.2.0
2017-03	RAN#75	R5s170162	3503	1	Correction LTE<>GERAN inter-RAT test cases for IMS_enabled UEs	13.1.0	13.2.0
2017-03	RAN#75	R5s170163	3507	1	LTE_TDD: Addition of Rel-12 LTE-A SCM test case 13.5.6	13.1.0	13.2.0

Date	TSG #	TSG Doc.	CR	Rev	Subject/Comment	Old	New
2017-03	RAN#75	R5s170165	3532	1	Correction for EUTRA RRC test case 8.5.4.1	13.1.0	13.2.0
2017-03	RAN#75	R5s170168	3534	1	Correction for EMM test case 9.2.3.3.3	13.1.0	13.2.0
2017-03	RAN#75	R5s170171	3539	1	Correction to LTE-A Rel-11 eDDA test cases Test case 8.2.2.6.3	13.1.0	13.2.0
2017-03	RAN#75	R5s170175	3508	1	Correction to EMM test case 9.2.3.2.1b for IMS-enabled device	13.1.0	13.2.0
2017-03	RAN#75	R5s170185	3594	-	Add new verified and e-mail agreed TTCN test cases in the TC lists in 36.523-3 (prose), Annex A	13.1.0	13.2.0
2017-06	RAN#76	R5-172046	3680	-	Routine maintenance for TS 36.523-3	13.2.0	13.3.0
2017-06	RAN#76	R5-172058	3681	-	NB-IoT: Test Model updates	13.2.0	13.3.0
2017-06	RAN#76	R5-172924	3692	1	Addition of MFBI band combinations for Band 66	13.2.0	13.3.0
2017-06	RAN#76	R5-173005	3682	1	eMTC: Test Model updates	13.2.0	13.3.0
2017-06	RAN#76	R5s170217	3609		Correction to function f_EUTRA_NB_Authentication_S13	13.2.0	13.3.0
2017-06	RAN#76	R5s170218	3610		Correction to EMM test case 9.2.1.2.11	13.2.0	13.3.0
2017-06	RAN#76	R5s170219	3611		Correction to EMM test cases 9.2.1.1.7 and 9.2.1.1.7a	13.2.0	13.3.0
2017-06	RAN#76	R5s170220	3612		Corrections to generic modules in ATS_17wk10 for Cat.M1 UEs	13.2.0	13.3.0
2017-06	RAN#76	R5s170221	3613		Correction to function f_EUTRA_508RRC_AddMod_1Scell for LTE-A CA test cases	13.2.0	13.3.0
2017-06	RAN#76	R5s170222	3614		Correction GCF WI-156 LTE test case 8.1.3.11	13.2.0	13.3.0
2017-06	RAN#76	R5s170223	3615		Correction to GCF WI-81 LTE test case 8.2.4.6	13.2.0	13.3.0
2017-06	RAN#76	R5s170224	3616		Correction to GCF WI-156 LTE test cases 8.3.1.13, 8.3.1.14 and 8.3.1.16	13.2.0	13.3.0
2017-06	RAN#76	R5s170225	3617		Correction to EUTRA RRC test case 8.1.2.7	13.2.0	13.3.0
2017-06	RAN#76	R5s170226	3618		Correction to GCF WI-081 Rel-8 LTE test case 8.3.1.7	13.2.0	13.3.0
2017-06	RAN#76	R5s170227	3619		Correction to Rel-11 GCF WI-178 eMBMS CA testcases 17.4.11.1 and 17.4.11.2	13.2.0	13.3.0
2017-06	RAN#76	R5s170229	3620		Corrections to EUTRA Idle Mode test case 6.1.2.3a for CAT-M1 device	13.2.0	13.3.0
2017-06	RAN#76	R5s170230	3621		Corrections for EUTRA MAC test cases with CAT-M1 devices	13.2.0	13.3.0
2017-06	RAN#76	R5s170233	3622		Corrections to generic functions for NB-IoT	13.2.0	13.3.0
2017-06	RAN#76	R5s170234	3623		Corrections to MAC common part in ATS_17wk10 for Cat.NB1 UEs	13.2.0	13.3.0
2017-06	RAN#76	R5s170235	3624		Corrections to RLC common part in ATS_17wk10 for Cat.NB1 UEs	13.2.0	13.3.0
2017-06	RAN#76	R5s170236	3625		Addition of GCF WI-257 NB-IoT test case 22.3.1.3	13.2.0	13.3.0
2017-06	RAN#76	R5s170238	3626		Addition of GCF WI-257 NB-IoT test case 22.3.1.4	13.2.0	13.3.0
2017-06	RAN#76	R5s170240	3627		Addition of GCF WI-257 NB-IoT test case 22.3.1.6	13.2.0	13.3.0
2017-06	RAN#76	R5s170242	3628		Addition of GCF WI-257 NB-IoT test case 22.3.2.1	13.2.0	13.3.0
2017-06	RAN#76	R5s170244	3629		Addition of GCF WI-257 NB-IoT test case 22.3.2.2	13.2.0	13.3.0
2017-06	RAN#76	R5s170246	3630		Correction for EUTRA RRC test case 8.5.4.1	13.2.0	13.3.0
2017-06	RAN#76	R5s170247	3631		Updates to SI-BR and SI scheduling in the eMTC Test Environment	13.2.0	13.3.0
2017-06	RAN#76	R5s170248	3632		Addition of GCF WI-257 NB-IoT test case 22.3.2.3	13.2.0	13.3.0
2017-06	RAN#76	R5s170250	3633		Addition of GCF WI-257 NB-IoT test case 22.3.3.1	13.2.0	13.3.0
2017-06	RAN#76	R5s170252	3634		Addition of GCF WI-257 NB-IoT test case 22.4.21	13.2.0	13.3.0
2017-06	RAN#76	R5s170254	3635		Addition of GCF WI-257 NB-IoT test case 22.5.3	13.2.0	13.3.0
2017-06	RAN#76	R5s170256	3636		Addition of GCF WI-257 NB-IoT test case 22.5.4	13.2.0	13.3.0

Date	TSG#	TSG Doc.	CR	Rev	Subject/Comment	Old	New
2017-06	RAN#76	R5s170258	3637		Addition of GCF WI-257 NB-loT test case 22.3.3.2	13.2.0	13.3.0
2017-06	RAN#76	R5s170260	3638		Addition of GCF WI-257 NB-loT test case 22.3.3.3	13.2.0	13.3.0
2017-06	RAN#76	R5s170263	3639		Correction to function f_NBIOT_RRC_ConnectionRelease	13.2.0	13.3.0
2017-06	RAN#76	R5s170264	3640		Correction to EMM test case 9.2.3.1.23 for Multi-PDN UE	13.2.0	13.3.0
2017-06	RAN#76	R5s170265	3641		Correction to Inter-RAT idle mode test case 6.2.3.4a for IMS enabled UE	13.2.0	13.3.0
2017-06	RAN#76	R5s170266	3642		Correction to R12 MFBI test case 6.1.2.23	13.2.0	13.3.0
2017-06	RAN#76	R5s170267	3643		Correction to GCF WI-150 Rel-9 LTE test case 13.4.1.5 for Band > 64	13.2.0	13.3.0
2017-06	RAN#76	R5s170268	3644		Correction to function f_EUTRA_CellInfo_SetSysInfo_NCEinSIB1	13.2.0	13.3.0
2017-06	RAN#76	R5s170270	3645		Correction to CSG ID selection test case 6.3.5	13.2.0	13.3.0
2017-06	RAN#76	R5s170272	3647		Correction to eMBMS test cases 17.4.x in band >64	13.2.0	13.3.0
2017-06	RAN#76	R5s170273	3648		Correction to GCF WI-081 Rel-8 LTE test cases 7.2.2.1, 7.2.2.2, 7.2.2.3, 7.2.2.4 and 7.2.2.5.1 for CAT-M1	13.2.0	13.3.0
2017-06	RAN#76	R5s170274	3649		Correction to GCF WI-081 test case 7.1.2.1 (band>64)	13.2.0	13.3.0
2017-06	RAN#76	R5s170275	3650		Correction to GCF WI-162 Rel-10 CA test case 8.3.1.22.2	13.2.0	13.3.0
2017-06	RAN#76	R5s170276	3651		Correction to inter-RAT MFBI test case 6.2.3.34	13.2.0	13.3.0
2017-06	RAN#76	R5s170277	3652		Correction to Explicit UL Grant Assignment functions for Cat-M1 UEs	13.2.0	13.3.0
2017-06	RAN#76	R5s170278	3653		Correction to postamble of EUTRA CSG test cases	13.2.0	13.3.0
2017-06	RAN#76	R5s170279	3654		Correction to EUTRA MAC CA test cases 7.1.2.11.x	13.2.0	13.3.0
2017-06	RAN#76	R5s170280	3655		Addition of Rel-13 eDRX test case 9.2.4.1.1	13.2.0	13.3.0
2017-06	RAN#76	R5s170282	3656		Correction to EUTRA Idle Mode test case 6.2.1.3 for Multi-PDN UE	13.2.0	13.3.0
2017-06	RAN#76	R5s170284	3657		Addition of GCF WI-257 NB-IoT test case 22.2.8	13.2.0	13.3.0
2017-06	RAN#76	R5s170286	3658		Correction to function f_IPv6Packet_Create	13.2.0	13.3.0
2017-06	RAN#76	R5s170287	3659		Correction to NB-IoT test case 22.4.2	13.2.0	13.3.0
2017-06	RAN#76	R5s170288	3660		Correction to template cr_ESM_DATA_TRANSPORT	13.2.0	13.3.0
2017-06	RAN#76	R5s170289	3661		Correction to NB-IoT test case 22.5.2	13.2.0	13.3.0
2017-06	RAN#76	R5s170290	3662		Correction to function fl_NBIOT_CheckSuppportedBands	13.2.0	13.3.0
2017-06	RAN#76	R5s170295	3663		Correction to template cs_508_LogicalChannelConfig_DRB_UM	13.2.0	13.3.0
2017-06	RAN#76	R5s170296	3664		Correction to GCF WI-081 testcases 7.1.5.1 and 7.1.5.2 with Cat-M1	13.2.0	13.3.0
2017-06	RAN#76	R5s170298	3665		Correction for EUTRA capability check test case 8.5.4.1	13.2.0	13.3.0
2017-06	RAN#76	R5s170300	3666		Correction to GCF WI-081 Rel-8 LTE test case 7.1.4.4	13.2.0	13.3.0
2017-06	RAN#76	R5s170301	3667		Correction to GCF WI-081 Rel-8 LTE test cases 7.2.2.5.2, 7.2.2.9 for CAT-M1	13.2.0	13.3.0
2017-06	RAN#76	R5s170303	3669		Correction to handling UE category	13.2.0	13.3.0
2017-06	RAN#76	R5s170306	3671		Correction to function f_EUTRA_CA_InitFrequenciesIntraBand	13.2.0	13.3.0
2017-06	RAN#76	R5s170307	3672		Correction to EMM test case 10.3.1 for Multi-PDN UE	13.2.0	13.3.0
2017-06	RAN#76	R5s170308	3673		Correction to EUTRA<>UTRAN test cases with IMS-enabled UE	13.2.0	13.3.0
2017-06	RAN#76	R5s170309	3674		Correction to EMM test case 9.2.3.1.23 with Multi-PDN UE	13.2.0	13.3.0
2017-06	RAN#76	R5s170325	3678		Addition of Rel-13 eDRX test case 9.2.4.1.2	13.2.0	13.3.0
2017-06	RAN#76	R5s170334	3683		Correction to eMTC Idle Mode test case 6.1.2.6a	13.2.0	13.3.0

Date	TSG#	TSG Doc.	CR	Rev	Subject/Comment	Old	New
2017-06	RAN#76	R5s170337	3685		Correction to EMM test case 9.2.3.1.5a for Multi-PDN UEs	13.2.0	13.3.0
2017-06	RAN#76	R5s170338	3686		Correction to MDT test case 8.6.9.2	13.2.0	13.3.0
2017-06	RAN#76	R5s170339	3687		Addition of GCF WI-257 NB-loT test case 22.4.12	13.2.0	13.3.0
2017-06	RAN#76	R5s170342	3689		Correction to EMM test case 9.2.3.1.27 for CAT-M1 UEs	13.2.0	13.3.0
2017-06	RAN#76	R5s170343	3690		Correction to GCF WI-081 TC 7.1.4.13 for Cat-M1 UE	13.2.0	13.3.0
2017-06	RAN#76	R5s170351	3697		Correction to GCF WI-257 NB-IoT test case 22.4.11	13.2.0	13.3.0
2017-06	RAN#76	R5s170352	3698		Correction to RRC test case 8.1.1.3 for CAT-M1 UEs	13.2.0	13.3.0
2017-06	RAN#76	R5s170353	3699		Correction to function fl_DciDlInfo_Init for CAT-M1 UEs	13.2.0	13.3.0
2017-06	RAN#76	R5s170355	3701		Correction to GCF WI-081 TC 7.2.2.7, 7.2.2.8, 7.2.3.14 for Cat-M1 IUE	13.2.0	13.3.0
2017-06	RAN#76	R5s170356	3702		Correction to function f_ExecutionGuideline_InterBand	13.2.0	13.3.0
2017-06	RAN#76	R5s170361	3703		Correction to PSM test case 9.2.1.1.7c	13.2.0	13.3.0
2017-06	RAN#76	R5s170362	3704		Correction to GCF WI-151 test case 8.1.3.12a	13.2.0	13.3.0
2017-06	RAN#76	R5s170366	3706		Correction to f_NBIOT_RRC_ConnectionRelease_Common	13.2.0	13.3.0
2017-06	RAN#76	R5s170367	3707		Correction to GCF WI-254 Rel-13 LTE test case 8.1.1.1a	13.2.0	13.3.0
2017-06	RAN#76	R5s170369	3709		Correction to GCF WI-086 SRVCC TC 13.4.3.2	13.2.0	13.3.0
2017-06	RAN#76	R5s170370	3710		Correction to GCF WI-082 Test Case 9.2.1.1.1a	13.2.0	13.3.0
2017-06	RAN#76	R5s170371	3571	1	Addition of GCF WI-257 NB-IoT test case 22.5.1	13.2.0	13.3.0
2017-06	RAN#76	R5s170372	3575	1	Addition of LTE-A PRO (Rel-13) eMTC Idle Mode test case 6.1.2.2c	13.2.0	13.3.0
2017-06	RAN#76	R5s170373	3579	1	Correction to EUTRA PDCP handover test case 7.3.5.3	13.2.0	13.3.0
2017-06	RAN#76	R5s170374	3580	1	Addition of Rel-9 LTE<>UTRA MBFI test case Test case 6.2.3.34	13.2.0	13.3.0
2017-06	RAN#76	R5s170375	3583	1	Addition of LTE-A PRO (Rel-13) eMTC Layer 2 test case 7.1.7.1.13	13.2.0	13.3.0
2017-06	RAN#76	R5s170376	3585	1	Correction to EMM test case 9.4.6	13.2.0	13.3.0
2017-06	RAN#76	R5s170379	3587	1	Correction to function f_EUTRA_UE_CategoryInfo_Init	13.2.0	13.3.0
2017-06	RAN#76	R5s170380	3588	1	Addition of GCF WI-257 NB-IoT test case 22.5.2	13.2.0	13.3.0
2017-06	RAN#76	R5s170381	3589	1	Correction to EMM test case 9.2.3.3.5a for Multi-PDN UE	13.2.0	13.3.0
2017-06	RAN#76	R5s170382	3590	1	Correction to Inter-RAT cell reselection test case 6.2.3.4a for IMS enabled UE	13.2.0	13.3.0
2017-06	RAN#76	R5s170384	3592	1	Addition of LTE-A PRO (Rel-13) eMTC RRC test case 8.1.1.1a.	13.2.0	13.3.0
2017-06	RAN#76	R5s170385	3593	1	Correction to function fl_NBIOT_InitCellIdentities_NAS	13.2.0	13.3.0
2017-06	RAN#76	R5s170386	3595	1	Correction to function f_CheckUE_SupportedEUTRA_BandsExt	13.2.0	13.3.0
2017-06	RAN#76	R5s170389	3597	1	Correction to EMM test case 9.2.1.2.1b	13.2.0	13.3.0
2017-06	RAN#76	R5s170392	3602	1	Correction to Rel-11 eDDA testcase 8.2.2.6.3	13.2.0	13.3.0
2017-06	RAN#76	R5s170393	3603	1	Correction to GCF WI-082 NAS test cases 9.4.x	13.2.0	13.3.0
2017-06	RAN#76	R5s170394	3604	1	Correction to function f_EUTRA_ARFCN_Value_v9e0	13.2.0	13.3.0
2017-06	RAN#76	R5s170395	3605	1	Correction to eMDT Test Cases 8.6.2.3a, 8.6.2.10, 8.6.2.11 and	13.2.0	13.3.0
2017-06	RAN#76	R5s170396	3606	1	8.6.2.12  Correction to Rel-10 ANR test cases test case 8.7.1	13.2.0	13.3.0
2017-06	RAN#76	R5s170397	3607	1	Correction to LTE-A CA Test Cases 8.4.2.7.1, 8.4.2.7.2 and 8.4.2.7.3	13.2.0	13.3.0
2017-06	RAN#76	R5s170398	3608	1	Correction to EMM test case 9.2.3.1.5a for Multi-PDN UE	13.2.0	13.3.0

Date	TSG #	TSG Doc.	CR	Rev	Subject/Comment	Old	New
2017-06	RAN#76	R5s170407	3584	1	Addition of LTE-A PRO (Rel-13) eMTC Idle Mode test case	13.2.0	13.3.0
2017-06	RAN#76	R5s170408	3591	1	6.1.2.6a Addition of LTE-A PRO (Rel-13) eMTC Layer 2 test case 7.1.7.2.2	13.2.0	13.3.0
2017-06	RAN#76	R5s170409	3596	1	Addition of GCF WI-254-A Rel-13 eMTC Idle Mode test case 6.1.2.2d	13.2.0	13.3.0
2017-06	RAN#76	R5s170410	3598	1	Correction for selection expression for Rel-12 EUTRA MFBI test	13.2.0	13.3.0
2017-06	RAN#76	R5s170411	3599	1	case 6.1.2.23  Correction to xSRVCC TCs 13.4.3.2, 13.4.3.14, 13.4.3.16 and 13.4.3.18	13.2.0	13.3.0
2017-06	RAN#76	R5s170412	3601	1	Addition of Rel-11 SIMTC test case 10.8.8	13.2.0	13.3.0
2017-06	RAN#76	R5s170414	3718		Add new verified and e-mail agreed TTCN test cases in the TC lists in 36.523-3 (prose), Annex A	13.3.0	14.0.0
2017-06	RAN#76	R5s170422	3679	1		13.3.0	14.0.0
2017-09	RAN#77	R5-173658	3847	-	LAA: Test Model updates	14.0.0	14.1.0
2017-09	RAN#77	R5-173664	3850	-	V2X: Introduction of Test Model	14.0.0	14.1.0
2017-09	RAN#77	R5-174494	3849	1	eMTC: Test Model updates	14.0.0	14.1.0
2017-09	RAN#77	R5-174656	3846	1	Routine maintenance for TS 36.523-3	14.0.0	14.1.0
2017-09	RAN#77	R5s170515	3780	-	Addition of GCF WI-257 NB-IoT test case 22.4.15	14.0.0	14.1.0
2017-09	RAN#77	R5s170517	3781	-	Addition of GCF WI-257 NB-IoT test case 22.4.16	14.0.0	14.1.0
2017-09	RAN#77	R5s170519	3782	-	Addition of GCF WI-257 NB-IoT test case 22.4.18	14.0.0	14.1.0
2017-09	RAN#77	R5s170521	3783	-	Addition of GCF WI-257 NB-IoT test case 22.4.19	14.0.0	14.1.0
2017-09	RAN#77	R5s170523	3784	-	Addition of GCF WI-257 NB-IoT test case 22.4.20	14.0.0	14.1.0
2017-09	RAN#77	R5s170525	3785	-	Correction to IPv4AllocationViaNasFlag in preamble	14.0.0	14.1.0
2017-09	RAN#77	R5s170527	3787	-	Addition of GCF WI-257 NB-IoT test case 22.5.17	14.0.0	14.1.0
2017-09	RAN#77	R5s170529	3788	-	Correction to eMTC test case 7.1.3.5a	14.0.0	14.1.0
2017-09	RAN#77	R5s170530	3789	-	Correction for LTE-A PRO eDRX test cases	14.0.0	14.1.0
2017-09	RAN#77	R5s170531	3790	-	Correction to EUTRA eDRX test case 9.2.4.1.2	14.0.0	14.1.0
2017-09	RAN#77	R5s170532	3791	-	Correction to EMM test case 9.2.1.2.1b for MultiPDN UE	14.0.0	14.1.0
2017-09	RAN#77	R5s170533	3792	-	Correction to IMS Emergency Call test case 11.2.7	14.0.0	14.1.0
2017-09	RAN#77	R5s170534	3793	-	Addition of GCF WI-257 NB-IoT test case 22.3.3.6	14.0.0	14.1.0
2017-09	RAN#77	R5s170536	3794	-	Addition of GCF WI-257 NB-IoT test case 22.4.22	14.0.0	14.1.0
2017-09	RAN#77	R5s170538	3795	-	Correction to EUTRA RLC test cases 7.2.3.5 and 7.2.3.14 for CAT-M1 UE	14.0.0	14.1.0
2017-09	RAN#77	R5s170540	3797	-	Correction to function f_EUTRA_PdcpScurityProcedure_Integrity for CAT-M1 UEs	14.0.0	14.1.0
2017-09	RAN#77	R5s170542	3798	-	Addition of LTE-A PRO (Rel-13) eMTC MAC test case 7.1.6.1a	14.0.0	14.1.0
2017-09	RAN#77	R5s170545	3799	-	Correction to common NB-IoT function f_NBIOT_UE_Detach_SwitchOffUE ()	14.0.0	14.1.0
2017-09	RAN#77	R5s170546	3800	-	Correction to NB-IoT EMM test cases 22.5.10, 22.5.11 and 22.5.12	14.0.0	14.1.0
2017-09	RAN#77	R5s170549	3803	-	Correction to EUTRA RRC eMDT test case 8.6.3.4	14.0.0	14.1.0
2017-09	RAN#77	R5s170550	3804	-	Correction to SystemInformationBlockType2 for CAT-M1	14.0.0	14.1.0
2017-09	RAN#77	R5s170551	3805	-	Addition of LTE-A PRO (Rel-13) eMTC MAC test case 7.1.2.3a	14.0.0	14.1.0
2017-09	RAN#77	R5s170553	3806	-	Correction to EUTRA DRB test cases 12.2.x	14.0.0	14.1.0
2017-09	RAN#77	R5s170555	3807	-	Correction to function f_EUTRA_OneULGrantTransmission for CAT-M1 UEs	14.0.0	14.1.0
2017-09	RAN#77	R5s170556	3808	-	Correction to MAC test case 7.1.2.6 for CAT-M1 UEs	14.0.0	14.1.0

Date	TSG#	TSG Doc.	CR	Rev	Subject/Comment	Old	New
2017-09	RAN#77	R5s170561	3811	-	Correction to GCF WI-254 eMTC MAC test case 7.1.6.1a	14.0.0	14.1.0
2017-09	RAN#77	R5s170564	3814	-	Correction to special UL grant configuration	14.0.0	14.1.0
2017-09	RAN#77	R5s170566	3816	-	Correction to GCF WI-257 NB-IoT test case 22.5.5	14.0.0	14.1.0
2017-09	RAN#77	R5s170567	3817	-	Correction to GCF WI-257 NB-IoT test case 22.4.4	14.0.0	14.1.0
2017-09	RAN#77	R5s170568	3818	-	Correction for EUTRA RRC test case 8.5.4.1	14.0.0	14.1.0
2017-09	RAN#77	R5s170569	3819	-	Correction for LTE-A eMDT test cases 8.6.4.x	14.0.0	14.1.0
2017-09	RAN#77	R5s170573	3822	-	Correction to EUTRA RRC test case 8.5.4.1	14.0.0	14.1.0
2017-09	RAN#77	R5s170574	3823	-	Correction to GCF WI-257 NB-IoT test case 22.5.17	14.0.0	14.1.0
2017-09	RAN#77	R5s170576	3825	-	Correction to EUTRA Cell Reselection test case 6.1.2.15 for Bands > 64	14.0.0	14.1.0
2017-09	RAN#77	R5s170579	3827	-	Correction for LTE-A MDT and eMDT test cases 8.6.6.x for Band > 64	14.0.0	14.1.0
2017-09	RAN#77	R5s170581	3829	-	Correction to function f_ExecutionGuidelineEUTRA	14.0.0	14.1.0
2017-09	RAN#77	R5s170582	3830	-	Correction to function f_ExecutionGuidelineEUTRA	14.0.0	14.1.0
2017-09	RAN#77	R5s170583	3831	-	Correction to function f_ExecutionGuidelineUTRA	14.0.0	14.1.0
2017-09	RAN#77	R5s170584	3832	-	Correction to function f_ExecutionGuideline_EUTRA_CA	14.0.0	14.1.0
2017-09	RAN#77	R5s170587	3833	-	Correction to LTE-UTRA FE-FACH test cases 6.2.4.x	14.0.0	14.1.0
2017-09	RAN#77	R5s170589	3835	-	Addition of LTE-A PRO (Rel-13) eMTC RRC test case 8.2.4.27	14.0.0	14.1.0
2017-09	RAN#77	R5s170591	3836	-	Correction to UE_TestLoopModeGH_LB_Setup for NB-IoT	14.0.0	14.1.0
2017-09	RAN#77	R5s170592	3837	-	Correction to MAC test cases 7.1.2.6, 7.1.4.5 and 7.1.4.10 for CAT-M1 UEs	14.0.0	14.1.0
2017-09	RAN#77	R5s170593	3839	-	Addition of LTE-A PRO (Rel-13) eMTC MAC test case 7.1.4.24b	14.0.0	14.1.0
2017-09	RAN#77	R5s170595	3840	-	Correction to EUTRA Meas. Control & Reporting test case 8.3.1.11	14.0.0	14.1.0
2017-09	RAN#77	R5s170597	3842	-	Rel-14 baseline upgrade for LTE & NB-IoT Test Suites	14.0.0	14.1.0
2017-09	RAN#77	R5s170601	3843	-	Correction to function fl_EUTRA_InitFrequencyDef_f1Tof4	14.0.0	14.1.0
2017-09	RAN#77	R5s170602	3844	-	Correction to test cases 8.2.2.3.x	14.0.0	14.1.0
2017-09	RAN#77	R5s170603	3845	-	Correction for EUTRA RRC test case 8.5.4.1	14.0.0	14.1.0
2017-09	RAN#77	R5s170611	3856	-	Correction to NB-IoT EMM test case 22.5.18	14.0.0	14.1.0
2017-09	RAN#77	R5s170612	3691	1	Correction to GCF WI-081 TC 8.1.1.2 for Cat-M1 UE.	14.0.0	14.1.0
2017-09	RAN#77	R5s170613	3693	1	Correction to GCF WI-257 NB-IoT test case 22.5.1	14.0.0	14.1.0
2017-09	RAN#77	R5s170616	3705	1	Addition of GCF WI-257 NB-IoT test case 22.4.7	14.0.0	14.1.0
2017-09	RAN#77	R5s170617	3711	1	Correction to RRC Connection Release procedure for CAT-M1 UEs	14.0.0	14.1.0
2017-09	RAN#77	R5s170618	3712	1	Addition of LTE-A PRO (Rel-13) eMTC MAC test case 7.1.3.4a	14.0.0	14.1.0
2017-09	RAN#77	R5s170619	3713	1	Correction to WI-82 EMM Information procedure Testcase 9.1.5.1	14.0.0	14.1.0
2017-09	RAN#77	R5s170620	3715	1	Correction to EUTRA-GERAN test cases 6.2.3.26, 6.2.3.27	14.0.0	14.1.0
2017-09	RAN#77	R5s170621	3717	1	Correction of GCF WI-227-Handover failure logging test case 8.6.6.6	14.0.0	14.1.0
2017-09	RAN#77	R5s170623	3720	1	Correction to test case 9.2.1.1.24 with MultiPDN configuration	14.0.0	14.1.0
2017-09	RAN#77	R5s170624	3722	1	Correction to function f_EUTRA_ModifySysinfo_ValueTag	14.0.0	14.1.0
2017-09	RAN#77	R5s170625	3723	1	Correction to f_GenericProcedure_12_1_1 for Cat 0 or Cat M1 UE	14.0.0	14.1.0
2017-09	RAN#77	R5s170627	3724	1	Correction to common EUTRA_TimingInfo related functions	14.0.0	14.1.0

Date	TSG #	TSG Doc.	CR	Rev	Subject/Comment	Old	New
2017-09	RAN#77	R5s170631	3726	1	Correction to eMBMS test cases 17.3.x	14.0.0	14.1.0
2017-09	RAN#77	R5s170633	3727	2	Correction to RRC test case 8.1.2.3 for CAT-M1 UEs	14.0.0	14.1.0
2017-09	RAN#77	R5s170634	3728	1	Correction to RRC Test case 8.5.1.4 for CAT-M1 UEs	14.0.0	14.1.0
2017-09	RAN#77	R5s170635	3729	1	Correction to MAC test case 7.1.4.10 for CAT-M1 UEs	14.0.0	14.1.0
2017-09	RAN#77	R5s170636	3730	1	Correction to EMM test case 9.2.3.2.3 for IMS-enabled device	14.0.0	14.1.0
2017-09	RAN#77	R5s170637	3731	1	Correction to common function f_EUTRA_RRC_Procedure_Latency for CAT-M1 UEs	14.0.0	14.1.0
2017-09	RAN#77	R5s170639	3733	1	Correction to EUTRA test case 7.1.4.6 for CAT-M1 UE	14.0.0	14.1.0
2017-09	RAN#77	R5s170641	3734	1	Correction to EUTRA MAC test case 7.1.2.5 for CAT-M1 UE	14.0.0	14.1.0
2017-09	RAN#77	R5s170642	3735	1	Correction to EUTRA MAC test case 7.1.4.5 for CAT-M1 UE	14.0.0	14.1.0
2017-09	RAN#77	R5s170644	3738	1	Correction to EUTRA MAC test case 7.1.4.7 for CAT-M1 UE	14.0.0	14.1.0
2017-09	RAN#77	R5s170646	3739	1	Correction to function f_EUTRA_NB_SubFrameTimingDuration.	14.0.0	14.1.0
2017-09	RAN#77	R5s170647	3740	1	Correction to function f_CheckUECategoryDL.	14.0.0	14.1.0
2017-09	RAN#77	R5s170648	3742	1	Correction to EMM test case 9.2.3.1.5a for Multi-PDN UEs	14.0.0	14.1.0
2017-09	RAN#77	R5s170649	3743	1	Correction to eMTC MAC test case 7.1.7.2.2	14.0.0	14.1.0
2017-09	RAN#77	R5s170650	3744	1	Correction to template	14.0.0	14.1.0
2017-09	RAN#77	R5s170651	3745	1	cs_RandomAccessResponseConfig_MultiRAR_1Matched Correction to common function f_EUTRA_FirstRB_UL()	14.0.0	14.1.0
2017-09	RAN#77	R5s170652	3746	1	Correction to EUTRA MDT test case 8.6.7.1	14.0.0	14.1.0
2017-09	RAN#77	R5s170653	3747	1	Correction to test case 9.3.1.17	14.0.0	14.1.0
2017-09	RAN#77	R5s170654	3752	1	Correction to test case 11.2.3	14.0.0	14.1.0
2017-09	RAN#77	R5s170655	3756	1	Correction to CnfFlag for f_NBIOT_ULGrantTransmission	14.0.0	14.1.0
2017-09	RAN#77	R5s170657	3857	-	Correction to function f_EUTRA_ChangeSIB5_Combination3 for	14.0.0	14.1.0
2017-09	RAN#77	R5s170658	3757	1	CAT-M1 devices Correction to f_NBIOT_InitSystemInformation2	14.0.0	14.1.0
2017-09	RAN#77	R5s170659	3758	1	Correction to f_NBIOT_ProcessIPv6Address	14.0.0	14.1.0
2017-09	RAN#77	R5s170660	3759	1	Addition of GCF WI-257 NB-IoT test case 22.2.1	14.0.0	14.1.0
2017-09	RAN#77	R5s170661	3760	1	Addition of GCF WI-257 NB-IoT test case 22.2.7	14.0.0	14.1.0
2017-09	RAN#77	R5s170662	3761	1	Addition of GCF WI-257 NB-IoT test case 22.3.1.2	14.0.0	14.1.0
2017-09	RAN#77	R5s170663	3762	1	Addition of GCF WI-257 NB-IoT test case 22.3.1.5	14.0.0	14.1.0
2017-09	RAN#77	R5s170664	3763	1	Correction to eMDT test case 8.6.2.11	14.0.0	14.1.0
2017-09	RAN#77	R5s170665	3770	1	Addition of GCF WI-257 NB-IoT test case 22.5.9	14.0.0	14.1.0
2017-09	RAN#77	R5s170666	3773	1	Correction to eMTC MAC test case 7.1.3.4a	14.0.0	14.1.0
2017-09	RAN#77	R5s170667	3774	1	Correction to EUTRA RRC test case 8.1.2.7	14.0.0	14.1.0
2017-09	RAN#77	R5s170668	3775	1	Correction to common NB-IoT function	14.0.0	14.1.0
2017-09	RAN#77	R5s170669	3777	1	f_NBIOT_RRC_ConnectionRequest_Common() Addition of GCF WI-257 NB-IoT test case 22.2.6	14.0.0	14.1.0
2017-09	RAN#77	R5s170671	3858	-	Correction to EMM test cases 9.2.1.1.20 and 9.2.3.1.22 for CAT-M1	14.0.0	14.1.0
2017-09	RAN#77	R5s170672	3859	-	UEs Correction to RRC Measurement test cases 8.3.1.2x for CAT-M1	14.0.0	14.1.0
2017-09	RAN#77	R5s170673	3860	-	UEs Correction to function f_UTRAN_MT_RAB_ReEst	14.0.0	14.1.0
2017-09	RAN#77	R5s170674	3861	-	Correction to IMS Emergency Call test case 11.2.7	14.0.0	14.1.0

Date	TSG #	TSG Doc.	CR	Rev	Subject/Comment	Old	New
2017-09	RAN#77	R5s170688	3725	1	Addition of LTE-A PRO (Rel-13) eMTC MAC test case 7.1.3.5a	14.0.0	14.1.0
2017-09	RAN#77	R5s170689	3736	1	Correction to EMM Rel-10 test case 9.2.1.1.2a for Mutli-PDN UEs	14.0.0	14.1.0
2017-09	RAN#77	R5s170691	3741	1	Correction to EMM test cases 9.3.1.4 and 9.3.1.5	14.0.0	14.1.0
2017-09	RAN#77	R5s170692	3748	1	Addition of GCF WI-257 NB-IoT test case 22.4.1	14.0.0	14.1.0
2017-09	RAN#77	R5s170693	3749	1	Addition of GCF WI-257 NB-IoT test case 22.4.4	14.0.0	14.1.0
2017-09	RAN#77	R5s170694	3750	1	Addition of GCF WI-257 NB-IoT test case 22.4.8	14.0.0	14.1.0
2017-09	RAN#77	R5s170695	3765	1	Addition of GCF WI-257 NB-IoT test case 22.4.5	14.0.0	14.1.0
2017-09	RAN#77	R5s170696	3767	1	Addition of GCF WI-257 NB-IoT test case 22.2.3	14.0.0	14.1.0
2017-09	RAN#77	R5s170697	3768	1	Addition of GCF WI-257 NB-IoT test case 22.3.2.5	14.0.0	14.1.0
2017-09	RAN#77	R5s170698	3769	1	Addition of GCF WI-257 NB-IoT test case 22.5.18	14.0.0	14.1.0
2017-09	RAN#77	R5s170699	3771	1	Addition of GCF WI-257 NB-IoT test case 22.2.9	14.0.0	14.1.0
2017-09	RAN#77	R5s170700	3778	1	Addition of GCF WI-257 NB-IoT test case 22.5.5	14.0.0	14.1.0
2017-09	RAN#77	R5s170704	3875		Add new verified and e-mail agreed TTCN test cases in the TC lists	14.0.0	14.1.0
2017-09	RAN#77	R5s170726	3737	1	in 36.523-3 (prose), Annex A  Correction to EUTRA RRC test case 8.5.4.1	14.0.0	14.1.0
2017-09	RAN#77	R5s170727	3766	1	Addition of GCF WI-257 NB-IoT test case 22.2.2	14.0.0	14.1.0
2017-09	RAN#77	R5s170728	3772	1	Correction to GCF WI-257 NB-IoT test case 22.5.1	14.0.0	14.1.0
2017-12	RAN#78	R5-176133	3959	-	EIEI: Introduction of Test Model	14.1.0	14.2.0
2017-12	RAN#78	R5-176154	3963	-	Routine maintenance for TS 36.523-3	14.1.0	14.2.0
2017-12	RAN#78	R5-176981	3960	1	V2X: Test Model updates	14.1.0	14.2.0
2017-12	RAN#78	R5-177097	3961	1	NB-IoT: Test Model updates	14.1.0	14.2.0
2017-12	RAN#78	R5s170757	3907	-	Correction to fl_NBIOT_TransportBlockSize	14.1.0	14.2.0
2017-12	RAN#78	R5s170758	3908	-	Corrections for EUTRA RRC test case 8.5.4.1	14.1.0	14.2.0
2017-12	RAN#78	R5s170759	3909	-	Correction to EMM test case 9.2.1.1.14	14.1.0	14.2.0
2017-12	RAN#78	R5s170760	3910	-	Correction to NB-IoT Cell Reselection test case 22.2.9	14.1.0	14.2.0
2017-12	RAN#78	R5s170763	3912	-	Addition of GCF WI-257 NB-IoT test case 22.2.4	14.1.0	14.2.0
2017-12	RAN#78	R5s170765	3913	-	Addition of GCF WI-257 NB-IoT test case 22.5.8	14.1.0	14.2.0
2017-12	RAN#78	R5s170767	3914	-	Addition of GCF WI-257 NB-loT test case 22.6.1a	14.1.0	14.2.0
2017-12	RAN#78	R5s170769	3915	-	Correction to NBIOT test case 22.5.5	14.1.0	14.2.0
2017-12	RAN#78	R5s170770	3916	-	Addition of GCF WI-257 NB-IoT test case 22.5.6	14.1.0	14.2.0
2017-12	RAN#78	R5s170774	3918	-	Addition of GCF WI-257 NB-IoT test case 22.6.1	14.1.0	14.2.0
2017-12	RAN#78	R5s170777	3920	-	Addition of GCF WI-257 NB-IoT test case 22.5.7a	14.1.0	14.2.0
2017-12	RAN#78	R5s170779	3921	-	Correction to f_NBIOT_InitialRegistration_Step13	14.1.0	14.2.0
2017-12	RAN#78	R5s170780	3922	-	Correction to test case 7.1.9.1.2	14.1.0	14.2.0
2017-12	RAN#78	R5s170783	3924	-	Correction to NB-IoT Cell Reselection test case 22.2.3	14.1.0	14.2.0
2017-12	RAN#78	R5s170785	3925	-	Correction to NB-IoT MAC test case 22.3.1.4	14.1.0	14.2.0
2017-12	RAN#78	R5s170786	3926	-	LTE_TDD: Correction to eMTC MAC test case 7.1.6.1a	14.1.0	14.2.0
2017-12	RAN#78	R5s170787	3927	-	Correction to LTE MAC test case 7.1.4.15 for CAT-M1 UEs	14.1.0	14.2.0

Date	TSG #	TSG Doc.	CR	Rev	Subject/Comment	Old	New
2017-12	RAN#78	R5s170788	3928	-	Correction to LTE RRC test case 8.1.2.8 for CAT-M1 UEs	14.1.0	14.2.0
2017-12	RAN#78	R5s170789	3929	-	Correction for EUTRA RRC test cases 8.3.2.4 and 8.3.2.6	14.1.0	14.2.0
2017-12	RAN#78	R5s170790	3930	-	Correction to function f_EUTRA_PdcpScurityProcedure_Integrity for CAT-M1 UEs	14.1.0	14.2.0
2017-12	RAN#78	R5s170792	3932	-	Correction to NB-IoT RRC test case 22.4.6	14.1.0	14.2.0
2017-12	RAN#78	R5s170794	3934	-	Correction to Guard timers for NBIOT test cases	14.1.0	14.2.0
2017-12	RAN#78	R5s170795	3935	-	Addition of GCF WI-257 NB-IoT test case 22.5.15	14.1.0	14.2.0
2017-12	RAN#78	R5s170797	3936	-	Addition of GCF WI-257 NB-IoT test case 22.5.16	14.1.0	14.2.0
2017-12	RAN#78	R5s170800	3938	-	Correction to LTE MAC test case 7.1.2.9 for CAT-M1 UEs	14.1.0	14.2.0
2017-12	RAN#78	R5s170802	3939	-	LTE_TDD: Correction to start symbol for CAT-M1 UEs	14.1.0	14.2.0
2017-12	RAN#78	R5s170805	3941	-	LTE_TDD: Addition of LTE-A PRO (Rel-13) eMTC RRC test case 8.2.4.27	14.1.0	14.2.0
2017-12	RAN#78	R5s170807	3942	-	Correction to RRC Measurement test case 8.3.1.5 for CAT-M1 UEs	14.1.0	14.2.0
2017-12	RAN#78	R5s170809	3944	-	Correction to LTE PDCP test cases 7.3.5.3 and 7.3.5.4 for CAT-	14.1.0	14.2.0
2017-12	RAN#78	R5s170810	3945	-	M1 UEs Correction to EMM test case 9.2.3.1.6	14.1.0	14.2.0
2017-12	RAN#78	R5s170811	3946	-	Correction to GCF WI-257 NB-IoT test case 22.2.5	14.1.0	14.2.0
2017-12	RAN#78	R5s170812	3947	-	Correction to NB-IoT test case 22.5.18	14.1.0	14.2.0
2017-12	RAN#78	R5s170813	3948	-	Correction to GCF WI-257 NB-IoT test case 22.3.1.2	14.1.0	14.2.0
2017-12	RAN#78	R5s170819	3950	-	Correction to GCF WI-257 NB-IoT test case 22.2.2	14.1.0	14.2.0
2017-12	RAN#78	R5s170821	3952	-	Correction to GCF WI-257 NB-IoT test case 22.3.1.4	14.1.0	14.2.0
2017-12	RAN#78	R5s170822	3953	-	Correction to EUTRA RLC test cases 7.2.2.7 and 7.2.2.8 for CAT-	14.1.0	14.2.0
2017-12	RAN#78	R5s170825	3751	1	M1 UEs Addition of GCF WI-257 NB-IoT test case 22.4.9	14.1.0	14.2.0
2017-12	RAN#78	R5s170826	3801	1	Correction to GCF WI-257 NB-IoT test case 22.4.11	14.1.0	14.2.0
2017-12	RAN#78	R5s170827	3802	1	Correction to GCF WI-257 NB-IoT test case 22.4.12	14.1.0	14.2.0
2017-12	RAN#78	R5s170828	3810	1	Correction to GCF WI-257 NB-IoT test case 22.4.12	14.1.0	14.2.0
2017-12	RAN#78	R5s170829	3812	1	Correction to GCF WI-257 NB-IoT test case 22.4.7	14.1.0	14.2.0
2017-12	RAN#78	R5s170830	3820	1	Correction for LTE-A eMDT and MDT test cases 8.6.4.x, 8.6.6.x	14.1.0	14.2.0
2017-12	RAN#78	R5s170831	3821	1	and 8.6.7.x for Band > 64  Correction to EUTRA RLC test cases 7.2.3.10 and 7.2.3.18 for	14.1.0	14.2.0
2017-12	RAN#78	R5s170832	3841	1	CAT_M1 UE Correction to various LTE MAC + RRC test cases for CAT-M1 UEs	14.1.0	14.2.0
2017-12	RAN#78	R5s170833	3852	1	Correction to NB-IoT EMM test case 22.5.4	14.1.0	14.2.0
2017-12	RAN#78	R5s170834	3855	1	Correction to EUTRA MAC 7.1.2.9 for CAT-M1 device	14.1.0	14.2.0
2017-12	RAN#78	R5s170835	3864	1	Correction for EUTRA MAC test cases 7.1.7.1.x	14.1.0	14.2.0
2017-12	RAN#78	R5s170837	3866	1	Correction to SRVCC test cases 13.4.3.4 and 13.4.3.5	14.1.0	14.2.0
2017-12	RAN#78	R5s170838	3867	1	Corrections for postamble functions in NB-IoT test cases	14.1.0	14.2.0
2017-12	RAN#78	R5s170839	3869	1	Correction to function f_NBIOT_L2_CPMode_EncodeL3Message	14.1.0	14.2.0
2017-12	RAN#78	R5s170840	3870	1	Correction to NB-IoT test case 22.5.17	14.1.0	14.2.0
2017-12	RAN#78	R5s170841	3871	1	Correction to frequencies for EUTRA band 66	14.1.0	14.2.0
2017-12	RAN#78	R5s170842	3872	1	Correction for applicability of EUTRA PWS test cases	14.1.0	14.2.0
2017-12	RAN#78	R5s170843	3873	1	Addition of GCF WI-257 NB-IoT test case 22.2.5	14.1.0	14.2.0

Date	TSG#	TSG Doc.	CR	Rev	Subject/Comment	Old	New
2017-12	RAN#78	R5s170844	3874	1	Correction to LTE-UTRA bSRVCC test case 13.4.3.20	14.1.0	14.2.0
2017-12	RAN#78	R5s170845	3876	1	Correction to NB-IoT EMM CioT test case 22.5.1	14.1.0	14.2.0
2017-12	RAN#78	R5s170846	3877	1	Correction to eMTC MAC test case 7.1.7.1.13	14.1.0	14.2.0
2017-12	RAN#78	R5s170847	3878	1	Corrections to eMTC MAC test case 7.1.2.3a	14.1.0	14.2.0
2017-12	RAN#78	R5s170848	3879	1	Correction to common function f_EUTRA_SS_InitialiseMPDCCH	14.1.0	14.2.0
2017-12	RAN#78	R5s170849	3880	1	Correction to common function f_EUTRA_DciUlInfo_Get	14.1.0	14.2.0
2017-12	RAN#78	R5s170850	3882	1	LTE_TDD: Addition of LTE-A PRO (Rel-13) eMTC Idle Mode test case 6.1.2.2c	14.1.0	14.2.0
2017-12	RAN#78	R5s170851	3883	1	LTE_TDD: Addition of LTE-A PRO (Rel-13) eMTC Idle Mode test case 6.1.2.2d	14.1.0	14.2.0
2017-12	RAN#78	R5s170852	3884	1	LTE_TDD: Addition of LTE-A PRO (Rel-13) eMTC Idle Mode test case 6.1.2.6a	14.1.0	14.2.0
2017-12	RAN#78	R5s170853	3885	1	LTE_TDD: Addition of LTE-A PRO (Rel-13) eMTC MAC test case 7.1.2.3a	14.1.0	14.2.0
2017-12	RAN#78	R5s170854	3886	1	LTE_TDD: Addition of LTE-A PRO (Rel-13) eMTC MAC test case 7.1.6.1a	14.1.0	14.2.0
2017-12	RAN#78	R5s170855	3887	1	LTE_TDD: Addition of LTE-A PRO (Rel-13) eMTC MAC test case 7.1.7.1.13	14.1.0	14.2.0
2017-12	RAN#78	R5s170856	3888	1	LTE_TDD: Addition of LTE-A PRO (Rel-13) eMTC MAC test case 7.1.7.2.2	14.1.0	14.2.0
2017-12	RAN#78	R5s170857	3732	3	Correction to EUTRA MAC test case 7.1.2.7 for CAT-M1 UE	14.1.0	14.2.0
2017-12	RAN#78	R5s170858	3776	2	Addition of TDD Band 41 power class 2 operation / High-Power UE test case 6.1.2.5b	14.1.0	14.2.0
2017-12	RAN#78	R5s170859	3828	2	Correction to security context release	14.1.0	14.2.0
2017-12	RAN#78	R5s170861	3889	1	LTE_TDD: Addition of LTE-A (Rel-12) LC-MTC test case 7.1.3.3a	14.1.0	14.2.0
2017-12	RAN#78	R5s170862	3891	1	Correction regarding the UL CA capabilities	14.1.0	14.2.0
2017-12	RAN#78	R5s170863	3892	1	Correction to EUTRA RRC test case 8.5.4.1	14.1.0	14.2.0
2017-12	RAN#78	R5s170864	3893	1	Correction for EUTRA RRC MDT test case 8.6.4.1	14.1.0	14.2.0
2017-12	RAN#78	R5s170865	3894	1	Correction to GCF WI-257 NB-IoT test case 22.3.2.5	14.1.0	14.2.0
2017-12	RAN#78	R5s170866	3896	1	Correction to Rel-11 eDDA testcase 8.2.2.6.3	14.1.0	14.2.0
2017-12	RAN#78	R5s170867	3899	1	Correction to common UTRA postamble procedure	14.1.0	14.2.0
2017-12	RAN#78	R5s170868	3900	1	Correction to common NB-IoT function f_NBIOT_DelayForUserPlaneSignalling_UP()	14.1.0	14.2.0
2017-12	RAN#78	R5s170870	3901	1	Corrections to NB-IoT EMM test case 22.5.17	14.1.0	14.2.0
2017-12	RAN#78	R5s170871	3902	1	Further corrections regarding the UL CA capabilities	14.1.0	14.2.0
2017-12	RAN#78	R5s170872	3903	1	Correction to ETWS and PWS test cases for CAT-M1 UEs	14.1.0	14.2.0
2017-12	RAN#78	R5s170873	3904	1	Correction to GCF WI-82 EMM test case 9.2.3.1.22	14.1.0	14.2.0
2017-12	RAN#78	R5s170874	3905	1	Correction to function fl_NBIOT_NAS_CellInfo_Init	14.1.0	14.2.0
2017-12	RAN#78	R5s170875	3906	1	Correction to EUTRA MAC test case 7.1.4.10	14.1.0	14.2.0
2017-12	RAN#78	R5s170878	3954	-	Corrections to eMTC MAC test case 7.1.2.3a	14.1.0	14.2.0
2017-12	RAN#78	R5s170879	3955	-	Correction to eMTC RRC test case 8.2.4.27	14.1.0	14.2.0
2017-12	RAN#78	R5s170880	3956	-	Correction to EMM test case 9.2.1.1.28a	14.1.0	14.2.0
2017-12	RAN#78	R5s170882	3958	-	Correction to ESM test cases 10.3.1. and 10.9.1 for Multi-PDN UEs	14.1.0	14.2.0
2017-12	RAN#78	R5s170885	3965	-	Correction to GCF WI-257 NB-IoT test case 22.4.22	14.1.0	14.2.0
2017-12	RAN#78	R5s170886		-	Correction to GCF WI-257 NB-IoT test case 22.3.1.2	14.1.0	14.2.0
2017-12	RAN#78	R5s170888	3968	-	Addition of GCF WI-257 NB-IoT test case 22.5.7b	14.1.0	14.2.0

Date	TSG#	TSG Doc.	CR	Rev	Subject/Comment	Old	New
2017-12	RAN#78	R5s170890	3969	-	Addition of Rel-12 IncMon test case 6.1.2.5c	14.1.0	14.2.0
2017-12	RAN#78	R5s170892	3970	-	LTE_TDD: Addition of Rel-12 IncMon test case 6.1.2.5c	14.1.0	14.2.0
2017-12	RAN#78	R5s170894	3971	-	Addition of Rel-12 IncMon test case 6.1.2.11a	14.1.0	14.2.0
2017-12	RAN#78	R5s170896	3972	-	LTE_TDD: Addition of Rel-12 IncMon test case 6.1.2.11a	14.1.0	14.2.0
2017-12	RAN#78	R5s170898	3973	-	Correction to NBIOT testcase 22.5.17	14.1.0	14.2.0
2017-12	RAN#78	R5s170899	3974	-	Addition of Rel-13 feMDT test case 8.6.4.11	14.1.0	14.2.0
2017-12	RAN#78	R5s170901	3975	-	Correction to LTE IRAT testcases 9.2.3.3.1 and 9.2.3.3.5a for a Multi PDN device	14.1.0	14.2.0
2017-12	RAN#78	R5s170908	3976	-	Corrections to GCF WI-257 NB-IoT test case 22.5.7a	14.1.0	14.2.0
2017-12	RAN#78	R5s170909	3977	-	Correction to EUTRA RLC test case 7.2.2.10 for CAT-M1 UEs	14.1.0	14.2.0
2017-12	RAN#78	R5s170910	3978	-	Correction to NB-IoT common function f_NBIOT_ModifySysinfo()	14.1.0	14.2.0
2017-12	RAN#78	R5s170911	3979	-	Correction to EUTRA RLC test case 7.2.3.10	14.1.0	14.2.0
2017-12	RAN#78	R5s170915	3982	-	Correction to function  f_EUTRA_InitialRegistration_ReleaseInternetPDN	14.1.0	14.2.0
2017-12	RAN#78	R5s170917	3984	-	Correction to f_EUTRA_ModifySysinfo_ValueTag	14.1.0	14.2.0
2017-12	RAN#78	R5s170918	3985	-	Correction to eMTC Handover Testcases	14.1.0	14.2.0
2017-12	RAN#78	R5s170923	3988	-	Addition of LTE-A PRO (Rel-13) eDRX RRC test case 8.1.1.2a	14.1.0	14.2.0
2017-12	RAN#78	R5s170925	3989	-	Correction to GCF WI-257 NB-IoT test case 22.3.2.4	14.1.0	14.2.0
2017-12	RAN#78	R5s170950	3826	1	Correction for LTE test case 7.2.2.8	14.1.0	14.2.0
2017-12	RAN#78	R5s170952	3868	1	Addition of GCF WI-257 NB-IoT test case 22.5.13	14.1.0	14.2.0
2017-12	RAN#78	R5s170953	3881	1	LTE_TDD: Generic correction for eMTC modules in TDD mode	14.1.0	14.2.0
2017-12	RAN#78	R5s170954	3890	1	Corrections to NB-IoT generic test procedure to establish RB(s) in UP	14.1.0	14.2.0
2017-12	RAN#78	R5s170955	3895	1	Addition of GCF WI-257 NB-IoT test case 22.3.2.4	14.1.0	14.2.0
2017-12	RAN#78	R5s170958	4009	-	Add new verified and e-mail agreed TTCN test cases in the TC lists	14.1.0	14.2.0
2018-03	RAN#79	R5-180617	4072	-	in 36.523-3 (prose), Annex A Add new Pixit for MCPTT off-network scenarios with D2D ProSe	14.2.0	14.3.0
2018-03	RAN#79	R5-181225	4082	1	Addition of PIXITs for V2X test cases	14.2.0	14.3.0
2018-03	RAN#79	R5-181323	4071	1	V2X: Test Model updates	14.2.0	14.3.0
2018-03	RAN#79	R5-181332	4073	2	Routine maintenance for TS 36.523-3	14.2.0	14.3.0
2018-03	RAN#79	R5s180021	4034	-	Correction to NB-IOT TC 22.4.20	14.2.0	14.3.0
2018-03	RAN#79	R5s180022	4035	-	Correction to function f_MTCSFB_EUTRA_1xRTT	14.2.0	14.3.0
2018-03	RAN#79	R5s180024	4036	-	Correction to GCF WI-257 NB-IoT test case 22.3.1.1	14.2.0	14.3.0
2018-03	RAN#79	R5s180025	4037	-	Correction to EMM test case 9.2.3.1.6	14.2.0	14.3.0
2018-03	RAN#79	R5s180026	4038	-	Correction of duplicated entry in select/case statements	14.2.0	14.3.0
2018-03	RAN#79	R5s180028	4039	-	Correction to EUTRA registration procedure for multi-PDN UEs	14.2.0	14.3.0
2018-03	RAN#79	R5s180029	4040	-	Correction for EUTRA eMDT test cases 8.6.6.5, 8.6.6.6 and 8.6.6.7	14.2.0	14.3.0
2018-03	RAN#79	R5s180030	4041	-	Correction to IMS Emergency Call test case 11.2.3	14.2.0	14.3.0
2018-03	RAN#79	R5s180031	4042	-	Correction to LTE-A CA test cases for execution on LAA band	14.2.0	14.3.0
2018-03	RAN#79	R5s180042	4044	-	Correction to GCF WI-257 NB-IoT test case 22.2.5	14.2.0	14.3.0
2018-03	RAN#79	R5s180047	4045	-	Correction to SCM test cases 13.5.x	14.2.0	14.3.0

Date	TSG#	TSG Doc.	CR	Rev	Subject/Comment	Old	New
2018-03	RAN#79	R5s180050	4048	-	Correction to GCF WI-257 NB-IoT test case 22.4.23	14.2.0	14.3.0
2018-03	RAN#79	R5s180051	4049	-	LTE_TDD: Addition of eDRX test case 7.1.6.5	14.2.0	14.3.0
2018-03	RAN#79	R5s180054	4050	-	Correction to function f_NBIOT_InitialRegistration_Step13	14.2.0	14.3.0
2018-03	RAN#79	R5s180055	4051	-	Correction to GCF WI-257 NB-IoT test case 22.4.22	14.2.0	14.3.0
2018-03	RAN#79	R5s180056	4052	-	Correction to function f_UTRAN_SwitchPower_Off	14.2.0	14.3.0
2018-03	RAN#79	R5s180057	4053	-	Correction to NB-IOT TC 22.5.6	14.2.0	14.3.0
2018-03	RAN#79	R5s180058	4054	-	Correction to NB-IOT TC 22.5.8	14.2.0	14.3.0
2018-03	RAN#79	R5s180059	4055	-	Correction to test case 22.4.8	14.2.0	14.3.0
2018-03	RAN#79	R5s180062	4057	-	Correction for EUTRA feMDT test case 8.6.4.11	14.2.0	14.3.0
2018-03	RAN#79	R5s180063	4058	-	Correction to NB-IOT TC 22.3.1.2	14.2.0	14.3.0
2018-03	RAN#79	R5s180066	4061	-	Correction to NB-IOT TC 22.3.1.6	14.2.0	14.3.0
2018-03	RAN#79	R5s180067	4062	-	Correction to GCF WI-081 test case 7.1.2.4 with Cat-M1 UE	14.2.0	14.3.0
2018-03	RAN#79	R5s180068	3911	1	Addition of GCF WI-257 NB-IoT test case 22.3.1.1	14.2.0	14.3.0
2018-03	RAN#79	R5s180069	3923	1	Addition of GCF WI-257 NB-IoT test case 22.4.23	14.2.0	14.3.0
2018-03	RAN#79	R5s180070	3940	1	LTE_TDD: Addition of LTE-A PRO (Rel-13) eMTC MAC test case 7.1.3.5a	14.2.0	14.3.0
2018-03	RAN#79	R5s180071	3957	1	Correction to LTE-A CA MAC test cases 7.1.3.11.x	14.2.0	14.3.0
2018-03	RAN#79	R5s180072	3983	1	LTE_TDD: Addition of feMDT test case 8.6.4.11	14.2.0	14.3.0
2018-03	RAN#79	R5s180073	3987	1	LTE_TDD : Correction for EUTRA MAC test cases 7.1.6.x	14.2.0	14.3.0
2018-03	RAN#79	R5s180074	3990	1	Correction to GCF WI-179 EUTRA NIMTC test case 10.5.4	14.2.0	14.3.0
2018-03	RAN#79	R5s180075	3991	1	Correction to GCF WI-081 TC 8.1.2.7	14.2.0	14.3.0
2018-03	RAN#79	R5s180076	3992	1	Addition of LAA testcase 7.1.11.1	14.2.0	14.3.0
2018-03	RAN#79	R5s180077	3993	1	Correction to function f_GetNextSendOccasion_7_1_6_X	14.2.0	14.3.0
2018-03	RAN#79	R5s180078	3994	1	Addition of Rel-13 eDRX test case 7.1.6.5	14.2.0	14.3.0
2018-03	RAN#79	R5s180079	3995	1	Correction to GCF WI-257 NB-IoT test case 22.5.6	14.2.0	14.3.0
2018-03	RAN#79	R5s180080	3996	1	Correction to LTE-HRPD Inter-RAT Idle mode test case 6.2.3.8a	14.2.0	14.3.0
2018-03	RAN#79	R5s180083	3998	1	Correction to LTE MAC test case 7.1.2.2 for CAT-M1 UEs	14.2.0	14.3.0
2018-03	RAN#79	R5s180084	3999	1	Correction to LTE MAC test case 7.1.3.9 for CAT-M1 UEs	14.2.0	14.3.0
2018-03	RAN#79	R5s180085	4000	1	Correction to LTE MAC test case 7.1.4.16 for CAT-M1 UEs	14.2.0	14.3.0
2018-03	RAN#79	R5s180086	4001	1	Correction to LTE MAC test case 7.1.4.21 for CAT-M1 UEs	14.2.0	14.3.0
2018-03	RAN#79	R5s180087	4002	1	Correction to LTE MAC test case 7.2.2.6 for CAT-M1 UEs	14.2.0	14.3.0
2018-03	RAN#79	R5s180088	4003	1	Correction to LTE MAC test case 7.1.2.8 for CAT-M1 UEs	14.2.0	14.3.0
2018-03	RAN#79	R5s180090	4004	1	Correction to Carrier Aggregation MAC test case 7.1.9.1.2 for LAA	14.2.0	14.3.0
2018-03	RAN#79	R5s180091	4005	1	Correction to MAC test cases 7.1.2.10.x and 7.1.2.11.x	14.2.0	14.3.0
2018-03	RAN#79	R5s180094	4007	1	Correction to GCF WI-257 NB-IoT test case 22.4.1	14.2.0	14.3.0
2018-03	RAN#79	R5s180095	4008	1	Addition of GCF WI-257 NB-IoT test case 22.6.2	14.2.0	14.3.0
2018-03	RAN#79	R5s180096	4010	1	Addition of GCF WI-257 NB-IoT test case 22.6.3	14.2.0	14.3.0
2018-03	RAN#79	R5s180097	4011	1	Addition of GCF WI-257 NB-IoT test case 22.6.5	14.2.0	14.3.0

Date	TSG#	TSG Doc.	CR	Rev	Subject/Comment	Old	New
2018-03	RAN#79	R5s180098	4012	1	Correction to function  f_EUTRA_OptionalMultiPDN_IMSRegistration_PTCSetup	14.2.0	14.3.0
2018-03	RAN#79	R5s180099	4014	1	Correction to function  f_EUTRA_CellInfo_SetPRACH_ConfigurationIndex	14.2.0	14.3.0
2018-03	RAN#79	R5s180100	4015	1	Correction to function f_NBIOT_L2_Enter_State2B_NB	14.2.0	14.3.0
2018-03	RAN#79	R5s180101	4016	1	Correction to NBIOT test case 22_3_2_4	14.2.0	14.3.0
2018-03	RAN#79	R5s180102	4017	1	Correction to GCF WI-257 NB-IoT test case 22.3.1.3	14.2.0	14.3.0
2018-03	RAN#79	R5s180103	4019	1	Correction to GCF WI-257 NB-IoT test case 22.5.7a	14.2.0	14.3.0
2018-03	RAN#79	R5s180104	4020	1	Correction to NB-IOT TC 22.3.3.6	14.2.0	14.3.0
2018-03	RAN#79	R5s180105	4021	1	Correction to common function f_EUTRA_SS_ConfigRachProcedure_HO	14.2.0	14.3.0
2018-03	RAN#79	R5s180106	4022	1	Correction to common function f_EUTRA_508RRC_IntraLTE_HO_InterCell_Steps1_12	14.2.0	14.3.0
2018-03	RAN#79	R5s180107	4023	1	Correction to LTE eMTC MAC test case 7.1.7.2.2 and 7.1.6.1a	14.2.0	14.3.0
2018-03	RAN#79	R5s180108	4024	1	Correction to NB-IOT TC 22.3.1.6	14.2.0	14.3.0
2018-03	RAN#79	R5s180109	4025	1	Correction to Guard timers for NBIOT test cases	14.2.0	14.3.0
2018-03	RAN#79	R5s180110	4063	-	Addition of (Rel-13) eMTC MAC test case 7.1.4a.1	14.2.0	14.3.0
2018-03	RAN#79	R5s180117	4027	1	LTE_TDD : Correction for EUTRA MAC test cases 7.1.6.x	14.2.0	14.3.0
2018-03	RAN#79	R5s180118	4028	1	Corrections to some EUTRA MDT test cases	14.2.0	14.3.0
2018-03	RAN#79	R5s180119	4029	1	Addition of GCF WI-257 NB-IoT test case 22.3.3.4	14.2.0	14.3.0
2018-03	RAN#79	R5s180120	4030	1	Correction to GCF WI-257 NB-IoT test case 22.5.16	14.2.0	14.3.0
2018-03	RAN#79	R5s180121	4031	1	Correction to GCF WI-257 NB-IoT test case 22.5.13	14.2.0	14.3.0
2018-03	RAN#79	R5s180122	4032	1	Correction to GCF WI-257 NB-IoT test case 22.3.2.4	14.2.0	14.3.0
2018-03	RAN#79	R5s180123	4033	1	Correction to EUTRA RRC test case 8.5.4.1	14.2.0	14.3.0
2018-03	RAN#79	R5s180124	4064	-	Correction to NB-IOT TC 22.5.18	14.2.0	14.3.0
2018-03	RAN#79	R5s180125	4065	-	Correction to NB-IOT TC 22.2.4	14.2.0	14.3.0
2018-03	RAN#79	R5s180146	4067	-	Correction to MAC test case 7.1.2.9 for CAT-M1 UEs	14.2.0	14.3.0
2018-03	RAN#79	R5s180149	4070	-	Correction to NB-IOT TC 22.5.8	14.2.0	14.3.0
2018-03	RAN#79	R5s180152	4076	-	Correction to EMM test case 9.2.3.1.1a	14.2.0	14.3.0
2018-03	RAN#79	R5s180153	4077	-	Correction to EMM test case 9.2.1.1.7c, 9.2.4.1.2 and 22.5.18	14.2.0	14.3.0
2018-03	RAN#79	R5s180166	4085	-	Correction to MAC test cases 7.1.4.x	14.2.0	14.3.0
2018-03	RAN#79	R5s180168	4087	-	Correction to function f_EUTRA_CellConfig_Def for cells on LAA frequencies.	14.2.0	14.3.0
2018-03	RAN#79	R5s180169	4088	-	Correction to IMS Emergency Call test case 11.2.12	14.2.0	14.3.0
2018-03	RAN#79	R5s180170	4089	-	LTE_TDD : Correction for EUTRA MAC test cases 7.1.6.3	14.2.0	14.3.0
2018-03	RAN#79	R5s180171		-	Correction to GCF WI-257 NB-IoT test case 22.5.7b		14.3.0
2018-03	RAN#79	R5s180198		1	Correction to DRX onDurationTimer for FDD-HD operation	14.2.0	14.3.0
2018-03	RAN#79	R5s180199	4013	1	Correction to NBIOT testcase 22.5.13	14.2.0	14.3.0
2018-03	RAN#79	R5s180201		1	Correction to LTE RRC test case 8.1.1.2 for CAT-M1 UEs	14.2.0	14.3.0
2018-03	RAN#79	R5s180210	4105	_	Add new verified and e-mail agreed TTCN test cases in the TC lists in 36.523-3 (prose), Annex A	14.2.0	14.3.0
2018-06	RAN#80	R5-182290	4167	-	Cat1bis: Test Model	14.3.0	14.4.0
2018-06	RAN#80	R5-182291	4168	-	V2X: Test Model updates	14.3.0	14.4.0

Date	TSG#	TSG Doc.	CR	Rev	Subject/Comment	Old	New
2018-06	RAN#80	R5-182302	4170	-	Routine maintenance for TS 36.523-3	14.3.0	14.4.0
2018-06	RAN#80	R5-182536	4177	-	Editorial correction of referred table number in clause 11.2.5	14.3.0	14.4.0
2018-06	RAN#80	R5s180240	4122	-	Correction to EUTRA MAC test case 7.1.2.1 for CAT-M1 UEs	14.3.0	14.4.0
2018-06	RAN#80	R5s180241	4123	-	Correction to eMTC MAC test case 7.1.7.2.2	14.3.0	14.4.0
2018-06	RAN#80	R5s180242	4124	-	Correction to latency check function for CAT-M1 UEs	14.3.0	14.4.0
2018-06	RAN#80	R5s180243	4125	-	Correction to EUTRA RRC test cases 8.3.1.11(a) for CAT-M1 UEs	14.3.0	14.4.0
2018-06	RAN#80	R5s180244	4126	-	Correction to EUTRA Multi-Layer test case 13.4.1.5 for CAT-M1 UEs	14.3.0	14.4.0
2018-06	RAN#80	R5s180246	4128	-	Correction to GCF WI-257 NB-IoT test case 22.5.6	14.3.0	14.4.0
2018-06	RAN#80	R5s180248	4129	-	Correction to IRAT eMDT Test Case 8.6.7.4.	14.3.0	14.4.0
2018-06	RAN#80	R5s180249	4130	-	Correction to EUTRA L2 TCs with HO procedure for CAT-M1 UEs	14.3.0	14.4.0
2018-06	RAN#80	R5s180250	4131	-	Correction to UE registration procedure for multi-PDN UE	14.3.0	14.4.0
2018-06	RAN#80	R5s180251	4132	-	Enhancement to UE category checking	14.3.0	14.4.0
2018-06	RAN#80	R5s180252	4133	-	Correction to GCF WI-257 NB-IoT test case 22.3.1.4	14.3.0	14.4.0
2018-06	RAN#80	R5s180253	4134	-	Correction to GCF WI-082 TC 9.2.3.1.23 with Cat-M1 device	14.3.0	14.4.0
2018-06	RAN#80	R5s180254	4135	-	Corrections to several LTE/UTRA Inter-RAT test cases	14.3.0	14.4.0
2018-06	RAN#80	R5s180255	4136	-	Correction to EUTRA RLC test cases 7.2.3.15 for CAT-M1 UEs	14.3.0	14.4.0
2018-06	RAN#80	R5s180256	4137	-	Correction to GCF WI-242 UEPCOP TCs 9.2.3.1.1a and 9.2.3.1.5b	14.3.0	14.4.0
2018-06	RAN#80	R5s180257	4138	-	Correction to GCF WI-242 UEPCOP TC 9.2.1.1.7c	14.3.0	14.4.0
2018-06	RAN#80	R5s180258	4139	-	Correction to nonIP PDN address template	14.3.0	14.4.0
2018-06	RAN#80	R5s180259	4140	-	Correction to IMS emergency call test case test case 11.2.8	14.3.0	14.4.0
2018-06	RAN#80	R5s180260	4141	-	Correction to GCF WI-257 NB-IoT test case 22.2.7	14.3.0	14.4.0
2018-06	RAN#80	R5s180261	4142	-	Correction to GCF WI-253 eDRX TC 8.1.1.2a.	14.3.0	14.4.0
2018-06	RAN#80	R5s180262	4143	-	Correction to NB-IoT TC 22.2.7	14.3.0	14.4.0
2018-06	RAN#80	R5s180263	4144	-	Correction to function fl_TFTToS	14.3.0	14.4.0
2018-06	RAN#80	R5s180264	4145	-	Correction to NB-IoT TC 22.6.1	14.3.0	14.4.0
2018-06	RAN#80	R5s180266	4147	-	Correction to LTE CA test cases 8.3.1.22.x for execution on LAA band	14.3.0	14.4.0
2018-06	RAN#80	R5s180269	4148	-	Correction to function f_UT_TriggerMO_ExceptionData	14.3.0	14.4.0
2018-06	RAN#80	R5s180270	4149	-	Correction for some ESM test cases with multi-PDN UE	14.3.0	14.4.0
2018-06	RAN#80	R5s180277	4151	-	Correction to GCF WI-257 NB-IoT test case 22.4.20 and 22.4.20a	14.3.0	14.4.0
2018-06	RAN#80	R5s180279	4152	-	Correction for LTE<>GERAN idle mode test Case 6.2.3.27	14.3.0	14.4.0
2018-06	RAN#80	R5s180280	4153	-	Correction to EMM test case 9.2.2.1.8 for Multi-PDN UE	14.3.0	14.4.0
2018-06	RAN#80	R5s180281	4154	-	Correction to MFBI test case 6.1.2.21	14.3.0	14.4.0
2018-06	RAN#80	R5s180282	4155	-	Addition of Rel-12 IncMon test case 8.1.3.5a	14.3.0	14.4.0
2018-06	RAN#80	R5s180284	4156	-	LTE_TDD : Addition of Rel-12 IncMon test case 8.1.3.5a	14.3.0	14.4.0
2018-06	RAN#80	R5s180289	4159	-	Correction for TBS selection test cases 7.1.7.1.x	14.3.0	14.4.0
2018-06	RAN#80	R5s180307	4171	-	Correction to test case 10.7.4	14.3.0	14.4.0
2018-06	RAN#80	R5s180309	4173	-	Correction to NB-IoT TC 22.5.17	14.3.0	14.4.0

Date	TSG #	TSG Doc.	CR	Rev	Subject/Comment	Old	New
2018-06	RAN#80	R5s180311	4175	-	Correction to EUTRA RLC test case 7.2.3.10	14.3.0	14.4.0
2018-06	RAN#80	R5s180312	4059	1	Correction to NB-IOT TC 22.3.1.3	14.3.0	14.4.0
2018-06	RAN#80	R5s180313	4066	1	Addition of NB-IoT test case 22.4.14	14.3.0	14.4.0
2018-06	RAN#80	R5s180314	4069	1	Correction to f_NBIOT_L2_Enter_State2B_NB	14.3.0	14.4.0
2018-06	RAN#80	R5s180315	4074	1	Correction to RLC test case 7.2.3.13 for CAT-M1 UEs	14.3.0	14.4.0
2018-06	RAN#80	R5s180316	4075	1	Correction to EMM test case 9.2.1.2.10	14.3.0	14.4.0
2018-06	RAN#80	R5s180317	4078	1	Removal of redundant function f_UT_ConfigurePSM	14.3.0	14.4.0
2018-06	RAN#80	R5s180318	4079	1	Correction to EMM test case 9.2.3.1.5a	14.3.0	14.4.0
2018-06	RAN#80	R5s180319	4081	1	Improvement of EMM test case 9.1.5.1	14.3.0	14.4.0
2018-06	RAN#80	R5s180322	4084	1	Correction to UE Capability Check test case 8.5.4.1	14.3.0	14.4.0
2018-06	RAN#80	R5s180324	4086	1	Correction to EMM test case 9.2.2.2.14 and 9.3.1.17 for Multi-PDN UE	14.3.0	14.4.0
2018-06	RAN#80	R5s180325	4091	1	Correction to EMM test case 9.2.2.1.2	14.3.0	14.4.0
2018-06	RAN#80	R5s180328	4094	1	Correction to LTE MAC test case 7.1.3.9 for CAT-M1 UEs	14.3.0	14.4.0
2018-06	RAN#80	R5s180336	4095	1	Correction to  f_EUTRA_OptionalMultiPDN_IMSRegistration_PTCSetup	14.3.0	14.4.0
2018-06	RAN#80	R5s180337	4096	1	Correction to cr_508_UeCapabilityInformation_NB	14.3.0	14.4.0
2018-06	RAN#80	R5s180338	4097	1	Correction to NB-IOT TC 22.6.1	14.3.0	14.4.0
2018-06	RAN#80	R5s180341	4098	1	Correction to GCF WI-081 TC 7.1.2.2 with Cat-M1 UE	14.3.0	14.4.0
2018-06	RAN#80	R5s180344	4099	1	Correction to GCF WI-254 eMTC TC 7.1.7.2.2	14.3.0	14.4.0
2018-06	RAN#80	R5s180345	4100	1	Correction to EUTRA CSG test case 6.4.7	14.3.0	14.4.0
2018-06	RAN#80	R5s180346	4101	1	Correction to LTE MAC test cases 7.1.2.6 and 7.1.4.10 for CAT-M1 UEs	14.3.0	14.4.0
2018-06	RAN#80	R5s180347	4102	1	Correction to LTE RLC test case 7.2.3.2 for CAT-M1 UEs	14.3.0	14.4.0
2018-06	RAN#80	R5s180348	4104	1	Correction to PRACH Config for CAT-M1 UEs	14.3.0	14.4.0
2018-06	RAN#80	R5s180350	4106	1	Correction to NB-IOT TC 22.2.6	14.3.0	14.4.0
2018-06	RAN#80	R5s180351	4107	1	Correction to EUTRA frequency info initialisation	14.3.0	14.4.0
2018-06	RAN#80	R5s180352	4108	1	General update to the configuration of automatic PLMN selection	14.3.0	14.4.0
2018-06	RAN#80	R5s180353	4109	1	Correction to Inter-RAT cell re-selection test cases 6.2.3.7 and 6.2.3.7a	14.3.0	14.4.0
2018-06	RAN#80	R5s180354	4110	1	Correction to EUTRA MAC test case 7.1.3.2	14.3.0	14.4.0
2018-06	RAN#80	R5s180355	4111	1	Correction to NB-IoT TC 22.4.22	14.3.0	14.4.0
2018-06	RAN#80	R5s180356	4112	1	Correction of RRC test case 8.5.4.1	14.3.0	14.4.0
2018-06	RAN#80	R5s180359	4113	1	Correction to Template cs_Measurement_Config_A2_InterFreq_CA	14.3.0	14.4.0
2018-06	RAN#80	R5s180360	4114	1	Corrections to several LTE/UTRA Inter-RAT test cases for Band>64 support	14.3.0	14.4.0
2018-06	RAN#80	R5s180361	4116	1	Addition of GCF WI-257 NB-IoT test case 225.14	14.3.0	14.4.0
2018-06	RAN#80	R5s180364	4118	1	LTE_TDD: Addition of (Rel-13) eMTC MAC test case 7.1.4a.1	14.3.0	14.4.0
2018-06	RAN#80	R5s180365	4120	1	Addition of GCF WI-257 NB-IoT test case 22.2.10	14.3.0	14.4.0
2018-06	RAN#80	R5s180368	4178	-	Correction to common definition of tsc_C_RNTI_Value1 up to Value10	14.3.0	14.4.0
2018-06	RAN#80	R5s180400	4202	1		14.3.0	14.4.0
2018-06	RAN#80	R5s180271	4150	-	Rel-15 Mar'18 partial baseline upgrade for LTE & NB-IoT TTCN-3 Test Suites	14.4.0	15.0.0

2018-09 2018-09 2018-09	RAN#81 RAN#81	R5-184071	4252				
	RAN#81		7202	-	V2X: Test Model updates	15.0.0	15.1.0
2018-09		R5-184074	4253	-	eLAA: Test Model	15.0.0	15.1.0
	RAN#81	R5-184135	4259	-	eNB-IoT: Test Model	15.0.0	15.1.0
2018-09	RAN#81	R5-185180	4254	2	Routine maintenance for TS 36.523-3	15.0.0	15.1.0
2018-09	RAN#81	R5s180409	4210	-	Correction to GCF WI-081 TC 8.2.1.6 with Cat-M1 device	15.0.0	15.1.0
2018-09	RAN#81	R5s180410	4211	-	Correction to NBIOT function fl_NBIOT_InitialiseCellTiming	15.0.0	15.1.0
2018-09	RAN#81	R5s180411	4212	-	Correction to common function f_EUTRA_NB_TimingInfoAdd	15.0.0	15.1.0
2018-09	RAN#81	R5s180412	4213	-	Rel-15 Jun'18 partial baseline upgrade for LTE & NB-IoT TTCN-3 Test Suites	15.0.0	15.1.0
2018-09	RAN#81	R5s180413	4214	-	Correction to NB-IoT TC 22.3.2.4	15.0.0	15.1.0
2018-09	RAN#81	R5s180414	4215	-	Correction to template cr_UE_RadioPagingInfo_NB	15.0.0	15.1.0
2018-09	RAN#81	R5s180415	4216	-	Correction to function f_GetNBIOTAdditionalUpdateResult	15.0.0	15.1.0
2018-09	RAN#81	R5s180416	4217	-	Correction to NB-IoT TC 22.6.3	15.0.0	15.1.0
2018-09	RAN#81	R5s180417	4218	-	Correction to NB-IoT TC 22.6.2	15.0.0	15.1.0
2018-09	RAN#81	R5s180418	4219	-	Correction to NB-IoT TC 22.2.5	15.0.0	15.1.0
2018-09	RAN#81	R5s180420	4221	-	Corrections to ASP timing info templates	15.0.0	15.1.0
2018-09	RAN#81	R5s180422	4223	-	Correction to f_GERAN_CC_Disconnect	15.0.0	15.1.0
2018-09	RAN#81	R5s180425	4225	-	Addition of GCF WI-257 NB-IoT test case 22.4.16	15.0.0	15.1.0
2018-09	RAN#81	R5s180427	4226	-	Correction to NB-IoT TC 22.1.1 M3	15.0.0	15.1.0
2018-09	RAN#81	R5s180428	4227	-	Correction to NBIOT templates	15.0.0	15.1.0
2018-09	RAN#81	R5s180429	4228	-	Correction to NBIOT MAC test case 22.3.1.4	15.0.0	15.1.0
2018-09	RAN#81	R5s180432	4230	-	Correction to LTE-IRAT CSG test case 6.3.3	15.0.0	15.1.0
2018-09	RAN#81	R5s180435	4231	-	Correction to NBIOT test case 22.5.14	15.0.0	15.1.0
2018-09	RAN#81	R5s180437	4232	-	Removal of unused PICS parameter pc_UL_CA	15.0.0	15.1.0
2018-09	RAN#81	R5s180438	4233	-	Correction to GCF WI-210 TC 8.1.1.7	15.0.0	15.1.0
2018-09	RAN#81	R5s180439	4234	-	Correction to GCF WI-081 TC 8.2.1.5 with Cat-M1 device	15.0.0	15.1.0
2018-09	RAN#81	R5s180441	4236	-	Correction to IMS Emergency Call test case 11.2.7	15.0.0	15.1.0
2018-09	RAN#81	R5s180443	4238	-	Addition of LTE<>GERAN Idle Mode test case 6.2.3.30	15.0.0	15.1.0
2018-09	RAN#81	R5s180445	4239	-	LTE_TDD : Addition of LTE<>GERAN Idle Mode test case 6.2.3.30	15.0.0	15.1.0
2018-09	RAN#81	R5s180447	4240	-	Correction for test cases with IMS VoPS disabled for MultiPDN UEs	15.0.0	15.1.0
2018-09	RAN#81	R5s180448	4241	-	Correction to NBIOT test case 22.5.2	15.0.0	15.1.0
2018-09	RAN#81	R5s180453	4242	-	Correction to NBIOT test case 22.5.6	15.0.0	15.1.0
2018-09	RAN#81	R5s180454	4243	-	Correction to GCF WI-081/01 TC 7.1.7.2.1.	15.0.0	15.1.0
2018-09	RAN#81	R5s180455	4244	-	Correction to NBIOT test case 22.5.8	15.0.0	15.1.0
2018-09	RAN#81	R5s180458	4247	-	Addition of GCF WI-281 V2X Test Case 24.1.2	15.0.0	15.1.0
2018-09	RAN#81	R5s180460	4248	-	Correction to Rel-13 eMTC test case 7.1.4a.1	15.0.0	15.1.0
2018-09	RAN#81	R5s180464	4251	-	Correction for EUTRA MAC test cases 7.1.7.x.x	15.0.0	15.1.0
2018-09	RAN#81	R5s180465	4255	-	Correction to NBIOT test case 22.5.1	15.0.0	15.1.0

Date	TSG #	TSG Doc.	CR	Rev	Subject/Comment	Old	New
2018-09	RAN#81	R5s180466	4256	-	Correction to RLC test case 7.2.2.11 for CAT-M1 UEs	15.0.0	15.1.0
2018-09	RAN#81	R5s180467	4257	-	Correction to RLC test case for CAT-M1 Half Duplex UEs	15.0.0	15.1.0
2018-09	RAN#81	R5s180468	4258	-	Correction for GERAN function f_GERAN_SystemInformation_InterRAT	15.0.0	15.1.0
2018-09	RAN#81	R5s180469	4261	-	Addition of GCF WI-257 NB-IoT test case 22.4.15	15.0.0	15.1.0
2018-09	RAN#81	R5s180472	4263	-	Correction to UL grant configuration for Cat-M1 TCs.	15.0.0	15.1.0
2018-09	RAN#81	R5s180473	4264	-	Correction to eMBMS TCs.	15.0.0	15.1.0
2018-09	RAN#81	R5s180474	4265	-	Correction to 8.3.1.x measurement TCs with Cat-M1 device.	15.0.0	15.1.0
2018-09	RAN#81	R5s180477	4268	-	Addition of GCF WI-257 Testcase 22.3.3.5	15.0.0	15.1.0
2018-09	RAN#81	R5s180479	4092	2	Correction to EMM test cases with MultiPDN and disabled limsVoPS	15.0.0	15.1.0
2018-09	RAN#81	R5s180480	4121	2	Correction to GCF WI-253 eDRX TCs 9.2.4.1.1 and 9.2.4.1.2	15.0.0	15.1.0
2018-09	RAN#81	R5s180481	4160	1	Correction to Additional Update Type	15.0.0	15.1.0
2018-09	RAN#81	R5s180482	4162	1	Correction to NB-IoT test case 22.5.7b	15.0.0	15.1.0
2018-09	RAN#81	R5s180484	4172	1	Correction to NB-IoT TC 22.5.7b	15.0.0	15.1.0
2018-09	RAN#81	R5s180485	4174	1	Correction to NB-IoT TC 22.5.3	15.0.0	15.1.0
2018-09	RAN#81	R5s180486	4179	1	Correction to EUTRA MAC test case 7.1.2.4 for CAT-M1 UEs	15.0.0	15.1.0
2018-09	RAN#81	R5s180487	4180	1	Correction to EUTRA PDCP test case 7.3.5.2 for CAT-M1 UEs	15.0.0	15.1.0
2018-09	RAN#81	R5s180488	4181	1	Correction to test cases 8.2.4.21.x	15.0.0	15.1.0
2018-09	RAN#81	R5s180489	4182	1	Correction to (Rel-13) eMTC MAC test case 7.1.4a.1	15.0.0	15.1.0
2018-09	RAN#81	R5s180490	4183	1	Correction to EMM test cases 9.2.1.1.2a and 9.2.3.1.8b for IMS enabled/MultiPdn	15.0.0	15.1.0
2018-09	RAN#81	R5s180491	4187	1	Addition of GCF WI-254 eMTC Testcase 23.1.1	15.0.0	15.1.0
2018-09	RAN#81	R5s180492	4188	1	Correction to RRC test case 8.5.4.1	15.0.0	15.1.0
2018-09	RAN#81	R5s180493	4189	1	Correction to EUTRA MAC test case 7.1.3.9 for CAT-M1 UEs	15.0.0	15.1.0
2018-09	RAN#81	R5s180494	4193	1	Supporting eDRX  Correction to NB-IoT TC 22.5.7b	15.0.0	15.1.0
2018-09	RAN#81	R5s180496	4195	1	Correction to NB-IoT TC 22.6.1a	15.0.0	15.1.0
2018-09	RAN#81	R5s180497	4196	1	Correction to NB-IoT TC 22.6.2	15.0.0	15.1.0
2018-09	RAN#81	R5s180498	4197	1	Correction to NB-IoT TC 22.6.5	15.0.0	15.1.0
2018-09	RAN#81	R5s180499	4198	1	Correction to GCF WI-257 NB-IoT test case 22.5.8	15.0.0	15.1.0
2018-09	RAN#81	R5s180500	4201	1	Correction to EMM test case 9.2.3.4.1	15.0.0	15.1.0
2018-09	RAN#81	R5s180501	4203	1	Correction to GCF WI-257 NB-IoT test case 22.6.3	15.0.0	15.1.0
2018-09	RAN#81	R5s180502	4204	1	Correction to GCF WI-163 CMAS TC 18.1.1	15.0.0	15.1.0
2018-09	RAN#81	R5s180503	4205	1	Correction to GCF WI-257 NB-IoT test case 22.6.5	15.0.0	15.1.0
2018-09	RAN#81	R5s180504	4209	1	Correction to EUTRA PDCP security test cases	15.0.0	15.1.0
2018-09	RAN#81	R5s180510	4184	1	Correction to EMM test case 9.2.3.1.25	15.0.0	15.1.0
2018-09	RAN#81	R5s180511	4192	1	Correction to GCF WI-257 NB-IoT test case 22.2.9	15.0.0	15.1.0
2018-09	RAN#81	R5s180512	4206	1	Correction to NB-IoT TC 22.3.1.1	15.0.0	15.1.0
2018-09	RAN#81	R5s180515	4161	1	Correction to GCF WI-257 NB-IoT test case 22.4.8 and 22.4.9	15.0.0	15.1.0
2018-09	RAN#81	R5s180522	4194	1	Correction to NB-IoT TC 22.1.1 M3	15.0.0	15.1.0

Date	TSG#	TSG Doc.	CR	Rev	Subject/Comment	Old	New
2018-09	RAN#81	RP- 181588/ R5s180523	4275	-	Add new verified and e-mail agreed TTCN test cases in the TC lists in 36.523-3 (prose), Annex A	15.0.0	15.1.0
2018-12	RAN#82	R5-186717	4312	-	eNB-IoT: Test Model updates	15.1.0	15.2.0
2018-12	RAN#82	R5-186718	4313	-	V2X: Test Model updates	15.1.0	15.2.0
2018-12	RAN#82	R5-186733	4314	-	Routine maintenance for TS 36.523-3	15.1.0	15.2.0
2018-12	RAN#82	R5s180538	4285	-	Correction for EUTRA RRC latency test cases	15.1.0	15.2.0
2018-12	RAN#82	R5s180539	4286	-	Addition of NBIOT testcase 22.4.19a	15.1.0	15.2.0
2018-12	RAN#82	R5s180541	4287	-	Addition of NBIOT testcase 22.4.20a	15.1.0	15.2.0
2018-12	RAN#82	R5s180543	4288	-	Addition of GCF WI-282 V2X Test Case 24.1.16	15.1.0	15.2.0
2018-12	RAN#82	R5s180546	4289	-	Correction to LTE<>GERAN idle mode test case 6.2.3.30	15.1.0	15.2.0
2018-12	RAN#82	R5s180547	4290	-	Correction to NBIOT testcases 22.4.15 and 22.4.16	15.1.0	15.2.0
2018-12	RAN#82	R5s180550	4291	-	Correction to NBIOT testcase 22.4.22	15.1.0	15.2.0
2018-12	RAN#82	R5s180551	4292	-	Correction to NBIOT testcase 22.4.20	15.1.0	15.2.0
2018-12	RAN#82	R5s180552	4293	-	Rel-15 Sep'18 baseline upgrade for LTE & NB-IoT Test Suites	15.1.0	15.2.0
2018-12	RAN#82	R5s180557	4294	-	Correction to EMM test case 9.2.3.1.8b	15.1.0	15.2.0
2018-12	RAN#82	R5s180558	4295	-	Correction for LTE<>UTRAN SRVCC handover test cases	15.1.0	15.2.0
2018-12	RAN#82	R5s180559	4296	-	Correction to NBIOT testcase 22.5.14	15.1.0	15.2.0
2018-12	RAN#82	R5s180566	4297	-	Correction to test case 9.2.2.1.9 for CAT-M UEs	15.1.0	15.2.0
2018-12	RAN#82	R5s180570	4300	-	Correction to EUTRA RRC test case 8.1.3.5	15.1.0	15.2.0
2018-12	RAN#82	R5s180571	4301	-	Corrections to NBIOT testcase 22.5.13 in Guardband mode and	15.1.0	15.2.0
2018-12	RAN#82	R5s180572	4302	-	InBand_SamePCI mode Corrections to NBIOT testcase 22.4.12 in Guardband mode and	15.1.0	15.2.0
2018-12	RAN#82	R5s180573	4303	-	InBand_SamePCI mode Correction to EMM testcase 9.2.1.2.1b	15.1.0	15.2.0
2018-12	RAN#82	R5s180574	4304	-	Correction to NBIOT testcase 22.6.5	15.1.0	15.2.0
2018-12	RAN#82	R5s180575	4305	-	Correction to GERAN function f_GERAN_DisableCiphering	15.1.0	15.2.0
2018-12	RAN#82	R5s180576	4306	-	Correction to	15.1.0	15.2.0
					f_EUTRA_SS_SRBs_DRBs_Reset_StopULGrant_noPUCCHSync and test case 8.3.1.16a		
2018-12	RAN#82	R5s180577	4307	-	Addition of GCF WI-254 CloT Testcase 23.1.2	15.1.0	15.2.0
2018-12	RAN#82	R5s180579	4308	-	Addition of Rel-12 SCE-PHY test case 7.1.7.1.9	15.1.0	15.2.0
2018-12	RAN#82	R5s180581	4309	-	Addition of Rel-12 SCE-PHY test case 7.1.7.1.10	15.1.0	15.2.0
2018-12	RAN#82	R5s180584	4311	-	Addition of NBIOT testcase 22.1.1 M3	15.1.0	15.2.0
2018-12	RAN#82	R5s180587	4315	-	Addition of Rel-13 eMDT test case 8.6.1.3	15.1.0	15.2.0
2018-12	RAN#82	R5s180589	4316	-	LTE_TDD : Addition of Rel-13 eMDT test case 8.6.1.3	15.1.0	15.2.0
2018-12	RAN#82	R5s180592	4317	-	Correction to test case 7.2.3.15 for CAT-M UEs	15.1.0	15.2.0
2018-12	RAN#82	R5s180593	4318	-	Correction to test case 7.2.3.13 for CAT-M UEs	15.1.0	15.2.0
2018-12	RAN#82	R5s180594	4319	-	Correction to test case 7.1.2.8 for CAT-M UEs	15.1.0	15.2.0
2018-12	RAN#82	R5s180595	4320	-	Correction to NBIOT testcase 22.5.17	15.1.0	15.2.0
2018-12	RAN#82	R5s180596	4321	-	Correction for NBIOT Control plane testcases	15.1.0	15.2.0
2018-12	RAN#82	R5s180597	4245	1	Correction to EUTRA test case 9.2.2.1.9 for CAT-M1 UEs	15.1.0	15.2.0

Date	TSG #	TSG Doc.	CR	Rev	Subject/Comment	Old	New
2018-12	RAN#82	R5s180598	4249	1	Correction to Rel-13 eMTC test case 7.1.4.21	15.1.0	15.2.0
2018-12	RAN#82	R5s180599	4250	1	Correction to Rel-13 eMTC test case 7.1.4.16	15.1.0	15.2.0
2018-12	RAN#82	R5s180600	4266	1	Correction to GCF WI-254-A/01 TC 7.1.6.1a.	15.1.0	15.2.0
2018-12	RAN#82	R5s180601	4269	1	Correction to f_EUTRA_OptionalMultiPDN_IMSRegistration	15.1.0	15.2.0
2018-12	RAN#82	R5s180602	4271	1	Correction of EMM test case 9.2.3.1.9 and IMS Emergency call test case 11.2.3 using CSG	15.1.0	15.2.0
2018-12	RAN#82	R5s180603	4272	1	Correction to test case 9.2.3.3.5 EUTRAN-GERAN	15.1.0	15.2.0
2018-12	RAN#82	R5s180605	4273	1	Mini-baseline upgrade of TS 36.331 ASN.1 from v15.2.1 to v15.2.2	15.1.0	15.2.0
2018-12	RAN#82	R5s180606	4274	1	Correction to GCF WI-210 Rel-11 SIMTC TC 10.8.8.	15.1.0	15.2.0
2018-12	RAN#82	R5s180607	4276	1	Corrections to initial registration in multi PDN scenarios	15.1.0	15.2.0
2018-12	RAN#82	R5s180608	4277	1	Correction to EMM test case 9.2.1.1.24	15.1.0	15.2.0
2018-12	RAN#82	R5s180610	4279	1	Correction to EUTRA testcase 6.2.1.1	15.1.0	15.2.0
2018-12	RAN#82	R5s180611	4280	1	Improved calculation of another cell's timing info	15.1.0	15.2.0
2018-12	RAN#82	R5s180612	4281	1	Correction to NBIOT testcase 22.5.7b	15.1.0	15.2.0
2018-12	RAN#82	R5s180613	4282	1	Correction to EMM testcase 9.2.1.1.24	15.1.0	15.2.0
2018-12	RAN#82	R5s180614	4283	1	Correction to NBIOT testcase 22.5.18	15.1.0	15.2.0
2018-12	RAN#82	R5s180615	4267	1	Correction to GCF WI-086 EUTRA EPC Testcase 9.2.1.2.1c	15.1.0	15.2.0
2018-12	RAN#82	R5s180616	4278	1	Addition of GCF WI-281 V2V Test Case 24.1.4	15.1.0	15.2.0
2018-12	RAN#82	R5s180634 / RP-182294	4336	-	Add new verified and e-mail agreed TTCN test cases in the TC lists in 36.523-3 (prose), Annex A	15.1.0	15.2.0
2019-03	RAN#83	R5-192861	4372	2	Routine maintenance for TS 36.523-3	15.2.0	15.3.0
2019-03	RAN#83	R5s190000	4342	-	Correction to NBIOT testcase 22.6.3	15.2.0	15.3.0
2019-03	RAN#83	R5s190004	4343	-	Correction for IMS-enabled UEs in multi-PDN operation	15.2.0	15.3.0
2019-03	RAN#83	R5s190007	4345	-	Correction to f_NBIOT_InitFrequency_f1Tof3_MFBI	15.2.0	15.3.0
2019-03	RAN#83	R5s190008	4346	-	Correction to PICS parameter naming	15.2.0	15.3.0
2019-03	RAN#83	R5s190009	4347	-	Correction to Rel-13 feMDT test case 8.6.1.3.	15.2.0	15.3.0
2019-03	RAN#83	R5s190010	4348	-	Correction to EMM test case 9.2.3.3.5a for IMS-enabled UEs	15.2.0	15.3.0
2019-03	RAN#83	R5s190011	4349	-	Corrections to E-UTRA RRC test case 8.5.4.1	15.2.0	15.3.0
2019-03	RAN#83	R5s190013	4351	-	Correction to EUTRA MAC Rel-12 test cases 7.1.7.1.9 & 7.1.7.1.10	15.2.0	15.3.0
2019-03	RAN#83	R5s190014	4352	-	Correction to 8.3.1.3a test case for Cat-M1 UEs	15.2.0	15.3.0
2019-03	RAN#83	R5s190015	4353	-	Correction to Rel-13 NB-IoT testcase 22.4.22	15.2.0	15.3.0
2019-03	RAN#83	R5s190016	4354	-	Correction to Rel-14 NB-IoT testcase 22.4.19a	15.2.0	15.3.0
2019-03	RAN#83	R5s190021	4356	-	Correction to multi-layer test case 13.1.20	15.2.0	15.3.0
2019-03	RAN#83	R5s190032	4359	-	Rel-15 Dec'18 partial baseline upgrade for LTE TTCN-3 Test Suites	15.2.0	15.3.0
2019-03	RAN#83	R5s190035	4360	-	Addition of NB-IoT test case 22.3.1.7	15.2.0	15.3.0
2019-03	RAN#83	R5s190037	4361		Addition of NB-IoT test case 22.3.1.9	15.2.0	15.3.0
2019-03	RAN#83	R5s190039	4362	-	Addition of NB-IoT test case 22.3.1.10	15.2.0	15.3.0
2019-03	RAN#83	R5s190041	4363	-	Addition of NB-IoT test case 22.3.1.6a	15.2.0	15.3.0

Date	TSG#	TSG Doc.	CR	Rev	Subject/Comment	Old	New
2019-03	RAN#83	R5s190050	4367	-	Correction to test case 13.5.3a	15.2.0	15.3.0
2019-03	RAN#83	R5s190054	4368	-	Correction to test case 8.2.1.5 for CAT-M1 UEs	15.2.0	15.3.0
2019-03	RAN#83	R5s190055	4369	-	Correction to 7.1.2.8, 7.1.3.9, 7.2.3.21, 7.2.2.11, 8.2.4.4, 13.4.1.5 test cases for CAT-M1 UEs	15.2.0	15.3.0
2019-03	RAN#83	R5s190058	4370	-	Rel-15 Dec'18 partial baseline upgrade for NB-IoT TTCN-3 Test Suite	15.2.0	15.3.0
2019-03	RAN#83	R5s190059	4371	-	Correction for multi-PDN UEs	15.2.0	15.3.0
2019-03	RAN#83	R5s190072	4374	-	Addition of GCF WI-282 V2X Test Case 24.1.19	15.2.0	15.3.0
2019-03	RAN#83	R5s190074	4310	1	Correction to test case 8.6.6.6	15.2.0	15.3.0
2019-03	RAN#83	R5s190075	4323	1	Correction for EUTRA MAC test case 7.1.7.1.x	15.2.0	15.3.0
2019-03	RAN#83	R5s190076	4324	1	LTE_TDD : Addition of Rel-12 SCE-PHY test case 7.1.7.1.9	15.2.0	15.3.0
2019-03	RAN#83	R5s190077	4325	1	LTE_TDD : Addition of Rel-12 SCE-PHY test case 7.1.7.1.10	15.2.0	15.3.0
2019-03	RAN#83	R5s190078	4326	1	Correction to test case 7.3.5.5 for CAT-M1 UEs	15.2.0	15.3.0
2019-03	RAN#83	R5s190079	4327	1	Correction to test case 7.1.2.9 for CAT-M1 UEs	15.2.0	15.3.0
2019-03	RAN#83	R5s190080	4328	1	Correction to test case 13.4.1.5 for CAT-M1 UEs	15.2.0	15.3.0
2019-03	RAN#83	R5s190081	4330	1	Correction to eMTC test case 7.1.4a.1	15.2.0	15.3.0
2019-03	RAN#83	R5s190082	4332	1	Correction to 7.3.5.x test case for CAT-M1 UEs	15.2.0	15.3.0
2019-03	RAN#83	R5s190083	4333	1	Correction to eMTC test case 8.2.4.27	15.2.0	15.3.0
2019-03	RAN#83	R5s190084	4335	1	Correction to function f_CellTimingInfo_TimingOtherCell	15.2.0	15.3.0
2019-03	RAN#83	R5s190085	4338	1	Correction to NBIOT testcase 22.5.6	15.2.0	15.3.0
2019-03	RAN#83	R5s190089	4340	1	Correction to f_EUTRA_InitialRegistrationPdnIndex and	15.2.0	15.3.0
2019-03	RAN#83	R5s190090	4341	1	f_EUTRA_InitialRegistrationEpsBearerId Correction to NBIOT testcase 22.6.5	15.2.0	15.3.0
2019-03	RAN#83	R5s190121	4322	1	Correction to RRC test case 8.1.2.9	15.2.0	15.3.0
2019-03	RAN#83	R5s190122	4329	1	Correction to eMTC test case 7.1.3.4a	15.2.0	15.3.0
2019-03	RAN#83	R5s190126 / RP-190102	4382	-	Add new verified and e-mail agreed TTCN test cases in the TC lists in 36.523-3 (prose), Annex A	15.2.0	15.3.0
2019-03	RAN#83	R5-192338	4373	1	Band 53 introduction in TS 36.523-3	15.3.0	16.0.0
2019-06	RAN#84	R5-193738	4418	-	Update of guidelines on test execution for Band 85	16.0.0	16.1.0
2019-06	RAN#84	R5-193979	4421	-	QMC: Test Model addition	16.0.0	16.1.0
2019-06	RAN#84	R5-193983	4422	-	Updates to handling of IP packets for test loop mode B	16.0.0	16.1.0
2019-06	RAN#84	R5-195239	4423	1	Routine maintenance for TS 36.523-3	16.0.0	16.1.0
2019-06	RAN#84	R5-195316	4420	1	Addition of new PIXIT for support of Mobile data configuration	16.0.0	16.1.0
2019-06	RAN#84	R5s190148	4392	-	Correction to LTE testcase 13.5.5	16.0.0	16.1.0
2019-06	RAN#84	R5s190149	4393	-	Correction to EUTRA<>GERAN test cases for IMS enabled UE	16.0.0	16.1.0
2019-06	RAN#84	R5s190153	4395	-	Correction to Idle Mode test case 6.1.1.1	16.0.0	16.1.0
2019-06	RAN#84	R5s190154	4396	-	Correction to Rel-11 eMDT test case 8.6.2.12	16.0.0	16.1.0
2019-06	RAN#84	R5s190159	4397	-	Correction to Rel-13 NB-IoT testcases for guard timer extension	16.0.0	16.1.0
2019-06	RAN#84	R5s190171	4398	-	Correction to Rel-9 EUTRA RRC test case 8.3.1.16a	16.0.0	16.1.0
2019-06	RAN#84	R5s190172	4399	-	Correction to Rel-13 NB-IoT testcase 22.3.1.2	16.0.0	16.1.0

Date	TSG #	TSG Doc.	CR	Rev	Subject/Comment	Old	New
2019-06	RAN#84	R5s190173	4400	-	Correction to Rel-13 NB-IoT testcase 22.4.23	16.0.0	16.1.0
2019-06	RAN#84	R5s190174	4401	-	Correction to Rel-13 NB-IoT testcase 22.4.4	16.0.0	16.1.0
2019-06	RAN#84	R5s190175	4402	-	Correction to Rel-13 NB-IoT testcase 22.4.5	16.0.0	16.1.0
2019-06	RAN#84	R5s190183	4404	-	Correction to Rel-12 EUTRA RRC test case 8.1.3.5a	16.0.0	16.1.0
2019-06	RAN#84	R5s190184	4405	-	Correction to Rel-13 NBIOT testcase 22.2.5	16.0.0	16.1.0
2019-06	RAN#84	R5s190185	4406	-	Correction to Rel-14 NB-IoT testcase 22.3.2.7	16.0.0	16.1.0
2019-06	RAN#84	R5s190186	4407	-	Correction to testcase 7.1.4a.1 in eMTC mode	16.0.0	16.1.0
2019-06	RAN#84	R5s190187	4408	-	Correction to LTE testcases for eMTC mode	16.0.0	16.1.0
2019-06	RAN#84	R5s190189	4409	-	Correction to Rel-13 NBIOT testcase 22.5.6	16.0.0	16.1.0
2019-06	RAN#84	R5s190190	4410	-	Correction to testcase 12.2.3 for eMTC mode	16.0.0	16.1.0
2019-06	RAN#84	R5s190191	4411	-	Correction to testcase 7.3.5.2 for eMTC mode	16.0.0	16.1.0
2019-06	RAN#84	R5s190201	4412	-	Correction to testcases 7.2.3.10 and 7.2.3.13 for eMTC mode	16.0.0	16.1.0
2019-06	RAN#84	R5s190211	4414	-	Addition of Rel-14 EUTRA MAC test case 7.1.4.1a	16.0.0	16.1.0
2019-06	RAN#84	R5s190213	4415	-	Correction to f_IMS_OptionalDeregistrationOrC24Reinvite	16.0.0	16.1.0
2019-06	RAN#84	R5s190218	4416	-	regarding CSeq Correction to template cr_PS_LCS_CapabilityAny	16.0.0	16.1.0
2019-06	RAN#84	R5s190222	4417	-	Correction to function f_GERAN_GPRS_Authentication	16.0.0	16.1.0
2019-06	RAN#84	R5s190238	4419	-	Correction to LTE-GERAN testcase 9.2.3.3.5	16.0.0	16.1.0
2019-06	RAN#84	R5s190258	4364	1	Addition of NB-IoT test case 22.3.2.7	16.0.0	16.1.0
2019-06	RAN#84	R5s190259	4375	1	Correction to EUTRA<>GERAN test cases for IMS-enabled UEs	16.0.0	16.1.0
2019-06	RAN#84	R5s190263	4377	1	Addition of test case 7.1.7.1.6a to LTE_A_R10_R11	16.0.0	16.1.0
2019-06	RAN#84	R5s190264	4378	1	LTE_TDD : Addition of test case 7.1.7.1.6a to LTE_A_R10_R11	16.0.0	16.1.0
2019-06	RAN#84	R5s190265	4379	1	Correction to 9.2.1.1.24 in eMTC mode	16.0.0	16.1.0
2019-06	RAN#84	R5s190266	4380	1	Addition of test case 7.1.7.1.12a to LTE_A_R12	16.0.0	16.1.0
2019-06	RAN#84	R5s190267	4381	1	LTE_TDD: Addition of test case 7.1.7.1.12a to LTE_A_R12	16.0.0	16.1.0
2019-06	RAN#84	R5s190275	4383	1	Correction to Rel-13 NB-IoT testcase 22.6.3	16.0.0	16.1.0
2019-06	RAN#84	R5s190276	4384	1	Correction to Rel-14 NB-IoT testcase 22.3.2.7	16.0.0	16.1.0
2019-06	RAN#84	R5s190277	4387	1	Correction to EUTRA<>GERAN testcase 6.2.3.21	16.0.0	16.1.0
2019-06	RAN#84	R5s190298	4385	1	Correction to Rel-14 NB-IoT testcase 22.3.1.7	16.0.0	16.1.0
2019-06	RAN#84	R5s190299	4386	1	Correction to testcase 10.8.7 in eMTC mode	16.0.0	16.1.0
2019-06	RAN#84	R5s190302	4388	1	Addition of Rel-14 NBIOT testcase 22.5.20	16.0.0	16.1.0
2019-06	RAN#84	R5s190304	4390	1	Correction to LTE testcases ( testcases requiring drx not configured	16.0.0	16.1.0
2019-06	RAN#84	R5s190305	4391	1	during preamble) Correction to applicability for LTE test case 9.2.1.1.28	16.0.0	16.1.0
2019-06	RAN#84	R5s190310 / RP-	4426	-	Add new verified and e-mail agreed TTCN test cases in the TC lists in 36.523-3 (prose), Annex A	16.0.0	16.1.0
2019-09	RAN#85	190899 R5-195956	4459	-	Routine maintenance for TS 36.523-3	16.1.0	16.2.0
2019-09	RAN#85	R5-196307	4462	-	Updating test execution guidelines for test case 8.2.4.21.2	16.1.0	16.2.0
2019-09	RAN#85	R5-197670	4456	2	(CA_14A_30).  Correction to test case execution guideline for eMBMS-SC test	16.1.0	16.2.0

Date	TSG #	TSG Doc.	CR	Rev	Subject/Comment	Old	New
2019-09	RAN#85	R5s190403	4431	-	Correction to NBIOT testcase 22.5.5	16.1.0	16.2.0
2019-09	RAN#85	R5s190404	4432	-	Correction to NBIOT testcase 22.5.13	16.1.0	16.2.0
2019-09	RAN#85	R5s190405	4433	-	Correction to NBIOT testcase 22.5.8	16.1.0	16.2.0
2019-09	RAN#85	R5s190406	4434	-	Correction to NBIOT testcase 22.2.2	16.1.0	16.2.0
2019-09	RAN#85	R5s190422	4435	-	Correction to NBIOT testcase 22.6.5	16.1.0	16.2.0
2019-09	RAN#85	R5s190423	4436	-	Correction to NBIOT testcase 22.4.20a	16.1.0	16.2.0
2019-09	RAN#85	R5s190434	4437	-	Correction to	16.1.0	16.2.0
2019-09	RAN#85	R5s190469	4438	-	f_EUTRA_OptionalMultiPDN_IMSRegistration_PTCSetup  Correction to NBIOT testcase 22.5.7b	16.1.0	16.2.0
2019-09	RAN#85	R5s190496	4439	-	Correction to NBIOT testcase 22.2.5	16.1.0	16.2.0
2019-09	RAN#85	R5s190507	4440	-	Correction to NBIOT testcase 22.5.7a	16.1.0	16.2.0
2019-09	RAN#85	R5s190525	4443	-	Correction to NBIOT testcase 22.4.5	16.1.0	16.2.0
2019-09	RAN#85	R5s190526	4444	-	Correction to testcase 8.3.1.11 (Cat-M)	16.1.0	16.2.0
2019-09	RAN#85	R5s190542	4445	-	Correction for ETWS test cases	16.1.0	16.2.0
2019-09	RAN#85	R5s190544	4446	-	Rel-15 Jun'19 partial baseline upgrade for TTCN-3 Test Suites	16.1.0	16.2.0
2019-09	RAN#85	R5s190545	4447	-	using E-UTRA  Rel-15 Jun'19 partial baseline upgrade for NB-IoT TTCN-3 Test	16.1.0	16.2.0
2019-09	RAN#85	R5s190572	4448	-	Suite Correction for eMTC MAC test case 7.1.3.3a	16.1.0	16.2.0
2019-09	RAN#85	R5s190573	4449	-	Correction to NBIOT testcase 22.5.7a	16.1.0	16.2.0
2019-09	RAN#85	R5s190575	4451	-	Correction to NBIOT testcase 22.2.3	16.1.0	16.2.0
2019-09	RAN#85	R5s190578	4453	-	Correction to 8.2.2.6.2 test case for Cat-M1 UEs	16.1.0	16.2.0
2019-09	RAN#85	R5s190579	4454	-	Correction to NBIOT testcase 22.2.4	16.1.0	16.2.0
2019-09	RAN#85	R5s190634	4389	1	Addition of Rel-14 NBIOT testcase 22.5.21	16.1.0	16.2.0
2019-09	RAN#85	R5s190679	4427	1	Correction to LTE testcase 9.2.1.1.7	16.1.0	16.2.0
2019-09	RAN#85	R5s190684	4428	1	Correction to f_CheckUE_CategoryDL_0to14	16.1.0	16.2.0
2019-09	RAN#85	R5s190686	4429	1	Correction to LTE_V2X testcase 24.1.19	16.1.0	16.2.0
2019-09	RAN#85	R5s190699	4430	1	Correction to EUTRA RLC test cases for CAT-M1 UEs	16.1.0	16.2.0
2019-09	RAN#85	R5s190738	4461	-	Correction to test case 7.1.4.4 for Cat-M1 UEs	16.1.0	16.2.0
2019-09	RAN#85	R5s190802	4425	1	Addition of Rel-14 NBIOT testcase 22.4.24	16.1.0	16.2.0
2019-09	RAN#85	R5s190819 / RP-	4465	-	Add new verified and e-mail agreed TTCN test cases in the TC lists in 36.523-3 (prose), Annex A	16.1.0	16.2.0
2019-12	RAN#86	191716 R5-198138	4475	-	LTE Band 73 execution guidelines	16.2.0	16.3.0
2019-12	RAN#86	R5-198139	4476	-	Aerial Vehicles: Test Model addition	16.2.0	16.3.0
2019-12	RAN#86	R5-198154	4477	-	Routine maintenance for TS 36.523-3	16.2.0	16.3.0
2019-12	RAN#86	R5s190880	4471	-	Addition of Rel-14 NBIOT testcase 22.3.1.8	16.2.0	16.3.0
2019-12	RAN#86	R5s190904	4472	-	Correction to ESM test case 10.8.7	16.2.0	16.3.0
2019-12	RAN#86	R5s190983	4450	1	Correction to NBIOT testcase 22.5.20	16.2.0	16.3.0
2019-12	RAN#86	R5s190996	4474	-	Correction to f_EUTRA_RRC_Procedure_Latency	16.2.0	16.3.0
2019-12	RAN#86	R5s191024	4463	1	Correction to Highest UL and DL bandwidth for Band 19	16.2.0	16.3.0

Date	TSG#	TSG Doc.	CR	Rev	Subject/Comment	Old	New
2019-12	RAN#86	R5s191031	4464	1	Correction to LTE test case 9.2.1.1.26	16.2.0	16.3.0
2019-12	RAN#86	R5s191033	4466	1	Correction to applicability condition	16.2.0	16.3.0
2019-12	RAN#86	R5s191047	4479	-	Correction to f_NBIOT_InitFrequencyLowMidHigh	16.2.0	16.3.0
2019-12	RAN#86	R5s191096	4442	1	Correction to NBIOT testcase 22.3.2.7	16.2.0	16.3.0
2019-12	RAN#86	R5s191097	4457	1	Correction to testcase 7.2.3.21 in eMTC mode	16.2.0	16.3.0
2019-12	RAN#86	R5s191098	4458	1	Correction to testcase 7.3.5.3 in eMTC mode.	16.2.0	16.3.0
2019-12	RAN#86	R5s191158 /RP- 192492	4488	-	Add new verified and e-mail agreed TTCN test cases in the TC lists in 36.523-3 (prose), Annex A	16.2.0	16.3.0
2020-03	RAN#87	R5-200258	4501	-	Routine maintenance for TS 36.523-3	16.3.0	16.4.0
2020-03	RAN#87	R5s200113	4490	-	Correction for common function f_EUTRA_Activate_SRB2_DRB_SendRrcMsg()	16.3.0	16.4.0
2020-03	RAN#87	R5s200114	4491	-	Correction for EMM test case 9.2.1.1.7	16.3.0	16.4.0
2020-03	RAN#87	R5s200115	4492	-	Correction for EMM test case 9.2.1.1.7c	16.3.0	16.4.0
2020-03	RAN#87	R5s200127	4493	-	Correction to NBIOT testcase 22.5.17	16.3.0	16.4.0
2020-03	RAN#87	R5s200128	4494	-	Correction to NBIOT testcase 22.5.18	16.3.0	16.4.0
2020-03	RAN#87	R5s200129	4495	-	Correction to NBIOT testcase 22.4.1	16.3.0	16.4.0
2020-03	RAN#87	R5s200130	4496	-	Correction to NBIOT tetscase 22.5.7b	16.3.0	16.4.0
2020-03	RAN#87	R5s200188	4473	1	Corrections to CA Band Combination Capability Signalling test cases 8.5.4.2 and 8.5.4.3	16.3.0	16.4.0
2020-03	RAN#87	R5s200194	4478	1	Correction to NBIOT testcase 22.5.16	16.3.0	16.4.0
2020-03	RAN#87	R5s200200	4480	1	Correction to NBIOT testcase 22.3.1.6	16.3.0	16.4.0
2020-03	RAN#87	R5s200201	4481	1	Correction to NBIOT testcase 22.4.4	16.3.0	16.4.0
2020-03	RAN#87	R5s200203	4482	1	Correction to NBIOT testcase 22.6.5	16.3.0	16.4.0
2020-03	RAN#87	R5s200214	4483	1	Correction to LTE_V2X testcase 24.1.19	16.3.0	16.4.0
2020-03	RAN#87	R5s200228	4484	1	Correction to f_EUTRA_Activate_SRB2_DRB_SendRrcMsg	16.3.0	16.4.0
2020-03	RAN#87	R5s200229	4485	1	Correction to LTE testcase 9.2.4.1.1	16.3.0	16.4.0
2020-03	RAN#87	R5s200230	4486	1	Correction to LTE testcase 8.2.4.4	16.3.0	16.4.0
2020-03	RAN#87	R5s200272	4499	-	Correction to eMDT test case 8.6.1.2 for Band > 64	16.3.0	16.4.0
2020-03	RAN#87	R5s200280	4500	-	Correction to NBIOT testcase 22.5.21	16.3.0	16.4.0
2020-03	RAN#87	R5s200385	4507	-	Update to the documentation of TTCN type definitions, Annex D	16.3.0	16.4.0
2020-03	RAN#87	R5s200388	4487	1	Correction to LTE testcase 8.2.4.3	16.3.0	16.4.0
2020-03	RAN#87	R5s200399	4489	1	Correction to LTE testcase 10.8.8	16.3.0	16.4.0
2020-06	RAN#88	R5s200490	4508	-	Corrections for IP PTC	16.4.0	16.5.0
2020-06	RAN#88	R5s200494	4509	-	Update to the NB-IoT preamble guard timer	16.4.0	16.5.0
2020-06	RAN#88	R5s200495	4510	-	Correction to NBIOT testcase 22.4.5	16.4.0	16.5.0
2020-06	RAN#88	R5s200532	4511	-	Correction for EUTRA MDT Test Cases	16.4.0	16.5.0
2020-06	RAN#88	R5s200643	4513	-	Correction to function f_NAS_GetExtdProtocolConfigOptionList	16.4.0	16.5.0
2020-06	RAN#88	R5s200652	4514	-	Correction to LTE test case 13.3.1.3 for CAT-M mode	16.4.0	16.5.0
2020-06	RAN#88	R5s200653	4515	-	Correction to eMTC test case 7.3.6.1	16.4.0	16.5.0

Date	TSG #	TSG Doc.	CR	Rev	Subject/Comment	Old	New
2020-06	RAN#88	R5s200698	4516	-	Correction to LTE test case 8.2.4.1 for CAT-M mode	16.4.0	16.5.0
2020-06	RAN#88	R5s200700	4517	-	Correction to function f_NBIOT_InitFrequency_f1Tof3_MFBI	16.4.0	16.5.0
2020-06	RAN#88	R5s200767	4502	1	Correction to LTE testcase 8.3.4.5	16.4.0	16.5.0
2020-06	RAN#88	R5s200768	4503	1	Correction to LTE testcase 6.1.2.15	16.4.0	16.5.0
2020-06	RAN#88	R5s200782	4504	1	Correction to LTE MFBI TCs	16.4.0	16.5.0
2020-06	RAN#88	R5s200783	4506	1	Correction to LTE MFBI testcases for Band 66	16.4.0	16.5.0
2020-06	RAN#88	R5s200820	4518	-	Correction to LTE test case 6.4.5	16.4.0	16.5.0
2020-06	RAN#88	R5s200821	4519	-	Correction to LTE NAS EMM test case 9.2.1.1.26	16.4.0	16.5.0
2020-06	RAN#88	R5s200843	4505	1	Correction to LTE (eMTC) testcase 8.2.4.5	16.4.0	16.5.0
2020-06	RAN#88	R5s200917	4522	-	Update to the documentation of TTCN type definitions, Annex D	16.4.0	16.5.0
2020-06	RAN#88	R5s200917	4522	-	Re-implementation of R5s200917	16.5.0	16.5.1
2020-09	RAN#89	R5-203546	4527	-	Routine maintenance for TS 36.523-3	16.5.1	16.6.0
2020-09	RAN#89	R5s201088	4524	-	Correction to LTE testcase 7.1.7.1.12a	16.5.1	16.6.0
2020-09	RAN#89	R5s201089	4525	-	Correction to function f_IMS_DefaultHandler()	16.5.1	16.6.0
2020-09	RAN#89	R5s201172	4521	1	Correction for EUTRA RRC test case TC 8.5.4.1	16.5.1	16.6.0
2020-09	RAN#89	R5s201220	4523	1	Correction to LTE NAS EMM test case 9.2.2.1.7	16.5.1	16.6.0
2020-09	RAN#89	R5s201278	4520	1	Correction to RRC measurement testcase 8.3.1.11 for	16.5.1	16.6.0
2020-12	RAN#90	R5-205089	4543		measGapConfig for CAT-M1 Update of guidelines on test execution for Bands 87 and 88	16.6.0	16.7.0
2020-12	RAN#90	R5-205943	4546		Correction to test execution guideline for EUTRA MFBI band combination involving band 85	16.6.0	16.7.0
2020-12	RAN#90	R5s201377	4541	-	Correction for EUTRA MAC test case 7.1.7.2.1	16.6.0	16.7.0
2020-12	RAN#90	R5s201386	4542	-	Rel-16 Sep'20 baseline upgrade for LTE & NB-IoT Test Suites	16.6.0	16.7.0
2020-12	RAN#90	R5s201415	4545	-	Correction to LTE RLC test cases 7.2.3.10 and 7.2.3.13	16.6.0	16.7.0
2020-12	RAN#90	R5s201498	4547	-	Correction to LTE test case 9.2.3.1.23	16.6.0	16.7.0
2020-12	RAN#90	R5s201501	4548	-	Correction to altstep a_ApplicationCtrl	16.6.0	16.7.0
2020-12	RAN#90	R5s201503	4550	-	Correction to f_TC_6_1_2_20_EUTRA	16.6.0	16.7.0
2020-12	RAN#90	R5s201576	4528	1	Addition of LTE RRC Test case 8.1.2.15	16.6.0	16.7.0
2020-12	RAN#90	R5s201585	4531	1	Correction to LTE test case 7.2.2.10	16.6.0	16.7.0
2020-12	RAN#90	R5s201586	4532	1	Correction to LTE-IRAT TCs	16.6.0	16.7.0
2020-12	RAN#90	R5s201587	4533	1	Correction to LTE MAC TCs 7.1.6.x	16.6.0	16.7.0
2020-12	RAN#90	R5s201588	4534	1	Correction to TC 8.1.1.2a for CAT-M1 Mode UEs	16.6.0	16.7.0
2020-12	RAN#90	R5s201589	4535	1	Correction to LTE TC 13.4.1.5 for CAT-M1 Mode UEs	16.6.0	16.7.0
2020-12	RAN#90	R5s201598	4537	1	Correction for EUTRA RRC test case 8.1.2.7	16.6.0	16.7.0
2020-12	RAN#90	R5s201599	4538	1	Correction to LTE test case 13.4.1.5	16.6.0	16.7.0
2020-12	RAN#90	R5s201600	4539	1	Correction to LTE testcase 8.5.4.1	16.6.0	16.7.0
2020-12	RAN#90	R5s201602	4540	1	Correction to EUTRA RRC test case 8.2.4.4	16.6.0	16.7.0
2020-12	RAN#90	R5s201622	4529	1	Correction to NBIOT testcase 22.4.8	16.6.0	16.7.0
2020-12	RAN#90	R5s201626	4536	1	Correction to NBIOT testcase 22.2.5	16.6.0	16.7.0

Date	TSG #	TSG Doc.	CR	Rev	Subject/Comment	Old	New
2020-12	RAN#90	R5s201648	4562	-	Add new verified and e-mail agreed TTCN test cases in the TC lists in 36.523-3 (prose), Annex A	16.6.0	16.7.0
2021-03	RAN#91	R5s210039	4575	-	Encoding enhancement as per TTCN-3 Core Language definition – part 2	16.7.0	16.8.0
2021-03	RAN#91	R5s210064	4576	-	Correction to eMTC test case 7.1.3.9	16.7.0	16.8.0
2021-03	RAN#91	R5s210117	4577	-	Correction to LTE testcase 9.2.1.2.4a	16.7.0	16.8.0
2021-03	RAN#91	R5s210118	4578	-	Correction to EUTRA MAC test case 7.1.7.2.1	16.7.0	16.8.0
2021-03	RAN#91	R5s210119	4579	-	Correction to function f_EUTRA_NB_Authentication_S13()	16.7.0	16.8.0
2021-03	RAN#91	R5s210120	4580	-	Correction to EUTRA idle mode test cases 6.2.3.3a and 6.2.3.5a	16.7.0	16.8.0
2021-03	RAN#91	R5s210124	4581	-	Correction to IMS default handler	16.7.0	16.8.0
2021-03	RAN#91	R5s210125	4582	-	Correction to EUTRA RRC test case 8.2.4.13a	16.7.0	16.8.0
2021-03	RAN#91	R5s210140	4584	-	Correction to function f_SMS_CP_PDU_DecodeAndMatch	16.7.0	16.8.0
2021-03	RAN#91	R5s210158	4586	-	Correction to LTE eMTC testcase 23.1.1	16.7.0	16.8.0
2021-03	RAN#91	R5s210207	4553	1	Correction to LTE testcase 6.1.1.1	16.7.0	16.8.0
2021-03	RAN#91	R5s210213	4555	1	Correction to f_EUTRA_AS_ActivateSecurity_NewAKA()	16.7.0	16.8.0
2021-03	RAN#91	R5s210214	4556	1	Correction to function f_TC_13_2_1_EUTRA	16.7.0	16.8.0
2021-03	RAN#91	R5s210215	4557	1	Correction to StaticCellInfo templates	16.7.0	16.8.0
2021-03	RAN#91	R5s210216	4558	1	Corrections to LTE-GERAN test cases using Measurement reports	16.7.0	16.8.0
2021-03	RAN#91	R5s210218	4559	1	Correction to LTE TC 8.6.2.6	16.7.0	16.8.0
2021-03	RAN#91	R5s210219	4560	1	Correction to LTE TC 6.2.3.4a	16.7.0	16.8.0
2021-03	RAN#91	R5s210220	4561	1	Correction to function	16.7.0	16.8.0
2021-03	RAN#91	R5s210223	4563	1	f_EUTRA_CellInfo_SetSysInfo_SIB1v1250_IEs  Correction to eMTC testcase 7.3.5.3	16.7.0	16.8.0
2021-03	RAN#91	R5s210224	4565	1	Correction to NBIOT testcase 22.4.9	16.7.0	16.8.0
2021-03	RAN#91	R5s210225	4566	1	Correction to template cs_NB_SiSchedulList	16.7.0	16.8.0
2021-03	RAN#91	R5s210227	4567	1	Correction to LTE test case 8.2.4.13a	16.7.0	16.8.0
2021-03	RAN#91	R5s210229	4569	1	Correction to MAC test case 7.1.6.5 for CAT-M1	16.7.0	16.8.0
2021-03	RAN#91	R5s210231	4571	1	Correction to LTE RRC Logged and Handover TCs	16.7.0	16.8.0
2021-03	RAN#91	R5s210232	4572	1	Correction to function fl_EUTRA_RRCConnectionSetup_DeltaMCS	16.7.0	16.8.0
2021-03	RAN#91	R5s210233	4568	1	Correction to LTE PLMN selection testcase 6.1.1.1b	16.7.0	16.8.0
2021-03	RAN#91	R5s210237	4587	-	Correction to Guard timers for NBIOT testcases	16.7.0	16.8.0
2021-03	RAN#91	R5s210248	4573	1	Correction to function f_NBIOT_SS_ConfigureActiveCell	16.7.0	16.8.0
2021-03	RAN#91	R5s210249	4588	-	Addition of LTE CA MAC test case 7.1.4.19.3	16.7.0	16.8.0
2021-03	RAN#91	R5s210251	4589	-	LTE_TDD : Addition of LTE CA MAC test case 7.1.4.19.3	16.7.0	16.8.0
2021-03	RAN#91	R5s210278	4592	-	Correction to function f_NBIOT_InitBandFrequency_MFBI	16.7.0	16.8.0
2021-03	RAN#91	R5s210285	4595	-	Correction to function f_NBIOT_InitFrequency_f1Tof3_MFBI	16.7.0	16.8.0
2021-03	RAN#91	R5s210313	4554	1	Correction to LTE test case 8.2.4.1 for CAT-M mode	16.7.0	16.8.0
2021-03	RAN#91	R5s210321	4600	-		16.7.0	16.8.0
	]	1	<u> </u>	1	in 36.523-3 (prose), Annex A	1	<u> </u>

## History

Document history						
V16.5.1	September 2020	Publication				
V16.6.0	November 2020	Publication				
V16.7.0	January 2021	Publication				
V16.8.0	May 2021	Publication				