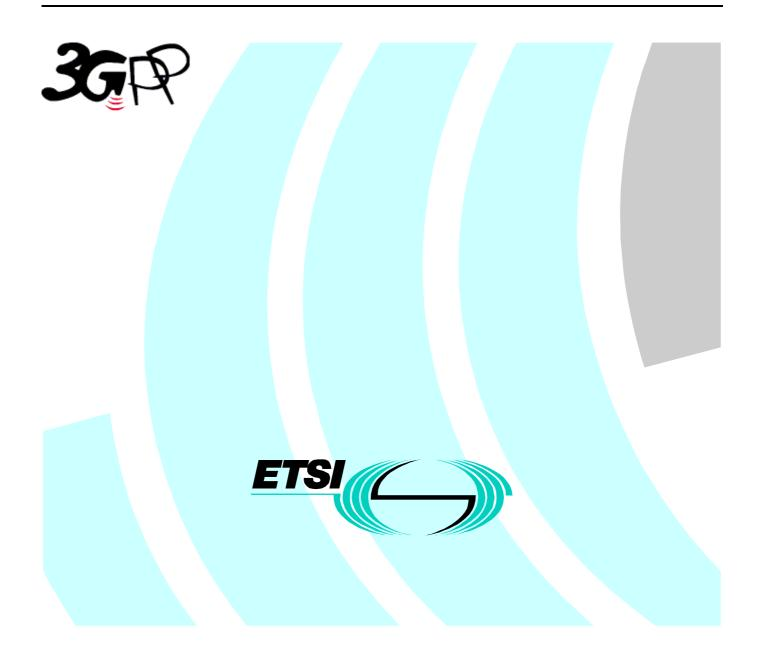
ETSI TS 135 201 V3.1.2 (2001-08)

Technical Specification

Universal Mobile Telecommunications System (UMTS); Specification of the 3GPP confidentiality and integrity algorithms; Document 1: f8 and f9 specifications (3GPP TS 35.201 version 3.1.2 Release 1999)



Reference DTS/TSGS-0335201U

> Keywords UMTS

ETSI

650 Route des Lucioles F-06921 Sophia Antipolis Cedex - FRANCE

Tel.: +33 4 92 94 42 00 Fax: +33 4 93 65 47 16

Siret N° 348 623 562 00017 - NAF 742 C Association à but non lucratif enregistrée à la Sous-Préfecture de Grasse (06) N° 7803/88

Important notice

Individual copies of the present document can be downloaded from: http://www.etsi.org

The present document may be made available in more than one electronic version or in print. In any case of existing or perceived difference in contents between such versions, the reference version is the Portable Document Format (PDF). In case of dispute, the reference shall be the printing on ETSI printers of the PDF version kept on a specific network drive within ETSI Secretariat.

Users of the present document should be aware that the document may be subject to revision or change of status. Information on the current status of this and other ETSI documents is available at http://www.etsi.org/tb/status/

If you find errors in the present document, send your comment to: editor@etsi.fr

Copyright Notification

No part may be reproduced except as authorized by written permission. The copyright and the foregoing restriction extend to reproduction in all media.

© European Telecommunications Standards Institute 2001.

All rights reserved.

Intellectual Property Rights

IPRs essential or potentially essential to the present document may have been declared to ETSI. The information pertaining to these essential IPRs, if any, is publicly available for **ETSI members and non-members**, and can be found in ETSI SR 000 314: "Intellectual Property Rights (IPRs); Essential, or potentially essential, IPRs notified to ETSI in respect of ETSI standards", which is available from the ETSI Secretariat. Latest updates are available on the ETSI Web server (http://www.etsi.org/ipr).

Mitsubishi Electronic Corporation (Japan) has notified ETSI that it is the owner of IPRs, essential to certain aspects of the present document. In accordance with the ETSI IPR Policy, Mitsubishi Electronic Corporation has undertaken to grant irrevocable licenses on fair, reasonable and non-discriminatory terms and conditions to those intending to make, use or sell products that are compliant with the 3G standard being developed by the Third Generation Partnership Project (3GPP). Mitsubishi Electronic Corporation undertook to grant licenses, under separate written license agreements, without any license fee/royalty subject to the condition that those who seek licenses agree to reciprocate. Further details pertaining to the patent can be obtained directly from the patent owner.

IPR Owner:	Mitsubishi Electric Corporation
	Corporate Licensing Department
	2-2-3 Marunouchi, Chiyoda-ku
	Tokyo 100-8310
	Japan
Contact:	Mr. Ryo Tokunaga Fax: +81 3 5252 7879

The present IPR information has been submitted to ETSI and pursuant to the ETSI IPR Policy, no investigation, including IPR searches, has been carried out by ETSI. No guarantee can be given as to the existence of other IPRs not referenced in ETSI SR 000 314 (or the updates on the ETSI Web server) which are, or may be, or may become, essential to the present document.

Foreword

This Technical Specification (TS) has been produced by the ETSI 3rd Generation Partnership Project (3GPP).

The present document may refer to technical specifications or reports using their 3GPP identities, UMTS identities or GSM identities. These should be interpreted as being references to the corresponding ETSI deliverables.

The cross reference between GSM, UMTS, 3GPP and ETSI identities can be found under www.etsi.org/key .

ETSI is a Custodian of the 3GPP Confidentiality and Integrity Algorithms f8 & f9, which have been developed through the collaborative efforts of the European Telecommunications Standards Institute (ETSI), the Association of Radio Industries and Businesses (ARIB), the Telecommunications Technology Association (TTA), the T1 Committee.

The f8 & f9 Algorithms Specifications may be used only for the development and operation of 3G Mobile Communications and services. Every Beneficiary must sign a Restricted Usage Undertaking with the Custodian and demonstrate that he fulfills the approval criteria specified in the Restricted Usage Undertaking.

Furthermore, Mitsubishi Electric Corporation holds essential patents on the Algorithms. The Beneficiary must obtain a separate IPR License Agreement from Mitsubishi Electronic Corporation Japan.

Licensing procedure with ETSI is the following:

Every Beneficiary must send to the ETSI Secretariat <u>two</u> signed paper copies of the 3GPP Restricted Usage Undertaking with the Administrative Charge. Upon receipt of payment the Beneficiary will then receive one copy of the Restricted Usage Undertaking duly signed by ETSI by express mail.

For further details of these procedures, see http://www.etsi.org/.

Contents

Forew	vord		. 4
Introd	luction		. 4
0	Scope		6
NOR	MATIVE SECTION		. 7
1 1.1		e part	
2 2.1 2.2 2.2.1 2.2.2 2.2.3 2.2.4 2.3	Introduction Notation Radix Conventions Bit/Byte ordering List of Symbols	n	8 9 9 9 9 9
3 3.1 3.2 3.3 3.4 3.5 3.6	Introduction Inputs and Outputs Components and Architec Initialisation Keystream Generation	m f8	.10 .11 .11 .11 .11
4 4.1 4.2 4.3 4.4 4.5	Introduction Inputs and Outputs Components and Architec Initialisation	cture	.12 .12 .13 .13
INFO	RMATIVE SECTION.		14
Anne	x 1 (informative):	Figures of the <i>f</i> 8 and <i>f</i> 9 Algorithms	15
Anne	x 2 (informative):	Simulation Program Listing	17
Anne	x 3 (informative):	Change history	21

Foreword

This Technical Specification has been produced by the 3rd Generation Partnership Project (3GPP).

The 3GPP Confidentiality and Integrity Algorithms f8 & f9 have been developed through the collaborative efforts of the European Telecommunications Standards Institute (ETSI), the Association of Radio Industries and Businesses (ARIB), the Telecommunications Technology Association (TTA), the T1 Committee.

The f8 & f9 Algorithms Specifications may be used only for the development and operation of 3G Mobile Communications and services. Every Beneficiary must sign a Restricted Usage Undertaking with the Custodian and demonstrate that he fulfills the approval criteria specified in the Restricted Usage Undertaking.

Furthermore, Mitsubishi Electric Corporation holds essential patents on the Algorithms. The Beneficiary must get a separate IPR License Agreement from Mitsubishi Electronic Corporation Japan.

For details of licensing procedures, contact ETSI, ARIB, TTA or T1.

The contents of the present document are subject to continuing work within the TSG and may change following formal TSG approval. Should the TSG modify the contents of the present document, it will be re-released by the TSG with an identifying change of release date and an increase in version number as follows:

Version x.y.z

where:

- x the first digit:
 - 1 presented to TSG for information;
 - 2 presented to TSG for approval;
 - 3 or greater indicates TSG approved document under change control.
- y the second digit is incremented for all changes of substance, i.e. technical enhancements, corrections, updates, etc.
- z the third digit is incremented when editorial only changes have been incorporated in the document.

Introduction

This specification has been prepared by the 3GPP Task Force, and gives a detailed specification of the 3GPP confidentiality algorithm f8, and the 3GPP integrity algorithm f9.

This document is the first of four, which between them form the entire specification of the 3GPP Confidentiality and Integrity Algorithms:

- 3GPP TS 35.201: "3rd Generation Partnership Project; Technical Specification Group Services and System Aspects; 3G Security; Specification of the 3GPP Confidentiality and Integrity Algorithms; Document 1: *f8* and *f9* Specification".
- 3GPP TS 35.202: "3rd Generation Partnership Project; Technical Specification Group Services and System Aspects; 3G Security; Specification of the 3GPP Confidentiality and Integrity Algorithms; Document 2: KASUMI Specification".
- 3GPP TS 35.203: "3rd Generation Partnership Project; Technical Specification Group Services and System Aspects; 3G Security; Specification of the 3GPP Confidentiality and Integrity Algorithms; Document 3: Implementors' Test Data".

- 3GPP TS 35.204: "3rd Generation Partnership Project; Technical Specification Group Services and System Aspects; 3G Security; Specification of the 3GPP Confidentiality and Integrity Algorithms; Document 4: Design Conformance Test Data".

The normative part of the specification of the f8 (confidentiality) and f9 (integrity) algorithms is in the main body of this document. The annexes to this document are purely informative. Annex 1 contains illustrations of functional elements of the algorithm, while Annex 2 contains an implementation program listing of the cryptographic algorithm specified in the main body of this document, written in the programming language C.

The normative part of the specification of the block cipher (**KASUMI**) on which they are based is in the main body of Document 2. The annexes of that document, and Documents 3 and 4 above, are purely informative.

0 Scope

This specification gives a detailed specification of the 3GPP confidentiality algorithm f8, and the 3GPP integrity algorithm f9.

NORMATIVE SECTION

This part of the document contains the normative specification of the Confidentiality and Integrity algorithms.

1 Outline of the normative part

Section 1 introduces the algorithms and describes the notation used in the subsequent sections.

Section 3 specifies the confidentiality algorithm *f*8.

Section 4 specifies the integrity algorithm *f*9.

1.1 References

The following documents contain provisions which, through reference in this text, constitute provisions of the present document.

- References are either specific (identified by date of publication, edition number, version number, etc.) or non-specific.
- For a specific reference, subsequent revisions do not apply.
- For a non-specific reference, the latest version applies. In the case of a reference to a 3GPP document (including a GSM document), a non-specific reference implicitly refers to the latest version of that document *in the same Release as the present document*.
- [1] 3GPP TS 33.102 version 3.2.0: "3rd Generation Partnership Project; Technical Specification Group Services and System Aspects; 3G Security; Security Architecture".
- [2] 3GPP TS 33.105 version 3.1.0: "3rd Generation Partnership Project; Technical Specification Group Services and System Aspects; 3G Security; Cryptographic Algorithm Requirements".
- [3] 3GPP TS 35.201: "3rd Generation Partnership Project; Technical Specification Group Services and System Aspects; 3G Security; Specification of the 3GPP Confidentiality and Integrity Algorithms; Document 1: f8 and f9 Specification".
- [4] 3GPP TS 35.202: "3rd Generation Partnership Project; Technical Specification Group Services and System Aspects; 3G Security; Specification of the 3GPP Confidentiality and Integrity Algorithms; Document 2: KASUMI Specification".
- [5] 3GPP TS 35.203: "3rd Generation Partnership Project; Technical Specification Group Services and System Aspects; 3G Security; Specification of the 3GPP Confidentiality and Integrity Algorithms; Document 3: Implementors' Test Data".
- [6] 3GPP TS 35.204: "3rd Generation Partnership Project; Technical Specification Group Services and System Aspects; 3G Security; Specification of the 3GPP Confidentiality and Integrity Algorithms; Document 4: Design Conformance Test Data".
- [7] ISO/IEC 9797-1:1999: "Information technology Security techniques Message Authentication Codes (MACs)".

2 Introductory information

2.1 Introduction

Within the security architecture of the 3GPP system there are two standardised algorithms: A confidentiality algorithm f8, and an integrity algorithm f9. These algorithms are fully specified here. Each of these algorithms is based on the **KASUMI** algorithm that is specified in a companion document[4]. **KASUMI** is a block cipher that produces a 64-bit output from a 64-bit input under the control of a 128-bit key.

The confidentiality algorithm f8 is a stream cipher that is used to encrypt/decrypt blocks of data under a confidentiality key **CK**. The block of data may be between 1 and 5114 bits long. The algorithm uses **KASUMI** in a form of output-feedback mode as a keystream generator.

The integrity algorithm f9 computes a 32-bit MAC (Message Authentication Code) of a given input message using an integrity key **IK**. The approach adopted uses **KASUMI** in a form of CBC-MAC mode.

2.2 Notation

2.2.1 Radix

We use the prefix **0x** to indicate hexadecimal numbers.

2.2.2 Conventions

We use the assignment operator '=', as used in several programming languages. When we write

<variable> = <expression>

we mean that <variable> assumes the value that <expression> had before the assignment took place. For instance,

x = x + y + 3

means

(new value of *x*) becomes (old value of *x*) + (old value of *y*) + 3.

2.2.3 Bit/Byte ordering

All data variables in this specification are presented with the most significant bit (or byte) on the left hand side and the least significant bit (or byte) on the right hand side. Where a variable is broken down into a number of sub-strings, the left most (most significant) sub-string is numbered 0, the next most significant is numbered 1 and so on through to the least significant.

For example an n-bit MESSAGE is subdivided into 64-bit substrings MB₀,MB₁...MB_i so if we have a message:

0x0123456789ABCDEFFEDCBA987654321086545381AB594FC28786404C50A37...

we have:

$$\label{eq:mb_1} \begin{split} \mathbf{MB_0} &= 0 \\ \mathbf{x} \\ 0 \\ \mathbf{MB_1} &= 0 \\ \mathbf{x} \\ \mathbf{FEDCBA9876543210} \\ \mathbf{MB_2} &= 0 \\ \mathbf{x} \\ 86545381 \\ \mathbf{AB594FC2} \\ \mathbf{MB_3} &= 0 \\ \mathbf{x} \\ 8786404 \\ \mathbf{C50A37} \\ \dots \end{split}$$

In binary this would be:

2.2.4 List of Symbols

=	The assignment operator.
\oplus	The bitwise exclusive-OR operation
	The concatenation of the two operands.

KASUMI[x] _k	The output of the KASUMI algorithm applied to input value x using the key k .
X[i]	The i^{th} bit of the variable X . (X = X [0] X [1] X [2]).
Y _i	The i th block of the variable Y . (Y = $\mathbf{Y}_0 \parallel \mathbf{Y}_1 \parallel \mathbf{Y}_2 \parallel \dots$).

2.3 List of Variables

А, В	are 64-bit registers that are used within the $f8$ and $f9$ functions to hold intermediate values.
BEARER	a 5-bit input to the <i>f</i> 8 function.
BLKCNT	a 64-bit counter used in the <i>f</i> 8 function.
BLOCKS	an integer variable indicating the number of successive applications of KASUMI that need to be performed, for both the $f8$ and $f9$ functions.
СК	a 128-bit confidentiality key.
COUNT	a 32-bit time variant input to both the $f8$ and $f9$ functions.
DIRECTION	a 1-bit input to both the $f8$ and $f9$ functions indicating the direction of transmission (uplink or downlink).
FRESH	a 32-bit random input to the f9 function.
IBS	the input bit stream to the $f8$ function.
IK	a 128-bit integrity key.
КМ	a 128-bit constant that is used to modify a key. This is used in both the $f8$ and $f9$ functions. (It takes a different value in each function).
KS[i]	is the i th bit of keystream produced by the keystream generator.
KSB _i	is the i th block of keystream produced by the keystream generator. Each block of keystream comprises 64 bits.
LENGTH	is an input to the $f8$ and $f9$ functions. It specifies the number of bits in the input bitstream (1-5114).
MAC-I	is the 32-bit message authentication code (MAC) produced by the integrity function $f9$.
MESSAGE	is the input bitstream of LENGTH bits that is to be processed by the $f9$ function.
OBS	the output bit streams from the $f8$ function.
PS	is the input padded string processed by the <i>f</i> 9 function.
REGISTER	is a 64-bit value that is used within the $f8$ function.

3 Confidentiality algorithm *f*8

3.1 Introduction

The confidentiality algorithm f8 is a stream cipher that encrypts/decrypts blocks of data between 1 and 5114 bits in length.

3.2 Inputs and Outputs

The inputs to the algorithm are given in table 1, the output in table 2:

	Table	1:	f8	inp	uts
--	-------	----	----	-----	-----

Parameter	Size (bits)	Comment
COUNT	32	Frame dependent input
		COUNT[0]COUNT[31]
BEARER	5	Bearer identity BEARER[0]BEARER[4]
DIRECTION	1	Direction of transmission DIRECTION[0]
СК	128	Confidentiality key CK[0]CK[127]
LENGTH	X18 ¹	The number of bits to be encrypted/decrypted
		(1-5114)
IBS	1-5114	Input bit stream IBS[0]IBS[LENGTH-1]

Table 2: f8 output

Parameter	Size (bits)	Comment
OBS	1-5114	Output bit stream OBS[0]OBS[LENGTH-1]

3.3 Components and Architecture

(See fig 1 Annex A)

The keystream generator is based on the block cipher **KASUMI** that is specified in [4]. **KASUMI** is used in a form of output-feedback mode and generates the output keystream in multiples of 64-bits.

The feedback data is modified by static data held in a 64-bit register A, and an (incrementing) 64-bit counter BLKCNT.

3.4 Initialisation

In this section we define how the keystream generator is initialised with the key variables before the generation of keystream bits.

We set the 64-bit register A to COUNT || BEARER || DIRECTION || 0...0

(left justified with the right most 26 bits set to 0).

i.e. A = COUNT[0]...COUNT[31] BEARER[0]...BEARER[4] DIRECTION[0] 0...0

We set counter **BLKCNT** to zero.

We set \mathbf{KSB}_0 to zero.

One operation of KASUMI is then applied to the register A, using a modified version of the confidentiality key.

 $\mathbf{A} = \mathbf{KASUMI}[\mathbf{A}]_{\mathbf{CK} \oplus \mathbf{KM}}$

3.5 Keystream Generation

Once the keystream generator has been initialised in the manner defined in section 3.4, it is ready to be used to generate keystream bits. The plaintext/ciphertext to be encrypted/decrypted consists of **LENGTH** bits (1-5114) whilst the keystream generator produces keystream bits in multiples of 64 bits. Between 0 and 63 of the least significant bits are discarded from the last block depending on the total number of bits required by **LENGTH**.

¹X18 is a parameter whose value is yet to be defined. In the sample C-code we treat LENGTH as a 32-bit integer.

So let **BLOCKS** be equal to (**LENGTH**/64) rounded up to the nearest integer. (For instance, if **LENGTH** = 128 then **BLOCKS** = 2; if **LENGTH** = 129 then **BLOCKS** = 3.)

To generate each keystream block (KSB) we perform the following operation:

For each integer **n** with $1 \le \mathbf{n} \le \mathbf{BLOCKS}$ we define:

 $KSB_n = KASUMI[A \oplus BLKCNT \oplus KSB_{n-1}]_{CK}$

where BLKCNT = n-1

The individual bits of the keystream are extracted from KSB_1 to KSB_{BLOCKS} in turn, most significant bit first, by applying the operation:

For $\mathbf{n} = 1$ to **BLOCKS**, and for each integer *i* with $0 \le i \le 63$ we define:

 $KS[((n-1)*64)+i] = KSB_n[i]$

3.6 Encryption/Decryption

Encryption/decryption operations are identical and are performed by the exclusive-OR of the input data (IBS) with the generated keystream (KS).

For each integer i with $0 \le i \le \text{LENGTH-1}$ we define:

 $OBS[i] = IBS[i] \oplus KS[i]$

4 Integrity algorithm *f*9

4.1 Introduction

The integrity algorithm f9 computes a Message Authentication Code (MAC) on an input message under an integrity key **IK**. The message may be between 1 and 5114 bits in length.

For ease of implementation the algorithm is based on the same block cipher (KASUMI) as is used by the confidentiality algorithm f8.

4.2 Inputs and Outputs

The inputs to the algorithm are given in table 3, the output in table 4:

Table 3: f9 inputs

Parameter	Size (bits)	Comment
COUNT-I	32	Frame dependent input COUNT-I[0]COUNT-I[31]
FRESH	32	Random number FRESH[0]FRESH[31]
DIRECTION	1	Direction of transmission DIRECTION[0]
IK	128	Integrity key IK[0]IK[127]
LENGTH	X19 ²	The number of bits to be 'MAC'd
MESSAGE	LENGTH	Input bit stream

Table 4: f9 output

Parameter	Size (bits)	Comment
MAC-I	32	Message authentication code MAC-I[0]MAC-I[31]

 $^{^{2}}$ X19 is a parameter whose value is yet to be defined. In the sample C-code we treat LENGTH as a 32-bit integer.

4.3 Components and Architecture

(See fig 2 Annex A)

The integrity function is based on the block cipher **KASUMI** that is specified in [4]. **KASUMI** is used in a chained mode to generate a 64-bit digest of the message input. Finally the leftmost 32-bits of the digest are taken as the output value **MAC-I**.

4.4 Initialisation

In this section we define how the integrity function is initialised with the key variables before the calculation commences.

We set the working variables: A = 0and B = 0

We concatenate **COUNT**, **FRESH**, **MESSAGE** and **DIRECTION**. We then append a single '1' bit, followed by between 0 and 63 '0' bits so that the total length of the resulting string **PS** (padded string) is an integral multiple of 64 bits, i.e.:

PS = COUNT[0]...COUNT[31] FRESH[0]...FRESH[31] MESSAGE[0]... MESSAGE[LENGTH-1] DIRECTION[0] 1 0*

Where 0^* indicates between 0 and 63 '0' bits.

4.5 Calculation

We split the padded string PS into 64-bit blocks PS_i where:

$$\mathbf{PS} = \mathbf{PS}_0 \parallel \mathbf{PS}_1 \parallel \mathbf{PS}_2 \parallel \dots \parallel \mathbf{PS}_{\mathsf{BLOCKS-1}}$$

We perform the following operations for each integer **n** with $0 \le n \le BLOCKS-1$:

$$\mathbf{A} = \mathbf{KASUMI} [\mathbf{A} \oplus \mathbf{PS}_n]_{\mathbf{IK}}$$
$$\mathbf{B} = \mathbf{B} \oplus \mathbf{A}$$

Finally we perform one more application of KASUMI using a modified form of the integrity key IK.

$\mathbf{B} = \mathbf{KASUMI}[\mathbf{B}]_{\mathbf{IK} \oplus \mathbf{KM}}$

The 32-bit MAC-I comprises the left-most 32 bits of the result.

i.e. For each integer *i* with $0 \le i \le 31$ we define:

$$MAC-I[i] = B[i].$$

Bits B[32]...B[63] are discarded.

INFORMATIVE SECTION

This part of the document is purely informative and does not form part of the normative specification of KASUMI.

ETSI TS 135 201 V3.1.2 (2001-08)

Annex 1 (informative): Figures of the *f8* and *f9* Algorithms

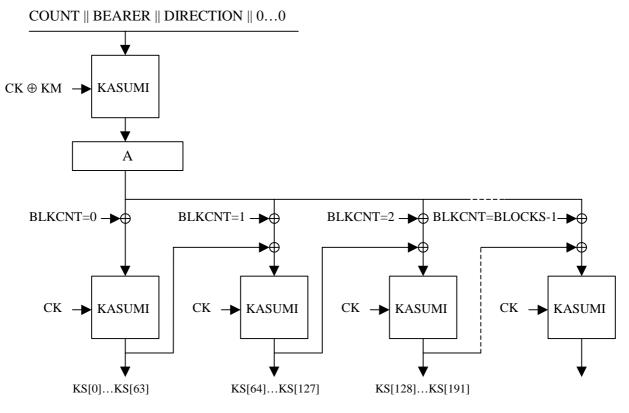


Figure 1: f8 Keystream Generator

Note: **BLKCNT** is specified as a 64-bit counter so there is no ambiguity in the expression $A \oplus BLKCNT \oplus KSB_{n-1}$ where all operands are of the same size. In a practical implementation where the key stream generator is required to produce no more than 5114 bits (80 keystream blocks) only the least significant 7 bits of the counter need to be realised.

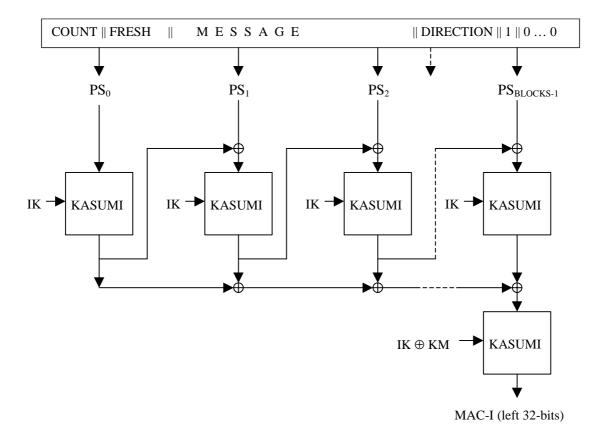


Figure 2: f9 Integrity function

Annex 2 (informative): Simulation Program Listing

Header file

/*_____ Kasumi.h *_____*/ typedef unsigned char u8; typedef unsigned short u16; typedef unsigned long u32; /*---- a 64-bit structure to help with endian issues -----*/ typedef union { u32 b32[2]; ul6 b16[4]; u8 b8[8]; } REGISTER64; /*----- prototypes -----*/ void KeySchedule(u8 *key); void Kasumi(u8 *data); u8 * f9(u8 *key, int count, int fresh, int dir, u8 *data, int length); void f8(u8 *key,int count,int bearer,int dir,u8 *data,int length);

```
Function f8
```

```
/*-----
           F8 - Confidentiality Algorithm
*_____
 A sample implementation of f8, the 3GPP Confidentiality algorithm.
* This has been coded for clarity, not necessarily for efficiency.
* This will compile and run correctly on both Intel (little endian)
  and Sparc (big endian) machines. (Compilers used supported 32-bit ints)
* Version 1.0 05 November 1999
*_____*/
#include "kasumi.h"
#include <stdio.h>
/*_____
* f8()
      Given key, count, bearer, direction, data,
*
      and bit length encrypt the bit stream
*____
                                          ____* /
                            _____
void f8( u8 *key, int count, int bearer, int dir, u8 *data, int length )
{
   REGISTER64 A; /* the modifier
REGISTER64 temp; /* The workit
                                        * /
                      /* The working register */
   int i, n;
   int 1, n;
u8 ModKey[16]; /* Modified key */
u16 blkcnt; /* The block counter */
   /* Start by building our global modifier */
   temp.b32[0] = temp.b32[1] = 0;
             = A.b32[1]
   A.b32[0]
                          = 0;
   /* initialise register in an endian correct manner*/
   A.b8[0] = (u8) (count>>24);
   A.b8[1] = (u8) (count>>16);
A.b8[2] = (u8) (count>>8);
   A.b8[3] = (u8) (count);
```

```
A.b8[4] = (u8) (bearer<<3);
  A.b8[4] |= (u8) (dir<<2);
   /* Construct the modified key and then "kasumi" A */
   for( n=0; n<16; ++n )</pre>
       ModKey[n] = (u8)(key[n] ^ 0x55);
   KeySchedule( ModKey );
   Kasumi( A.b8 ); /* First encryption to create modifier */
   /* Final initialisation steps */
  blkcnt = 0;
   KeySchedule( key );
   /* Now run the block cipher */
   while ( length > 0 )
   {
       /* First we calculate the next 64-bits of keystream */
       /* XOR in A and BLKCNT to last value */
       temp.b32[0] ^= A.b32[0];
temp.b32[1] ^= A.b32[1];
temp.b8[7] ^= blkcnt;
       /* KASUMI it to produce the next block of keystream */
       Kasumi( temp.b8 );
       /* Set <n> to the number of bytes of input data *
       * we have to modify. (=8 if length <= 64)
       if( length >= 64 )
          n = 8;
       else
           n = (length+7)/8;
       /* XOR the keystream with the input data stream */
       for( i=0; i<n; ++i )</pre>
           *data++ ^= temp.b8[i];
       length -= 64; /* done another 64 bits */
++blkcnt; /* increment BLKCNT */
   }
                                 _____
* end of f8.c
*-----*/
```

Function f9

}

/*-----F9 - Integrity Algorithm *_____ _____ _____ * A sample implementation of f9, the 3GPP Integrity algorithm. * This has been coded for clarity, not necessarily for efficiency. * This will compile and run correctly on both Intel (little endian) * and Sparc (big endian) machines. (Compilers used supported 32-bit ints) * Version 1.1 05 September 2000 *_____*/ #include "kasumi.h" #include <stdio.h> /*_____ * f9() Given key, count, fresh, direction, data, and message length, calculate the hash value * *

* and message length, calculate the hash value
-----/

3GPP TS 35.201 version 3.1.2 Release 1999

19

```
u8 *f9( u8 *key, int count, int fresh, int dir, u8 *data, int length )
{
   REGISTER64 A; /* Holds the CBC chained data
   u8 FinalBit[8] = {0x80, 0x40, 0x20, 0x10, 8,4,2,1};
    u8 ModKey[16];
    static u8 mac_i[4]; /* static memory for the result */
    int i, n;
    /* Start by initialising the block cipher */
   KeySchedule( key );
    /* Next initialise the MAC chain. Make sure we *
     * have the data in the right byte order.
                                                       *
     * <A> holds our chaining value...
                                                       */
     * <B> is the running XOR of all KASUMI o/ps
    for( n=0; n<4; ++n )
    {
       A.b8[n] = (u8)(count >> (24-(n*8)));
       A.b8[n+4] = (u8)(fresh >> (24-(n*8)));
    }
    Kasumi( A.b8 );
    B.b32[0] = A.b32[0];
    B.b32[1] = A.b32[1];
    /* Now run the blocks until we reach the last block */
    while( length >= 64 )
    {
        for( n=0; n<8; ++n )
          A.b8[n] ^= *data++;
        Kasumi( A.b8 );
        length -= 64;
       B.b32[0] ^= A.b32[0]; /* running XOR across */
B.b32[1] ^= A.b32[1]; /* the block outputs
    }
    /* Process whole bytes in the last block */
   n = 0;
    while( length >=8 )
    {
        A.b8[n++] ^= *data++;
       length -= 8;
    }
    /* Now add the direction bit to the input bit stream
     * If length (which holds the # of data bits in the *
     * last byte) is non-zero we add it in, otherwise
     * it has to start a new byte.
    if( length )
    {
        i = *data;
       if( dir )
          i |= FinalBit[length];
    }
    else
       i = dir ? 0x80 : 0;
    A.b8[n++] ^= (u8)i;
    /* Now add in the final '1' bit. The problem here *
     * is if the message length happens to be n*64-1.
     * If so we need to process this block and then
     * create a new input block of 0x8000000000000000. \ \ */
    if( (length==7) && (n==8 ) ) /* then we've filled the block */
    {
       Kasumi( A.b8 );
       B.b32[0] ^= A.b32[0]; /* running XOR across */
B.b32[1] ^= A.b32[1]; /* the block outputs */
       A.b8[0] ^{=} 0x80;
                                  /* toggle first bit */
        i = 0x80;
```

}

20

```
n = 1;
   }
   élse
   {
       if( length == 7 ) /* we finished off the last byte */
   A.b8[n] ^= 0x80; /* so start a new one.... */

      else
          A.b8[n-1] ^= FinalBit[length+1];
   }
   Kasumi( A.b8 );
   B.b32[0] ^= A.b32[0]; /* running XOR across */
B.b32[1] ^= A.b32[1]; /* the block outputs */
   /* Final step is to KASUMI what we have using the \quad *
                                                   */
   * key XORd with 0xAAAA.....
   for( n=0; n<16; ++n )</pre>
     ModKey[n] = (u8)*key++ ^ 0xAA;
   KeySchedule( ModKey );
   Kasumi( B.b8 );
   /* We return the left-most 32-bits of the result */
  for( n=0; n<4; ++n )</pre>
     mac_i[n] = B.b8[n];
  return( mac_i );
/*_____
* end of f9.c
*-----*/
```

Annex 3 (informative): Change history

	Change history						
Date	TSG #	TSG Doc.	CR	Rev	Subject/Comment	Old	New
12-1999	-	-	-	-	ETSI SAGE Publication (restricted)	-	SAGE v1.0
05-2000	-	-	-	-	ETSI SAGE update: Small change to sample code (16-bit portability issue)	SAGE v1.0	SAGE v1.1
09-2000	-	-	-	-	ETSI SAGE update: Small change to sample f9 code (boundary condition)	SAGE v1.1	SAGE v1.2
09-2000	SA_07				Approved by TSG SA and placed under change control	SAGE v1.2	3.1.0
07-2001	-	-	-	-	Word version received: Re-formatted into 3GPP TS format (MCC) No technical change from version 3.1.0.	3.1.0	3.1.1
08-2001	-				Addition of Mitsubishi IPR information in Foreword and correction of reference titles. No technical change from version 3.1.0.	3.1.1	3.1.2

History

	Document history				
V3.1.2	V3.1.2August 2001Publication				