## ETSI TS 133 535 V17.8.0 (2023-04)



## 5G;

Authentication and Key Management for Applications (AKMA) based on 3GPP credentials in the 5G System (5GS) (3GPP TS 33.535 version 17.8.0 Release 17)



# Reference RTS/TSGS-0333535h80 Keywords 5G

#### **ETSI**

650 Route des Lucioles F-06921 Sophia Antipolis Cedex - FRANCE

Tel.: +33 4 92 94 42 00 Fax: +33 4 93 65 47 16

Siret N° 348 623 562 00017 - APE 7112B Association à but non lucratif enregistrée à la Sous-Préfecture de Grasse (06) N° w061004871

#### Important notice

The present document can be downloaded from: https://www.etsi.org/standards-search

The present document may be made available in electronic versions and/or in print. The content of any electronic and/or print versions of the present document shall not be modified without the prior written authorization of ETSI. In case of any existing or perceived difference in contents between such versions and/or in print, the prevailing version of an ETSI deliverable is the one made publicly available in PDF format at <a href="https://www.etsi.org/deliver">www.etsi.org/deliver</a>.

Users of the present document should be aware that the document may be subject to revision or change of status.

Information on the current status of this and other ETSI documents is available at <a href="https://portal.etsi.org/TB/ETSIDeliverableStatus.aspx">https://portal.etsi.org/TB/ETSIDeliverableStatus.aspx</a>

If you find errors in the present document, please send your comment to one of the following services: https://portal.etsi.org/People/CommiteeSupportStaff.aspx

If you find a security vulnerability in the present document, please report it through our Coordinated Vulnerability Disclosure Program:

<a href="https://www.etsi.org/standards/coordinated-vulnerability-disclosure">https://www.etsi.org/standards/coordinated-vulnerability-disclosure</a>

#### Notice of disclaimer & limitation of liability

The information provided in the present deliverable is directed solely to professionals who have the appropriate degree of experience to understand and interpret its content in accordance with generally accepted engineering or other professional standard and applicable regulations.

No recommendation as to products and services or vendors is made or should be implied.

No representation or warranty is made that this deliverable is technically accurate or sufficient or conforms to any law and/or governmental rule and/or regulation and further, no representation or warranty is made of merchantability or fitness for any particular purpose or against infringement of intellectual property rights.

In no event shall ETSI be held liable for loss of profits or any other incidental or consequential damages.

Any software contained in this deliverable is provided "AS IS" with no warranties, express or implied, including but not limited to, the warranties of merchantability, fitness for a particular purpose and non-infringement of intellectual property rights and ETSI shall not be held liable in any event for any damages whatsoever (including, without limitation, damages for loss of profits, business interruption, loss of information, or any other pecuniary loss) arising out of or related to the use of or inability to use the software.

#### **Copyright Notification**

No part may be reproduced or utilized in any form or by any means, electronic or mechanical, including photocopying and microfilm except as authorized by written permission of ETSI.

The content of the PDF version shall not be modified without the written authorization of ETSI.

The copyright and the foregoing restriction extend to reproduction in all media.

© ETSI 2023. All rights reserved.

## Intellectual Property Rights

#### **Essential patents**

IPRs essential or potentially essential to normative deliverables may have been declared to ETSI. The declarations pertaining to these essential IPRs, if any, are publicly available for **ETSI members and non-members**, and can be found in ETSI SR 000 314: "Intellectual Property Rights (IPRs); Essential, or potentially Essential, IPRs notified to ETSI in respect of ETSI standards", which is available from the ETSI Secretariat. Latest updates are available on the ETSI Web server (https://ipr.etsi.org/).

Pursuant to the ETSI Directives including the ETSI IPR Policy, no investigation regarding the essentiality of IPRs, including IPR searches, has been carried out by ETSI. No guarantee can be given as to the existence of other IPRs not referenced in ETSI SR 000 314 (or the updates on the ETSI Web server) which are, or may be, or may become, essential to the present document.

#### **Trademarks**

The present document may include trademarks and/or tradenames which are asserted and/or registered by their owners. ETSI claims no ownership of these except for any which are indicated as being the property of ETSI, and conveys no right to use or reproduce any trademark and/or tradename. Mention of those trademarks in the present document does not constitute an endorsement by ETSI of products, services or organizations associated with those trademarks.

**DECT**<sup>TM</sup>, **PLUGTESTS**<sup>TM</sup>, **UMTS**<sup>TM</sup> and the ETSI logo are trademarks of ETSI registered for the benefit of its Members. **3GPP**<sup>TM</sup> and **LTE**<sup>TM</sup> are trademarks of ETSI registered for the benefit of its Members and of the 3GPP Organizational Partners. **oneM2M**<sup>TM</sup> logo is a trademark of ETSI registered for the benefit of its Members and of the oneM2M Partners. **GSM**<sup>®</sup> and the GSM logo are trademarks registered and owned by the GSM Association.

## **Legal Notice**

This Technical Specification (TS) has been produced by ETSI 3rd Generation Partnership Project (3GPP).

The present document may refer to technical specifications or reports using their 3GPP identities. These shall be interpreted as being references to the corresponding ETSI deliverables.

The cross reference between 3GPP and ETSI identities can be found under <a href="https://webapp.etsi.org/key/queryform.asp">https://webapp.etsi.org/key/queryform.asp</a>.

## Modal verbs terminology

In the present document "shall", "shall not", "should", "should not", "may", "need not", "will", "will not", "can" and "cannot" are to be interpreted as described in clause 3.2 of the <u>ETSI Drafting Rules</u> (Verbal forms for the expression of provisions).

"must" and "must not" are NOT allowed in ETSI deliverables except when used in direct citation.

## Contents

Intell	ectual Property Rights	2
Legal	1 Notice	2
Moda	al verbs terminology	2
Forev	word	5
1	Scope	7
2	References	7
3	Definitions of terms, symbols and abbreviations	7
3.1	Terms	
3.2	Symbols	7
3.3	Abbreviations	8
4	Architecture for AKMA	
4.1	Reference model	
4.2	Network elements	
4.2.1	AAnF	
4.2.2	AF	
4.2.3	NEF	
4.2.4	AUSF	
4.2.5	UDM	
4.3	AKMA Service Based Interfaces(SBIs)	
4.3.0	General	
4.3.1	Void	
4.4	Security requirements and principles for AKMA	
4.4.0	General	
4.4.1	Requirements on Ua* reference point	
4.4.2	Requirements on AKMA Key Identifier (A-KID)	
4.4.3	Requirements on the UE	
4.5	AKMA reference points	
5	Key management	11
5.1	AKMA key hierarchy	11
5.2	AKMA key lifetimes	12
6	AKMA Procedures	12
6.1	Deriving AKMA key after primary authentication	12
6.2	Deriving AKMA Application Key for a specific AF	14
6.2.1	AAnF response with UE Identity	14
6.2.2	AAnF response without UE Identity	15
6.3	AKMA Application Key request via NEF	15
6.4	AKMA key change	16
6.4.1	K <sub>AKMA</sub> re-keying	16
6.4.2	K <sub>AF</sub> re-keying	17
6.4.3	K <sub>AF</sub> refresh	17
6.5	Initiation of AKMA	17
6.6	AAnF AKMA context removal	17
6.6.1	General	17
6.7	AAnF Discovery and Selection	18
7	Security related services	
7.1	Services provided by AAnF	
7.1.1	General	
7.1.2	Naanf_AKMA_AnchorKey_Register service operation	
7.1.3	Naanf_AKMA_ApplicationKey_Get service operation	
7.1.4	Naanf_AKMA_Context_Remove operation	
7.1.5	Naanf_AKMA_ApplicationKey_ AnonUser_Getservice operation	
7.2	Void	20

7.3	Services provided by NEF	20
7.3.1	General	20
7.3.2	Nnef_AKMA_ApplicationKey_Get service operation	20
7.4	Services provided by UDM	
Anne	ex A (normative): Key derivation functions	21
A.1	KDF interface and input parameter construction	21
A.1.1		
A.1.2	FC value allocations	21
A.2	K <sub>AKMA</sub> derivation function	21
A.3	A-TID derivation function	21
A.4	K <sub>AF</sub> derivation function	22
B.1	TLS based protocols	23
B.1.1	General	
B.1.2	Shared key-based UE authentication with certificate-based AF authentication	
B.1.2.	·	
B.1.2.2	2 Procedures	23
B.1.3		
B.1.3.	1 General	23
B.1.3.2	2 Procedures	24
B.1.3.2	2.1 Procedures for TLS 1.2	24
B.1.3.2	2.2 Procedures for TLS 1.3	24
Anne	ex C (informative): Change history	25
Histor	ory	

### **Foreword**

This Technical Specification has been produced by the 3rd Generation Partnership Project (3GPP).

The contents of the present document are subject to continuing work within the TSG and may change following formal TSG approval. Should the TSG modify the contents of the present document, it will be re-released by the TSG with an identifying change of release date and an increase in version number as follows:

Version x.y.z

where:

- x the first digit:
  - 1 presented to TSG for information;
  - 2 presented to TSG for approval;
  - 3 or greater indicates TSG approved document under change control.
- y the second digit is incremented for all changes of substance, i.e. technical enhancements, corrections, updates, etc.
- z the third digit is incremented when editorial only changes have been incorporated in the document.

In the present document, modal verbs have the following meanings:

shall indicates a mandatory requirement to do somethingshall not indicates an interdiction (prohibition) to do something

The constructions "shall" and "shall not" are confined to the context of normative provisions, and do not appear in Technical Reports.

The constructions "must" and "must not" are not used as substitutes for "shall" and "shall not". Their use is avoided insofar as possible, and they are not used in a normative context except in a direct citation from an external, referenced, non-3GPP document, or so as to maintain continuity of style when extending or modifying the provisions of such a referenced document.

**should** indicates a recommendation to do something

**should not** indicates a recommendation not to do something

**may** indicates permission to do something

**need not** indicates permission not to do something

The construction "may not" is ambiguous and is not used in normative elements. The unambiguous constructions "might not" or "shall not" are used instead, depending upon the meaning intended.

can indicates that something is possiblecannot indicates that something is impossible

The constructions "can" and "cannot" are not substitutes for "may" and "need not".

will indicates that something is certain or expected to happen as a result of action taken by an agency

the behaviour of which is outside the scope of the present document

will not indicates that something is certain or expected not to happen as a result of action taken by an

agency the behaviour of which is outside the scope of the present document

might indicates a likelihood that something will happen as a result of action taken by some agency the

behaviour of which is outside the scope of the present document

might not indicates a likelihood that something will not happen as a result of action taken by some agency

the behaviour of which is outside the scope of the present document

In addition:

is (or any other verb in the indicative mood) indicates a statement of fact

is not (or any other negative verb in the indicative mood) indicates a statement of fact

The constructions "is" and "is not" do not indicate requirements.

## 1 Scope

The present document specifies the security features and mechanisms to support authentication and key management aspects for applications based on subscription credential(s) in 5G system as defined in TS 33.501 [2].

### 2 References

The following documents contain provisions which, through reference in this text, constitute provisions of the present document.

- References are either specific (identified by date of publication, edition number, version number, etc.) or non-specific.
- For a specific reference, subsequent revisions do not apply.
- For a non-specific reference, the latest version applies. In the case of a reference to a 3GPP document (including a GSM document), a non-specific reference implicitly refers to the latest version of that document *in the same Release as the present document*.
- 3GPP TR 21.905: "Vocabulary for 3GPP Specifications". [1] [2] 3GPP TS 33.501: "Security architecture and procedures for 5G system". 3GPP TS 23.501: "System Architecture for the 5G System". [3] [4] 3GPP TS 33.220: "Generic Authentication Architecture (GAA); Generic Bootstrapping Architecture (GBA)". [5] 3GPP TS 23.222: "Common API Framework for 3GPP Northbound APIs". [6] IETF RFC 7542: "The Network Access Identifier". 3GPP TS 33.222: "Generic Authentication Architecture (GAA); Access to network application [7] functions using HypertextTransfer Protocol over Transport Layer Security (HTTPS)". Void [8] [9] 3GPP TS 23.003: "Numbering, addressing and identification". [10] IETF RFC 7231: "Hypertext Transfer Protocol (HTTP/1.1): Semantics and Content". [11] 3GPP TS 29.503: "5G System; Unified Data Management Services ".

## 3 Definitions of terms, symbols and abbreviations

#### 3.1 Terms

For the purposes of the present document, the terms given in TR 21.905 [1] and the following apply. A term defined in the present document takes precedence over the definition of the same term, if any, in 3GPP TR 21.905 [1].

**AKMA subscription data:** The data in the home operator's network indicating whether or not the subscriber is allowed to use AKMA.

**AKMA context:** A set of parameters stored in AAnF, including SUPI, K<sub>AKMA</sub> and A-KID.

## 3.2 Symbols

Void.

#### 3.3 Abbreviations

For the purposes of the present document, the abbreviations given in 3GPP TR 21.905 [1] and the following apply. An abbreviation defined in the present document takes precedence over the definition of the same abbreviation, if any, in 3GPP TR 21.905 [1].

A-KID AKMA Key IDentifier A-TID AKMA Temporary UE IDentifier AAnF **AKMA** Anchor Function AF **Application Function** AF ID AF Identifier **AKMA** Authentication and Key Management for Applications **AMF** Access and Mobility Management Function **AUSF AUthentication Server Function**  $K_{AF}$ **AKMA Application Key AKMA** Anchor Key  $K_{AKMA}$ KDF **Key Derivation Function NEF Network Exposure Function** Routing InDicator **RID UDM** Unified Data Management

### 4 Architecture for AKMA

#### 4.1 Reference model

Figure 4.1-1 shows a fundamental network model of AKMA, as well as the interfaces between them.

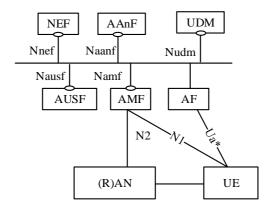


Figure 4.1-1: Fundamental Network Model for AKMA

NOTE: Figure 4.1-1 shows the case where AAnF is deployed as a standalone function. Deployments can choose to collocate AAnF with AUSF or with NEF according to operators' deployment scenarios.

Figure 4.1-2 shows the AKMA architecture using the reference point representation.

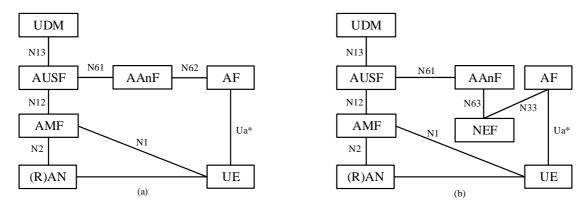


Figure 4.1-2: AKMA Architecture in reference point representation for (a) internal AFs and (b) external AFs

The AKMA service requires a new logical entity, called the AKMA Anchor Function (AAnF).

#### 4.2 Network elements

#### 4.2.1 AAnF

The AAnF is the anchor function in the HPLMN. The AAnF stores the AKMA Anchor Key ( $K_{AKMA}$ ) and SUPI for AKMA service, which is received from the AUSF after the UE completes a successful 5G primary authentication. The AAnF also generates the key material to be used between the UE and the Application Function (AF) and maintains UE AKMA contexts. The AAnF sends SUPI of the UE to AF located inside the operator's network according to the AF request or sends to NEF.

#### 4.2.2 AF

The AF is defined in TS 23.501 [3] with additional functions:

- AF with the AKMA service enabling requests for AKMA Application Key, called  $K_{AF}$ , from the AAnF using A-KID.
- AF shall be authenticated and authorized by the operator network before providing the K<sub>AF</sub> to the AF.
- The AF located inside the operator's network performs the AAnF selection.

#### 4.2.3 NEF

The NEF is defined in TS 23.501 [3] with additional functions:

- The NEF enables and authorizes the external AF assessing AKMA service and forwards the request towards the AAnF.
- The NEF performs the AAnF selection.

#### 4.2.4 AUSF

The AUSF is defined in TS 23.501 [3] with additional functions:

- AUSF provides the SUPI and AKMA key material (A-KID, K<sub>AKMA</sub>) of the UE to the AAnF.
- AUSF performs the AAnF selection.

#### 4.2.5 UDM

The UDM is defined in TS 23.501 [3] with the additional functions:

- UDM stores AKMA subscription data of the subscriber.

## 4.3 AKMA Service Based Interfaces(SBIs)

#### 4.3.0 General

The following interfaces are involved in AKMA network architecture:

- **Nnef:** Service-based interface exhibited by NEF.
- **Nudm:** Service-based interface exhibited by UDM.

NOTE 1: UDM services related to AKMA service are defined in TS 33.501 [2] clause 14.2.2.

- Naanf: Service-based interface exhibited by AAnF.

The AAnF interacts with the AUSF and the AF using Service-based Interfaces. When the AF is located in the operator's network, the AAnF shall use Service-Based Interface to communicate with the AF directly. When the AF is located outside the operator's network, the NEF shall be used to exchange the messages between the AF and the AAnF.

#### 4.3.1 Void

## 4.4 Security requirements and principles for AKMA

#### 4.4.0 General

The following security requirements are applicable to AKMA:

- AKMA shall reuse the same UE subscription and the same credentials used for 5G access.
- AKMA shall reuse the 5G primary authentication procedure and methods specified in TS 33.501 [2] for the sake of implicit authentication for AKMA services.
- The SBA interface between the AAnF and the AUSF shall be confidentiality, integrity and replay protected.
- The SBA interface between AAnF and AF/NEF shall be confidentiality, integrity and replay protected.
- The AKMA Application Key (K<sub>AF</sub>) shall be provided with a maximum lifetime.

NOTE: Roaming aspects are not considered in the present document.

## 4.4.1 Requirements on Ua\* reference point

The Ua\* reference point is application specific. The generic requirements for Ua\* are:

- Ua\* protocol shall be able to carry AKMA Key Identifier (A-KID).
- The UE and the AKMA AF shall be able to secure the reference point Ua\* using the AKMA Application Key derived from the AKMA Anchor Key.

NOTE 1: The exact method of securing the reference point Ua\* depends on the application protocol used over reference point Ua\*.

NOTE 2: Void

The Ua\* protocol shall be able to handle the expiration of K<sub>AF</sub>.

#### 4.4.2 Requirements on AKMA Key Identifier (A-KID)

Requirements for AKMA Key Identifier (A-KID) are:

- A-KID shall be globally unique.
- A-KID shall be usable as a key identifier in protocols used in the reference point Ua\*.
- AKMA AF shall be able to identify the AAnF serving the UE from the A-KID.

#### 4.4.3 Requirements on the UE

The requirements on the UE are:

- Applications on the UE shall not be able to get access to  $K_{\mbox{\scriptsize AKMA}}$ .
- An application on the UE shall only get the K<sub>AF</sub> keys related to specific AF Identifiers (AF\_IDs) that the application is authorized to get.
- An application on the UE shall not be able to get access to the KAF keys that belong to other applications.

NOTE: How these requirements are satisfied is out of scope of 3GPP.

## 4.5 AKMA reference points

The AKMA architecture reuses the following reference point from the 5GC for the execution of the primary authentication procedure:

- **N1:** Reference point between the UE and the AMF.
- **N2:** Reference point between the (R)AN and the AMF.
- N12: Reference point between AMF and AUSF.
- N13: Reference point between the UDM and the AUSF.
- **N33:** Reference point between NEF and an external AF.

The AKMA architecture defines the following reference points:

- **N61**: Reference point between the AAnF and the AUSF.
- N62: Reference point between the AAnF and an internal AF.
- N63: Reference point between the AAnF and NEF.
- Ua\*: Reference point between the UE and an AF.

NOTE: The reference point Ua\* carries the application protocol, which is secured using the key material agreed between UE and AAnF as a result of successful AKMA procedures.

## 5 Key management

## 5.1 AKMA key hierarchy

The key hierarchy (see Figure 5.1-1) includes the following keys:  $K_{AUSF}$ ,  $K_{AKMA}$ ,  $K_{AF}$ .  $K_{AUSF}$  is generated by AUSF as specified in clause 6.1 of TS 33.501 [2].

Keys for AAnF:

- K<sub>AKMA</sub> is a key derived by ME and AUSF from K<sub>AUSF</sub>.

Keys for AF:

- K<sub>AF</sub> is a key derived by ME and AAnF from K<sub>AKMA</sub>.

K<sub>AKMA</sub> and K<sub>AF</sub> are derived according to the procedures of clauses 6.1 and 6.2.

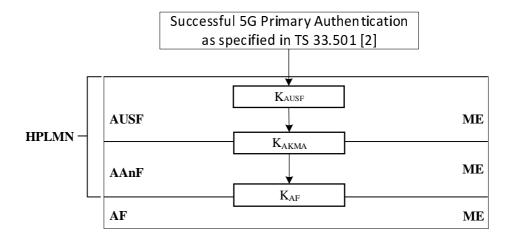


Figure 5.1-1: AKMA Key Hierarchy

## 5.2 AKMA key lifetimes

The  $K_{AKMA}$  and A-KID are valid until the next successful primary authentication is performed (implicit lifetime), in which case the  $K_{AKMA}$  and A-KID are replaced.

AKMA Application Keys  $K_{AF}$  shall use explicit lifetimes based on the operator's policy. The lifetime of  $K_{AF}$  shall be sent by the AAnF as described in clauses 6.2 and 6.3. In case that a new AKMA Anchor Key  $K_{AKMA}$  is established, the AKMA Application Key  $K_{AF}$  can continue to be used for the duration of the current application session or until its lifetime expires, whichever comes first. When the  $K_{AF}$  lifetime expires, a new AKMA Application Key is established based on the current AKMA Anchor Key  $K_{AKMA}$ .

NOTE: When the  $K_{AF}$  lifetime expires and the  $K_{AKMA}$  has not changed in AAnF, according to the Annex A.4, the AKMA Application Key which is established based on the current AKMA Anchor Key  $K_{AKMA}$  is not a new one.

## 6 AKMA Procedures

## 6.1 Deriving AKMA key after primary authentication

There is no separate authentication of the UE to support AKMA functionality. Instead, AKMA reuses the 5G primary authentication procedure executed e.g. during the UE Registration to authenticate the UE. A successful 5G primary authentication results in  $K_{AUSF}$  being stored at the AUSF and the UE. Figure 6.1-1 shows the procedure to derive  $K_{AKMA}$  after a successful primary authentication.

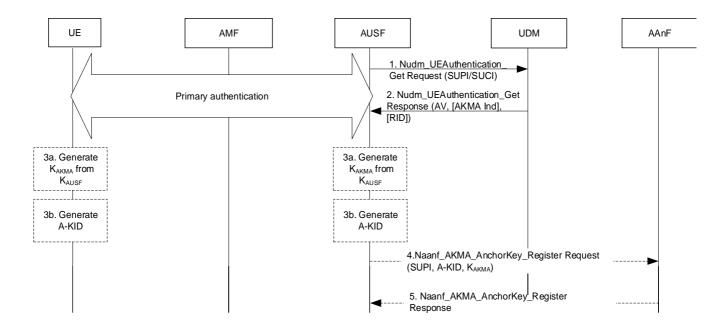


Figure 6.1-1: Deriving KAKMA after primary authentication

- During the primary authentication procedure, the AUSF interacts with the UDM in order to fetch authentication information such as subscription credentials (e.g. AKA Authentication vectors) and the authentication method using the Nudm\_UEAuthentication\_Get Request service operation.
- 2) In the response, the UDM may also indicate to the AUSF whether the AKMA Anchor key needs to be generated for the UE. If the AKMA indication is included, the UDM shall also include the RID of the UE.
- 3) If the AUSF receives the AKMA indication from the UDM, the AUSF shall store the  $K_{AUSF}$  and generate the AKMA Anchor Key ( $K_{AKMA}$ ) and the A-KID from  $K_{AUSF}$  after the primary authentication procedure is successfully completed.
  - The UE shall generate the AKMA Anchor Key ( $K_{AKMA}$ ) and the A-KID from the  $K_{AUSF}$  before initiating communication with an AKMA Application Function.
- 4) After AKMA key material is generated, the AUSF selects the AAnF as defined in clause 6.7, and shall send the generated A-KID and K<sub>AKMA</sub> to the AAnF together with the SUPI of the UE using the Naanf\_AKMA\_KeyRegistration Request service operation. The AAnF shall store the latest information sent by the AUSF.
- NOTE 1: The AUSF need not store any AKMA key material after delivery to the AAnF.
- NOTE 1a: When re-authentication runs, the AUSF generates a new A-KID, and a new  $K_{AKMA}$  and sends the new generated A-KID and  $K_{AKMA}$  to the AAnF. After receiving the new generated A-KID and  $K_{AKMA}$ , the AAnF deletes the old A-KID and  $K_{AKMA}$  and stores the new generated A-KID and  $K_{AKMA}$ .
- 5) The AAnF sends the response to the AUSF using the Naanf\_AKMA\_AnchorKey\_Register Response service operation.

A-KID identifies the K<sub>AKMA</sub> key of the UE.

A-KID shall be in NAI format as specified in clause 2.2 of IETF RFC 7542 [6], i.e. username@realm. The username part shall include the RID and the A-TID (AKMA Temporary UE Identifier), and the realm part shall include Home Network Identifier.

The A-TID shall be derived from K<sub>AUSF</sub> as specified in Annex A.3.

The AUSF shall use the RID received from the UDM as described in step 2 to derive A-KID.

NOTE 2: The chance of A-TID collision is not zero but practically low as the A-TID derivation is based on KDF specified in Annex B of TS 33.220 [4]. The detection of A-TID collision as well as potential handling of collision is not addressed in the present document.

 $K_{AKMA}$  shall be derived from  $K_{AUSF}$  as specified in Annex A.2. Since  $K_{AKMA}$  and A-TID in A-KID are both derived from  $K_{AUSF}$  based on primary authentication run, the  $K_{AKMA}$  and A-KID can only be refreshed by a new successful primary authentication.

## 6.2 Deriving AKMA Application Key for a specific AF

### 6.2.1 AAnF response with UE Identity

Figure 6.2-1 shows the procedure used by the AF to request application function specific AKMA keys from the AAnF, when the AF is located inside the operator's network.

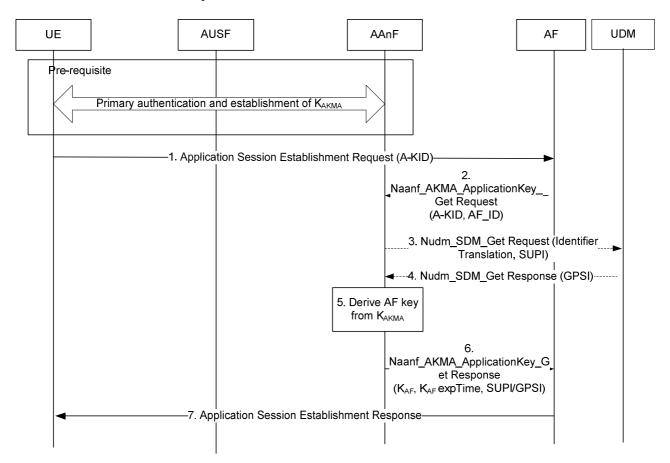


Figure 6.2-1: KAF generation from KAKMA

Before communication between the UE and the AKMA AF can start, the UE and the AKMA AF need to know whether to use AKMA. This knowledge is implicit to the specific application on the UE and the AKMA AF or indicated by the AKMA AF to the UE (see clause 6.5).

- 1. The UE shall generate the AKMA Anchor Key (K<sub>AKMA</sub>) and the A-KID from the K<sub>AUSF</sub> before initiating communication with an AKMA Application Function. When the UE initiates communication with the AKMA AF, it shall include the derived A-KID (see clause 6.1) in the Application Session Establishment Request message. The UE may derive K<sub>AF</sub> before sending the message or afterwards.
- 2. If the AF does not have an active context associated with the A-KID, then the AF selects the AAnF as defined in clause 6.7, and sends a Naanf\_AKMA\_ApplicationKey\_Get request to AAnF with the A-KID to request the K<sub>AF</sub> for the UE. The AF also includes its identity (AF\_ID) in the request.

- AF\_ID consists of the FQDN of the AF and the Ua\* security protocol identifier (see Annex A.4). The latter parameter identifies the security protocol that the AF will use with the UE.
- The AAnF shall check whether the AAnF can provide the service to the AF based on the configured local policy or based on the authorization information available in the signalling (i.e., Oauth2.0 token). If it succeeds, the following procedures are executed. Otherwise, the AAnF shall reject the procedure.
- The AAnF shall verify whether the subscriber is authorized to use AKMA based on the presence of the UE specific  $K_{AKMA}$  key identified by the A-KID.
  - If  $K_{AKMA}$  is present in AAnF, the AAnF shall continue with step 3.
  - If K<sub>AKMA</sub> is not present in the AAnF, the AAnF shall continue with step 4 with an error response.
- 3. Once receiving the request from the AF, if the AAnF determines this specific AF needs GPSI, according to its local policy, the AAnF sends a Nudm\_SDM\_Get Request to the UDM to fetch the GPSI of the UE. If the specific AF does not need GPSI, the AAnF shall continue with step 5.
- 4. The UDM responds with the GPSI of the UE. The AAnF shall store the received GPSI as part of UE's AKMA context.
- 5. The AAnF derives the AKMA Application Key (KAF) from KAKMA if it does not already have KAF.
  - The key derivation of K<sub>AF</sub> shall be performed as specified in Annex A.4.
- 6. The AAnF sends Naanf\_AKMA\_ApplicationKey\_Get response to the AF with SUPI, K<sub>AF</sub> and the K<sub>AF</sub> expiration time. Whether to send SUPI or GPSI is determined by AAnF based on the local policy.
- 7. The AF sends the Application Session Establishment Response to the UE. If the information in step 4 indicates failure of AKMA key request, the AF shall reject the Application Session Establishment by including a failure cause. Afterwards, UE may trigger a new Application Session Establishment request with the latest A-KID to the AKMA AF.

## 6.2.2 AAnF response without UE Identity

In some scenarios, anonymous user access to the AF is desirable (e.g., UE identification is not required at the AF). For allowing such anonymous user access to the AF, the procedure detailed in clause 6.2.1 of the present document is used with the following changes:

- in step 2, instead of Naanf\_AKMA\_ApplicationKey\_Get request, Naanf\_AKMA\_ApplicationKey\_AnonUser\_Get request is used by the AF; and
- in step 4, the AAnF sends Naanf\_AKMA\_ApplicationKey\_AnonUser\_Get response to the AF with K<sub>AF</sub> and the K<sub>AF</sub> expiration time.

The A-KID functions as a temporary user identifier.

## 6.3 AKMA Application Key request via NEF

Figure 6.3-1 shows the procedure used by the AF to request  $K_{AF}$  from the AAnF via NEF, when the AF is located outside the operator's network.

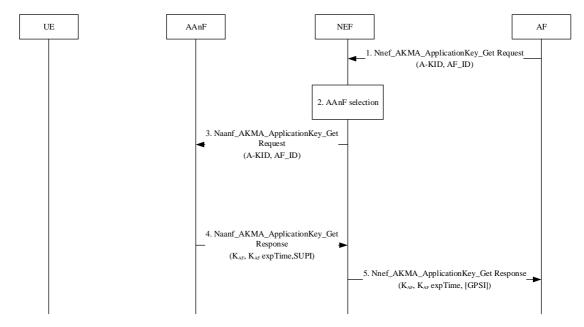


Figure 6.3-1: AKMA Application Key request via NEF

1. When the AF is about to request AKMA Application Key for the UE from the AAnF, e.g. when UE initiates application session establishment request as in clause 6.2.1, the AF discovers the HPLMN of the UE based on the A-KID and sends the request towards the AAnF via NEF service API. The request shall include the A-KID and the AF\_ID and optionally UE Id not needed indication.

NOTE: In the case of architecture without CAPIF support, the AF is locally configured with the API termination points for the service. In the case of architecture with CAPIF support, the AF obtains the service API information from the CAPIF core function via the Availability of service APIs event notification or Service Discover Response as specified in TS 23.222 [5].

- 2. If the AF is authorized by the NEF to request K<sub>AF</sub>, including the authorization after verification of the AF\_ID in step 1, the NEF discovers and selects an AAnF as defined in clause 6.7.
- 3. The NEF sends a Naanf\_AKMA\_ApplicationKey\_Get request to the selected AAnF with the A-KID to request the KAF for the UE.

The AAnF shall process the request in the same way as specified in clause 6.2.1 with following changes:

If K<sub>AKMA</sub> is present in AAnF, the AAnF shall continue with step 4 in this clause.

If K<sub>AKMA</sub> is not present in the AAnF, the AAnF shall continue with step 5 in this clause with an error response.

- 4. The AAnF generates the K<sub>AF</sub> as specified in clause 6.2.1 and sends the response to the NEF with the K<sub>AF</sub>, the K<sub>AF</sub> expiration time (K<sub>AF</sub> exptime) and SUPI.
- 5. The NEF forwards the response to the AF with the K<sub>AF</sub>, the K<sub>AF</sub> expiration time (K<sub>AF</sub> exptime) and optionally GPSI (external ID). Based on local policy, the NEF uses the Nudm\_SubscriberDataManagement service which is specified in TS 29.503[11] to translate SUPI to GPSI (external ID) and optionally include GPSI (external ID) in the response. If UE Id not needed indication is received in the incoming request, the NEF shall not provide the GPSI (external ID) to AF. The NEF shall not send the SUPI to the AF.

## 6.4 AKMA key change

## 6.4.1 Kakma re-keying

K<sub>AKMA</sub> shall be re-keyed by running a successful primary authentication as described in clause 6.1.

#### 6.4.2 K<sub>AF</sub> re-keying

The  $K_{AF}$  re-keying depends on the lifetime of the  $K_{AF}$  and may be trigged by the AF, which means that when a new  $K_{AKMA}$  is derived, the  $K_{AF}$  will not be re-keyed automatically.

When the lifetime of  $K_{AF}$  expires, the AF may reject UE's access to the AF or refresh the  $K_{AF}$  as described in clause 6.4.3 based on its policy. If the AF chooses to reject UE's access, the AF may provide a cause indicating that the KAF has expired via Ua\* protocol specific means so that the UE can take appropriate action. If therehas been a change of  $K_{AUSF}$  (e.g., due to a successful run of primary authentication), the UE may re-try accessing the AF by using the A-KID derived from the new  $K_{AUSF}$ .

#### 6.4.3 KAF refresh

There is no support for an explicit  $K_{AF}$  refresh procedure in this document. If a primary authentication does not take place, the  $K_{AUSF}$ ,  $K_{AKMA}$  and  $K_{AF}$  remain unchanged since the latest primary authentication.

 $Ua^*$  protocol may support refresh of derived session keys from  $K_{AF}$ . If the  $Ua^*$  protocol supports the refresh of derived session keys from  $K_{AF}$ , the AF may refresh the  $K_{AF}$  at any time using the  $Ua^*$  protocol.

NOTE: How a fresh key is derived for AKMA is up to Ua\* protocol implementation.

#### 6.5 Initiation of AKMA

In case when the UE does not know to use AKMA for a service, then the following procedure shown in figure 6.5-1 applies.

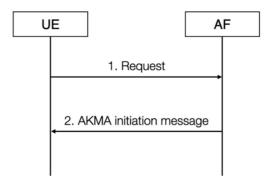


Figure 6.5-1: Initiation of AKMA

- 1. The UE may start communication over reference point Ua\* with the AF with or without any AKMA-related parameters.
- 2. If the AF requires the use of shared keys obtained by means of the AKMA, but the request from UE does not include AKMA-related parameters, the AF replies with an AKMA initiation message. The form of this initiation message may depend on the particular reference point Ua\*.

In case the UE knows to use AKMA for a service, then it directly initiates the procedure in clause 6.2.

#### 6.6 AAnF AKMA context removal

#### 6.6.1 General

This procedure is used to remove the AKMA context in the AAnF. NF consumers may initiate this procedure due to local policy.

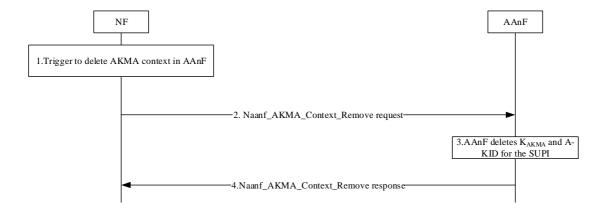


Figure 6.6.1-1: AAnF AKMA context removal procedure

- 1. NF initiates an AAnF AKMA context removal procedure to delete the AKMA context in AAnF.
- $2.\ NF\ discovers\ the\ AAnF\ of\ the\ UE,\ as\ specified\ in\ clause\ 6.7\ and\ sends\ a\ Naanf_AKMA\_Context\_Remove\ request\ to\ AAnF\ to\ remove\ AKMA\ context\ for\ the\ UE.$
- 3. AAnF shall delete AKMA Context (e.g. SUPI, A-KID and K<sub>AKMA</sub>) from its local database.
- 4. AAnF sends a Naanf\_AKMA\_Context\_Remove response to NF.

## 6.7 AAnF Discovery and Selection

The NF consumer or the SCP performs AAnF discovery to discover an AAnF instance.

In the case of NF consumer-based discovery and selection, the following applies:

- Internal AFs and the NEF performs AAnF instance selection that handles the AKMA request. The AF/NEF shall utilize the NRF to discover the AAnF instance(s) unless AAnF information is available by other means, e.g. locally configured on the AF/NEF.
- The AUSF performs AAnF selection to allocate an AAnF Instance to send the AKMA key material related to the UE. The AUSF shall utilize the NRF to discover the AAnF instance(s) unless AAnF information is available by other means, e.g. locally configured on the AUSF.
- The NF specified in clause 6.6 performs AAnF instance selection that handles the AKMA request. The NF shall utilize the NRF to discover the AAnF instance(s) unless AAnF information is available by other means, e.g. locally configured on the the NF specified in clause 6.6.

The AAnF selection functionality in NF consumer or in SCP should consider the following factor:

- the UE's Routing Indicator.

NOTE 1: The AF/NEF obtains the Routing Indicator as part of the A-KID in the AKMA request. The AUSF obtains the Routing Indicator within the Nudm\_UEAuthentication\_Get Response from the UDM.

Internal AFs, the NEF and the AUSF shall select the same AAnF set based on the UE's Routing Indicator.

When the UE's Routing Indicator is set to its default value as defined in TS 23.003 [9], the AAnF NF consumer can select any AAnF instance within the home network of the UE.

NOTE 2: In scenarios where multiple sets of AAnFs are deployed, it is left up to implementation how to ensure that the AAnF NF consumers select an AAnF instance within the AAnF set the UE belongs to when the UE's Routing Indicator is set to its default value.

In the case of delegated discovery and selection in SCP, the AAnF NF consumer shall send all available factors to the SCP.

## 7 Security related services

## 7.1 Services provided by AAnF

#### 7.1.1 General

The following table shows the AAnF Services and AAnF Service Operations.

Table 7.1.1-1: List of AAnF Services

Service Name	Service Operations	Operation Semantics	Example Consumer(s)
Naanf_AKMA	AnchorKey_Register	Request/Response	AUSF
	ApplicationKey_Get	Request/Response	AF, NEF
	ApplicationKey_ AnonUser_Get	Request/Response	AF

#### 7.1.2 Naanf\_AKMA\_AnchorKey\_Register service operation

 $\textbf{Service operation name:} \ Naanf\_AKMA\_AnchorKey\_Register.$ 

**Description:** The NF consumer requests the AAnF to store the AKMA related key material.

Input, Required: SUPI, A-KID, KAKMA

Input, Optional: None.Output, Required: None.Output, Optional: None.

## 7.1.3 Naanf\_AKMA\_ApplicationKey\_Get service operation

Service operation name: Naanf\_AKMA\_ApplicationKey\_Get.

**Description:** The NF consumer requests AKMA Application Key and UE ID from the AAnF.

Input, Required: A-KID, AF\_ID

Input, Optional: None.

**Output, Required:** K<sub>AF</sub>, K<sub>AF</sub> expiration time and SUPI or GPSI.

Output, Optional: None.

## 7.1.4 Naanf\_AKMA\_Context\_Remove operation

**Service operation name:** Naanf\_AKMA\_Context\_Remove.

**Description:** The NF consumer requests the AAnF to remove the AKMA related key material.

**Input, Required:** SUPI. **Input, Optional:** None.

Output, Required: None.

Output, Optional: None.

#### 7.1.5 Naanf\_AKMA\_ApplicationKey\_ AnonUser\_Getservice operation

Service operation name: Naanf\_AKMA\_ApplicationKey\_AnonUser\_Get.

**Description:** The NF consumer requests only the AKMA Application Key from the AAnF. This service is for allowing anonymous user access to the AF based on A-KID (i.e., UE identification is not required at the AF). The A-KID functions as a temporary user identifier.

Input, Required: A-KID, AF\_ID

Input, Optional: None.

**Output, Required:** K<sub>AF</sub>, K<sub>AF</sub> expiration time.

Output, Optional: None.

#### 7.2 Void

## 7.3 Services provided by NEF

#### 7.3.1 General

The NEF exposes AKMA Application Key derivation service to the requester NF.

The following table shows the NEF Services and NEF Service Operations related to AKMA service.

Table 7.3.1-1: List of NEF Services

Service Name	Service Operations	Operation Semantics	Example Consumer(s)
Nnef_AKMA	ApplicationKey_Get	Request/Response	AF

## 7.3.2 Nnef\_AKMA\_ApplicationKey\_Get service operation

Service operation name: Nnef\_AKMA\_ApplicationKey\_Get.

**Description:** The NF consumer requests the NEF to provide AF related key material.

Input, Required: A-KID, AF\_ID

Input, Optional: UEID not needed indication.

Output, Required: K<sub>AF</sub>, K<sub>AF</sub> expiration time.

Output, Optional: GPSI (external ID).

## 7.4 Services provided by UDM

UDM services related to AKMA service are defined in TS 33.501 [2] clause 14.2.2.

## Annex A (normative): Key derivation functions

## A.1 KDF interface and input parameter construction

#### A.1.1 General

All key derivations for AKMA shall be performed using the key derivation function (KDF) specified in Annex B.2.2 of TS 33.220 [4].

This clause specifies how to construct the input string, S, and the input key, KEY, for each distinct use of the KDF. Note that "KEY" is denoted "Key" in TS 33.220 [4].

#### A.1.2 FC value allocations

The FC number space used is controlled by TS 33.220 [4], FC values allocated for the present document are in the range of 0x80 - 0x82.

## A.2 K<sub>AKMA</sub> derivation function

When deriving a K<sub>AKMA</sub> from K<sub>AUSF</sub>, the following parameters shall be used to form the input S to the KDF:

- FC = 0x80;
- P0 = "AKMA";
- L0 = length of "AKMA"; (i.e. 0x00 0x04)
- P1 = SUPI;
- L1 = length of SUPI.

The input key KEY shall be the K<sub>AUSF</sub>.

SUPI shall be the same value as parameter P0 in Annex A.7.0 of TS 33.501 [2].

## A.3 A-TID derivation function

When deriving the A-TID from K<sub>AUSF</sub>, the following parameters shall be used to form the input S to the KDF:

- FC = 0x81;
- P0 = "A-TID";
- L0 = length of "A-TID"; (i.e. 0x00 0x05)
- P1 = SUPI;
- L1 = length of SUPI.

The input key KEY shall be  $K_{\text{AUSF}}$ .

SUPI shall be the same value as parameter P0 in Annex A.7.0 of TS 33.501 [2].

## A.4 K<sub>AF</sub> derivation function

When deriving a  $K_{AF}$  from  $K_{AKMA}$ , the following parameters shall be used to form the input S to the KDF:

- FC = 0x82;
- P0 = AF\_ID;
- L0 = length of AF\_ID

The input key KEY shall be K<sub>AKMA</sub>.

AF\_ID is constructed as follows:

 $AF_ID = FQDN$  of the  $AF \parallel Ua^*$  security protocol identifier, where the  $Ua^*$  security protocol identifier is specified as Ua security protocol identifier in Annex H of TS 33.220 [4].

## Annex B (normative): AKMA profiles for Ua\* protocols

## B.1 TLS based protocols

#### B.1.1 General

This annex contains profiles of the share key-based UE authentication with certificate-based AF authentication and the shared key-based mutual authentication between UE and AF that are similar to the ones defined in 3GPP TS 33.222 [7].

## B.1.2 Shared key-based UE authentication with certificate-based AF authentication

#### B.1.2.1 General

The following clause provides the changes needed to adapt the Ua protocol given in clause 5.3 of TS 33.222 [7] to work with a  $K_{AF}$  derived using the AKMA procedures.

#### B.1.2.2 Procedures

The procedures follow those given in clause 5.3.0 of TS 33.222 [7] with the AKMA AF taking the role of the NAF from GBA (see TS 33.220 [4]), with the following changes.

At step 2, if the clients supports AKMA with this protocol then the client shall add the constant string "3gpp-akma" to the "User-Agent" HTTP header as product tokens as specified in IETF RFC 7231 [10].

At step 3, if the AF selects AKMA for deriving the key, then the AF shall include the "3GPP-bootstrapping-akma" within the WWW-Authenticate header field. If the AF has choice between GBA\_Digest (see TS 33.220 [4]) and AKMA keying, then the AF shall select AKMA over GBA\_Digest (see TS 33.222 [7] for similar consideration between GBA methods).

NOTE 1: The choice between AKMA and AKA-based GBA is application dependent.

At step 4, on receiving the response from the AF, the client shall verify that the FQDN in the realm attribute corresponds to the FQDN of the AF it established the TLS connection with. If failure the client shall terminate the TLS connection with the AF.

At step 5 given AKMA has been selected for keying, the client shall send a response with an Authorization header field where Digest is inserted using the A-KID as username. K<sub>AF</sub> shall be used as password in the Digest calculation.

At step 6 given AKMA has been selected for keying, the AF shall verify the value of the password attribute using  $K_{AF}$  retrieved from AAnF using the A-KID received as username attribute in the query. If the AF is not able to obtain the AF-specific key when using AKMA mode, the AF shall respond with an appropriate error message not containing the realm attributes from step 3.

## B.1.3 Shared key-based mutual authentication between UE and AF

#### B.1.3.1 General

The following clause provides the changes needed to adapt the Ua protocol given in clause 5.4 of TS 33.222 [7] to work with a  $K_{AF}$  derived using the AKMA procedures.

#### B.1.3.2 Procedures

#### B.1.3.2.1 Procedures for TLS 1.2

The procedures follow those given in clause 5.4.0.1 of TS 33.222 [7] with the AKMA AF taking the role of the NAF from GBA (see TS 33.220 [4]), with the following changes.

At step 2, the AF shall include a constant string "3GPP-AKMA" is used as PSK-identity hint to indicate that AKMA based keying is supported.

At step 3, the UE may use an AKMA generated key if support was indicated by the AF (even if GBA-based keys were also indicated as supported by the AF). To use AKMA generated key, the UE shall derive the TLS premaster secret from K<sub>AF</sub> and shall send a ClientKeyExchange message including a PSK identity consisting of "3GPP-AKMA" and the A-KID. If the UE has choice between GBA\_Digest (see TS 33.220 [4]) and AKMA keying, then the UE shall select AKMA over GBA\_Digest (see TS 33.222 [7] for similar consideration between GBA methods).

NOTE 1: The choice between AKMA and AKA-based GBA is application dependent.

At step 4, if the AF receives the "3GPP-AKMA" prefix and the A-KID in the ClientKeyExchange messages it fetches the AF specific shared secret ( $K_{AF}$ ) from the AAnF using the A-KID. The AF shall derive the TLS premaster secret from the AF specific key ( $K_{AF}$ ).

#### B.1.3.2.2 Procedures for TLS 1.3

The procedures follow those given in clause 5.4.0.2 of TS 33.222 [7] with the AKMA AF taking the role of the NAF from GBA (see TS 33.220 [4]), with the following changes.

In step 1, the PSK identities in the ClientHello shall include a prefix indicating the PSK-identity name space (i.e. "3GPP-AKMA") and the A-KID to indicate the UE supports keying with AKMA.

In step 2 if the AF is willing to establish a TLS tunnel using PSK authentication with AKMA keys, then the AF shall indicate the index of the AKMA psk identity in the ServerHello message. If the AF has choice between GBA\_Digest (see TS 33.220 [4]) and AKMA keying, then the AF shall select AKMA over GBA\_Digest (see TS 33.222 [7] for similar consideration between GBA methods).

NOTE 1: The choice between AKMA and AKA-based GBA is application dependent.

The UE and NAF shall derive the TLS external PSK from KAF.

# Annex C (informative): Change history

						Change history	
Date	Meeting	TDoc	CR	Rev	Cat	Subject/Comment	New
	0.1.00	00.00004					version
2020-06	SA#88-e	SP-200381				EditHelp review.	1.0.0
2020.07	C A #00 o		-			Presented for information and approval	16.0.0
2020-07	SA#88-e SA#89-e	SP-200708	0001		D	Upgrade to change control version Add Abbreviations to clause 3.3	16.0.0 16.1.0
2020-09	SA#89-e	SP-200708	0001	1	F	Clarifications on error response handling in AKMA process	16.1.0
2020-09	SA#89-e	SP-200708	0009	1	F	Re-authentication in AKMA	16.1.0
2020-09	SA#89-e	SP-200708	0013	I	F	Adding AKMA context description	16.1.0
2020-09	SA#89-e	SP-200708	0020	1	F	Corrections and clarifications to clause 4	16.1.0
2020-09	SA#89-e	SP-200708	0023	1	F	Corrections to AKMA key lifetimes	16.1.0
2020-09	SA#89-e	SP-200708	0024	1	F	Corrections and clarifications to AKMA procedures	16.1.0
2020-09	SA#89-e	SP-200708	0025	1		Assignment of FC values for key derivations	16.1.0
2020-09	SA#89-e	SP-200708	0027	<u> </u>	F	Specification of value of SUPI for key derivations	16.1.0
2020-09	SA#89-e	SP-200708	0032	1	F	AKMA SBA interface clarifications	16.1.0
2020-09	SA#89-e	SP-200708	0034	1		Several clarifications and editorials	16.1.0
2020-12	SA#90e	SP-201006	0043	-	F	Lifetime of KAF expiration	16.2.0
2020-12	SA#90e	SP-201006	0045	_	F	Corrections of clause 6.1	16.2.0
2020-12	SA#90e	SP-201006	0046	-	F	Editorial modifications of AKMA	16.2.0
2020-12	SA#90e	SP-201006	0053	1	F	Update of the reference point interface names of AKMA	16.2.0
2020-12	SA#90e	SP-201006	0047	<u> </u>	F	Adding details of AKMA application key generation in the UE	17.0.0
2021-03	SA#91e	SP-210118	0055	1	В	AAnF checks AKMA service for UE and AF in clause 6.3	17.1.0
2021-03	SA#91e	SP-210118	0056	1	В	Add AAnF selection function to AF	17.1.0
2021-03	SA#91e	SP-210118	0057	1		Add Application Key Get service in clause 7.1	17.1.0
2021-03	SA#91e	SP-210118	0060	1	F	KAF lifetime expiration in clause 5.2	17.1.0
2021-03	SA#91e	SP-210118	0062	1	F	Clarification on A-KID generation	17.1.0
2021-06	SA#92e	SP-210438	0066	2	В	Profiling the GBA TLS protocols for use with AKMA	17.2.0
2021-06	SA#92e	SP-210436	0072	1	F	AAnF AKMA context removal	17.2.0
2021-06	SA#92e	SP-210436	0075	1	D	Add an abbreviation to AKMA	17.2.0
2021-06	SA#92e	SP-210436	0076	1	F	Clarification on AAnF Selection	17.2.0
2021-06	SA#92e	SP-210436	0077	-	F	Editoral Change	17.2.0
2021-06	SA#92e	SP-210436	0079	1	F	AKMA Anchor Function selection clause	17.2.0
2021-06	SA#92e	SP-210436	0081	1	F	AKMA UE aspects	17.2.0
2021-06	SA#92e					Correcting implementation error for CR0076	17.2.1
2021-09	SA#93e	SP-210842	8800	-	F	Update clause 6.1 about Routing identifier	17.3.0
2021-09	SA#93e	SP-210841	0090	1		Add step 4 in annex B.1.2.2	17.3.0
2021-09	SA#93e	SP-210842	0093	1		Clarification on AAnF selection in clause 6.3	17.3.0
2021-12	SA#94e	SP-211374	0098	1	F	Corrections to the TLS with AKMA specification	17.4.0
2021-12	SA#94e	SP-211374	0099	1	В	Adding TLS 1.3 with AKMA keys	17.4.0
2021-12	SA#94e	SP-211373	0101	-	F	Clarification on Kaf lifetime in Clause 5.2	17.4.0
2021-12	SA#94e	SP-211374	0103	1	F	Delete the GBA_Digest in annex B.1.2.2	17.4.0
2021-12	SA#94e	SP-211373	0104	1		Clean up for clause 6.6.1	17.4.0
2021-12	SA#94e	SP-211373	0108	-		Sending UE ID to the AKMA AF	17.4.0
	SA#95e	SP-220207	0115	1		Add a Note about the Kaf refresh	17.5.0
2022-03	SA#95e	SP-220207	0116	-	F	Add function description about AAnF in 4.2.1	17.5.0
2022-03	SA#95e	SP-220207	0121	1		New AAnF application key get service without SUPI	17.5.0
2022-03	SA#95e	SP-220207	0122	1		Clarification on indication to UE when KAF is expired	17.5.0
2022-03	SA#95e	SP-220207	0123	-	D	Clean up for TS 33.535	17.5.0
2022-03	SA#95e	SP-220208	0124	1	F	Adding text on preferring AKMA keys to GBA Digest	17.5.0
2022-06	SA#95e	SP-220545	0125	-	F	Aligning text for AKMA procedure	17.6.0
2022-06	SA#95e	SP-220544	0126	1		Clarification on anonymization api	17.6.0
2022-06	SA#95e	SP-220545	0127	1		Correct AAnF service in clause 6.3	17.6.0
2022-06	SA#95e	SP-220545	0128	1	F	NF selects AAnF in clause 6.7  Clarification on the description about AAnF	17.6.0
2022-06	SA#95e	SP-220545 SP-220883	0129	1		Add ApplicationKey AnonUser Get into table 7.1.1-1	17.6.0
2022-09	SA#97e SA#97e	SP-220883 SP-220883	0132 0137	1	F	A few clarifications to TS 33.535	17.7.0
2022-09	SA#97e SA#99	SP-220883 SP-230147	0137	-	F	Clarification on NEF's authorization to AF	17.7.0 17.8.0
2023-03	SA#99 SA#99	SP-230147 SP-230147	0147	1		AAnF sending GPSI to internal AKMA AF	17.8.0
71173-112			11/14()			IAAH SCHUHU OLOHU HUGHALANIMA AF	1 17.0.0

## History

Document history					
V17.5.0	May 2022	Publication			
V17.6.0	July 2022	Publication			
V17.7.0	September 2022	Publication			
V17.8.0	April 2023	Publication			