ETSI TS 132 692 V5.0.1 (2004-12)

Technical Specification

Digital cellular telecommunications system (Phase 2+);
Universal Mobile Telecommunications System (UMTS);
Telecommunication management;
Inventory Management (IM) network resources
Integration Reference Point (IRP):
Network Resource Model (NRM)
(3GPP TS 32.692 version 5.0.1 Release 5)



Reference
RTS/TSGS-0532692v501

Keywords
GSM, UMTS

ETSI

650 Route des Lucioles F-06921 Sophia Antipolis Cedex - FRANCE

Tel.: +33 4 92 94 42 00 Fax: +33 4 93 65 47 16

Siret N° 348 623 562 00017 - NAF 742 C Association à but non lucratif enregistrée à la Sous-Préfecture de Grasse (06) N° 7803/88

Important notice

Individual copies of the present document can be downloaded from: http://www.etsi.org

The present document may be made available in more than one electronic version or in print. In any case of existing or perceived difference in contents between such versions, the reference version is the Portable Document Format (PDF). In case of dispute, the reference shall be the printing on ETSI printers of the PDF version kept on a specific network drive within ETSI Secretariat.

Users of the present document should be aware that the document may be subject to revision or change of status.

Information on the current status of this and other ETSI documents is available at

http://portal.etsi.org/tb/status/status.asp

If you find errors in the present document, please send your comment to one of the following services: http://portal.etsi.org/chaircor/ETSI_support.asp

Copyright Notification

No part may be reproduced except as authorized by written permission. The copyright and the foregoing restriction extend to reproduction in all media.

© European Telecommunications Standards Institute 2004.
All rights reserved.

DECTTM, **PLUGTESTS**TM and **UMTS**TM are Trade Marks of ETSI registered for the benefit of its Members. **TIPHON**TM and the **TIPHON logo** are Trade Marks currently being registered by ETSI for the benefit of its Members. **3GPP**TM is a Trade Mark of ETSI registered for the benefit of its Members and of the 3GPP Organizational Partners.

Intellectual Property Rights

IPRs essential or potentially essential to the present document may have been declared to ETSI. The information pertaining to these essential IPRs, if any, is publicly available for **ETSI members and non-members**, and can be found in ETSI SR 000 314: "Intellectual Property Rights (IPRs); Essential, or potentially Essential, IPRs notified to ETSI in respect of ETSI standards", which is available from the ETSI Secretariat. Latest updates are available on the ETSI Web server (http://webapp.etsi.org/IPR/home.asp).

Pursuant to the ETSI IPR Policy, no investigation, including IPR searches, has been carried out by ETSI. No guarantee can be given as to the existence of other IPRs not referenced in ETSI SR 000 314 (or the updates on the ETSI Web server) which are, or may be, or may become, essential to the present document.

Foreword

This Technical Specification (TS) has been produced by ETSI 3rd Generation Partnership Project (3GPP).

The present document may refer to technical specifications or reports using their 3GPP identities, UMTS identities or GSM identities. These should be interpreted as being references to the corresponding ETSI deliverables.

The cross reference between GSM, UMTS, 3GPP and ETSI identities can be found under http://webapp.etsi.org/key/queryform.asp.

Contents

Intelle	ectual Property Rights	2
	/ord	
	vord	
rorew	/0Id	4
Introd	luction	4
1	Scope	5
2	References	5
3	Definitions and abbreviations	5
3.1	Definitions	
3.2	Abbreviations	6
4	System overview	6
4.1	System context	
4.2	Compliance rules	
5	Modelling approach	8
6	IRP Information Model	8
6.1	Information entities imported and local labels	8
6.2	Class diagram	
6.2.1	Attributes and relationships	
6.2.2 6.3	Inheritance	
6.3.1	InventoryUnit	
6.3.1.1		
6.3.1.2		
6.4	Information relationships definition	9
6.5	Information attributes definition	10
6.5.1	Definition and legal values	10
Anne	x A (informative): Change history	11
Histor	, , , , , , , , , , , , , , , , , , , ,	12

Foreword

This Technical Specification has been produced by the 3rd Generation Partnership Project (3GPP).

The contents of the present document are subject to continuing work within the TSG and may change following formal TSG approval. Should the TSG modify the contents of the present document, it will be re-released by the TSG with an identifying change of release date and an increase in version number as follows:

Version x.y.z

where:

- x the first digit:
 - 1 presented to TSG for information;
 - 2 presented to TSG for approval;
 - 3 or greater indicates TSG approved document under change control.
- y the second digit is incremented for all changes of substance, i.e. technical enhancements, corrections, updates, etc.
- z the third digit is incremented when editorial only changes have been incorporated in the document.

Introduction

The present document is part of a TS-family covering the 3rd Generation Partnership Project; Technical Specification Group Services and System Aspects; Telecommunication management; as identified below:

32.691: "Inventory Management (IM) network resources Integration Reference Point (IRP):

Requirements".

32.692: "Inventory Management (IM) network resources Integration Reference Point (IRP):

Network Resource Model (NRM)".

Inventory Management (IM), in general, provides the operator with the ability to assure correct and effective operation of the 3G network as it evolves. IM actions have the objective to monitor the actual configuration on the Network Elements (NEs) and Network Resources (NRs), and they may be initiated by the operator or by functions in the Operations Systems (OSs) or NEs. The final goal of IM is the establishment of an accurate and timely model of the actual inventory in the NEs or NRs.

IM actions may be requested to reflect changes initiated by Configuration Management (CM) actions or to make sure that the inventory model is in synch with the actual inventory. IM actions are initiated either as single actions on single NEs of the 3G network or as part of a complex procedure involving actions on many resources/objects in one or several NEs.

1 Scope

The present document defines an Integration Reference Point (IRP) through which an 'IRPAgent' (typically an Element Manager or Network Element) can communicate Network Management related information to one or several 'IRPManagers' (typically Network Managers).

The present document specifies an Inventory Management Network Resource Model, NRM (also referred to as a Management Information Model - MIM) with definitions of Information Object Classes.

2 References

The following documents contain provisions which, through reference in this text, constitute provisions of the present document.

- References are either specific (identified by date of publication, edition number, version number, etc.) or non-specific.
- For a specific reference, subsequent revisions do not apply.
- For a non-specific reference, the latest version applies. In the case of a reference to a 3GPP document (including a GSM document), a non-specific reference implicitly refers to the latest version of that document *in the same Release as the present document*.
- [1] 3GPP TS 32.101: "Telecommunication management; Principles and high level requirements".

 [2] 3GPP TS 32.102: "Telecommunication management; Architecture".

 [3] 3GPP TS 32.302: "Telecommunication management; Configuration Management (CM); Notification Integration Reference Point (IRP): Information service version 1".

 [4] 3GPP TS 32.600: "Telecommunication management; Configuration Management (CM); Concept and high-level requirements".

 [5] Void.
- [6] 3GPP TS 32.642: "Telecommunication management; Configuration Management (CM): UTRAN network resources Integration Reference Point (IRP): Network Resource Model (NRM)".
- [7] 3GPP TS 32.300: "Telecommunication management; Configuration Management (CM); Name convention for Managed Objects".

3 Definitions and abbreviations

3.1 Definitions

For the purposes of the present document, the terms and definitions given in 3GPP TS 32.101 [1], 3GPP TS 32.102 [2] and 3GPP TS 32.600 [4] and the following apply:

association: in general it is used to model relationships between Managed Objects Associations can be implemented in several ways, such as:

- (1) name bindings;
- (2) reference attributes; and
- (3) association objects.

This IRP stipulates that containment associations shall be expressed through name bindings, but it does not stipulate the implementation for other types of associations as a general rule. These are specified as separate entities in the object models (UML diagrams). Currently (in Release 1999) however, all (non-containment) associations are modelled by means of reference attributes of the participating MOs.

Managed Element (ME): instance of the Managed Object Class Managed Element defined in [6]

Managed Object (MO): in the context of the present document, a Managed Object (MO) is a software object that encapsulates the manageable characteristics and behaviour of a particular Network Resource

The MO is instance of a class defined in a MIM/NRM. This class, called Information Object Class (IOC)has attributes that provide information used to characterize the objects that belong to the class (the term "attribute" is taken from TMN and corresponds to a "property" according to CIM). Furthermore, the IOC can have operations that represent the behaviour relevant for that class (the term "operation" is taken from TMN and corresponds to a "method" according to CIM). The IOC may support the emission of notifications that provide information about an event occurrence within a network resource.

Management Information Model (MIM): also referred to as NRM (see the NRM definition)

Network Resource Model (NRM): model representing the actual managed telecommunications network resources that a System is providing through the subject IRP

An NRM identifies and describes the IOCs, their associations, attributes and operations. The NRM is also referred to as "MIM" (see above), which originates from the ITU-T TMN.

3.2 Abbreviations

For the purposes of the present document, the following abbreviations apply:

CIM Common Information Model

DN Distinguished Name (see 3GPP TS 32.300 [7])

EM Element Manager
IM Inventory Management
IOC Information Managed Object
IRP Integration Reference Point

ITU-T International Telecommunication Union, Telecommunication Sector

ME Managed Element

MIM Management Information Model

MO Managed Object
MOC Managed Object Class
NE Network Element
NM Network Manager
NR Network Resource
NRM Network Resource Model

RDN Relative Distinguished Name (see 3GPP TS 32.300 [7])

TMN Telecommunications Management Network

UML Unified Modelling Language

UMTS Universal Mobile Telecommunications System UTRAN UMTS Terrestrial Radio Access Network

4 System overview

4.1 System context

Figure 4.1 and figure 4.2 identify system contexts of the IRP defined by the present specification in terms of its implementation called IRPAgent and the user of the IRPAgent, called IRPManager. For a definition of IRPManager and IRPAgent, see 3GPP TS 32.102 [2].

The IRPAgent implements and supports this IRP. The IRPAgent can reside in an Element Manager (EM, for definition see 3GPP TS 32.101 [1]) or a Network Element (NE) (see also 3GPP TS 32.102 [2] clause 8). In the former case, the interfaces (represented by a thick dotted line) between the EM and the NEs is not the subject of this IRP.

An IRPManager using this IRP shall choose one of the two System Contexts defined here, for each NE. For instance, if an EM is responsible for managing a number of NEs, the NM shall access this IRP through the EM and not directly to those NEs. For another IRP though, the System Context may be different.

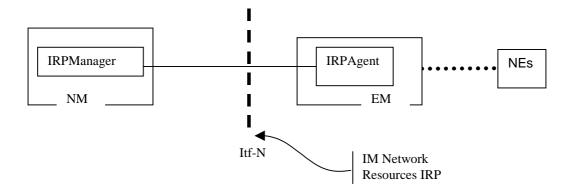


Figure 4.1: System Context A

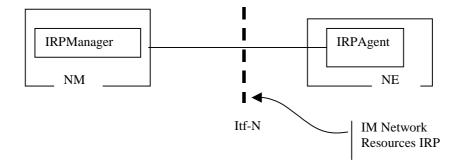


Figure 4.2: System Context B

4.2 Compliance rules

For general definitions of compliance rules related to qualifiers (Mandatory/Optional/Conditional) for *operations*, *notifications and parameters* (of operations and notifications) please refer to 3GPP TS 32.102 [2].

The following defines the meaning of Mandatory and Optional IOC attributes and associations between IOCs, in Solution Sets to the IRP defined by the present specification:

- The IRPManager shall support all mandatory attributes/associations. The IRPManager shall be prepared to receive information related to mandatory as well as optional attributes/associations without failure; however the IRPManager does not have to support handling of the optional attributes/associations.
- The IRPAgent shall support all mandatory attributes/associations. It may support optional attributes/associations.

An IRPAgent that incorporates vendor-specific extensions shall support normal communication with a 3GPP SA5-compliant IRPManager with respect to all Mandatory and Optional managed object classes, attributes, associations, operations, parameters and notifications without requiring the IRPManager to have any knowledge of the extensions.

Given that:

- rules for vendor-specific extensions remain to be fully specified; and
- many scenarios under which IRPManager and IRPAgent interwork may exist;

it is recognised that in Release 4/5 the IRPManager, even though it is not required to have knowledge of vendor-specific extensions, may be required to be implemented with an awareness that extensions can exist and behave accordingly.

5 Modelling approach

The modelling approach adopted and used in this IRP is described in the Generic Network Resources IRP: NRM.

6 IRP Information Model

6.1 Information entities imported and local labels

None.

6.2 Class diagram

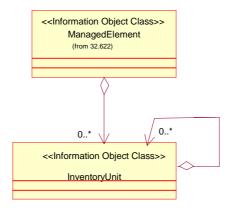
6.2.1 Attributes and relationships

This subclause depicts the set of IOCs that encapsulate information relevant for this service. This subclause provides the overview of all information object classes in UML. Subsequent subclauses provide more detailed specification of various aspects of these information object classes.

NOTE 1: For Release 5, the data in this NRM shall be accessed by a vendor specific file transfer mechanism.

Figure 6.2.1 show the name-containment relation and other types of relations of the Inventory Management NRM.

NOTE 2: The name-containment relations between IOCs are indicated by UML "unidirectional aggregation by reference" ("hollow diamonds").



NOTE: The listed cardinality numbers represent transient as well as steady-state numbers, and reflect all managed object creation and deletion scenarios.

Figure 6.2.1: Inventory Management NRM Containment/Naming and Association diagram

Each IOC is identified with+ a Distinguished Name (DN) according to 3GPP TS 32.300 [13] that expresses its containment hierarchy. As an example, the DN of a IOC representing a InventoryDataContainer could have a format like:

 ${\tt SubNetwork=Sweden\,, meContext=MEC-Gbg-1\,, ManagedElement=RNC-Gbg-1\,, InventoryUnit=Inv-1\,.}$

6.2.2 Inheritance

This subclause depicts the inheritance relationships that exist between IOCs.

Figure 6.2.2 shows the inheritance hierarchy for the IM NRM.

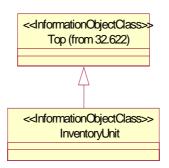


Figure 6.2.2: Inventory Management NRM Inheritance Hierarchy

6.3 Information object classes definition

6.3.1 InventoryUnit

6.3.1.1 Definition

This IOC represents inventory information for a Inventory Unit.

6.3.1.2 Attributes

Table 1: Attributes of InventoryUnit

Attribute Name	Support Qualifier	READ	WRITE
inventoryUnitId	M	М	-
inventoryUnitType	M	М	-
vendorUnitFamilyType	M	М	-
vendorUnitTypeNumber	M	М	-
vendorName	M	М	-
serialNumber	M	М	-
dateOfManufacture	0	М	-
dateOfLastService	0	М	-
unitPosition	0	М	-
manufacturerData	0	М	-

6.4 Information relationships definition

Not applicable.

6.5 Information attributes definition

6.5.1 Definition and legal values

Table 2 defines the attributes that are present in several Information Object Classes of the present document.

Table 2: Attributes

Attribute Name	Definition	Legal Values
dateOfManufacture	Date of Manufacture of inventory unit.	String
dateOfLastService	Date of last service or repair of inventory unit.	String
inventoryUnitId	An attribute whose 'name+value' can be used as an RDN when naming an instance of this object class. This RDN uniquely identifies the object instance within the scope of its containing (parent) object instance.	String
inventoryUnitType	Type of inventory unit (HW, FW).	String
manufacturerData	Manufacturer specific data of inventory unit.	String
serialNumber	Serial number of inventory unit.	String
unitPosition	Position of inventory unit (Rack, shelf, slot).	String
vendorName	Name of inventory unit vendor.	String
		String
vendorUnitTypeNumber	A vendor/manufacturer defined and assigned number which uniquely identifies the unit type and version (used for replacing HW units, spares).	String

Annex A (informative): Change history

Change history							
Date	TSG #	TSG Doc.	CR	Rev	Subject/Comment	Old	New
Sep 2002	S_17	SP-020473			Submitted to TSG SA #17 for Approval	1.0.0	5.0.0
Dec 2004					Editorial update of Introduction, Reference titles	5.0.0	5.0.1

History

Document history			
V5.0.0	September 2002	Publication (Withdrawn)	
V5.0.1	December 2004	Publication	