# ETSI TS 129 521 V17.9.0 (2023-07)



5G; 5G System; Binding Support Management Service; Stage 3 (3GPP TS 29.521 version 17.9.0 Release 17)



Reference RTS/TSGC-0329521vh90

Keywords

5G

#### **ETSI**

650 Route des Lucioles F-06921 Sophia Antipolis Cedex - FRANCE

Tel.: +33 4 92 94 42 00 Fax: +33 4 93 65 47 16

Siret N° 348 623 562 00017 - APE 7112B Association à but non lucratif enregistrée à la Sous-Préfecture de Grasse (06) N° w061004871

#### Important notice

The present document can be downloaded from: <u>https://www.etsi.org/standards-search</u>

The present document may be made available in electronic versions and/or in print. The content of any electronic and/or print versions of the present document shall not be modified without the prior written authorization of ETSI. In case of any existing or perceived difference in contents between such versions and/or in print, the prevailing version of an ETSI deliverable is the one made publicly available in PDF format at <a href="http://www.etsi.org/deliver">www.etsi.org/deliver</a>.

Users of the present document should be aware that the document may be subject to revision or change of status. Information on the current status of this and other ETSI documents is available at <u>https://portal.etsi.org/TB/ETSIDeliverableStatus.aspx</u>

If you find errors in the present document, please send your comment to one of the following services: https://portal.etsi.org/People/CommiteeSupportStaff.aspx

If you find a security vulnerability in the present document, please report it through our Coordinated Vulnerability Disclosure Program: https://www.etsi.org/standards/coordinated-vulnerability-disclosure

#### Notice of disclaimer & limitation of liability

The information provided in the present deliverable is directed solely to professionals who have the appropriate degree of experience to understand and interpret its content in accordance with generally accepted engineering or other professional standard and applicable regulations.

No recommendation as to products and services or vendors is made or should be implied.

No representation or warranty is made that this deliverable is technically accurate or sufficient or conforms to any law and/or governmental rule and/or regulation and further, no representation or warranty is made of merchantability or fitness for any particular purpose or against infringement of intellectual property rights.

In no event shall ETSI be held liable for loss of profits or any other incidental or consequential damages.

Any software contained in this deliverable is provided "AS IS" with no warranties, express or implied, including but not limited to, the warranties of merchantability, fitness for a particular purpose and non-infringement of intellectual property rights and ETSI shall not be held liable in any event for any damages whatsoever (including, without limitation, damages for loss of profits, business interruption, loss of information, or any other pecuniary loss) arising out of or related to the use of or inability to use the software.

#### **Copyright Notification**

No part may be reproduced or utilized in any form or by any means, electronic or mechanical, including photocopying and microfilm except as authorized by written permission of ETSI.

The content of the PDF version shall not be modified without the written authorization of ETSI. The copyright and the foregoing restriction extend to reproduction in all media.

> © ETSI 2023. All rights reserved.

# Intellectual Property Rights

#### Essential patents

IPRs essential or potentially essential to normative deliverables may have been declared to ETSI. The declarations pertaining to these essential IPRs, if any, are publicly available for **ETSI members and non-members**, and can be found in ETSI SR 000 314: "Intellectual Property Rights (IPRs); Essential, or potentially Essential, IPRs notified to ETSI in respect of ETSI standards", which is available from the ETSI Secretariat. Latest updates are available on the ETSI Web server (https://ipr.etsi.org/).

Pursuant to the ETSI Directives including the ETSI IPR Policy, no investigation regarding the essentiality of IPRs, including IPR searches, has been carried out by ETSI. No guarantee can be given as to the existence of other IPRs not referenced in ETSI SR 000 314 (or the updates on the ETSI Web server) which are, or may be, or may become, essential to the present document.

#### Trademarks

The present document may include trademarks and/or tradenames which are asserted and/or registered by their owners. ETSI claims no ownership of these except for any which are indicated as being the property of ETSI, and conveys no right to use or reproduce any trademark and/or tradename. Mention of those trademarks in the present document does not constitute an endorsement by ETSI of products, services or organizations associated with those trademarks.

**DECT<sup>TM</sup>**, **PLUGTESTS<sup>TM</sup>**, **UMTS<sup>TM</sup>** and the ETSI logo are trademarks of ETSI registered for the benefit of its Members. **3GPP<sup>TM</sup>** and **LTE<sup>TM</sup>** are trademarks of ETSI registered for the benefit of its Members and of the 3GPP Organizational Partners. **oneM2M<sup>TM</sup>** logo is a trademark of ETSI registered for the benefit of its Members and of the oneM2M Partners. **GSM**<sup>®</sup> and the GSM logo are trademarks registered and owned by the GSM Association.

# Legal Notice

This Technical Specification (TS) has been produced by ETSI 3rd Generation Partnership Project (3GPP).

The present document may refer to technical specifications or reports using their 3GPP identities. These shall be interpreted as being references to the corresponding ETSI deliverables.

The cross reference between 3GPP and ETSI identities can be found under https://webapp.etsi.org/key/queryform.asp.

# Modal verbs terminology

In the present document "shall", "shall not", "should", "should not", "may", "need not", "will", "will not", "can" and "cannot" are to be interpreted as described in clause 3.2 of the <u>ETSI Drafting Rules</u> (Verbal forms for the expression of provisions).

"must" and "must not" are NOT allowed in ETSI deliverables except when used in direct citation.

# Contents

Intelle	ectual Property Rights	2
Legal	Notice	2
Moda	l verbs terminology	2
Forew	/ord	6
1	Scope	7
2	References	7
3	Definitions and abbreviations	
3.1	Definitions	
3.2	Abbreviations	
4	Binding Support Management Service	
4.1	Service Description	
4.1.1	Overview	
4.1.2	Service Architecture	
4.1.3	Network Functions.	
4.1.3.1		
4.1.3.2		
4.2	Service Operations	
4.2.1 4.2.2	Introduction Nbsf_Management_Register Service Operation	
4.2.2.1		
4.2.2.1		
4.2.2.2		
4.2.2.4		
4.2.3	Nbsf_Management_Deregister Service Operation	
4.2.3.1		
4.2.3.2		
4.2.3.3		
4.2.3.4		
4.2.4	Nbsf_Management_Discovery Service Operation	
4.2.4.1		
4.2.4.2		
4.2.4.3	· · · · · · · · · · · · · · · · · · ·	
4.2.4.4	C C	
4.2.5	Nbsf_Management_Update Service Operation	
4.2.5.1		
4.2.5.2		
4.2.5.3		
4.2.5.4		
4.2.6	Nbsf_Management_Subscribe Service Operation	
4.2.6.1		
4.2.6.2	2 Creating a new subscription	26
4.2.6.3	Modifying an existing subscription	27
4.2.7	Nbsf_Management_Unsubscribe Service Operation	
4.2.7.1	General	
4.2.7.2		
4.2.8	Nbsf_Management_Notify Service Operation	29
4.2.8.1		29
4.2.8.2		
5	Nbsf_Management Service API	
5.1	Introduction	
5.2	Usage of HTTP	31
5.2.1	General	
5.2.2	HTTP standard headers	31

5.2.2.1	General	
5.2.2.2	Content type	
5.2.3	HTTP custom headers	
5.2.3.1 5.3	General	
5.3.1	Resource Structure	
5.3.2	Resource: PCF for a PDU Session Bindings	
5.3.2.1	Description	
5.3.2.2	Resource definition	
5.3.2.3	Resource Standard Methods	
5.3.2.3.1	POST	
5.3.2.3.2	GET	
5.3.3	Resource: Individual PCF for a PDU Session Binding	
5.3.3.1	Description	
5.3.3.2	Resource definition	
5.3.3.3	Resource Standard Methods	
5.3.3.3.1	DELETE	
5.3.3.3.2	PATCH	
5.3.4	Resource: Binding Subscriptions	
5.3.4.1	Description	
5.3.4.2	Resource definition	
5.3.4.3	Resource Standard Methods	
5.3.4.3.1	POST	
5.3.4.4	Resource Custom Operations	
5.3.5	Resource: Individual Binding Subscription	
5.3.5.1	Description	
5.3.5.2	Resource definition	
5.3.5.3	Resource Standard Methods	
5.3.5.3.1	PUT	
5.3.5.3.2	DELETE	
5.3.5.4	Resource Custom Operations	
5.3.6	Void	
5.3.7	Resource: PCF for a UE Bindings	
5.3.7.1	Description	
5.3.7.2	Resource definition	
5.3.7.3	Resource Standard Methods POST	
5.3.7.3.1 5.3.7.3.2	GET	
	Resource: Individual PCF for a UE Binding	
5.3.8 5.3.8.1	Description	
5.3.8.2	Resource definition	
5.3.8.3	Resource Standard Methods	
5.3.8.3.1	DELETE	
5.3.8.3.2	PATCH	
5.3.9	Resource: PCF for an MBS Session Bindings	
5.3.9.1	Description	
5.3.9.2	Resource definition	
5.3.9.3	Resource Standard Methods	
5.3.9.3.1	POST	
5.3.9.3.2	GET	
5.3.9.4	Resource Custom Operations	
5.3.10	Resource: Individual PCF for an MBS Session Binding	
5.3.10.1	Description	
5.3.10.2	Resource definition	
5.3.10.3	Resource Standard Methods	
5.3.10.3.1	РАТСН	
5.3.10.3.2	-	
5.3.10.4	Resource Custom Operations	
5.4	Custom Operations without associated resources	
5.5	Notifications	
5.5.1	General	49
5.5.2	BSF Notification	

5.5.2.1	Description		50					
5.5.2.2								
5.5.2.3	e	hods						
5.5.2.3.1								
5.6	Data Model		51					
5.6.1	General		51					
5.6.2	Structured data ty		53					
5.6.2.1	Introduction.	-	53					
5.6.2.2	Type PcfBind	ing	54					
5.6.2.3	Type PcfBind	ingPatch	56					
5.6.2.4	Type ParameterCombination							
5.6.2.5	Type ExtProb	lemDetails	57					
5.6.2.6		Resp						
5.6.2.7	Type BsfSubs	cription	58					
5.6.2.8	Type BsfNoti	fication	58					
5.6.2.9	Type BsfEver	ItNotification	59					
5.6.2.10	Type PcfForU	leBinding	59					
5.6.2.11	Type PcfForU	leBindingPatch	60					
5.6.2.12	Type SnssaiD	nnPair	60					
5.6.2.13	Type PcfForU	leInfo	60					
5.6.2.14	Type PcfForP	duSessionInfo	61					
5.6.2.15	Type PcfMbs	Binding	62					
5.6.2.16	Type PcfMbs	BindingPatch	63					
5.6.2.17	Type MbsExt	Problem Details	63					
5.6.2.18	Type MbsBin	dingResp	63					
5.6.3	Simple data types	and enumerations	63					
5.6.3.1	Introduction		63					
5.6.3.2	Simple data ty	/pes	63					
5.6.3.3	Enumeration:	BindingLevel	64					
5.6.3.4	Void		64					
5.6.3.5	Enumeration:	BsfEvent	64					
5.6.4	Data types descri	bing alternative data types or combinations of data types	64					
5.6.4.1	Type: BsfSub	scriptionResp	64					
5.7	Error handling		64					
5.7.1	General		64					
5.7.2	Protocol Errors		65					
5.7.3	Application Error	S	65					
5.8	Feature negotiation		65					
5.9	Security		66					
Annex A	A (normative):	OpenAPI specification	67					
A.1 G	eneral							
		Р						
A.2 N	usi_ivianagement Al		0/					
Annex I	B (informative):	Deployment option to support BSF and DRA coexistence due to network migration	85					
Anney (	C (informative):	Change history						
rustory.	•••••		90					

# Foreword

This Technical Specification has been produced by the 3<sup>rd</sup> Generation Partnership Project (3GPP).

The contents of the present document are subject to continuing work within the TSG and may change following formal TSG approval. Should the TSG modify the contents of the present document, it will be re-released by the TSG with an identifying change of release date and an increase in version number as follows:

Version x.y.z

where:

- x the first digit:
  - 1 presented to TSG for information;
  - 2 presented to TSG for approval;
  - 3 or greater indicates TSG approved document under change control.
- y the second digit is incremented for all changes of substance, i.e. technical enhancements, corrections, updates, etc.
- z the third digit is incremented when editorial only changes have been incorporated in the document.

# 1 Scope

The present specification provides the stage 3 definition of the Binding Support Management Service of the 5G System.

The 5G System Architecture is defined in 3GPP TS 23.501 [2]. The stage 2 definition and related procedures for Binding Support Management Service is specified in 3GPP TS 23.502 [3] and 3GPP TS 23.503 [4].

The 5G System stage 3 call flows are provided in 3GPP TS 29.513 [5].

The Technical Realization of the Service Based Architecture and the Principles and Guidelines for Services Definition are specified in 3GPP TS 29.500 [6] and 3GPP TS 29.501 [7].

The Binding Support Management Service is provided by the Binding Support Function (BSF).

# 2 References

The following documents contain provisions which, through reference in this text, constitute provisions of the present document.

- References are either specific (identified by date of publication, edition number, version number, etc.) or non-specific.
- For a specific reference, subsequent revisions do not apply.
- For a non-specific reference, the latest version applies. In the case of a reference to a 3GPP document (including a GSM document), a non-specific reference implicitly refers to the latest version of that document *in the same Release as the present document*.
- [1] 3GPP TR 21.905: "Vocabulary for 3GPP Specifications".
- [2] 3GPP TS 23.501: "System Architecture for the 5G System; Stage 2".
- [3] 3GPP TS 23.502: "Procedures for the 5G System; Stage 2".
- [4] 3GPP TS 23.503: "Policy and Charging Control Framework for the 5G System; Stage 2".
- [5] 3GPP TS 29.513: "5G System; Policy and Charging Control signalling flows and QoS parameter mapping; Stage 3".
- [6] 3GPP TS 29.500: "5G System; Technical Realization of Service Based Architecture; Stage 3".
- [7] 3GPP TS 29.501: "5G System; Principles and Guidelines for Services Definition; Stage 3".
- [8] IETF RFC 7540: "Hypertext Transfer Protocol Version 2 (HTTP/2)".
- [9] IETF RFC 8259: "The JavaScript Object Notation (JSON) Data Interchange Format".
- [10] 3GPP TS 29.571: "5G System; Common Data Types for Service Based Interfaces Stage 3".
- [11] OpenAPI: "OpenAPI Specification Version 3.0.0", https://spec.openapis.org/oas/v3.0.0.
- [12] 3GPP TS 29.510: "5G System; Network Function Repository Services; Stage 3".
- [13] IETF RFC 7807: "Problem Details for HTTP APIs".
- [14] 3GPP TS 29.213: " Policy and Charging Control signalling flows and Quality of Service (QoS) parameter mapping".
- [15] 3GPP TS 33.501: "Security architecture and procedures for 5G system".
- [16] IETF RFC 6749: "The OAuth 2.0 Authorization Framework".
- [17] 3GPP TS 23.527: "5G System; Restoration Procedures".

- [18] 3GPP TR 21.900: "Technical Specification Group working methods".
- [19] 3GPP TS 23.316: "Wireless and wireline convergence access support for the 5G System (5GS)".
- [20] IETF RFC 7396: "JSON Merge Patch".
- [21] 3GPP TS 29.512: "5G System; Session Management Policy Control Service; Stage 3".

# 3 Definitions and abbreviations

# 3.1 Definitions

For the purposes of the present document, the terms and definitions given in 3GPP TR 21.905 [1] and the following apply. A term defined in the present document takes precedence over the definition of the same term, if any, in 3GPP TR 21.905 [1].

# 3.2 Abbreviations

For the purposes of the present document, the abbreviations given in 3GPP TR 21.905 [1] and the following apply. An abbreviation defined in the present document takes precedence over the definition of the same abbreviation, if any, in 3GPP TR 21.905 [1].

5G DDNMF	5G Direct Discovery Name Management Function
5G-RG	5G Residential Gateway
AF	Application Function
AM	Access and Mobility Management
BSF	Binding Support Function
DNN	Data Network Name
DRA	Diameter Routing Agent
HTTP	Hypertext Transfer Protocol
FN-RG	Fixed Network Residential Gateway
FQDN	Fully Qualified Domain Name
GPSI	Generic Public Subscription Identifier
JSON	JavaScript Object Notation HTTP Hypertext Transfer Protocol
MAC	Media Access Control
MBSF	Multicast/Broadcast Service Function
NEF	Network Exposure Function
NRF	Network Repository Function
NWDAF	Network Data Analytics Function
PCF	Policy Control Function
SMF	Session Management Function
S-NSSAI	Single Network Slice Selection Assistance Information
SUPI	Subscription Permanent Identifier
TSCTSF	Time Sensitive Communication and Time Synchronization Function
UDR	Unified Data Repository

# 4 Binding Support Management Service

# 4.1 Service Description

# 4.1.1 Overview

The Binding Support Management Service as defined in 3GPP TS 23.502 [3] and 3GPP TS 23.503 [4], is provided by the Binding Support Function (BSF).

The Nbsf\_Management service is used to provide:

- a PCF for a PDU session binding functionality, which ensures that an AF request for a certain PDU Session reaches the relevant PCF holding that PDU Session information, or ensures that the same PCF is selected for multiple PDU sessions.
- a PCF for an MBS session binding functionality, which ensures that for location dependent MBS services, an AF request for a certain MBS Session reaches the relevant PCF holding that MBS Session information.
- a PCF for a UE binding functionality, which ensures that an AF request for Access and Mobility related Policy Authorization for a UE reaches the relevant PCF for a UE holding the AM Policy Association.
- Subscription to notification events about a newly registered or deregistered PCF for a UE or PCF for a PDU session.

This service:

- allows NF service consumers to register, update and remove binding information;
- allows NF service consumers to retrieve binding information;
- allows NF service consumers to subscribe to notifications of registration/deregistration events of newly registered or deregistered PCF for a UE or PCF for a PDU session.

### 4.1.2 Service Architecture

The 5G System Architecture is defined in 3GPP TS 23.501 [2]. The Policy and Charging related 5G architecture is also described in 3GPP TS 23.503 [4] and 3GPP TS 29.513 [5].

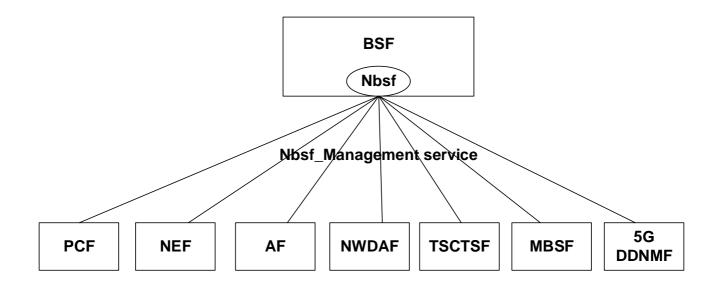
The Binding Support Management Service (Nbsf\_Management) is exhibited by the Binding Support Function (BSF).

The known consumers of the Nbsf\_Management service are:

- Policy Control Function (PCF)
- Network Exposure Function (NEF)
- Application Function (AF);
- Multicast/Broadcast Service Function (MBSF);
- 5G Direct Discovery Name Management Function (5G DDNMF);
- Network Data Analytics Function (NWDAF); and
- Time Sensitivy Communication and Time Synchronization Function (TSCTSF).

As described in 3GPP TS 23.503 [4], the BSF is a function that can be deployed standalone or as a functionality provided by other network functions, such as PCF, UDR, NRF, SMF.

- NOTE 1: The PCF accesses the Nbsf\_Management service at the BSF via an internal interface when it is collocated with BSF.
- NOTE 2: The DRA decides to select a BSF based on user IP address range when the DRA has no binding information for the subscriber to get the relevant PCF for a PDU session address. DRA and BSF coexistence is described in 3GPP TS 29.513 [5], Annex A.



#### Figure 4.1.2-1: Reference Architecture for the Nbsf\_Management service; SBI representation

NOTE 3: The PCF in the figure represents both, the PCF for a UE and the PCF for a PDU session. The PCF for a UE and the PCF for a PDU session separately and independently register themselves at the BSF, regardless they are deployed in the same NF instance or separately in different NF instances.

# 4.1.3 Network Functions

#### 4.1.3.1 Binding Support Function (BSF)

#### The BSF:

- stores the binding information for a certain PDU Session;
- stores the binding information for a certain MBS Session;
- stores the binding information for a certain UE;
- enables the subscription to notifications of PCF for a PDU session registration/deregistration events;
- enables the subscription to notifications of PCF for a UE registration/deregistration events;and
- enables the discovery of binding information (e.g. the address information of the selected PCF for a PDU session).

The BSF allows NF service consumers (e.g. PCF) to register, update and remove a binding information, and allows NF service consumers (e.g. AF, NEF, NWDAF) to discover a binding information (e.g. the address information of the selected PCF). The BSF also allows NF service consumers (e.g. PCF for a UE, AF, NEF) to subscribe to notifications of PCF registration/deregistration events.

The BSF can be deployed standalone or collocated with other network functions, such as PCF, UDR, NRF and SMF.

#### 4.1.3.2 NF Service Consumers

The Policy Control Function (PCF):

- The PCF for a PDU session:
  - a. registers binding information in the BSF for a UE when an IPv4 address and/or IPv6 prefix is allocated, or a MAC address is used for the PDU session;
  - b. updates binding information in the BSF when a UE address information is changed for the PDU Session; and

- c. removes binding information in the BSF when an IPv4 address and/or IPv6 prefix is released, or a MAC address is not used for the PDU Session.
- The PCF for an MBS session:
  - a. registers binding information in the BSF for an MBS session;
  - b. updates binding information in the BSF for the MBS session;
  - c. removes binding information in the BSF for the MBS session.
- The PCF for a UE:
  - a. registers binding information in the BSF for a UE when an AM/UE Policy Association is established;
  - b. removes binding information in the BSF when the AM/UE Policy Association is terminated; and
  - c. subscribes with the BSF to notification of registration/deregistration events of the PCF for a PDU session.

The Network Exposure Function (NEF):

provides means for the Application Functions to securely interact with the Policy framework for policy control to 3GPP network. During the procedure, it needs to discover the selected PCF for a PDU session, the selected PCF for an MBS Session (if applicable) or the selected PCF for a UE by using the Nbsf\_Management\_Discovery service operation and the selected PCF for a UE by using the Nbsf\_Management\_Subscribe/Notify service operations.

The Application Function (AF):

- discovers the selected PCF for a PDU session, the selected PCF for an MBS Session (if applicable) or the selected PCF for a UE by using the Nbsf\_Management\_Discovery service operation and the selected PCF for a UE by using the Nbsf\_Management\_Subscribe/Notify service operations when it is allowed to interact directly with the policy framework for policy control.

The Network Data Analytics Function (NWDAF):

- discovers the selected PCF for a PDU session by using the Nbsf\_Management\_Discovery service operation.

The Time Sensitive Communication and Time Synchronization Function (TSCTSF)

- discovers the selected PCF for a PDU session by using the Nbsf\_Management\_Discovery service operation and the selected PCF for a UE by using Nbsf\_Management\_Subscribe/Notify service operations when it is allowed to interact with the policy framework for time sensitive communication and time synchronization control.

The Multicast/Broadcast Service Function (MBSF):

- discovers the selected PCF for an MBS session by using the Nbsf\_Management\_Discovery service operation.

The 5G Direct Discovery Name Management Function (5G DDNMF):

- handles the discovery of the selected PCF for a UE by using the Nbsf\_Management\_(un)Subscribe/Notify service operations.

# 4.2 Service Operations

# 4.2.1 Introduction

#### Table 4.2.1-1: Operations of the Nbsf\_Management Service

Service operation name	Description	Initiated by
Nbsf_Management_Register	This service operation is used to register the binding information for a PDU session or an MBS session or a UE.	NF service consumer (e.g., PCF)
Nbsf_Management_Deregister	This service operation is used to deregister the binding information for a PDU session or an MBS session or a UE.	NF service consumer (PCF)
Nbsf_Management_Discovery	This service operation is used by an NF service consumer to discover a selected PCF for a PDU session or a selected PCF for an MBS session or a selected PCF for a UE.	NF service consumer (e.g., NEF, AF, NWDAF, MBSF)
Nbsf_Management_Update	This service operation is used to update an existing binding information for a PDUsession or an MBS session or a UE.	NF service consumer (e.g., PCF)
Nbsf_Management_Subscribe	This service operation is used by an NF service consumer to subscribe or to modify a subscription for event notifications of PCF for the UE or PCF for the PDU session binding related events.	NF service consumer (e.g., NEF, AF, PCF, 5G DDNMF)
Nbsf_Management_Unsubscrib e	This service operation is used by an NF service consumer to terminate a previous subscription.	NF service consumer (e.g., NEF, AF, PCF, 5G DDNMF)
Nbsf_Management_Notify	This service operation is used by the BSF to notify binding related event(s) to the NF service consumer which has subscribed to such event(s).	BSF

# 4.2.2 Nbsf\_Management\_Register Service Operation

### 4.2.2.1 General

This service operation allows a NF service consumer (e.g. PCF for a PDU session) to register the session binding information for a UE in the BSF by providing the user identity, the DNN, the UE address(es) and the selected PCF address for a certain PDU Session to the BSF, and BSF stores the information.

If the BindingUpdate feature is not supported and the NF service consumer (e.g. PCF for a PDU session) receives a new UE address (e.g. IPv6 prefix) and has already registered session binding information for this PDU session, the NF service consumer (e.g. PCF for a PDU session) shall register a new session binding information in the BSF.

If the SamePcf feature or the ExtendedSamePcf feature is supported, this service operation allows the NF service consumer (e.g. PCF for a PDU session) to check whether PCF addressing information for Npcf\_SMPolicyControl service is already registered in the BSF by another PCF for a combination of the UE ID, DNN and S-NSSAI parameters of the PDU session.

This service operation also allows a NF service consumer (e.g. PCF for a UE) to register PCF for a UE binding information for a UE in the BSF, by providing to the BSF the user identity and the selected PCF address for a certain UE, and the BSF stores the information.

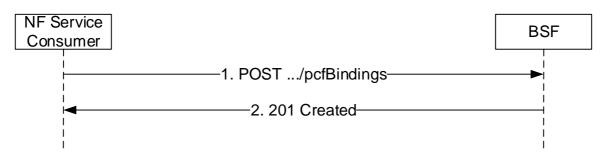
In addition, this service operation also allows a NF service consumer (e.g. PCF for an MBS session) to register the session binding information for an MBS Session at the BSF, by providing the MBS Session ID, the identifier of the selected PCF for the MBS Session and the related information (e.g. PCF (service) set information), and the BSF stores the information.

The following procedures using the Nbsf\_Management\_Registration service operation are supported:

- Register a new PCF for a PDU Session binding information.
- Register a new PCF for a UE binding information.

- Register a new PCF for an MBS Session binding information.

### 4.2.2.2 Register a new PCF for a PDU Session binding information



#### Figure 4.2.2.2-1: NF service consumer register a new PCF for a PDU Session binding information

The NF service consumer shall invoke the Nbsf\_Management\_Register service operation to register the PDU session binding information for a UE in the BSF. The NF service consumer shall send for this an HTTP POST request with "{apiRoot}/nbsf-management/<apiVersion>/pcfBindings" as Resource URI representing the "PCF for a PDU Session Bindings", as shown in figure 4.2.2.2-1, step 1, to create a binding information for an "Individual PCF for a PDU Session Binding" according to the information (e.g. UE address(es), SUPI, GPSI, DNN, S-NSSAI) in the message body. When the "ExtendedSamePcf" feature is not supported, the "PcfBinding" data structure provided in the request body shall include:

- if the "MultiUeAddr" feature is not supported or not yet known, address information of the served UE consisting of:
  - (i) either IP address information consisting of:
    - + the IPv4 address encoded as "ipv4Addr" attribute; and/or
    - + the /128 IPv6 address, the IPv6 address prefix or an IPv6 prefix shorter than /64 encoded as "ipv6Prefix" attribute; or
  - (ii) the MAC address encoded as "macAddr48" attribute;

Otherwise, address information of the served UE consisting of:

- (i) any IP address information consisting of:
  - + the IPv4 address encoded as "ipv4Addr" attribute;
  - + the /128 IPv6 address, the IPv6 address prefix or an IPv6 prefix shorter than /64 encoded as "ipv6Prefix" attribute; and/or
  - + the additional /128 IPv6 addresses, the IPv6 address prefixes or IPv6 prefixes shorter than /64 encoded as "addIpv6Prefixes" attribute; or
- (ii) the MAC address encoded as "macAddr48" attribute and/or the additional MAC addresses encoded as "addMacAddrs" attribute;
- PCF address information consisting of:
  - (i) if the PCF supports the Npcf\_PolicyAuthorization service:
    - + the FQDN of the PCF encoded as "pcfFqdn" attribute; and/or
    - + a description of IP endpoints at the PCF hosting the Npcf\_PolicyAuthorization service encoded as "pcfIpEndPoints" attribute; and
  - (ii) if the PCF supports the Rx interface:
    - + the Diameter host id of the PCF encoded as "pcfDiamHost"; and
    - + the Diameter realm of the PCF encoded as"pcfDiamRealm" attributes;

- DNN encoded as "dnn" attribute;
- S-NSSAI encoded as "snssai" attribute; and
- If the "SamePcf" feature defined in clause 5.8 is supported and the PCF determines based on operator policies that the same PCF shall be selected for the SM Policy associations:
  - (i) PCF address information for Npcf\_SMPolicyControl service consisting of:
    - + the FQDN of the PCF encoded as "pcfSmFqdn" attribute; or
    - + a description of IP endpoints at the PCF hosting the Npcf\_SMPolicyControl service encoded as "pcfSmIpEndPoints" attribute; and
  - (ii) the parameters combination for selecting the same PCF encoded within the "paraCom" attribute if the PCF registers the binding information for the indicated parameter combination for the first time.
- NOTE 1: When the "SamePcf" feature is supported, the PCF omits the "paraCom" attribute when creates the corresponding binding information related to the subsequent PDU sessions for the same parameter combination.

and may include:

- SUPI encoded as "supi" attribute;
- GPSI encoded as "gpsi" attribute;
- IPv4 address domain encoded as "ipDomain" attribute; and
- framed routes consisting of:
  - (i) one or more framed routes within the "ipv4FrameRouteList" attribute for IPv4; and/or
  - (ii) one or more framed routes within the "ipv6FrameRouteList" attribute for IPv6.

When the "TimeSensitiveNetworking" feature or the "TimeSensitiveCommunication" feature is supported by the PCF as defined in clause 5.8 of 3GPP TS 29.512 [21], and for Ethernet type of PDU sessions, the address information of the served UE contains the MAC address of the DS-TT port encoded in the "macAddr48" attribute as received by the PCF when the SMF reports the bridge information of the detected TSC user plane node.

NOTE 2: For the integration with time sensitive communication networks using IP type of applications, the address information of the served UE contains the UE IP address of the corresponding PDU session.

When the "ExtendedSamePcf" feature is supported the address information of the served UE may be provided if available, i.e., the "ipv4Addr", the "ipv6Prefix" and/or "addIpv6Prefixes" attributes or the "macAddr48" and/or "addMacAddrs" attributes may be provided if available.

When the "ExtendedSamePcf" feature is supported the PCF address for the Npcf\_PolicyAuthorization and/or Rx interface may be provided if available, i.e., the "pcfFqdn" and/or the "pcfIpEndPoints" attributes, and/or the "pcfDiamHost" and/or the "pcfDiamRealm" attributes may be provided if available.

NOTE 3: Before requesting the BSF to check if there is an existing PCF binding information for the same UE ID, S-NSSAI and DNN combination registered by other PCF(s), the PCF determines whether the BSF supports the "SamePcf" and/or "ExtendedSamePcf" features either via local configuration or by checking the BSF profile retrieved from the NRF as specified in 3GPP TS 29.510 [12].

Upon the reception of an HTTP POST request with: "{apiRoot}/nbsf-management/<apiVersion>/pcfBindings" as Resource URI and "PcfBinding" data structure as request body, the BSF shall:

- create new binding information;
- assign a bindingId; and
- store the binding information.

The PCF as NF service consumer may provide PCF Id in "pcfId" attribute and recovery timestamp in "recoveryTime" attribute. The BSF may use the "pcfId" attribute to supervise the status of the PCF as described in clause 5.2 of

3GPP TS 29.510 [12] and perform necessary clean up upon status change of the PCF later, and/or both the "pcfId" attribute and the "recoveryTime" attribute in clean up procedure as described in clause 6.4 of 3GPP TS 23.527 [17].

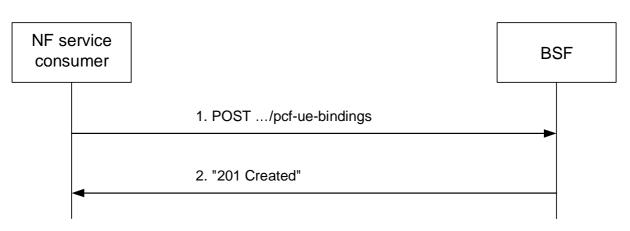
The PCF as a NF service consumer may provide PCF Set Id within the "pcfSetId" attribute and "bindLevel" attribute set to NF\_SET or provide PCF Set Id within the "pcfSetId" attribute, PCF instance Id within the "pcfId" attribute and "bindLevel" attribute set to NF\_INSTANCE.

If the BSF created an "Individual PCF for a PDU Session Binding" resource, the BSF shall respond with "201 Created" status code with the message body containing a representation of the created binding information, as shown in figure 4.2.2.2-1, step 2. The BSF shall include a Location HTTP header field containing the URI of the created binding information, i.e. "{apiRoot}/nbsf-management/<apiVersion>/pcfBindings/{bindingId}".

If errors occur when processing the HTTP POST request, the PCF shall apply error handling procedures as specified in clause 5.7.

If the "SamePcf" feature defined in clause 5.8 is supported and the "paraCom" attribute is included in the HTTP POST message, the BSF shall check the received "paraCom" attribute. If the BSF detects that there is an existing PCF binding information including the same "dnn", "snssai" and "supi" attribute values as each of the corresponding attribute values within the "paraCom" attribute, the BSF shall reject the request with an HTTP "403 Forbidden" status code and shall include in the response the "ExtProblemDetails" data structure including the FQDN of the existing PCF hosting the Npcf\_SMPolicyControl service within the "pcfSmFqdn" attribute or the description of IP endpoints at the existing PCF hosting the Npcf\_SMPolicyControl service within the "pcfSmIpEndPoints" attribute of "BindingResp" data structure, and the "cause" attribute of the "ProblemDetails" data structure set to "EXISTING\_BINDING\_INFO\_FOUND".

### 4.2.2.3 Register a new PCF for a UE binding information





The NF service consumer shall invoke the Nbsf\_Management\_Register service operation to register the PCF for a UE binding information in the BSF. The NF service consumer shall send for this an HTTP POST request with "{apiRoot}/nbsf-management/<apiVersion>/pcf-ue-bindings" as Resource URI representing the "PCF for a UE Bindings", as shown in figure 4.2.2.3-1, step 1, to create a binding information for an "Individual PCF for a UE Binding" according to the information in the message body.

The "PcfForUeBinding" data structure included in the request message body shall include:

- SUPI encoded as "supi" attribute; and
- if the PCF supports the Npcf\_AMPolicyAuthorization service, the Npcf\_AMPolicyAuthorization service address information consisting of:
  - a. the FQDN of the PCF encoded as "pcfForUeFqdn" attribute; and/or
  - b. a description of IP endpoints at the PCF hosting the Npcf\_AMPolicyAuthorization service encoded as "pcfForUeIpEndPoints" attribute;

NOTE: In this release of the specification the PCF for a UE registering the binding information in the BSF supports the Npcf\_AMPolicyAuthorization service.

and may include:

- GPSI encoded as "gpsi" attribute;
- PCF instance Id in "pcfId" attribute;
- the PCF Set identifier in the "pcfSetId" attribute; and
- the binding level in the "bindLevel" attribute.

Upon the reception of an HTTP POST request with: "{apiRoot}/nbsf-management/<apiVersion>/pcf-ue-bindings" as Resource URI and "PcfForUeBinding" data structure as request body, the BSF shall:

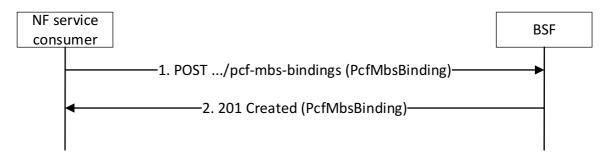
- create new binding information;
- assign a bindingId; and
- store the binding information.

The PCF as a NF service consumer may provide information about the PCF Set and the binding level of subsequent request to the same or different PCF instances for the Npcf\_AMPolicyControl service. The PCF may provide the PCF Set Id within the "pcfSetId" attribute and "bindLevel" attribute set to NF\_SET, or may provide the PCF Set Id within the "pcfSetId" attribute, PCF instance Id within the "pcfId" attribute and "bindLevel" attribute and "bindLevel" attribute set to NF\_INSTANCE.

If the BSF created an "Individual PCF for a UE Binding" resource, the BSF shall respond with "201 Created" status code with the message body containing a representation of the created binding information, as shown in figure 4.2.2.3-1, step 2. The BSF shall include a Location HTTP header field containing the URI of the created binding information, i.e. "{apiRoot}/nbsf-management/<apiVersion>/pcf-ue-bindings/{bindingId}".

If errors occur when processing the HTTP POST request, the PCF shall apply error handling procedures as specified in clause 5.7.

#### 4.2.2.4 Register a new PCF for an MBS Session binding information



#### Figure 4.2.2.4-1: PCF for an MBS Session Binding information Registration procedure

- The NF service consumer (e.g. PCF for an MBS Session) shall invoke the Nbsf\_Management\_Register service operation to register a new PCF for an MBS Session binding at the BSF. The NF service consumer shall send for this purpose an HTTP POST request targeting the "PCF for an MBS Session Bindings" resource URI, i.e. "{apiRoot}/nbsf-management/v1/pcf-mbs-bindings", with the request body containing the PcfMbsBinding data structure that shall include:
  - the identifier of the MBS Session to which the MBS Session binding is related, within the "mbsSessionId" attribute;
  - the FQDN of the PCF handling the MBS Session, if available, within the "pcfFqdn" attribute; and
  - the IP end points of the PCF handling the MBS Session, if available, within the "pcfIpEndPoints" attribute;

and may include:

- the identifier of the PCF instance handling the concerned MBS Session, within the "pcfId" attribute;
- the identifier of the PCF set to which the PCF instance handling the concerned MBS Session belongs, within the "pcfSetId" attribute;
- the level of binding of the PCF handling the concerned MBS Session, within the "bindLevel" attribute; and
- the recovery timestamp of the NF service consumer (e.g. PCF for an MBS Session), within the "recoveryTime" attribute.

If the NF service consumer (e.g. PCF for an MBS Session) provides the PCF instance ID within the "pcfId" attribute, and optionally the recovery timestamp within "recoveryTime" attribute, the BSF may use this information to carry out the clean-up procedures defined in clause 6.4 of 3GPP TS 23.527 [17], if necessary.

2. Upon successful processing of the received HTTP POST request, the BSF shall check if there is an existing MBS Session Binding information with the same "mbsSessionId" attribute value. If it is the case, the the BSF shall reject the request with an HTTP "403 Forbidden" status code with the response body containing the MbsExtProblemDetails data structure that shall include the FQDN of the existing PCF within the "pcfFqdn" attribute or the description of the IP endpoints of the existing PCF within the "pcfIpEndPoints" attribute of the MbsBindingResp data structure, and the "cause" attribute of the ProblemDetails data structure set to "EXISTING\_BINDING\_INFO\_FOUND".

If there is not existing MBS Session Binding information for the provided "mbsSessionId" attribute, the BSF shall create a new "Individual PCF for an MBS Session Binding" resource to store the requested PCF for an MBS Session binding. The BSF shall then respond to the NF service consumer with an HTTP "201 Created" status code including an HTTP Location header field containing the URI of the created "Individual PCF for an MBS Session Binding" resource, and the response body containing a representation of the created resource within the PcfMbsBinding data structure.

If errors occur when processing the HTTP POST request, the BSF shall apply the error handling procedures, as specified in clause 5.7.

# 4.2.3 Nbsf\_Management\_Deregister Service Operation

#### 4.2.3.1 General

This service operation allows the NF service consumer to delete existing PCF for a PDU session binding information for a UE at the BSF. It is executed by deleting the corresponding "Individual PCF for a PDU Session Binding" resource. The operation is invoked by issuing an HTTP DELETE request targeting the resource URI representing the specific PCF for a PDU session binding information that is to be deleted.

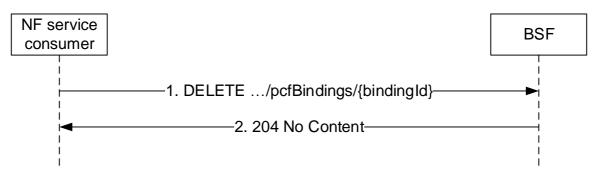
This service operation also allows the NF service consumer to delete existing PCF for a UE binding information for a UE at the BSF. It is executed by deleting the corresponding "Individual PCF for a UE Binding" resource. The operation is invoked by issuing an HTTP DELETE request targeting the resource URI representing the specific PCF for a UE binding information that is to be deleted.

This service operation also allows the NF service consumer to delete existing PCF for an MBS Session binding information for an MBS Session at the BSF. It is executed by deleting the corresponding "Individual PCF for an MBS Session Binding" resource. The operation is invoked by issuing an HTTP DELETE request targeting the resource URI representing the specific PCF for an MBS Session binding information that is to be deleted.

The following procedures using the Nbsf\_Management\_Deregistration service operation are supported:

- Deregister an individual PCF for a PDU Session binding information.
- Deregister an individual PCF for a UE binding information.
- Deregister an individual PCF for an MBS Session binding information.

### 4.2.3.2 Deregister an individual PCF for a PDU Session binding information





The NF service consumer shall invoke the Nbsf\_Management\_Deregister service operation to deregister the PCF for a PDU session binding information for a UE in the BSF. The NF service consumer shall send an HTTP DELETE request with "{apiRoot}/nbsf-management/<apiVersion>/pcfBindings/{bindingId}" as Resource URI, where "{bindingId}" is the "Individual PCF for a PDU Session Binding" resource identifier that is to be deleted, as shown in figure 4.2.3.2-1, step 1.

Upon the reception of an HTTP DELETE request with: "{apiRoot}/nbsfmanagement/<apiVersion>/pcfBindings/{bindingId}" as Resource URI, the BSF shall:

- remove the corresponding binding information.

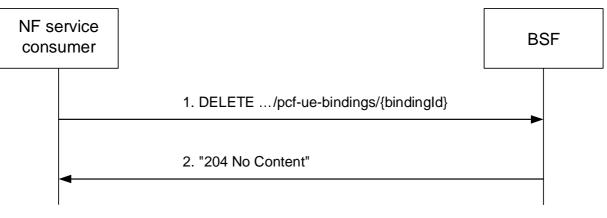
If the HTTP DELETE request message from the NF service consumer is accepted, the BSF shall respond with "204 No Content" status code, as shown in figure 4.2.3.2-1, step 2.

If errors occur when processing the HTTP DELETE request, the BSF shall send an HTTP error response as specified in clause 5.7.

If the Individual PCF for a PDU Session Binding resource does not exist, the BSF shall respond with "404 Not Found" error code.

If the feature "ES3XX" is supported, and the BSF determines the received HTTP DELETE request needs to be redirected, the BSF shall send an HTTP redirect response as specified in clause 6.10.9 of 3GPP TS 29.500 [6].

### 4.2.3.3 Deregister an individual PCF for a UE binding information



#### Figure 4.2.3.3-1: PCF for a UE Binding Information Deregistration

The NF service consumer shall invoke the Nbsf\_Management\_Deregister service operation to deregister the session binding information for a UE in the BSF. The NF service consumer shall send an HTTP DELETE request with "{apiRoot}/nbsf-management/<apiVersion>/pcf-ue-bindings/{bindingId}" as Resource URI, where "{bindingId}" is the "Individual PCF for a UE Binding" resource identifier that is to be deleted, as shown in figure 4.2.3.3-1, step 1.

Upon the reception of an HTTP DELETE request with: "{apiRoot}/nbsf-management/<apiVersion>/pcf-ue-bindings/{bindingId}" as Resource URI, the BSF shall:

- remove the corresponding binding information.

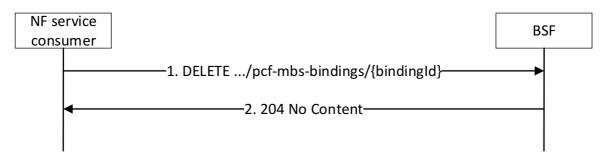
If the HTTP DELETE request message from the NF service consumer is accepted, the BSF shall respond with "204 No Content" status code, as shown in figure 4.2.3.3-1, step 2.

If errors occur when processing the HTTP DELETE request, the BSF shall send an HTTP error response as specified in clause 5.7.

If the Individual PCF for a UE Binding resource does not exist, the BSF shall respond with "404 Not Found" error code.

If the BSF determines the received HTTP DELETE request needs to be redirected, the BSF shall send an HTTP redirect response as specified in clause 6.10.9 of 3GPP TS 29.500 [6].

#### 4.2.3.4 Deregister an individual PCF for an MBS Session binding information



#### Figure 4.2.3.4-1: PCF for an MBS Session Binding information Deregistration procedure

- The NF service consumer shall invoke the Nbsf\_Management\_Deregister service operation to deregister an
  existing PCF for an MBS Session Binding at the BSF. The NF service consumer shall send for this purpose an
  HTTP DELETE request targeting the URI of the concerned "Individual PCF for an MBS Session Binding"
  resource, i.e. "{apiRoot}/nbsf-management/<apiVersion>/pcf-mbs-bindings/{bindingId}".
- 2. Upon success, the BSF shall delete the concerned "Individual PCF for an MBS Session Binding" resource and respond to the NF service consumer with an HTTP "204 No Content" status code.

If errors occur when processing the HTTP DELETE request, the BSF shall apply the error handling procedures specified in subclause 5.7.

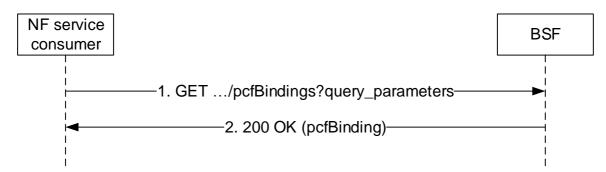
# 4.2.4 Nbsf\_Management\_Discovery Service Operation

# 4.2.4.1 General

This service operation allows the service consumer to use the HTTP GET method to obtain the address information of the selected PCF.

- Retrieve the PCF binding information for a PDU session.
- Retrieve the PCF binding information for a UE.
- Retrieve the PCF binding information for an MBS Session.

#### 4.2.4.2 Retrieve the PCF binding information for a PDU session



#### Figure 4.2.4.2-1: NF service consumer retrieve the PCF binding information for a PDU session

The NF service consumer shall invoke the Nbsf\_Management\_Discovery service operation to obtain address information of the selected PCF for a PDU session in the BSF. The NF service consumer shall send an HTTP GET request with "{apiRoot}/nbsf-management/<apiVersion>/pcfBindings" as Resource URI, and "query parameters" that shall include:

- UE address;

and may include:

- SUPI or GPSI;
- DNN and optionally S-NSSAI; and
- IPv4 address domain.
- NOTE: The query parameters S-NSSAI and/or IPv4 address domain are helpful in the scenario of IPv4 address overlapping where the same IPv4 address may be allocated to UE PDU sessions.

Upon the reception of an HTTP GET request with: "{apiRoot}/nbsf-management/<apiVersion>/pcfBindings" as Resource URI, the BSF shall search the corresponding binding information. If "ipv6Prefix" is used as an UE IPv6 address in the query parameters, the BSF shall use the longest prefix match to find a matching IPv6 prefix so that the IPv6 address in the query parameters is within the address range covered by that matching IPv6 prefix. The IPv6 address in the query parameters shall be formatted as an IPv6 prefix value including the trailing prefix length "/128". If the framed routes exist in the binding information, the BSF shall use framed routes to match the UE address in the query parameters.

If the HTTP request message from the NF service consumer is accepted and a session binding resource matching the query parameters exists, the BSF shall reply with an HTTP "200 OK" response, as shown in figure 4.2.4.2-1, step 2, containing the corresponding "PcfBinding" data structure, as provided by the PCF during the Nbsf\_Management\_Register Service Operation, in the response body containing PCF addressing information, and if available, the related PCF Set Id and PCF instance Id. If there is no PCF binding information for a PDU session matching the query parameters, the BSF shall respond with an HTTP "204 No Content".

NOTE 2: The NF service consumer (such as the AF or NEF) uses the PCF binding information as described in 3GPP TS 29.513 [5] clause 8.4.2 (see bullets d) and e) in that clause). If the NF service consumer (such as the AF or NEF) is not able to reach the received PCF address(es), the NF service consumer can use the PCF Set Id and the PCF instance Id as specified in 3GPP TS 29.513 [5] clause 8.4.2.

If the "PCF for a PDU Session Bindings" resource does not exist, the BSF shall respond with "404 Not Found" HTTP error code. If an invalid combination of query parameters (i.e. a combination without UE address) is contained in the request URI, the BSF shall respond with an HTTP "400 Bad Request" error code containing "MANDATORY\_QUERY\_PARAM\_MISSING" as application error within the ProblemDetails IE. If more than one Individual PCF for a PDU Session Binding resources are found, the BSF shall respond with an HTTP "400 Bad Request" error code containing "MULTIPLE\_BINDING\_INFO\_FOUND" as application error within the ProblemDetails IE.

### 4.2.4.3 Retrieve the PCF binding information for a UE

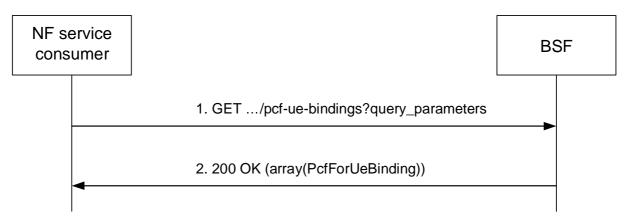


Figure 4.2.4.3-1: NF service consumer retrieve the PCF binding information for a UE

The NF service consumer shall invoke the Nbsf\_Management\_Discovery service operation to obtain address information of the selected PCF for a UE in the BSF. The NF service consumer shall send an HTTP GET request with "{apiRoot}/nbsf-management/<apiVersion>/pcf-ue-bindings" as Resource URI, and "query parameters" that shall include:

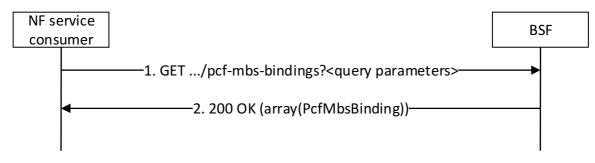
- SUPI and/or GPSI;

Upon the reception of an HTTP GET request with: "{apiRoot}/nbsf-management/<apiVersion>/pcf-ue-bindings" as Resource URI, the BSF shall search the corresponding binding information.

If the HTTP request message from the NF service consumer is accepted and a binding resource matching the query parameters exists, the BSF shall reply with an HTTP "200 OK" response, as shown in figure 4.2.4.3-1, step 2, containing the corresponding "PcfForUeBinding" data structure(s), as provided by the PCF during the Nbsf\_Management\_Register Service Operation, in the response body containing PCF addressing information, and if available, the related PCF Set Id and PCF instance Id. If there is no PCF binding information for a UE matching the query parameters, the BSF shall respond with an HTTP "200 OK" response with an empty array (i.e. "[]" in JSON).

NOTE: If the NF service consumer (such as the AF or NEF) is not able to reach the received PCF address(es), the NF service consumer can use the PCF Set Id and the PCF instance Id as specified in 3GPP TS 29.513 [5] clause 6.2.

### 4.2.4.4 Retrieve the PCF binding information for an MBS Session



### Figure 4.2.4.4-1: PCF for an MBS Session Binding Retrieval procedure

- The NF service consumer (e.g. NEF, MBSF, AF) shall invoke the Nbsf\_Management\_Discovery service operation to obtain from the BSF the addressing information of the selected PCF for an MBS Session. The NF service consumer shall send for this purpose an HTTP GET request targeting the "PCF for an MBS Session Bindings" resource URI, i.e. "{apiRoot}/nbsf-management/<apiVersion>/pcf-mbs-bindings", which shall include the following query parameters:
  - the identifier of the MBS Session to which the requested MBS Session binding is related, within the "mbs-session-id" query parameter.

- 2. Upon the reception of an HTTP GET request with: "{apiRoot}/nbsf-management/<apiVersion>/pcf-mbsbindings" as Resource URI, the BSF shall search the corresponding binding information. If the HTTP GET request from the NF service consumer is accepted and a corresponding "Individual PCF for an MBS Session Binding" resource matching the provided query parameters exists, the BSF shall respond with an HTTP "200 OK" response, as shown in figure 4.2.4.4-1, step 2, containing the corresponding "PcfMbsBinding" data structure, as provided by the PCF during the Nbsf\_Management\_Register Service Operation, in the response body containing PCF addressing information, and if available, the related PCF Set Id and PCF instance Id. If there is no PCF binding information for a UE matching the query parameters, the BSF shall respond with an HTTP "200 OK" response with an empty array (i.e. "[]" in JSON).
- NOTE: If the NF service consumer (such as the AF, NEF or MBSF) is not able to reach the received PCF address(es), the NF service consumer can use the PCF Set Id and the PCF instance Id as specified in clause 8.6 of 3GPP TS 29.513 [5].

If errors occur when processing the HTTP GET request, the BSF shall apply the error handling procedures, as specified in clause 5.7.

If an invalid combination of query parameters (i.e. a combination without MBS Session Id) is contained in the request URI, the BSF shall respond with an HTTP "400 Bad Request" error code containing "MANDATORY\_QUERY\_PARAM\_MISSING" as application error within the ProblemDetails IE.

If more than one Individual PCF for an MBS Session Binding resources are found, the BSF shall respond with an HTTP "400 Bad Request" error code containing "MULTIPLE\_BINDING\_INFO\_FOUND" as application error within the ProblemDetails IE.

If the "PCF for an MBS Session Bindings" resource does not exist, the BSF shall respond with a "404 Not Found" HTTP error code.

# 4.2.5 Nbsf\_Management\_Update Service Operation

#### 4.2.5.1 General

This service operation allows the NF service consumer to update an existing PCF for a PDU session binding information for a UE in the BSF by providing the information to be updated (e.g. the UE address(es)), and the BSF updates the PDU session binding information.

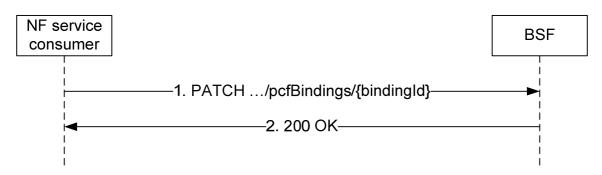
This service operation also allows the NF service consumer to update an existing PCF for a UE binding information for a UE in the BSF by providing the information to be updated (e.g. PCF instance, and related PCF address), and the BSF updates the UE binding information.

This service operation also allows the NF service consumer to update an existing PCF for an MBS Session binding information for an MBS Session at the BSF by providing the information to be updated (e.g. PCF instance, PCF addresses), and the BSF update the MBS session binding information.

The following procedures using the Nbsf\_Management\_Update service operation are supported:

- Update an existing PCF for a PDU Session binding information.
- Update an existing PCF for a UE binding information.
- Update an existing PCF for an MBS Session binding information.

#### 4.2.5.2 Update an existing PCF for a PDU Session binding information



#### Figure 4.2.5.2-1: NF service consumer update an existing PCF for a PDU Session binding information

If the feature "BindingUpdate" is supported, the NF service consumer shall invoke the Nbsf\_Management\_Update service operation to update PCF for a PDU the session binding information for a UE in the BSF. The NF service consumer shall send an HTTP PATCH request with "{apiRoot}/nbsf-

management/<apiVersion>/pcfBindings/{bindingId}" as Resource URI, where "{bindingId}" is the "Individual PCF for a PDU Session Binding" resource identifier that is to be updated, as shown in figure 4.2.5.2-1, step 1. The "PcfBindingPatch" data structure provided in the request body shall contain the information to be updated as follows.

The "PcfBindingPatch" data structure:

- for the IP address information of the served UE:
  - a) shall contain the "ipv4Addr" attribute if the IPv4 address is modified, or if the "ExtendedSamePcf" feature is supported, if the IPv4 address was not previously provided, and may contain the "ipDomain" attribute if the IPv4 address domain is modified or if the "ExtendedSamePcf" feature is supported, if the IPv4 address domain was not previously provided and applies. To remove the IPv4 address the "ipv4Addr" attribute shall be set to "null" and if applicable, the "ipDomain" attribute shall be set to "null"; and/or
  - b) shall contain the "ipv6Prefix" attribute if the IPv6 address information is modified, or if the "ExtendedSamePcf" feature is supported, if the IPv6 address information was not previously provided. The "ipv6Prefix" attribute shall be set to "null" if the IPv6 address information is removed; and/or
  - c) if the "MultiUeAddr" feature is supported, shall contain:
    - 1) the "addIpv6Prefixes" attribute containing the new complete list of additional IPv6 Address Prefixes if the additional IPv6 address information is modified, or if the "ExtendedSamePcf" feature is supported, the current list of IPv6 address prefixes if it was not previously provided; or
    - 2) the "addIpv6Prefixes" attribute set to "null" if all additional IPv6 Address Prefixes are removed; or
- for the MAC address information of the served UE:
  - a) shall contain the "macAddr48" attribute if the MAC address is modified, or if the "ExtendedSamePcf" feature is supported, if the MAC address was not previously provided. The "macAddr48" attribute shall be set to "null" if the MAC address is removed; and/or
  - b) if the "MultiUeAddr" feature is supported, shall contain:
    - 1) the "addMacAddrs" attribute containing the new complete list of additional MAC addresses if the additional MAC address information is modified, or if the "ExtendedSamePcf" feature is supported, the current list of MAC address(es) if it was not previously provided; or
    - 2) the "addMacAddrs" attribute set to "null" if all additional MAC addresses are removed; or
- for the PCF instance and the associated PCF address information of the PCF holding the SM policy association, should contain if a new PCF instance is selected:
  - a) the PCF instance ID encoded as "pcfId" attribute;
  - b) if the PCF supports the Npcf\_PolicyAuthorization service:

- 1) the FQDN of the PCF encoded as "pcfFqdn" attribute; and/or
- 2) a description of IP endpoints at the PCF hosting the Npcf\_PolicyAuthorization service encoded as "pcfIpEndPoints" attribute; and/or
- c) if the PCF supports the Rx interface:
  - 1) the Diameter host id of the PCF encoded as "pcfDiamHost"; and
  - 2) the Diameter realm of the PCF and "pcfDiamRealm" attributes.

If the BSF cannot successfully fulfil the received HTTP PATCH request due to the internal BSF error or due to the error in the HTTP PATCH request, the BSF shall send the HTTP error response as specified in clause 5.7.


Otherwise, upon the reception of the HTTP PATCH request with: "{apiRoot}/nbsfmanagement/<apiVersion>/pcfBindings/{bindingId}" as Resource URI and the "PcfBindingPatch" data structure as request body, the BSF shall update the binding information.

If the BSF successfully updated an "Individual PCF for a PDU Session Binding" resource, the BSF shall respond with "200 OK" status code with the message body containing the resource representation with the updated PCF for a PDU session binding information in the "PcfBinding" data structure, as shown in figure 4.2.5.2-1, step 2.

If errors occur when processing the HTTP PATCH request, the BSF shall send an HTTP error response as specified in clause 5.7.

If the feature "ES3XX" is supported, and the BSF determines the received HTTP PATCH request needs to be redirected, the BSF shall send an HTTP redirect response as specified in clause 6.10.9 of 3GPP TS 29.500 [6].

#### 4.2.5.3 Update an existing PCF for a UE binding information



#### Figure 4.2.5.3-1: NF service consumer update an existing PCF for a UE binding information

The NF service consumer shall invoke the Nbsf\_Management\_Update service operation to update the PCF for a UE binding information for a UE in the BSF. The NF service consumer shall send an HTTP PATCH request with "{apiRoot}/nbsf-management/<apiVersion>/pcf-ue-bindings/{bindingId}" as Resource URI, where "{bindingId}" is the "Individual PCF for a UE Binding" resource identifier that is to be updated, as shown in figure 4.2.5.3-1, step 1. The "PcfForUeBindingPatch" data structure provided in the request body shall contain the information to be updated as follows.

The "PcfForUeBindingPatch" data structure, for the PCF instance and the associated PCF address information of the PCF holding the AM policy association, shall contain if a new PCF instance is selected:

- a) the PCF instance ID encoded as "pcfId" attribute; and
- b) if the PCF supports the Npcf\_AMPolicyAuthorization service, the Npcf\_AMPolicyAuthorization service address information consisting of:
  - 1) the FQDN of the PCF encoded as "pcfForUeFqdn" attribute; and/or

- 2) a description of IP endpoints at the PCF hosting the Npcf\_AMPolicyAuthorization service encoded as "pcfForUeIpEndPoints" attribute.
- NOTE: In this release of the specification the PCF for a UE registering the binding information in the BSF supports the Npcf\_AMPolicyAuthorization service.

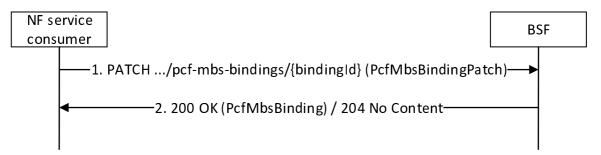
If the BSF cannot successfully fulfill the received HTTP PATCH request due to the internal BSF error or due to the error in the HTTP PATCH request, the BSF shall send the HTTP error response as specified in clause 5.7.

Otherwise, upon the reception of the HTTP PATCH request with: "{apiRoot}/nbsf-management/<apiVersion>/pcf-uebindings/{bindingId}" as Resource URI and the "PcfForUeBindingPatch" data structure as request body, the BSF shall update the binding information.

If the BSF successfully updated an "Individual PCF for a UE Binding" resource, the BSF shall respond with "200 OK" status code with the message body containing the resource representation with the updated PCF for a UEbinding information in the "PcfForUeBinding" data structure, as shown in figure 4.2.5.3-1, step 2.

If the BSF determines the received HTTP PATCH request needs to be redirected, the BSF shall send an HTTP redirect response as specified in clause 6.10.9 of 3GPP TS 29.500 [6].

#### 4.2.5.4 Update an existing PCF for an MBS Session binding information



# Figure 4.2.5.4-1: NF service consumer updates an existing PCF for an MBS Session binding information

- The NF service consumer (e.g. PCF handling the MBS Session) shall invoke the Nbsf\_Management\_Update service operation to request the modification of an existing PCF for an MBS Session binding information for an MBS Session at the BSF. The NF service consumer shall send for this purpose an HTTP PATCH request targeting the URI of the concerned "Individual PCF for an MBS Session Binding" resource, i.e. "{apiRoot}/nbsfmanagement/<apiVersion>/pcf-mbs-bindings/{bindingId}", with the request body containing the PcfMbsBindingPatch data structure including the requested modifications.
- 2. Upon successful modification of the PCF for an MBS Session binding, the BSF shall respond with either:
  - an HTTP "200 OK" status code with the response body containing a representation of the updated "Individual PCF for an MBS Session Binding" resource wihin the PcfMbsBinding data structure; or
  - an HTTP "204 No Content" status code.

If errors occur when processing the HTTP PATCH request, the BSF shall apply the error handling procedures, as specified in subclause 5.7.

# 4.2.6 Nbsf\_Management\_Subscribe Service Operation

### 4.2.6.1 General

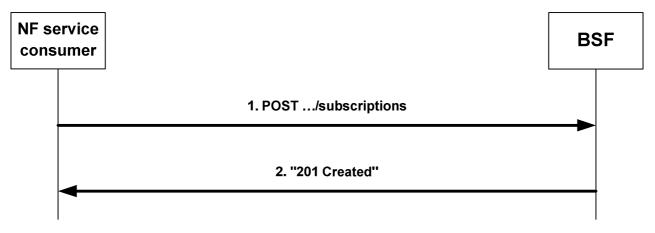
This service operation is used by an NF service consumer to subscribe to the notifications of registration/deregistration events for the PCF for a PDU Session or PCF for a UE.

The following procedures using the Nbsf\_Management\_Subscribe service operation are supported:

- Creating a new subscription;
- Modifying an existing subscription.

### 4.2.6.2 Creating a new subscription

Figure 4.2.6.2-1 illustrates the creation of a subscription.



#### Figure 4.2.6.2-1: Creation of a subscription

To subscribe to event notifications, the NF service consumer shall send an HTTP POST request with: "{apiRoot}/nbsf-management/<apiVersion>/subscriptions" as Resource URI and the BsfSubscription data structure as request body that shall include:

- an URI where to receive the requested notifications within the "notifUri" attribute;
- a Notification Correlation Identifier provided by the NF service consumer for the requested notifications within the "notifCorreId" attribute;
- identification of the events to subscribe as "events" attribute;
- the SUPI within the "supi" attribute;
- if the NF service consumer subscribes to event notifications of newly registered and deregistered PCF for a PDU session, the "events" attribute indicating

"PCF\_PDU\_SESSION\_BINDING\_REGISTRATION"/"PCF\_PDU\_SESSION\_BINDING\_DEREGISTRATIO N" and/or subscribes to the event notifications of binding registration of the first PDU session and deregistration of the last PDU session for a S-NSSAI and DNN combination indicating

"SNSSAI\_DNN\_BINDING\_REGISTRATION"/"SNSSAI\_DNN\_BINDING\_DEREGISTRATION" respectively, and one DNN and S-NSSAI pair to which the subscription applies within the "snssaiDnnPairs" attribute and, when the subscription applies to more than one DNN and S-NSSAI, the list of the remaining DNN and S-NSSAI pairs to which the subscription applies within the "addSnssaiDnnPairs" attribute, which includes the DNN within the "dnn" attribute and the S-NSSAI within the "snssai" attribute;

- NOTE 1: When the subscribed event is SNSSAI\_DNN\_BINDING\_REGISTRATION and SNSSAI\_DNN\_BINDING\_DEREGISTRATION, only the status of the binding for the concerned S-NSSAI and DNN combination is reported, i.e., it is not needed to report the complete binding related information, but only an indication of registration or deregistration event.
- if the NF service consumer subscribes to event notifications of newly registered and deregistered PCF for a UE, the "events" attribute indicating "PCF\_UE\_BINDING\_REGISTRATION"/"PCF\_UE\_BINDING\_DEREGISTRATION".

The BsfSubscription data structure as request body may also include:

- the GPSI within the "gpsi" attribute.

If the BSF cannot successfully fulfil the received HTTP POST request due to an internal BSF error or an error in the HTTP POST request, the PCF shall send an HTTP error response as specified in clause 5.7.

Upon successful reception of the HTTP POST request with "{apiRoot}/nbsf-management/<apiVersion>/subscriptions" as request URI and "BsfSubscription" data structure as request body, the BSF shall create a new "Individual Binding Subscription" resource, store the subscription and send a HTTP "201 Created" response as shown in figure 4.2.6.2-1, step 2. The BSF shall include in the "201 Created" response:

- a Location header field; and
- a "BsfSubscriptionResp" data type in the payload body.

The Location header field shall contain the URI of the created individual application session context resource i.e., "{apiRoot}/nbsf-management/<apiVersion>/subscriptions/{subId}".

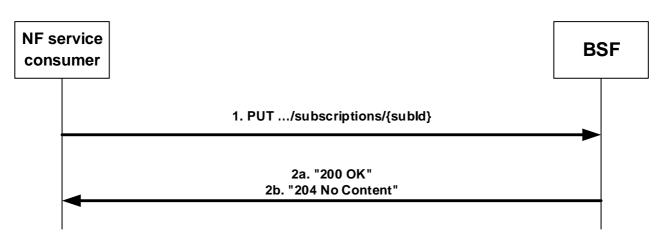
The "BsfSubscriptionResp" data type shall contain:

- the representation of the created "Individual Binding Subscription" resource within the "BsfSubscription" data type; and
- when the BSF already has available the requested information at the time of the event subscription request, the related notification information within the "BsfNotification" data type as specified in clause 4.2.8.2.

The subscription to any event lasts till the NF service consumer terminates it as described in subsclause 4.2.7.2. For every subscribed event, the continuous reporting notification method shall apply.

#### 4.2.6.3 Modifying an existing subscription

Figure 4.2.6.3-1 illustrates the modification of an existing subscription.



#### Figure 4.2.6.3-1: Modification of an existing subscription

To modify an existing subscription to event notifications, the NF service consumer shall send an HTTP PUT request with: "{apiRoot}/nbsf-management/<apiVersion>/subscriptions/{subId}" as Resource URI, where "{subId}" is the subscription correlation ID of the existing subscription, and BsfSubscription data structure as request body as described in clause 4.2.6.2.

- NOTE 1: The "notifUri" attribute within the BsfSubscription data structure can be modified to request that subsequent notifications are sent to a new NF service consumer.
- NOTE 2: This service operation does not allow the unsubscription of all subscribed events. The unsubscription of all subscribed events is described in clause 4.2.7.2.

Upon the reception of an HTTP PUT request with: "{apiRoot}/nbsf-management/<apiVersion>/subscriptions/{subId}" as Resource URI and BsfSubscription data structure as request body, if the received HTTP request is successfully processed and accepted, the BSF shall:

- update the concerned subscription; and

- send an HTTP "200 OK" response with a response body containing a representation of the updated subscription in the BsfSubscriptionResp data structure or send an HTTP "204 No Content".

If errors occur when processing the HTTP PUT request, the BSF shall send an HTTP error response as specified in clause 5.7.

If the BSF determines the received HTTP PUT request needs to be redirected, the BSF shall send an HTTP redirect response as specified in clause 6.10.9 of 3GPP TS 29.500 [5].

# 4.2.7 Nbsf\_Management\_Unsubscribe Service Operation

#### 4.2.7.1 General

This service operation is used by an NF service consumer to unsubscribe from event notifications.

The following procedure using the Nbsf\_Management\_Unsubscribe service operation is supported:

- Unsubscription from event notifications.

### 4.2.7.2 Unsubscription from event notifications

Figure 4.2.7.2-1 illustrates the unsubscription from event notifications.

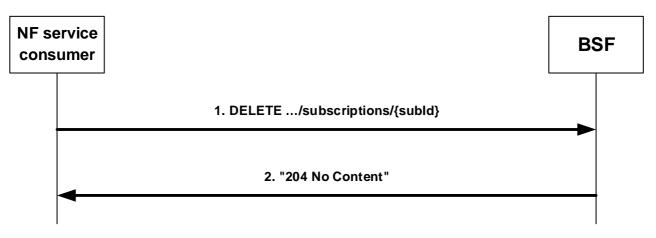


Figure 4.2.7.2-1: Unsubscription from event notifications

To unsubscribe from all event(s) notifications, the NF service consumer shall send an HTTP DELETE request with: "{apiRoot}/nbsf-management/<apiVersion>/subscriptions/{subId}" as Resource URI, where "{subId}" is the subscription correlation ID of the existing subscription that is to be deleted.

Upon the reception of the HTTP DELETE request with: "{apiRoot}/nbsfmanagement/<apiVersion>/subscriptions/{subId}" as Resource URI, if the received HTTP request is successfully processed and accepted, the BSF shall:

- remove the corresponding subscription; and
- send an HTTP "204 No Content" response.

If errors occur when processing the HTTP DELETE request, the BSF shall send an HTTP error response as specified in clause 5.7.

If the BSF determines the received HTTP DELETE request needs to be redirected, the BSF shall send an HTTP redirect response as specified in clause 6.10.9 of 3GPP TS 29.500 [5].

# 4.2.8 Nbsf\_Management\_Notify Service Operation

#### 4.2.8.1 General

The Nbsf\_Management\_Notify service operation enables the BSF to send notifications to NF service consumers upon the occurrence of a previously subscribed event.

The following procedure using the Nbsf\_Management\_Notify service operation is supported:

- Notification about subscribed events.

#### 4.2.8.2 Notification about subscribed events

The present "notification about subscribed events" procedure is performed by the BSF when any of the subscribed events occur.

Figure 4.2.8.2-1 illustrates the notification about subscribed events.

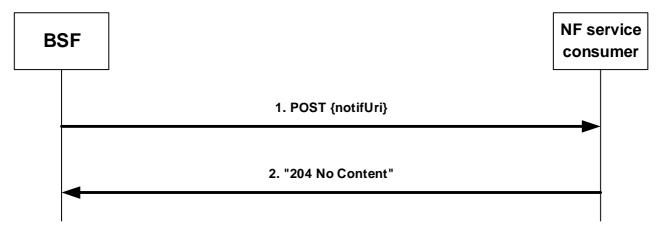


Figure 4.2.8.2-1: Notification about subscribed events

If the BSF observes event(s) for which an NF service consumer has subscribed, the BSF shall send an HTTP POST request as shown in figure 4.2.8.2-1, step 1, with the "{notifUri}" as request URI containing the value previously provided by the NF service consumer within the corresponding subscription, and the BsfNotification data structure.

The BsfNotification data structure shall include:

- the notification correlation ID provided by the NF service consumer during the subscription within "notifCorreId" attribute;
- the list of the reported events within the "eventNotifs" attribute. For each reported event, the BsfEventNotification data type shall include the event identifier and may include additional event information.

Within each instance of BsfEventNotification data type, the BSF shall include:

- When a subscription to "PCF\_PDU\_SESSION\_BINDING\_REGISTRATION" and "PCF\_PDU\_SESSION\_BINDING\_DEREGISTRATION" exists:
  - a. When the BSF detects the registration of a PCF for a PDU session for a DNN and S-NSSAI, SUPI, and GPSI, if available, matching one of the DNN, S-NSSAI pairs, the SUPI and the GPSI, if available, provided during subscription, the BSF shall set the "event" attribute to
     "PCF\_PDU\_SESSION\_BINDING\_REGISTRATION" and shall include the "pcfForPduSessInfos" with the binding information of the detected PDU session.
  - b. When the PCF detects the deregistration of a PCF for a PDU session for a DNN and S-NSSAI, SUPI, and GPSI, if available, matching one of the DNN, S-NSSAI pairs, the SUPI and the GPSI, if available, provided during subscription, the BSF shall set the "event" attribute to "PCF\_PDU\_SESSION\_BINDING\_DEREGISTRATION" and shall include the "pcfForPduSessInfos" with the binding information of the of the removed PDU session.

- When a subscription to "PCF\_UE\_BINDING\_REGISTRATION" and "PCF\_UE\_BINDING\_DEREGISTRATION" exists:
  - a. When the BSF detects the registration of a PCF for a UE for a SUPI and, if available, GPSI matching the SUPI and, if available, GPSI provided during subscription, the BSF shall set the "event" attribute to "PCF\_UE\_BINDING\_REGISTRATION" and shall include the "pcfForUeInfo" with the binding information of the detected UE.
  - b. When the BSF detects the deregistration of a PCF for a UE for a SUPI and, if available, GPSI matching the SUPI and, if available, GPSI provided during subscription, the BSF shall set the "event" attribute to "PCF\_UE\_BINDING\_DEREGISTRATION" and shall include the "pcfForUeInfo" with the binding information of the removed UE.
- When a subscription to "SNSSAI\_DNN\_BINDING\_REGISTRATION" and "SNSSAI\_DNN\_BINDING\_DEREGISTRATION" exists:
  - a. When the BSF detects the registration of PCF for a PDU session for a DNN and S-NSSAI, SUPI, and GPSI, if available, matching one of the DNN, S-NSSAI pairs, the SUPI and the GPSI, if available, provided during subscription, and this is the first PDU session for the DNN and S-NSSAI, SUPI, and GPSI, if available, combination, the BSF shall set the "event" attribute to "SNSSAI\_DNN\_BINDING\_REGISTRATION" and the "matchSnssaiDnns" attribute with the matching S-NSSAI and DNN pairs.
  - b. When the BSF detects the deregistration of PCF for a PDU session for a DNN and S-NSSAI, SUPI, and GPSI, if available, matching one of the DNN, S-NSSAI pairs, the SUPI and the GPSI, if available, provided during subscription, and this is the last PDU session for the DNN and S-NSSAI, SUPI, and GPSI, if available, combination, the BSF shall set the "event" attribute to "SNSSAI\_DNN\_BINDING\_DEREGISTRATION" and the removed S-NSSAI and DNN combinations within the "matchSnssaiDnns" attribute.

If the HTTP POST request from the BSF is accepted, the NF service consumer shall acknowledge the receipt of the event notification with a "204 No Content" response to HTTP POST request, as shown in figure 4.2.8.2-1, step 2.

If the HTTP POST request from the BSF is not accepted, the NF service consumer shall indicate in the response to HTTP POST request the cause for the rejection as specified in clause 5.7. If the NF service consumer determines the received HTTP POST request needs to be redirected, the NF service consumer shall send an HTTP redirect response as specified in clause 6.10.9 of 3GPP TS 29.500 [5].

# 5 Nbsf\_Management Service API

# 5.1 Introduction

The Nbsf\_Management Service shall use the Nbsf\_Management API.

The API URI of the Nbsf\_Management API shall be:

#### {apiRoot}/<apiName>/<apiVersion>

The request URIs used in HTTP requests from the NF service consumer towards the BSF shall have the Resource URI structure defined in clause 4.4.1 of 3GPP TS 29.501 [7], i.e.:

#### {apiRoot}/<apiName>/<apiVersion>/<apiSpecificResourceUriPart>

with the following components:

- The {apiRoot} shall be set as described in 3GPP TS 29.501 [7].
- The <apiName> shall be "nbsf-management".
- The <apiVersion> shall be "v1".
- The <apiSpecificResourceUriPart> shall be set as described in clause 5.3.

# 5.2 Usage of HTTP

# 5.2.1 General

HTTP/2, IETF RFC 7540 [8], shall be used as specified in clause 5 of 3GPP TS 29.500 [6].

HTTP/2 shall be transported as specified in clause 5.3 of 3GPP TS 29.500 [6].

The OpenAPI [11] specification of HTTP messages and content bodies for the Nbsf\_Management is contained in Annex A.

# 5.2.2 HTTP standard headers

### 5.2.2.1 General

See clause 5.2.2 of 3GPP TS 29.500 [6] for the usage of HTTP standard headers.

### 5.2.2.2 Content type

JSON, IETF RFC 8259 [9], shall be used as content type of the HTTP bodies specified in the present specification as specified in clause 5.4 of 3GPP TS 29.500 [6]. The use of the JSON format shall be signalled by the content type "application/json".

"Problem Details" JSON object shall be used to indicate additional details of the error in a HTTP response body and shall be signalled by the content type "application/problem+json", as defined in IETF RFC 7807 [13].

JSON object used in the HTTP PATCH request shall be encoded according to "JSON Merge Patch" and shall be signalled by the content type "application/merge-patch+json", as defined in IETF RFC 7396 [20].

# 5.2.3 HTTP custom headers

### 5.2.3.1 General

The Nbsf\_Management Service API shall support the mandatory HTTP custom header fields specified in clause 5.2.3.2 of 3GPP TS 29.500 [6] and may support the optional HTTP custom header fields specified in clause 5.2.3.3 of 3GPP TS 29.500 [6].

In this release of the specification, no specific custom headers are defined for the Nbsf\_Management Service API.

# 5.3 Resources

# 5.3.1 Resource Structure

This clause describes the structure for the Resource URIs, the resources and methods used for the service.

The structure of the Resource URI of the Nbsf\_Management service is shown in figure 5.3.1-1.

{apiRoot}/nbsf-management/v1

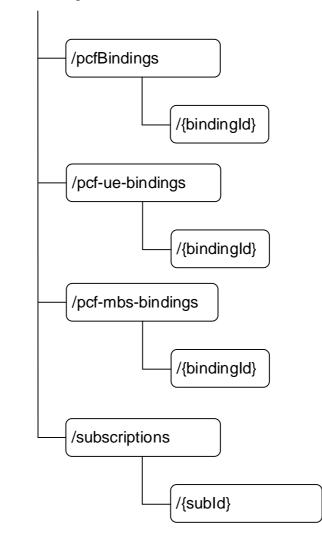


Figure 5.3.1-1: Resource URI structure of the Nbsf\_Management API

Table 5.3.1-1 provides an overview of the resources and applicable HTTP methods.

Resource name	Resource URI	HTTP method or custom operation	Description
	/pcfBindings	POST	Register a new PCF for a PDU Session binding information of a given UE address in the BSF.
PCF for a PDU Session Bindings	(NOTE)	GET	Retrieve the PCF for a PDU Session binding information i.e. PCF address information of a given tuple (UE address, SUPI; GPSI, DNN, S- NSSAI).
Individual PCF for a PDU Session Binding	/pcfBindings /{bindingId}	DELETE	Deregister an existing PCF for a PDU Session binding information from the BSF.
	(NOTE)	PATCH	Update an existing PCF for a PDU Session binding information in the BSF.
PCF for a UE Bindings	/pcf-ue-bindings	POST	Register a new PCF for a UE binding information of a given UE identity in the BSF.
		GET	Retrieve the PCF for a UE binding information i.e. PCF address information of a UE.
Individual PCF for a UE Binding	pcf-ue-bindings /{bindingId}	DELETE	Deregister an existing PCF for a UE binding information from the BSF.
		PATCH	Update an existing PCF for a UE binding information in the BSF.
PCF for an MBS Session Bindings	/pcf-mbs-bindings	POST	Register a new PCF for an MBS Session Binding.
		GET	Retrieve PCF for an MBS Session Binding information.
Individual PCF for an MBS Session Binding	/pcf-mbs-bindings/{bindingId}	PATCH	Modify an existing PCF for an MBS Session Binding.
		DELETE	Deregister an existing PCF for an MBS Session Binding.
Binding Subscriptions	/subscriptions	POST	Create a new Individual Binding Subscription resource.
Individual Binding Subscription	/subscriptions /{subId}	PUT	Modify an existing Individual Binding Subscription resource.
		DELETE	Delete an Individual Binding Subscription resource and cancel the related subscription.
			fined in 3GPP TS 29.501 [7]. The path ckward compatibility considerations.

# 5.3.2 Resource: PCF for a PDU Session Bindings

### 5.3.2.1 Description

This resource represents a collection of the different PCF for a PDU Session binding information of given UE address(es) registered in the BSF.

### 5.3.2.2 Resource definition

Resource URI: {apiRoot}/nbsf-management/<apiVersion>/pcfBindings

The <apiVersion> shall be set as described in clause 5.1.

This resource shall support the resource URI variables defined in table 5.3.2.2-1.

#### Table 5.3.2.2-1: Resource URI variables for this resource

Name	Data type	Definition
apiRoot	string	See clause 5.1

#### 5.3.2.3 Resource Standard Methods

#### 5.3.2.3.1 POST

This method shall support the URI query parameters specified in table 5.3.2.3.1-1.

#### Table 5.3.2.3.1-1: URI query parameters supported by the POST method on this resource

Name	Data type	Ρ	Cardinality	Description
n/a				

This method shall support the request data structures specified in table 5.3.2.3.1-2 and the response data structures and response codes specified in table 5.3.2.3.1-3.

#### Table 5.3.2.3.1-2: Data structures supported by the POST Request Body on this resource

Data type	Ρ	Cardinality	Description
PcfBinding	Μ	1	Register a new Individual PCF for a PDU Session binding information.

#### Table 5.3.2.3.1-3: Data structures supported by the POST Response Body on this resource

Data type	Ρ	Cardinality	Response codes	Description	
PcfBinding	М	1	201 Created	The creation of an individual PCF for a PDU Session binding.	
ExtProblemDetails	0	-	403 Forbidden	The existing PCF binding information stored in the BSF for the indicated combination is returned.	
NOTE: The mandatory HTTP error status codes for the POST method listed in table 5.2.7.1-1 of 3GPP TS 29.500 [6] shall also apply.					

#### Table 5.3.2.3.1-4: Headers supported by the 201 Response Code on this resource

Name	Data type	Ρ	Cardinality	Description
Location	string	М		Contains the URI of the newly created resource, according to the structure: {apiRoot}/nbsf-
				management/ <apiversion>/pcfBindings/{bindingld}</apiversion>

5.3.2.3.2 GET

This method shall support the URI query parameters specified in table 5.3.2.3.2-1.

Name	Data type	Ρ	Cardinality	Description				
ipv4Addr	lpv4Addr	С	01	The IPv4 Address of the served UE. (NOTE 1) (NOTE 3)				
				(NOTE 4)				
ipv6Prefix	Ipv6Prefix	С	01	The IPv6 Address of the served UE. (NOTE 1) (NOTE 3)				
				(NOTE 4)				
				The NF service consumer shall append '/128' to the IPv6				
				address in the attribute value. E.g.				
				'2001:db8:85a3::8a2e:370:7334/128'.				
macAddr48	MacAddr48	С	01	The MAC Address of the served UE. (NOTE 1)				
dnn	Dnn	0	01	DNN				
supi	Supi	0	01	Subscription Permanent Identifier				
gpsi	Gpsi	0	01	Generic Public Subscription Identifier				
snssai	Snssai	0	01	The identification of slice. (NOTE 2)				
ipDomain	string	0	01	The IPv4 address domain identifier. (NOTE 2)				
supp-feat	SupportedFeatures	0	01	To filter irrelevant responses related to unsupported				
				features. (NOTE 5)				
NOTE 1: One a	NOTE 1: One and only one of query parameter ipv4Addr, ipv6Prefix or macAddr48 shall be present.							
NOTE 2: The q								
	with query parameter ipv4Addr.							
NOTE 3: 5G-RG and FN-RG replaces UE for wireline access support. See 3GPP TS 23.316 [19].								
	4: The ipv4Addr and ipv6Prefix query parameters may include the IP address of devices in networks behind							
	the UE (see clause 5.6.14 of 3GPP TS 23.501 [2]).							
	"Individual PCF for a PDU Session Binding" resource as defined in clause 4.2.4.2. Otherwise, it shall be							
omitte	omitted.							

#### Table 5.3.2.3.2-1: URI query parameters supported by the GET method on this resource

This method shall support the request data structures specified in table 5.3.2.3.2-2 and the response data structures and response codes specified in table 5.3.2.3.2-3.

#### Table 5.3.2.3.2-2: Data structures supported by the GET Request Body on this resource

Data type	Ρ	Cardinality	Description
n/a			

#### Table 5.3.2.3.2-3: Data structures supported by the GET Response Body on this resource

Data type	Р	Cardinality	Response codes	Description
PcfBinding	М	1	200 OK	The individual PCF for a PDU Session binding information resource matching the query parameter(s) is returned.
n/a			204 No Content	There is no PCF for a PDU Session binding information matching the query parameter(s).
ProblemDetails	0	01	400 Bad Request	More than one binding information is found. (NOTE 2)
	9.500	[6] shall also a	oply.	T method listed in table 5.2.7.1-1 of

# 5.3.3 Resource: Individual PCF for a PDU Session Binding

#### 5.3.3.1 Description

This resource represents an individual PCF for a PDU Session binding information of a given UE address(es) registered in the BSF.

### 5.3.3.2 Resource definition

Resource URI: {apiRoot}/nbsf-management/<apiVersion>/pcfBindings/{bindingId}

This resource shall support the resource URI variables defined in table 5.3.3.2-1.

Name	Data type	Definition
apiRoot	string	See clause 5.1
bindingId	string	Represents the individual PCF for a PDU Session Binding. To enable that the value is used as part of a URI, the string shall only contain characters allowed according to the "lower-with-hyphen" naming convention defined in 3GPP TS 29.501 [7].

Table 5.3.3.2-1: Resource URI variables for this resource

## 5.3.3.3 Resource Standard Methods

#### 5.3.3.3.1 DELETE

This method shall support the URI query parameters specified in table 5.3.3.3.1-1.

#### Table 5.3.3.3.1-1: URI query parameters supported by the DELETE method on this resource

Name	Data type	Ρ	Cardinality	Description
n/a				

This method shall support the request data structures specified in table 5.3.3.3.1-2 and the response data structures and response codes specified in table 5.3.3.3.1-3.

#### Table 5.3.3.3.1-2: Data structures supported by the DELETE Request Body on this resource

Data type	Ρ	Cardinality	Description
n/a			

#### Table 5.3.3.3.1-3: Data structures supported by the DELETE Response Body on this resource

Data type	Ρ	Cardinality	Response codes	Description		
n/a			204 No Content	Successful case: The Individual PCF for a PDU Session		
				binding information resource is deleted.		
RedirectRespons e	0	01	307 Temporary Redirect	Temporary redirection, during Individual PCF for a PDU Session Binding deletion. The response shall include a Location header field containing an alternative URI of the resource located in an alternative BSF (service) instance. Applicable if the feature "ES3XX" is supported.		
RedirectRespons e	0	01	308 Permanent Redirect	Permanent redirection, during Individual PCF for a PDU Session Binding deletion. The response shall include a Location header field containing an alternative URI of the resource located in an alternative BSF (service) instance. Applicable if the feature "ES3XX" is supported.		

#### Table 5.3.3.3.1-4: Headers supported by the 307 Response Code on this resource

Name	Data type	Ρ	Cardinality	Description
Location	string	М		An alternative URI of the resource located in an alternative BSF (service) instance.
3gpp-Sbi-Target- Nf-Id	string	0		Identifier of the target NF (service) instance towards which the request is redirected.

Name	Data type	Ρ	Cardinality	Description
Location	string	М		An alternative URI of the resource located in an alternative BSF (service) instance.
3gpp-Sbi-Target- Nf-Id	string	0		Identifier of the target NF (service) instance towards which the request is redirected.

#### Table 5.3.3.3.1-5: Headers supported by the 308 Response Code on this resource

#### 5.3.3.3.2 PATCH

This method shall support the URI query parameters specified in table 5.3.3.2-1.

#### Table 5.3.3.3.2-1: URI query parameters supported by the PATCH method on this resource

Name	Data type	Ρ	Cardinality	Description
n/a				

This method shall support the request data structures specified in table 5.3.3.3.2-2 and the response data structures and response codes specified in table 5.3.3.3.2-3.

#### Table 5.3.3.3.2-2: Data structures supported by the PATCH Request Body on this resource

Data type	Ρ	Cardinality	Description
PcfBindingPatch	Μ	1	Update an individual PCF binding information.

#### Table 5.3.3.3.2-3: Data structures supported by the PATCH Response Body on this resource

Data type	Р	Cardinality	Response codes	Description
PcfBinding	Μ	1	200 OK	Successful case: The Individual PCF for a PDU Session
				binding information resource is updated.
RedirectRespons	0	01	307 Temporary	Temporary redirection, during Individual PCF for a PDU
е			Redirect	Session Binding modification. The response shall include
				a Location header field containing an alternative URI of
				the resource located in an alternative BSF (service)
				instance.
				Applicable if the feature "ES3XX" is supported.
RedirectRespons	0	01	308 Permanent	Permanent redirection, during Individual PCF for a PDU
е			Redirect	Session Binding modification. The response shall include
				a Location header field containing an alternative URI of
				the resource located in an alternative BSF (service)
				instance.
				Applicable if the feature "ES3XX" is supported.
				ATCH method listed in table 5.2.7.1-1 of
3GPP TS	\$ 29.5	600 [6] shall also	o apply.	

#### Table 5.3.3.3.2-4: Headers supported by the 307 Response Code on this resource

Name	Data type	Ρ	Cardinality	Description
Location	string	М		An alternative URI of the resource located in an alternative BSF (service) instance.
3gpp-Sbi-Target- Nf-Id	string	0	01	Identifier of the target NF (service) instance towards which the request is redirected.

Name	Data type	Ρ	Cardinality	Description
Location	string	М		An alternative URI of the resource located in an alternative BSF (service) instance.
3gpp-Sbi-Target- Nf-Id	string	0		Identifier of the target NF (service) instance towards which the request is redirected.

 Table 5.3.3.3.2-5: Headers supported by the 308 Response Code on this resource

# 5.3.4 Resource: Binding Subscriptions

#### 5.3.4.1 Description

The Binding Subscriptions resource represents the collection of subscriptions to events in the Nbsf\_Management service.

## 5.3.4.2 Resource definition

Resource URI: {apiRoot}/nbsf-management/<apiVersion>/subscriptions

The <apiVersion> shall be set as described in clause 5.1.

This resource shall support the resource URI variables defined in table 5.3.4.2-1.

#### Table 5.3.4.2-1: Resource URI variables for this resource

Name	Data type	Definition
apiRoot	string	See clause 5.1

## 5.3.4.3 Resource Standard Methods

#### 5.3.4.3.1 POST

This method shall support the URI query parameters specified in table 5.3.4.3.1-1.

#### Table 5.3.4.3.1-1: URI query parameters supported by the POST method on this resource

Name	Data type	Ρ	Cardinality	Description
n/a				

This method shall support the request data structures specified in table 5.3.4.3.1-2 and the response data structures and response codes specified in table 5.3.4.3.1-3.

#### Table 5.3.4.3.1-2: Data structures supported by the POST Request Body on this resource

Data type	Ρ	Cardinality	Description
BsfSubscription	Μ	1	Create a new Individual binding Subscription resource.

#### Table 5.3.4.3.1-3: Data structures supported by the POST Response Body on this resource

Data type	Ρ	Cardinality	Response codes	Description		
BsfSubscriptionResp	М	1		The creation of an Individual Binding Subscription resource is confirmed.		
NOTE: The mandator also apply.	IOTE: The mandatory HTTP error status codes for the POST method listed in table 5.2.7.1-1 of 3GPP TS 29.500 [6]					

#### Table 5.3.4.3.1-4: Headers supported by the 201 Response Code on this resource

Name	Data type	Ρ	Cardinality	Description
Location	string	Μ		Contains the URI of the newly created resource, according to the structure: {apiRoot}/nbsf- management/ <apiversion>/subscriptions/{subId}</apiversion>

#### 5.3.4.4 Resource Custom Operations

None.

# 5.3.5 Resource: Individual Binding Subscription

#### 5.3.5.1 Description

The Individual Binding Subscription resource represents a single subscription to the event notification in the service.

#### 5.3.5.2 Resource definition

Resource URI: {apiRoot}/nbsf-management/<apiVersion>/subscriptions/{subId}

The <apiVersion> shall be set as described in clause 5.1.

This resource shall support the resource URI variables defined in table 5.3.5.2-1.

#### Table 5.3.5.2-1: Resource URI variables for this resource

Name	Data type	Definition
apiRoot	string	See clause 5.1
subld	string	Identifies a subscription to event notification.

#### 5.3.5.3 Resource Standard Methods

#### 5.3.5.3.1 PUT

This method shall support the URI query parameters specified in table 5.3.5.3.1-1.

#### Table 5.3.5.3.1-1: URI query parameters supported by the PUT method on this resource

Name	Data type	Ρ	Cardinality	Description
n/a				

This method shall support the request data structures specified in table 5.3.5.3.1-2 and the response data structures and response codes specified in table 5.3.5.3.1-3.

#### Table 5.3.5.3.1-2: Data structures supported by the PUT Request Body on this resource

Data type	Ρ	Cardinality	Description
BsfSubscription	Μ		Modify the existing Individual Binding Subscription resource matching the subld according to the representation in the BsfSubscription.

Data type	P	Cardinality	Response	Description
			codes	
BsfSubscriptionResp	М	1	200 OK	Successful case: The Individual Binding Subscription
				resource matching the subId was modified and a
				representation is returned.
n/a			204 No Content	Successful case: The Individual Binding Subscription
				resource matching the subId was modified.
RedirectResponse	0	01	307 Temporary	Temporary redirection, during Individual Binding
			Redirect	Subscription modification. The response shall include a
				Location header field containing an alternative URI of
				the resource located in an alternative BSF (service)
				instance.
RedirectResponse	0	01	308 Permanent	Permanent redirection, during Individual Binding
			Redirect	Subscription modification. The response shall include a
				Location header field containing an alternative URI of
				the resource located in an alternative BSF (service)
				instance.
NOTE: The mandato	rv HT	TP error statu	s codes for the PU	T method listed in table 5.2.7.1-1 of 3GPP TS 29.500 [6]
also apply.	,		•	

#### Table 5.3.5.3.1-3: Data structures supported by the PUT Response Body on this resource

#### Table 5.3.5.3.1-4: Headers supported by the 307 Response Code on this resource

Name	Data type	Ρ	Cardinality	Description
Location	string	Μ		An alternative URI of the resource located in an alternative BSF (service) instance.
3gpp-Sbi-Target- Nf-Id	string	0		Identifier of the target NF (service) instance towards which the request is redirected

#### Table 5.3.5.3.1-5: Headers supported by the 308 Response Code on this resource

Name	Data type	Ρ	Cardinality	Description
Location	string	Μ	1	An alternative URI of the resource located in an alternative
	-			BSF (service) instance.
3gpp-Sbi-Target-	string	0	01	Identifier of the target NF (service) instance towards which the
Nf-Id	-			request is redirected

## 5.3.5.3.2 DELETE

This method shall support the URI query parameters specified in table 5.3.5.3.2-1.

#### Table 5.3.5.3.2-1: URI query parameters supported by the DELETE method on this resource

Name	Data type	Ρ	Cardinality	Description
n/a				

This method shall support the request data structures specified in table 5.3.5.3.2-2 and the response data structures and response codes specified in table 5.3.5.3.2-3.

#### Table 5.3.5.3.2-2: Data structures supported by the DELETE Request Body on this resource

Data type	Ρ	Cardinality	Description
n/a			

Table 5.3.5.3.2-3: Data structures	supported by the DELETE Res	sponse Body on this resource

Data type	Ρ	Cardinality	Response codes	Description
n/a			204 No Content	Successful case: The Individual Binding Subscription resource matching the subId was deleted.
RedirectResponse	0	01	307 Temporary Redirect	Temporary redirection, during Individual Binding Subscription deletion. The response shall include a Location header field containing an alternative URI of the resource located in an alternative BSF (service) instance.
RedirectResponse	0	01	308 Permanent Redirect	Permanent redirection, during Individual Binding Subscription deletion. The response shall include a Location header field containing an alternative URI of the resource located in an alternative BSF (service) instance.
		y HTTP error 00 [6] also app		DELETE method listed in table 5.2.7.1-1 of

#### Table 5.3.5.3.2-4: Headers supported by the 307 Response Code on this resource

Name	Data type	Ρ	Cardinality	Description
Location	string	М		An alternative URI of the resource located in an alternative BSF (service) instance.
3gpp-Sbi-Target- Nf-Id	string	0		Identifier of the target NF (service) instance towards which the request is redirected

#### Table 5.3.5.3.2-5: Headers supported by the 308 Response Code on this resource

Name	Data type	Ρ	Cardinality	Description
Location	string	М		An alternative URI of the resource located in an alternative BSF (service) instance.
3gpp-Sbi-Target- Nf-Id	string	0		Identifier of the target NF (service) instance towards which the request is redirected

#### 5.3.5.4 Resource Custom Operations

None.

5.3.6 Void

# 5.3.7 Resource: PCF for a UE Bindings

#### 5.3.7.1 Description

This resource represents a collection of the different PCF for a UE binding information of given UE identifier (i.e., SUPI) registered in the BSF.

## 5.3.7.2 Resource definition

Resource URI: {apiRoot}/nbsf-management/<apiVersion>/pcf-ue-bindings

The <apiVersion> shall be set as described in clause 5.1.

This resource shall support the resource URI variables defined in table 5.3.7.2-1.

#### Table 5.3.7.2-1: Resource URI variables for this resource

Name	Data type	Definition
apiRoot	string	See clause 5.1

## 5.3.7.3 Resource Standard Methods

#### 5.3.7.3.1 POST

This method shall support the URI query parameters specified in table 5.3.7.3.1-1.

#### Table 5.3.7.3.1-1: URI query parameters supported by the POST method on this resource

Name	Data type	Ρ	Cardinality	Description
n/a				

This method shall support the request data structures specified in table 5.3.7.3.1-2 and the response data structures and response codes specified in table 5.3.7.3.1-3.

#### Table 5.3.7.3.1-2: Data structures supported by the POST Request Body on this resource

Data type	Ρ	Cardinality	Description
PcfForUeBinding	М	1	Register a new Individual PCF for a UE Binding information.

#### Table 5.3.7.3.1-3: Data structures supported by the POST Response Body on this resource

Data type	Ρ	Cardinality	Response codes	Description			
PcfForUeBinding	Μ		201 Created	The creation of an individual PCF for a UE Binding.			
	-	HTTP error status codes for the POST method listed in table 5.2.7.1-1 of 0 [6] shall also apply.					

#### Table 5.3.7.3.1-4: Headers supported by the 201 Response Code on this resource

Name	Data type	Ρ	Cardinality	Description
Location	string	Μ		Contains the URI of the newly created resource, according to the structure: {apiRoot}/nbsf-management/ <apiversion>/pcf-ue-bindings/{bindingId}</apiversion>

## 5.3.7.3.2 GET

This method shall support the URI query parameters specified in table 5.3.7.3.2-1.

#### Table 5.3.7.3.2-1: URI query parameters supported by the GET method on this resource

Name	Data type	Ρ	Cardinality	Description	
supi	Supi	0	01	Subscription Permanent Identifier. (NOTE 1)	
gpsi	Gpsi	0	01	Generic Public Subscription Identifier. (NOTE 1)	
supp-feat	SupportedFeatures	0	01	To filter irrelevant responses related to unsupported features. (NOTE 2)	
NOTE 1: At least one parameter shall be present. NOTE 2: This query parameter may be present when there are supported features that apply to the retrieval of the "Individual PCF for a UE Binding" resource as defined in clause 4.2.4.3. Otherwise, it shall be omitted.					

This method shall support the request data structures specified in table 5.3.7.3.2-2 and the response data structures and response codes specified in table 5.3.7.3.2-3.

#### Table 5.3.7.3.2-2: Data structures supported by the GET Request Body on this resource

Data type	Ρ	Cardinality	Description
n/a			

Data type	Ρ	Cardinality	Response codes	Description		
array(PcfForUeBinding)	Μ	0N		The individual PCF for a UE binding resource(s) matching the query parameter(s) are returned.		
NOTE: The mandatory HTTP error status codes for the GET method listed in table 5.2.7.1-1 of 3GPP TS 29.500 [6] shall also apply.						

# 5.3.8 Resource: Individual PCF for a UE Binding

#### 5.3.8.1 Description

This resource represents an individual PCF for a UE binding information of given UE identifier (i.e SUPI) registered in the BSF.

#### 5.3.8.2 Resource definition

#### Resource URI: {apiRoot}/nbsf-management/<apiVersion>/pcf-ue-bindings/{bindingId}

The <apiVersion> shall be set as described in clause 5.1.

This resource shall support the resource URI variables defined in table 5.3.8.2-1.

#### Table 5.3.8.2-1: Resource URI variables for this resource

Name	Data type	Definition
apiRoot	string	See clause 5.1
bindingId	string	Represents the individual PCF for a UE Binding. To enable that the value is used as part of a URI, the string shall only contain characters allowed according to the "lower-with-hyphen" naming convention defined in 3GPP TS 29.501 [7].

## 5.3.8.3 Resource Standard Methods

#### 5.3.8.3.1 DELETE

This method shall support the URI query parameters specified in table 5.3.8.3.1-1.

#### Table 5.3.8.3.1-1: URI query parameters supported by the DELETE method on this resource

Name	Data type	Ρ	Cardinality	Description
n/a				

This method shall support the request data structures specified in table 5.3.8.3.1-2 and the response data structures and response codes specified in table 5.3.8.3.1-3.

#### Table 5.3.8.3.1-2: Data structures supported by the DELETE Request Body on this resource

Data type	Ρ	Cardinality	Description
n/a			

Data type	Ρ	Cardinality	Response codes	Description		
n/a			204 No Content	Successful case: The Individual PCF for a UE Binding information resource is deleted.		
RedirectRespons e	0	01	307 Temporary Redirect	Temporary redirection, during Individual PCF for a UE Binding deletion. The response shall include a Location header field containing an alternative URI of the resource located in an alternative BSF (service) instance.		
RedirectRespons e	0	01	308 Permanent Redirect	Permanent redirection, during Individual PCF for a UE Binding deletion. The response shall include a Location header field containing an alternative URI of the resource located in an alternative BSF (service) instance.		
NOTE: The mandatory HTTP error status codes for the DELETE method listed in table 5.2.7.1-1 of 3GPP TS 29.500 [6] shall also apply.						

Table 5.3.8.3.1-3: Data structures supported by the DELETE Response Body on this resource

#### Table 5.3.8.3.1-4: Headers supported by the 307 Response Code on this resource

Name	Data type	Ρ	Cardinality	Description
Location	string	М		An alternative URI of the resource located in an alternative BSF (service) instance.
3gpp-Sbi-Target- Nf-Id	string	0	01	Identifier of the target NF (service) instance towards which the request is redirected.

#### Table 5.3.8.3.1-5: Headers supported by the 308 Response Code on this resource

Name	Data type	Ρ	Cardinality	Description
Location	string	М		An alternative URI of the resource located in an alternative
				BSF (service) instance.
3gpp-Sbi-Target- Nf-Id	string	0		Identifier of the target NF (service) instance towards which the request is redirected.

#### 5.3.8.3.2 PATCH

This method shall support the URI query parameters specified in table 5.3.8.3.2-1.

#### Table 5.3.8.3.2-1: URI query parameters supported by the PATCH method on this resource

Name	Data type	Ρ	Cardinality	Description
n/a				

This method shall support the request data structures specified in table 5.3.8.3.2-2 and the response data structures and response codes specified in table 5.3.8.3.2-3.

#### Table 5.3.8.3.2-2: Data structures supported by the PATCH Request Body on this resource

Data type	Ρ	Cardinality	Description
PcfForUeBinding	Μ	1	Update an individual PCF for a UE binding information.
Patch			

Data type	Ρ	Cardinality	Response codes	Description			
PcfForUeBinding	Μ	1	200 OK	Successful case: The Individual PCF for a UE binding			
				information resource is updated.			
RedirectRespons	0	01	307 Temporary	Temporary redirection, during Individual PCF for a UE			
е			Redirect	Binding modification. The response shall include a			
				Location header field containing an alternative URI of the			
				resource located in an alternative BSF (service) instance.			
RedirectRespons	0	01	308 Permanent	Permanent redirection, during Individual PCF for a UE			
е			Redirect	Binding modification. The response shall include a			
				Location header field containing an alternative URI of the			
				resource located in an alternative BSF (service) instance.			
NOTE: The mandatory HTTP error status codes for the PATCH method listed in table 5.2.7.1-1 of							
3GPP TS 29.500 [6] shall also apply.							

Table 5.3.8.3.2-3: Data structures supported by the PATCH Response Body on this resource

#### Table 5.3.8.3.2-4: Headers supported by the 307 Response Code on this resource

Name	Data type	Ρ	Cardinality	Description
Location	string	М		An alternative URI of the resource located in an alternative BSF (service) instance.
3gpp-Sbi-Target- Nf-Id	string	0	01	Identifier of the target NF (service) instance towards which the request is redirected.

#### Table 5.3.8.3.2-5: Headers supported by the 308 Response Code on this resource

Name	Data type	Ρ	Cardinality	Description
Location	string	М		An alternative URI of the resource located in an alternative
				BSF (service) instance.
3gpp-Sbi-Target- Nf-Id	string	0		Identifier of the target NF (service) instance towards which the request is redirected.

# 5.3.9 Resource: PCF for an MBS Session Bindings

## 5.3.9.1 Description

This resource represents the collection of PCF for an MBS Session Bindings registered at the BSF.

## 5.3.9.2 Resource definition

#### Resource URI: {apiRoot}/nbsf-management/v1/pcf-mbs-bindings

This resource shall support the resource URI variables defined in table 5.3.9.2-1.

#### Table 5.3.9.2-1: Resource URI variables for this resource

Name	Data type	Definition
apiRoot	string	See subclause 5.1.

# 5.3.9.3 Resource Standard Methods

#### 5.3.9.3.1 POST

This method shall support the URI query parameters specified in table 5.3.9.3.1-1.

#### Table 5.3.9.3.1-1: URI query parameters supported by the POST method on this resource

Name	Data type	Ρ	Cardinality	Description
n/a				

This method shall support the request data structures specified in table 5.3.9.3.1-2 and the response data structures and response codes specified in table 5.3.9.3.1-3.

#### Table 5.3.9.3.1-2: Data structures supported by the POST Request Body on this resource

Data type	Ρ	Cardinality	Description
PcfMbsBinding	М		Contains the parameters to request to register a new PCF for an MBS Session Binding.

#### Table 5.3.9.3.1-3: Data structures supported by the POST Response Body on this resource

Data type	Ρ	Cardinality	Response codes	Description
PcfMbsBinding	М	1	201 Created	Successful case. A new "Individual PCF for an MBS Session Binding" resource is created and the corresponding URI is returned in an HTTP Location header.
MbsExtProblemDetails	0	01	403 Forbidden	The existing PCF binding information stored in the BSF for the MBS session is returned.
NOTE: The mandatory HTTP error status codes for the HTTP POST method listed in table 5.2.7.1-1 of 3GPP TS 29.500 [6] shall also apply. NOTE 2: Failure cases are described in clause 5.7.				

#### Table 5.3.9.3.1-4: Headers supported by the 201 Response Code on this resource

Name	Data type	Ρ	Cardinality	Description
Location	string	Μ		Contains the URI of the newly created resource, according to the structure: {apiRoot}/nbsf-management/v1/pcf-mbs-bindings/{bindingId}

#### 5.3.9.3.2 GET

This method shall support the URI query parameters specified in table 5.3.9.3.2-1.

#### Table 5.3.9.3.2-1: URI query parameters supported by the GET method on this resource

Name	Data type	Ρ	Cardinality	Description
mbs-session-id	MbsSessionId	М	1	Contains the identifier of the MBS Session to which the requested MBS Session binding is related.
supp-feat	SupportedFeatures	0		Contains the list of features supported by the NF service consumer and used to filter irrelevant responses related to unsupported features.

This method shall support the request data structures specified in table 5.3.9.3.2-2 and the response data structures and response codes specified in table 5.3.9.3.2-3.

#### Table 5.3.9.3.2-2: Data structures supported by the GET Request Body on this resource

	Data type	Ρ	Cardinality	Description
Ī	n/a			

Data type	Ρ	Cardinality	Response	Description			
			codes				
array(PcfMbsBinding)	М	0N	200 OK	Successful case. The "Individual PCF for an MBS			
				Session Binding" resource matching the provided query			
(NOTE 2)				parameter(s) is returned.			
ProblemDetails	0	01	400 Bad Request	More than one binding information matching the			
				provided query parameter(s) is found.			
				(NOTE 3)			
NOTE 1: The mandate	NOTE 1: The mandatory HTTP error status codes for the HTTP GET method listed in table 5.2.7.1-1 of						
3GPP TS 29.500 [6] shall also apply.							
NOTE 2: In this release of the specification, only a single element shall be provided within the array.							
NOTE 3: Failure case	s are	described in c	clause 5.7.				

#### Table 5.3.9.3.2-3: Data structures supported by the GET Response Body on this resource

# 5.3.9.4 Resource Custom Operations

None.

# 5.3.10 Resource: Individual PCF for an MBS Session Binding

#### 5.3.10.1 Description

This resource represents an "Individual PCF for an MBS Session Binding" registered at the BSF.

## 5.3.10.2 Resource definition

#### Resource URI: {apiRoot}/nbsf-management/v1/pcf-mbs-bindings/{bindingId}

This resource shall support the resource URI variables defined in table 5.3.10.2-1.

#### Table 5.3.10.2-1: Resource URI variables for this resource

Name	Data type	Definition
apiRoot	string	See subclause 5.1
bindingId		Represents the identifier of the "Individual PCF for an MBS Session Binding" resource. To enable that the value is used as part of a URI, the string shall only contain characters allowed according to the "lower-with-hyphen" naming convention defined in 3GPP TS 29.501 [7].

#### 5.3.10.3 Resource Standard Methods

#### 5.3.10.3.1 PATCH

This method shall support the URI query parameters specified in table 5.3.10.3.1-1.

#### Table 5.3.10.3.1-1: URI query parameters supported by the PATCH method on this resource

Name	Data type	Ρ	Cardinality	Description
n/a				

This method shall support the request data structures specified in table 5.3.10.3.1-2 and the response data structures and response codes specified in table 5.3.10.3.1-3.

#### Table 5.3.10.3.1-2: Data structures supported by the PATCH Request Body on this resource

Data type	Ρ	Cardinality	Description
PcfMbsBindingPa	М	1	Contains the requested modifications to the PCF for an MBS Session
tch			Binding.

#### Table 5.3.10.3.1-3: Data structures supported by the PATCH Response Body on this resource

Data type	Ρ	Cardinality	Response codes	Description				
PcfMbsBinding	М	1	200 OK	Successful case: The "Individual PCF for an MBS Session Binding" resource is successfully modified and a representation of the updated resource is returned in the response body.				
n/a			204 No Content	Successful case: The "Individual PCF for an MBS Session Binding" resource is successfully modified and no content is returned in the response body.				
RedirectResponse	0	01	307 Temporary Redirect	Temporary redirection. The response shall include a Location header field containing an alternative URI of the resource located in an alternative BSF (service) instance.				
RedirectResponse	0	01	308 Permanent Redirect	Permanent redirection. The response shall include a Location header field containing an alternative URI of the resource located in an alternative BSF (service) instance.				

#### Table 5.3.10.3.1-4: Headers supported by the 307 Response Code on this resource

Name	Data type	Ρ	Cardinality	Description
Location	string	М		An alternative URI of the resource located in an alternative
				BSF (service) instance.
3gpp-Sbi-Target-Nf-Id	string	0		Identifier of the target NF (service) instance towards which the request is redirected.

#### Table 5.3.10.3.1-5: Headers supported by the 308 Response Code on this resource

Name	Data type	Ρ	Cardinality	Description
Location	string	М		An alternative URI of the resource located in an alternative BSF (service) instance.
3gpp-Sbi-Target-Nf-Id	string	0		Identifier of the target NF (service) instance towards which the request is redirected.

#### 5.3.10.3.2 DELETE

This method shall support the URI query parameters specified in table 5.3.10.3.2-1.

#### Table 5.3.10.3.2-1: URI query parameters supported by the DELETE method on this resource

Name	Data type	Ρ	Cardinality	Description
n/a				

This method shall support the request data structures specified in table 5.3.10.3.2-2 and the response data structures and response codes specified in table 5.3.10.3.2-3.

#### Table 5.3.10.3.2-2: Data structures supported by the DELETE Request Body on this resource

Data type	Ρ	Cardinality	Description
n/a			

Data type	Ρ	Cardinality	Response codes	Description	
n/a			204 No Content	Successful case: The "Individual PCF for an MBS Session	
				Binding" resource is successfully deleted.	
RedirectResponse	0	01	307 Temporary	Temporary redirection. The response shall include a	
			Redirect	Location header field containing an alternative URI of the	
				resource located in an alternative BSF (service) instance.	
RedirectResponse	0	01	308 Permanent	Permanent redirection. The response shall include a	
			Redirect	Location header field containing an alternative URI of the	
				resource located in an alternative BSF (service) instance.	
NOTE: The mandatory HTTP error status codes for the HTTP DELETE method listed in table 5.2.7.1-1 of					
3GPP TS	29.50	0 [6] shall also	o apply.		

Table 5.3.10.3.2-3: Data structures supported by the DELETE Response Body on this resource

## Table 5.3.10.3.2-4: Headers supported by the 307 Response Code on this resource

Name	Data type	Ρ	Cardinality	Description
Location	string	М		An alternative URI of the resource located in an alternative BSF (service) instance.
3gpp-Sbi-Target-Nf-Id	string	0		Identifier of the target NF (service) instance towards which the request is redirected.

#### Table 5.3.10.3.2-5: Headers supported by the 308 Response Code on this resource

Name	Data type	Ρ	Cardinality	Description
Location	string	М		An alternative URI of the resource located in an alternative BSF (service) instance.
3gpp-Sbi-Target-Nf-Id	string	0		Identifier of the target NF (service) instance towards which the request is redirected.

# 5.3.10.4 Resource Custom Operations

None.

# 5.4 Custom Operations without associated resources

None in this release of this specification.

# 5.5 Notifications

# 5.5.1 General

Notifications shall comply to clause 6.2 of 3GPP TS 29.500 [6] and clause 4.6.2.3 of 3GPP TS 29.501 [7].

#### Table 5.5.1-1: Notifications overview

Notification	Callback URI	HTTP method or custom operation	Description (service operation)
BSF Notification	{notifUri}		Provides information about observed BSF events.

# 5.5.2 BSF Notification

## 5.5.2.1 Description

The BSF Notification is used by the BSF to report one or several observed events to an NF service consumer that has subscribed to such Notifications via the Individual Binding Subscription Resource.

## 5.5.2.2 Target URI

The Callback URI "{notifUri}" shall be used with the callback URI variables defined in table 5.5.2.2-1.

#### Table 5.5.2.2-1: Callback URI variables

Name	Data type	Definition
notifUri		The Notification Uri as assigned within the Individual Binding Subscription Resource and described within the BsfSubscription type (see table 5.6.2.7-1).

## 5.5.2.3 Standard Methods

#### 5.5.2.3.1 POST

This method shall support the URI query parameters specified in table 5.5.2.3.1-1.

#### Table 5.5.2.3.1-1: URI query parameters supported by the POST method on this resource

Name	Data type	Ρ	Cardinality	Description
n/a				

This method shall support the request data structures specified in table 5.5.2.3.1-2 and the response data structures and response codes specified in table 5.5.2.3.1-3.

#### Table 5.5.2.3.1-2: Data structures supported by the POST Request Body on this resource

Data type	Ρ	Cardinality	Description
BsfNotification	М	1	Provides Information about observed events

#### Table 5.5.2.3.1-3: Data structures supported by the POST Response Body on this resource

Data type	P	Cardinality	Response codes	Description
n/a			204 No Content	The receipt of the Notification is acknowledged.
RedirectResponse	0	01	307 temporary redirect	Temporary redirection, during the event notification. The response shall include a Location header field containing an alternative URI representing the end point of an alternative NF consumer (service) instance where the notification should be sent.
RedirectResponse	0	01	308 Permanent Redirect	Permanent redirection, during the event notification. The response shall include a Location header field containing an alternative URI representing the end point of an alternative NF consumer (service) instance where the notification should be sent.
ProblemDetails	0	01	404 Not Found	The NF service consumer can use this response when the notification cannot be sent to another host.
NOTE: The mandate also apply.	ory HT	TP error status	codes for the POS	ST method listed in table 5.2.7.1-1 of 3GPP TS 29.500 [6]

Name	Data type	Ρ	Cardinality	Description
Location	string	Μ		An alternative URI representing the end point of an alternative NF consumer (service) instance towards which the notification should be redirected.
3gpp-Sbi-Target- Nf-Id	string	0		Identifier of the target NF (service) instance towards which the notification request is redirected

#### Table 5.5.2.3.1-4: Headers supported by the 307 Response Code on this resource

#### Table 5.5.2.3.1-5: Headers supported by the 308 Response Code on this resource

Name	Data type	Ρ	Cardinality	Description
Location	string	Μ		An alternative URI representing the end point of an alternative NF consumer (service) instance towards which the notification should be redirected.
3gpp-Sbi-Target- Nf-Id	string	0		Identifier of the target NF (service) instance towards which the notification request is redirected

# 5.6 Data Model

# 5.6.1 General

This clause specifies the application data model supported by the API.

Table 5.6.1-1 specifies the data types defined for the Nbsf\_Management service based interface protocol.

Data type	Section defined	Description	Applicability
BindingLevel	5.6.3.3	Contains the binding level.	
BindingResp	5.6.2.6	Contains the binding information.	SamePcf
BsfEvent	5.6.3.5	Contains the event notified by the BSF.	
BsfEventNotification	5.6.2.9	Contains an event notification.	
BsfNotification	5.6.2.8	Contains the notification to the events.	
BsfSubscription	5.6.2.7	Contains the event subscription data.	
BsfSubscriptionResp	5.6.4.1	Contains the response to the subscription	
		request. It consists of the resource	
		representation within BsfSubscription data type	
		and, if available, the matched observed event	
		within the BsfNotification data type.	
ExtProblemDetails	5.6.2.5	Contains the FQDN or IP endpoints of the	SamePcf
		existing PCF and cause value if there is an	
		existing PCF binding information for the	
		indicated combination.	
ParameterCombination	5.6.2.4	The combination used by the BSF to check	SamePcf
		whether there is an existing PCF binding	
		information.	
PcfBinding	5.6.2.2	Identifies an Individual PCF for a PDU session	
		binding.	
PcfBindingPatch	5.6.2.3	Identifies an Individual PCF for a PDU session	BindingUpdate
		binding used for Patch method.	
PcfMbsBinding	5.6.2.15	Represents an Individual PCF for an MBS	
		Session binding.	
PcfMbsBindingPatch	5.6.2.16	Represents the requested modifications to an	
		Individual PCF for an MBS Session binding.	
PcfForPduSessionInfo	5.6.2.13	The information of the PCF for a PDU session.	
PcfForUeBinding	5.6.2.10	Identifies an Individual PCF for a UE binding.	
PcfForUeBindingPatch	5.6.2.11	Identifies the updates to an Individual PCF for	
		a UE binding.	
PcfForUeInfo	5.6.2.14	The information of the PCF for a UE.	
SnssaiDnnPair	5.6.2.12	Represents a S-NSSAI and DNN pair.	

Table 5.6.1-1: Nbsf\_Management specific Data Types

Table 5.6.1-2 specifies data types re-used by the Nbsf\_Management service based interface protocol from other specifications, including a reference to their respective specifications and when needed, a short description of their use within the Nbsf\_Management service based interface.

Data type	Reference	Comments	Applicability
DateTime	3GPP TS 29.571 [10]		
DiameterIdentity	3GPP TS 29.571 [10]		
Dnn	3GPP TS 29.571 [10]		
Fqdn	3GPP TS 29.571 [10]		
Gpsi	3GPP TS 29.571 [10]		
IpEndPoint	3GPP TS 29.510 [12]		
Ipv4Addr	3GPP TS 29.571 [10]		
Ipv4AddrMask	3GPP TS 29.571 [10]	String identifying an IPv4 address mask.	
Ipv4AddrRm	3GPP TS 29.571 [10]		
Ipv6Prefix	3GPP TS 29.571 [10]		
Ipv6PrefixRm	3GPP TS 29.571 [10]		
MacAddr48	3GPP TS 29.571 [10]		
MacAddr48Rm	3GPP TS 29.571 [10]		
MbsSessionId	3GPP TS 29.571 [10]	Represents the identifier of an MBS Session.	
NfInstanceId	3GPP TS 29.571 [10]		
NfSetId	3GPP TS 29.571 [10]		
ProblemDetails	3GPP TS 29.571 [10]	Used in error responses to provide more detailed information about an error.	
RedirectResponse	3GPP TS 29.571 [10]	Contains redirection related information.	ES3XX
Snssai	3GPP TS 29.571 [10]		
Supi	3GPP TS 29.571 [10]		
SupportedFeatures	3GPP TS 29.571 [10]	Used to negotiate the applicability of the optional features defined in table 5.8-1.	

Table 5.6.1-2: Nbsf\_Management re-used Data Types

# 5.6.2 Structured data types

# 5.6.2.1 Introduction

This clause defines the structures to be used in resource representations.

5.6.2.2 Type PcfBinding

Table 5.6.2.2-1: Definition of type PcfBinding

Attribute name	Data type	Р	Cardinality	Description	Applicability
supi	Supi	0	01	Subscription Permanent Identifier	
gpsi	Gpsi	0	01	Generic Public Subscription	
ipv4Addr	lpv4Addr	С	01	The IPv4 Address of the served UE. (NOTE 4) (NOTE 8)	
ipv6Prefix	lpv6Prefix	С	01	The IPv6 Address Prefix of the served UE. (NOTE 4) (NOTE 5) (NOTE 8)	
addlpv6Prefixes	array(Ipv6Prefix)	0	1N	The additional IPv6 Address Prefixes of the served UE. (NOTE 4) (NOTE 5) (NOTE 8) (NOTE 10)	MultiUeAddr
ipDomain	string	0	01	IPv4 address domain identifier. (NOTE 1) (NOTE 8)	
macAddr48	MacAddr48	С	01	The MAC Address of the served UE. (NOTE 8)	
addMacAddrs	array(MacAddr48 )	0	1N	The additional MAC Addresses of the served UE. (NOTE 8) (NOTE 10)	MultiUeAddr
dnn	Dnn	М	1	DNN, a full DNN with both the Network Identifier and Operator Identifier, or a DNN with the Network Identifier only.	
pcfFqdn	Fqdn	С	01	FQDN of the PCF hosting the Npcf_PolicyAuthorization service. (NOTE 2) (NOTE 9)	
pcflpEndPoints	array(IpEndPoint)	С	1N	IP end points of the PCF hosting the Npcf_PolicyAuthorization service. (NOTE 2) (NOTE 9)	
pcfDiamHost	DiameterIdentity	С	01	The diameter host for an individual PCF. (NOTE 3) (NOTE 9)	
pcfDiamRealm	DiameterIdentity	С	01	The diameter realm for an individual PCF. (NOTE 3) (NOTE 9)	
pcfSmFqdn	Fqdn	0	01	FQDN of the PCF hosting the Npcf_SMPolicyControl service. (NOTE 7) (NOTE 10)	SamePcf
pcfSmlpEndPoint s	array(IpEndPoint)	0	1N	IP end points of the PCF hosting the Npcf_SMPolicyControl service. (NOTE 7) (NOTE 10)	SamePcf
snssai	Snssai	Μ	1	The identification of slice.	
suppFeat	SupportedFeatur es	C	01	Used to negotiate the supported optional features as described in clause 5.8. Shall be present in the HTTP POST request/response; or in the HTTP GET response if the "supp- feat" attribute query parameter is included in the HTTP GET request.	
pcfld	NfInstanceId	0	01	PCF instance identifier	
pcfSetId	NfSetId	0	01	The PCF set Id	
recoveryTime paraCom	DateTime ParameterCombi nation	0	01	Recovery time of the PCF If it is included, the BSF shall check whether there is an existing PCF binding information for the indicated combination. (NOTE 6) (NOTE 10)	SamePcf
bindLevel	BindingLevel	0	01	Contains the level of binding.	
ipv4FrameRoute List	array(lpv4AddrM ask)	0	1N	List of Framed Route information of IPv4.	
ipv6FrameRoute List	array(Ipv6Prefix)	0	1N	List of Framed Route information of IPv6.	

NOTE 1: The ipDomain attribute may only be provided if the ipv4Addr attribute is present. NOTE 2: When the "ExtendedSamePcf" feature is not supported, at least one of "pcfFqdn" or "pcfIpEndPoints" shall be included if the PCF supports the Npcf\_PolicyAuthorization service. When the "ExtendedSamePcf" feature is supported these attributes may be provided if available. NOTE 3: When the "ExtendedSamePcf" feature is not supported, both pcfDiamHost and pcfDiamRealm are provided if the PCF supports Rx interface. When the "ExtendedSamePcf" feature is supported these attributes may provided if available. NOTE 4: 5G-RG and FN-RG replaces UE for wireline access support. See 3GPP TS 23.316 [19]. NOTE 5: IPv6 prefix(es) shorter than /64 or full IPv6 address(es with a /128 prefix may be encoded as the "ipv6Prefix" and "addlpv6Prefixes" attributes, according to 3GPP TS 23.316 [19], clause 8.3.1. NOTE 6: If the BSF finds that there is an existing Individual PCF for a PDU Session Binding resource for the indicated combination containing Npcf\_SMPolicyControl service addressing information, the BSF shall not check other Individual PCF for a PDU Session Binding resources and shall reject the ongoing registration, and return the FQDN or IP endpoints of the Npcf SMPolicyControl service of the matching Individual PCF for a PDU Session Binding resource to the requesting PCF. NOTE 7: At least one of the "pcfSmFqdn" attribute or the "pcfSmIpEndPoints" attribute shall be included in the binding information, if the binding refers to an SM Policy association and if the "SamePcf" feature is supported and the PCF determines that the same PCF shall be selected for the SM Policy associations with the same SUPI/DNN/S-NSSAI parameter combination in the non-roaming or home-routed scenario based on operator's policies and configuration. NOTE 8: When the "ExtendedSamePcf" feature is not supported the address information of the served UE shall be provided, i.e., either the "ipv4Addr", the "ipv6Prefix" and/or "addlpv6Prefixes" attributes or the "macAddr48" and/or "addMacAddrs" attributes shall be provided as specified in clause 4.2.2.2. When the "ExtendedSamePcf" feature is not supported the address information of the NOTE 9: Npcf\_PolicyAuthorization service and/or Rx interface shall be provided, i.e., both "pcfDiamHost" and "pcfDiamRealm" and/or at least one of the "pcfFqdn" or "pcfEndPoints" shall be provided as specified in clause 4.2.2.2.

NOTE 10: This attribute does not apply when the NF service consumer is an AF/NEF.

# 5.6.2.3 Type PcfBindingPatch

Attribute name	Data type	Data type P		Description	Applicability
ipv4Addr	Ipv4AddrRm	0	01	The IPv4 Address of the served UE. (NOTE 2)	
ipDomain	string	(NOTE 1)		IPv4 address domain identifier. (NOTE 1)	
ipv6Prefix			The IPv6 Address Prefix of the served UE. (NOTE 2) (NOTE 3)		
addlpv6Prefixes	array(Ipv6Prefix)	0	1N	The additional IPv6 Address Prefixes of the served UE. (NOTE 2) (NOTE 3)	MultiUeAddr
macAddr48	MacAddr48Rm	0	01	The MAC Address of the served UE.	
addMacAddrs	array(MacAddr48 )	(MacAddr48 O 1N The additional MAC Addresses of the served UE.		MultiUeAddr	
pcfld	NfInstanceId	0	01	PCF instance identifier	
pcfFqdn	Fqdn	0	01	FQDN of the PCF hosting the Npcf_PolicyAuthorization service.	
pcflpEndPoints	array(IpEndPoint)	0	1N	IP end points of the PCF hosting the Npcf_PolicyAuthorization service.	
pcfDiamHost	DiameterIdentity	0	01	The diameter host for an individual PCF.	
pcfDiamRealm	DiameterIdentity	0	01	The diameter realm for an individual PCF.	

## Table 5.6.2.3-1: Definition of type PcfBindingPatch

NOTE 2: 5G-RG and FN-RG replaces UE for wireline access support. See 3GPP TS 23.316 [19].

NOTE 3: IPv6 prefix(es) shorter than /64 or full IPv6 address(es) with a /128 prefix can be encoded as the

"ipv6Prefix" and "addlpv6Prefixes" attributes, according to 3GPP TS 23.316 [19], clause 8.3.1.

# 5.6.2.4 Type ParameterCombination

Attribute name	ame Data type		e Data type		me Data type P Cardinality Description		Applicability
supi	Supi	0	01	Subscription Permanent Identifier			
dnn	Dnn	0	01	DNN, a full DNN with both the Network Identifier and Operator Identifier, or a DNN with the Network Identifier only.			
snssai	Snssai	0	01	The identification of slice.			
NOTE 1: At least one of the attributes in this table shall be included. NOTE 2: The applicable parameter combinations in a given deployment shall be disjoint combinations. E.g., if a deployment requires a parameter combination that includes a SUPI value for a DNN/S-NSSAI combination, subsequent parameter combinations of that DNN/S-NSSAI combination shall also include the corresponding SUPI attribute.							

# Table 5.6.2.4-1: Definition of type ParameterCombination

## 5.6.2.5 Type ExtProblemDetails

#### Table 5.6.2.5-1: Definition of type ExtProblemDetails as a list of to be combined data types

Data Type	Ρ	Cardinality	Description	Applicability
ProblemDetails	0	01	Problem Details	
BindingResp	0	01	PCF Binding Information	

# 5.6.2.6 Type BindingResp

#### Table 5.6.2.6-1: Definition of type BindingResp

Attribute name	Data type	Ρ	Cardinality	Description	Applicability
pcfSmFqdn	Fqdn	0	01	FQDN of the PCF hosting the Npcf_SMPolicyControl service. (NOTE)	
pcfSmlpEndPoint s	array(IpEndPoint)	0	1N	IP end points of the PCF hosting the Npcf_SMPolicyControl service. (NOTE)	
NOTE: Either the "	pcfSmFqdn" attribut	e or t	he "pcfSmlpEr	ndPoints" attribute shall be included.	

# 5.6.2.7 Type BsfSubscription

Attribute name	Data type	Ρ	Cardinality	Description	Applicability
events	array(BsfEvent)	М	1N	Subscribed Events.	
notifUri	Uri	Μ	1	Notification URI.	
notifCorreld	string	М	1	It is used to set the value of Notification Correlation ID in the corresponding notification.	
supi	Supi	Μ	1	Subscription Permanent Identifier.	
gpsi	Gpsi	0	01	Identifies a GPSI.	
snssaiDnnPairs	SnssaiDnnPair	С	01	Represents the S-NSSAI and DNN pair for which the binding event report(s) shall apply. (NOTE)	
addSnssaiDnnPai rs	array(SnssaiDnnPai r)	С	1N	Represents the additional S-NSSAI and DNN pairs for which the binding event report(s) shall apply. (NOTE)	AddSnssaiDnn Pair
suppFeat	SupportedFeatures	С	01	List of Supported features used as described in clause 5.8. This parameter shall be supplied by NF service consumer and BSF in the POST request that request the creation of an Individual Binding Subscription resource and the related reply, respectively.	
and the ' DNN pai	"AddSnssaiDnnPair" fe	ature	e is supported,	notifications for more than one S-NSSAI are the NF service consumer shall include on remaining S-NSSAI and DNN pairs in the	e S-NSSAI and

# Table 5.6.2.7-1: Definition of type BsfSubscription

# 5.6.2.8 Type BsfNotification

Attribute name	Data type	Ρ	Cardinality	Description	Applicability
notifCorreId	string	M		Notification correlation ID used to identify the subscription to which the notification relates. It shall be set to the same value as the "notifCorreld" attribute of BsfSubscription data type.	
eventNotifs	array(BsfEventNotific ation)	Μ	1N	Notifications about Individual Events.	

# 5.6.2.9 Type BsfEventNotification

Attribute name	Data type	Ρ	Cardinality	Description	Applicability
event	BsfEvent	Μ	1	Event that is notified.	
pcfForUeInfo	PcfForUeInfo	С	01	The binding information of the PCF for a UE. It shall be included if the BSF is subscribed to the notification of "PCF_UE_BINDING_REGISTRATI ON" and "PCF_UE_BINDING_DEREGISTRA TION" event and the registration or deregistration of PCF for a UE is detected.	
pcfForPduSessIn fos	array(PcfForPduSess ionInfo)	С	1N	The binding information of the PCF for a PDU session. It shall be included if the BSF is subscribed to the notification of PCF_PDU_SESSION_BINDING_R EGISTRATION event and the registration of the PCF for the PDU session is detected, and the BSF is subscribed to the notification of PCF_PDU_SESSION_BINDING_D EREGISTRATION and the deregistration of the PCF for the PDU session is detected.	
matchSnssaiDnn s	array(SnssaiDnnPair)	С	1N	Matching S-NSSAI and DNN pairs. It shall be included if the BSF is subscribed to the notification of SNSSAI_DNN_BINDING_REGISTR ATION and a PCF registration for the first PDU session for the DNN and SNSSAI combination is detected, and the BSF is subscribed to the notification of SNSSAI_DNN_BINDING_DEREGIS TRATION and a PCF deregistration for the last PDU session for the DNN and SNSSAI combination is detected.	

# Table 5.6.2.9-1: Definition of type BsfEventNotification

# 5.6.2.10 Type PcfForUeBinding

# Table 5.6.2.10-1: Definition of type PcfForUeBinding

Attribute name	Data type	Ρ	Cardinality	Description	Applicability
supi	Supi	Μ	1	Subscription Permanent Identifier	
gpsi	Gpsi	0	01	Generic Public Subscription Identifier	
pcfForUeFqdn	Fqdn	С	01	FQDN of the PCF hosting the Npcf_AMPolicyAuthorization service, if available. (NOTE)	
pcfForUeIpEndP oints	array(IpEndPoint)	С	1N	IP end points of the PCF hosting the Npcf_AMPolicyAuthorization service, if available. (NOTE)	
pcfld	NfInstanceld	0	01	PCF instance identifier	
pcfSetId	NfSetId	0	01	The PCF set Id	
bindLevel	BindingLevel	0	01	Contains the level of binding.	

suppFeat	SupportedFeatur	С	01	Used to negotiate the supported			
	es			optional features as described in			
				clause 5.8.			
				Shall be present in the HTTP			
				POST request/response or in the			
				HTTP GET response if the "supp-			
				feat" query parameter is included			
				in the HTTP GET request.			
NOTE: At leas	NOTE: At least one of the "pcfForUeFqdn" attribute or "pcfForUeIpEndPoints" attribute shall be provided.						

# 5.6.2.11 Type PcfForUeBindingPatch

## Table 5.6.2.11-1: Definition of type PcfForUeBindingPatch

Attribute name	Data type	Ρ	Cardinality	Description	Applicability
pcfForUeFqdn	Fqdn	0	01	FQDN of the PCF hosting the Npcf_AMPolicyAuthorization service, if available.	
pcfForUelpEndP oints	array(IpEndPoint)	0	1N	IP end points of the PCF hosting the Npcf_AMPolicyAuthorization service, if available.	
pcfld	NfInstanceId	0	01	PCF instance identifier	

# 5.6.2.12 Type SnssaiDnnPair

#### Table 5.6.2.12-1: Definition of type SnssaiDnnPair

Attribute name	Data type	Ρ	Cardinality	Description	Applicability
snssai	Snssai	Μ	1	S-NSSAI	
dnn	Dnn	М	1	DNN	

# 5.6.2.13 Type PcfForUeInfo

## Table 5.6.2.13-1: Definition of type PcfForUeInfo

ld ( ngLevel (	0 0 0	01 01 01	PCF instance identifier. The PCF set ID.	
ngLevel (	-	-		
0	0	0 1	Containe the level of hinding	
(		0	Contains the level of binding.	
	0		FQDN of the PCF hosting the Npcf_AMPolicyAuthorization service.	
(IpEndPoint) (	0			
	,	pEndPoint) O dn" attribute or the		pEndPoint)         O         1N         IP end points of the PCF hosting the Npcf_AMPolicyAuthorization

# 5.6.2.14 Type PcfForPduSessionInfo

Attribute name	Data type	Ρ	Cardinality	Description	Applicability
snssai	Snssai	М	1	S-NSSAI	
dnn	Dnn	М	1	DNN	
pcfld	NfInstanceId	0	01	PCF instance identifier.	
pcfSetId	NfSetId	0	01	The PCF set ID.	
bindLevel	BindingLevel	0	01	Contains the level of binding.	
ipv4Addr	Ipv4Addr	0	01	The IPv4 Address of the served UE.	
ipDomain	string	0	01	IPv4 address domain identifier. (NOTE x)	
ipv6Prefixes	array(Ipv6Prefix)	0	1N	The IPv6 Address Prefixes of the served UE.	
macAddrs	array(MacAddr48 )	0	1N	The MAC Addresses of the served UE.	
pcfFqdn	Fqdn	0	01	FQDN of the PCF hosting the Npcf_PolicyAuthorization service.	
pcflpEndPoints	array(IpEndPoint)	0	1N	IP end points of the PCF hosting the Npcf_PolicyAuthorization service.	
				ints" attribute shall be included. the "ipv4Addr" attribute is present.	

Table 5.6.2.14-1: Definition of type PcfForPduSessionInfo

# 5.6.2.15 Type PcfMbsBinding

Attribute name	Data type	Ρ	Cardinality	Description	Applicability
mbsSessionId	MbsSessionId	М	1	Contains the identifier of the MBS	
				Session to which the MBS	
				Session binding is related.	
pcfFqdn	Fqdn	С	01	Contains the FQDN of the PCF	
F =1 =		-		handling the MBS Session.	
				This attribute shall be provided, if	
				available.	
				(NOTE)	
pcflpEndPoints	array(IpEndPoint)	С	1N	Contains the IP end points of the	
		Ŭ	1	PCF handling the MBS Session.	
				T OF Handling the MDO Dession.	
				This attribute shall be provided, if	
				available.	
				available.	
				(NOTE)	
pcfld	NfInstanceId	0	01	Contains the identifier of the PCF	
pena	Ministanceiu	U	01	instance handling the concerned	
				MBS Session.	
pcfSetId	NfSetId	0	01	Contains the identifier of the PCF	
persettu	NiSellu	0	01	set to which the PCF instance	
				handling the MBS Session	
hindlevel	Diadia al aval	0	0.1	belongs.	
bindLevel	BindingLevel	0	01	Contains the level of binding of	
				the PCF handling the MBS	
		~		Session.	
recoveryTime	DateTime	0	01	Contains the recovery timestamp	
				of the NF service consumer (e.g.	
				PCF handling the MBS Session).	
				This attribute may be present only	
		_		in the HTTP POST request.	
suppFeat	SupportedFeatur	С	01	Contains the supported features	
	es			and is used to negotiate the	
				supported optional features as	
				described in clause 5.8.	
				This attribute may be present in	
				the HTTP POST request. It shall	
				be present in the HTTP POST	
				response, if it is included in the	
				corresponding HTTP POST	
				request, or in the HTTP GET	
				response, if the "supp-feat" query	
				parameter is included in the	
				corresponding HTTP GET	
		<u> </u>	1	request.	
NOTE: At least	t one of the "pcfFqdr	n" attr	ibute or the "p	cflpEndPoints" attribute shall be pres	sent.

# Table 5.6.2.15-1: Definition of type PcfMbsBinding

# 5.6.2.16 Type PcfMbsBindingPatch

Attribute name	Data type	Ρ	Cardinality	Description	Applicability
pcfFqdn	Fqdn	0	01	Contains the updated FQDN of the PCF handling the MBS Session.	
pcflpEndPoints	array(IpEndPoint)	0	1N	Contains the updated IP end points of the PCF handling the MBS Session.	
pcfld	NfInstanceId	0	01	Contains the updated identifier of the PCF instance handling the concerned MBS Session.	

Table 5.6.2.16-1: Definition of type PcfMbsBindingPatch

# 5.6.2.17 Type MbsExtProblemDetails

#### Table 5.6.2.17-1: Definition of type MbsExtProblemDetails as a list of to be combined data types

Data Type	Ρ	Cardinality	Description	Applicability
ProblemDetails	0	01	Problem Details	
MbsBindingResp	0		PCF Binding Information for the MBS Session.	

# 5.6.2.18 Type MbsBindingResp

#### Table 5.6.2.18-1: Definition of type MbsBindingResp

Attribute name	Data type	Ρ	Cardinality	Description	Applicability			
pcfFqdn	Fqdn	0	01	FQDN of the PCF handling the MBS Session. (NOTE)				
pcflpEndPoints	array(IpEndPoint)	0	1N	IP end points of the PCF handling the MBS Session. (NOTE)				
NOTE: At least one	NOTE: At least one of the "pcfFqdn" attribute or the "pcfIpEndPoints" attribute shall be present.							

5.6.3 Simple data types and enumerations

## 5.6.3.1 Introduction

This clause defines simple data types and enumerations that can be referenced from data structures defined in the previous clauses.

## 5.6.3.2 Simple data types

The simple data types defined in table 5.6.3.2-1 shall be supported.

#### Table 5.6.3.2-1: Simple data types

Type Name	Type Definition	Description	Applicability

## 5.6.3.3 Enumeration: BindingLevel

#### Table 5.6.3.3-1: Enumeration BindingLevel

Enumeration value	Description	Applicability
NF_SET	Indicates the NF set level of binding.	
NF_INSTANCE	Indicates the NF instance level of binding.	

#### 5.6.3.4 Void

#### 5.6.3.5 Enumeration: BsfEvent

#### Table 5.6.3.5-1: Enumeration BsfEvent

Enumeration value	Description	Applicability
PCF_PDU_SESSION_BIN	Indicates the binding of a PCF for a PDU session is registered.	
DING_REGISTRATION		
PCF_PDU_SESSION_BIN	Indicates the binding of a PCF for a PDU session is deregistered.	
DING_DEREGISTRATION		
PCF_UE_BINDING_REGI	Indicates the binding of a PCF for a UE is registered.	
STRATION		
PCF_UE_BINDING_DERE	Indicates the binding of a PCF for a UE is deregistered.	
GISTRATION		
SNSSAI_DNN_BINDING_	Indicates the binding of a PCF for a PDU session corresponding	
REGISTRATION	to the first PDU session for a DNN and S-NSSAI combination is	
	registered.	
SNSSAI_DNN_BINDING_	Indicates the binding of a PCF for a PDU session corresponding	
DEREGISTRATION	to the last PDU session for a DNN and S-NSSAI combination is	
	deregistered.	

# 5.6.4 Data types describing alternative data types or combinations of data types

#### 5.6.4.1 Type: BsfSubscriptionResp

#### Table 5.6.4.1-1: Definition of type BsfSubscriptionResp as a list of non-exclusive alternatives

Data type	Cardinality	Description	Applicability
BsfNotification	01	It represents the notification of a match event	
		during the creation or modification of the	
		Individual Binding Subscription resource.	
BsfSubscription	1	It represents the Individual PCFBinding	
		Subscription resource.	

# 5.7 Error handling

# 5.7.1 General

HTTP error handling shall be supported as specified in clause 5.2.4 of 3GPP TS 29.500 [6].

For the Nbsf\_Management Service API, HTTP error responses shall be supported as specified in clause 4.8 of 3GPP TS 29.501 [7]. Protocol errors and application errors specified in table 5.2.7.2-1 of 3GPP TS 29.500 [6] shall be supported for an HTTP method if the corresponding HTTP status codes are specified as mandatory for that HTTP method in table 5.2.7.1-1 of 3GPP TS 29.500 [6].

In addition, the requirements in the following clauses shall apply.

# 5.7.2 Protocol Errors

In this Release of the specification, there are no additional protocol errors applicable for the Nbsf\_Management Service API.

# 5.7.3 Application Errors

The application errors defined for the Nbsf\_Management Service API are listed in table 5.7.3-1.

#### Table 5.7.3-1: Application errors

Application Error	HTTP status code	Description
MULTIPLE_BINDING_INFO_FOUND	400 Bad Request	Indicates that the BSF found more than one binding resource so it cannot provide the
		selected PCF to the consumer. (NOTE 1)
EXISTING_BINDING_INFO_FOUND	403 Forbidden	Indicates that the BSF found an existing PCF binding information for the indicated combination or for the applicable MBS Session. (NOTE 2)
NOTE 1: This application error is included in the responses to the GET request.		
NOTE 2: This application error is included in the responses to the POST request.		
NOTE 3: Including a "ProblemDetails" data structure with the "cause" attribute in the HTTP response is optional		
unless explicitly mandated in the service operation clauses.		

# 5.8 Feature negotiation

The optional features in table 5.8-1 are defined for the Nbsf\_Management Service API. They shall be negotiated using the extensibility mechanism defined in clause 6.6 of 3GPP TS 29.500 [6].

#### Table 5.8-1: Supported Features

Feature number	Feature Name	Description	
1	MultiUeAddr	This feature indicates the support of multiple UE addresses (IPv6 prefixes or MAC addresses) in the same binding information.	
2	BindingUpdate	The consumer can use this feature for updating the session binding information.	
3	SamePcf	This feature indicates the support of same PCF selection for the indicated combination. (NOTE)	
4	ES3XX	Extended Support for 3xx redirections. This feature indicates the support of redirection for any service operation, according to Stateless NF procedures as specified in clauses 6.5.3.2 and 6.5.3.3 of 3GPP TS 29.500 [6] and according to HTTP redirection principles for indirect communication, as specified in clause 6.10.9 of 3GPP TS 29.500 [6].	
5	ExtendedSamePcf	This feature extends the support of same PCF selection for the indicated combination. This feature requires the support of SamePcf feature. (NOTE)	
6	AddSnssaiDnnPair	This feature indicates the support of additional S-NSSAI and DNN pair(s) for which the binding event report(s) apply.	
NOTE: The "SamePcf" feature is applicable to the deployments where the N5 and/or Rx interface apply and the UE address is available in the PCF at the creation of the SM Policy Association. The "ExtendedSamePcf" feature is applicable for any PCF deployment, regardless of UE address availability at the creation of SM Policy association and/or N5 and/or Rx applicability.			

# 5.9 Security

As indicated in 3GPP TS 33.501 [15] and 3GPP TS 29.500 [6], the access to the Nbsf\_Management API may be authorized by means of the OAuth2 protocol (see IETF RFC 6749 [16]), based on local configuration, using the "Client Credentials" authorization grant, where the NRF (see 3GPP TS 29.510 [12]) plays the role of the authorization server.

If OAuth2 is used, a n NF Service Consumer, prior to consuming services offered by the Nbsf\_Management API, shall obtain a "token" from the authorization server, by invoking the Access Token Request service, as described in 3GPP TS 29.510 [12], clause 5.4.2.2.

NOTE: When multiple NRFs are deployed in a network, the NRF used as authorization server is the same NRF that the NF Service Consumer used for discovering the Nbsf\_Management service.

The Nbsf\_Management API defines a single scope "nbsf-management" for the entire service, and it does not define any additional scopes at resource or operation level.

# Annex A (normative): OpenAPI specification

# A.1 General

The present Annex contains an OpenAPI [11] specification of HTTP messages and content bodies used by the Nbsf\_Management API.

This Annex shall take precedence when being discrepant to other parts of the specification with respect to the encoding of information elements and methods within the API.

NOTE: The semantics and procedures, as well as conditions, e.g. for the applicability and allowed combinations of attributes or values, not expressed in the OpenAPI definitions but defined in other parts of the specification also apply.

Informative copies of the OpenAPI specification file contained in this 3GPP Technical Specification are available on a Git-based repository, that uses the GitLab software version control system (see clause 5B of the 3GPP TR 21.900 [18] and clause 5.3.1 of the 3GPP TS 29.501 [7] for further information).

# A.2 Nbsf\_Management API

```
openapi: 3.0.0
info:
  version: 1.3.1
  title: Nbsf_Management
  description: |
    Binding Support Management Service API.
    © 2022, 3GPP Organizational Partners (ARIB, ATIS, CCSA, ETSI, TSDSI, TTA, TTC).
    All rights reserved.
externalDocs:
  description: 3GPP TS 29.521 V17.7.0; 5G System; Binding Support Management Service.
  url: 'https://www.3gpp.org/ftp/Specs/archive/29_series/29.521/
servers:
  - url: '{apiRoot}/nbsf-management/v1'
    variables:
      apiRoot:
        default: https://example.com
        description: apiRoot as defined in clause 4.4 of 3GPP TS 29.501.
security:
  - { }
  - oAuth2ClientCredentials:
    - nbsf-management
paths:
  /pcfBindings:
    post:
      summary: Create a new Individual PCF for a PDU Session binding information
      operationId: CreatePCFBinding
      tags:
        - PCF Bindings (Collection)
      requestBody:
        required: true
        content:
          application/json:
            schema:
              $ref: '#/components/schemas/PcfBinding'
      responses:
        '201':
          description: The creation of an individual PCF for a PDU Session binding.
          content:
            application/ison:
              schema:
                $ref: '#/components/schemas/PcfBinding'
```

headers: Location: description: > Contains the URI of the newly created resource, according to the structure {apiRoot}/nbsf-management/<apiVersion>/pcfBindings/{bindingId} required: true schema: type: string '400'**:** \$ref: 'TS29571\_CommonData.yaml#/components/responses/400' '401': \$ref: 'TS29571\_CommonData.yaml#/components/responses/401' '403': description: > The existing PCF binding information stored in the BSF for the indicated combination is returned. content: application/problem+json: schema: \$ref: '#/components/schemas/ExtProblemDetails' '404'**:** \$ref: 'TS29571\_CommonData.yaml#/components/responses/404' '411'**:** \$ref: 'TS29571\_CommonData.yaml#/components/responses/411' '413'**:** \$ref: 'TS29571\_CommonData.yaml#/components/responses/413' '415'**:** \$ref: 'TS29571\_CommonData.yaml#/components/responses/415' '429'**:** \$ref: 'TS29571 CommonData.vaml#/components/responses/429' '500': \$ref: 'TS29571\_CommonData.yaml#/components/responses/500' '503'**:** \$ref: 'TS29571\_CommonData.yaml#/components/responses/503' default: \$ref: 'TS29571\_CommonData.yaml#/components/responses/default' get: summary: Read PCF for a PDU Session Bindings information operationId: GetPCFBindings tags: - PCF Bindings (Collection) parameters: - name: ipv4Addr in: query description: The IPv4 Address of the served UE. required: false schema: \$ref: 'TS29571\_CommonData.yaml#/components/schemas/Ipv4Addr' - name: ipv6Prefix in: query description: > The IPv6 Address of the served UE. The NF service consumer shall append '/128' to the IPv6 address in the attribute value. E.g. '2001:db8:85a3::8a2e:370:7334/128'. required: false schema: \$ref: 'TS29571\_CommonData.yaml#/components/schemas/Ipv6Prefix' - name: macAddr48 in: query description: The MAC Address of the served UE. required: false schema: \$ref: 'TS29571\_CommonData.yaml#/components/schemas/MacAddr48' - name: dnn in: query description: DNN. required: false schema: \$ref: 'TS29571\_CommonData.yaml#/components/schemas/Dnn' - name: supi in: query description: Subscription Permanent Identifier. required: false schema: \$ref: 'TS29571\_CommonData.yaml#/components/schemas/Supi' - name: gpsi in: querv description: Generic Public Subscription Identifier required: false

schema: \$ref: 'TS29571\_CommonData.yaml#/components/schemas/Gpsi' - name: snssai in: query description: The identification of slice. required: false content: application/json: schema: \$ref: 'TS29571\_CommonData.yaml#/components/schemas/Snssai' - name: ipDomain in: guerv description: The IPv4 address domain identifier. required: false schema: type: string - name: supp-feat in: query description: To filter irrelevant responses related to unsupported features. schema: \$ref: 'TS29571\_CommonData.yaml#/components/schemas/SupportedFeatures' responses: '200': description: > The individual PCF for a PDU Session binding session binding information resource matching the query parameter(s) is returned. content: application/json: schema: \$ref: '#/components/schemas/PcfBinding' '204': description: > There is no PCF for a PDU Session binding information matching the query parameter(s). '400'**:** \$ref: 'TS29571\_CommonData.yaml#/components/responses/400' '401'**:** \$ref: 'TS29571\_CommonData.yaml#/components/responses/401' '403': \$ref: 'TS29571\_CommonData.yaml#/components/responses/403' '404': \$ref: 'TS29571\_CommonData.yaml#/components/responses/404' 406': \$ref: 'TS29571 CommonData.yaml#/components/responses/406' '414'**:** \$ref: 'TS29571\_CommonData.yaml#/components/responses/414' '429'**:** \$ref: 'TS29571\_CommonData.yaml#/components/responses/429' · 500 · : \$ref: 'TS29571\_CommonData.yaml#/components/responses/500' '503'**:** \$ref: 'TS29571 CommonData.vaml#/components/responses/503' default: \$ref: 'TS29571\_CommonData.yaml#/components/responses/default' /pcfBindings/{bindingId}: delete: summary: Delete an existing Individual PCF for a PDU Session Binding information operationId: DeleteIndPCFBinding tags: - Individual PCF Binding (Document) parameters: - name: bindingId in: path description: Represents the individual PCF for a PDU Session Binding. required: true schema: type: string responses: 204: description: > No Content. The Individual PCF for a PDU Session Binding information resource is deleted. :307:: \$ref: 'TS29571\_CommonData.yaml#/components/responses/307' '308': \$ref: 'TS29571\_CommonData.yaml#/components/responses/308' '400'**:** \$ref: 'TS29571\_CommonData.yaml#/components/responses/400'

'401'**:** \$ref: 'TS29571\_CommonData.yaml#/components/responses/401' '403'**:** \$ref: 'TS29571\_CommonData.yaml#/components/responses/403' '404': \$ref: 'TS29571\_CommonData.yaml#/components/responses/404' '429': \$ref: 'TS29571\_CommonData.yaml#/components/responses/429' :500:: \$ref: 'TS29571\_CommonData.yaml#/components/responses/500' '503': \$ref: 'TS29571 CommonData.vaml#/components/responses/503' default: \$ref: 'TS29571\_CommonData.yaml#/components/responses/default' patch: summary: Update an existing Individual PCF for a PDU Session Binding information operationId: UpdateIndPCFBinding tags: - Individual PCF for a PDU Session Binding (Document) parameters: - name: bindingId in: path description: Represents the individual PCF for a PDU Session Binding. required: true schema: type: string requestBody: description: Parameters to update the existing PCF for a PDU Session binding. required: true content: application/merge-patch+json: schema: \$ref: '#/components/schemas/PcfBindingPatch' responses: '200': description: OK (Successful update of the PCF for a PDU Session binding). content: application/json: schema: \$ref: '#/components/schemas/PcfBinding' '307': \$ref: 'TS29571\_CommonData.yaml#/components/responses/307' '308': \$ref: 'TS29571\_CommonData.yaml#/components/responses/308' '400': \$ref: 'TS29571\_CommonData.yaml#/components/responses/400' '401'**:** \$ref: 'TS29571 CommonData.yaml#/components/responses/401' '403'**:** \$ref: 'TS29571\_CommonData.yaml#/components/responses/403' '404'**:** \$ref: 'TS29571\_CommonData.yaml#/components/responses/404' '411': \$ref: 'TS29571\_CommonData.yaml#/components/responses/411' '413': \$ref: 'TS29571\_CommonData.yaml#/components/responses/413' 415: \$ref: 'TS29571\_CommonData.yaml#/components/responses/415' '429': \$ref: 'TS29571 CommonData.vaml#/components/responses/429' :500:: \$ref: 'TS29571\_CommonData.yaml#/components/responses/500' '503': \$ref: 'TS29571\_CommonData.yaml#/components/responses/503' default: \$ref: 'TS29571\_CommonData.yaml#/components/responses/default' /subscriptions: post: operationId: CreateIndividualSubcription summary: Create an individual subscription for event notifications from the BSF tags: - Subscriptions (Collection) requestBody: required: true content: application/json: schema:

\$ref: '#/components/schemas/BsfSubscription' responses: 201': description: Created. headers: Location: description: > Contains the URI of the newly created resource, according to the structure {apiRoot}/nsmf-management/<apiVersion>/subscriptions/{subId} required: true schema: type: string content: application/json: schema: \$ref: '#/components/schemas/BsfSubscriptionResp' '400'**:** \$ref: 'TS29571\_CommonData.yaml#/components/responses/400' '401'**:** \$ref: 'TS29571 CommonData.yaml#/components/responses/401' '403': \$ref: 'TS29571\_CommonData.yaml#/components/responses/403' '404': \$ref: 'TS29571\_CommonData.yaml#/components/responses/404' '411'**:** \$ref: 'TS29571\_CommonData.yaml#/components/responses/411' '413'**:** \$ref: 'TS29571\_CommonData.yaml#/components/responses/413' '415'**:** \$ref: 'TS29571 CommonData.vaml#/components/responses/415' '429': \$ref: 'TS29571\_CommonData.yaml#/components/responses/429' '500'**:** \$ref: 'TS29571\_CommonData.yaml#/components/responses/500' '503'**:** \$ref: 'TS29571\_CommonData.yaml#/components/responses/503' default: \$ref: 'TS29571\_CommonData.yaml#/components/responses/default' callbacks: myNotification: '{\$request.body#/notifUri}': post: requestBody: required: true content: application/json: schema: \$ref: '#/components/schemas/BsfNotification' responses: '204': description: No Content. Notification was successful. '307'; \$ref: 'TS29571\_CommonData.yaml#/components/responses/307' '308': \$ref: 'TS29571\_CommonData.yaml#/components/responses/308' '400'**:** \$ref: 'TS29571\_CommonData.yaml#/components/responses/400' '401': \$ref: 'TS29571\_CommonData.yaml#/components/responses/401' '403'**:** \$ref: 'TS29571\_CommonData.yaml#/components/responses/403' '404': \$ref: 'TS29571\_CommonData.yaml#/components/responses/404' '411': \$ref: 'TS29571\_CommonData.yaml#/components/responses/411' '413'**:** \$ref: 'TS29571\_CommonData.yaml#/components/responses/413' '415'**:** \$ref: 'TS29571\_CommonData.yaml#/components/responses/415' '429': \$ref: 'TS29571\_CommonData.yaml#/components/responses/429' '500': \$ref: 'TS29571\_CommonData.yaml#/components/responses/500' '503': \$ref: 'TS29571\_CommonData.yaml#/components/responses/503' default: \$ref: 'TS29571\_CommonData.yaml#/components/responses/default'

/subscriptions/{subId}: put: operationId: ReplaceIndividualSubcription summary: Replace an individual subscription for event notifications from the BSF tags: - IndividualSubscription (Document) requestBody: required: true content: application/json: schema: \$ref: '#/components/schemas/BsfSubscription' parameters: - name: subId in: path description: Subscription correlation ID required: true schema: type: string responses: 200': description: OK. Resource was successfully modified and representation is returned. content: application/json: schema: \$ref: '#/components/schemas/BsfSubscriptionResp' '204': description: No Content. Resource was successfully modified. '307': \$ref: 'TS29571 CommonData.vaml#/components/responses/307' '308': \$ref: 'TS29571\_CommonData.yaml#/components/responses/308' '400'**:** \$ref: 'TS29571\_CommonData.yaml#/components/responses/400' '401': \$ref: 'TS29571\_CommonData.yaml#/components/responses/401' '403': \$ref: 'TS29571 CommonData.vaml#/components/responses/403' '404'**:** \$ref: 'TS29571\_CommonData.yaml#/components/responses/404' '411': \$ref: 'TS29571\_CommonData.yaml#/components/responses/411' '413': \$ref: 'TS29571\_CommonData.yaml#/components/responses/413' '415'**:** \$ref: 'TS29571\_CommonData.yaml#/components/responses/415' '429': \$ref: 'TS29571\_CommonData.yaml#/components/responses/429' '500': \$ref: 'TS29571\_CommonData.yaml#/components/responses/500' '503': \$ref: 'TS29571\_CommonData.yaml#/components/responses/503' default: \$ref: 'TS29571\_CommonData.yaml#/components/responses/default' delete: operationId: DeleteIndividualSubcription summary: Delete an individual subscription for event notifications from the BSF tags: - IndividualSubscription (Document) parameters: - name: subId in: path description: Subscription correlation ID required: true schema: type: string responses: '204': description: No Content. Resource was successfully deleted. 13071: \$ref: 'TS29571\_CommonData.yaml#/components/responses/307' '308': \$ref: 'TS29571\_CommonData.yaml#/components/responses/308' '400'**:** \$ref: 'TS29571\_CommonData.yaml#/components/responses/400' '401'**:** \$ref: 'TS29571\_CommonData.yaml#/components/responses/401' '403'**:** 

\$ref: 'TS29571\_CommonData.yaml#/components/responses/403' '404': \$ref: 'TS29571\_CommonData.yaml#/components/responses/404' '429'**:** \$ref: 'TS29571\_CommonData.yaml#/components/responses/429' '500': \$ref: 'TS29571\_CommonData.yaml#/components/responses/500' '503': \$ref: 'TS29571\_CommonData.yaml#/components/responses/503' default: \$ref: 'TS29571\_CommonData.yaml#/components/responses/default' /pcf-ue-bindings: post: summary: Create a new Individual PCF for a UE binding information operationId: CreatePCFforUEBinding tags: - PCF for a UE Bindings (Collection) requestBody: required: true content: application/json: schema: \$ref: '#/components/schemas/PcfForUeBinding' responses: 201: description: The creation of an individual PCF for a UE binding. content: application/json: schema: \$ref: '#/components/schemas/PcfForUeBinding' headers: Location: description: > Contains the URI of the newly created resource, according to the structure {apiRoot}/nbsf-management/<apiVersion>/pcf-ue-bindings/{bindingId} required: true schema: type: string '400'**:** \$ref: 'TS29571\_CommonData.yaml#/components/responses/400' ·401 · : \$ref: 'TS29571\_CommonData.yaml#/components/responses/401' '403'**:** \$ref: 'TS29571\_CommonData.yaml#/components/responses/403' '404': \$ref: 'TS29571\_CommonData.yaml#/components/responses/404' '411'**:** \$ref: 'TS29571\_CommonData.yaml#/components/responses/411' '413'**:** \$ref: 'TS29571 CommonData.vaml#/components/responses/413' 415': \$ref: 'TS29571\_CommonData.yaml#/components/responses/415' '429': \$ref: 'TS29571\_CommonData.yaml#/components/responses/429' :500:: \$ref: 'TS29571\_CommonData.yaml#/components/responses/500' '503': \$ref: 'TS29571\_CommonData.yaml#/components/responses/503' default: \$ref: 'TS29571\_CommonData.yaml#/components/responses/default' get: summary: Read PCF for a UE Bindings information operationId: GetPCFForUeBindings tags: - PCF for a UE Bindings (Collection) parameters: - name: supi in: query description: Subscription Permanent Identifier. required: false schema: \$ref: 'TS29571\_CommonData.yaml#/components/schemas/Supi' - name: gpsi in: query description: Generic Public Subscription Identifier required: false schema:

\$ref: 'TS29571\_CommonData.yaml#/components/schemas/Gpsi' - name: supp-feat in: guery description: To filter irrelevant responses related to unsupported features. schema: \$ref: 'TS29571\_CommonData.yaml#/components/schemas/SupportedFeatures' responses: '200': description: > The individual PCF for a UE binding session binding information resource matching the query parameter(s) is returned. content: application/json: schema: type: array items: \$ref: '#/components/schemas/PcfForUeBinding' minItems: 0 '400'**:** \$ref: 'TS29571\_CommonData.yaml#/components/responses/400' 401': \$ref: 'TS29571\_CommonData.yaml#/components/responses/401' '403'**:** \$ref: 'TS29571\_CommonData.yaml#/components/responses/403' '404'**:** \$ref: 'TS29571\_CommonData.yaml#/components/responses/404' '406': \$ref: 'TS29571\_CommonData.yaml#/components/responses/406' '414'**:** \$ref: 'TS29571 CommonData.vaml#/components/responses/414' '429': \$ref: 'TS29571\_CommonData.yaml#/components/responses/429' '500'**:** \$ref: 'TS29571 CommonData.yaml#/components/responses/500' '503': \$ref: 'TS29571\_CommonData.yaml#/components/responses/503' default: \$ref: 'TS29571\_CommonData.yaml#/components/responses/default' /pcf-ue-bindings/{bindingId}: delete: summary: Delete an existing Individual PCF for a UE Binding information operationId: DeleteIndPCFforUEBinding tags: - Individual PCF for a UE Binding (Document) parameters: - name: bindingId in: path description: Represents the individual PCF for a UE Binding. required: true schema: type: string responses: '204': description: > No Content. The Individual PCF for a UE binding information resource is deleted. 3071: \$ref: 'TS29571\_CommonData.yaml#/components/responses/307' '308': \$ref: 'TS29571\_CommonData.yaml#/components/responses/308' '400'**:** \$ref: 'TS29571\_CommonData.yaml#/components/responses/400' '401': \$ref: 'TS29571 CommonData.vaml#/components/responses/401' ·403': \$ref: 'TS29571\_CommonData.yaml#/components/responses/403' '404'**:** \$ref: 'TS29571 CommonData.yaml#/components/responses/404' '429'**:** \$ref: 'TS29571\_CommonData.yaml#/components/responses/429' '500': \$ref: 'TS29571\_CommonData.yaml#/components/responses/500' '503': \$ref: 'TS29571\_CommonData.yaml#/components/responses/503' default: \$ref: 'TS29571\_CommonData.yaml#/components/responses/default' patch: summary: Update an existing Individual PCF for a UE Binding information

## 3GPP TS 29.521 version 17.9.0 Release 17

75

operationId: UpdateIndPCFforUEBinding tags: - Individual PCF for a UE Binding (Document) parameters: - name: bindingId in: path description: Represents the individual PCF for a UE Binding. required: true schema: type: string requestBody: description: Parameters to update the existing PCF for a UE binding. required: true content: application/merge-patch+json: schema: \$ref: '#/components/schemas/PcfForUeBindingPatch' responses: '200': description: OK. Successful update of the PCF for a PDU Session binding. content: application/json: schema: \$ref: '#/components/schemas/PcfForUeBinding' '307': \$ref: 'TS29571\_CommonData.yaml#/components/responses/307' '308': \$ref: 'TS29571\_CommonData.yaml#/components/responses/308' '400'**:** \$ref: 'TS29571 CommonData.vaml#/components/responses/400' '401': \$ref: 'TS29571\_CommonData.yaml#/components/responses/401' '403'**:** \$ref: 'TS29571 CommonData.yaml#/components/responses/403' ·404·: \$ref: 'TS29571\_CommonData.yaml#/components/responses/404' '411'**:** \$ref: 'TS29571\_CommonData.yaml#/components/responses/411' '413'**:** \$ref: 'TS29571\_CommonData.yaml#/components/responses/413' '415'**:** \$ref: 'TS29571\_CommonData.yaml#/components/responses/415' '429'**:** \$ref: 'TS29571\_CommonData.yaml#/components/responses/429' '500': \$ref: 'TS29571\_CommonData.yaml#/components/responses/500' '503'**:** \$ref: 'TS29571\_CommonData.yaml#/components/responses/503' default: \$ref: 'TS29571\_CommonData.yaml#/components/responses/default' /pcf-mbs-bindings: post: summary: Create a new Individual PCF for an MBS Session binding. operationId: CreatePCFMbsBinding taqs: - PCF for an MBS Session Bindings (Collection) requestBody: required: true content: application/json: schema: \$ref: '#/components/schemas/PcfMbsBinding' responses: 201: description: > Created. A new Individual PCF for an MBS Session Binding resource is created and the corresponding URI is returned in an HTTP Location header. content: application/json: schema: \$ref: '#/components/schemas/PcfMbsBinding' headers: Location: description: > Contains the URI of the newly created resource, according to the structure {apiRoot}/nbsf-management/v1/pcf-mbs-bindings/{bindingId} required: true

schema: type: string ·400': \$ref: 'TS29571\_CommonData.yaml#/components/responses/400' 401: \$ref: 'TS29571\_CommonData.yaml#/components/responses/401' 4031: description: > The existing PCF binding information stored in the BSF for the MBS session is returned. content: application/problem+json: schema: \$ref: '#/components/schemas/MbsExtProblemDetails' '404': \$ref: 'TS29571\_CommonData.yaml#/components/responses/404' '411': \$ref: 'TS29571\_CommonData.yaml#/components/responses/411' '413'**:** \$ref: 'TS29571\_CommonData.yaml#/components/responses/413' '415': \$ref: 'TS29571\_CommonData.yaml#/components/responses/415' '429'**:** Sref: 'TS29571 CommonData.vaml#/components/responses/429' ·500·: \$ref: 'TS29571\_CommonData.yaml#/components/responses/500' '503': \$ref: 'TS29571\_CommonData.yaml#/components/responses/503' default: \$ref: 'TS29571\_CommonData.yaml#/components/responses/default' get: summary: Retrieve an existing PCF for an MBS Session binding. operationId: GetPCFMbsBinding tags: - PCF for an MBS Session Bindings (Collection) parameters: - name: mbs-session-id in: query description: > Contains the identifier of the MBS Session to which the requested MBS Session binding is related. required: true content: application/json: schema: \$ref: 'TS29571\_CommonData.yaml#/components/schemas/MbsSessionId' - name: supp-feat in: query description: > Contains the list of features supported by the NF service consumer and used to filter irrelevant responses related to unsupported features. content: application/json: schema: \$ref: 'TS29571\_CommonData.yaml#/components/schemas/SupportedFeatures' responses: 200: description: > OK. The Individual PCF for an MBS Session Binding resource(s) matching the provided query parameter(s) are returned. content: application/ison: schema: type: array items: \$ref: '#/components/schemas/PcfMbsBinding' minItems: 0 ·400': \$ref: 'TS29571\_CommonData.yaml#/components/responses/400' '401': \$ref: 'TS29571\_CommonData.yaml#/components/responses/401' '403'**:** \$ref: 'TS29571\_CommonData.yaml#/components/responses/403' ·404': \$ref: 'TS29571\_CommonData.yaml#/components/responses/404' '406':

\$ref: 'TS29571\_CommonData.yaml#/components/responses/406' '414': \$ref: 'TS29571\_CommonData.yaml#/components/responses/414' '429'**:** \$ref: 'TS29571\_CommonData.yaml#/components/responses/429' '500': \$ref: 'TS29571\_CommonData.yaml#/components/responses/500' :503:: \$ref: 'TS29571\_CommonData.yaml#/components/responses/503' default: \$ref: 'TS29571\_CommonData.yaml#/components/responses/default' /pcf-mbs-bindings/{bindingId}: parameters: - name: bindingId in: path description: > Represents the identifier of the Individual PCF for an MBS Session Binding resource. required: true schema: type: string patch: summary: Request the modification of an existing Individual PCF for an MBS Session Binding resource. operationId: ModifyIndPCFMbsBinding tags: - Individual PCF for an MBS Session Binding (Document) requestBody: description: Parameters to request the modification of the PCF for an MBS Session Binding. required: true content: application/merge-patch+json: schema: \$ref: '#/components/schemas/PcfMbsBindingPatch' responses: '200': description: > OK. The Individual PCF for an MBS Session Binding resource is successfully modified and a representation of the updated resource is returned in the response body. content: application/json: schema: \$ref: '#/components/schemas/PcfMbsBinding' '204': description: > No Content. The Individual PCF for an MBS Session Binding resource is successfully modified and no content is returned in the response body. 307:: \$ref: 'TS29571\_CommonData.yaml#/components/responses/307' '308': \$ref: 'TS29571\_CommonData.yaml#/components/responses/308' '400': \$ref: 'TS29571\_CommonData.yaml#/components/responses/400' '401': \$ref: 'TS29571\_CommonData.yaml#/components/responses/401' '403': \$ref: 'TS29571\_CommonData.yaml#/components/responses/403' '404': \$ref: 'TS29571\_CommonData.yaml#/components/responses/404' ·411': \$ref: 'TS29571\_CommonData.yaml#/components/responses/411' '413': \$ref: 'TS29571 CommonData.vaml#/components/responses/413' 415: \$ref: 'TS29571\_CommonData.yaml#/components/responses/415' '429': \$ref: 'TS29571\_CommonData.yaml#/components/responses/429' '500': \$ref: 'TS29571\_CommonData.yaml#/components/responses/500' '503': \$ref: 'TS29571\_CommonData.yaml#/components/responses/503' default: \$ref: 'TS29571\_CommonData.yaml#/components/responses/default'

delete:

summary: Request the deletion of an existing Individual PCF for an MBS Session Binding. operationId: DeleteIndPCFMbsBinding

## 3GPP TS 29.521 version 17.9.0 Release 17

78

tags: - Individual PCF for an MBS Session Binding (Document) responses: '204': description: > No Content. The Individual PCF for an MBS Session Binding resource is successfully Deleted. '307': \$ref: 'TS29571\_CommonData.yaml#/components/responses/307' '308': \$ref: 'TS29571\_CommonData.yaml#/components/responses/308' '400': \$ref: 'TS29571\_CommonData.yaml#/components/responses/400' '401'**:** \$ref: 'TS29571\_CommonData.yaml#/components/responses/401' '403'**:** \$ref: 'TS29571\_CommonData.yaml#/components/responses/403' '404': \$ref: 'TS29571\_CommonData.yaml#/components/responses/404' '429'**:** \$ref: 'TS29571\_CommonData.yaml#/components/responses/429' '500': \$ref: 'TS29571\_CommonData.yaml#/components/responses/500' '503': \$ref: 'TS29571 CommonData.vaml#/components/responses/503' default: \$ref: 'TS29571\_CommonData.yaml#/components/responses/default' components: securitySchemes: oAuth2ClientCredentials: type: oauth2 flows: clientCredentials: tokenUrl: '{nrfApiRoot}/oauth2/token'

schemas:

scopes:

```
PcfBinding:
  description: Identifies an Individual PCF for a PDU Session binding.
  type: object
 properties:
   supi:
     $ref: 'TS29571_CommonData.yaml#/components/schemas/Supi'
   gpsi:
      $ref: 'TS29571_CommonData.yaml#/components/schemas/Gpsi'
    ipv4Addr:
     $ref: 'TS29571_CommonData.yaml#/components/schemas/Ipv4Addr'
    ipv6Prefix:
      $ref: 'TS29571_CommonData.yaml#/components/schemas/Ipv6Prefix'
    addIpv6Prefixes:
     type: array
     items:
        $ref: 'TS29571_CommonData.yaml#/components/schemas/Ipv6Prefix'
     minItems: 1
     description: The additional IPv6 Address Prefixes of the served UE.
    ipDomain:
     type: string
    macAddr48:
     $ref: 'TS29571_CommonData.yaml#/components/schemas/MacAddr48'
    addMacAddrs:
     type: array
     items:
        $ref: 'TS29571_CommonData.yaml#/components/schemas/MacAddr48'
     minItems: 1
     description: The additional MAC Addresses of the served UE.
    dnn:
     $ref: 'TS29571_CommonData.yaml#/components/schemas/Dnn'
    pcfFqdn:
     $ref: 'TS29571_CommonData.yaml#/components/schemas/Fqdn'
    pcfIpEndPoints:
      type: array
      items:
        $ref: 'TS29510_Nnrf_NFManagement.yaml#/components/schemas/IpEndPoint'
     minItems: 1
```

nbsf-management: Access to the Nbsf\_Management API

description: IP end points of the PCF hosting the Npcf\_PolicyAuthorization service pcfDiamHost: \$ref: 'TS29571\_CommonData.yaml#/components/schemas/DiameterIdentity' pcfDiamRealm: \$ref: 'TS29571\_CommonData.yaml#/components/schemas/DiameterIdentity' pcfSmFqdn: \$ref: 'TS29571\_CommonData.yaml#/components/schemas/Fqdn' pcfSmIpEndPoints: type: array items: \$ref: 'TS29510\_Nnrf\_NFManagement.yaml#/components/schemas/IpEndPoint' minItems: 1 description: IP end points of the PCF hosting the Npcf\_SMPolicyControl service. snssai: \$ref: 'TS29571\_CommonData.yaml#/components/schemas/Snssai' suppFeat: \$ref: 'TS29571\_CommonData.yaml#/components/schemas/SupportedFeatures' pcfId: \$ref: 'TS29571\_CommonData.yaml#/components/schemas/NfInstanceId' pcfSetId: \$ref: 'TS29571\_CommonData.yaml#/components/schemas/NfSetId' recoveryTime: \$ref: 'TS29571\_CommonData.yaml#/components/schemas/DateTime' paraCom: \$ref: '#/components/schemas/ParameterCombination' bindLevel: \$ref: '#/components/schemas/BindingLevel' ipv4FrameRouteList: type: array items: \$ref: 'TS29571\_CommonData.yaml#/components/schemas/Ipv4AddrMask' minItems: 1 ipv6FrameRouteList: type: array items: \$ref: 'TS29571\_CommonData.yaml#/components/schemas/Ipv6Prefix' minItems: 1 required: - dnn - snssai PcfBindingPatch: description: Identifies an Individual PCF binding used in an HTTP Patch method. type: object properties: ipv4Addr: \$ref: 'TS29571\_CommonData.yaml#/components/schemas/Ipv4AddrRm' ipDomain: type: string nullable: true ipv6Prefix: \$ref: 'TS29571\_CommonData.yaml#/components/schemas/Ipv6PrefixRm' addIpv6Prefixes: type: array items: \$ref: 'TS29571\_CommonData.yaml#/components/schemas/Ipv6Prefix' minItems: 1 description: The additional IPv6 Address Prefixes of the served UE. nullable: true macAddr48: \$ref: 'TS29571\_CommonData.yaml#/components/schemas/MacAddr48Rm' addMacAddrs: type: array items: \$ref: 'TS29571\_CommonData.yaml#/components/schemas/MacAddr48' minItems: 1 description: The additional MAC Addresses of the served UE. nullable: true pcfId: \$ref: 'TS29571\_CommonData.yaml#/components/schemas/NfInstanceId' pcfFqdn: \$ref: 'TS29571\_CommonData.yaml#/components/schemas/Fqdn' pcfIpEndPoints: type: array items: \$ref: 'TS29510\_Nnrf\_NFManagement.yaml#/components/schemas/IpEndPoint' minItems: 1 description: IP end points of the PCF hosting the Npcf\_PolicyAuthorization service.

pcfDiamHost: \$ref: 'TS29571\_CommonData.yaml#/components/schemas/DiameterIdentity' pcfDiamRealm: \$ref: 'TS29571\_CommonData.yaml#/components/schemas/DiameterIdentity' ParameterCombination: description: > Represents the combination used by the BSF to check whether there is an existing PCF binding information. type: object properties: supi: \$ref: 'TS29571 CommonData.yaml#/components/schemas/Supi' dnn: \$ref: 'TS29571\_CommonData.yaml#/components/schemas/Dnn' snssai: \$ref: 'TS29571\_CommonData.yaml#/components/schemas/Snssai' ExtProblemDetails: description: > Contains the FQDN or IP endpoints of the existing PCF and the cause value if there is an existing PCF binding information for the indicated combination. allOf: - \$ref: 'TS29571\_CommonData.yaml#/components/schemas/ProblemDetails' - \$ref: '#/components/schemas/BindingResp' MbsExtProblemDetails: description: > Contains the FQDN or IP endpoints of the existing PCF and the cause value if there is an existing PCF binding information for the MBS session. allOf: - sref: 'TS29571\_CommonData.yaml#/components/schemas/ProblemDetails' - \$ref: '#/components/schemas/MbsBindingResp' BindingResp: description: Contains the binding information for a PCF for a PDU Session. type: object properties: pcfSmFqdn: \$ref: 'TS29571\_CommonData.yaml#/components/schemas/Fqdn' pcfSmIpEndPoints: type: array items: \$ref: 'TS29510\_Nnrf\_NFManagement.yaml#/components/schemas/IpEndPoint' minItems: 1 description: IP end points of the PCF hosting the Npcf\_SMPolicyControl service. MbsBindingResp: description: Contains the binding information for a PCF for an MBS Session. type: object properties: pcfFqdn: \$ref: 'TS29571\_CommonData.yaml#/components/schemas/Fqdn' pcfIpEndPoints: type: array items: \$ref: 'TS29510\_Nnrf\_NFManagement.yaml#/components/schemas/IpEndPoint' minItems: 1 description: IP end points of the PCF handling the MBS Session. BsfSubscription: description: Contains the event subscription data. type: object properties: events: type: array items: \$ref: '#/components/schemas/BsfEvent' minItems: 1 description: Contain te subscribed events. notifUri: \$ref: 'TS29571\_CommonData.yaml#/components/schemas/Uri' notifCorreId: type: string description: Notification Correlation ID assigned by the NF service consumer. supi: \$ref: 'TS29571\_CommonData.yaml#/components/schemas/Supi' gpsi:

\$ref: 'TS29571\_CommonData.yaml#/components/schemas/Gpsi' snssaiDnnPairs: \$ref: '#/components/schemas/SnssaiDnnPair' addSnssaiDnnPairs: type: array items: \$ref: '#/components/schemas/SnssaiDnnPair' minItems: 1 description: > Represents the additional S-NSSAI and DNN pair(s) for which the binding event report(s) shall apply. suppFeat: \$ref: 'TS29571\_CommonData.yaml#/components/schemas/SupportedFeatures' required: - events - notifUri - notifCorreId - supi BsfNotification: description: Contains the event notifications. type: object properties: notifCorreId: type: string description: Notification Correlation ID assigned by the NF service consumer. pcfId: \$ref: 'TS29571\_CommonData.yaml#/components/schemas/NfInstanceId' pcfSetId: \$ref: 'TS29571\_CommonData.yaml#/components/schemas/NfSetId' bindLevel: \$ref: '#/components/schemas/BindingLevel' eventNotifs: type: array items: \$ref: '#/components/schemas/BsfEventNotification' minItems: 1 description: Notifications about Individual Events. required: - notifCorreId - eventNotifs BsfEventNotification: description: Contains an event notification. type: object properties: event: \$ref: '#/components/schemas/BsfEvent' pcfForUeInfo: \$ref: '#/components/schemas/PcfForUeInfo' pcfForPduSessInfos: type: array items: \$ref: '#/components/schemas/PcfForPduSessionInfo' minItems: 1 description: The information of the PCF for a PDU session. matchSnssaiDnns: type: array items: \$ref: '#/components/schemas/SnssaiDnnPair' minItems: 1 description: Matching S-NSSAI and DNN pairs. required: - event PcfForUeInfo: description: Contains the information of the PCF for a UE. type: object properties: pcfFqdn: \$ref: 'TS29571\_CommonData.yaml#/components/schemas/Fqdn' pcfIpEndPoints: type: array items: \$ref: 'TS29510\_Nnrf\_NFManagement.yaml#/components/schemas/IpEndPoint' minItems: 1 description: IP end points of the PCF hosting the Npcf\_AmPolicyAuthorization service. pcfId:

\$ref: 'TS29571\_CommonData.yaml#/components/schemas/NfInstanceId' pcfSetId: \$ref: 'TS29571\_CommonData.yaml#/components/schemas/NfSetId' bindLevel: \$ref: '#/components/schemas/BindingLevel' PcfForPduSessionInfo: description: Contains the informaiton of the PCF for a PDU session. type: object properties: dnn: \$ref: 'TS29571\_CommonData.yaml#/components/schemas/Dnn' snssai: \$ref: 'TS29571\_CommonData.yaml#/components/schemas/Snssai' pcfFqdn: \$ref: 'TS29571\_CommonData.yaml#/components/schemas/Fqdn' pcfIpEndPoints: type: array items: \$ref: 'TS29510\_Nnrf\_NFManagement.yaml#/components/schemas/IpEndPoint' minItems: 1 description: IP end points of the PCF hosting the Npcf\_AmPolicyAuthorization service. ipv4Addr: \$ref: 'TS29571\_CommonData.yaml#/components/schemas/Ipv4AddrRm' ipDomain: type: string ipv6Prefixes: type: array items: \$ref: 'TS29571\_CommonData.yaml#/components/schemas/Ipv6Prefix' minItems: 1 description: The IPv6 Address Prefixes of the served UE. macAddrs: type: array items: \$ref: 'TS29571\_CommonData.yaml#/components/schemas/MacAddr48' minItems: 1 description: The MAC Addresses of the served UE. pcfId: \$ref: 'TS29571\_CommonData.yaml#/components/schemas/NfInstanceId' pcfSetId: \$ref: 'TS29571\_CommonData.yaml#/components/schemas/NfSetId' bindLevel: \$ref: '#/components/schemas/BindingLevel' required: - snssai – dnn PcfForUeBinding: description: Identifies an Individual PCF for a UE binding. type: object properties: supi: \$ref: 'TS29571\_CommonData.yaml#/components/schemas/Supi' gpsi: \$ref: 'TS29571\_CommonData.yaml#/components/schemas/Gpsi' pcfForUeFqdn: \$ref: 'TS29571\_CommonData.yaml#/components/schemas/Fqdn' pcfForUeIpEndPoints: type: array items: \$ref: 'TS29510\_Nnrf\_NFManagement.yaml#/components/schemas/IpEndPoint' minItems: 1 description: IP end points of the PCF hosting the Npcf\_AmPolicyAuthorization service. pcfId: \$ref: 'TS29571\_CommonData.yaml#/components/schemas/NfInstanceId' pcfSetId: \$ref: 'TS29571\_CommonData.yaml#/components/schemas/NfSetId' bindLevel: \$ref: '#/components/schemas/BindingLevel' suppFeat: \$ref: 'TS29571\_CommonData.yaml#/components/schemas/SupportedFeatures' required: - supi anyOf: - required: [pcfForUeFqdn] - required: [pcfForUeIpEndPoints]

PcfForUeBindingPatch: description: Identifies the updates of an Individual PCF for a UE binding. type: object properties: pcfForUeFqdn: \$ref: 'TS29571\_CommonData.yaml#/components/schemas/Fqdn' pcfForUeIpEndPoints: type: array items: \$ref: 'TS29510\_Nnrf\_NFManagement.yaml#/components/schemas/IpEndPoint' minItems: 1 description: IP end points of the PCF hosting the Npcf\_AmPolicyAuthorization service. pcfId: \$ref: 'TS29571\_CommonData.yaml#/components/schemas/NfInstanceId' SnssaiDnnPair: description: Contains a S-NSSAI and DNN combination. type: object required: - snssai - dnn properties: dnn: \$ref: 'TS29571 CommonData.yaml#/components/schemas/Dnn' snssai: \$ref: 'TS29571\_CommonData.yaml#/components/schemas/Snssai' PcfMbsBinding: description: Represents an Individual PCF for an MBS Session binding. type: object properties: mbsSessionId: \$ref: 'TS29571\_CommonData.yaml#/components/schemas/MbsSessionId' pcfFqdn: \$ref: 'TS29571\_CommonData.yaml#/components/schemas/Fqdn' pcfIpEndPoints: type: array items: \$ref: 'TS29510\_Nnrf\_NFManagement.yaml#/components/schemas/IpEndPoint' minItems: 1 pcfId: \$ref: 'TS29571\_CommonData.yaml#/components/schemas/NfInstanceId' pcfSetId: \$ref: 'TS29571\_CommonData.yaml#/components/schemas/NfSetId' bindLevel: \$ref: '#/components/schemas/BindingLevel' recoveryTime: \$ref: 'TS29571\_CommonData.yaml#/components/schemas/DateTime' suppFeat: \$ref: 'TS29571\_CommonData.yaml#/components/schemas/SupportedFeatures' required: - mbsSessionId PcfMbsBindingPatch: description: > Represents the requested modification to an Individual PCF for an MBS Session binding. type: object properties: pcfFqdn: \$ref: 'TS29571\_CommonData.yaml#/components/schemas/Fqdn' pcfIpEndPoints: type: array items: \$ref: 'TS29510\_Nnrf\_NFManagement.yaml#/components/schemas/IpEndPoint' minItems: 1 pcfId: \$ref: 'TS29571\_CommonData.yaml#/components/schemas/NfInstanceId' BindingLevel: anyOf: - type: string enum: - NF\_SET - NF\_INSTANCE - type: string description: > This string provides forward-compatibility with future

extensions to the enumeration but is not used to encode content defined in the present version of this API. description: Possible values are: - "NF\_SET" - "NF\_INSTANCE" BsfEvent: description: Represents an event to be notified by the BSF. anyOf: - type: string enum: - PCF\_PDU\_SESSION\_BINDING\_REGISTRATION - PCF\_PDU\_SESSION\_BINDING\_DEREGISTRATION - PCF\_UE\_BINDING\_REGISTRATION - PCF\_UE\_BINDING\_DEREGISTRATION

- SNSSAI\_DNN\_BINDING\_REGISTRATION
  SNSSAI\_DNN\_BINDING\_DEREGISTRATION
- type: string

BsfSubscriptionResp:

description: >

It represents a response to a modification or creation request of an Individual Binding Subscription resource. It may contain the notification of the already met events. anyOf:

- sref: '#/components/schemas/BsfSubscription'
- sref: '#/components/schemas/BsfNotification'

## Annex B (informative): Deployment option to support BSF and DRA coexistence due to network migration

As described in Annex B of 3GPP TS 23.503 [4], the Diameter Routing Agent (DRA) and the BSF can coexist in an operator's network during the network migration to 5GC. The DRA is described in 3GPP TS 29.213 [14] and can be a service consumer of the Nbsf\_Management service.

During the Rx session establishment, the DRA can discover the selected PCF for the related subscriber by using the Nbsf\_Management\_Discovery service operation to obtain the related PCF address if it has no stored binding information derived from an ongoing Gx session for that subscriber.

- NOTE 1: For a UE in the EPC there is a Gx session and the DRA stores the binding information. For a UE in the 5GC the Npcf\_SmPolicyControl service is used and the BSF stores the binding information.
- NOTE 2: If the DRA has no stored binding information derived from an ongoing Gx session for a subscriber, the DRA needs to request new binding information for each Rx session establishment because the information in the BSF could have changed compared to any previous binding information the DRA requested.

Annex C (informative): Change history

D-1-	Marthurn	TD		Date	<b>C</b> -1	Change history	
Date	Meeting	TDoc	CR	Rev	Cat	Subject/Comment	New version
2018-01						TS skeleton of Binding Support Management Service specification	0.0.0
2018-01						Inclusion of documents agreed in CT3#94 C3-180301, C3-180191,	0.0.0
						C3-180192 and C3-180193.	
2018-03						Inclusion of documents agreed in CT3#95 C3-181350 and C3-	0.2.0
						181352.	
2018-04						Inclusion of documents agreed in CT3#96 C3-182424 and C3-	0.3.0
0040.05						182510. Inclusion of documents agreed in CT3#97 C3-183287, C3-183500,	0.4.0
2018-05						C3-183881, C3-183502 and C3-183733.	0.4.0
2018-06	CT#80	CP-181031				TS sent to plenary for approval.	1.0.0
2018-06	CT#80	CP-181031				TS approved by plenary	15.0.0
2018-09	CT#81	CP-182015	0001	2	F	PCF id correction for BSF	15.1.0
2018-09	CT#81	CP-182015	0002		F	Reference update: OpenAPI specification	15.1.0
2018-09	CT#81	CP-182015	0004	2	F	Clarification on mandatory HTTP error status codes	15.1.0
2018-09	CT#81	CP-182015	0005	6	В	OpenAPI for TS 29.521	15.1.0
2018-09	CT#81	CP-182015	0006	1	F	Description of Structured data types	15.1.0
2018-09	CT#81	CP-182015	0007	1		Support of IPv4 overlapping	15.1.0
2018-09	CT#81	CP-182015	8000		F	Correction of the service name	15.1.0
2018-09	CT#81	CP-182015	0009	1	F	Resource structure presentation	15.1.0
2018-12	CT#82	CP-183205	0011		F	Default value for apiRoot Default value for apiRoot	15.2.0
2018-12	CT#82	CP-183205	0012		F	Correction to DELETE Method for Nbsf_Management Service API	15.2.0
2018-12	CT#82	CP-183205	0013	<u> </u>	F	Correction to Typos in URI Paths	15.2.0
2018-12	CT#82	CP-183205	0015		F	API version	15.2.0
2018-12	CT#82	CP-183205	0016		F	ExternalDocs OpenAPI field	15.2.0
2018-12 2018-12	CT#82 CT#82	CP-183205 CP-183205	0017 0018	1		Location header field in OpenAPI Security	15.2.0 15.2.0
2018-12	CT#82	CP-183205 CP-183205	0018	1		supported content types	15.2.0
2018-12	CT#82	CP-183205 CP-183205	0019	2	F	HTTP Error responses	15.2.0
2018-12	CT#82	CP-183205	0020	2	F	DRA as service consumer	15.2.0
2018-12	CT#82	CP-183205	0023	2	F	Change presence in BSF binding	15.2.0
2018-12	CT#82	CP-183205	0020	1	F	Presence conditions in yaml file	15.2.0
2018-12	CT#82	CP-183205	0025	1		Missing 201 response body for POST to /pcfBindings	15.2.0
2019-03	CT#83	CP-190113	0028	2		Handling of unsupported query parameter combinations	15.3.0
2019-03	CT#83	CP-190113	0029	1	F	Correction of description of the Nbsf_Management_Register	15.3.0
						Service and Nbsf_Management_Discovery service operations	
2019-03	CT#83	CP-190113	0030		F	BSF resource cleanup	15.3.0
2019-03	CT#83	CP-190113	0031	1	F	Formatting of structured data types in query parameters	15.3.0
2019-03	CT#83	CP-190113	0032	1		Correction on the handling of UE addresses	15.3.0
2019-03	CT#83	CP-190110	0033	2		Miscellaneous BSF correction	15.3.0
2019-03	CT#83	CP-190140	0034	1		OpenAPI Version number update	15.3.0
2019-06	CT#84	CP-191079	0036		F	Remove NSI ID	15.4.0
2019-06	CT#84	CP-191106	0037	5		Support multiple UE addresses in one binding	16.0.0
2019-06	CT#84	CP-191106	0038	5		Binding update support	16.0.0
2019-06	CT#84	CP-191079	0039	1		Precedence of OpenAPI file	15.4.0
2019-06	CT#84	CP-191079	0040	1	F	Copyright Note in YAML files	15.4.0
2019-06	CT#84	CP-191089	0041	1		Correction of Location header in Nbsf_Management OpenAPI	16.0.0
2019-06	CT#84	CP-191101	0043	2		OpenAPI version number update	16.0.0
2019-09	CT#85	CP-192199	0045	2	F	Session binding for IPv6 addresses	16.1.0 16.1.0
2019-09 2019-09	CT#85	CP-192156	0046	4		Support multiple UE addresses in BSF IP address handling in wireline access	
2019-09	CT#85 CT#85	CP-192152 CP-192234	0047 0050	1	B	OpenAPI version update TS 29.521 Rel-16	16.1.0 16.1.0
2019-09	CT#85 CT#86	CP-192234 CP-193197	0050	2		Same PCF selection for the same UE ID, S-NSSAI and DNN	16.1.0
2013-12	01#00	01-193197	0000	3	0	combination	10.2.0
2019-12	CT#86	CP-193197	0054		F	Update of API version and TS version in OpenAPI file	16.2.0
2020-03	CT#87e	CP-200207	0054	1		Update of the same PCF selection	16.3.0
2020-03	CT#87e	CP-200207	0056	<u> </u>	B	DNN Clarification	16.3.0
2020-03	CT#87e	CP-200208	0058	2	B	Adding NWDAF as Nbsf_management service consumer	16.3.0
2020-03	CT#87e	CP-200207	0059		F	Resolve editor note for PATCH	16.3.0
2020-03	CT#87e	CP-200207	0060	1	F	Miscellaneous errors	16.3.0
2020-03	CT#87e	CP-200253	0061	1		Support of the Update service operation	16.3.0
2020-03	CT#87e	CP-200214	0062		F	OpenAPI: usage of the "tags" keyword	16.3.0
2020-03	CT#87e	CP-200260	0063	1	В	PCF set Id/PCF Id in Nbsf_Management_Register/Update	16.3.0
2020-03	CT#87e	CP-200215	0064		F	Correction on PcfBinding	16.3.0
2020-03	CT#87e	CP-200216	0065		F	Update of OpenAPI version and TS version in externalDocs field	16.3.0
2020-06	CT#88e	CP-201233	0066	1	F	Corrections on SamePcf	16.4.0
2020-06	CT#88e	CP-201246	0067	1		Corrections related to UEaddr	16.4.0
2020-06	CT#88e	CP-201259	0068	3	В	Update of PCF address(es)	16.4.0
2020-06	CT#88e	CP-201275	0069	2	В	Clarification of the DS-TT MAC address	16.4.0
2020-06	CT#88e	CP-201228	0070	3	В	Support of full Frame Routing feature	16.4.0

2020-06	CT#88e	CP-201212	0071	1	F	Binding information retrieval: PCF set ID and PCF instance ID	16.4.0
2020-06	CT#88e	CP-201296	0073	2	F	Correct use of application error	16.4.0
2020-06	CT#88e	CP-201228	0074	1	F	Correct IPv6 prefix	16.4.0
2020-06	CT#88e	CP-201244	0076	1	F	Storage of YAML files in ETSI Forge	16.4.0
2020-06	CT#88e	CP-201246	0080	1	F B	Adding DRA as Nbsf_management service consumer	<u>16.4.0</u> 16.4.0
2020-06	CT#88e CT#88e	CP-201258 CP-201256	0081 0083	1	F	Update of PCF address(es) URI of the Nbsf_Management service	16.4.0
2020-00	CT#88e	CP-201230 CP-201222	0085	1	A	Correction to the condition of BSF service operations	16.4.0
2020-00	CT#88e	CP-201244	0086	1	F	Optionality of ProblemDetails	16.4.0
2020-06	CT#88e	CP-201233	0087	1	F	suppFeat attribute within PcfBinding data	16.4.0
2020-06	CT#88e	CP-201244	0088	1	F	Supported headers, Resource Data type and yaml mapping	16.4.0
2020-06	CT#88e	CP-201255	0090		F	Update of OpenAPI version and TS version in externalDocs field	16.4.0
2020-09	CT#89e	CP-202077	0092		F	Data type corrections	16.5.0
2020-12	CT#90e	CP-203139	0093	1	F	Essential Corrections and alignments	16.6.0
2021-03	CT#91e	CP-210191	0094	1	F	Support of stateless NFs	16.7.0
2021-03	CT#91e	CP-210202	0095		F	Correction to Framed Routing feature	16.7.0
2021-03	CT#91e	CP-210217	0096		F	Storage of YAML files in ETSI Forge	16.7.0
2021-03	CT#91e	CP-210205	0098	1	F	Correction to SamePcf feature	16.7.0
2021-03	CT#91e	CP-210219	0097		F	Adding some missing description fields to data type definitions in OpenAPI specification files	17.0.0
2021-03	CT#91e	CP-210221	0099	1	F	OpenAPI reference	17.0.0
2021-03	CT#91e	CP-210240	0102		F	Update of OpenAPI version and TS version in externalDocs field	17.0.0
2021-06	CT#92e	CP-211234	0103	1	F	Support of optional HTTP custom header fields	17.1.0
2021-06	CT#92e	CP-211219	0105		Α	Correction to Overview and Introduction	17.1.0
2021-06	CT#92e	CP-211200	0107	1	A	Redirect responses with "application/json" media type	17.1.0
2021-06	CT#92e	CP-211219	0109	1	<u>A</u>	Correction to ExtendedSamePcf feature	17.1.0
2021-06	CT#92e	CP-211265	0111		F	Update of OpenAPI version and TS version in externalDocs field	17.1.0
2021-09	CT#93e	CP-212225	0113	1	B	Subscription to notification of PCF registration	17.2.0
2021-09	CT#93e	CP-212224	0114	4	F	Correcting CR #0107 implementation	17.2.0
2021-09	CT#93e	CP-212225 CP-212225	0115 0116	1	B	DCAMP related update of BSF services	17.2.0
2021-09 2021-09	CT#93e CT#93e	CP-212225 CP-212225	0110	1	<u>В</u>	DCAMP related updates in the resource structure Registration and Deregistration of the PCF for a UE	17.2.0
2021-09	CT#93e	CP-212225 CP-212225	0119	1	B	DCAMP related updates in the OpenAPI file	17.2.0
2021-09	CT#93e	CP-212223 CP-212223	0120	1	F	Update of OpenAPI version and TS version in externalDocs field	17.2.0
2021-09	CT#93e CT#94e	<u>CP-212223</u> <u>CP-213194</u>	0121		F	Correction to PCF for a UE binding update procedure	17.3.0
2021-12	CT#94e	CP-213194	0122	1	B	Subscription to PCF registration/deregistration events for multiple	17.3.0
						DNN and SNNSAI	
2021-12	CT#94e	<u>CP-213234</u>	0124		В	Update of BSF NF service consumers	17.3.0
2021-12	CT#94e	<u>CP-213234</u>	0125		В	Clarification to the registered UE address for TSN and non-TSN	17.3.0
0004 40	CT#94e	00.040000	04.00			scenarios.	47.0 (
2021-12		<u>CP-213239</u>	0126 0130	1	F B	Aligning API URI with SBI template Discover a PCF for a UE	17.3.0
2021-12 2021-12	CT#94e CT#94e	CP-213200 CP-213224		1			<u>17.3.0</u> 17.3.0
2021-12	CT#94e CT#94e	<u>CP-213224</u> <u>CP-213239</u>	0132 0135	1	A F	Correction to PCF Session binding update procedure Naming Convention	17.3.0
2021-12		<u>CP-213239</u> <u>CP-213246</u>		1		Update of OpenAPI version and TS version in externalDocs field	17.3.0
2021-12	CT#94e CT#95e	CP-220197	0130	1	B	Completion of subscription to notification of PCF registration	17.3.0
2022-03	CT#95e	CP-220197	0138	1	F	Clarification of table 4.2.1-1	17.4.0
2022-03	CT#95e	CP-220176	0139	2	A	Alignment of "Application Errors" clause with SBI TS template	17.4.0
2022-03	CT#95e	CP-220197	0140	~	F	Correction of references to the PCF Session binding resource	17.4.0
2022-03	CT#95e	CP-220197	0142		F	Removal of BindingSubscription data type	17.4.0
2022-03	CT#95e	CP-220194	0142		F	Update of info and externalDocs fields	17.4.0
2022-06	CT#96	CP-221159	0144	1	F	Correction to subscription procedures	17.5.0
2022-06	CT#96	CP-221155	0145	1	F	Update of Fqdn data type definition	17.5.0
2022-06	CT#96	CP-221154	0146		F	Formatting of description fields	17.5.0
2022-06	CT#96	CP-221155	0147	1	F	Update the apiVersion placeholder	17.5.0
2022-06	CT#96	CP-221151	0148		F	Update of info and externalDocs fields	17.5.0
2022-09	CT#97e	CP-222125	0149	1	F	Correction in the handling of features for Nbsf	17.6.0
2022-09	CT#97e	CP-222125	0150	2	F	Routing binding indication in the interactions with the PCF	17.6.0
2022-09	CT#97e	CP-222127	0151	1	F	Corrections to Nbsf_Management_Subscribe service operation	17.6.0
2022-09	CT#97e	CP-222127	0152		F	Corrections to Nbsf_Management_Notify service operation	17.6.0
2022-09	CT#97e	CP-222127	0153	1	F	Replacement of subsId with subId	17.6.0
2022-09	CT#97e	CP-222127	0154		F	Alignment of ipDomain in PcfForPduSessionInfo data type	17.6.(
2022-09	CT#97e	CP-222127	0155	1	F	Correction to PCF address in PcfForUeBinding	17.6.0
2022-09 2022-09	CT#97e CT#97e	CP-222127 CP-222127	0156 0157	1	F F	Corrections to UE binding information update procedure incorrect data structure in PUT response for subscription	<u>17.6.</u> 17.6.
2022-09	CT#97e	CP-222095	0158	1	В	modification Updating the service description clauses to support the PCF for a	17.6.0
2022-09	CT#97e	CP-222095	0159	1	В	MBS Session binding Defining the resources part to support the PCF for an MBS Session	17.6.0
	CT#97e	CP-222095	0160	1	B	binding Defining the data model part to support the PCF for an MBS	17.6.0
2022-09							

2022-09	CT#97e	CP-222208	0161	1	В	Updating the OpenAPI description part to support the PCF for an MBS Session binding	17.6.0
2022-09	CT#97e	CP-222121	0162	1	F	Update of info and externalDocs fields	17.6.0
2022-12	CT#98e	CP-223167	0164	1	F	adding MBSF as a consumer of Nbsf_Management_Discovery service	17.7.0
2022-12	CT#98e	CP-223167	0165	1	F	missing MBS session binding functionality related description	17.7.0
2022-12	CT#98e	CP-223167	0169	1	F	Correction in Registration of a new PCF for an MBS Session	17.7.0
2022-12	CT#98e	CP-223167	0170	1	F	Correction to service description clauses to support the PCF for a MBS Session binding	17.7.0
2022-12	CT#98e	CP-223197	0173	1	F	Corrections for Nbsf_Management API	17.7.0
2022-12	CT#98e	CP-223188	0174		F	Update of info and externalDocs fields	17.7.0
2023-03	CT#99	CP-230131	0177	1	F	Miscellaneous essential corrections to the MBS related procedures	17.8.0
2023-06	CT#100	CP-231179	0188	1	F	Adding 5G DDNMF as consumer	17.9.0

## History

Document history						
V17.4.0	May 2022	Publication				
V17.5.0	July 2022	Publication				
V17.6.0	September 2022	Publication				
V17.7.0	January 2023	Publication				
V17.8.0	April 2023	Publication				
V17.9.0	July 2023	Publication				