ETSI TS 129 343 V13.2.0 (2016-05)



Universal Mobile Telecommunications System (UMTS); LTE;

Proximity-services (ProSe) function to ProSe application server aspects (PC2); Stage 3

(3GPP TS 29.343 version 13.2.0 Release 13)





Reference RTS/TSGC-0329343vd20 Keywords LTE.UMTS

ETSI

650 Route des Lucioles F-06921 Sophia Antipolis Cedex - FRANCE

Tel.: +33 4 92 94 42 00 Fax: +33 4 93 65 47 16

Siret N° 348 623 562 00017 - NAF 742 C Association à but non lucratif enregistrée à la Sous-Préfecture de Grasse (06) N° 7803/88

Important notice

The present document can be downloaded from: http://www.etsi.org/standards-search

The present document may be made available in electronic versions and/or in print. The content of any electronic and/or print versions of the present document shall not be modified without the prior written authorization of ETSI. In case of any existing or perceived difference in contents between such versions and/or in print, the only prevailing document is the print of the Portable Document Format (PDF) version kept on a specific network drive within ETSI Secretariat.

Users of the present document should be aware that the document may be subject to revision or change of status.

Information on the current status of this and other ETSI documents is available at

http://portal.etsi.org/tb/status/status.asp

If you find errors in the present document, please send your comment to one of the following services: https://portal.etsi.org/People/CommiteeSupportStaff.aspx

Copyright Notification

No part may be reproduced or utilized in any form or by any means, electronic or mechanical, including photocopying and microfilm except as authorized by written permission of ETSI.

The content of the PDF version shall not be modified without the written authorization of ETSI.

The copyright and the foregoing restriction extend to reproduction in all media.

© European Telecommunications Standards Institute 2016.
All rights reserved.

DECTTM, **PLUGTESTS**TM, **UMTS**TM and the ETSI logo are Trade Marks of ETSI registered for the benefit of its Members. **3GPP**TM and **LTE**TM are Trade Marks of ETSI registered for the benefit of its Members and of the 3GPP Organizational Partners.

GSM® and the GSM logo are Trade Marks registered and owned by the GSM Association.

Intellectual Property Rights

IPRs essential or potentially essential to the present document may have been declared to ETSI. The information pertaining to these essential IPRs, if any, is publicly available for **ETSI members and non-members**, and can be found in ETSI SR 000 314: "Intellectual Property Rights (IPRs); Essential, or potentially Essential, IPRs notified to ETSI in respect of ETSI standards", which is available from the ETSI Secretariat. Latest updates are available on the ETSI Web server (https://ipr.etsi.org/).

Pursuant to the ETSI IPR Policy, no investigation, including IPR searches, has been carried out by ETSI. No guarantee can be given as to the existence of other IPRs not referenced in ETSI SR 000 314 (or the updates on the ETSI Web server) which are, or may be, or may become, essential to the present document.

Foreword

This Technical Specification (TS) has been produced by ETSI 3rd Generation Partnership Project (3GPP).

The present document may refer to technical specifications or reports using their 3GPP identities, UMTS identities or GSM identities. These should be interpreted as being references to the corresponding ETSI deliverables.

The cross reference between GSM, UMTS, 3GPP and ETSI identities can be found under http://webapp.etsi.org/key/queryform.asp.

Modal verbs terminology

In the present document "shall", "shall not", "should", "should not", "may", "need not", "will", "will not", "can" and "cannot" are to be interpreted as described in clause 3.2 of the <u>ETSI Drafting Rules</u> (Verbal forms for the expression of provisions).

"must" and "must not" are NOT allowed in ETSI deliverables except when used in direct citation.

Contents

Intelle	ectual Property Rights	2
Forew	ord	2
Modal	l verbs terminology	2
Forew	ord	6
1	Scope	7
2	References	7
3	Definitions and abbreviations	7
3.1	Definitions	
3.2	Abbreviations	8
4	PC2 reference point	8
4.1	PC2 reference model	
4.2	Functional elements	
4.2.1	ProSe Function	
4.2.2	ProSe Application Server	
5	PC2 procedures	10
5.1	EPC-level ProSe discovery	
5.1.1	Application registration for ProSe	
5.1.1.1		
5.1.1.2	•	
5.1.2	Proximity map request	
5.1.2.1	General	10
5.1.2.2	Detailed description of the proximity map request procedure	10
5.2	Restricted ProSe direct discovery	
5.2.1	Overview	
5.2.2	Authorization for Announce Request (model A)	11
5.2.2.1	General Description	11
5.2.2.2	Detailed description of the procedure	11
5.2.3	Authorization for Announce Request with Application-controlled extension (model A)	
5.2.3.1	- · · · · · · · · · · · · · · · · · · ·	
5.2.3.2		
5.2.4	Authorization for Monitor Request (model A)	
5.2.4.1	1	
5.2.4.2	1 1	
5.2.5	Authorization for Monitor Request with Application-controlled Extension (model A)	
5.2.5.1	1	
5.2.5.2		
5.2.6	Authorization for Discovery Permission (model A)	
5.2.6.1		
5.2.6.2		
5.2.7	Authorization for Match Report (model A/model B)	
5.2.7.1		
5.2.7.2	± ±	
5.2.8	Authorization for Discoveree Request (model B)	
5.2.8.1		
5.2.8.2 5.2.9	± ±	
5.2.9 5.2.9.1	Authorization for Discoverer Request (model B) General Description	
5.2.9.1 5.2.9.2		13 14
5.2.9.2 5.2.10	Authorization for Discovery Permission (model B)	
5.2.10 5.2.10.		
5.2.10. 5.2.10.		
5.2.10. 5.2.11	Discovery Authorization Update	
~·11		1 ~

5.2.11.1	General Description	15
5.2.11.2.	Detailed description of the discovery authorization update procedure	
5.3	Open ProSe direct discovery	16
5.3.1	Authorization for Announce Request with Application-controlled extension	16
5.3.3.1	General Description	16
5.3.3.2	Detailed description of the procedure	
5.3.2	Authorization for Monitor Request with Application-controlled Extension	17
5.3.2.1	General Description	
5.3.2.2	Detailed description of the procedure	17
C D(70 1	17
	C2 protocol	
6.1	Protocol Support	
6.1.1	Use of Diameter base protocol	
6.1.2	Transport protocol	
6.1.3	Advertising Application Support	
6.2	Initialization and maintenance of connection and session	
6.3	Security over PC2 reference point	
6.4	PC2 specific AVPs	
6.4.1	General	
6.4.2	Origin-App-Layer-User-Id AVP	
6.4.3	Target-App-Layer-User-Id AVP	
6.4.4	ProSe-Function-ID AVP	
6.4.5	ProSe-Request-Type AVP	
6.4.6	PDUID AVP	
6.4.7	Application-Data AVP	
6.4.8	Allowed-Suffixes-Number AVP	
6.4.9	Monitor-Target AVP	
6.4.10	ProSe- Code-Suffix-Mask AVP	
6.4.11	Suffix-Code AVP	
6.4.12	Suffix-Mask AVP	
6.4.13	Requesting-RPAUID AVP	
6.4.14	Target-RPAUID AVP	21
6.4.15	Target-PDUID AVP	
6.4.16	Metadata AVP	
6.4.17 Ba	nned-User-Target AVP	
6.4.18	Metadata-Indicator AVP	
6.5	PC2 re-used AVPs	
6.6	PC2 messages	
6.6.1	Command-Code Values	23
6.6.2	ProXimity-Action-Request (PXR) command	23
6.6.3	ProXimity-Action-Answer (PXA) command	
6.6.4	ProXimity-Application-Request (XAR) command	
6.6.5	-ProXimity-Application-Answer (XAA) command	24
6.7	PC2 specific Experimental-Result-Code AVP values	
6.7.1	General	
6.7.2	Success	
6.7.3	Failures	
6.7.3.1	DIAMETER_ERROR_ORIGIN_ALUID_UNKNOWN (5590)	25
6.7.3.2	DIAMETER_ERROR_TARGET_ALUID_UNKNOWN (5591)	
6.7.3.3	DIAMETER_ERROR_PFID_UNKNOWN (5592)	25
6.7.3.4	DIAMETER_ERROR_APP_REGISTER_REJECT (5593)	
6.7.3.5	DIAMETER_ERROR_PROSE_MAP_REQUEST_DISALLOWED (5594)	
6.7.3.6	DIAMETER_ERROR_MAP_REQUEST_REJECT (5595)	
6.7.3.7	DIAMETER_ERROR_REQUESTING_RPAUID_UNKNOWN (5596)	
6.7.3.8	DIAMETER_ERROR_UNKNOWN_OR_INVALID_TARGET_SET (5597)	
6.7.3.9	DIAMETER_ERROR_MISSING_APPLICATION_DATA (5598)	
6.7.3.10	DIAMETER_ERROR_AUTHORIZATION_REJECT (5599)	
6.7.3.11	DIAMETER_ERROR_DISCOVERY_NOT_PERMITTED (5600)	26
6.7.3.12	DIAMETER_ERROR_TARGET_RPAUID_UNKNOWN (5601)	
6.7.3.13	DIAMETER_ERROR_INVALID_APPLICATION_DATA (5602)	
Annex A	(informative): Call Flows over PC2	27

A.1	EPC-Level ProSe discovery	27
A.1.1	Application registration for ProSe	27
A.1.2	Proximity map request	
A.2	Restricted ProSe direct discovery	28
A.2.1	Authorization for Announce Request (model A)	
A.2.2	Authorization for Restricted Discovery Announce Request with Application-controlled extension (model A)	29
A.2.3	Authorization for Monitor Request (model A)	
A.2.4	Authorization for Restricted Discovery Monitor Request with Application-controlled extension (model	
	A)	
A.2.5	Authorization for Discovery Permission (model A)	
A.2.6	Authorization for Match Report (model A/model B)	32
A.2.7	Authorization for Discoveree Request (model B)	33
A.2.8	Authorization for Discoverer Request (model B)	33
A.2.9	Authorization for Discovery Permission (model B)	
A.2.10		
A.2.11	•	
A.2.12		
Anne	x B (informative): Change history	38
Histor	-y	39

Foreword

This Technical Specification has been produced by the 3rd Generation Partnership Project (3GPP).

The contents of the present document are subject to continuing work within the TSG and may change following formal TSG approval. Should the TSG modify the contents of the present document, it will be re-released by the TSG with an identifying change of release date and an increase in version number as follows:

Version x.y.z

where:

- x the first digit:
 - 1 presented to TSG for information;
 - 2 presented to TSG for approval;
 - 3 or greater indicates TSG approved document under change control.
- y the second digit is incremented for all changes of substance, i.e. technical enhancements, corrections, updates, etc.
- z the third digit is incremented when editorial only changes have been incorporated in the document.

1 Scope

This document provides the stage 3 specification of the PC2 reference point. The functional requirements and the stage 2 procedures of the PC2 reference point are contained in 3GPP TS 23.303 [2]. The PC2 reference point lies between the ProSe Function and ProSe Application Server.

2 References

The following documents contain provisions which, through reference in this text, constitute provisions of the present document.

- References are either specific (identified by date of publication, edition number, version number, etc.) or non-specific.
- For a specific reference, subsequent revisions do not apply.
- For a non-specific reference, the latest version applies. In the case of a reference to a 3GPP document (including a GSM document), a non-specific reference implicitly refers to the latest version of that document *in the same Release as the present document*.
- [1] 3GPP TR 21.905: "Vocabulary for 3GPP Specifications". 3GPP TS 23.303: "Proximity-based services (ProSe); Stage 2". [2] [3] IETF RFC 3588: "Diameter Base Protocol". IETF RFC 791: "Transmission Control Protocol". [4] IETF RFC 4960: "Stream Control Transmission Protocol". [5] [6] 3GPP TS 33.303: "Proximity-based Services (ProSe); Security aspects". [7] 3GPP TS 29.345: "Inter-Proximity-services (ProSe) Function signalling aspects; Stage 3". IETF RFC 5719: "Updated IANA Considerations for Diameter Command Code Allocations". [8] [9] IETF RFC 2234: "Augmented BNF for syntax specifications". [10] 3GPP TS 24.334: "Proximity-services (ProSe) User Equipment (UE) to Proximity-services (ProSe) Function Protocol aspects; Stage 3".

3 Definitions and abbreviations

3.1 Definitions

For the purposes of the present document, the terms and definitions given in 3GPP TR 21.905 [1] and the following apply. A term defined in the present document takes precedence over the definition of the same term, if any, in 3GPP TR 21.905 [1]. The term definition in the present document has a reference to that in 3GPP TS 23.303 [2].

Announcing UE: The UE that announces certain information that could be monitored by UEs in proximity that have permission to discover.

Discoveree UE: The UE that receives the request message and responds with certain information related to the discoverer UE's request.

Discoverer UE: The UE that transmits a request containing certain information about what it is interested to discover.

Monitoring UE: The UE that monitors certain information of interest in proximity of announcing UEs.

EPC-level ProSe Discovery: A ProSe Discovery procedure by which the EPC determines the proximity of two ProSe-enabled UEs and informs them of their proximity.

Model A: involves one UE announcing "I am here" in restricted ProSe direct discovery.

Model B: involves one UE asking "who is there" and/or "are you there" in restricted ProSe direct discovery.

ProSe Discovery: A process that identifies that a UE that is ProSe-enabled is in proximity of another, using E-UTRA (with or without E-UTRAN) or EPC.

ProSe Discovery UE ID: A temporary identifier assigned by the ProSe Function in the HPLMN to the UE for the restricted direct discovery service. It includes the PLMN ID and a temporary identifier that uniquely identifies the UE in the HPLMN.

ProSe Function ID: An FQDN that identifies a ProSe Function.

Restricted ProSe Application User ID: An identifier associated with the Application Layer User ID in the ProSe Application Server in order to hide/protect the application level user identity from the 3GPP layer. It unambiguously identifies the user within a given application. The format of this identifier is outside the scope of 3GPP.

3.2 Abbreviations

For the purposes of the present document, the abbreviations given in 3GPP TR 21.905 [1] and the following apply. An abbreviation defined in the present document takes precedence over the definition of the same abbreviation, if any, in 3GPP TR 21.905 [1].

ACE Application-Controlled Extension
ALUID Application Layer User ID
AVP Attribute-Value Pair
EPUID EPC ProSe User ID
PDUID ProSe Discovery UE ID
PFID ProSe Function ID
ProSe Proximity-based Services

RPAUID Restricted ProSe Application User ID

4 PC2 reference point

4.1 PC2 reference model

Proximity Services (ProSe) are services that can be provided by the 3GPP system based on UEs being in proximity to each other. The PC2 reference point is located between the ProSe Application Server and the ProSe Function. It is used to define the interaction between ProSe Application Server and ProSe functionality provided by the 3GPP EPS via ProSe Function (e.g. name translation) for restricted ProSe direct discovery and EPC-level ProSe discovery.

The stage 2 level requirements for the PC2 reference point are defined in 3GPP TS 23.303 [2]. The relationships between the functional entities are depicted in Figure 4.2-1.

NOTE: For EPC-level ProSe discovery the roaming architecture is not specified in this release.

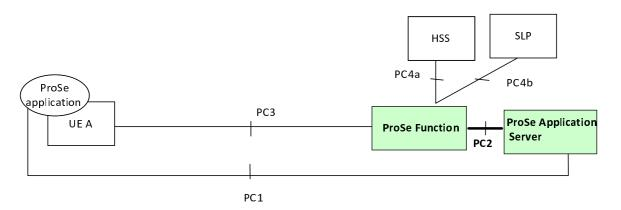


Figure 4.1.1: PC2 reference point in ProSe Architecture

4.2 Functional elements

4.2.1 ProSe Function

The ProSe Function is the logical function that is used for network related actions required for ProSe. The ProSe Function plays different roles for each of the features of ProSe. In this version of the specification it is assumed that there is only one logical ProSe Function in each PLMN that supports Proximity Services.

Over PC2 reference point, the ProSe Function supports EPC-level discovery by the following functionality:

- Storage of a list of applications that are authorized to use EPC-level ProSe Discovery.
- Handling of EPC ProSe User IDs and Application Layer User IDs;
- Exchange of signalling with 3rd party Application Servers for application registration and identifier mapping;

The ProSe Function also supports restricted ProSe direct discovery by the following functionality:

- Generates and maintains the ProSe Discovery UE ID (PDUID).
- Initiates authorization of the discovery requests over PC2 reference point.

The ProSe Function provides the necessary charging and security functionality for usage of ProSe via the EPC.

4.2.2 ProSe Application Server

The ProSe Application Server supports the following functionality:

- Storage of EPC ProSe User IDs, ProSe Function IDs, ProSe Discovery UE ID, metadata and RPAUIDs;
- Mapping of Application Layer User IDs and EPC ProSe User IDs.
- Mapping of RPAUID and PDUID for restricted ProSe direct discovery.
- Maintaining permission information for the restricted ProSe direct discovery using RPAUIDs;
- Allocation of the ProSe Restricted Code Suffix pool, if restricted direct discovery with application-controlled extension is used:
- Allocation of the mask(s) for ProSe Restricted Code Suffix, if restricted direct discovery with application-controlled extension is used.

5 PC2 procedures

5.1 EPC-level ProSe discovery

5.1.1 Application registration for ProSe

5.1.1.1 General Description

The application registration procedure is used by a ProSe Function serving the originating UE to request the ProSe Application Server to register the UE"s Application Layer User ID (ALUID) with an EPC ProSe User ID (EPUID).

This procedure uses the Diameter commands ProXimity-Action-Request (PXR) and ProXimity-Action-Answer (PXA) in the Diameter application as specified in clause 6.

5.1.1.2 Detailed description of the application registration for ProSe procedure

The ProSe Function of the UE triggering the ProSe EPC-level discovery application registration procedure shall send the ProXimity-Action-Request (PXR) command to the ProSe Application Server of the specific application requested by the UE in its initial Application Registration message. The ProSe Function shall include in the request the ProSe-Request-Type AVP with the value APPLICATION_REGISTRATION_FOR_PROSE (0), the Requesting-EPUID AVP with the EPC ProSe User ID of the originating UE, the Origin-App-Layer-User-Id AVP with the Application Layer User Identity of the originating UE, and the ProSe-Function-ID AVP with the ProSe Function Identity of the originating UE.

When receiving a PXR command for application registration from a ProSe Function, the ProSe Application Server shall process the request and respond to the ProSe Function with a PXA command.

If the ProSe Application Server accepts the PXR command, it acknowledges the reception of the PXR command for ProSe application registration and sets the Result-Code AVP to "SUCCESS" in the PXA command. When receiving PXA from the ProSe Application Server, the ProSe Function of the originating UE checks the Result-Code AVP. If it indicates SUCCESS, the ProSe Function notifies the originating UE, according to the ProSe EPC-level discovery application registration procedure as specified in clause 7.2.3 of 3GPP TS 24.334 [10]. In case of an unsuccessful application registration request, applicable value defined in clause 6.7.3 shall be used to indicate the cause.

5.1.2 Proximity map request

5.1.2.1 General

The Proximity map request procedure may be used by the ProSe Function to request the EPC ProSe User identity for a targeted application user for which the originating UE shall get alerts when in proximity of the targeted UE, and the identity of the ProSe Function for this targeted UE as well. The identity of the ProSe Function is used in the execution of the Proximity Request procedure described in 3GPP TS 29.345 [7].

5.1.2.2 Detailed description of the proximity map request procedure

To apply this procedure, the ProSe Function shall send a ProXimity-Action-Request (PXR) command including the ProSe-Request-Type AVP with the value PROSE_MAP_REQUEST (1), the Origin-App-Layer-User-ID AVP indicating the application layer user identity of the originating UE and the Target-App-Layer-User-ID AVP indicating the application layer user identity of the targeted UE.

Upon reception of a PXR command including the Origin-App-Layer-User-ID AVP and the Target-App-Layer-User-ID AVP, the ProSe Application Server shall determine whether the originating UE is allowed to discover the targeted UE.

The ProSe Application Server shall then send a ProXimity-Action-Answer (PXA) command including the Targeted-EPUID AVP and ProSe-Function-ID AVP indicating the targeted UE and the corresponding ProSe Function ID respectively.

In case of an unsuccessful proximity map request, applicable value defined in clause 6.7.3 shall be used to indicate the cause.

5.2 Restricted ProSe direct discovery

5.2.1 Overview

Restricted ProSe direct discovery is a process that a UE detects and identifies another UE in proximity using E-UTRA direct radio signals with explicit permission of the UE that is being discovered. Detailed description of ProSe direct discovery refers to 3GPP TS 23.303 [2] clause 5.3. There are two models that restricted ProSe direct discovery applies:

Model A ("I am here")

Two roles of ProSe-enabled UEs are involved in this model: Announcing UE and Monitoring UE. The announcing UE broadcasts discovery messages at pre-defined discovery intervals and the monitoring UEs that are interested in these messages read them and process them.

Model B ("who is there?" / "are you there?")

Two roles of ProSe-enabled UEs are involved in this model: Discoverer UE and Discoveree UE. It is equivalent to "who is there/are you there" since the discoverer UE sends information about other UEs that would like to receive responses from, e.g. the information can be about a ProSe Application Identity corresponding to a group and the members of the group can respond.

5.2.2 Authorization for Announce Request (model A)

5.2.2.1 General Description

The announce authorization procedure (model A) is used by the ProSe Function serving the originating UE to obtain announce authorization information related to restricted ProSe direct discovery. The procedure is invoked by the ProSe Function and is used for the following purposes:

- to request the ProSe Application Server to map the UE's Restricted ProSe Application User ID (RPAUID) to the corresponding ProSe Discovery UE ID(s) (PDUID(s)).

5.2.2.2 Detailed description of the procedure

To apply this procedure, the ProSe Function of the UE triggering the restricted ProSe direct discovery announce request procedure shall send the ProXimity-Action-Request (PXR) command to the ProSe Application Server of the specific application requested by the UE in its initial request message. The ProSe Function shall include in the request the ProSe-Request-Type AVP with the value AUTHORIZATION_ANNOUNCE (2) and the Requesting-RPAUID AVP with the RPAUID assigned for this application to the originating UE.

When receiving a PXR command for announce authorization for restricted ProSe direct discovery, the ProSe Application Server shall acknowledge the reception of the PXR command and shall send a PXA command with the Result-Code AVP set to "SUCCESS", with one or more PDUID AVPs set to each PDUID associated with the requesting RPAUID. In case of an unsuccessful announce authorization request for restricted ProSe direct discovery, applicable value defined in clause 6.7.3 shall be used to indicate the cause.

When receiving PXA from the ProSe Application Server, the ProSe Function of the originating UE checks the Result-Code AVP. If it indicates SUCCESS, the ProSe Function verifies that there exists one received PDUID belonging to the requesting UE, and notifies the originating UE, according to the procedure specified in 3GPP TS 24.334 [10].

5.2.3 Authorization for Announce Request with Application-controlled extension (model A)

5.2.3.1 General Description

The announce authorization procedure (model A) with application-controlled extension is used by the ProSe Function serving the originating UE to obtain announce authorization information related to restricted ProSe direct discovery. The procedure is invoked by the ProSe Function and is used for the following purposes:

- to request the ProSe Application Server to map the UE's Restricted ProSe Application User ID (RPAUID) to the corresponding ProSe Discovery UE ID(s) (PDUID(s));
- to request the ProSe Application Server to allocate ProSe Restricted Code Suffix(es) for the RPAUID based on application layer information provided by the UE.

5.2.3.2 Detailed description of the procedure

To apply this procedure, the ProSe Function of the UE triggering the restricted ProSe direct discovery announce request procedure shall send the ProXimity-Action-Request (PXR) command to the ProSe Application Server of the specific application requested by the UE in its initial request message, the PXR command shall include the ProSe-Request-Type AVP with the value AUTHORIZATION_ANNOUNCE_ACE (3), the Requesting-RPAUID AVP with the RPAUID assigned for this application to the originating UE, the Application-Data AVP with the data contained in the Application Level Container parameter in the initial request message from the originating UE, and the Allowed-Suffix-Number AVP with the allowed number of suffixes provisioned based on operator policy for this application.

When receiving a PXR command for announce authorization for restricted ProSe direct discovery with application controlled extension, the ProSe Application Server shall first check if the application supports application-controlled extension. If yes, the ProSe Application Server shall assign the ProSe Restricted Code Suffix(es) for the requesting RPAUID based on the Application-Data AVP. The number of ProSe Restricted Code Suffixes allocated shall not exceed the value in Allowed-Suffix-Number AVP in the PXR command. The ProSe Application Server shall then send a ProXimity-Action-Answer (PXA) command including the PDUID(s) associated with the requesting RPAUID in one or more PDUID AVP(s), and one or more ProSe-Restricted-Code-Suffix-Range AVP(s) indicating the assigned ProSe Restricted Code Suffix(es). In case of an unsuccessful announce authorization request for restricted ProSe direct discovery with application-controlled extension, applicable value defined in clause 6.7.3 shall be used to indicate the cause.

When receiving PXA from the ProSe Application Server, the ProSe Function of the originating UE checks the Result-Code AVP. If it indicates SUCCESS, the ProSe Function verifies that there exists one received PDUID belonging to the requesting UE, and notifies the originating UE, according to the procedure specified in 3GPP TS 24.334 [10].

5.2.4 Authorization for Monitor Request (model A)

5.2.4.1 General Description

The authorization for monitor request procedure is used by the ProSe Function serving the originating UE to obtain monitor authorization information related to restricted ProSe direct discovery. The procedure is invoked by the ProSe Function and is used:

- to request the ProSe Application Server to select eligible target RPAUIDs from the application layer data enclosed in the monitoring request from the originating UE and provide the corresponding PDUIDs for those target RPAUIDs.

5.2.4.2 Detailed description of the procedure

To apply this procedure, the ProSe Function serving the monitoring UE shall send a ProXimity-Action-Request (PXR) command including the ProSe-Request-Type AVP with the value AUTHORIZATION_MONITOR (4), the Requesting-RPAUID AVP indicating the restricted ProSe Application User ID of the monitoring UE, and the Application-Data AVP with the data contained in the Application Level Container parameter in the initial request message from the originating UE.

When receiving a PXR command for monitor authorization for restricted ProSe direct discovery, the ProSe Application Server shall examine the Application-Data AVP and determine which target RPAUID(s) the requesting RPAUID is allowed to discover based on application-specific permissions. The ProSe Application Server shall then acknowledge the reception via a PXA command, set the Result-Code AVP to "SUCCESS" in the PXA command, include the PDUID(s) associated with the requesting RPAUID in PDUID AVP(s) in the PXA command, and one or more Monitor-Target AVP(s), each of which contains the target RPAUID that the requesting RPAUID is allowed to discover as well as the corresponding PDUID. If there is metadata associated with a target RPAUID, the ProSe Application Server shall also include the Metadata-Indicator in the corresponding Monitor-Target AVP. In case of an unsuccessful monitor authorization request for restricted ProSe direct discovery, applicable value defined in clause 6.7.3 shall be used to indicate the cause.

When receiving PXA from the ProSe Application Server, the ProSe Function of the originating UE checks the Result-Code AVP. If it indicates SUCCESS, the ProSe Function verifies that there exists one received PDUID belonging to the requesting UE, and notifies the originating UE, according to the procedure specified in 3GPP TS 24.334 [10].

5.2.5 Authorization for Monitor Request with Application-controlled Extension (model A)

5.2.5.1 General Description

The authorization for monitor request with application-controlled extension procedure is used by the ProSe Function serving the originating UE to obtain monitor authorization information related to restricted ProSe direct discovery with application-controlled extension. The procedure is invoked by the ProSe Function and is used:

- to request the ProSe Application Server to select eligible target RPAUIDs from the application layer data enclosed in the monitoring request from the originating UE and provide the corresponding PDUIDs for those target RPAUIDs; and
- to request the ProSe Application Server to allocate "masks" for the ProSe Restricted Code Suffix for the target RPAUID based on application layer information provided by the originating UE, if restricted discovery with application-controlled extension is used .

5.2.5.2 Detailed description of the procedure

To apply this procedure, the ProSe Function serving the monitoring UE shall send a ProXimity-Action-Request (PXR) command including the ProSe-Request-Type AVP with the value AUTHORIZATION_MONITOR_ACE (5), the Requesting-RPAUID AVP with the RPAUID assigned for this application to the originating UE, and the Application-Data AVP with the data contained in the Application Level Container parameter in the initial request message from the originating UE.

When receiving a PXR command for monitor authorization for restricted ProSe direct discovery with application-controlled extension, the ProSe Application Server shall examine the Application-Data AVP and determine which target RPAUID(s) the requesting RPAUID is allowed to discover based on application-specific permissions. The ProSe Application Server shall then acknowledge the reception via a PXA command, sets the Result-Code AVP to "SUCCESS" in the PXA command, include the PDUID associated with the requesting RPAUID in PDUID AVP in the PXA command, and one or more Monitor-Target AVP(s), each of which contains the target RPAUID that the requesting RPAUID is allowed to discover as well as the corresponding PDUID. If there is metadata associated with a target RPAUID, the ProSe Application Server shall also include the Metadata-Indicator in the corresponding Monitor-Target AVP. The ProSe Application Server shall also include the ProSe Restricted Code Suffix Masks in each Monitor-Target AVP. In case of an unsuccessful monitor authorization request for restricted ProSe direct discovery, applicable value defined in clause 6.7.3 shall be used to indicate the cause.

When receiving PXA from the ProSe Application Server, the ProSe Function of the originating UE checks the Result-Code AVP. If it indicates SUCCESS, the ProSe Function verifies that there exists one received PDUID belonging to the requesting UE, and notifies the originating UE, according to the procedure specified in 3GPP TS 24.334 [10].

5.2.6 Authorization for Discovery Permission (model A)

5.2.6.1 General

The discovery permission authorization procedure is used by the ProSe Function to verify the application layer permission for restricted discovery model A between a requesting application user and a target application user, which are represented, respectively, by the requesting RPAUID and the target RPAUID.

5.2.6.2 Detailed description of the procedure

To apply this procedure, the ProSe Function shall send a PXR command including the ProSe-Request-Type AVP with the value RESTRICTED_DISCOVERY_MONITOR_PERMISSION (6), the Requesting-RPAUID AVP indicating, respectively, the RPAUID of the originating UE and the Target-RPAUID AVP indicating the RPAUID of the targeted UE.

Upon reception of a PXR command including the Requesting-RPAUID AVP and the Target-RPAUID AVP, the ProSe Application Server shall determine whether the application user of the originating UE is allowed to discover the application user of the targeted UE. If it is allowed, the ProSe Application Server shall then acknowledge the reception of the PXR command by sending the PXA command with the Result-Code AVP set to "SUCCESS" and the target-PDUID AVP(s) set to the PDUID(s) of the targeted application user. In case of an unsuccessful permission authorization request, an applicable value defined in clause 6.7.3 shall be used to indicate the cause.

When receiving PXA from the ProSe Application Server, the ProSe Function checks the Result-Code AVP. If it indicates SUCCESS, the ProSe Function notifies the ProSe Function of the originating UE, according to the procedure specified in 3GPP TS 29.345 [7].

5.2.7 Authorization for Match Report (model A/model B)

5.2.7.1 General Description

This procedure is used by the ProSe Function serving the monitoring UE (in model A) or discoverer UE (in model B) to obtain authorization information related to Match Report in restricted ProSe Direct Discovery.

5.2.7.2 Detailed description of the procedure

To apply this procedure, the ProSe Function shall send a ProXimity-Action-Request (PXR) command including the ProSe-Request-Type AVP with the value AUTHORIZATION_MATCH_REPORT (9), the Requesting-RPAUID AVP indicating the restricted ProSe Application User ID of the requesting UE and the Target-RPAUID AVP indicating the target restricted ProSe Application User ID.

Upon reception of the PXR command, the ProSe Application Server shall determine whether the restricted ProSe Application User ID within Requesting-RPAUID AVP is allowed to discover the target restricted ProSe Application User ID within Target-RPAUID AVP.

The ProSe Application Server shall then send a ProXimity-Action-Answer (PXA) command including the PDUID AVP(s) indicating the PDUID(s) associated with the RPAUID of the requesting UE, the Target-PDUID AVP(s) indicating the PDUID(s) associated with the target RPAUID, and optionally the Metadata AVP indicating certain metadata corresponding to the target RPAUID, such as welcome message.

In case of an unsuccessful authorization for Match Report Request, an applicable value defined in clause 6.7.3 shall be used to indicate the cause.

NOTE: The application logic in the ProSe Application Server triggered by the Diameter PXR command in this procedure is out of the scope of 3GPP.

When receiving PXA from the ProSe Application Server, the ProSe Function checks the Result-Code AVP. If it indicates SUCCESS, the the ProSe Function shall verify that there exists one received PDUID belonging to the requesting UE, and the target PDUID(s) are the same as the stored target PDUID(s) for the target RPAUID. If the Metadata AVP has been included in the PXA command, and the Metadata -Indicator (see subclauses 5.2.4.2 and 5.2.5.2) associated with the target RPAUID indicates METADATA_UPDATE_ALLOWED, the ProSe Function shall not cache the received metadata as the latest metadata for this target RPAUID. If the check of PDUID(s) is successful, ProSe Function notifies the originating UE, according to the procedure specified in 3GPP TS 24.334 [10].

5.2.8 Authorization for Discoveree Request (model B)

5.2.8.1 General Description

This procedure may be used by the ProSe Function serving the Discoveree UE to obtain authorization information of the Discoveree UE related to Discoveree Request in restricted ProSe direct discovery.

5.2.8.2 Detailed description of the procedure

The procedure in clause 5.2.4.2 shall be applied, with the only exception that the ProSe-Request-Type AVP included in PXR and PXA messages shall be set with the value AUTHORIZATION_RESPONSE (7).

5.2.9 Authorization for Discoverer Request (model B)

5.2.9.1 General Description

This procedure is used by the ProSe Function serving the Discoverer UE to obtain authorization information of the Discoverer UE related to Discoverer Request in restricted ProSe Direct Discovery.

5.2.9.2 Detailed description of the procedure

The procedure in clause 5.2.4.2 shall be applied, with the only exception that the ProSe-Request-Type AVP included in PXR and PXA messages shall be set with the value AUTHORIZATION_QUERY (8).

5.2.10 Authorization for Discovery Permission (model B)

5.2.10.1 General Description

The discovery permission authorization procedure is used by the ProSe Function to verify the application layer permission for restricted discovery model B between a requesting application user and a target application user, which are represented, respectively, by the requesting RPAUID and the target RPAUID.

5.2.10.2 Detailed description of the procedure

The procedure in clause 5.2.6.2 shall be applied, with the only exception that the ProSe-Request-Type AVP included in PXR and PXA messages shall be set with the value QUERY_PERMISSION (10).

5.2.11 Discovery Authorization Update

5.2.11.1 General Description

The discovery authorization update procedure is used by the ProSe Application Server to request the Prose Function serving the UE which has revoked permissions related to other users, to take actions to update the ProSe Restricted Code or Restricted Discovery Filters to prevent the banned users (users whose permissions have been revoked) from discovering the announcing user.

This procedure uses the Diameter commands ProXimity-Application-Request (XAR)/ProXimity-Application-Answer (XAA), and ProXimity-Action-Request (PXR)/ProXimity-Action-Answer (PXA) in the respective Diameter applications as specified in subclause 6.

5.2.11.2. Detailed description of the discovery authorization update procedure

The ProSe Application Server shall send the ProXimity-Application-Request (XAR) command to the ProSe Function serving the UE which has announced the RPAUID whose discovery permissions related to other users has been revoked. The identity of this ProSe Function is found by the ProSe Application Server by mapping the RPAUID to a PDUID. If multiple PDUIDs have been found to be used for this RPAUID, the procedure shall be invoked multiple times, for each ProSe Function to which the PDUID belongs.

The ProSe Application Server shall include in the request the ProSe-Request-Type AVP with the value AUTHORIZATION_UPDATE (11), the Requesting-RPAUID AVP with the RPAUID which originated this application-layer permission change, and one or more Banned-User-Target AVP identifying the RPAUID(s) whose discovery permissions have been revoked and the corresponding PDUID(s).

When receiving an XAR command for authorization update for restricted ProSe direct discovery, the ProSe Function shall examine the RPAUID AVP and locate the UE context which stores the allocated ProSe Restricted Code for this RPAUID. If this check is successful, the ProSe Function shall then acknowledge the reception of the XAR command, set the Result-Code AVP to "SUCCESS" in the XAA command, and include the ProSe-Request Type AVP set to the same value as that included in the XAR command. In case of an unsuccessful request, an applicable value defined in subclause 6.7.3 shall be used to indicate the cause.

Then the ProSe Function shall check the Banned-User-Target AVP(s) (i.e., blacklist users) and compare it with all RPAUIDs which are currently authorized for monitoring the RPAUID being announced (i.e., white-list users). If the black-list users and white-list users have no overlapping, the procedure is completed and no further action needs to be taken. Otherwise, the ProSe Function shall either allocate a new ProSe Restricted Code and notify the still-eligible white-list users, or revoke the Restricted Discovery Filters for the white-list users who have been banned. Depending on the action, the corresponding procedures described in 3GPP TS 29.345 [7] are to be invoked.

When receiving XAA from the ProSe Function, the ProSe Application Server shall check if the Result-Code AVP indicates SUCCESS. If it indicates SUCCESS, the ProSe Application Server shall wait for the result of this discovery authorization update.

After a time configured by the operator, the ProSe Function of the UE announcing the requesting RPAUID shall send the ProXimity-Action-Request (PXR) command to notify the ProSe Application Server of the specific application requested by the UE in its initial request message, about the result of discovery update process. The ProSe Function shall include in the request the ProSe-Request-Type AVP with the value AUTHORIZATION_UPDATE (11) and the Requesting-RPAUID AVP with the RPAUID of the announcing UE involved in this discovery authorization update, and one or more Banned-User-Target AVPs including the RPAUID-PDRID pairs which have been successfully banned from discovering the requesting RPAUID.

When receiving a PXR command for discovery authorization update for restricted ProSe direct discovery, the ProSe Application Server shall acknowledge the reception of the PXR command and shall send a PXA command with the Result-Code AVP set to "SUCCESS". In case of an unsuccessful discovery authorization update result notification for restricted ProSe direct discovery, applicable value defined in subclause 6.7.3 shall be used to indicate the cause.

When receiving PXA from the ProSe Application Server, the ProSe Function checks the Result-Code AVP to see if it indicates SUCCESS.

5.3 Open ProSe direct discovery

5.3.1 Authorization for Announce Request with Application-controlled extension

5.3.3.1 General Description

The announce authorization procedure with application-controlled extension is used by the ProSe Function serving the originating UE to obtain announce authorization information related to open ProSe direct discovery. The procedure is invoked by the ProSe Function and to request the ProSe Application Server to allocate ProSe Application Code Suffix(es) for the ProSe Application ID based on application layer information provided by the UE.

5.3.3.2 Detailed description of the procedure

To apply this procedure, the ProSe Function of the UE triggering the open ProSe direct discovery announce request procedure shall send the ProXimity-Action-Request (PXR) command to the ProSe Application Server of the specific application requested by the UE in its initial request message, the PXR command shall include the ProSe-Request-Type AVP with the value AUTHORIZATION_ANNOUNCE_ACE_OPEN (12), the ProSe-Application-ID AVP with the ProSe Application ID requested by the application in the originating UE, the Application-Data AVP with the data contained in the Application Level Container parameter in the initial request message from the originating UE, and the Allowed-Suffix-Number AVP with the allowed number of suffixes provisioned based on operator policy for this application.

When receiving a PXR command for announce authorization for open ProSe direct discovery with application-controlled extension, the ProSe Application Server shall first check if the application supports application-controlled extension. If yes, the ProSe Application Server shall assign the ProSe Application Code Suffix(es) for the requesting ProSe Application ID based on the Application-Data AVP. The number of ProSe Application Code Suffixes allocated shall not exceed the value in Allowed-Suffix-Number AVP in the PXR command. The ProSe Application Server shall then send a ProXimity-Action-Answer (PXA) command including one or more ProSe-Application-Code-Suffix-Range AVP(s) indicating the assigned ProSe Application Code Suffix(es). In case of an unsuccessful announce authorization request for open ProSe direct discovery with application-controlled extension, applicable value defined in clause 6.7.3 shall be used to indicate the cause.

When receiving PXA from the ProSe Application Server, the ProSe Function of the originating UE checks the Result-Code AVP. If it indicates SUCCESS, the ProSe Function notifies the originating UE, according to the procedure specified in 3GPP TS 24.334 [10].

5.3.2 Authorization for Monitor Request with Application-controlled Extension

5.3.2.1 General Description

The authorization for monitor request with application-controlled extension procedure is used by the ProSe Function serving the originating UE to obtain monitor authorization information related to restricted ProSe direct discovery with application-controlled extension. The procedure is invoked by the ProSe Function and is used:to request the ProSe Application Server to allocate "masks" for the ProSe Application Code Suffix for the monitored ProSe Application ID based on application layer information provided by the originating UE, if open discovery with application-controlled extension is used.

5.3.2.2 Detailed description of the procedure

To apply this procedure, the ProSe Function serving the monitoring UE shall send a ProXimity-Action-Request (PXR) command including the ProSe-Request-Type AVP with the value AUTHORIZATION_MONITOR_ACE_OPEN (13), the ProSe Application ID AVP with the ProSe Application ID requested by the application in the originating UE, and the Application-Data AVP with the data contained in the Application Level Container parameter in the initial request message from the originating UE.

When receiving a PXR command for monitor authorization for open ProSe direct discovery with application-controlled extension, the ProSe Application Server shall examine the Application-Data AVP and determine proper ProSe Application Code Suffix Masks matching the data enclosed in the Application-Data AVP. Then, the ProSe Application Server shall then acknowledge the reception via a PXA command, sets the Result-Code AVP to "SUCCESS" in the PXA command, include one or more ProSe Application Code Suffix Masks in ProSe-Code-Suffix-Mask AVP(s). In case of an unsuccessful monitor authorization request for open ProSe direct discovery, applicable value defined in clause 6.7.3 shall be used to indicate the cause.

When receiving PXA from the ProSe Application Server, the ProSe Function of the originating UE checks the Result-Code AVP. If it indicates SUCCESS, the ProSe Function notifies the originating UE, according to the procedure specified in 3GPP TS 24.334 [10].

6 PC2 protocol

6.1 Protocol Support

6.1.1 Use of Diameter base protocol

The Diameter Base Protocol as specified in IETF RFC 3588 [3] shall apply except as modified by the defined support of the methods and the defined support of the commands and AVPs, result and error codes as specified in this specification. Unless otherwise specified, the procedures specified in IETF RFC 3588 [3] (including error handling and unrecognised information handling) shall be used unmodified. Only commands related to peer-to-peer connection are re-used from the Diameter Base Protocol, i.e. Capabilities-Exchange-Request (CER), Capabilities-Exchange-Answer (CEA), Disconnect-Peer-Request (DPR), Disconnect-Peer-Answer (DPA), Device-Watchdog-Request (DWR) and Device-Watchdog-Answer (DWA).

With regards to the Diameter protocol defined over the PC2 interface, the ProSe Application Server shall act as the Diameter server, in the sense that it is the network element that handles action requests. The ProSe Function shall act as the Diameter client, in the sense that it is the network element requesting actions.

A Diameter routing table entry can have a different destination based on the application identifier of the command. The application identifier stored in the command header must match the value of any application identifier AVPs in the

command body. Diameter agents (relay, proxy, redirection, translation agents) should use the application identifier in the command header to route to a suitable destination.

6.1.2 Transport protocol

Diameter messages over the PC2 interface shall make use of TCP IETF RFC 791 [4] or SCTP IETF RFC 4960 [5].

6.1.3 Advertising Application Support

The Diameter application identifier assigned to the PC2 interface application when PXR/PXA command is used is 16777337.

The Diameter application identifier assigned to the enhanced PC2 interface application when XAR/XAA command is used is 16xxxxxx.

NOTE: The PC2 interface application identifier 16777337 is used in Rel-12 document where only the usage of PXR/PXA is specified. For Release 13, both PXR/PXA and XAR/XAA commands are used in PC2 interface, with two respective Diameter application identifiers are used.

Editor"s Note: The suggested Diameter application name "Enhanced PC2 interface" needs to be confirmed by IANA when the new application identifier is allocated.

The ProSe Application Server and ProSe Function shall advertise support of the Diameter PC2 applications by including the value of the PC2 application identifiers in the Auth-Application-Id AVP within the Vendor-Specific-Application-Id grouped AVP of the CER and CEA commands.

The vendor identifier value of 3GPP (10415) shall be included in the Supported-Vendor-Id AVP of the CER and CEA commands, and in the Vendor-Id AVP within the Vendor-Specific-Application-Id grouped AVP of the CER and CEA commands.

The Vendor-Id AVP included in CER and CEA commands that is not included in the Vendor-Specific-Application-Id AVPs as described above shall indicate the manufacturer of the Diameter node as per IETF RFC 3588 [3].

6.2 Initialization and maintenance of connection and session

A peer-to-peer connection is a connection between ProSe Application Server and ProSe Function.

A PC2 Diameter session shall consist of a single request and answer pair. The PC2 Diameter session is terminated after each request and answer pair interaction. In order to indicate that the session state is not to be maintained, the Diameter client and server shall include the Auth-Session-State AVP with the value set to NO_STATE_MAINTAINED (1), in the request and in the answer messages (see IETF RFC 3588 [3]).

6.3 Security over PC2 reference point

Security aspects of ProSe PC2 reference point are defined in 3GPP TS 33.303 [6].

6.4 PC2 specific AVPs

641 General

Table 6.4.1-1 describes the Diameter AVPs defined for the PC2 reference point, their AVP Code values, types and possible flag values. The Vendor-Id header of all AVPs defined in the present document shall be set to 3GPP (10415).

Table 6.4.1-1: PC2 specific Diameter AVPs

				AVP Flag rules (Note)			
Attribute Name	AVP Code	Clause	Value Type	Must	May	Should	Must
		defined				not	not
Origin-App-Layer-User-Id	3600	6.4.2	UTF8String	M,V	Р		
Target-App-Layer-User-Id	3601	6.4.3	UTF8String	M,V	Р		
ProSe-Function-ID	3602	6.4.4	OctetString	M,V	Р		
ProSe-Request-Type	3603	6.4.5	Unsigned32	M,V	Р		
PDUID	3604	6.4.6	OctetString	٧	Р		M
Application-Data	3605	6.4.7	UTF8String	V	Р		М
Allowed-Suffixes-Number	3606	6.4.8	Unsigned32	V	Р		М
Monitor-Target	3607	6.4.9	Grouped	V	Р		M
ProSe- Code-Suffix-Mask	3608	6.4.10	Grouped	V	Р		М
Suffix-Code	3609	6.4.11	OctetString	V	Р		M
Suffix-Mask	3610	6.4.12	OctetString	٧	Р		М
Requesting-RPAUID	3611	6.4.13	UTF8String	V	Р		М
Target-RPAUID	3612	6.4.14	UTF8String	V	Р		М
Target-PDUID	3613	6.4.15	OctetString	V	Р		М
Metadata	3614	6.4.16	UTF8String	V	Р		М
Banned-User-Target	3615	6.4.17	Grouped	V	Р		М
Metadata-Indicator	3616	6.4.18	Unsigned32	V	Р		М

NOTE: The AVP header bit denoted as 'M', indicates whether support of the AVP is required. The AVP header bit denoted as 'V', indicates whether the optional Vendor-ID field is present in the AVP header. For further details, see IETF RFC 3588 [3].

6.4.2 Origin-App-Layer-User-Id AVP

The Origin-App-Layer-User-Id AVP (AVP code 3600) is of type UTF8String, and it contains an identity identifying an origin user within the context of a specific application (e.g. alice@social.net).

6.4.3 Target-App-Layer-User-Id AVP

The Target-App-Layer-User-Id AVP (AVP code 3601) is of type UTF8String, and it contains an identity identifying a target user within the context of a specific application (e.g. tommy@social.net).

6.4.4 ProSe-Function-ID AVP

The ProSe-Function-ID AVP (AVP code 3602) is of type OctetString, and it indicates an FQDN that identifies a ProSe Function.

6.4.5 ProSe-Request-Type AVP

The ProSe-Request-Type AVP (AVP code 3603) is of type Unsigned32, and contains the reason for sending the PX-Request message or XA-Request message.

The following values are defined:

0 (APPLICATION REGISTRATION FOR PROSE):

The ProXimity-Action-Request message is sent to initiate an application registration for ProSe procedure.

1 (PROSE_MAP_REQUEST):

The ProXimity-Action-Request message is sent to initiate a Proximity map request procedure.

2 (AUTHORIZATION_ANNOUNCE):

The ProXimity-Action-Request message is sent to initiate an announce authorization procedure for restricted discovery.

3 (AUTHORIZATION_ANNOUNCE_ACE):

The ProXimity-Action-Request message is sent to initiate an announce authorization procedure for restricted discovery with application-controlled extension.

4 (AUTHORIZATION_MONITOR):

The ProXimity-Action-Request message is sent to initiate a monitor authorization procedure for restricted discovery.

5 (AUTHORIZATION_MONITOR_ACE):

The ProXimity-Action-Request message is sent to initiate a monitor authorization procedure for restricted discovery with application-controlled extension.

6 (MONITOR_PERMISSION):

The ProXimity-Action-Request message is sent to initiate an inquiry for the discovery permissions between two RPAUIDs used in restricted ProSe direct discovery monitoring model A.

7 (AUTHORIZATION RESPONSE):

The ProXimity-Action-Request message is sent to initiate an authorization for Discoveree Request procedure.

8 (AUTHORIZATION_QUERY):

The ProXimity-Action-Request message is sent to initiate an authorization for Discoverer Request procedure.

9 (AUTHORIZATION MATCH REPORT):

The ProXimity-Action-Request message is sent to initiate an authorization for Match Report procedure in model A or model B.

10 (OUERY PERMISSION)

The ProXimity-Action-Request message is sent to initiate an inquiry for the discovery permissions between two RPAUIDs used in restricted ProSe direct discovery model B discoverer operation.

11 (AUTHORIZATION_UPDATE)

The ProXimity-Action-Request message or ProXimity-Application-Request message is sent for the purpose of discovery authorization update.

12 (AUTHORIZATION_ANNOUNCE_ACE_OPEN):

The ProXimity-Action-Request message is sent to initiate an announce authorization procedure for open discovery with application-controlled extension.

13 (AUTHORIZATION_MONITOR_ACE_OPEN):

The ProXimity-Action-Request message is sent to initiate a monitor authorization procedure for open discovery with application-controlled extension.

6.4.6 PDUID AVP

The PDUID AVP (AVP code 3604) is of type OctetString, and it indicates a ProSe Discovery UE ID that identifies a UE identity used in restricted ProSe direct discovery.

6.4.7 Application-Data AVP

The Application-Data AVP (AVP code 3605) is of type UTF8String, and it contains

- a list of target RPAUIDs of UEs in restricted ProSe Direct Discovery for monitoring or query requests.
- information related to suffix allocation for an announcing UE when application-controlled extension is used.

6.4.8 Allowed-Suffixes-Number AVP

The Allowed-Suffixes-Number AVP (AVP code 3606) is of type Unsigned32, and it indicates the maximum number of suffix codes which are used as part of ProSe Application Code or ProSe Restricted Code that the ProSe Application Server can assign to the UE for a ProSe Application ID or an RPAUID.

6.4.9 Monitor-Target AVP

The Monitor-Target AVP (AVP code 3607) is of type Grouped. It contains a Target-RPAUID, a PDUID and zero or more ProSe Code Suffix Mask(s).

The AVP format shall conform to:

If the Metadata-Indicator value is "0 (NO METADATA)", the Metadata-Indicator AVP may be omitted.

6.4.10 ProSe- Code-Suffix-Mask AVP

The ProSe-Code-Suffix-Mask AVP (AVP code 3608) is of type Grouped. It contains a suffix code and one or more suffix mask(s), each of which has the same size as the suffix code.

The AVP format shall conform to:

6.4.11 Suffix-Code AVP

The Suffix-Code AVP (AVP code 3609) is of type OctetString. It contains a suffix code which shall be used as either the allocated ProSe Application Code Suffix or ProSe Restricted Code Suffix, or a matching target for the suffix part of a ProSe Application Code or ProSe Restricted Code.

6.4.12 Suffix-Mask AVP

The Suffix-Mask AVP (AVP code 3610) is of type OctetString. It contains a suffix mask which shall be used as a bitmask for matching the target suffix code in the suffix part of a ProSe Application Code or ProSe Restricted Code.

6.4.13 Requesting-RPAUID AVP

The Requesting-RPAUID AVP (AVP code 3611) is of type UTF8String, and it contains the restricted ProSe Application User ID of the requesting UE.

6.4.14 Target-RPAUID AVP

The Target-RPAUID AVP (AVP code 3612) is of type UTF8String, and it contains the restricted ProSe Application User ID of the target UE.

6.4.15 Target-PDUID AVP

The Target-PDUID AVP (AVP code 3613) is of type OctetString, and it contains the ProSe Discovery UE ID of the target UE.

6.4.16 Metadata AVP

The Metadata AVP (AVP code 3614) is of type UTF8String, and it contains metadata corresponding to the target RPAUID, such as welcome message.

6.4.17 Banned-User-Target AVP

The Monitor-Target AVP (AVP code 3615) is of type Grouped. It contains a Target-RPAUID and a Target-PDUID.

The AVP format shall conform to:

6.4.18 Metadata-Indicator AVP

The Metadata-Indicator AVP (AVP code 3616) is of type Unsigned32, and contains the options for metadata associated with a particular target RPAUID. The following values are defined:

```
0 (NO_METADATA):
```

This value may be used to indicate that there is no metadata associated with the target RPAUID. This is the default value applicable if this AVP is not supplied.

1 (METADATA_UPDATE_DISALLOWED):

This value shall be used to indicate that there exists metadata associated with the target RPAUID, but the metadata is not allowed to be updated.

2 (METADATA_UPDATE_ALLOWED):

This value shall be used to indicate that there exists metadata associated with the target RPAUID, and the metadata is allowed to be updated.

6.5 PC2 re-used AVPs

Table 6.5.1-1 lists the Diameter AVPs re-used by the PC2 reference point from existing Diameter Applications, reference to their respective specifications and a short description of their usage within the PC2 reference point. Other AVPs from existing Diameter Applications, except for the AVPs from Diameter base protocol, do not need to be supported. The AVPs from Diameter base protocol are not included in Table 6.5.1-1, but they are re-used for the PC2 reference point. Unless otherwise stated, re-used AVPs shall maintain their 'M', 'P' and 'V' flag settings.

Table C.F.4.4.	DC0	I D:	4 \ / D =
Table 6.5.1-1:	PGZ re-used	ı Diameter A	AVPS

Attribute Name	Reference	Description
Requesting-EPUID	3GPP TS 29.345 [7]	Contains an identifier for EPC-level ProSe Discovery that uniquely identifies a UE registered for ProSe triggering a Proximity request.
Targeted-EPUID	3GPP TS 29.345 [7]	Contains an identifier for EPC-level ProSe Discovery that uniquely identifies a UE registered for ProSe targeted by a Proximity request.
ProSe-Restricted-Code- Suffix-Range	3GPP TS 29.345 [7]	Contains a range of suffixes which can be used for restricted ProSe direct discovery announcing when application-controlled extension is used.
ProSe-Application-Code- Suffix-Range	3GPP TS 29.345 [7]	Contains a range of suffixes which can be used for open ProSe direct discovery announcing when application-controlled extension is used.
ProSe-App-Id	3GPP TS 29.345 [7]	Contains an ProSe Application ID associated with the announcing or montoring request for open ProSe direct discovery with application-controlled extension.

6.6 PC2 messages

6.6.1 Command-Code Values

This section defines the Command-Code values for the PC2 interface application as allocated by IANA from the vendor-specific namespace defined in IETF RFC 5719 [8]. Every command is defined by means of the ABNF syntax in IETF RFC 2234 [9], and according to the rules in IETF RFC 3588 [3].

The following Command Codes are defined in this specification:

Table 6.6.1.1: Command-Code values for PC2

Command-Name	Abbreviation	Code	Section
ProXimity-Action-Request	PXR	8388676	6.6.2
ProXimity-Action-Answer	PXA	8388676	6.6.3
ProXimity-Application-Request	XAR	XXXXXXX	6.6.4
ProXimity-Application-Answer	XAA	XXXXXXX	6.6.5

For the PXR/PXA command defined in this specification, the Application-ID field shall be set to 16777337.

For the XAR/XAA command defined in this specification, the Application-ID filed shall be set to 16xxxxxx.

Editor"s Note (WI: eProSe-ext-CT, CR# 0016): The Application ID is to be allocated by IANA.

6.6.2 ProXimity-Action-Request (PXR) command

The PXR command, indicated by the Command-Code field set to 8388676 and the 'R' bit set in the Command Flags field, is sent by the ProSe Function to the ProSe Application Server as part of the application registration or map request procedure.

Message Format:

```
<PX-Request> ::= <Diameter Header: 8388676, REQ, PXY >
                 < Session-Id >
                 { Auth-Application-Id }
                   Auth-Session-State }
                  Origin-Host }
                  { Origin-Realm'}
                  { Destination-Realm }
                 [ Destination-Host ]
                 [ Origin-State-Id ]
                *[ Proxy-Info ]
                *[ Route-Record ]
                 { ProSe-Request-Type }
                 [ Origin-App-Layer-User-Id ]
                 [ Target-App-Layer-User-Id ]
                 [ Requesting-EPUID ]
                 [ ProSe-Function-ID ]
                 [ Requesting-RPAUID ]
                 [ ProSe-App-Id ]
                 [ Application-Data ]
                 [ Allowed-Suffix-Number]
                 [ Target-RPAUID ]
                *[ Banned-User-Target ]
                *[ AVP ]
```

6.6.3 ProXimity-Action-Answer (PXA) command

The PXA command, indicated by the Command-Code field set to 8388676 and the 'R' bit cleared in the Command Flags field, is sent by the ProSe Application Server to the ProSe Function in response to the PXR command as part of the application registration or Proximity map request procedure.

Message Format:

```
<PX-Answer> ::= < Diameter Header: 8388676, PXY > < Session-Id >
```

```
{ Auth-Application-Id }
  Auth-Session-State }
 { Origin-Host }
 { Origin-Realm }
 [ Result-Code ]
[ Experimental-Result ]
[ Error-Message ]
[ Error-Reporting-Host ]
*[ Failed-AVP ]
 [ Origin-State-Id ]
*[ Redirect-Host ]
[ Redirect-Host-Usage ]
 [ Redirect-Max-Cache-Time ]
*[ Proxy-Info ]
{ ProSe-Request-Type }
[ Targeted-EPUID ]
[ ProSe-Function-ID ]
*[ PDUID ]
*[ ProSe-Restricted-Code-Suffix-Range ]
*[ ProSe-Application-Code-Suffix-Range ]
*[ ProSe-Code-Suffix-Mask ]
*[ Monitor-Target ]
*[ Target-PDUID ]
 [ Metadata ]
*[ AVP ]
```

6.6.4 ProXimity-Application-Request (XAR) command

The XAR command, indicated by the Command-Code field set to xxxxxxx and the 'R' bit set in the Command Flags field, is sent by the ProSe Application Server to the ProSe Function as part of the discovery authorization update procedure.

Message Format:

6.6.5 -ProXimity-Application-Answer (XAA) command

The XAA command, indicated by the Command-Code field set to xxxxxxx and the 'R' bit cleared in the Command Flags field, is sent by the ProSe Function to the ProSe Application Server in response to the XAR command as part of the discovery authorization update procedure.

Message Format:

```
*[ Proxy-Info ]
{ ProSe-Request-Type }
*[ AVP ]
```

6.7 PC2 specific Experimental-Result-Code AVP values

6.7.1 General

This clause defines result code values that shall be supported by Diameter implementations that conform to this specification.

6.7.2 Success

Result Codes that fall into the Success category are used to inform a peer that a request has been successfully completed. The Result-Code AVP values defined in Diameter BASE IETF RFC 3588 [3] are applied.

6.7.3 Failures

Errors that fall into the Failures category shall be used to inform the peer that the request has failed. The Result-Code AVP values defined in Diameter Base Protocol IETF RFC 3588 [3] are applied. When one of the result codes as defined below is included in the PXA command, it is included in an Experimental-Result AVP and the Result-Code AVP is absent.

6.7.3.1 DIAMETER ERROR ORIGIN ALUID UNKNOWN (5590)

This result code indicates that there is no valid context associated to the origin ALUID received in the request.

6.7.3.2 DIAMETER_ERROR_TARGET_ALUID_UNKNOWN (5591)

This result code indicates that there is no valid context associated to the target ALUID received in the request.

6.7.3.3 DIAMETER ERROR PFID UNKNOWN (5592)

This result code indicates that there is no valid ProSe Function associate to the PFID received in the request.

6.7.3.4 DIAMETER_ERROR_APP_REGISTER_REJECT (5593)

This result code indicates that the ProSe Application Server cannot accept the application registration request for an unspecific reason.

6.7.3.5 DIAMETER ERROR PROSE MAP REQUEST DISALLOWED (5594)

This result code indicates that the ProSe Application Server cannot accept the map request because the targeted application user is not allowed to be discovered by the originating application user.

6.7.3.6 DIAMETER_ERROR_MAP_REQUEST_REJECT (5595)

This result code indicates that the ProSe Application Server cannot accept the map request for an unspecific reason.

6.7.3.7 DIAMETER ERROR REQUESTING RPAUID UNKNOWN (5596)

This result code indicates that the ProSe Application Server cannot find the requesting RPAUID included in the restricted discovery authorization request.

6.7.3.8 DIAMETER_ERROR_UNKNOWN_OR_INVALID_TARGET_SET (5597)

This result code indicates that the ProSe Application Server cannot authorize the request because all target RPAUID(s) provided in the request are either unknown to the ProSe Application Server, or not eligible to be discovered by the requesting RPAUID.

6.7.3.9 DIAMETER_ERROR_MISSING_APPLICATION_DATA (5598)

This result code indicates that there is no application data provided so the ProSe Application Server cannot process the corresponding discovery request.

6.7.3.10 DIAMETER_ERROR_AUTHORIZATION_REJECT (5599)

This result code indicates that for the particular requesting type of restricted discovery, the ProSe Application Server found that the requesting RPAUID is not authorized.

6.7.3.11 DIAMETER ERROR DISCOVERY NOT PERMITTED (5600)

This result code indicates that the requesting RPAUID is not allowed to discover the target RPAUID.

6.7.3.12 DIAMETER_ERROR_TARGET_RPAUID_UNKNOWN (5601)

This result code indicates that there is no valid target RPAUID received in the request.

6.7.3.13 DIAMETER_ERROR_INVALID_APPLICATION_DATA (5602)

This result code indicates that there is invalid application data provided so the ProSe Application Server cannot process the corresponding discovery request.

Annex A (informative): Call Flows over PC2

A.1 EPC-Level ProSe discovery

A.1.1 Application registration for ProSe

The Application registration for ProSe procedure is used by the UE to register an application with the ProSe Function to activate ProSe features e.g. EPC-level ProSe discovery for a specific application.

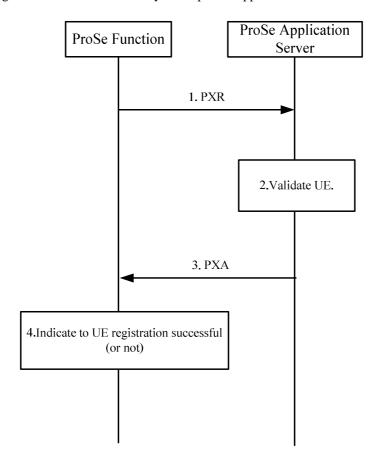


Figure A.1.1: Application registration for ProSe Procedure

- 1. When the ProSe Function have received an application registration request, as defined in 3GPP TS 24.334 [10], from the originating UE and the requested application is on the stored list of authorised Application IDs, the ProSe Function sends a PXR command to the ProSe Application Server including the parameters as defined in clause 5.1.1.
- 2. The ProSe Application Server determines whether the registration can be accepted for the originating UE.
- 3. The ProSe Application Server sends a PXA command to the ProSe Function including the parameters as defined in clause 5.1.1.
- 4. The ProSe Function send a response message to the originating UE indicating that the registration was successful (or not) as defined in 3GPP TS 24.334 [10].

A.1.2 Proximity map request

The proximity map request procedure is used by the ProSe Function to request the identity of the ProSe Function for the targeted UE for which the originating UE shall get alerts when in proximity of the targeted UE.

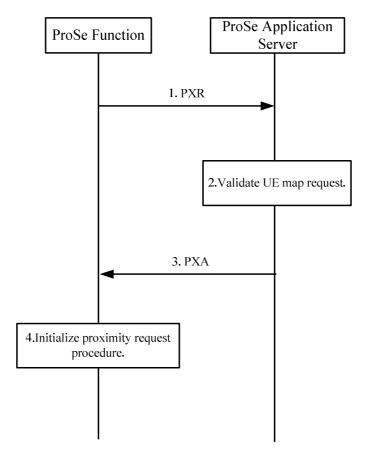


Figure A.2.1: Proximity map request procedure

- 1. When the ProSe Function have received a proximity request, as defined in 3GPP TS 24.334 [10], from the UE the ProSe Function sends a PXR command to the ProSe Application Server including the parameters as defined in clause 5.1.2.
- 2. The ProSe Application Server determines whether the originating UE is allowed to discover the targeted UE.
- 3. The ProSe Application Server sends a PXA command to the ProSe Function including the parameters as defined in clause 5.1.2.
- 4. If the mapping is successful, the ProSe Function initialize the proximity request procedure as defined in 3GPP TS 29.345 [7].

A.2 Restricted ProSe direct discovery

A.2.1 Authorization for Announce Request (model A)

The authorization for announce request procedure is used by the ProSe Function serving the originating UE to obtain announce authorization information related to restricted ProSe direct discovery.

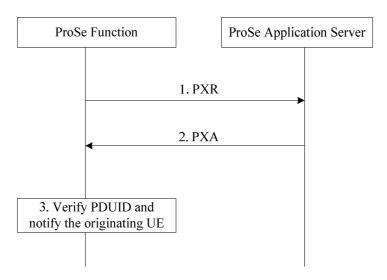


Figure A.2.1: Authorization for announce request procedure

- 1. When the ProSe Function has received an announce request, as defined in 3GPP TS 24.334 [10], from the originating UE and the application represented by the Application ID is authorized for restricted ProSe direct discovery model A announcing, the ProSe Function sends a PXR command to the ProSe Application Server including the parameters as defined in subclause 5.2.2.
- 2. The ProSe Application Server sends a PXA command to the ProSe Function including the parameters as defined in subclause 5.2.2.
- 3. The ProSe Function verifies that the received PDUID belongs to the originating UE and sends a response message to the originating UE as defined in 3GPP TS 24.334 [10].

A.2.2 Authorization for Restricted Discovery Announce Request with Application-controlled extension (model A)

The announce authorization procedure with application-controlled extension is used by the ProSe Function serving the originating UE to obtain announce authorization information related to restricted ProSe direct discovery.

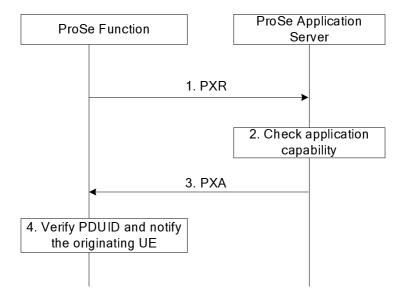


Figure A.2.2: Authorization for restricted discovery announce request with application-controlled extension procedure

- 1. When the ProSe Function has received an announce request with application-controlled extension, as defined in 3GPP TS 24.334 [10], from the originating UE and the application represented by the Application ID is authorized for restricted ProSe direct discovery model A announcing, the ProSe Function sends a PXR command to the ProSe Application Server including the parameters as defined in subclause 5.2.3.
- 2. The ProSe Application Server shall check if the application supports application-controlled extension.
- 3 The ProSe Application Server sends a PXA command to the ProSe Function including the parameters as defined in subclause 5.2.3.
- 4. The ProSe Function verifies that the received PDUID belongs to the originating UE and sends a response message to the originating UE as defined in 3GPP TS 24.334 [10].

A.2.3 Authorization for Monitor Request (model A)

The authorization for monitor request procedure is used by the ProSe Function serving the originating UE to obtain monitor authorization information related to restricted ProSe direct discovery.

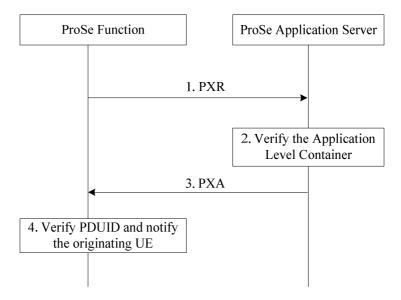


Figure A.2.3: Authorization for Monitor request

- 1. When the ProSe Function has received a monitor request as defined in 3GPP TS 24.334 [10], from the originating UE and the application represented by the Application ID is authorized for restricted ProSe direct discovery model A monitoring, the ProSe Function sends a PXR command to the ProSe Application Server including the parameters as defined in subclause 5.2.4.
- 2. The ProSe Application Server shall examine the Application-Data AVP and determine which target RPAUID(s) the requesting RPAUID is allowed to discover based on application-specific permissions.
- 3 The ProSe Application Server sends a PXA command to the ProSe Function including the parameters as defined in subclause 5.2.4.
- 4. The ProSeF unction verifies that the received PDUID belongs to the originating UE and sends a response message to the originating UE as defined in 3GPP TS 24.334 [10].

A.2.4 Authorization for Restricted Discovery Monitor Request with Application-controlled extension (model A)

The authorization for monitor request with application-controlled extension procedure is used by the ProSe Function serving the originating UE to obtain monitor authorization information related to restricted ProSe direct discovery with application-controlled extension.

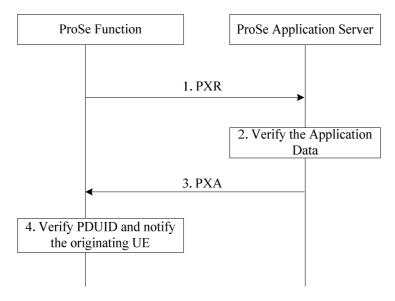


Figure A.2.4: Authorization for restrictred discovery monitor request with application-controlled extension procedure

- 1. When the ProSe Function has received a monitor request with application-controlled extension as defined in 3GPP TS 24.334 [10], from the originating UE and the application represented by the Application ID is authorized for restricted ProSe direct discovery model A monitoring, the ProSe Function sends a PXR command to the ProSe Application Server including the parameters as defined in subclause 5.2.5.
- 2. The ProSe Application Server shall examine the Application-Data AVP and determine which target RPAUID(s) the requesting RPAUID is allowed to discover based on application-specific permissions.
- 3 The ProSe Application Server sends a PXA command to the ProSe Function including the parameters as defined in subclause 5.2.5.
- 4. The ProSe Function verifies that the received PDUID belongs to the originating UE and sends a response message to the originating UE as defined in 3GPP TS 24.334 [10].

A.2.5 Authorization for Discovery Permission (model A)

The discovery permission authorization procedure is used by the ProSe Function to verify the application layer permission for restricted discovery model A between an originating application user and a target application user, which are represented, respectively, by the requesting RPAUID and the target RPAUID.

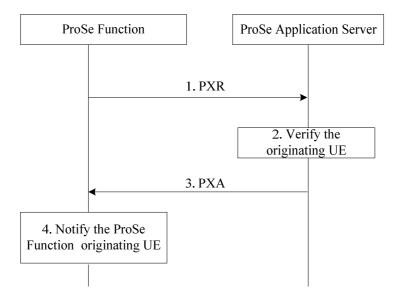


Figure A.2.5: Authorization for discovery permission procedure

- 1. When the ProSeFunction has received a monitor request as defined in 3GPP TS 29.345 [10], from the ProSe Function of the origination UE and the ProSe Restricted Code has been retrieved, the ProSe Function sends a PXR command to the ProSe Application Server including the parameters as defined in subclause 5.2.6.
- 2. The ProSe Application Server shall determine whether the originating UE is allowed to discover the targeted UE.
- 3 The ProSe Application Server sends a PXA command to the ProSe Function including the parameters as defined in subclause 5.2.6.
- 4. The ProSe Function sends a response message to the ProSe Function of the originating UE as defined in 3GPP TS 29.345 [7].

A.2.6 Authorization for Match Report (model A/model B)

This authorization for match report procedure is used by the ProSe Function serving the monitoring UE (in model A) or discoverer UE (in model B) to obtain authorization information related to Match Report in restricted ProSe Direct Discovery.

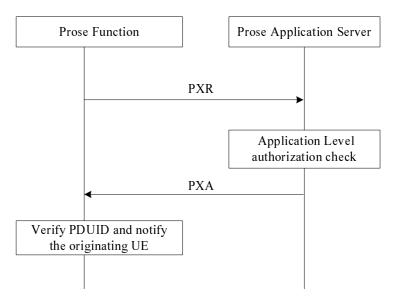


Figure A.2.6: Authorization for Match report procedure

- 1. When the ProSe Function has received a match report from the originating UE and the originating UE is authorized for restricted discovery, the ProSe Function sends a PXR command to the ProSe Application Server including the parameters as defined in subclause 5.2.7.
- 2. The ProSe Application Server shall determine whether the originating UE is allowed to discover the target restricted ProSe Application User.
- 3 The ProSe Application Server sends a PXA command to the ProSe Function including the parameters as defined in subclause 5.2.7.
- 4. The ProSe Function verifies that the received PDUID belongs to the originating UE and and the target PDUID is the same as the stored target PDUID, then sends a response message to the originating UE.

A.2.7 Authorization for Discoveree Request (model B)

This authorization for discoveree request procedure is used by the ProSe Function serving the Discoveree UE to obtain authorization information of the Discoveree UE related to Discoveree Request in restricted ProSe direct discovery.

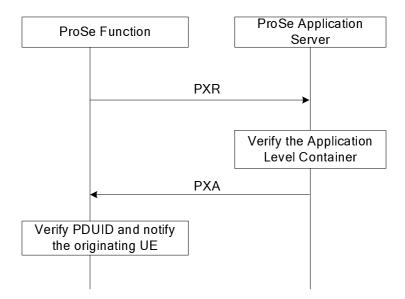


Figure A.2.7: Authorization for Discoveree request

- 1. When the ProSe Function have received a discoveree request as defined in 3GPP TS 24.334 [10], from the originating UE and the application represented by the Application ID is authorized for restricted ProSe direct discovery model B discoveree operation, the ProSe Function sends a PXR command to the ProSe Application Server including the parameters as defined in subclause 5.2.8.
- 2. The ProSe Application Server shall examine the Application-Data AVP and determine which target RPAUID(s) the requesting RPAUID is allowed to discover based on application-specific permissions.
- 3 The ProSe Application Server sends a PXA command to the ProSe Function including the parameters as defined in subclause 5.2.8.
- 4. The ProSeF unction verifies that the received PDUID belongs to the originating UE and sends a response message to the originating UE as defined in 3GPP TS 24.334 [10].

A.2.8 Authorization for Discoverer Request (model B)

This authorization for discoverer procedure is used by the ProSe Function serving the Discoverer UE to obtain authorization information of the Discoverer UE related to Discoverer Request in restricted ProSe Direct Discovery.

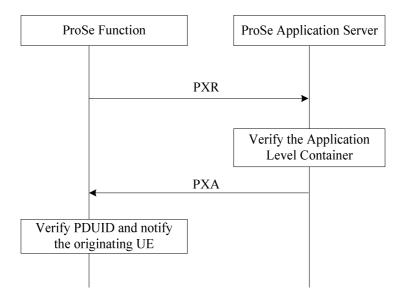


Figure A.2. 8: Authorization for Discoverer request

- 1. When the ProSe Function have received a discoverer request as defined in 3GPP TS 24.334 [10], from the origination UE and the application represented by the Application ID is authorized for restricted ProSe direct discovery model B discoverer operation, the ProSe Function sends a PXR command to the ProSe Application Server including the parameters as defined in subclause 5.2.9.
- 2. The ProSe Application Server shall examine the Application-Data AVP and determine which target RPAUID(s) the requesting RPAUID is allowed to discover based on application-specific permissions.
- 3 The ProSe Application Server sends a PXA command to the ProSe Function including the parameters as defined in subclause 5.2.9.
- 4. The ProSe Function verifies that the received PDUID belongs to the originating UE and sends a response message to the originating UE as defined in 3GPP TS 24.334 [10].

A.2.9 Authorization for Discovery Permission (model B)

The discovery permission authorization procedure is used by the ProSe Function to verify the application layer permission for restricted discovery model B between an originating application user and a target application user, which are represented, respectively, by the requesting RPAUID and the target RPAUID.

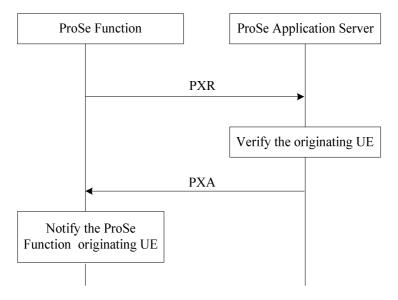


Figure A.2.9: Authorization for discovery permission procedure

- 1. When the ProSe Function have received a discovery request as defined in 3GPP TS 29.345 [10], from the ProSe Function of the originating UE and the ProSe Restricted Code has been retrieved. The ProSe Function sends a PXR command to the ProSe Application Server including the parameters as defined in subclause 5.2.10.
- 2. The ProSe Application Server shall determine whether the originating UE is allowed to discover the targeted UE.
- 3 The ProSe Application Server sends a PXA command to the ProSe Function including the parameters as defined in subclause 5.2.10.
- 4. The ProSe Function sends a response message to the ProSe Function of the originating UE as defined in 3GPP TS 29.345 [7].

A.2.10 Discovery Authorization Update

The discovery authorization update procedure is used by ProSe Application Server to revoke discovery permissions without a delay while a specific originating user revokes the discovery permissions relating to some other users in the ProSe Application Server.

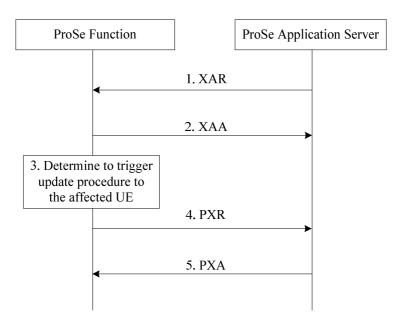


Figure A.2.10: Discovery authorization update

- 1. When the ProSe Application Server has received authorization update request from the UE, the ProSe Application Server sends a XAR command to the ProSe Function including the parameters as defined in subclause 5.2.11;
- 2. The ProSe Function acknowledges the XAR command and sends the XAA command to the ProSe Application Server including the parameters as defined in subclause 5.2.11.
- 3. The ProSe Function determines to trigger the discovery update procedure to the affected UE(s) based on the received update information from the ProSe Application.
- 4. After a time configured by the operator, the ProSe Function sends a PXR command to the ProSe Application Server including the parameters as defined in subclause 5.2.11 for reporting the authorization update result.
- 5. The ProSe Application Server acknowledges the PXR Command and sends the PXA command back to the ProSe Function.

A.2.11 Authorization for Open Discovery Announce Request with Application-controlled extension

The announce authorization procedure with application-controlled extension is used by the ProSe Function serving the originating UE to obtain announce authorization information related to open ProSe direct discovery.

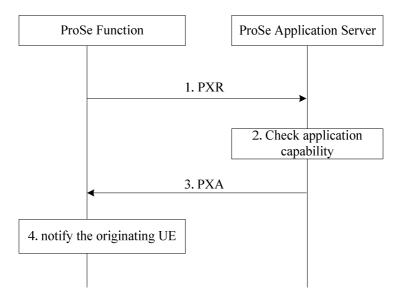


Figure A.2.11: Authorization for open discovery announce request with application-controlled extension procedure

- 1. When the ProSe Function has received an announce request with application-controlled extension, as defined in 3GPP TS 24.334 [10], from the originating UE and the application represented by the Application ID is authorized for open ProSe direct discovery announcing, the ProSe Function sends a PXR command to the ProSe Application Server including the parameters as defined in subclause 5.3.1.
- 2. The ProSe Application Server shall check if the application supports application-controlled extension and allocate ProSe Application Code suffix(es).
- 3 The ProSe Application Server sends a PXA command to the ProSe Function including the parameters as defined in subclause 5.3.1.
- 4. The ProSe Function sends a response message to the originating UE as defined in 3GPP TS 24.334 [10].

A.2.12 Authorization for Open Discovery Monitor Request with Application-controlled extension

The authorization for monitor request with application-controlled extension procedure is used by the ProSe Function serving the originating UE to obtain monitor authorization information related to open ProSe direct discovery with application-controlled extension.

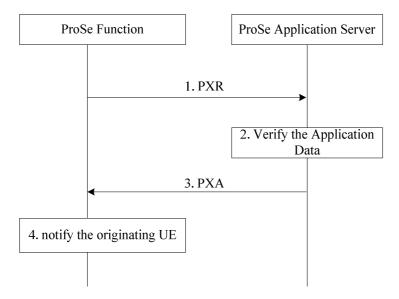


Figure A.2.12: Authorization for open discovery monitor request with application-controlled extension procedure

- 1. When the ProSe Function has received a monitor request with application-controlled extension as defined in 3GPP TS 24.334 [10], from the originating UE and the application represented by the Application ID is authorized for open ProSe direct discovery monitoring, the ProSe Function sends a PXR command to the ProSe Application Server including the parameters as defined in subclause 5.3.2.
- 2. The ProSe Application Server shall check if the application supports application-controlled extension and examine the Application-Data AVP and determine the suffix masks to be used to monitor the information represented by the Application Data.
- 3 The ProSe Application Server sends a PXA command to the ProSe Function including the parameters as defined in subclause 5.3.2.
- 4. The ProSe Function sends a response message to the originating UE as defined in 3GPP TS 24.334 [10].

Annex B (informative): Change history

Change history							
Date	TSG #	TSG Doc.	CR	Rev	Subject/Comment	Old	New
2014-09		CP-140557			Raised to v.12.0.0 following one-step-approval	1.0.0	12.0.0
2014-12	CT-66	CP-140921	000	1	Resource allocation of PC2 Diameter protocol	12.0.0	12.1.0
2015-03	CT-67	CP-150116	000 2	1	Roaming applicability in EPC-level ProSe discovery	12.1.0	12.2.0
2015-09	CT-69	CP-150474	000	-	Correction to the PXR command	12.2.0	12.3.0
2015-09	CT-69	CP-150481	000 4	1	Addition of ProSe discovery authorization for restricted discovery	12.3.0	13.0.0
2015-09	CT-69	CP-150481	000 5	1	Add functional description on Rel-13 eProSe-Ext features	12.3.0	13.0.0
2015-09	CT-69	CP-150481	000 6	3	General introduction to restricted ProSe direct discovery		13.0.0
2015-12	CT-70	CP-150633	000 9	1	Support multiple PDUIDs in response of the announce request authorization		13.1.0
2015-12	CT-70	CP-150633	001 0		Correction of UE definitions for restricted discovery 1		13.1.0
2015-12	CT-70	CP-150633	001	2	Call flows for authorization in Model A		13.1.0
2015-12	CT-70	CP-150633	001 2	2	Call flows for authorization in Model B		13.1.0
2015-12	CT-70	CP-150633	001 3	1	Call flow for match report in Model A/Model B		13.1.0
2015-12	CT-70	CP-150633	001 5	2	Call flow for discovery authorization update 1		13.1.0
2015-12	CT-70	CP-150633	001 6	2	Addition of ProSe discovery authorization update for restricted discovery		13.1.0
2015-12	CT-70	CP-150633	001 7	3	Invalid Application Data AVP Failure	13.0.0	13.1.0

	Change history									
Date	TSG #	TSG Doc.	CR	Rev	Cat	Subject/Comment	New			
2016-03	CT#71	CP-160092	0018	2	F	Metadata indicator for restricted discovery monitor request procedure	13.2.0			
2016-03	CT#71	CP-160092	0019	1	F	Open discovery procedures in PC2 interface for application- controlled extension	13.2.0			
2016-03	CT#71	CP-160092	0020	1	F	Correction to wrong Experimental-Result-Code values for PC2 interface	13.2.0			

History

	Document history								
V13.1.0	January 2016	Publication							
V13.2.0	May 2016	Publication							