
ETSITS 129 198-1 V5.8.1 (2004-12)

Technical Specification

Universal Mobile Telecommunications System (UMTS);
Open Service Access (OSA)
Application Programming Interface (API);
Part 1: Overview
(3GPP TS 29.198-01 version 5.8.1 Release 5)



Reference RTS/TSGN-0529198-01v581 Keywords UMTS

ETSI

650 Route des Lucioles F-06921 Sophia Antipolis Cedex - FRANCE

Tel.: +33 4 92 94 42 00 Fax: +33 4 93 65 47 16

Siret N° 348 623 562 00017 - NAF 742 C Association à but non lucratif enregistrée à la Sous-Préfecture de Grasse (06) N° 7803/88

Important notice

Individual copies of the present document can be downloaded from: <u>http://www.etsi.org</u>

The present document may be made available in more than one electronic version or in print. In any case of existing or perceived difference in contents between such versions, the reference version is the Portable Document Format (PDF). In case of dispute, the reference shall be the printing on ETSI printers of the PDF version kept on a specific network drive within ETSI Secretariat.

Users of the present document should be aware that the document may be subject to revision or change of status.

Information on the current status of this and other ETSI documents is available at

http://portal.etsi.org/tb/status/status.asp

Copyright Notification

No part may be reproduced except as authorized by written permission. The copyright and the foregoing restriction extend to reproduction in all media.

© European Telecommunications Standards Institute 2004.
All rights reserved.

DECTTM, **PLUGTESTS**TM and **UMTS**TM are Trade Marks of ETSI registered for the benefit of its Members. **TIPHON**TM and the **TIPHON logo** are Trade Marks currently being registered by ETSI for the benefit of its Members. **3GPP**TM is a Trade Mark of ETSI registered for the benefit of its Members and of the 3GPP Organizational Partners.

Intellectual Property Rights

IPRs essential or potentially essential to the present document may have been declared to ETSI. The information pertaining to these essential IPRs, if any, is publicly available for **ETSI members and non-members**, and can be found in ETSI SR 000 314: "Intellectual Property Rights (IPRs); Essential, or potentially Essential, IPRs notified to ETSI in respect of ETSI standards", which is available from the ETSI Secretariat. Latest updates are available on the ETSI Web server (http://webapp.etsi.org/IPR/home.asp).

Pursuant to the ETSI IPR Policy, no investigation, including IPR searches, has been carried out by ETSI. No guarantee can be given as to the existence of other IPRs not referenced in ETSI SR 000 314 (or the updates on the ETSI Web server) which are, or may be, or may become, essential to the present document.

Foreword

This Technical Specification (TS) has been produced by ETSI 3rd Generation Partnership Project (3GPP).

The present document may refer to technical specifications or reports using their 3GPP identities, UMTS identities or GSM identities. These should be interpreted as being references to the corresponding ETSI deliverables.

The cross reference between GSM, UMTS, 3GPP and ETSI identities can be found under http://webapp.etsi.org/key/queryform.asp.

Contents

| Intelle | ectual Property Rights | 2 |
|-----------------|--|----|
| Forev | vord | 2 |
| Forev | vord | 6 |
| Introd | luction | 6 |
| 1 | Scope | 9 |
| 2 | References | |
| 3 | Definitions and abbreviations | 9 |
| 3.1 | Definitions | |
| 3.2 | Abbreviations | |
| 4 | Open Service Access APIs | 11 |
| 5 | Structure of the OSA API (29.198) and Mapping (29.998) documents | |
| 6 | Methodology | |
| 6.1 | Tools and Languages | |
| 6.2 | Packaging Packaging | |
| 6.3 | Colours | |
| 6.4 | Naming scheme | |
| 6.5 | State Transition Diagram text and text symbols | |
| | Exception handling and passing results | |
| 6.6 | References | |
| 6.7 6.8 | Strings and Collections | |
| 6.9 | Prefixes Prefixes | |
| | | |
| 7. | Introduction to OSA APIs | |
| 7.1 | Interface Types | |
| 7.2 | Service Factory | |
| 7.3 | Use of Sessions | |
| 7.4 | Interfaces and Sessions | |
| 7.5 | Callback Interfaces | |
| 7.6 | Setting Callbacks | |
| 7.7 | Synchronous versus Asynchronous Methods | |
| 7.8 | Out Parameters | |
| 7.9 | Exception Hierarchy | |
| 7.10 | Common Exceptions | 18 |
| 7.11 | Use of NULL | 18 |
| 7.12 | Notification Handling | 18 |
| Anne | ex A (normative): OMG IDL | 20 |
| A.1 | Tools and Languages | 20 |
| A.2 | Namespace | 20 |
| A.3 | Object References | 20 |
| A.4 | Mapping of Datatypes | 20 |
| A.4.1 | Basic Datatypes | |
| A.4.2 | Constants | |
| A.4.3 | Collections | |
| A.4.4 | Sequences | |
| A.4.5 | Enumerations | |
| A.4.6 | Choices | |
| | | |
| $A \rightarrow$ | Use of NULL | 22 |

| A.6 | Exceptions | | 22 |
|--------------------|----------------------------------|--|----|
| A.7 | Naming space across | CORBA modules | 22 |
| Anne | x B (informative): | W3C WSDL | 23 |
| Anne | x C (informative): | Java TM Realisation API | 24 |
| C.1 | Java TM Realisation C | verview | 24 |
| C.1.1 | J2SETM API | | 24 |
| C.1.2 | | | |
| C 1.3 | Javadoc TM | | 24 |
| C.2 | Tools and languages | | 25 |
| C.3 | | Elements common to J2SE TM and J2EE TM) | |
| C.3.1 | | ······································ | |
| C.3.2 | | onventions | |
| C.3.3 C.3.4 | | | |
| C.3.4 | | ollisions | |
| C.3.6 | _ | OHISTORS | |
| C.3.6.1 | | es | |
| C.3.6.2 | * 1 | | |
| C.3.6.3 | | OfDataElements (Collections) | |
| C.3.6.4 | | aElements (Structures) | |
| C.3.6. | 1 | (Enumerations) | |
| C.3.6. | | OfDataElements (Unions) | |
| C.3.6. | | | |
| C.3.6. | | reption | |
| C.3.6. | | XX Exceptions | |
| C.3.6. | | Exceptions | |
| C.3.6. | | Exception's associated exceptions | |
| C.3.6. | 7.5 Additional a | bstract exceptions | 33 |
| C.3.6. | 7.6 InvalidUnio | nAccessorException | 34 |
| C.3.6. | 7.7 InvalidEnun | 1ValueException | 34 |
| C.3.6.8 | 8 Deprecation | | 34 |
| C.4 | J2SE TM Specific Cor | ventions | 35 |
| C.4.1 | | refix | |
| C.4.2 | Constants | | 35 |
| C.4.3 | Removal of "Ip" pr | efix | 36 |
| C.4.4 | Mapping of IpInter | face | 36 |
| C.4.5 | | ice | |
| C.4.6 | Mapping of UML (| Operations | 36 |
| C.4.7 | | ionID | |
| C.4.8 | | gnmentID to the creation of an Activity object | |
| C.4.9 | | | |
| C.4.10 | | | |
| C.4.11 | 1 | cceptions | |
| C.4.11 | | eException | |
| C.4.11 | C | eption | |
| C.4.12 | 1 | ecific Rules | |
| C.4.12 C.4.12 | | senting UML IpUI and IpUICall Rule | |
| | • | ons of GUI and CUI Activities Rule | |
| C.5 | | nventions | |
| C.5.1 | | | |
| C.5.2 | | Definitions | |
| C.5.2.2 C.5.2.2 | | mote Interfaces | |
| C.5.2.2 C.5.3 | | initions | |
| C.5.3. | | cal Interfaces | |
| C.5.3 C.5.4 | | ontrol Specific Rules | |
| · | iviuiti Laity Call Ct | ###################################### | |

| C.5.4.1 | IpCallLeg and Ip. | AppCallLeg method name conflicts | 5 |
|------------|-------------------|----------------------------------|---|
| Annex D (i | nformative): | Change history4 | 6 |
| History | | 4 | 7 |

Foreword

This Technical Specification has been produced by the 3rd Generation Partnership Project (3GPP).

The contents of the present document are subject to continuing work within the TSG and may change following formal TSG approval. Should the TSG modify the contents of the present document, it will be re-released by the TSG with an identifying change of release date and an increase in version number as follows:

Version x.y.z

where:

- x the first digit:
 - 1 presented to TSG for information;
 - 2 presented to TSG for approval;
 - 3 or greater indicates TSG approved document under change control.
- y the second digit is incremented for all changes of substance, i.e. technical enhancements, corrections, updates, etc.
- z the third digit is incremented when editorial only changes have been incorporated in the document.

Introduction

This specification has been defined jointly between ETSI TISPAN, 3GPP TSG CN WG5 and The Parlay Group (http://www.parlay.org), in co-operation with a number of JAINTM (http://www.java.sun.com/products/jain) member companies.

The present document is part 1 of a multi-part TS covering the 3rd Generation Partnership Project: Technical Specification Group Core Network; Open Service Access (OSA); Application Programming Interface (API), as identified below. The **API specification** (3GPP TS 29.198) is structured in the following Parts:

```
"Overview";
Part 1:
Part 2:
                "Common Data Definitions";
                "Framework";
Part 3:
                "Call Control";
Part 4:
                Sub-part 1: "Call Control Common Definitions";
                                                                     (new in 3GPP Release 5)
                Sub-part 2: "Generic Call Control SCF";
                                                                      (new in 3GPP Release 5)
                Sub-part 3: "Multi-Party Call Control SCF";
                                                                      (new in 3GPP Release 5)
                Sub-part 4: "Multi-Media Call Control SCF";
                                                                     (new in 3GPP Release 5)
                Sub-part 5: "Conference Call Control SCF";
                                                                     (not part of 3GPP Release 5)
Part 5:
                "User Interaction SCF";
Part 6:
                "Mobility SCF";
Part 7:
                "Terminal Capabilities SCF";
Part 8:
                "Data Session Control SCF";
Part 9:
                "Generic Messaging SCF";
                                                                      (not part of 3GPP Release 5)
Part 10:
                "Connectivity Manager SCF";
                                                                      (not part of 3GPP Release 5)
Part 11:
                "Account Management SCF";
Part 12:
                "Charging SCF".
Part 13:
                "Policy Management SCF";
                                                                      (new in 3GPP Release 5)
Part 14:
                "Presence and Availability Management SCF";
                                                                      (new in 3GPP Release 5)
```

The **Mapping specification of the OSA APIs and network protocols** (3GPP TR 29.998) is also structured as above. A mapping to network protocols is however not applicable for all Parts, but the numbering of Parts is kept. Also in case a Part is not supported in a Release, the numbering of the parts is maintained.

Table: Overview of the OSA APIs & Protocol Mappings 29.198 & 29.998-family

| OSA API specifications 29.198-family | | | | ily | 0 | SA API Mapping - 29.998-family |
|--------------------------------------|--|---------------|----------|----------|-------------|---|
| 29.198-01 | Overview | Overview | | | 29.998-01 | Overview |
| 29.198-02 | Common Da | ata Definitio | ons | | 29.998-02 | Not Applicable |
| 29.198-03 | Framework | | | | 29.998-03 | Not Applicable |
| Call | 29.198- | 29.198- | 29.198- | 29.198- | 29.998-04-1 | Generic Call Control – CAP mapping |
| Control | 04-1 | 04-2 | 04-3 | 04-4 | 29.998-04-2 | Generic Call Control – INAP mapping |
| (CC) | Common | Generic | Multi- | Multi- | 29.998-04-3 | Generic Call Control – Megaco mapping |
| SCF | CC data | CC SCF | Party CC | media CC | 29.998-04-4 | Multiparty Call Control – SIP mapping |
| | definitions | | SCF | SCF | | |
| 29.198-05 | User Interaction SCF | | | | 29.998-05-1 | User Interaction – CAP mapping |
| | | | | | 29.998-05-2 | User Interaction – INAP mapping |
| | | | | | 29.998-05-3 | User Interaction – Megaco mapping |
| | | | | | 29.998-05-4 | User Interaction – SMS mapping |
| 29.198-06 | Mobility SCF | | | | 29.998-06 | User Status and User Location – MAP mapping |
| 29.198-07 | Terminal Capabilities SCF | | | | 29.998-07 | Not Applicable |
| 29.198-08 | Data Session Control SCF | | | | 29.998-08 | Data Session Control – CAP mapping |
| 29.198-09 | Generic Me. | ssaging SCI | 7 | | 29.998-09 | Not Applicable |
| 29.198-10 | Connectivity Manager SCF | | | | 29.998-10 | Not Applicable |
| 29.198-11 | Account Management SCF | | | | 29.998-11 | Not Applicable |
| 29.198-12 | Charging SCF | | | | 29.998-12 | Not Applicable |
| 29.198-13 | Policy Management SCF | | | | 29.998-13 | Not Applicable |
| 29.198-14 | Presence & Availability Management SCF | | | t SCF | 29.998-14 | Not Applicable |

The following table explains how the various releases of ETSI, Parlay and 3GPP OSA specifications correspond. Each ETSI and 3GPP specification carries a version number and is updated independently. The frequency of 3GPP updates may be up to every 3 months, which is greater than that of ETSI or Parlay, therefore, while there is a corresponding version of 3GPP TS 29.198 for every version of ETSI ES 201 915 or ES 202 915, there is not necessarily a corresponding version of the ETSI specification for each version of the 3GPP specification. For example, there is no ETSI/Parlay specification version which corresponds exactly to the 3GPP issue of TS 29.198 Release 4 from December 2001.

ETSI ES 201 915 / Parlay 3 / 3GPP TS 29.198 Release 4 (version 4.x.x)

| ETSI OSA Specification Set | Parlay Phase | 3GPP TS 29.198 version |
|---------------------------------------|--------------|-----------------------------------|
| - | - | Release 4, March 2001 Plenary |
| - | - | Release 4, June 2001 Plenary |
| ES 201 915 v.1.1.1 (complete release) | Parlay 3.0 | Release 4, September 2001 Plenary |
| - | - | Release 4, December 2001 Plenary |
| ES 201 915 v.1.2.1 (complete release) | Parlay 3.1 | Release 4, March 2002 Plenary |
| ES 201 915 v.1.3.1 (complete release) | Parlay 3.2 | Release 4, June 2002 Plenary |
| - | - | Release 4, September 2002 Plenary |
| ES 201 915 v.1.4.1 (complete release) | Parlay 3.3 | Release 4, March 2003 Plenary |
| - | - | Release 4, June 2003 Plenary |
| - | - | Release 4, December 2003 Plenary |
| - | - | Release 4, June 2004 Plenary |
| ES 201 915 v1.5.1 (Partial Release) | Parlay 3.4 | Release 4, September 2004 Plenary |
| - | - | Release 4, December 2004 Plenary |

ETSI ES 202 915 / Parlay 4 / 3GPP TS 29.198 Release 5 (version 5.x.x)

| ETSI OSA Specification Set | Parlay Phase | 3GPP TS 29.198 version |
|---|--------------|-----------------------------------|
| - | ı | Release 5, March 2002 Plenary |
| ES 202 915 v.1.1.1 (complete release) | Parlay 4.0 | Release 5, September 2002 Plenary |
| ES 202 915 v.1.2.1 (not parts 9, 13, 14) | Parlay 4.1 | Release 5, March 2003 Plenary |
| - | ı | Release 5, June 2003 Plenary |
| - | ı | Release 5, September 2003 Plenary |
| - | ı | Release 5, December 2003 Plenary |
| - | ı | Release 5, March 2004 Plenary |
| - | ı | Release 5, June 2004 Plenary |
| ES 202 915 v1.3.1, (v1.2.1 for parts 9, 13, 14) | Parlay 4.2 | Release 5, September 2004 Plenary |
| - | - | Release 5, December 2004 Plenary |

ETSI ES 203 915 / Parlay 5 / 3GPP TS 29.198 Release 6 (version 6.x.x)

| ETSI OSA Specification Set | Parlay Phase | 3GPP TS 29.198 version |
|----------------------------|--------------|-----------------------------------|
| - | - | Release 6, June 2003 Plenary |
| - | - | Release 6, December 2003 Plenary |
| - | - | Release 6, June 2004 Plenary |
| ES 203 915 v1.1.1 | Parlay 5.0 | Release 6, September 2004 Plenary |
| - | - | Release 6, December 2004 Plenary |

1 Scope

The present document is the first part of the 3GPP Specification defining the Application Programming Interface (API) for Open Service Access (OSA), and provides an overview of the content and structure of the various parts of this specification, and of the relation to other standards documents .

The OSA-specifications define an architecture that enables service application developers to make use of network functionality through an open standardised interface, i.e. the OSA APIs. The concepts and the functional architecture for the OSA are contained in 3GPP TS 23.127 [3]. The requirements for OSA are contained in 3GPP TS 22.127 [2].

2 References

The following documents contain provisions which, through reference in this text, constitute provisions of the present document.

- References are either specific (identified by date of publication, edition number, version number, etc.) or non-specific.
- For a specific reference, subsequent revisions do not apply.
- For a non-specific reference, the latest version applies. In the case of a reference to a 3GPP document (including a GSM document), a non-specific reference implicitly refers to the latest version of that document *in the same Release as the present document*.
- [1] 3GPP TR 21.905: "Vocabulary for 3GPP Specifications". [2] 3GPP TS 22.127: "Service Requirement for the Open Services Access (OSA); Stage 1". [3] 3GPP TS 23.127: "Virtual Home Environment (VHE) / Open Service Access (OSA)". [4] Void. [5] 3GPP TS 22.101: "Service Aspects; Service Principles". [6] [7] 3GPP TS 29.002: "Mobile Application Part (MAP) specification". 3GPP TS 29.078: "Customised Applications for Mobile network Enhanced Logic (CAMEL); [8] CAMEL Application Part (CAP) specification".

3 Definitions and abbreviations

3.1 Definitions

For the purposes of the present document, the terms and definitions given in 3GPP TS 22.101 [5] and the following apply.

Applications: Services, which are designed using Service Capability Features (SCFs).

Gateway: Synonym for Service Capability Server (SCS). From the viewpoint of applications, an SCS can be seen as a gateway to the core network.

HE-VASP: Home Environment Value Added Service Provider. This is a VASP that has an agreement with the Home Environment to provide services.

Home Environment: responsible for overall provision of services to users.

Local Service: A service, which can be exclusively provided in the current serving network by a Value Added Service Provider.

OSA Interface: Standardised Interface used by application to access service capability features.

Personal Service Environment (PSE): contains personalised information defining how subscribed services are provided and presented towards the user. The Personal Service Environment is defined in terms of one or more User Profiles.

Service Capabilities: Bearers defined by parameters, and/or mechanisms needed to realise services. These are within networks and under network control.

Service Capability Feature (SCF): Functionality offered by service capabilities that are accessible via the standardised OSA interface.

Service Capability Server (SCS): Functional Entity providing OSA interfaces towards an application.

Service: term used as an alternative for Service Capability Feature in this specification.

User Interface Profile: Contains information to present the personalised user interface within the capabilities of the terminal and serving network.

User Profile: This is a label identifying a combination of one user interface profile, and one user services profile.

User Services Profile: Contains identification of subscriber services, their status and reference to service preferences.

Value Added Service Provider: provides services other than basic telecommunications service for which additional charges may be incurred.

Virtual Home Environment: A concept for personal service environment portability across network boundaries and between terminals.

3.2 Abbreviations

For the purposes of the present document, the abbreviations given in 3GPP TR 21.905 [1] and the following apply.

API Application Programming Interface

CAMEL Customised Application for Mobile network Enhanced Logic

CAP CAMEL Application Part
CSE CAMEL Service Environment

FW Framework

HE Home Environment

HE-VASP Home Environment - Value Added Service Provider

HLR Home Location Register

INAP Intelligent Networks Application Part
IDL Interface Description Language
JSR JavaTM Specification Request
MAP Mobile Application Part
ME Mobile Equipment

MExE Mobile Station (Application) Execution Environment

MS Mobile Station

MSC Mobile Switching Centre OSA Open Service Access

PLMN Public Land Mobile Network
PSE Personal Service Environment
RMI JavaTM Remote Method Invocation

SAT SIM Application Tool-Kit
SCF Service Capability Feature
SCP Service Control Point
SCS Service Capability Server
SIM Subscriber Identity Module
SMS Short Message Service

SMTP Simple Mail Transfer Protocol

| SOAP | Simple Object Access Protocol |
|------|--------------------------------------|
| SPA | Service Provider API |
| UE | User Equipment |
| USIM | Universal Subscriber Identity Module |
| VLR | Visited Location Register |
| VASP | Value Added Service Provider |
| VHE | Virtual Home Environment |
| WAP | Wireless Application Protocol |
| WGP | Wireless Gateway Proxy |
| WPP | Wireless Push Proxy |
| WSDL | Web Services Definition Language |
| XML | Extensible Markup Language |

4 Open Service Access APIs

The OSA-specifications define an architecture that enables service application developers to make use of network functionality through an open standardised interface, i.e. the OSA APIs. The network functionality is describes as Service Capability Features (SCFs) or Services. The OSA Framework is a general component in support of Services (Service Capabilities) and Applications. The concepts and the functional architecture for the OSA are contained in 3GPP TS 23.127 [3]. The requirements for OSA are contained in 3GPP TS 22.127 [2].

The OSA API is split into three types of interface classes, Service and Framework (FW).

- Interface classes between the Applications and the Framework (FW), that provide applications with basic mechanisms (e.g. Authentication) that enable them to make use of the service capabilities in the network.
- Interface classes between Applications and SCFs, which are individual services that may be required by the client to enable the running of third party applications over the interface e.g. Messaging type service.
- Interface classes between the Framework (FW) and the SCFs, that provide the mechanisms necessary for a multi-vendor environment.

These interfaces represent interfaces 1, 2 and 3 in Figure 1 below. The other interfaces are not yet part of the scope of the work.

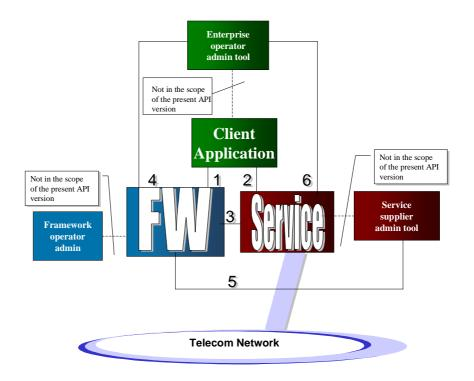


Figure 1:

Within the OSA concept a set of Service Capability Features (SCFs) has been specified. The OSA documentation is structured in parts. The first Part (the present document) contains an overview, the second Part contains common data definitions, the third Part the Framework interfaces and the following Parts contain the description of the SCFs.

The terms 'Service' and 'Service Capability Feature' are used as alternatives for the same concept in the present document. In the OSA API itself the SCFs as identified in the 3GPP requirements and architecture are reflected as 'service', in terms like service instance lifecycle manager, service Discovery.

Structure of the OSA API (29.198) and Mapping 5 (29.998) documents

The Open Service Access (OSA) Application Programming Interface (API) specifications consist of two sets of documents:

API specification (3GPP TS 29.198)

The Parts of 29.198 - apart from Part 1 (the present document) and Part 2 - define the interfaces, parameters and state models that belong to the API specification. UML (Unified Modelling Language) is used to specify the interface classes.

As such it provides a UML interface class description of the methods (API calls) supported by that interface and the relevant parameters and types. The interfaces are specified in IDL (Interface Description Language) and in JavaTM.

Mapping specification of the OSA APIs and network protocols (3GPP TR 29.998)

The Parts of 29.998 contain a possible mapping from the APIs defined in 29.198 to various network protocols (i.e. MAP [7], CAP [8], etc.). It is an informative document, since this mapping is considered as implementationvendor-dependent. On the other hand this mapping will provide potential service designers with a better understanding of the relationship of the OSA API interface classes and the behaviour of the network associated to these interface classes.

The purpose of the OSA API is to shield the complexity of the network, its protocols and specific implementation from the applications. This means that applications do not have to be aware of the network nodes, a Service Capability Server interacts with, in order to provide the SCFs to the application. The specific underlying network and its protocols are transparent to the application.

The **API specification** (3GPP TS 29.198) is structured in the following Parts:

| 29.198-1 | Part 1: | Overview |
|-----------|----------|---|
| 29.198-2 | Part 2: | Common Data Definitions |
| 29.198-3 | Part 3: | Framework |
| 29.198-4 | Part 4: | Call Control SCF |
| 29.198-5 | Part 5: | User Interaction SCF |
| 29.198-6 | Part 6: | Mobility SCF |
| 29.198-7 | Part 7: | Terminal Capabilities SCF |
| 29.198-8 | Part 8: | Data Session Control SCF |
| 29.198-9 | Part 9: | Generic Messaging SCF (not part of 3GPP Release 5) |
| 29.198-10 | Part 10: | Connectivity Manager SCF (not part of 3GPP Release 5) |
| 29.198-11 | Part 11: | Account Management SCF |
| 29.198-12 | Part 12: | Charging SCF |
| 29.198-13 | Part 13: | Policy Management SCF |
| 29.198-14 | Part 14: | Presence & Availability Management SCF |

The **Mapping specification of the OSA APIs and network protocols** (3GPP TR 29.998) is also structured as above. A mapping to network protocols is however not applicable for all Parts, but the numbering of Parts is kept. Also in case a Part is not supported in a Release, the numbering of the parts is maintained.

Structure of the Parts of 29.198

The Parts with API specification themselves are structured as follows:

- The Sequence diagrams give the reader a practical idea of how each of the SCF is implemented.
- The Class relationships clause shows how each of the interfaces applicable to the SCF, relate to one another.
- The Interface specification clause describes in detail each of the interfaces shown within the Class diagram part.
- The State Transition Diagrams (STD) show the progression of internal processes either in the application, or Gateway.
- The Data definitions clauses show a detailed expansion of each of the data types associated with the methods within the classes. It is to be noted that some data types are used in other methods and classes and are therefore defined within the Common Data types part of this specification.

The OSA API is defined using UML and as such is technology independent. OSA can be realised in a number of ways and in addition to the UML defined OSA API, the OSA specification includes:

- A normative annex with the OSA API in IDL that specifies the CORBA distribution technology realisation
- An informative annex with the OSA API in WSDL that specifies the SOAP/HTTP distribution technology realisation
- An informative annex that references the OSA API in JavaTM (known as JAINTM Service Provider API) that specifies the JavaTM local API technology realisation

6 Methodology

Following is a description of the methodology used for the establishment of API specification for OSA.

6.1 Tools and Languages

The Unified Modelling Language (UML) (http://www.omg.org/uml) is used as the means to specify class and state transition diagrams.

6.2 Packaging

A hierarchical packaging scheme is used to avoid polluting the global name space. The root is defined as: org.csapi

6.3 Colours

For clarity, class diagrams follow a certain colour scheme. Blue for application interface packages and yellow for all the others.

6.4 Naming scheme

The following naming scheme is used for documentation.

packages

lowercase.

Using the domain-based naming (For example, org.csapi)

classes, structures and types. Start with T

Tp Capitalized With Internal Words Also Capitalized

Exception class:

 $TpClassNameEndsWithException\ and\ P_UPPER_CASE_WITH_UNDERSCORES_AND_START_WITH_PARTAMENTATION AND ARREST ARREST AND ARREST AR$

Interface. Start with Ip:

IpThisIsAnInterface

constants:

P_UPPER_CASE_WITH_UNDERSCORES_AND_START_WITH_P

methods:

firstWordLowerCaseButInternalWordsCapitalized()

method's parameters

first Word Lower Case But Internal Words Capitalized

collections (set, array or list types)

TpCollectionEndsWithSet

class/structure members

FirstWordAndInternalWordsCapitalized

Spaces in-between words are not allowed.

6.5 State Transition Diagram text and text symbols

The descriptions of the State Transitions in the State Transition Diagrams follow the convention:

when_this_event_is_received [guard condition is true] /do_this_action ^send_this_message

Furthermore, text underneath a line through the middle of a State indicates an exit or entry event (normally specified which one).

6.6 Exception handling and passing results

OSA methods communicate errors in the form of exceptions. OSA methods themselves always use the return parameter to pass results. If no results are to be returned a void is used instead of the return parameter. In order to support mapping to as many languages as possible, no method *out* parameters are allowed.

6.7 References

In the interface specification whenever Interface parameters are to be passed as an *in* parameter, they are done so by reference, and the "Ref" suffix is appended to their corresponding type (e.g. IpAnInterfaceRef anInterface), a reference can also be viewed as a logical indirection.

| Original type | IN parameter declaration |
|---------------|--------------------------|
| IpInterface | parm : IN IpInterfaceRef |

6.8 Strings and Collections

For character strings, the String data type is used without regard to the maximum length of the string.

For homogeneous collections of instances of a particular data type the following naming scheme is used: <datatype>Set

6.9 Prefixes

OSA constants and data types are defined in the global name space: org.csapi.

7. Introduction to OSA APIs

This section contains the general rules that were followed by the design of the OSA APIs and advice for how to use them. Note however that exceptions to these "rules" may exist and that examples are not exhaustive.

7.1 Interface Types

In the OSA specifications different types of interfaces are distinguished:

- Application side (callback) interfaces. This type of interface needs to be implemented by an application (client) and the name of such an interface is prefixed with "IpApp".
- Interfaces of an SCF that are used by the Framework. The name of this type of server interface is prefixed with "IpSvc".
- Application side interfaces and SCF interfaces that are shared. The name of this type of interface is prefixed with "IpClient"
- Interfaces of the Framework that are used by an SCF. The name of this type of server interface is prefixed with "IpFw".

The name of all other interfaces of the Framework and SCFs that are used by an application, is prefixed with "Ip".

7.2 Service Factory

For each application that uses an SCF, a separate object is created to handle all communication to the application. This object is referred to as the Service Manager. The pattern used is often referred to as the Factory Pattern. The Service Manager creates any new objects in the SCF. The Service Manager and all the objects created by it are referred to as "service instance".

Once an application is granted access to an SCF, the Framework requests the SCF to create a new Service Manager. The reference to this Service Manager is provided to the application. From this moment onwards the application can start using the SCF.

7.3 Use of Sessions

A session is a series of interactions between two communication end points that occur during the span of a single connection. An example is all operations to set-up, control, and tear down a (multi-party) call. A session is identified by a Session ID. This ID is unique within the scope of a service instance and can be related to session numbers used in the network.

7.4 Interfaces and Sessions

Some interfaces have a one-to-one relation with a session. For every session there is a separate interface instance. In this case, this instance of an interface represents the session. All methods invoked on such an interface operate on the same session. These interfaces make no use of Session IDs.

Other interfaces can represent multiple sessions. The underlying implementation can then either create an instance per session or it can handle multiple sessions per instance (e.g., to combat extensive resource usage). When a method on such an interface is invoked it requires a Session ID to uniquely identify the session to which it applies.

7.5 Callback Interfaces

Some OSA interfaces require an application to register a callback interface. This interface resides on the client (application) side and is used by the server (service) to report events, results, and errors. An application shall register its callback interface as soon as the corresponding server side interface is created.

7.6 Setting Callbacks

Two methods are available in every service interface that can be used for setting the callback interface: setCallback() and setCallbackWithSessionID(). Interfaces that do not use sessions shall (obviously) only implement setCallback(). An invocation of setCallbackWithSessionID() on such interfaces shall result in an exception (P_TASK_REFUSED).

Interfaces that use sessions shall only implement setCallbackWithSessionID(). An invocation of setCallback() on such interfaces shall result in an exception (P_TASK_REFUSED). This regardless of whether an interface instance actually implements multiple sessions or not.

7.7 Synchronous versus Asynchronous Methods

Two types of methods exist in OSA interfaces. When a method does not require the SCS to contact other nodes in the network it is implemented as a synchronous method. When the method returns, the result (if applicable) of the operation is provided to the application. When an error occurs, an exception is thrown. Examples of synchronous methods are methods to retrieve data that is available in the SCS and methods that create an object.

In other cases, a method requires the SCS to contact other nodes in the network. There can be a delay between the moment a message is sent into the network and the moment that the result is received or an error is detected. To prevent that the application is blocked or that an application has to "guess" whether there is a problem in the SCS, these types of methods are made asynchronous.

An asynchronous method of an interface can be recognized by the fact that its name ends with "Req" (from request) and that in the corresponding callback interface two methods are included with the same name but ending with "Res" (from result) and "Err" (from error) instead. When no error has occurred, the "Res" method will be invoked when the result is available. In case an error has been detected, the "Err" method is invoked. Problems that can be detected by the SCS itself (for instance illegal parameter values) will result in exceptions being thrown when the "Req" method is called. After a "Req" method has returned, only errors shall be reported.

Because it is possible that multiple requests can be done in parallel (invoking multiple times a "Req" method without having received a result or error) a mechanism is needed to link requests with responses. Therefore, the "Req" method returns an Assignment ID and the "Res" and "Err" methods have this Assignment ID as input parameter. For session based interfaces the Session ID can be used also.

Some "Req" methods can result in multiple "Res" methods being invoked. However, the corresponding "Err" method will never be invoked more than once.

Note that methods on client side interfaces shall never raise an exception unless this is explicitly described in the specification.

Some methods switch on/off reports (for instance triggered location reports). These methods are of a different kind and do not follow the pattern that is described in this section.

A deadlock is a potential danger when using asynchronous methods, especially in single threaded systems. It can occur that client and server are waiting for each other for a task to be completed. It is considered good practice to build in mechanisms to prevent deadlock from occurring, for instance by using multiple threads or using time-outs on remote method calls.

7.8 Out Parameters

Methods used in OSA interfaces only have input parameters. Any result can only be reported by a return value. If multiple values need to be returned, a datatype is required that consists of a sequence of values. A value of this datatype is then returned by a method. This approach has been chosen because not all middleware solutions are (or may be) capable of dealing with (multiple) output parameters.

7.9 Exception Hierarchy

Exceptions are organized in an exception hierarchy. For the general exceptions and for each service type an abstract exception class is defined. Advantage for an application programmer is that (s)he does not need to catch all the specific exceptions, but may catch only the abstract exceptions.

Note however that the exception hierarchy is only available when the applicable OSA realisation supports this. $Java^{TM}$ does, but CORBA does not.

7.10 Common Exceptions

Exception TpCommonExceptions can be thrown by any method. It is an aggregate of a number of general problems. To prevent that each method's signature requires all these exceptions they are all included in a single exception class.

The following rules apply on when what type of general exception shall be thrown:

- P_RESOURCES_UNAVAILABLE is thrown when a physical resource in the network is not available.
- P_INVALID_STATE is thrown when a method is called that is not allowed in the state that the OSA state machines are in.
- P_TASK_CANCELLED is thrown in case of a temporary problem.
- P_TASK_NO_CALLBACK_ADDRESS_SET is thrown when no callback address has been set.
- P_METHOD_NOT_SUPPORTED is thrown when the application initiates methods that are either not according to the Service Level Agreement or not supported in the SCS.
- P_TASK_REFUSED is thrown in case of a problem that is not temporary and when none of the other common
 or dedicated exceptions apply.

Note that methods on application side callback interfaces shall never raise an exception unless explicitly stated in the specification.

7.11 Use of NULL

The OSA specifications contain references to the NULL value to indicate the absence of a certain parameter. An example where this is used is for specifying NULL as a callback reference.

A parameter description for parameters of any datatype can indicate that NULL is a possible value. The realisation of NULL can differ per technology. A NULL value for a sequence in CORBA means that all its members shall be NULL while in JavaTM the whole structure could be NULL.

Note that it always shall be stated in the specification when a NULL value can be expected.

7.12 Notification Handling

Several OSA SCFs provide a mechanism for creating and receiving notifications. A notification is the reporting of an event occurring in the network or SCS. Examples of notifications are answer, busy, and on hook events.

This section describes the general mechanism of notification handling. Note that it might not apply (exactly) to every API.

There are two types of notifications. One that is created by an application and one that is controlled by the network. The first type normally is used when an ASP is responsible for service provisioning and has to create its own notifications in order to be able to serve subscribers. The second type is used when the network operator does service provisioning. The network operator creates the notifications and an application only needs to handle them.

Note that normally both mechanisms will not be used by one application. However, the OSA interfaces do not prohibit this.

Another way to distinguish notifications is by monitor mode. Notifications can be requested in either NOTIFY or INTERRUPT mode. When requested in NOTIFY mode, the notifications is reported to the application but the SCS continues processing. For notifications requested in INTERRUPT mode, processing in the SCS is suspended when the notification is reported to the application. The application has to instruct the SCS explicitly (within a certain maximum time) how to proceed the processing. Note that not all SCFs support notifications in INTERRUPT mode.

When a notification is created and when an application registers for network controlled notifications a callback interface needs to be provided. This callback interface is used for reporting the notifications. There are however a few things that are worth mentioning here:

- Each time a (set of) notifications(s) is created, a callback is specified that is used for reporting the requested notifications. This callback interface may be the same, but may also differ. The assignment ID can be used to link a notification report to the creation of registration.
- Registering a callback for network controlled notifications needs to be done only once. The callback interface that is provided may be the same as the one used for creating a notification (note again that it is however not recommended to used both mechanisms in the same application).
- The callback specified when creating or registering for events overrules the callback set with setCallback() or setCallbackWithSessionID(). This means that this one will NOT be used for reporting notifications. It will however be used for all other methods that require the callback interface.
- Only if NULL is provided as callback interface reference, the callback interface that was set using setCallback()
 or setCallbackWithSessionID() is used for reporting notifications.
- It is possible to recreate a (set of) notification(s) or re-register for notifications. This is only useful when providing a different callback interface reference. In this case, the last provided interface is used for reporting notifications. The earlier provided callback interface is used as "backup" interface (this can be the one provided with setCallback() or setCallbackWithSessionID() if NULL was provided initially). Notifications are reported on this interface when calls to the most recent provided callback interface fail (object providing the interface is crashed or overloaded). When re-creating or re-registering, the same assignment ID is returned.

Annex A (normative): OMG IDL

A.1 Tools and Languages

The Object Management Group's (OMG) (http://www.omg.org/) Interface Definition Language (IDL) is used as a means to programmatically define the interfaces. IDL files are either generated manually from class diagrams or by using a UML tool. In the case IDLs are manually written and/or being corrected manually, correctness has been verified using a CORBA2 (orbos/97-02-25) compliant IDL compiler, e.g. (http://java.sun.com/products/jdk/idl/index.html).

A.2 Namespace

The used namespace in CORBA IDL is org.csapi.

A.3 Object References

In CORBA IDL it is not needed to explicitly indicate a reference to an object. Where the specifications explicitly indicate a reference to an object by adding "Ref" to the object type, this addition is removed when mapped to the IDL.

A.4 Mapping of Datatypes

A.4.1 Basic Datatypes

In IDL, the data type *String* is typedefed (see Note below) from the CORBA primitive *string*. This CORBA primitive is made up of a length and a variable array of byte.

NOTE: A *typedef* is a type definition declaration in IDL.

TpBoolean maps to a CORBA boolean, TpInt32 to a CORBA long, TpFloat to a CORBA float, and TpOctet to a CORBA octet.

A.4.2 Constants

All constants are mapped to a CORBA const of type TpInt32.

```
Example 2: const TpInt32 P_TASK_REFUSED = 14;
```

A.4.3 Collections

In OMG IDL, collections (Numbered Set and Numbered List) map to a sequence of the data type. A CORBA sequence is implicitly made of a length and a variable array of elements of the same type.

Example 3: typedef sequence<TpSessionID> TpSessionIDSet;

Collection types can be implemented (for example, in C++) as a structure containing an integer for the *number* part, and an array for the *data* part.

Example 4: The TpAddressSet data type may be defined in C++ as:

```
typedef struct {
    short number;
    TpAddress address[];
} TpAddressSet;
```

The array "address" is allocated dynamically with the exact number of required TpAddress elements based on "number".

A.4.4 Sequences

In OMG IDL sequences map to a CORBA Struct.

A.4.5 Enumerations

In OMG IDL enumerations map to a CORBA enum.

A.4.6 Choices

A choice maps to a CORBA union. For entries that do not have a corresponding type (defined as NULL in the specification) no union entry is generated. These entries are grouped in the default clause where NULL is replaced by short and the entry name (Undefined) by the name Dummy. When there are no NULL entries, the default clause is not generated.

A.5 Use of NULL

CORBA allows the value NULL to be used for object references only. When the specification mentions NULL as possible value of a struct, it means that each object reference in the struct shall be set to NULL. NULL does not apply to other datatypes then object references.

A.6 Exceptions

The TpCommonExceptions is mapped to a CORBA exception containing a data item of type TpInt32 to indicate the type of general exception and extra information of type TpString.

All other exceptions are also mapped to CORBA exceptions but containing a data item of type TpString to indicate additional information.

A.7 Naming space across CORBA modules

The following shows the naming space used in this specification.

```
module org {
module csapi {
    module csapi {
        /* The fully qualified name of the following constant is org::csapi::P_THIS_IS_AN_OSA_GLOBAL_CONST
        */
        const long P_THIS_IS_AN_OSA_GLOBAL_CONST= 1999;
        // Add other OSA global constants and types here
        module fw {
        /* no scoping required to access P_THIS_IS_AN_OSA_GLOBAL_CONST */
        const long P_FW_CONST= P_THIS_IS_AN_OSA_GLOBAL_CONST;
    };
    module mm {
        // scoping required to access P_FW_CONST
        const long P_M_CONST= fw::P_FW_CONST;
    };
};
};
};
};
};
};
};
};
};
};
```

Annex B (informative): W3C WSDL

Significant changes have occurred in Web Services technologies and understanding of how to best apply Web Services as a realisation of OSA. These changes are not reflected and therefore this realisation is removed. A future activity may provide a replacement for the content of this annex, reflective of current technology and usage expected.

Annex C (informative): Java™ Realisation API

C.1 Java™ Realisation Overview

The Parlay/OSA UML specifications are defined in a technology neutral manner. This annex aims to deliver for JavaTM, a developer API, provided as a realisation, supporting a JavaTM API that represents the UML specifications.

C.1.1 J2SE™ API

The J2SETM API supports a J2SETM development environment that

- provides an abstraction of the Parlay/OSA APIs that provides a local API for J2SETM developers
- supports a listener based API for SCFs and a callback API for the Framework
- uses local object references as correlation mechanisms as JavaTM developers are familiar with object correlation
- is a local API without visibility to the underlying transport

C.1.2 J2EE™ API

The J2EETM API supports a development environment which allows the creation of J2EETM and JavaTM RMI interfaces for both the server and client, ensuring consistent interfaces for interoperability. These interfaces may be used for JavaTM RMI on either JRMP or IIOP (RMI/IIOP), allowing use in J2EETM environments. The interfaces may also be used as a thin layer on other transports, similar to other JavaTM technologies that provide a RMI programming interface.

The J2EETM API is a suitable base for JavaTM across JavaTM platforms, allowing creation of implementations that:

- may be a thin layer on transport protocols
- may support J2EETM remote interfaces
- may support J2EETM local interfaces

The $Java^{TM}$ files created with the realisation will be made available with the Parlay/OSA specifications.

The remaining sections of this annex deal with the following areas:

- section C.2 covers the tools and languages used to produce and define the JavaTM Realisation
- section C.3 covers the mappings that are common across both Java™ Realisation APIs
- section C.4 covers the mappings specific to the J2SETM API
- section C.5 covers the mappings specific to the J2EETM API

C 1.3 Javadoc™

The Javadoc TM that accompanies the J2SE TM realisation of the Parlay/OSA API specification is provided as archive 2919801V580J2SE.ZIP that accompanies the present document.

The JavadocTM that accompanies the J2EETM realisation of the Parlay/OSA API specification is provided as archive 2919801V580J2EE.ZIP that accompanies the present document.

C.2 Tools and languages

The JavaTM language is used as a means to programmatically define the interfaces. JavaTM source files are generated automatically from UML. The JavaTM source files are created in accordance with the mappings defined within this annex.

The generated JavaTM source files are verified syntactically using JavaTM compilers such as javac. The JavaTM API comprises

- J2SETM API designed to be compatible with the JavaTM 2 SDK, Standard Edition, version 1.3 (http://java.sun.com/j2se/1.3/) or later and a
- J2EETM API compatible with the JavaTM 2 Enterprise Edition (http://java.sun.com/j2ee/).

The J2SETM API, developed in accordance to the conventions defined in section C.3 and C.4 will enable:

- portable JavaTM applications, as far as the JavaTM API is concerned
- independence of distribution mechanism technology (e.g. CORBA,SOAP,RMI)

C.3 Generic mappings (Elements common to J2SE™ and J2EE™)

NOTE: All JavaTM code examples given in this section are taken from the J2SETM JavaTM Realisation API. See the appropriate JavaTM files for examples for J2EETM classes.

C.3.1 Namespace

The UML namespace org.csapi is represented by the JavaTM package org.csapi.jr.

Packages under the org.csapi.jr package will contain "se" packages for J2SETM specific JavaTM artefacts and "ee" and "eelocal" packages for J2EETM specific JavaTM artefacts.

For example, the User Location Camel Service package structure would appear as follows:

org.csapi.jr.se.mm.ulc containing J2SETM API JavaTM artefacts

org.csapi.jr.eelocal.mm.ulc containing J2EETM local API JavaTM artefacts

org.csapi.jr.ee.mm.ulc containing the J2EETM remote/RMI API JavaTM artefacts

C.3.2 Package Naming Conventions

UML packages will be represented by JavaTM packages. The sub-namespaces below the root namespaces described above will follow the naming used for the UML namespaces.

C.3.3 Object References

In JavaTM there is no need to explicitly indicate a reference to an object as in JavaTM objects are passed by value and not by reference. Where the specifications explicitly indicate a reference to an object by adding "Ref" to the object type, this addition is removed in the JavaTM realisation.

Example 1:

| UML | Java™ Realisation |
|------------------------|-------------------|
| IpUserLocationCamelRef | UserLocationCamel |
| IpCallRef | Call |

C.3.4 Element Naming

The UML element names that begin with an uppercase will follow the JavaTM naming conventions of with a leading lower case letter and mixed case names. The UML elements are equivalent to JavaTM field names.

Example 2:

| UML | Java™ Realisation |
|-------------|-------------------|
| AddressPlan | addressPlan |

C.3.5 Element Naming Collisions

If an element name collides with a JavaTM keyword, the element name will be prefixed with an underscore.

Example 3:

| UML | Java™ Realisation |
|-------|-------------------|
| Final | _final |

C.3.6 Data Type Definitions

C.3.6.1 Basic Data Types

JavaTM does not support type definitions (typedefs); therefore types are unwound to their basic data types e.g.:

Example 4:

| UML | Java™ Realisation |
|-------------------------|-------------------|
| TpCallAlertingMechanism | int |
| TpAccessType | java.lang.String |

The following mappings apply to the basic data types:

| UML | Java™ Realisation |
|--------------|-------------------|
| TpBoolean | boolean |
| TpInt32 | int |
| TpInt64 | long |
| TpFloat | float |
| TpOctet | byte |
| TpString | java.lang.String |
| TpLongString | java.lang.String |
| TpAny | java.lang.Object |

C.3.6.2 Constants

Constants are associated with a type definition or as a standalone entity. In both cases, the constant itself will be defined as a 'public final static' field using its name and value.

When defined associated with a type definition, an interface using the name of the type definition will be defined enclosing all constants associated with the type definition.

Standalone constants within a package are defined within a $Java^{TM}$ interface with the name 'Constants' within that package.

Example 5:

```
package org.csapi.jr.se;
public interface Constants {
```

```
public static final int METHOD_NOT_SUPPORTED = 22;
    public static final int NO_CALLBACK_ADDRESS_SET = 17;
    public static final int RESOURCES_UNAVAILABLE = 13;
    public static final int TASK_CANCELLED = 15;
    public static final int TASK_REFUSED = 14;
    public static final int INVALID_STATE = 744;
}

Example 6:

package org.csapi.jr.se.cc;
public interface CallSuperviseReport {
    public static final int CALL_SUPERVISE_TIMEOUT = 1;
    public static final int CALL_SUPERVISE_CALL_ENDED = 2;
    public static final int CALL_SUPERVISE_TONE_APPLIED = 4;
}
```

C.3.6.3 NumberedSetsOfDataElements (Collections)

In JavaTM, Numbered Set and Numbered List are realised as an array of the data type.

Example 7:

| UML | Java™ Realisation |
|--------------|-------------------|
| TpAddressSet | Address[] |

C.3.6.4 SequenceOfDataElements (Structures)

Struct data types are represented in JavaTM as public final classes that implement java.io.Serializable, and have:

- each data element made available as a private variable in the class
- a default constructor and a constructor for all values are provided
- accessor and mutator methods are given for each variable
- the first letter of each sequence element name is changed to lower case
- an equals method is provided determining the equality of objects by their content
- a hashCode method is provided supporting the rules for hashCode relative to equals

Example 8:

```
package org.csapi.jr.se;
public final class Address implements java.io.Serializable {
       private AddressPlan plan;
        private String addrString = "";
        private String name = "";
       private AddressPresentation presentation;
        private AddressScreening screening;
        private String subAddressString = "";
        public Address () {
        public Address (AddressPlan plan, String addrString,
                String name, AddressPresentation presentation,
                AddressScreening screening, String subAddressString) {
            this.plan = plan;
            this.addrString = addrString;
            this.name = name;
            this.presentation = presentation;
            this.screening = screening;
            this.subAddressString = subAddressString;
        public TpAddressPlan getPlan () {
```

```
return (plan);
}

public void setPlan (TpAddressPlan plan) {
    this.plan = plan;
}

public String getAddrString () {
    return (addrString);
}

public void setAddrString (String addrString) {
    this.addrString = addrString;
}

... other get and set methods ...

public boolean equals (Object object) {
    // equality logic
}

public int hashcode () {
    // hash code calculation
}
```

C.3.6.5 NameValuePair (Enumerations)

Name Value Pair data types are represented in Java TM as public final classes that implement java.io. Serializable, and have:

- two static final data members per name-value pair
- a value returning method, named getValue()
- a name returning method, named getValueText()
- an integer conversion method, named getObject()
- a private constructor
- readResolve(), hashCode and equals implementations

No default constructor is provided. One of the data members per name-value pair has the same name as the name-value pair name. The other has an underscore "_" prepended and is intended for use in switch statements. Values are assigned sequentially, starting with 0.

The getObject() method returns the name-value pair class with the specified value if the specified value corresponds to an element of the name-value pair data type. If the specified value is out of range, an InvalidEnumValueException exception is raised

Example 9:

```
package org.csapi.jr.se;
public final class AddressScreening implements java.io.Serializable {
    private int _value;
    private static int _size = 5;
    private static AddressScreening[] _array = new AddressScreening[_size];

    public static final int _ADDRESS_SCREENING_UNDEFINED = 0;
    public static final AddressScreening ADDRESS_SCREENING_UNDEFINED = new
AddressScreening(_ADDRESS_SCREENING_UNDEFINED);

    public static final int _ADDRESS_SCREENING_USER_VERIFIED_PASSED = 1;
    public static final AddressScreening ADDRESS_SCREENING_USER_VERIFIED_PASSED = new
AddressScreening(_ADDRESS_SCREENING_USER_VERIFIED_PASSED);

    public static final int _ADDRESS_SCREENING_USER_NOT_VERIFIED = 2;
    public static final AddressScreening ADDRESS_SCREENING_USER_NOT_VERIFIED = new
AddressScreening(_ADDRESS_SCREENING_USER_NOT_VERIFIED);
```

```
public static final int _ADDRESS_SCREENING_USER_VERIFIED_FAILED = 3;
       public static final AddressScreening ADDRESS_SCREENING_USER_VERIFIED_FAILED = new
AddressScreening(_ADDRESS_SCREENING_USER_VERIFIED_FAILED);
        public static final int _ADDRESS_SCREENING_NETWORK = 4;
        public static final AddressScreening ADDRESS_SCREENING_NETWORK = new
AddressScreening(_ADDRESS_SCREENING_NETWORK);
        private AddressScreening(int value) {
            this._value = value;
            this._array[this._value] = this;
       private Object readResolve() throws java.io.ObjectStreamException {
           return _array[_value];
        public int getValue() {
            return _value;
        public String getValueText() {
            switch (_value) {
            case _ADDRESS_SCREENING_UNDEFINED:
               return "ADDRESS_SCREENING_UNDEFINED";
            case _ADDRESS_SCREENING_USER_VERIFIED_PASSED:
               return "ADDRESS_SCREENING_USER_VERIFIED_PASSED";
            case _ADDRESS_SCREENING_USER_NOT_VERIFIED:
                return "ADDRESS_SCREENING_USER_NOT_VERIFIED";
            case _ADDRESS_SCREENING_USER_VERIFIED_FAILED:
               return "ADDRESS_SCREENING_USER_VERIFIED_FAILED";
            case _ADDRESS_SCREENING_NETWORK:
               return "ADDRESS_SCREENING_NETWORK";
            default:
                return "ERROR";
        }
       public static AddressScreening getObject(int value) throws
org.csapi.jr.se.InvalidEnumValueException {
            if(value >= 0 && value < _size) {
                return _array[value];
            } else {
                throw new org.csapi.jr.se.InvalidEnumValueException();
        }
        public boolean equals(Object o) {
        //equality logic
        public int hashCode() {
        //hash code calculation
}
```

C.3.6.6 TaggedChoiceOfDataElements (Unions)

Union data types are represented in JavaTM as public final classes that implement java.io.Serializable, and have:

- a default constructor
- a discriminator field
- a discriminator accessor method, named getDiscriminator()
- an accessor and modifier method for each data element, the names of which are derived from choice element name
- hashCode and equals implementations

Conflicting names should be resolved by prefixing the field name with an underscore for getDiscriminator if there is a name clash with the mapped data type name or any of the data element names.

Where choice element type and choice element name are "NULL" and "Undefined", respectively, a Java™ Object set as null replaces the NULL. If multiple NULL/Undefined combinations occur in the tagged choice of data elements, the method, setUndefined, will receive the discriminator as a parameter and set _object to null.

Accessor methods shall raise an InvalidUnionAccessorException exception if the expected data element has not been set.

Example 10:

```
package org.csapi.jr.se;
public final class AoCOrder implements java.io.Serializable {
        private CallAoCOrderCategory _discriminator = null;
        private java.lang.Object _object;
        public AoCOrder() {
        public CallAoCOrderCategory getDiscriminator() throws
org.csapi.jr.se.InvalidUnionAccessorException {
            if(_discriminator == null) {
                throw new org.csapi.jr.se.InvalidUnionAccessorException();
            return _discriminator;
       public org.csapi.jr.se.ChargeAdviceInfo getChargeAdviceInfo() throws
org.csapi.jr.se.InvalidUnionAccessorException {
            if (_discriminator != CallAoCOrderCategory.CHARGE_ADVICE_INFO) {
                throw new org.csapi.jr.se.InvalidUnionAccessorException();
            return ((org.csapi.jr.se.ChargeAdviceInfo) _object);
        }
        public void setChargeAdviceInfo(org.csapi.jr.se.ChargeAdviceInfo value) {
            _discriminator = CallAoCOrderCategory.CHARGE_ADVICE_INFO;
            _object = value;
       public org.csapi.jr.se.ChargePerTime getChargePerTime() throws
org.csapi.jr.se.InvalidUnionAccessorException {
            if (_discriminator != CallAoCOrderCategory.CHARGE_PER_TIME) {
                throw new org.csapi.jr.se.InvalidUnionAccessorException();
            return ((org.csapi.jr.se.ChargePerTime) _object);
        }
        public void setChargePerTime(org.csapi.jr.se.ChargePerTime value) {
            _discriminator = CallAoCOrderCategory.CHARGE_PER_TIME;
            object = value;
       public java.lang.String getNetworkCharge() throws
org.csapi.jr.se.InvalidUnionAccessorException {
            if (_discriminator != CallAoCOrderCategory.CHARGE_NETWORK) {
                throw new org.csapi.jr.se.InvalidUnionAccessorException();
            return ((java.lang.String) _object);
        }
        public void setNetworkCharge(java.lang.String value) {
            _discriminator = CallAoCOrderCategory.CHARGE_NETWORK;
            _object = value;
        public void setUndefined(CallAocOrderCategory discriminator) {
            __discriminator = discriminator;
            __object = null;
        public boolean equals(Object o) {
        //equality logic
```

```
public int hashCode() {
  //hash code calculation
}
```

C.3.6.7 Exceptions

An exception maps to a constructed exception, providing appropriate constructors and accessor methods for the data contained within the exception. Each exception is defined as a public class extending java.lang.Exception, and containing a private field for each information element contained within the exception.

A default constructor is provided, along with a constructor containing only an embedded exception, a constructor containing a list of the fields in the exception and a constructor that contains the fields plus an embedded exception.

An accessor method is provided for each field, and for the embedded exception.

The following JavaTM Realisations apply to mapping of exceptions:

- PlatformException
- P_XXX_XXX Exceptions
- TpCommonExceptions
- TpCommonExceptions' associated exceptions
- · Additional abstract exceptions
- InvalidUnionAccessorException
- InvalidEnumValueException

C.3.6.7.1 PlatformException

PlatformException exception handles local platform and communication problem exceptions.

Example 11:

```
package org.csapi.jr.se;
public class PlatformException extends java.lang.RuntimeException {
    private Throwable _cause = null;

    public PlatformException () {
        super();
    }

    public PlatformException (String message) {
        super(message);
    }

    public PlatformException (String message, Throwable cause) {
        super(message);
        _cause = cause;
    }

    public PlatformException (Throwable cause) {
        _cause = cause;
    }

    public Throwable getCause() {
        return _cause;
    }
}
```

C.3.6.7.2 P_XXX_XXX Exceptions

P_XXX_XXX exceptions follow the XxxXxxException naming pattern, and inherit from java.lang.Exception.

Example 12:

```
package org.csapi.jr.se;
public class InvalidInterfaceTypeException extends java.lang.Exception {
    private Throwable _cause = null;

    public InvalidInterfaceTypeException() {
        super();
    }

    public InvalidInterfaceTypeException(String message) {
        super(message);
    }

    public InvalidInterfaceTypeException(String message,Throwable cause) {
        super(message);
        _cause = cause;
    }

    public InvalidInterfaceTypeException(Throwable cause) {
        _cause = cause;
    }

    public InvalidInterfaceTypeException(Throwable cause) {
        _cause = cause;
    }

    public Throwable getCause() {
        return _cause;
    }
}
```

C.3.6.7.3 TpCommonExceptions

The name for TpCommonExceptions exception is made singular, i.e. CommonException, and inherits from java.lang.Exception.

Example 13:

```
package org.csapi.jr.se;
public class CommonException extends java.lang.Exception {
       private Throwable _cause = null;
       private int _exceptionType;
        private String _extraInformation;
       public CommonException () {
            super();
        public CommonException (String message) {
            super(message);
        public CommonException (String message, Throwable cause) {
           super(message);
            _cause = cause;
        public CommonException (Throwable cause) {
            _cause = cause;
       public Throwable getCause() {
           return _cause;
        public int getExceptionType() {
           return _exceptionType;
        public void setExceptionType(int exceptionType) {
           _exceptionType = exceptionType;
```

```
public String getExtraInformation() {
    return _extraInformation;
}

public void setExtraInformation(String extraInformation) {
    _extraInformation = extraInformation;
}
```

C.3.6.7.4 TpCommonException's associated exceptions

P_XXX_XXX exception types (constants) associated with TpCommonExceptions follow the XxxXxxException naming pattern and inherit from CommonException.

Example 14:

```
package org.csapi.jr.se;
public class ResourcesUnavailableException extends org.csapi.jr.se.CommonException {
    private Throwable _cause = null;

    public ResourcesUnavailableException () {
        super();
    }

    public ResourcesUnavailableException (String message) {
        super(message);
    }

    public ResourcesUnavailableException (String message, Throwable cause) {
        super(message, cause);
    }

    public ResourcesUnavailableException (Throwable cause) {
        _cause = cause;
}
```

C.3.6.7.5 Additional abstract exceptions

Additional abstract exceptions (See ETSI ES 202 915-2, Annex D) have been defined which are TpInvalidArgumentException, TpFrameworkException, TpMobilityException, TpDataSessionException, TpMessagingException, TpConnectivityException, TpAccountException, TpPAMException and TpPolicyException and are mapped as follows:

Example 15:

```
package org.csapi.jr.se;
public class InvalidArgumentException extends java.lang.Exception {
    private Throwable _cause = null;

    public InvalidArgumentException () {
        super();
    }

    public InvalidArgumentException (String message) {
        super(message);
    }

    public InvalidArgumentException (String message, Throwable cause) {
        super(message);
        _cause = cause;
    }

    public InvalidArgumentException (Throwable cause) {
        _cause = cause;
    }
}
```

```
public Throwable getCause() {
         return _cause;
     }
}
```

C.3.6.7.6 InvalidUnionAccessorException

An additional exception, InvalidUnionAccessorException, is defined which indicates that the expected data element has not been set.

Example 16:

```
package org.csapi.jr.se;
public class InvalidUnionAccessorException extends org.csapi.jr.se.InvalidArgumentException {
    private Throwable _cause = null;

    public InvalidUnionAccessorException (){
        super ();
    }

    public InvalidUnionAccessorException (String message){
        super (message);
    }

    public InvalidUnionAccessorException (String message, Throwable cause){
        super (message,cause);
    }

    public InvalidUnionAccessorException (Throwable cause) {
        _cause = cause;
    }
}
```

C.3.6.7.7 InvalidEnumValueException

An additional exception, InvalidEnumValueException, is defined which indicates that an enum data type was accessed with an invalid request value.

Example 17:

```
package org.csapi.jr.se;
public class InvalidEnumValueException extends org.csapi.jr.se.InvalidArgumentException {
    private Throwable _cause = null;

    public InvalidEnumValueException () {
        super ();
    }

    public InvalidEnumValueExceptions (String message) {
        super (message);
    }

    public InvalidEnumValueException (String message, Throwable cause) {
        super (message, cause);
    }

    public InvalidEnumValueException (Throwable cause) {
        _cause = cause;
    }
}
```

C.3.6.8 Deprecation

JavaTM source can evolve between one version and the next. Three causes of evolution are identified:

• Through applying changes to the UML

- Through applying changes to the rulebook
- Through improving the JavaTM production process

In order to maintain backward compatibility, the JavaTM community applies the /** @deprecated */ tag. JavaTM source shall maintain backward compatibility. Changes between subsequent versions shall be indicated through applying the deprecated tag.

Deprecated JavaTM source remains deprecated for as long as UML deprecation history is remained.

C.4 J2SE™ Specific Conventions

The UML interfaces are represented by JavaTM public interfaces; those interfaces that inherit from other interfaces are represented in JavaTM as extending that interface. The JavaTM realisations of OSA/Parlay SCFs use an Event Listener design pattern while the Framework uses the Callback pattern.

This annex provides the information on realisation of the JavaTM developer API including:

- How JavaTM APIs are realised from Parlay UML
- Where the listener pattern is used, new classes to be generated from the UML
- Changes required to data types and methods to support correlation using object references
- Use of hierarchical exceptions

C.4.1 Removal of "Tp" Prefix

The UML data types labelled with the prefix "Tp" are represented in JavaTM without this prefix.

Example 18:

| UML | Java™ Realisation |
|---------------|-------------------|
| TpCallAppInfo | CallAppInfo |

In the case of name collisions between data types and interfaces as with IpTerminalCapabilities and IpService the UML data types labelled with the prefix "Tp" are represented in Java TM with an alternative prefix "Type".

Example 19:

| UML | Java™ Realisation |
|------------------------|--------------------------|
| IpTerminalCapabilities | TerminalCapabilities |
| TpTerminalCapabilities | TypeTerminalCapabilities |

The above example is based in conjunction with C.4.3 Removal of "Ip" Prefix.

C.4.2 Constants

The UML constants labelled with the prefix "P_" are represented in JavaTM without this prefix.

Example 20:

| UML Constant | Java™ Constant |
|---------------------------|-------------------------|
| P_NO_CALLBACK_ADDRESS_SET | NO_CALLBACK_ADDRESS_SET |

C.4.3 Removal of "Ip" prefix

The "Ip" prefix is removed in the JavaTM realisation of UML interfaces.

Example 21:

| UML | Java™ |
|----------------------|--------------------|
| IpCallControlManager | CallControlManager |

C.4.4 Mapping of IpInterface

IpInterface interface is represented by the CsapiInterface interface. This is a 'marker' interface, in that it contains no methods, but provides a common interface for related interfaces to inherit from. All interfaces to be serializable; this can be done by CsapiInterface extending Serializable.

```
Example 22:

package org.csapi.jr.se;
    public interface CsapiInterface extends Serializable{
    }
```

C.4.5 Mapping of IpService

IpService interface is represented by the JavaTM Service interface. This provides a common interface for related interfaces to inherit from.

Example 23:

Service Interface:

super(source)

```
package org.csapi.jr.se;
public interface Service extends CsapiInterface {
    public final static int IN_SERVICE_STATE=0;
    public final static int OUT_OF_SERVICE_STATE=1;

    void addServiceStateChangeListener(ServiceStateChangeListener listener)
    int getServiceState();
    void removeServiceStateChangeListener( ServiceStateChangeListener listener);
}

Listener interface:

package org.csapi.jr.se;
public interface ServiceStateChangeListener extends java.util.EventListener {
    void onOutOfService(OutOfServiceEvent event);
}

Event class:

package org.csapi.jr.se;
```

C.4.6 Mapping of UML Operations

public class OutOfServiceEvent extends jav.util.EventObject {
 public OutOfServiceEvent(java.lang.Object source){

The UML operations are represented in JavaTM as methods.

Exceptions that can be raised by UML operations are represented in $Java^{TM}$ with the throws clause and the $Java^{TM}$ Realisation of the UML Exceptions.

UML "in" parameters, represented by "in" preceding the parameter type are represented in JavaTM without this clause.

Example 24:

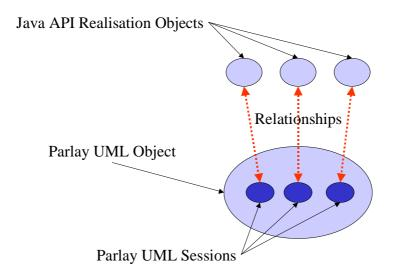
```
public void managerResumed ();
public CsapiInterface obtainInterface (InterfaceName interfaceName) throws
InvalidInterfaceNameException;
public Service createServiceManager (ClientAppID application, ServicePropertyList serviceProperties,
ServiceInstanceID serviceInstanceID);
```

The above example method signatures are based on generic mapping of interfaces, exceptions and data types.

C.4.7 Mapping of TpSessionID

The UML TpSessionID data types will be hidden in the J2SETM APIs (and optionally supported by the underlying JavaTM implementation). Consequently, the TpSessionIDSet data type and IpService.setCallbackWithSessionID() method are superfluous. Also, structures with only TpSessionID and interface references (e.g. TpCallIdentifier) are no longer necessary and references to these structures should be replaced by just the reference to the interface. For data types that contain TpSessionID the JavaTM API Realisation object replaces theTpSessionID.

The following figure shows how JavaTM API Realisation objects relate to Parlay UML objects and sessions. How this is realised in the adaptors is implementation dependent.



C.4.8 Mapping of TpAssignmentID to the creation of an Activity object.

The UML TpAssignmentID data types, which differentiate between multiple parallel asynchronous method invocations (activities) on the same ("parent") interface, are deleted and replaced with createXxx methods (one for each parallel asynchronous activity) that create ("child") activity interfaces. Where this would result in method names of the pattern createCreateXxx, this should be changed to method names with the pattern createXxx. Associated listeners would then remove the Create prefix from their name. These activity interfaces, in addition to possibly supporting other methods, will support one of the previously mentioned multiple parallel asynchronous method invocations. Hence, the JavaTM API realisation creates multiple (activity) objects and invokes a single request per object rather than creating a single object and invoking multiple requests on that object, each request being differentiated using the TpAssignmentID value. The results of the asynchronous method invocation will be handled by the activity interface's listener interface. To create the activity interface, the original IpXxx interface (to be named Xxx) will replace its parallel supporting

asynchronous method invocations, yyyYyyReq, with createYyyYyy methods that take no parameters but returns the activity interface, YyyYyy. Where this would result in method names of the pattern createCreateXxx, this should be changed to method names with the pattern createXxx. Associated listeners would then remove the Create prefix from their name. The activity interface will extend Activity interface (see next rule), have a simple FSM, the addYyyYyyListener, removeYyyYyyListener and the asynchronous method that previously supported a parallel capability (typically named yyyYyyReq, but also yyyYyyStop).

An Activity interface, packaged in org.csapi.jr.se, is added as a parent to all activity interfaces. An application may add listeners of type ActivityStateChangeListener to an Activity if it wishes be explicitly informed when the activity becomes invalid.

The YyyYyyListener activity listener interfaces will extend java.util.EventListener. The asynchronous methods of previously named IpAppXxx, typically labelled yyyYyyRes and yyyYyyErr but also yyyYyy, will be renamed onYyyYyyRes and onYyyYyyErr but also onYyyYyy. Each method will have an event parameter, typically labelled YyyYyyResEvent and YyyYyyErrEvent, but also YyyYyyEvent. Events will be classes that extend java.util.EventObject and contain a public constructor (with multiple parameters – one per class carried by the event) and a number of public getter methods (one per "gettable" class carried by the event). As a result of adding activity listener interfaces, this may cause the requirement for the original IpAppXxx to disappear, since the yyyYyyRes and yyyYyyErr methods will effectively be ported to the activity listener interfaces.

For data types that contain TpAssignmentID the activity object replaces the TpAssignmentID.

Example 25:

Activity Interface:

```
package org.csapi.jr.se;
public interface Activity extends CsapiInterface {
    public final static int IDLE_STATE = 0;
    public final static int ACTIVE_STATE = 1;
    public final static int INVALID_STATE = 2;
    public int getState();
    public void addActivityStateChangeListener(ActivityStateChangeListener listener);
    public void removeActivityStateChageListener(ActivityStateChangeListener listener);
}
```

Activity Listener Interface and Event class:

Parent interface:

```
package org.csapi.jr.se.mmm.ul;
public interface UserLocation extends org.csapi.jr.se.Service {
        public LocationReport createLocationReport();
        public ExtendedLocationReport createExtendedLocationReport();
        public PeriodicLocationReporting createPeriodicLocationReporting();
}
```

Child Interface:

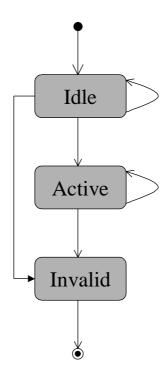
```
package org.csapi.jr.se.mm.ul;
public interface LocationReport extends org.csapi.jr.se.Activity {
         public void addLocationReportListener(LocationReportListener listener)
         public void removeLocationReportListener(LocationReportListener listener)
         public void locationReportReq(Address[] users) throws ...
}
```

Listener Interface:

```
package org.csapi.jr.se.mm.ul;
public interface LocationReportListener extends java.util.EventListener {
         public void onLocationReportResEvent(LocationReportResEvent event);
         public void onLocationReportErrEvent(LocationReportErrEvent event);
}
```

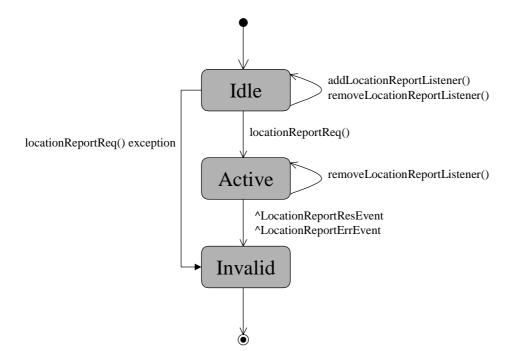
Event classes:

The Finite State Model for the Activity interface is given below:

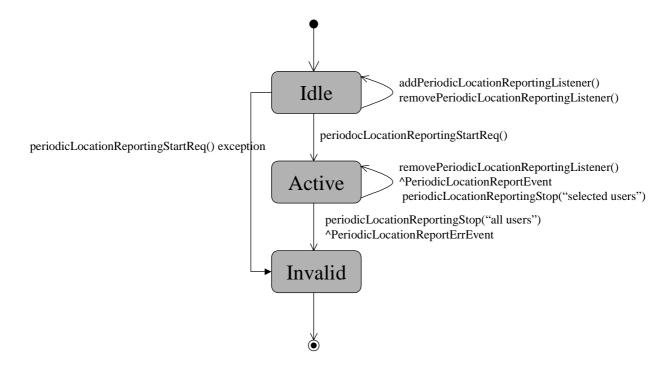


This interface specifies an activity, which might be provided by a service. An activity has three states: "idle", "active" and "invalid". The initial state is "idle" and here the listeners should be registered. It performs in the "active" state. It enters the "invalid" state when it has fulfilled its task or a fatal error occurred. In special cases state transition from "idle" to "invalid" is possible.

An example activity interface FSM is given below for a single activity request with a single response:



An example activity interface FSM is given below for a single activity request with repeating responses:



C.4.9 Callback Rule

The UML callback design pattern for all callbacks that return a type is represented in $Java^{TM}$ with the callback design pattern. The UML callback design pattern for all callbacks that return void is represented in $Java^{TM}$ with the event listener design pattern.

The UML client-to-service interfaces with the IpAppXxxx naming convention are represented in $Java^{TM}$ with the XxxxListener naming convention.

The IpService.setCallback method can be deleted; the interfaces that inherited the setCallback method now have associated addXxxxListener and removeXxxxListener methods. According to the *TpSessionID* mapping, IpService.setCallbackWithSessionID() method is deleted.

The XxxxListener listener interfaces will extend java.util.EventListener. The asynchronous methods of previously named IpAppXxxx, typically labelled yyyyYyyyRes and yyyyYyyygErr but also yyyyYyyy, will be renamed onYyyyYyyyRes and onYyyyYyyyErr but also onYyyyYyyy. Each method will have an event parameter, typically labelled YyyyYyyyResEvent and YyyyYyyyErrEvent, but also YyyyYyyyEvent. Events will be classes that extend java.util.EventObject and contain a private constructor (with multiple parameters – one per class carried by the event) and a number of public getter methods (one per "gettable" class carried by the event). Events are read-only and serializable.

Example 26:

Listener Interface:

```
package org.csapi.jr.se.cc.mpccs;

MultiPartyCallListener extends java.util.EventListener{

public void onGetInfoResEvent(GetInfoResEvent event)
public void onGetInfoErrEvent(GetInfoErrEvent event)
public void onSuperviseResEvent(SuperviseResEvent event)
public void onSuperviseErrEvent(SuperviseErrEvent event)
public void onCallEndedEvent(CallEndedEvent event)
public void onCreateAndRouteCallLegErrEvent(CreateAndRouteCallLegErrEvent event)
}
```

MuliPartyCall Interface additional methods:

```
public void addMultiPartyCallListener(MultiPartyCallListener multiPartyCallListener);
public void removeMultiPartyCallListener(MultiPartyCallListener multiPartyCallListener);
```

C.4.10 Factory Rule

The following Factory class allows applications to obtain proprietary peer API objects. The term "peer" is JavaTM nomenclature for a particular platform-specific implementation of a JavaTM interface.

Example 27:

```
package org.csapi.jr.se.fw;
import org.csapi.jr.se.PeerUnavailableException;
import org.csapi.jr.se.InvalidArgumentException;
import org.csapi.jr.se.ResourcesUnavailableException;
import org.csapi.jr.se.fw.access.tsm.Initial;
import java.util.*;
public class InitialFactory {
       private static InitialFactory myFactory;
        private static String className = null;
                                     = "en";
        private static String lang
        private static String cntry
                                       = "US";
        private InitialFactory() {
       public synchronized Initial createInitial(String initialPeerReference) throws
PeerUnavailableException, ResourcesUnavailableException, InvalidArgumentException {
            Locale currentLocale;
            ResourceBundle messages;
            String tryMessage;
                currentLocale = new Locale(lang, cntry);
                messages = ResourceBundle.getBundle("InitialFactoryBundle", currentLocale);
                // Validate all used values before using them later
                // avoiding error text exception to hide the real exception
                tryMessage = messages.getString("InitialPeerReferenceNull");
```

}

tryMessage = messages.getString("InitialInstFailure");

```
tryMessage = message.getString("DestroyInitialFailure");
    catch (Exception e) {
        throw new ResourcesUnavailableException ("Localisation failed to be initialized");
    if (initialPeerReference == null) {
        String errmsg = messages.getString("InitialPeerReferenceNull");
        throw new InvalidArgumentException (errmsg);
    }
    try {
        Class c = Class.forName (getImplementationClassName ());
        if(initialPeerReference.equals("")){
            // Creates a new instance of the Object class
            // using default constructor
            return (Initial)c.newInstance ();
        Class[] paramTypes = {initialPeerReference.getClass()};
        java.lang.reflect.Constructor ctor =
        c.getConstructor(paramTypes);
        Object[] params = {initialPeerReference};
        return (Initial) ctor.newInstance(params);
    } catch (Exception e) {
        String errmsg = messages.getString("InitialInstFailure");
        throw new PeerUnavailableException (errmsg);
}
public synchronized static InitialFactory getInstance() {
   if (myFactory == null) {
        myFactory = new InitialFactory ();
    return myFactory;
public String getImplementationClassName () {
   return className;
public static void setImplementationClassName (String className) {
    this.className = className;
public synchronized static void setLocale(String language, String country) {
    if (langauage == null) {
        lang = "en";
    }
    else {
        lang = language;
    if (country == null) {
        cntry = "US";
    else {
       cntry = country;
    }
}
public void destroyInitial(Initial initialInstance) {
    if (initialInstance == null) {
        return;
    try {
        delete initialInstance;
    } catch (Exception e) {
        String errmsg = messages.getString("DestroyInitialFailure");
        throw new RuntimeException(errmsg);
}
```

C.4.11 J2SE™ Specific Exceptions

Exceptions in this section are only applicable within a J2SETM environment.

C.4.11.1 PeerUnavailableException

PeerUnavailableException indicates failure to access an implementation of the Initial interface.

Example 28:

```
public class PeerUnavailableException extends java.lang.Exception {
    private Throwable _cause = null;
    public PeerUnavailableException () {
        super();
    }

    public PeerUnavailableException (String message) {
        super(message);
    }

    public PeerUnavailableException (String message, Throwable cause) {
        super(message);
        _cause = cause;
    }

    public PeerUnavailableException (Throwable cause) {
        _cause = cause;
    }

    public Throwable getCause() {
        return _cause;
    }
}
```

C.4.11.2 IllegalStateException

IllegalStateException exception signals that a method has been invoked at an illegal or inappropriate time.

Example 29:

```
package org.csapi.jr.se;
public class IllegalStateException extends java.lang.Exception {
        private int _state;
        private java.lang.Object _object;
        public IllegalStateException(Object object, int state) {
            super();
            _object = object;
            _state = state;
        public Illegal StateException(Object object, int state, String s) {
           super(s);
            _object = object;
            _state = state;
       public Object getObject() {
           return _object;
       public int getState() {
           return _state;
}
```

C.4.12 User Interaction Specific Rules

C.4.12.1 Interfaces representing UML IpUI and IpUICall Rule

The following mappings take account of the fact that when the TpAssignmentID rule is applied the JavaTM interfaces representing UML IpUICall does not extend the JavaTM interfaces representing UML IpUI.

JavaTM UIGeneric replaces the UML IpUI. Methods common to both the JavaTM UIGeneric and JavaTM UICall are pulled up into a super-interface called UI. UML IpAppUI and IpAppUiCall interfaces are replaced by a UIListener interface.

C.4.12.2 Naming Collisions of GUI and CUI Activities Rule

Naming collisions that arise through GUI and CUI activities e.g. XXX, having the same name will be dealt with by prefixing the Call Related UI activity by "CallRelated". Methods to create the activity will become createCallRelatedXXX().

C.5 J2EE™ Specific Conventions

J2EETM supports both remote and local interfaces.

C.5.1 Void

C.5.2 Remote Interface Definitions

C.5.2.1 IpInterface

This interface implements java.io. Serializable. Since it is the root interface for all other interfaces, this makes all defined interfaces serializable.

Example 31:

public interface IpInterface extends java.io.Serializable

C.5.2.2 Methods for Remote Interfaces

A public method is defined within a remote interface for each method defined in the specification, with zero or one output specified as the return value, and all other parameters listed without any input marker. Each method will return java.rmi.RemoteException in addition to other exceptions, if any.

Example 32:

```
public void deassignCall (int callSessionID) throws java.rmi.RemoteException,
org.csapi.jr.ee.TpCommonException, org.csapi.jr.ee.InvalidSessionIdException;
```

C.5.3 Local Interface Definitions

C.5.3.1 Methods for Local Interfaces

A public method is defined within a local interface for each method defined in the specification, with zero or one output specified as the return value, and all other parameters listed without any input marker.

Example 33:

public void deassignCall (int callSessionID) throws org.csapi.jr.ee.TpCommonExceptions, org.csapi.jr.ee.InvalidSessionIdException;

C.5.4 Multi Party Call Control Specific Rules

The Multi Party Call Control Manager interface has specific JavaTM Realisation considerations.

C.5.4.1 IpCallLeg and IpAppCallLeg method name conflicts

Some method names within the IpAppCallLeg interface have the same names as methods in the IpAppMultiPartyCall interface. These method names conflict when both interfaces are implemented on the same object within an RMI/IIOP or CORBA environment.

For the method names that are the same in both IpMultiPartyCall and IpCallLeg interfaces or IpAppMultiPartyCall and IpAppCallLeg, the call leg related method names are modified to include "CallLeg" as part of the method name to avoid name conflicts. The following method names result:

| IpCallLeg Method Name | Realisation Method Name | | |
|-----------------------|-------------------------|--|--|
| getInfoReq | getCallLegInfoReq | | |
| superviseReq | superviseCallLegReq | | |

Table 1: IpCallLeg method name modifications

| IpAppCallLeg Method Name | Realisation Method Name |
|--------------------------|-------------------------|
| getInfoRes | getCallLegInfoRes |
| getInfoErr | getCallLegInfoErr |
| superviseRes | superviseCallLegRes |
| superviseErr | superviseCallLegErr |

Table 2: IpAppCallLeg method name modifications

Annex D (informative): Change history

| | Change history | | | | | | |
|----------|----------------|-----------|-----|-----|--|-------|-------|
| Date | TSG # | TSG Doc. | CR | Rev | Subject/Comment | Old | New |
| Mar 2001 | CN_11 | NP-010134 | 047 | | CR 29.198: for moving TS 29.198 from R99 to Rel-4 (N5-010158) | 3.2.0 | 4.0.0 |
| Jun 2001 | CN_12 | NP-010330 | 001 | | Corrections to OSA API Rel4 (Correction to IDL namespace to align | 4.0.0 | 4.1.0 |
| | | | | | with that of ETSI and Parlay equivalent APIs: Change | | |
| | | | | | org.open_service_access root namespace to org.csapi) (N5-010267) | | |
| Sep 2001 | CN_13 | NP-010464 | | | Changing references to JAIN | 4.1.0 | 4.2.0 |
| Dec 2001 | CN_14 | NP-010594 | | | Replace Out Parameters with Return Types | 4.2.0 | 4.3.0 |
| Dec 2001 | CN_14 | NP-010594 | 004 | | Remove the perception that the OSA API only uses CORBA for its | 4.2.0 | 4.3.0 |
| | | | | | transport mechanism | | |
| Mar 2002 | | | | | Editorial update (no CR) following Hong Kong CN5#16 | 4.3.0 | 4.3.1 |
| Jun 2002 | CN_16 | NP-020181 | | | Addition of support for Java API technology realisation | 4.3.1 | 5.0.0 |
| Jun 2002 | CN_16 | NP-020182 | | | Addition of support for WSDL realisation | 4.3.1 | 5.0.0 |
| Jun 2002 | CN_16 | NP-020184 | | | Adding the full naming convention for exceptions | 4.3.1 | 5.0.0 |
| Jun 2002 | CN_16 | NP-020184 | | | Correction of References in OSA specifications | 4.3.1 | 5.0.0 |
| Jun 2002 | CN_16 | NP-020184 | 009 | | Addition of text describing the technology realisations of the Parlay/OSA specification | 4.3.1 | 5.0.0 |
| Sep 2002 | CN_17 | NP-020427 | 010 | | Addition to ObjectRef description in WSDL Mapping Rules | 5.0.0 | 5.1.0 |
| Sep 2002 | CN_17 | NP-020427 | 011 | | Addition of sequence tag to Choice types | 5.0.0 | 5.1.0 |
| Sep 2002 | CN_17 | NP-020427 | 012 | | Replace all occurrences of the xsd:anyURI type to xsd:string | 5.0.0 | 5.1.0 |
| Sep 2002 | CN_17 | NP-020427 | 013 | | Correction to Namespace mapping in WSDL Mapping Rules | 5.0.0 | 5.1.0 |
| Sep 2002 | CN_17 | NP-020427 | 014 | | Correction to xmlns:wsdl Namespace | 5.0.0 | 5.1.0 |
| Sep 2002 | CN_17 | NP-020427 | 015 | | Prepend class name to <message> name.</message> | 5.0.0 | 5.1.0 |
| Sep 2002 | CN_17 | NP-020427 | 016 | | Correction to void return types in WSDL Mapping Rules | 5.0.0 | 5.1.0 |
| Sep 2002 | CN_17 | NP-020427 | 017 | | Add missing CORBA realization rules in Part 1 | 5.0.0 | 5.1.0 |
| Sep 2002 | CN_17 | NP-020427 | 018 | | Add general introduction to the OSA APIs in Part 1 | 5.0.0 | 5.1.0 |
| Sep 2002 | CN_17 | NP-020395 | 020 | | Add text to clarify relationship between 3GPP and ETSI/Parlay OSA specifications | 5.0.0 | 5.1.0 |
| Mar 2003 | CN_19 | | | | Editorial update (no CR) following Bangkok CN5#22 (Introduction, Reference Titles) | 5.1.0 | 5.1.1 |
| Jun 2003 | CN_20 | NP-030298 | 022 | 1 | Removal of un-used references | 5.1.1 | 5.2.0 |
| Jun 2003 | CN 20 | NP-030239 | 023 | | Correction to Java Realisation Annex | 5.1.1 | 5.2.0 |
| Sep 2003 | CN 21 | NP-030352 | | | Correction to Java Realisation Annex | 5.2.0 | 5.3.0 |
| Dec 2003 | CN 22 | NP-030547 | | | Add Java Realization rules to solve MPCC name conflicts | 5.3.0 | 5.4.0 |
| Dec 2003 | CN 22 | NP-030547 | 026 | | Correction to Java Realisation Rulebook | 5.3.0 | 5.4.0 |
| Apr 2004 | _ | NP-040154 | | | Correct Java Code to conform with Java Rulebook in TS 29.198-01 and to remove errors | 5.4.0 | 5.5.0 |
| Jun 2004 | CN_24 | NP-040260 | 029 | | Correct Java Rulebook to support API design pattern introduced by IPAM SCS | 5.5.0 | 5.6.0 |
| Jun 2004 | CN_24 | NP-040260 | 032 | | Correct Java Rulebook to conform to Java accepted standards | 5.5.0 | 5.6.0 |
| Jun 2004 | CN_24 | NP-040262 | | 1 | Correct Java Rulebook | 5.5.0 | 5.6.0 |
| Sep 2004 | CN_25 | NP-040355 | | | Remove J2EE rule on generation of Serialization UID rule | 5.6.0 | 5.7.0 |
| Dec 2004 | CN_26 | NP-040485 | | | Removal of OSA API SCFs description in W3C WSDL | 5.7.0 | 5.8.0 |
| Dec 2004 | | | | | Added missing code attachments | 5.8.0 | 5.8.1 |
| | | | | | 3 | 1 | 1 |

History

| Document history | | | | |
|------------------|----------------|-------------------------|--|--|
| V5.0.0 | June 2002 | Publication | | |
| V5.1.0 | September 2002 | Publication (Withdrawn) | | |
| V5.1.1 | March 2003 | Publication | | |
| V5.2.0 | June 2003 | Publication | | |
| V5.3.0 | September 2003 | Publication | | |
| V5.4.0 | December 2003 | Publication | | |
| V5.5.0 | April 2004 | Publication | | |
| V5.6.0 | August 2004 | Publication | | |
| V5.7.0 | September 2004 | Publication | | |
| V5.8.0 | December 2004 | Publication (Withdrawn) | | |
| V5.8.1 | December 2004 | Publication | | |