ETSI TS 128 675 V17.0.0 (2022-04)



Universal Mobile Telecommunications System (UMTS); LTE;

Telecommunication management;
Home enhanced Node B (HeNB) Subsystem (HeNS)
Network Resource Model (NRM)
Integration Reference Point (IRP);
Information Service (IS)
(3GPP TS 28.675 version 17.0.0 Release 17)



Reference RTS/TSGS-0528675vh00 Keywords LTE,UMTS

ETSI

650 Route des Lucioles F-06921 Sophia Antipolis Cedex - FRANCE

Tel.: +33 4 92 94 42 00 Fax: +33 4 93 65 47 16

Siret N° 348 623 562 00017 - APE 7112B Association à but non lucratif enregistrée à la Sous-Préfecture de Grasse (06) N° w061004871

Important notice

The present document can be downloaded from: http://www.etsi.org/standards-search

The present document may be made available in electronic versions and/or in print. The content of any electronic and/or print versions of the present document shall not be modified without the prior written authorization of ETSI. In case of any existing or perceived difference in contents between such versions and/or in print, the prevailing version of an ETSI deliverable is the one made publicly available in PDF format at www.etsi.org/deliver.

Users of the present document should be aware that the document may be subject to revision or change of status.

Information on the current status of this and other ETSI documents is available at https://portal.etsi.org/TB/ETSIDeliverableStatus.aspx

If you find errors in the present document, please send your comment to one of the following services: https://portal.etsi.org/People/CommiteeSupportStaff.aspx

If you find a security vulnerability in the present document, please report it through our Coordinated Vulnerability Disclosure Program:

https://www.etsi.org/standards/coordinated-vulnerability-disclosure

Notice of disclaimer & limitation of liability

The information provided in the present deliverable is directed solely to professionals who have the appropriate degree of experience to understand and interpret its content in accordance with generally accepted engineering or other professional standard and applicable regulations.

No recommendation as to products and services or vendors is made or should be implied.

No representation or warranty is made that this deliverable is technically accurate or sufficient or conforms to any law and/or governmental rule and/or regulation and further, no representation or warranty is made of merchantability or fitness for any particular purpose or against infringement of intellectual property rights.

In no event shall ETSI be held liable for loss of profits or any other incidental or consequential damages.

Any software contained in this deliverable is provided "AS IS" with no warranties, express or implied, including but not limited to, the warranties of merchantability, fitness for a particular purpose and non-infringement of intellectual property rights and ETSI shall not be held liable in any event for any damages whatsoever (including, without limitation, damages for loss of profits, business interruption, loss of information, or any other pecuniary loss) arising out of or related to the use of or inability to use the software.

Copyright Notification

No part may be reproduced or utilized in any form or by any means, electronic or mechanical, including photocopying and microfilm except as authorized by written permission of ETSI.

The content of the PDF version shall not be modified without the written authorization of ETSI.

The copyright and the foregoing restriction extend to reproduction in all media.

© ETSI 2022. All rights reserved.

Intellectual Property Rights

Essential patents

IPRs essential or potentially essential to normative deliverables may have been declared to ETSI. The declarations pertaining to these essential IPRs, if any, are publicly available for **ETSI members and non-members**, and can be found in ETSI SR 000 314: "Intellectual Property Rights (IPRs); Essential, or potentially Essential, IPRs notified to ETSI in respect of ETSI standards", which is available from the ETSI Secretariat. Latest updates are available on the ETSI Web server (https://ipr.etsi.org/).

Pursuant to the ETSI Directives including the ETSI IPR Policy, no investigation regarding the essentiality of IPRs, including IPR searches, has been carried out by ETSI. No guarantee can be given as to the existence of other IPRs not referenced in ETSI SR 000 314 (or the updates on the ETSI Web server) which are, or may be, or may become, essential to the present document.

Trademarks

The present document may include trademarks and/or tradenames which are asserted and/or registered by their owners. ETSI claims no ownership of these except for any which are indicated as being the property of ETSI, and conveys no right to use or reproduce any trademark and/or tradename. Mention of those trademarks in the present document does not constitute an endorsement by ETSI of products, services or organizations associated with those trademarks.

DECTTM, **PLUGTESTS**TM, **UMTS**TM and the ETSI logo are trademarks of ETSI registered for the benefit of its Members. **3GPP**TM and **LTE**TM are trademarks of ETSI registered for the benefit of its Members and of the 3GPP Organizational Partners. **oneM2M**TM logo is a trademark of ETSI registered for the benefit of its Members and of the oneM2M Partners. **GSM**[®] and the GSM logo are trademarks registered and owned by the GSM Association.

Legal Notice

This Technical Specification (TS) has been produced by ETSI 3rd Generation Partnership Project (3GPP).

The present document may refer to technical specifications or reports using their 3GPP identities. These shall be interpreted as being references to the corresponding ETSI deliverables.

The cross reference between 3GPP and ETSI identities can be found under http://webapp.etsi.org/key/queryform.asp.

Modal verbs terminology

In the present document "shall", "shall not", "should", "should not", "may", "need not", "will", "will not", "can" and "cannot" are to be interpreted as described in clause 3.2 of the <u>ETSI Drafting Rules</u> (Verbal forms for the expression of provisions).

"must" and "must not" are NOT allowed in ETSI deliverables except when used in direct citation.

Contents

Intelle	ectual Property Rights	2
Legal	Notice	2
Moda	l verbs terminology	2
Forew	vord	4
Introd	luction	4
1	Scope	5
2	References	5
3	Definitions and abbreviations.	6
3.1	Definitions	
3.2	Abbreviations	
4	Model	
4.1	Imported information entities and local labels	
4.2	Class diagram	
4.2.1	Relationships	
4.2.2	Inheritance	
4.3	Class definitions	
4.3.1	HeNBGWFunction	
4.3.1.1		
4.3.1.2		
4.3.1.3		
4.3.2	HeMSFunction	
4.3.2.1		
4.3.2.2		
4.3.2.3		
4.3.3	HeNBProfile	
4.3.3.1	Definition	10
4.3.3.2	2 Attributes	10
4.3.3.3	Notifications	10
4.3.4	HeNB	10
4.3.4.1	Definition	10
4.3.4.2	2 Attributes	11
4.3.4.3	Notifications	11
4.4	Attribute definitions	12
4.4.1	Attribute Properties	12
4.4.2	Constraints	14
4.5	Common Notifications	14
4.5.1	Alarm notifications	
4.5.2	Configuration notifications	14
Anne	x A (informative): Change history	15
Histor	ry	

Foreword

This Technical Report has been produced by the 3rd Generation Partnership Project (3GPP).

The contents of the present document are subject to continuing work within the TSG and may change following formal TSG approval. Should the TSG modify the contents of the present document, it will be re-released by the TSG with an identifying change of release date and an increase in version number as follows:

Version x.y.z

where:

- x the first digit:
 - 1 presented to TSG for information;
 - 2 presented to TSG for approval;
 - 3 or greater indicates TSG approved document under change control.
- y the second digit is incremented for all changes of substance, i.e. technical enhancements, corrections, updates, etc.
- z the third digit is incremented when editorial only changes have been incorporated in the document.

Introduction

The present document is part of a TS-family covering the 3rd Generation Partnership Project Technical Specification Group Services and System Aspects, Telecommunication Management; as identified below:

- 28.674: Telecommunication management; Home eNode B Subsystem (HeNS) Network Resource Model (NRM) Integration Reference Point (IRP): Requirements.
- 28.675.: Telecommunication management; Home eNode B Subsystem (HeNS) Network Resource Model (NRM) Integration Reference Point (IRP): Information Service (IS).
- 28.676: Telecommunication management; Home enhanced Node B Subsystem (HeNS) Network Resource Model (NRM) Integration Reference Point (IRP); Solution Set (SS) definitions.

1 Scope

The present document specifies the Home enhanced Node B (HeNB) Subsystem (HeNS) Network Resource Model (NRM) IRP that can be communicated between an IRPAgent and an IRPManager for telecommunication network management purposes, including management of converged networks.

This document specifies the semantics and behaviour of information object class attributes and relations visible across the reference point in a protocol and technology neutral way. It does not define their syntax and encoding.

In order to access the information defined by this NRM, an IRP IS is needed, such as the Basic CM IRP IS (3GPP TS 32.602 [6]) or the Bulk CM IRP IS (3GPP TS 32.612 [7]). However, which IS that is applicable is outside the scope of the present document.

2 References

[12]

The following documents contain provisions which, through reference in this text, constitute provisions of the present document.

- References are either specific (identified by date of publication, edition number, version number, etc.) or non-specific.
- For a specific reference, subsequent revisions do not apply.
- For a non-specific reference, the latest version applies. In the case of a reference to a 3GPP document (including a GSM document), a non-specific reference implicitly refers to the latest version of that document *in the same Release as the present document*.

Reieuse us ii	te present wocument.
[1]	3GPP TR 21.905: "Vocabulary for 3GPP Specifications".
[2]	3GPP TS 32.101: "Telecommunication management; Principles and high level requirements".
[3]	3GPP TS 32.102: "Telecommunication management; Architecture".
[4]	3GPP TS 32.600: "Telecommunication management; Configuration Management (CM); Concept and high-level requirements".
[5]	3GPP TS 28.622: "Telecommunication Telecommunication management;; Generic Network Resource Model (NRMs) Integration Reference Point (IRP):Information Service" (IS)"
[6]	3GPP TS 32.602: "Telecommunication management; Configuration Management (CM); Basic Configuration Management Integration Reference Point (IRP): Information Service (IS)".
[7]	3GPP TS 32.612: "Telecommunication management; Configuration Management (CM); Bulk CM Integration Reference Point (IRP): Information Service (IS)".
[8]	3GPP TS 28.702: "Telecommunication management; Core Network Resource Model (NRM) Integration Reference Point (IRP); Information Service (IS)"
[9]	3GPP TS 36.300: "Evolved Universal Terrestrial Radio Access (E-UTRA), Evolved Universal Terrestrial Radio Access Network (E-UTRAN); Overall description; stage 2"
[10]	3GPP TS 32.593: "Home eNode B (HeNB) Operations, Administration, Maintenance and Provisioning (OAM&P); Procedure flows for Type 1 Interface HeNB to HeNB Management System (HeMS)"
[11]	3GPP TS 32.300: "Telecommunication management; Configuration Management (CM); Name convention for Managed Objects"

Integration Reference Point (IRP): Information Service (IS)".

3GPP TS 32.111-2: "Telecommunication management; Fault Management; Part 2: Alarm

[13]	3GPP TS 28.708: "Telecommunication management; Evolved Packet Core (EPC) Network Resource Model (NRM) Integration Reference Point (IRP): Information Service (IS)".
[14]	3GPP TS 28.672: "Telecommunication management; Home Node B Subsystem (HNS) Network Resource Model (NRM) Integration Reference Point (IRP); Information Service (IS)".
[15]	3GPP TS 28.652: "UTRAN Network Resource Model (NRM) Integration Reference Point (IRP): Information Service (IS)".
[16]	3GPP TS 32.111-2: "Telecommunication management; Fault Management; Part 2: Alarm Integration Reference Point (IRP): Information Service (IS)".
[17]	3GPP TS 32.302: "Telecommunication management; Configuration Management (CM); Notification Integration Reference Point (IRP): Information Service (IS)".
[18]	TR-196, "Femto Access Point Device Data Model", Broadband Forum, 2009, http://broadbandforum.org/technical/download/TR-196.pdf.

3 Definitions and abbreviations

3.1 Definitions

For the purposes of the present document, the following definitions and abbreviations apply. For definitions and abbreviations not found here, please refer to to 3GPP TS 32.101 [2], 3GPP TS 32.102 [3] and 3GPP TS 32.600 [5].

Association: See definition in TS 28.622 [6].

Management Information Model (MIM): also referred to as NRM - see the definition below.

Network Resource Model (NRM): See definition in TS 28.622 [6].

3.2 Abbreviations

For the purposes of the present document, the following abbreviations apply:

GW Gateway

HeNB Home enhanced Node B

HeNS Home enhanced Node B Subsystem

IOCs Information Object Classes

4 Model

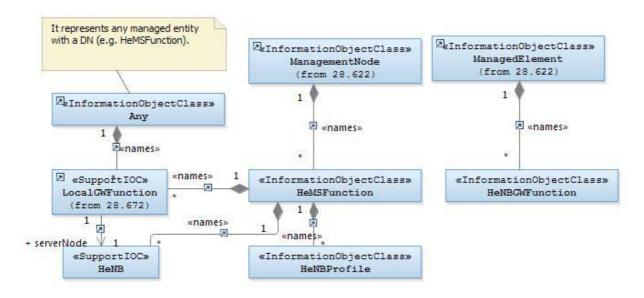
4.1 Imported information entities and local labels

Label reference	Local label
3GPP TS 28.622 [5], IOC, ManagedElement	ManagedElement
3GPP TS 28.622 [5], IOC, ManagedFunction	ManagedFunction
3GPP TS 28.622 [5], IOC, MeContext	MeContext
3GPP TS 28.622 [5], IOC, SubNetwork	SubNetwork
3GPP TS 28.622 [5], IOC, Top	Top
3GPP TS 28.622 [5], IOC, VsDataContainer	VsDataContainer
3GPP TS 28.622 [5], IOC, ManagementNode	ManagementNode
3GPP TS 28.708 [13], IOC, EP_RP_EPS	EP_RP_EPS
3GPP TS 28.672 [14], IOC, LocalGWFunction	LocalGWFunction

4.2 Class diagram

4.2.1 Relationships

This clause depicts the set of IOCs that encapsulate information relevant for this service. This clause provides the overview of all information object classes in UML. Subsequent clauses provide more detailed specification of various aspects of these information object classes.



NOTE 1: The listed cardinality numbers, in particular the use of cardinality number zero, do not represent transient states. The transient state is considered an inherent property of all IOC instances and therefore there is no need to represent them by individual IOC cardinality numbers.

Figure 4.2.1-1 HeNS NRM Containment/Naming

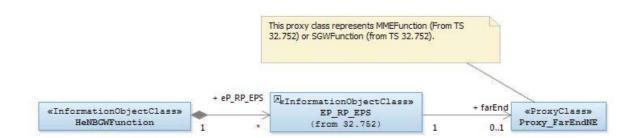
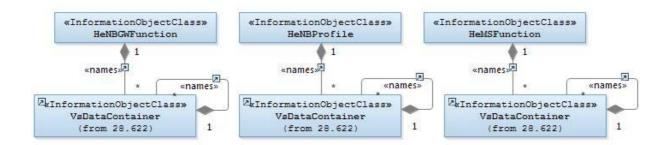


Figure 4.2.1-2 HeNS NRM Containment/Naming



- NOTE 1: The listed cardinality numbers, in particular the use of cardinality number zero, do not represent transient states. The transient state is considered an inherent property of all IOC instances and therefore there is no need to represent them by individual IOC cardinality numbers.
- NOTE 2: Each instance of the VsDataContainer shall only be contained under one IOC. The VsDataContainer can be contained under IOCs defined in other NRMs.

Figure 4.2.1-3: VsDataContainer Containment/Naming

The VsDataContainer is only used for the Bulk CM IRP.

Each IOC is identified with a Distinguished Name (DN) according to 3GPP TS 32.300 [11] that expresses its containment

4.2.2 Inheritance

This clause depicts the inheritance relationships that exist between IOCs.

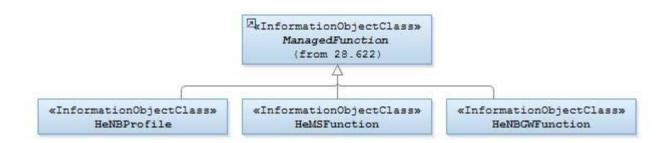


Figure 4.2.2-1: HeNS NRM Inheritance Hierarchy

4.3 Class definitions

4.3.1 HeNBGWFunction

4.3.1.1 Definition

This IOC represents HeNB GW functionality. For more information about the HeNB GW, see 3GPP TS 36.300[9]

4.3.1.2 Attributes

Attribute name	Support Qualifier	isReadable	isWritable	isInvariant	isNotifyable
henbGwId	M	M	-	-	M
iPConfigInfo	M	M	-	-	М
maxNbrHeNBRegistered	M	M	-	-	М
maxPacketCapability	M	М	-	-	М

4.3.1.3 Notifications

The common notifications defined in clause 4.5 are valid for this class, without exceptions or additions.

4.3.2 HeMSFunction

4.3.2.1 Definition

This IOC represents HeMS functionality. For more information about HeMS, see 3GPP TS 32.593[10].

4.3.2.2 Attributes

None.

4.3.2.3 Notifications

There are no Notifications defined.

4.3.3 HeNBProfile

4.3.3.1 Definition

The HeNBProfile is a representation of information that a) identifies a specific set of HeNB devices and b) the related configuration parameters (and their values) that are required to be configured in those identified HeNB devices during HeNB registration procedure [10].

It contains userLabel, an attribute inherited from ManagedFunction. This is a user friendly label assigned by operator. Examples can be "VIP configuration", "Gold Tier configuration", "device vendor XYZ software version 3.4", "camel", etc.

4.3.3.2 Attributes

Attribute name	Support Qualifier	isReadable	isWritable	isInvariant	isNotifyable
configuration	M	M		-	M
criterion	0	M		-	M

4.3.3.3 Notifications

There are no Notifications defined.

4.3.4 HeNB

4.3.4.1 Definition

This class represents HeNB functionality. For more information about the HeNB, see 3GPP TS 36.300 [9].

The Home eNodeB, represented by the <<SupportIOC>> HeNB, has registered itself with one node represented by HeMSFunction.

4.3.4.2 Attributes

Attribute name	Support Qualifier	isReadable	isWritable	isInvariant	isNotifyable
id	M	-	-	-	М

4.3.4.3 Notifications

The common notifications defined in clause 4.5 are not valid for this class. The set of notifications defined in the following table is valid.

Name	Qualifier	Notes
notifyAckStateChanged	See Alarm IRP (3GPP TS 32.111-2 [12])	
notifyChangedAlarm	See Alarm IRP (3GPP TS 32.111-2 [12])	
notifyClearedAlarm	See Alarm IRP (3GPP TS 32.111-2 [12])	
notifyNewAlarm	See Alarm IRP (3GPP TS 32.111-2 [12])	

4.4 Attribute definitions

4.4.1 Attribute Properties

This table defines the attributes that are present in several Information Object Classes (IOCs) of the present document.

Attribute Name	Documentation and Allowed Values	Properties
id	An attribute whose 'name+value' can be used as an RDN when naming an instance of the IOC. This RDN uniquely identifies the object instance within the scope of its containing (parent) object instance.	type: String multiplicity:1 isOrdered: False isUnique: True defaultValue:None isNullable: False
	allowedValues: format of allowed values to be conformant with TS 32.300[11]	
henbGwId	Unique HeNB GW ID. Ref. 3GPP TS 36.300 [9] specifies that HeNB GW acts as a concentrated node to the existing EPC network using existing S1 interface. allowedValues: see [18]	type: see [18] multiplicity: see [18] isOrdered: see [18] isUnique: see [18] defaultValue: see [18] isNullable: see [18]
iPConfigInfo	The IP address, subnetwork mask, default gateway for HeNB GW. allowedValues: see [18]	type: see [18] multiplicity: see [18] isOrdered: see [18] isUnique: see [18] defaultValue: see [18] isNullable: see [18]
maxNbrHeNBRegister ed	Maximum number of registered HeNB means maximum number of HeNB allowed to be registered. allowedValues: see [18]	type: see [18] multiplicity: see [18] isOrdered: see [18] isUnique: see [18] defaultValue: see [18] isNullable: see [18]
maxPacketCapabilit Y	The HeNB GW's ability of forwarding packets, such as maximum number of forwarded packets per second. allowedValues: see [18]	type: see [18] multiplicity: see [18] isOrdered: see [18] isUnique: see [18] defaultValue: see [18] isNullable: see [18]
farEndNeIpAddr	The IP address(s) of the far end network entity to which the reference point is related. This is an IPv4 or an IPv6 address. allowed Values: see [18]	type: see [18] multiplicity: see [18] isOrdered: see [18] isUnique: see [18] defaultValue: see [18] isNullable: see [18]
configuration	It is a location of a data set. The data set is a set of HeNB attributes (with values) needed to be loaded into the HeNB. The data set does not contain all configuration data needed for a device to operate. Some configuration parameters are autonomously and dynamically calculated by the serving HeMS. allowedValues: see [18]	type: see [18] multiplicity: see [18] isOrdered: see [18] isUnique: see [18] defaultValue: see [18] isNullable: see [18]

criterion	It is a criterion that determines if a HeNB should or should not be loaded with a particular configuration. The syntax and semantics of criterion is vendor-specific. Example 1: The syntax and semantics can be "If the HeNB ID range is between ABC and DEF then APPLY the related configuration". Example 2: The syntax is a list of strings where each string is a "attribute == value" pair. An attribute represents a TR-196 parameter. Its value is the corresponding attribute value. The semantics is "if all pairs found in criterion are also found in the home devices, then the determination is positive in that the home device should be loaded with information of the data set identified by configuration; else not".	type: see [18] multiplicity: see [18] isOrdered: see [18] isUnique: see [18] defaultValue: see [18] isNullable: see [18]
	allowedValues: see [18]	

4.4.2 Constraints

None.

4.5 Common Notifications

4.5.1 Alarm notifications

This subclause presents a list of notifications, defined in [16], that IRPManager can receive. The notification header attribute objectClass/objectInstance, defined in [17], would capture the DN of an instance of an IOC defined in this IRP specification.

Name	Qualifier	Notes
notifyAckStateChanged	See Alarm IRP (3GPP TS 32.111-2 [12])	
notifyAttributeValueChange	0	
notifyChangedAlarm	See Alarm IRP (3GPP TS 32.111-2 [12])	
notifyClearedAlarm	See Alarm IRP (3GPP TS 32.111-2 [12])	
notifyNewAlarm	See Alarm IRP (3GPP TS 32.111-2 [12])	
notifyObjectCreation	0	
notifyObjectDeletion	0	
notifyComments	See Alarm IRP (3GPP TS 32.111-2 [12])	

4.5.2 Configuration notifications

None.

Annex A (informative): Change history

	Change history								
Date	Date TSG # TSG CR Rev Subject/Comment Cat		Cat	Old	New				
		Doc.							
2014-06	SA#64	SP-	001	-	remove the feature support statements	F	11.0.0	11.1.0	
		140360							
2014-10	-	-	-	-	Update to Rel-12 version (MCC)		11.1.0	12.0.0	
2016-01	-	-	-	-	Update to Rel-13 version (MCC)		12.0.0	13.0.0	
2017-03	SA#75	-	-	-	Promotion to Release 14 without technical change		13.0.0	14.0.0	

Change history								
Date	Meeting	TDoc	CR	Rev	Cat	Subject/Comment	New version	
2018-06						Update to Rel-15 version (MCC)	15.0.0	
2020-07	-	-	-	-	-	Update to Rel-16 version (MCC)	16.0.0	
2022-03	-	-	-	-	-	Update to Rel-17 version (MCC)	17.0.0	

History

Document history							
V17.0.0	April 2022	Publication					