ETSI TS 128 622 V17.4.1 (2023-01)



Universal Mobile Telecommunications System (UMTS); LTE; 5G; Telecommunication management; Generic Network Resource Model (NRM) Integration Reference Point (IRP); Information Service (IS) (3GPP TS 28.622 version 17.4.1 Release 17)



Reference RTS/TSGS-0528622vh41

Keywords

5G,LTE,UMTS

ETSI

650 Route des Lucioles F-06921 Sophia Antipolis Cedex - FRANCE

Tel.: +33 4 92 94 42 00 Fax: +33 4 93 65 47 16

Siret N° 348 623 562 00017 - APE 7112B Association à but non lucratif enregistrée à la Sous-Préfecture de Grasse (06) N° w061004871

Important notice

The present document can be downloaded from: <u>http://www.etsi.org/standards-search</u>

The present document may be made available in electronic versions and/or in print. The content of any electronic and/or print versions of the present document shall not be modified without the prior written authorization of ETSI. In case of any existing or perceived difference in contents between such versions and/or in print, the prevailing version of an ETSI deliverable is the one made publicly available in PDF format at www.etsi.org/deliver.

Users of the present document should be aware that the document may be subject to revision or change of status. Information on the current status of this and other ETSI documents is available at <u>https://portal.etsi.org/TB/ETSIDeliverableStatus.aspx</u>

If you find errors in the present document, please send your comment to one of the following services: https://portal.etsi.org/People/CommiteeSupportStaff.aspx

If you find a security vulnerability in the present document, please report it through our Coordinated Vulnerability Disclosure Program: https://www.etsi.org/standards/coordinated-vulnerability-disclosure

Notice of disclaimer & limitation of liability

The information provided in the present deliverable is directed solely to professionals who have the appropriate degree of experience to understand and interpret its content in accordance with generally accepted engineering or other professional standard and applicable regulations.

No recommendation as to products and services or vendors is made or should be implied.

No representation or warranty is made that this deliverable is technically accurate or sufficient or conforms to any law and/or governmental rule and/or regulation and further, no representation or warranty is made of merchantability or fitness for any particular purpose or against infringement of intellectual property rights.

In no event shall ETSI be held liable for loss of profits or any other incidental or consequential damages.

Any software contained in this deliverable is provided "AS IS" with no warranties, express or implied, including but not limited to, the warranties of merchantability, fitness for a particular purpose and non-infringement of intellectual property rights and ETSI shall not be held liable in any event for any damages whatsoever (including, without limitation, damages for loss of profits, business interruption, loss of information, or any other pecuniary loss) arising out of or related to the use of or inability to use the software.

Copyright Notification

No part may be reproduced or utilized in any form or by any means, electronic or mechanical, including photocopying and microfilm except as authorized by written permission of ETSI.

The content of the PDF version shall not be modified without the written authorization of ETSI. The copyright and the foregoing restriction extend to reproduction in all media.

> © ETSI 2023. All rights reserved.

Intellectual Property Rights

Essential patents

IPRs essential or potentially essential to normative deliverables may have been declared to ETSI. The declarations pertaining to these essential IPRs, if any, are publicly available for **ETSI members and non-members**, and can be found in ETSI SR 000 314: "Intellectual Property Rights (IPRs); Essential, or potentially Essential, IPRs notified to ETSI in respect of ETSI standards", which is available from the ETSI Secretariat. Latest updates are available on the ETSI Web server (https://ipr.etsi.org/).

Pursuant to the ETSI Directives including the ETSI IPR Policy, no investigation regarding the essentiality of IPRs, including IPR searches, has been carried out by ETSI. No guarantee can be given as to the existence of other IPRs not referenced in ETSI SR 000 314 (or the updates on the ETSI Web server) which are, or may be, or may become, essential to the present document.

Trademarks

The present document may include trademarks and/or tradenames which are asserted and/or registered by their owners. ETSI claims no ownership of these except for any which are indicated as being the property of ETSI, and conveys no right to use or reproduce any trademark and/or tradename. Mention of those trademarks in the present document does not constitute an endorsement by ETSI of products, services or organizations associated with those trademarks.

DECTTM, **PLUGTESTSTM**, **UMTSTM** and the ETSI logo are trademarks of ETSI registered for the benefit of its Members. **3GPPTM** and **LTETM** are trademarks of ETSI registered for the benefit of its Members and of the 3GPP Organizational Partners. **oneM2MTM** logo is a trademark of ETSI registered for the benefit of its Members and of the oneM2M Partners. **GSM**[®] and the GSM logo are trademarks registered and owned by the GSM Association.

Legal Notice

This Technical Specification (TS) has been produced by ETSI 3rd Generation Partnership Project (3GPP).

The present document may refer to technical specifications or reports using their 3GPP identities. These shall be interpreted as being references to the corresponding ETSI deliverables.

The cross reference between 3GPP and ETSI identities can be found under http://webapp.etsi.org/key/queryform.asp.

Modal verbs terminology

In the present document "shall", "shall not", "should", "should not", "may", "need not", "will", "will not", "can" and "cannot" are to be interpreted as described in clause 3.2 of the <u>ETSI Drafting Rules</u> (Verbal forms for the expression of provisions).

"must" and "must not" are NOT allowed in ETSI deliverables except when used in direct citation.

ETSI TS 128 622 V17.4.1 (2023-01)

Contents

Intelle	ectual Property Rights	2
Legal	Notice	2
Modal	l verbs terminology	2
Forew	vord	8
Introd	luction	8
1	Scope	9
2	References	9
3	Definitions and abbreviations	11
3.1	Definitions	
3.2	Abbreviations	
4	Model	13
4.1	Imported information entities and local labels	
4.2	Class diagrams	
4.2.1	Relationships	
4.2.2	Inheritance	
4.3	Class definitions	
4.3.1	Any	
4.3.1.1	Definition	
4.3.1.2	2 Attributes	
4.3.1.3	3 Attribute constraints	
4.3.1.4	Notifications	
4.3.2	IRPAgent	
4.3.2.1		
4.3.2.2		
4.3.2.3		
4.3.2.4		
4.3.2a		
4.3.2a.		
4.3.2a.		
4.3.2a. 4.3.2a.		
4.3.2a. 4.3.3	.4 Notifications ManagedElement	
4.3.3.1	-	
4.3.3.2		
4.3.3.3		
4.3.3.4		
4.3.4	ManagedFunction	
4.3.4.1	-	
4.3.4.2		
4.3.4.3		
4.3.4.4	Notifications	
4.3.5	ManagementNode	
4.3.5.1	Definition	
4.3.5.2		
4.3.5.3		
4.3.5.4		
4.3.6	MeContext	
4.3.6.1		
4.3.6.2		
4.3.6.3		
4.3.6.4		
4.3.7	SubNetwork	

4.3.7.1	Definition	25
4.3.7.1	Attributes	
4.3.7.3	Attribute constraints	
4.3.7.4	Notifications	
4.3.8	ТорХ	
4.3.8.1	Definition	
4.3.8.2	Attributes	
4.3.8.3	Attribute constraints	
4.3.8.4	Notifications	
4.3.9	VsDataContainer	
4.3.9.1	Definition	
4.3.9.2	Attributes	
4.3.9.3	Attribute constraints	
4.3.9.4	Notifications	
4.3.10	Link	
4.3.10.1	Definition	
4.3.10.2	Attributes	
4.3.10.3	Attribute constraints	
4.3.10.4	Notifications	
4.3.11	EP_RP	
4.3.11.1	Definition	
4.3.11.2	Attributes	-
4.3.11.3	Attribute constraints	
4.3.11.4 4.3.12	Notifications Void	
4.3.12		
4.3.15	Void Void	
4.3.14	Void	
4.3.16	ThresholdMonitor	
4.3.16.1	Definition	
4.3.16.2	Attributes	
4.3.16.3	Attribute constraints	
4.3.16.4	Notifications	
4.3.17	ManagedNFService	
4.3.17.1	Definition	
4.3.17.2	Attributes	
4.3.17.3	Attribute constraints	
4.3.17.4	Notifications	
4.3.18	Operation < <datatype>></datatype>	
4.3.18.1	Definition	
4.3.18.2	Attributes	
4.3.18.3	Attribute constraints	
4.3.18.4	Notifications	
4.3.19	SAP < <datatype>></datatype>	
4.3.19.1	Definition	
4.3.19.2	Attributes	
4.3.19.3	Attribute constraints	
4.3.19.4	Notifications	
4.3.20	ManagedEntity < <proxyclass>></proxyclass>	
4.3.20.1 4.3.20.2	Definition Attributes	
4.3.20.2	Attributes	
4.3.20.3	Notifications	
4.3.20.4	HeartbeatControl	
4.3.21.1	Definition	
4.3.21.1	Attributes	
4.3.21.3	Attribute constraints	
4.3.21.4	Notifications	
4.3.22	NtfSubscriptionControl	
4.3.22.1	Definition	
4.3.22.2	Attributes	

4.3.22.3	Attribute constraints	33
4.3.22.4	Notifications	33
4.3.23	Scope < <datatype>></datatype>	33
4.3.23.1	Definition	33
4.3.23.2	Attributes	33
4.3.23.3	Attribute constraints	34
4.3.23.4	Notifications	34
4.3.24	Void	
4.3.25	Void	
4.3.26	AlarmList	
4.3.26.1	Definition	
4.3.26.2	Attributes	
4.3.26.3	Attribute constraints	
4.3.26.4	Notifications	
4.3.27	AlarmRecord < <datatype>></datatype>	
4.3.27.1	Definition	
4.3.27.2	Attributes	
4.3.27.2	Attribute constraints	
4.3.27.3	Notifications	
4.3.27.4	Void	
4.3.29		
4.3.29.1	Definition	
4.3.29.2	Attributes	
4.3.29.3	Attribute constraints	
4.3.29.4	Notifications	
4.3.30	TraceJob	
4.3.30.1	Definition	
4.3.30.2	Attributes	
4.3.30.3	Attribute constraints	
4.3.30.4	Notifications	
4.3.31	PerfMetricJob	
4.3.31.1	Definition	
4.3.31.2	Attributes	
4.3.31.3	Attribute constraints	
4.3.31.4	Notifications	
4.3.32	SupportedPerfMetricGroup < <datatype>></datatype>	
4.3.32.1	Definition	
4.3.32.2	Attributes	45
4.3.32.3	Attribute constraints	45
4.3.32.4	Notifications	46
4.3.33	ReportingCtrl < <choice>></choice>	46
4.3.33.1	Definition	46
4.3.33.2	Attributes	46
4.3.33.3	Attribute constraints	47
4.3.33.4	Notifications	47
4.3.34	ThresholdInfo < <datatype>></datatype>	
4.3.34.1	Definition	
4.3.34.2	Attributes	
4.3.34.3	Attribute constraints.	
4.3.34.4	Notifications	
4.3.35	TraceReference < <datatype>></datatype>	
4.3.35.1	Definition	
4.3.35.2	Attributes	
4.3.36	AreaConfig < <datatype>></datatype>	
4.3.36.1		
	Definition	
4.3.36.2	Attributes	
4.3.37	<pre>FreqInfo <<datatype>></datatype></pre>	
4.3.37.1	Definition	
4.3.37.2	Attributes	
4.3.38	AreaScope < <datatype>></datatype>	
4.3.38.1	Definition	48

4.3.38.2	Attributes	
4.3.39	Tai < <datatype>></datatype>	49
4.3.39.1	Definition	49
4.3.39.2	Attributes	49
4.3.40	MbsfnArea < <datatype>></datatype>	49
4.3.40.1	Definition	
4.3.40.2	Attributes	
4.3.41	MnsRegistry	
4.3.41.1	Definition	
4.3.41.2	Attributes	
4.3.41.3	Attribute constraints	
4.3.41.4	Notifications	
4.3.42	MnsInfo	
4.3.42.1	Definition	
4.3.42.1	Attributes	
4.3.43	ProcessMonitor < <datatype>></datatype>	
4.3.43.1	Definition	
4.3.43.2	Attributes	
4.3.44	Files	
4.3.44.1	Definition	
4.3.44.2	Attributes	
4.3.44.3	Attribute constraints	
4.3.44.4	Notifications	
4.3.45	File	
4.3.45.1	Definition	
4.3.45.2	Attributes	
4.3.45.3	Attribute constraints	
4.3.45.4	Notifications	
4.3.46	FileDownloadJob	
4.3.46.1	Definition	
4.3.46.2	Attributes	55
4.3.46.3	Attribute constraints	
4.3.46.4	Notifications	55
4.3.42.3	Attribute constraints	
4.3.42.4	Notifications	55
4.3.47	ManagementDataCollection	55
4.3.47.1	Definition	55
4.3.47.2	Attributes	56
4.3.47.3	Attribute constraints	56
4.3.47.4	Notifications	56
4.3.48	TimeWindow << <datatype>></datatype>	56
4.3.48.1	Definition	56
4.3.48.2	Attributes	56
4.3.48.3	Attribute constraints	56
4.3.48.4	Notifications	56
4.3.49	NodeFilter < <datatype>></datatype>	56
4.3.49.1	Definition	
4.3.49.2	Attributes	57
4.3.49.3	Attribute constraints	57
4.3.49.4	Notifications	
4.3.50	ManagementData << <choice>></choice>	57
4.3.50.1	Definition	
4.3.50.2	Attributes	
4.3.51	AreaOfInterest < <choice>></choice>	
4.3.51.1	Definition	
4.3.51.2	Attributes	
4.3.51.3	Attribute constraints	
4.3.52	GeoAreaToCellMapping < <datatype>></datatype>	
4.3.52.1	Definition	
4.3.52.2	Attributes	
4.3.53	GeoCoordinate < <datatype>></datatype>	
	Several and states and state	

4.3.53.1	Definition		
 4.3.53.1 Definition			
4.3.53.2 Attributes			
4.3.54.1			
4.3.54.2	Attributes		
4.3.55	ExcessPacketDela	yThresholds < <datatype>></datatype>	59
4.3.55.1	Definition		59
4.3.55.2	Attributes		59
4.3.55.3	Attribute const	raints	59
4.3.55.4	Notifications		59
4.4	Attribute definitions		60
4.4.1	Attribute propertie	s	60
4.4.2	Constraints		85
4.5	Common notifications	5	85
4.5.1	Alarm notification	S	85
4.5.2	Configuration noti	fications	85
4.5.3			
Annex A	(informative):	Alternate class diagram	
Annex B	(informative):	Change history	
History			

Foreword

This Technical Specification has been produced by the 3rd Generation Partnership Project (3GPP).

The contents of the present document are subject to continuing work within the TSG and may change following formal TSG approval. Should the TSG modify the contents of the present document, it will be re-released by the TSG with an identifying change of release date and an increase in version number as follows:

Version x.y.z

where:

- x the first digit:
 - 1 presented to TSG for information;
 - 2 presented to TSG for approval;
 - 3 or greater indicates TSG approved document under change control.
- y the second digit is incremented for all changes of substance, i.e. technical enhancements, corrections, updates, etc.
- z the third digit is incremented when editorial only changes have been incorporated in the document.

Introduction

The present document is part of a TS-family covering the 3rd Generation Partnership Project; Technical Specification Group Services and System Aspects; Telecommunication management; as identified below:

28.621 Generic Network Resource Model (NRM) Integration Reference Point (IRP); Requirements;

28.622 Generic Network Resource Model (NRM) Integration Reference Point (IRP); Information Service (IS);

28.623 Generic Network Resource Model (NRM) Integration Reference Point (IRP); Solution Set (SS) definitions.

The interface Itf-N, defined in 3GPP TS 32.102 [2], is built up by a number of Integration Reference Points (IRPs) and a related Name Convention, which realise the functional capabilities over this interface. The basic structure of the IRPs is defined in 3GPP TS 32.150 [4].

The present document is part of a set that has been developed for converged management solutions.

The present document is part of a set that is used for management and orchestration of 5G networks and network slicing.

1 Scope

The present document specifies the Generic network resource information that can be communicated between an IRPAgent and an IRPManager in the deployment scenarios using IRP framework as defined in TS 32.102 [2], or between an MnS producer and MnS consumer in deployment scenarios using the Service Based Management Architecture (SBMA) as defined in TS 28.533 [32], for telecommunication network management purposes, including management of converged networks and networks that include virtualized network functions.

This document specifies the semantics of information object class attributes and relations visible across the reference point in a protocol and technology neutral way. It does not define their syntax and encoding.

This document supports the Federated Network Information Model (FNIM) concept described in [8] in that the relevant Information Object Class (IOC)s defined in this specification are directly or indirectly inherited from those specified in the Umbrella Information Model (UIM) of [9].

2 References

The following documents contain provisions which, through reference in this text, constitute provisions of the present document.

- References are either specific (identified by date of publication, edition number, version number, etc.) or non-specific.
- For a specific reference, subsequent revisions do not apply.
- For a non-specific reference, the latest version applies. In the case of a reference to a 3GPP document (including a GSM document), a non-specific reference implicitly refers to the latest version of that document *in the same Release as the present document*.
- [1] 3GPP TS 32.101: "Telecommunication management; Principles and high level requirements".
- [2] 3GPP TS 32.102: "Telecommunication management; Architecture".
- [3] 3GPP TS 32.302: "Telecommunication management; Configuration Management (CM); Notification Integration Reference Point (IRP): Information Service (IS)".
- [4] 3GPP TS 32.150: "Telecommunication management; Integration Reference Point (IRP) Concept and Definitions".
- [5] 3GPP TS 23.003: "Technical Specification Group Core Network and Terminals; Numbering, addressing and identification"
- [6] 3GPP TS 32.532: "Telecommunication management; Software Management Integration Reference Point (IRP); Information Service (IS) "
- [7] ITU-T Recommendation X.710 (1991): "Common Management Information Service Definition for CCITT Applications".
- [8] TS 32.107: "Telecommunication management; Fixed Mobile Convergence (FMC) Federated Network Information Model (FNIM)"
- [9] TS 28.620: "Telecommunication management; Fixed Mobile Convergence (FMC) Federated Network Information Model (FNIM) Umbrella Information Model (UIM)"
- [10] TS 32.156: "Telecommunication management; Fixed Mobile Convergence (FMC) Model Repertoire"
- [11] 3GPP TS 32.111-2: "Telecommunication management; Fault Management; Part 2: Alarm Integration Reference Point (IRP): Information Service (IS)".
- [12] 3GPP TS 32.662: "Telecommunication management; Configuration Management (CM); Kernel CM Information Service (IS)".

- [13] 3GPP TS 32.300: "Telecommunication management; Configuration Management (CM); Name convention for Managed Objects".
- [14] 3GPP TS 32.600: "Telecommunication management; Configuration Management (CM); Concept and high-level requirements".
- [15] ETSI GS NFV 003 V1.1.1: "Network Functions Virtualisation (NFV); Terminology for Main Concepts in NFV".
- [16] ETSI GS NFV-IFA 008 v2.1.1: "Network Functions Virtualisation (NFV); Management and Orchestration; Ve-Vnfm reference point Interface and Information Model Specification".
- [17] ETSI GS NFV-IFA 015 v2.1.2: "Network Functions Virtualisation (NFV); Management and Orchestration; Report on NFV Information Model".
- [18] ETSI ES 202 336-12 V1.1.1: "Environmental Engineering (EE); Monitoring and control interface for infrastructure equipment (power, cooling and building environment systems used in telecommunication networks); Part 12: ICT equipment power, energy and environmental parameters monitoring information model".
- [19] ITU-T Recommendation X.731: "Information technology Open Systems Interconnection Systems Management: State management function".
- [20] 3GPP TS 28.552: "Management and orchestration; 5G performance measurements".
- [21] 3GPP TS 28.625: "State Management Data Definition Integration Reference Point (IRP); Information Service (IS) ".
- [22] 3GPP TS 23.501: "System Architecture for the 5G System".
- [23] 3GPP TS 23.502: "Procedures for the 5G System; Stage 2".
- [24] IETF RFC 791: "Internet Protocol".
- [25] IETF RFC 2373: "IP Version 6 Addressing Architecture".
- [26] 3GPP TR 21.905: "Vocabulary for 3GPP Specifications".
- [27] 3GPP TS 28.532: "Management and orchestration; Generic management services".
- [28] 3GPP TS 28.554: "Management and orchestration; 5G end to end Key Performance Indicators (KPI)".
- [29] 3GPP TS 32.421: "Telecommunication management; Subscriber and equipment trace; Trace concepts and requirements".
- [30] 3GPP TS 32.422: "Telecommunication management; Subscriber and equipment trace; Trace control and configuration management".
- [31] ITU-T Recommendation X.733 (02/92): "Information technology Open Systems Interconnection - Systems Management: Alarm reporting function".
- [32] 3GPP TS 28.533: "Management and orchestration; Architecture framework".
- [33] 3GPP TS 38.300: "NR; NR and NG-RAN Overall Description; Stage 2".
- [34] 3GPP TS 38.413: "NG-RAN; NG Application Protocol (NGAP)".
- [35] 3GPP TS 38.104: "NR; Base Station (BS) radio transmission and reception".
- [36] 3GPP TS 38.321: "NR; Medium Access Control (MAC) protocol specification".
- [37] 3GPP TS 36.321: "Evolved Universal Terrestrial Radio Access (E-UTRA); Medium Access Control (MAC) protocol specification".
- [38] 3GPP TS 38.331: "NR; Radio Resource Control (RRC); Protocol specification".

- [39] 3GPP TS 36.331: "Evolved Universal Terrestrial Radio Access (E-UTRA); Radio Resource Control (RRC); Protocol specification".
- [40] 3GPP TS 25.321: "Medium Access Control (MAC) protocol specification".
- [41] 3GPP TS 25.331: "Radio Resource Control (RRC); Protocol specification".
- [42] 3GPP TS 38.304: "NR; User Equipment (UE) procedures in Idle mode and RRC Inactive state".
- [43] 3GPP TS 37.320: "Universal Terrestrial Radio Access (UTRA) and Evolved Universal Terrestrial Radio Access (E-UTRA); Radio measurement collection for Minimization of Drive Tests (MDT); Overall description; Stage 2".
- [44] 3GPP TS 28.705: "Telecommunication management; IP Multimedia Subsystem (IMS) Network Resource Model (NRM) Integration Reference Point (IRP); Information Service (IS)".
- [45] 3GPP TS 28.702: "Telecommunication management; Core Network (CN) Network Resource Model (NRM) Integration Reference Point (IRP); Information Service (IS)".
- [46] 3GPP TS 28.652: "Telecommunication management; Universal Terrestrial Radio Access Network (UTRAN) Network Resource Model (NRM) Integration Reference Point (IRP); Information Service (IS)".
- [47] 3GPP TS 28.708: "Telecommunication management; Evolved Packet Core (EPC) Network Resource Model (NRM) Integration Reference Point (IRP); Information Service (IS)".
- [48] 3GPP TS 28.541: "Management and orchestration; 5G Network Resource Model (NRM); Stage 2 and stage 3".
- [49] IETF RFC 8089: "The "file" URI Scheme".

3 Definitions and abbreviations

3.1 Definitions

For the purposes of the present document, the following terms and definitions apply. For terms and definitions not found here, please refer to 3GPP TS 32.101 [1], 3GPP TS 32.102 [2], 3GPP TS 32.150 [4] and 3GPP TS 32.600 [14].

Association: In general, it is used to model relationships between Managed Objects. Associations can be implemented in several ways, such as:

- 1) name bindings,
- 2) reference attributes, and
- 3) association objects.

This IRP stipulates that name containment associations shall be expressed through name bindings, but it does not stipulate the implementation for other types of associations as a general rule. These are specified as separate entities in the object models (UML diagrams). Currently however, all (non-containment) associations are modelled by means of reference attributes of the participating MOs.

Information Object Class (IOC): An IOC represents the management aspect of a network resource. It describes the information that can be passed/used in management interfaces. Their representations are technology agnostic software objects. IOC has attributes that represents the various properties of the class of objects. See the term "attribute" defined in [10]. Furthermore, IOC can support operations providing network management services invocable on demand for that class of objects. An IOC may support notifications that report event occurrences relevant for that class of objects. It is modelled using the stereotype "Class" in the UML meta-model. See TS 32.156 [10] for additional information on IOC.

Managed Object (MO): A MO is an instance of a Managed Object Class (MOC) representing the management aspects of a network resource. Its representation is a technology specific software object. It is sometimes called MO instance (MOI). The MOC is a class of such technology specific software objects. An MOC is the same as an IOC except that

the former is defined in technology specific terms and the latter is defined in technology agnostic terms. MOCs are used/defined in SS level specifications. IOCs are used/defined in IS level specifications.

Management Information Base (MIB): A MIB is an instance of an NRM and has some values on the defined attributes and associations specific for that instance. In the context of the present document, an MIB consists of:

- 1) a Name space (describing the MO containment hierarchy in the MIB through Distinguished Names),
- 2) a number of Managed Objects with their attributes and
- 3) a number of Associations between these MOs. Also note that TMN (ITU-T Recommendation X.710 [7]) defines a concept of a Management Information Tree (also known as a Naming Tree) that corresponds to the name space (containment hierarchy) portion of this MIB definition. Figure 3.1 depicts the relationships between a Name space and a number of participating MOs (the shown association is of a non-containment type)

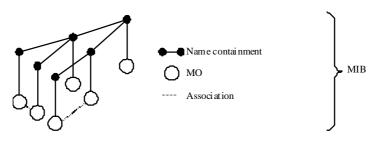


Figure 3.1: Relationships between a Name space and a number of participating MOs

Name space: A name space is a collection of names. The IRP name convention (see 3GPP TS 32.300 [13]) restricts the name space to a hierarchical containment structure, including its simplest form - the one-level, flat name space. All Managed Objects in a MIB are included in the corresponding name space and the MIB/name space shall only support a strict hierarchical containment structure (with one root object). A Managed Object that contains another is said to be the superior (parent); the contained Managed Object is referred to as the subordinate (child). The parent of all MOs in a single name space is called a Local Root. The ultimate parent of all MOs of all managed systems is called the Global Root.

Network resource: discrete entity represented by an Information Object Class (IOC) for the purpose of network and service management.

NOTE: A network resource may represent intelligence, information, hardware and software of a telecommunication network.

Network Resource Model (NRM): A collection of IOCs, inclusive of their associations, attributes and operations, representing a set of network resources under management.

3.2 Abbreviations

For the purposes of the present document, the abbreviations given in 3GPP TR 21.905 [26] and the following apply. An abbreviation defined in the present document takes precedence over the definition of the same abbreviation, if any, in 3GPP TR 21.905 [26].

DN	Distinguished Name (see 3GPP TS 32.300 [13])
IOC	Information Object Class
MO	Managed Object
MOC	Managed Object Class
MOI	Managed Object Instance
NFVI	Network Functions Virtualisation Infrastructure (NFVI): Defined in ETSI GS NFV 003 [15].
RDN	Relative Distinguished Name (see 3GPP TS 32.300 [13])
SS	Solution Set
VNF	Virtualised Network Function

ETSI TS 128 622 V17.4.1 (2023-01)

4 Model

4.1 Imported information entities and local labels

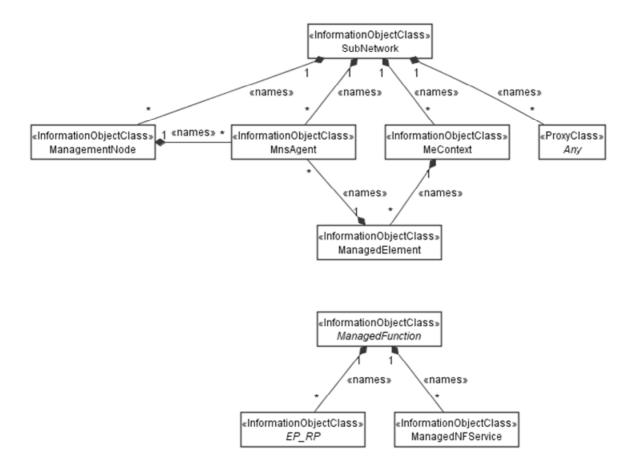
Label reference	Local label
3GPP TS 28.532 [27], notification, notifyMOICreation	notifyMOICreation
3GPP TS 28.532 [27], notification, notifyMOIDeletion	notifyMOIDeletion
3GPP TS 28.532 [27], notification, notifyMOIAttributeValueChanges	notifyMOIAttributeValueChanges
3GPP TS 28.532 [27], notification, notifyMOIChanges	notifyMOIChanges
3GPP TS 28.532 [27], notification, notifyNewAlarm	notifyNewAlarm
3GPP TS 28.532 [27], notification, notifyClearedAlarm	notifyClearedAlarm
3GPP TS 28.532 [27], notification, notifyChangedAlarm	notifyChangedAlarm
3GPP TS 28.532 [27], notification, notifyChangedAlarmGeneral	notifyChangedAlarmGeneral
3GPP TS 28.532 [27], notification, notifyCorrelatedNotificationChanged	notifyCorrelatedNotificationChanged
3GPP TS 28.532 [27], notification, notifyAckStateChanged	notifyAckStateChanged
3GPP TS 28.532 [27], notification, notifyComments	notifyComments
3GPP TS 28.532 [27], notification, notifyPotentialFaultyAlarmlist	notifyPotentialFaultyAlarmList
3GPP TS 28.532 [27], notification, notifyAlarmlistRebuilt	notifyAlarmListRebuilt
3GPP TS 28.532 [27], notification, notifyFileReady	notifyFileReady
3GPP TS 28.532 [27], notification, notifyFilePreparationError	notifyFilePreparationError
3GPP TS 28.532 [27], SupportIOC, AlarmInformation	AlarmRecord
3GPP TS 28.620 [9], IOC, <i>Domain_</i>	Domain_
3GPP TS 28.620 [9], IOC, ManagedElement_	ManagedElement_
3GPP TS 28.620 [9], IOC, Function_	Function_
3GPP TS 28.620 [9], IOC, ManagementSystem_	ManagementSystem_
3GPP TS 28.620 [9], IOC, TopologicalLink_	TopologicalLink_
3GPP TS 28.620 [9], IOC, <i>Top_</i>	Тор_

4.2 Class diagrams

4.2.1 Relationships

This clause depicts the set of classes (e.g. IOCs) that encapsulates the information relevant for this IRP. This clause provides the overview of the relationships of relevant classes in UML. Subsequent clauses provide more detailed specification of various aspects of these classes.

The following figure shows the containment/naming hierarchy and the associations of the classes defined in the present document. See Annex A of a class diagram that combines this figure with Figure 1 of [2], the class diagram of UIM.



NOTE 1: ManagedElement may be contained either

-in a SubNetwork (since *SubNetwork* inherits from *Domain_* and *ManagedElement* inherits from *ManagedElement_* and *Domain_* name-contained *ManagedElement_* as observed in the figure of Annex A) or

-in a MeContext instance as observed by the above figure or in the figure of Annex A.

- This either-or relation cannot be shown by using an {xor} constraint in the above figure.
- ManagedElement may also have no parent instance at all.
- NOTE 2: Void
- NOTE 3: If the configuration contains several instances of SubNetwork, exactly one SubNetwork instance shall directly or indirectly contain all the other SubNetwork instances.
- NOTE 4: The SubNetwork instance not contained in any other instance of SubNetwork is referred to as "the root SubNetwork instance".
- NOTE 5: ManagementNode shall be contained in the root SubNetwork instance.
- NOTE 6: If contained in a SubNetwork instance, MnsAgent shall be contained in the root SubNetwork instance.
- NOTE 7: For a clarification on the choice of containment of the IRPAgent (since it has three possible parents), see the definition of MnsAgent.
- NOTE 8: The MnsAgent shall be replaced by the IRPAgent in deployments using the IRP framework as defined in TS 32.102 [2].

Figure 4.2.1-1: NRM fragment

Each Managed Object is identified with a Distinguished Name (DN) according to 3GPP TS 32.300 [13] that expresses its containment hierarchy. As an example, the DN of a ManagedElement instance could have a format like:

SubNetwork=Sweden,MeContext=MEC-Gbg-1,ManagedElement=RNC-Gbg-1.



NOTE 8: Void NOTE 9: Void

Figure 4.2.1-2: Vendor specific data container NRM fragment

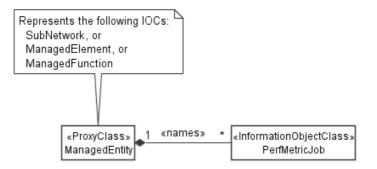


Figure 4.2.1-3: PM control NRM fragment

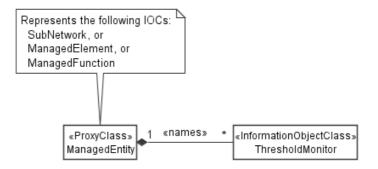
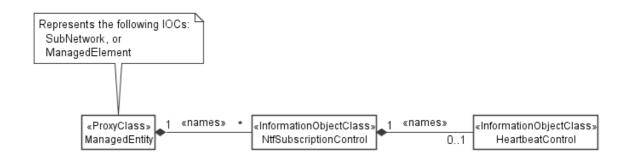
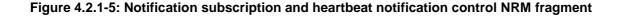


Figure 4.2.1-4: Threshold monitoring control NRM fragment





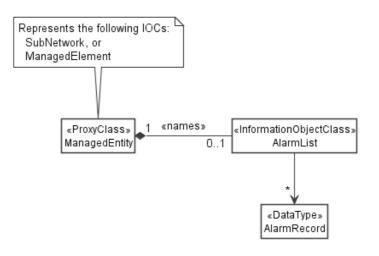


Figure 4.2.1-6: FM control NRM fragment

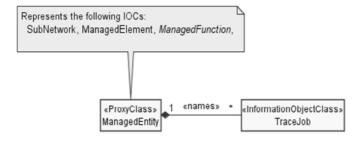


Figure 4.2.1-7: Trace control NRM fragment

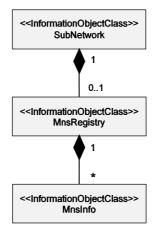
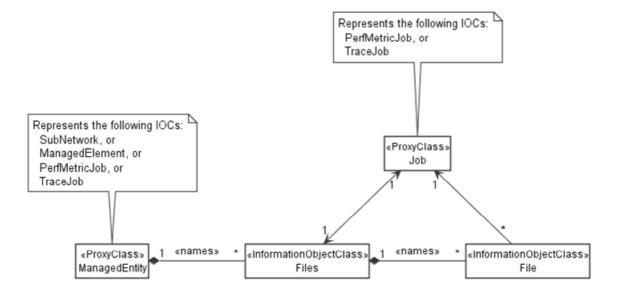


Figure 4.2.1-8: MnS Registry NRM fragment





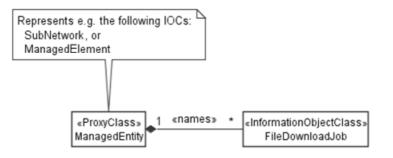


Figure 4.2.1-10: File download NRM fragment

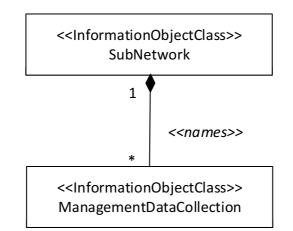


Figure 4.2.1-11: Management data collection NRM fragment

4.2.2 Inheritance

This clause depicts the inheritance relationships.

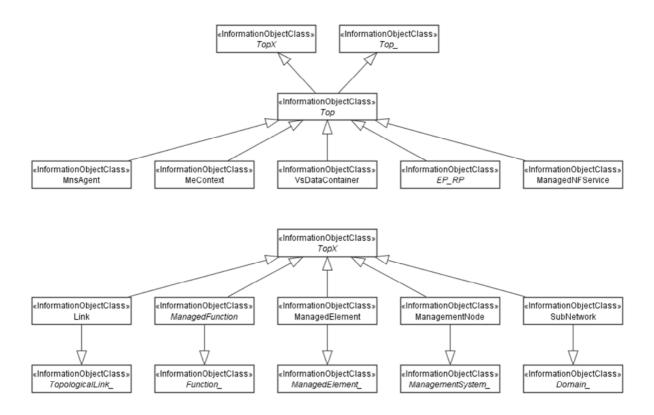


Figure 4.2.2-1: NRM fragment

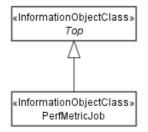


Figure 4.2.2-2: PM control NRM fragment


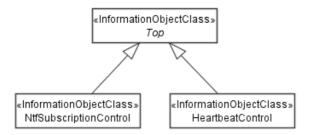
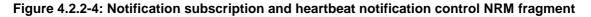


Figure 4.2.2-3: Threshold monitoring control NRM fragment





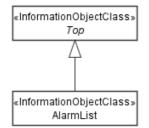


Figure 4.2.2-5: FM control NRM fragment

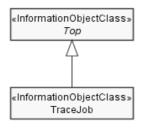


Figure 4.2.2-6: Trace control NRM fragment

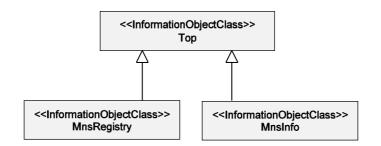


Figure 4.2.2-7: MnS Registry NRM fragment

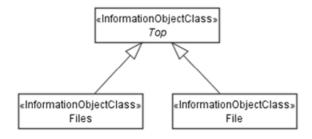






Figure 4.2.1-9: File download NRM fragment

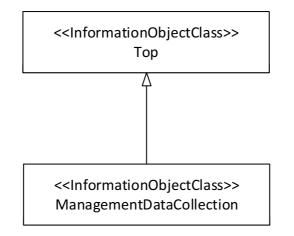


Figure 4.2.2-10: Management data collection NRM fragment

4.3 Class definitions

4.3.1 Any

4.3.1.1 Definition

This class represents the classes (e.g. IOC) that are not defined in this specification but are or will be defined in other IRP specification(s).

4.3.1.2 Attributes

None

4.3.1.3 Attribute constraints

None

4.3.1.4 Notifications

This class does not support any notification.

4.3.2 IRPAgent

4.3.2.1 Definition

This IOC represents the functionality of an IRPAgent. It shall be present. For a definition of IRPAgent, see 3GPP TS 32.102 [2].

The IRPAgent will be contained under an IOC as follows (only one of the options shall be used):

- 1) ManagementNode, if the configuration contains a ManagementNode;
- 2) SubNetwork, if the configuration contains a SubNetwork and no ManagementNode;
- 3) ManagedElement, if the configuration contains no ManagementNode or SubNetwork.

The IRPAgent shall be used only in deployments using the IRP framework as defined in TS 32.102 [2]. The MnsAgent shall not be used in these deployments.

4.3.2.2 Attributes

The IRPAgent IOC includes the attributes inherited from Top IOC (defined in clause 4.3.29) and the following attributes:

Attribute Name	S	isReadable	isWritable	isInvariant	isNotifyable
systemDN	Μ	Т	F	F	Т

4.3.2.3 Attribute constraints

None

4.3.2.4 Notifications

The common notifications defined in clause 4.5 are valid for this IOC, without exceptions or additions.

4.3.2a MnsAgent

4.3.2a.1 Definition

The MnsAgent represents the MnS producers, incl. the supporting hardware and software, available for a certain management scope that is related to the object name-containing the MnS Agent.

The MnSAgent can be name-contained under an IOC as follows:

- 1) ManagementNode;
- 2) SubNetwork, if the SubNetwork does not contain a ManagementNode;
- 3) ManagedElement, if it is the root element.

In case the MnsAgent is name-contained under a ManagementNode, the management scope is the complete management scope of the ManagementNode or a subset thereof.

In case the MnsAgent is name-contained under a SubNetwork, the management scope is the complete SubNetwork or a subset thereof.

In case the MnsAgent is name-contained under a ManagedElement, the management scope is the complete ManagedElement or a subset thereof.

The MnsAgent shall be used only in deployments using the Service Based Management Architecture (SBMA) as defined in TS 28.533 [32]. The IRPAgent shall not be used in these deployments.

4.3.2a.2 Attributes

The MnSAgent IOC includes the attributes inherited from Top_IOC (defined in TS 28.620 [9]), attributes inherited from Top IOC (defined in clause 4.3.8) and the following attributes:

Attribute Name	S	isReadable	isWritable	isInvariant	isNotifyable
systemDN	Μ	Т	F	F	Т

4.3.2a.3 Attribute constraints

None.

4.3.2a.4 Notifications

The common notifications defined in clause 4.5 are valid for this IOC, without exceptions or additions.

4.3.3 ManagedElement

4.3.3.1 Definition

This IOC represents telecommunications equipment or TMN entities within the telecommunications network providing support and/or service to the subscriber.

A ManagedElement IOC is used to represent a Network Element defined in TS 32.101[1] including virtualization or non-virtualization scenario. ManagementElement instance is used for communicating with a manager (directly or indirectly) over one or more management interfaces for the purpose of being monitored and/or controlled. ManagedElement may or may not additionally perform element management functionality. A ManagedElement contains equipment that may or may not be geographically distributed.

A telecommunication equipment has software and hardware components. The ManagedElement IOC described above represents the following two cases:

- In the case when the software component is designed to run on dedicated hardware component, the ManagedElement IOC description includes both software and hardware component.
- In the case when the software is designed to run on ETSI NFV defined NFVI [15], the ManagedElement IOC description would exclude the NFVI component supporting the above mentioned subject software.

A ManagedElement may be contained in either a SubNetwork or in a MeContext instance. A ManagedElement may also exist stand-alone with no parent at all.

The relation of ManagedElement IOC and ManagedFunction IOC can be described as following:

- A ManagedElement instance may have 1..1 containment relationship to a ManagedFunction instance. In this case, the ManagedElement IOC may be used to represent a NE with single ManagedFunction functionality. For example, a ManagedElement is used to represent the 3GPP defined RNC node.
- A ManagedElement instances may have 1..N containment relationship to multiple ManagedFunction IOC instances. In this case, the ManagedElement IOC may be used to represent a NE with combined ManagedFunction functionality (as indicated by the managedElementType attribute and the contained

instances of different ManagedFunction IOCs). For example, a ManagedElement is used to represent the combined functionality of 3GPP defined gNBCUCPFunction, gNBCUUPFunction and gNBDUFunction.

NOTE: For some specific functional IOCs a 1..N containment relationship is permitted. The specific functional entities are identified in the NRMs that define subclasses of ManagedFunction.

4.3.3.2 Attributes

The ManagedElement IOC includes the attributes inherited from ManagedElement_IOC (defined in TS 28.620 [9]), attributes inherited from TopX IOC (defined in clause 4.3.8) and the following attributes:

Attribute Name	S	isReadable	isWritable	isInvariant	isNotifyable
vendorName	Μ	Т	F	F	Т
userDefinedState	Μ	Т	Т	F	Т
swVersion	Μ	Т	F	F	Т
priorityLabel	0	Т	Т	F	Т
supportedPerfMetricGroups	0	Т	F	F	Т
supportedTraceMetrics	0	Т	F	F	Т

4.3.3.3 Attribute constraints

Attribute constrains for dnPrefix: The attribute dnPrefix shall be supported if an instance of ManagedElement is the local root instance of the MIB. Otherwise the attribute shall be absent or carry no information.

4.3.3.4 Notifications

The common notifications defined in clause 4.5 are valid for this IOC. In addition, the following set of notifications is also valid.

Name	S	Notes
notifyFileReady	М	
notifyFilePreparationError	Μ	
notifyDownloadNESwStatusChanged	Μ	
notifyInstallNESwStatusChanged	0	
notifyActivateNESwStatusChanged	Μ	

4.3.4 ManagedFunction

4.3.4.1 Definition

This IOC is provided for sub-classing only. It provides attribute(s) that are common to functional IOCs. Note that a ManagedElement may contain several managed functions, a managed function may contain other managed functions as specified for the specific subclass. The ManagedFunction may be extended in the future if more common characteristics to functional objects are identified.

This IOC can represent a telecommunication function either realized by software running on dedicated hardware or realized by software running on NFVI. Each ManagedFunction instance communicates with a manager (directly or indirectly) over one or more management interfaces exposed via its containing ME instance.

4.3.4.2 Attributes

The ManagedFunction IOC includes the attributes inherited from Function_ IOC (defined in TS 28.620 [9]), attributes inherited from TopX IOC (defined in clause 4.3.8) and the following attributes:

Attribute Name	S	isReadable	isWritable	isInvariant	isNotifyable
vnfParametersList	CM	Т	Т	F	Т
peeParametersList	CM	Т	Т	F	Т
priorityLabel	0	Т	Т	F	Т
supportedPerfMetricGroups	0	Т	F	F	Т
supportedTraceMetrics	0	Т	F	F	Т

4.3.4.3 Attribute constraints

Name	Definition
vnfParametersList	Condition: The ManagedFunction instance is realized by one or more VNF instance(s).
Support Qualifier	Otherwise this attribute shall be absent.
peeParametersList	Condition: The control and monitoring of PEE parameters is supported by the
Support Qualifier	ManagedFunction or sub-class instance.

4.3.4.4 Notifications

There is no notification defined.

4.3.5 ManagementNode

4.3.5.1 Definition

This IOC represents a telecommunications management system (EM) within the TMN that contains functionality for managing a number of ManagedElements (MEs). The management system communicates with the MEs directly or indirectly over one or more interfaces for the purpose of monitoring and/or controlling these MEs.

This class has similar characteristics as the ManagedElement. The main difference between these two classes is that the ManagementNode has a special association to the managed elements that it is responsible for managing.

4.3.5.2 Attributes

The ManagementNode IOC includes the attributes inherited from ManagementSystem_ IOC (defined in TS 28.620 [9]), attributes inherited from TopX IOC (defined in clause 4.3.8) and the following attributes:

Attribute Name	S	isReadable	isWritable	isInvariant	isNotifyable
vendorName	Μ	Т	F	F	Т
userDefinedState	Μ	Т	Т	F	Т
locationName	Μ	Т	F	F	Т
swVersion	Μ	Т	F	F	Т

4.3.5.3 Attribute constraints

None

4.3.5.4 Notifications

The common notifications defined in clause 4.5 are valid for this IOC. In addition, the following set of notifications is also valid.

Name	S	Notes
notifyFileReady	Μ	
notifyFilePreparationError	Μ	

4.3.6 MeContext

4.3.6.1 Definition

This IOC is introduced for naming purposes. It may support creation of unique DNs in scenarios when some MEs have the same RDNs due to the fact that they have been manufacturer pre-configured.

If some MEs have the same RDNs (for the above mentioned reason) and they are contained in the same SubNetwork instance, some measure shall be taken in order to assure the global uniqueness of DNs for all IOC instances under those MEs. One way could be to set different dnPrefix for those NEs, but that would require either that:

- a) all LDNs or DNs are locally modified using the new dnPrefix for the upper portion of the DNs, or
- b) a mapping (translation) of the old LDNs or DNs to the new DNs every time they are used externally, e.g. in alarm notifications.

As both the two alternatives above may involve unacceptable drawbacks (as the old RDNs for the MEs then would have to be changed or mapped to new values), using MeContext offers a new alternative to resolve the DN creation. Using MeContext as part of the naming tree (and thus the DN) means that the dnPrefix, including a unique MeContext for each ME, may be directly concatenated with the LDNs, without any need to change or map the existing ME RDNs to new values.

MeContext have 0..N instances. It may exist even if no SubNetwork exists. Every instance of MeContext contains exactly one ManagedElement during steady-state operations.

4.3.6.2 Attributes

The McContext IOC includes the attributes inherited from Top IOC (defined in clause 4.3.29) and the following attributes:

Attribute Name	S	isReadable	isWritable	isInvariant	isNotifyable
dnPrefix	СМ	Т	F	F	Т

4.3.6.3 Attribute constraints

Name	Definition
dnPrefix	Condition: The instance of MeContext is the local root instance of the MIB. Otherwise
Support Qualifier	the attribute shall be absent or carry no information.

4.3.6.4 Notifications

The common notifications defined in clause 4.5 are valid for this IOC, without exceptions or additions.

4.3.7 SubNetwork

4.3.7.1 Definition

This IOC represents a set of managed entities. There may be zero or more instances of a SubNetwork. It shall be present if either a ManagementNode or multiple ManagedElements are present (i.e. ManagementNode and multiple ManagedElement instances shall have SubNetwork as parent).

The SubNetwork instance not contained in any other instance of SubNetwork is referred to as the "root" SubNetwork instance.

4.3.7.2 Attributes

The SubNetwork IOC includes the attributes inherited from Domain_ IOC (defined in TS 28.620 [9]), attributes inherited from TopX IOC (defined in clause 4.3.8) and the following attributes:

Attribute Name	S	isReadable	isWritable	isInvariant	isNotifyable
setOfMcc	СМ	Т	F	F	Т
priorityLabel	0	Т	Т	F	Т
supportedPerfMetricGroups	0	Т	F	F	Т
supportedTraceMetrics	0	Т	F	F	Т

4.3.7.3 Attribute constraints

Name	Definition
dnPrefix (inherited from <i>Domain_</i>)	Condition: The instance of SubNetwork is the local root
••	instance of the MIB. Otherwise the attribute shall be absent or carry no information.
setOfMcc	Condition: There is more than one value in setOfMcc of the
Support Qualifier	SubNetwork; otherwise the support is optional.

4.3.7.4 Notifications

The common notifications defined in clause 4.5 are valid for this IOC, without exceptions or additions

4.3.8 TopX

4.3.8.1 Definition

This IOC is provided for sub-classing only. All information object classes defined in all TS that claim to be conformant to 32.102 [2] shall inherit from TopX.

4.3.8.2 Attributes

Attribute Name	S	isReadable	isWritable	isInvariant	isNotifyable
objectClass	Μ	Т	Т	Т	Т
objectInstance	Μ	Т	Т	Т	Т

4.3.8.3 Attribute constraints

None

4.3.8.4 Notifications

There is no notification defined.

4.3.9 VsDataContainer

4.3.9.1 Definition

The VsDataContainer is a container for vendor specific data. The VsDataContainer is contained by Top and hence optionally name-contained by ech IOC.

4.3.9.2 Attributes

The VsDataContainer IOC includes the attributes inherited from Top IOC (defined in clause 4.3.29) and the following attributes:

Attribute Name	S	isReadable	isWritable	isInvariant	isNotifyable
vsDataType	Μ	Т	F	F	0
vsData	Μ	Т	0	F	0
vsDataFormatVersion	Μ	Т	F	F	0

4.3.9.3 Attribute constraints

None

4.3.9.4 Notifications

Support for notification on the change of attribute value is vendor-specific.

4.3.10 Link

4.3.10.1 Definition

This IOC is provided for sub-classing only. This IOC represents a communication link or reference point between two network entities. The Link IOC does not indicate whether the represented communication link or reference point is a physical or logical entity.

For the subclasses of Link, the following rules apply:

- 1) The subclass names shall have the form "Link_<X>_<Y>", where <X> is a string that represents the IOC at one end of the association related to the particular Link subclass, and <Y> is a string that represents the IOC at the other end of the association. For the order of the two strings, <X> shall come alphabetically before <Y>.
- 2) In case <X> and <Y> are YyyFunction IOCs (inheriting from ManagedFunction and on first level below ManagedElement), the <X> and <Y> strings shall have the same form as the legal values of the managedElementType attribute (see clause 4.5.1), e.g. "Auc". Otherwise <X> and <Y> shall be the full IOC names.

Thus, two valid examples of Link subclass names would be: Link_As_Cscf and Link_Mrfc_Mrfp.

4.3.10.2 Attributes

The Link IOC includes the attributes inherited from TopologicalLink_ (defined in TS 28.620 [9]), attributes inherited from TopX IOC (defined in clause 4.3.8) and the following attributes:

Attribute Name	S	isReadable	isWritable	isInvariant	isNotifyable
userLabel	Μ	Т	Т	F	Т
linkType	0	Т	F	F	Т
protocolVersion	0	Т	F	F	Т

4.3.10.3 Attribute constraints

Name	Definition
aEnd and zEnd (inherited from <i>TopologicalLink_</i>)	Condition: The property multiplicity is 1.
Support Qualifier	

4.3.10.4 Notifications

The common notifications defined in subclause 4.5 are valid for this IOC, without exceptions or additions

4.3.11 EP_RP

4.3.11.1 Definition

This IOC is provided for sub-classing only. This IOC represents an end point of a link used across a reference point between two network entities.

For naming the subclasses of EP_RP, the following rules shall apply:

- The name of the subclassed IOC shall have the form "EP_<rp>", where <rp> is a string that represents the name of the reference point.

Thus, two valid examples of EP_RP subclassed IOC names would be: EP_S1 and EP_X2.

4.3.11.2 Attributes

The EP_RP IOC includes the attributes inherited from Top IOC (defined in clause 4.3.29) and the following attributes:

Attribute Name	S	isReadable	isWritable	isInvariant	isNotifyable
farEndEntity	0	Т	F	F	Т
userLabel	0	Т	Т	F	Т
supportedPerfMetricGroups	0	Т	F	F	Т

4.3.11.3 Attribute constraints

None

4.3.11.4 Notifications

This class does not support any notification.

- 4.3.12 Void
- 4.3.13 Void
- 4.3.14 Void
- 4.3.15 Void
- 4.3.16 ThresholdMonitor

4.3.16.1 Definition

This IOC represents a threshold monitor for performance metrics. It can be name-contained by SubNetwork, ManagedElement, or ManagedFunction. A threshold monitor checks for threshold crossings of performance metric values and generates a notification when that happens.

To activate threshold monitoring, a MnS consumer needs to create a ThresholdMonitor instance on the MnS producer. For ultimate deactivation of threshold monitoring, the MnS consumer should delete the monitor to free up resources on the MnS producer.

For temporary suspension of threshold monitoring, the MnS consumer can manipulate the value of the administrative state attribute. The MnS producer may disable threshold monitoring as well, for example in overload situations. This situation is indicated by the MnS producer with setting the operational state attribute to disabled. When monitoring is resumed the operational state is set again to enabled.

All object instances below and including the instance name-containing the ThresholdMonitor (base object instance) are scoped for performance metric production. Performance metrics are monitored only on those object instances whose object class matches the object class associated to the performance metrics to be monitored.

The optional attributes objectInstances and rootObjectInstances allow to restrict the scope. When the attribute objectInstances is present, only the object instances identified by this attribute are scoped. When the attribute rootObjectInstances is present, then the subtrees whose root objects are identified by this attribute are scoped. Both attributes may be present at the same time meaning the total scope is equal to the sum of both scopes. Object instances may be scoped by both the objectInstances and rootObjectInstances attributes. This shall not be considered as an error by the MnS producer.

Multiple thresholds can be defined for multiple performance metric sets in a single monitor using thresholdInfoList. The attribute monitorGranularityPeriod defines the granularity period to be applied.

A threshold is defined using the attributes thresholdValue, thresholdDirection and hysteresis.

When hysteresis is absent or carries no information, a threshold is triggered when the thresholdValue is reached or crossed. When hysteresis is present, two threshold values are specified for the threshold as follows: A high treshold value equal to the threshold value plus the hysteresis value, and a low threshold value equal to the threshold value when the monitored performance metric increases, the theshold is triggered when the high threshold value is reached or crossed. When the monitored performance metric decreases, the theshold is triggered when the low threshold value is reached or crossed. The hysteresis ensures that the performance metric value can oscillate around a comparison value without triggering each time the threshold when the threshold value is crossed.

Using the thresholdDirection attribute a threshold can be configured in such a manner that it is triggered only when the monitored performance metric is going up or down upon reaching or crossing the threshold.

A ThresholdMonitor creation request shall be rejected, if the performance metrics requested to be monitored, the requested granularity period, or the requested combination thereof is not supported by the MnS producer. A creation request may fail, when the performance metrics requested to be monitored are not produced by a PerfMetricJob.

Creation and deletion of ThresholdMonitor instances by MnS consumers is optional; when not supported, ThresholdMonitor instances may be created and deleted by the system or be pre-installed.

4.3.16.2 Attributes

The ThresholdMonitor IOC includes attributes inherited from Top IOC (defined in clause 4.3.29) and the following attributes:

Attribute name	S	isReadable	isWritable	isInvariant	isNotifyable
administrativeState	Μ	Т	Т	F	Т
operationalState	Μ	Т	F	F	Т
thresholdInfoList	Μ	Т	Т	F	Т
monitorGranularityPeriod	Μ	Т	Т	F	Т
objectInstances	0	Т	Т	F	F
rootObjectInstances	0	Т	Т	F	F

4.3.16.3 Attribute constraints

None.

4.3.16.4 Notifications

The common notifications defined in clause 4.5 are valid for this IOC.

4.3.17 ManagedNFService

4.3.17.1 Definition

A ManagedNFService represents a Network Function (NF) service as defined in clause 7 of 3GPP TS 23.501[22].

4.3.17.2 Attributes

The ManagedNFService IOC includes attributes inherited from Top IOC (defined in clause 4.3.29) and the following attributes:

Attribute Name	S	isReadable	isWritable	isInvariant	isNotifyable
administrativeState	Μ	Т	Т	F	Т
operationalState	Μ	Т	F	Т	Т
userLabel	0	Т	Т	F	Т
nFServiceType	Μ	Т	F	Т	F
sAP	Μ	Т	Т	F	Т
operations	Μ	Т	Т	F	Т
usageState	Μ	Т	F	Т	Т
registrationState	СМ	Т	F	F	Т

4.3.17.3 Attribute constraints

Attribute constraint for registrationState: The attribute registrationState should be supported by instance of a ManagedNFService if the service is designed for being publicshed and discovered by other NFs, and need to be registered to a repository function. E.g. Authentication service provided by AUSF should include this attribute. NF management services provided by NRF don't include this attribute.

4.3.17.4 Notifications

The common notifications defined in clause 4.5 are valid for this IOC, without exceptions or additions

4.3.18 Operation <<dataType>>

4.3.18.1 Definition

This data type represents an Operation. An Operation is comprised of a name, an allowedNFType and an operationSemantics (See TS 23.502 [23]).

4.3.18.2 Attributes

Attribute Name	S	isReadable	isWritable	isInvariant	isNotifyable
name	Μ	Т	F	Т	F
allowedNFTypes	Μ	Т	Т	F	Т
operationSemantics	Μ	Т	F	Т	Т

4.3.18.3 Attribute constraints

None

4.3.18.4 Notifications

The subclause 4.5 of the <<IOC>> using this <</dataType>> as one of its attributes, shall be applicable.

4.3.19 SAP <<dataType>>

4.3.19.1 Definition

This data type represents the access point of a managed NF service which is comprised of a host and a port.

4.3.19.2 Attributes

Attribute Name	S	isReadable	isWritable	isInvariant	isNotifyable
host	Μ	Т	Т	F	Т
port	Μ	Т	Т	F	Т

4.3.19.3 Attribute constraints

None

4.3.19.4 Notifications

The subclause 4.5 of the <<IOC>> using this <<dataType>> as one of its attributes, shall be applicable.

4.3.20 ManagedEntity <<ProxyClass>>

4.3.20.1 Definition

This <<ProxyClass>> represents one or multiple IOCs. The IOCs the <<ProxyClass>> represents are defined where the <<ProxyClass>> is used.

4.3.20.2 Attributes

See respective IOCs.

4.3.20.3 Attribute constraints

See respective IOCs.

4.3.20.4 Notifications

See respective IOCs.

4.3.21 HeartbeatControl

4.3.21.1 Definition

MnS consumers (i.e. notification recipients) use heartbeat notifications to monitor the communication channels between them and data report MnS producers emitting notifications such as notifyNewAlarm and notifyFileReady.

A HeartbeatControl instance allows controlling the emission of heartbeat notifications by MnS producers. The recipients of heartbeat notifications are specified by the notificationRecipientAddress attribute of the NtfSubscriptionControl instance name containing the HeartbeatControl instance.

Note that the MnS consumer managing the HeartbeatControl instance and the MnS consumer receiving the heartbeat notifications may not be the same.

As a pre-condition for the emission of heartbeat notifications, a HeartbeatControl instance needs to be created. Creation of an instance with an initial non-zero value of the heartbeatNtfPeriod attribute triggers an immediate heartbeat notification emission. Creation of an instance with an initial zero value of the heartbeatPeriod attribute does not trigger an emission of a heartbeat notification. Deletion of an instance does not trigger an emission of a heartbeat notification.

Once the instance is created, heartbeat notifications are emitted with a periodicity defined by the value of the heartbeatNtfPeriod attribute. No heartbeat notifications are emitted if the value is equal to zero. Setting a zero value to a non zero value, or a non zero value to a different non zero value, triggers an immediate heartbeat notification, that is the base for the new heartbeat period. Setting a non zero value to a zero value stops emitting heartbeats immediately; no final heartbeat notification is sent.

The attribute triggerHeartbeatNtf allows MnS consumers to trigger the emission of an immediate additional heartbeat notification. The emission of heartbeat notifications according to the heartbeat period is not impacted by this additional notification.

Creation and deletion of HeartbeatControl instances by MnS Consumers is optional; when not supported, the HeartbeatControl instances may be created and deleted by the system or be pre-installed.

The emission of heartbeat notifications is fully controlled by HeartbeatControl instances. Subscription for heartbeat notifications is not supported by NtfSubscriptionControl.

4.3.21.2 Attributes

The HeartbeatControl IOC includes attributes inherited from Top IOC (defined in clause 4.3.29) and the following attributes:

Attribute Name	S	isReadable	isWritable	isInvariant	isNotifyable
heartbeatNtfPeriod	Μ	Т	Т	F	Т
triggerHeartbeatNtf	Μ	F	Т	F	F

4.3.21.3 Attribute constraints

None.

4.3.21.4 Notifications

The common notifications defined in clause 4.5 are valid for this IOC. In addition, the following set of notifications is also valid.

Name	S	Notes
notifyHeartbeat	М	

4.3.22 NtfSubscriptionControl

4.3.22.1 Definition

NtfSubscriptionControl represents a notification subscription of a notification recipient. It can be namecontained by SubNetwork or ManagedElement.

The scope attribute is used to select managed object instances included in the subscription. The base object instance of the scope (see clause 4.3.23) is the object instance name-containing the NtfSubscriptionControl instance. When the scope attribute is absent, all objects below and including the base object are scoped. The notifications related to the selected managed object instances are candidates to be sent to the address specified by the notificationRecipientAddress attribute.

The notificationType attribute and notificationFilter attribute allow MnS consumers to control which candidate notifications are sent to the notificationRecipientAddress.

If the notificationType attribute is present, its value identifies the notification types that are candidates to be sent to the notificationRecipientAddress. If the notificationType attribute is absent, notifications of all types are candidates to be sent to notificationRecipientAddress.

If supported, the notificationFilter attribute defines a filter that is applied to the set of candidate notifications. The filter is applicable to all parameters of a notification. Only candidate notifications that pass the filter criteria are sent to the notificationRecipientAddress. If the notificationFilter attribute is absent, all candidate notificatios are sent to the notificationRecipientAddress.

To receive notifications, a MnS consumer has to create a NtfSubscriptionControl instance on the MnS producer. A MnS consumer can create a subscription for another MnS consumer since it is not required the notificationRecipientAddress be his own address.

When a MnS consumer does not wish to receive notifications any more the MnS consumer shall delete the corresponding NtfSubscriptionControl instance.

When a subscription is created and the notification scope inludes the created subscription object and the subscribed notification types include notifications reporting object creation (notifyMOICreation or notifyMOIChanges), the first notification sent related to the new subscription shall report the creation of the NtfSubscriptionControl instance. Likewise, when a subscription is deleted and the notification scope inludes the deleted subscription object and the subscribed notification types include notifications reporting object deletion (notifyMOIDeletion or notifyMOIChanges), the last notification sent related to the subscription shall report the deletion of the NtfSubscriptionControl instance.

Creation and deletion of NtfSubscriptionControl instances by MnS consumers is optional; when not supported, the NtfSubscriptionControl instances may be created and deleted by the system or be pre-installed.

4.3.22.2 Attributes

The NtfSubscriptionControl IOC includes attributes inherited from Top IOC (defined in clause 4.3.29) and the following attributes:

Attribute Name	S	isReadable	isWritable	isInvariant	isNotifyable
notificationRecipientAddress	Μ	Т	Т	F	Т
notificationTypes	0	Т	Т	F	Т
scope	0	Т	Т	F	Т
notificationFilter	0	Т	Т	F	Т

4.3.22.3 Attribute constraints

None.

4.3.22.4 Notifications

The common notifications defined in clause 4.5 are valid for this IOC, without exceptions or additions.

4.3.23 Scope <<dataType>>

4.3.23.1 Definition

This <<dataType>> defines a scope for selecting managed object instances below and including a base managed object instance. The scope is specified with the scope type and a scope level attributes. The specification of the base object instance is not part of this <<dataType>> and needs to be specified by other means.

4.3.23.2 Attributes

Attribute Name	S	isReadable	isWritable	isInvariant	isNotifyable
scopeType	Μ	Т	Т	F	Т
scopeLevel	0	Т	Т	F	Т

4.3.23.3 Attribute constraints

None.

4.3.23.4 Notifications

The subclause 4.5 of the <<IOC>> using this <</dataType>> as one of its attributes, shall be applicable.

4.3.24 Void

4.3.25 Void

4.3.26 AlarmList

4.3.26.1 Definition

The AlarmList represents the capability to store and manage alarm records. It can be name-contained by SubNetwork and ManagedElement. The management scope of an AlarmList is defined by all descendant objects of the base managed object, which is the object name-containing the AlarmList, and the base object itself.

AlarmList instances are created by the system or are pre-installed. They cannot be created nor deleted by MnS consumers.

An instance of SubNetwork or ManagedElement has at most one name-contained instance of AlarmList.

When the alarm list is locked or disabled, the existing alarm records are not updated or deleted, and new alarm records are not added to the alarm list.

4.3.26.2 Attributes

The AlarmList IOC includes attributes inherited from Top IOC (defined in clause 4.3.29) and the following attributes:

Attribute Name	S	isReadable	isWritable	isInvariant	isNotifyable
administrativeState	0	Т	Т	F	Т
operationalState	Μ	Т	F	F	Т
numOfAlarmRecords	Μ	Т	F	F	F
lastModification	Μ	Т	F	F	F
alarmRecords	Μ	Т	Т	F	F

4.3.26.3 Attribute constraints

None

4.3.26.4 Notifications

The common notifications defined in clause 4.5 are valid for this IOC, without exceptions or additions.

4.3.27 AlarmRecord <<dataType>>

4.3.27.1 Definition

An AlarmRecord contains alarm information of an alarmed object instance. A new record is created in the alarm list when an alarmed object instance generates an alarm and no alarm record exists with the same values for

objectInstance, alarmType, probableCause and specificProblem. When a new record is created the MnS producer creates an alarmId, that unambiguously identifies an alarm record in the AlarmList.

Alarm records are maintained only for active alarms. Inactive alarms are automatically deleted by the MnS producer from the AlarmList. Active alarms are alarms whose

- a) perceivedSeverity is not "CLEARED", or whose
- b) perceivedSeverity is "CLEARED" and its ackState is not "ACKNOWLEDED".

4.3.27.2 Attributes

The attributes are defined in clause 11.2.2.1.5.1 of TS 28.532 [27]. Many of them are based on definitions in ITU-T X.733 [31].

Attribute name	S	isReadable	isWritable	isInvariant	isNotifyable		
alarmId	М	Т	F	Т	F		
objectInstance	М	Т	F	Т	F		
notificationId	М	Т	F	Т	F		
alarmRaisedTime	М	Т	F	F	F (note 5)		
alarmChangedTime	0	Т	F	F	F (note 6)		
alarmClearedTime	М	Т	F	F	F (note 7)		
alarmType	М	Т	F	Т	F		
probableCause	М	Т	F	Т	F		
specificProblem	0	Т	F	Т	F		
perceivedSeverity	М	Т	T (note 4)	F	F(note 6)		
backedUpStatus	0	Т	F	F	F		
backUpObject	0	Т	F	F	F		
trendIndication	0	Т	F	F	F		
thresholdInfo	0	Т	F	F	F		
stateChangeDefinition	0	Т	F	F	F		
monitoredAttributes	0	Т	F	F	F		
proposedRepairActions	0	Т	F	F	F		
additionalText	0	Т	F	F	F		
additionalInformation	O (see note 3)	Т	F	F	F		
rootCauseIndicator	0	Т	F	F	F		
ackTime	М	Т	F	F	F		
ackUserId	М	Т	T (see note 8)	F	F		
ackSystemId	0	Т	T (see note 8)	F	F		
ackState	М	Т	T (see note 8)	F	F		
clearUserId	O (see note 1)	Т	Ť	F	F		
clearSystemId	O (see note 1)	Т	Т	F	F		
serviceUser	O (see note 2)	Т	F	F	F		
serviceProvider	O (see note 2)	Т	F	F	F		
securityAlarmDetector	O (see note 2)	Т	F	F	F		
 NOTE 1: These attributes and qualifiers are applicable only if producer supports consumer to set perceivedSeverity to CLEARED. NOTE 2: These attributes are supported if the producer emits notifyNewAlarm that carries security alarm information. 							
NOTE 3: This attribute is supported to carry	-						
NOTE 4: This isWritable property is True only if producer supports consumer to set perceivedSeverity to CLEARED							

NOTE 5: Emit notifyNewAlarm.

NOTE 6: Emit notifyChangedAlarm

NOTE 7: Emit notifyClearedAlarm

NOTE 8: This isWritable property is True only if producer supports the consumer to acknowledge alarms.

4.3.27.3 Attribute constraints

None.

4.3.27.4 Notifications

See subclause 4.5.1.

4.3.28 Void

4.3.29 Тор

4.3.29.1 Definition

This IOC is provided for sub-classing only. All information object classes defined in all TS that claim to be conformant to 32.102 [2] and support the Federated Network Information Model (FNIM) concept shall inherit from Top.

4.3.29.2 Attributes

This IOC includes attributes inherited from TopX IOC (defined in clause 4.3.8) and the attributes inherited from Top_IOC (defined in TS 28.620 [9]).

4.3.29.3 Attribute constraints

None

4.3.29.4 Notifications

There is no notification defined.

4.3.30 TraceJob

4.3.30.1 Definition

A TraceJob instance represents the Trace Control and Configuration parameters of a particular Trace Job (see TS 32.421 [29] and TS 32.422 [30] for details). It can be name-contained by SubNetwork, ManagedElement, ManagedFunction.

To activate Trace Jobs, a MnS consumer has to create TraceJob object instances on the MnS producer. A MnS consumer can activate a Trace Job for another MnS consumer since it is not required the value of traceCollectionEntityIPAddress or traceReportingConsumerUri to be his own.

For the details of Trace Job activation see clauses 4.1.1.1.2 and 4.1.2.1.2 of TS 32.422 [30].

When a MnS consumer wishes to deactivate a Trace Job, the MnS consumer shall delete the corresponding TraceJob instance. For details of management Trace Job deactivation see clauses 4.1.3.8 to 4.1.3.11 and 4.1.4.10 to 4.1.4.13 of TS 32.422 [30].

The attribute traceReference specifies a globally unique ID and identifies a Trace session. One Trace Session may be activated to multiple Network Elements.

The attribute traceRecordingSessionReference identifies a Trace Recording Session within a Trace Session. Two different trace sessions could e.g. be caused by two different trigger events.

The jobId attribute presents the job identifier of a TraceJob instance. The jobId can be used to associate multiple TraceJob instances. For example, it is possible to configure the same jobId value for multiple TraceJob instances required to produce the data (e.g. RSRP values of M1 and RLF reports) for a specific network analysis.

The attribute traceReportingFormat defines the method for reporting the produced measurements. The selectable options are file-based or stream-based reporting. In case of file-based reporting the attribute traceCollectionEntityIPAddress is used to specify the IP address to which the trace records shall be transferred, while in case of stream-based reporting the attribute traceReportingConsumerUri specifies the streaming target.

The mandatory attribute traceTarget determines the target object of the TraceJob. Dependent on the network element to which the Trace Session is activated different types of the target object are possible. The attribute pLMNTarget defines the PLMN for which sessions shall be selected in the Trace Session in case of management based activation when several PLMNs are supported in the RAN.

The attribute jobType specifies the kind of data to collect. Dependent on the selected type various parameters shall be available. The attributes jobType, traceReference, traceRecordingSessionReference, traceCollectionEntityIPAddress, traceTarget and traceReportingFormat are mandatory for all job types. If streaming reporting is selected for traceReportingFormat, traceReportingConsumerUri shall be present additionally. The attribute pLMNTarget shall be present if trace activation method is management based.

For the different job types the attributes are differentiated as follows:

- In case of TRACE_ONLY additionally the following attributes shall be available: listOfNETypes, traceDepth, and triggeringEvents.

For this case the optional attribute listOfInterfaces allows to specify the interfaces to be recorded.

- In case of IMMEDIATE_MDT_ONLY additionally the following attributes shall be available:
 - anonymizationOfMDTData,
 - listOfMeasurements,
 - collectionPeriodRRMUMTS (conditional for M4 and M5 in UMTS),
 - measurementPeriodUMTS (conditional for M6 and M7 in UMTS),
 - collectionPeriodRRMLTE (conditional for M3 in LTE),
 - measurementPeriodLTE (conditional for M4 and M5 in LTE),
 - collectionPeriodM6LTE (conditional for M6 in LTE).
 - collectionPeriodM7LTE (conditional for M7 in LTE),
 - collectionPeriodRRMNR (conditional for M4 and M5 in NR),
 - collectionPeriodM6NR (conditional for M6 in NR),
 - collectionPeriodM7NR (conditional for M7 in NR),
 - beamLevelMeasurement (conditional for M1 in NR),
 - reportInterval (conditional for M1 in LTE or NR and M1/M2 in UMTS),
 - reportAmount (conditional for M1 in LTE or NR and M1/M2 in UMTS),
 - reportingTrigger (conditional for M1 in LTE or NR and M1/M2 in UMTS),
 - eventThreshold (conditional for A2 event reporting or A2 event triggered periodic reporting),
 - measurementQuantity (conditional for 1F event reporting).
 - excessPacketDelayThresholds (conditional for M6 UL measurement in NR).

For this case the optional attribute areaScope allows to specify the area in terms of cells or Tracking Area/Routing Area/Location area where the MDT data collection shall take place and the optional attributes positioningMethod, sensorInformation allow to specify the positioning methods to use or the sensor information to include.

- In case of IMMEDIATE_MDT_AND_TRACE both additional attributes of TRACE_ONLY and IMMEDIATE_MDT_ONLY shall apply.
- In case of LOGGED_MDT_ONLY additionally the following attributes shall be available: anonymizationOfMDTData, traceCollectionEntityId, loggingInterval, loggingDuration, reportType, eventListForEventTriggeredMeasurements.

For this case the optional attribute areaScope allows to specify the area in terms of cells or Tracking Area/Routing Area/Location area where the MDT data collection shall take place, the optional attribute pLMNList allows to specify the PLMNs where measurement collection, status indication and log reporting is allowed, the optional attribute areaConfigurationForNeighCell allows to specify the area for which UE is requested to perform measurements logging for neighbour cells which have list of frequencies and the optional attribute sensorInformation allows to specify the sensor information to include.

- In case of RLF_REPORT_ONLY and RCEF_REPORT_ONLY the optional attribute areaScope allows to specify the eNB or list of eNBs or gNB or list of gNBs where the reports should be collected.
- In case of LOGGED_MBSFN_MDT additionally the following attributes shall be available: anonymizationOfMDTData, loggingInterval, loggingDuration, mBSFNAreaList.

Reporting of measurements and messages can be periodical, event triggered or event triggered periodic depending on the selected job type.

- For trace the reporting is event based, where the triggering event is configured with attribute triggeringEvents. For each triggering event the first and last message (start/stop triggering event) to record are specified.
- For immediate MDT, the reporting is dependent on the configured measurements:
 - For measurement M1 in LTE or NR, it is possible to select between periodical, event triggered, event triggered periodic reporting or reporting according to all configured RRM event triggers. For M1 and M2 measurement in UMTS, it is possible to select between periodical, event triggered reporting or reporting according to all configured RRM event triggers. Parameter reportingTrigger determines which of the reporting methods is selected and in case of event triggered or event-triggered periodic, which is the decisive event type. For periodical reporting, parameters reportInterval and reportAmount determine the interval between two successive reports and the number of reports. This means the periodical reporting terminates after reportAmount reports have been sent as long as reportAmount is configured with a value different from infinity. For event-triggered periodic reporting, these two parameters apply in addition to parameter eventThreshold which determines the threshold of the event. In this case up to reportAmount reports are sent with a periodicity of reportInterval after the entering condition is fulfilled. The reporting is stopped, if the leaving condition is fulfulled and is restarted if the configured event reoccurs. For event based reporting, there is only one report sent after the event occurs. The parameters to configure are reportingTrigger and eventThreshold. In case of UMTS and If event reporting, additionally parameter measurementQuantity is necessary in order to determine for which measurement(s) the event threshold is applicable.

Parameter beamLevelMeasurement determines whether beam level measurements shall be included in case of NR.

- For measurement M2 in LTE or NR, reporting is according to RRM configuration, see TS 38.321 [36], TS 36.321 [37] and TS 38.331 [38], TS 36.331 [39]. For measurement M4 in UMTS, reporting is either according to RRM configuration, see TS 25.321 [40] and TS 25.331 [41] or periodic or event triggered periodic using parameter collectionPeriodRRMUMTS and eventThresholdUphUMTS.
- For measurement M3 in UMTS, the reporting is done upon availability, see TS 37.320 [43].
- For measurements M4, M5, M6 and M7 in NR, for measurements M3, M4, M5, M6 and M7 in LTE and for measurements M5, M6 and M7 in UMTS periodical reporting is applied. The configurable parameter is the interval between two measurements (collectionPeriodRRMNR, collectionPeriodM6NR, collectionPeriodM7NR, collectionPeriodRRMLTE, measurementPeriodLTE, collectionPeriodM6LTE, collectionPeriodM7LTE, collectionPeriodRRMUMTS, measurementPeriodUMTS). If no collection period is configured for M5 in UMTS, all available measurements are logged according to RRM configuration.
- For logged MDT in UMTS and LTE, the reporting is periodical. Parameter loggingInterval determines the interval between the reports and parameter loggingDuration determines how long the configuration is valid meaning after this duration has passed no further reports are sent. In NR, the reporting can be periodical or event based, determined by parameter reportType. For periodical reporting the same parameters as in LTE and UMTS apply. For event based reporting, parameter eventListForEventTriggeredMeasurement configures the event type, namely 'out of coverage' or 'L1 event'. In case 'L1 event' is selected as event type,

the logging is performed according to parameter loggingInterval at regular intervals only when the conditions indicated by eventThresholdL1, hysteresisL1, timeToTriggerL1 (defining the thresholds, hysteresis and time to trigger) are met and if UE is 'camped normally' state (TS 38.331 [38], TS 38.304 [42]). In case 'out of coverage' is selected as event type, the logging is performed according to parameter loggingInterval at regular intervals only when the UE is in 'any cell selection' state. Furthermore, logging is performed immediately upon transition from the 'any cell selection' state to the 'camped normally' state (TS 38.304 [42]).

Creation and deletion of TraceJob instances by MnS consumers is optional; when not supported, the TraceJob instances may be created and deleted by the system or be pre-installed.

4.3.30.2 Attributes

The TraceJob IOC includes attributes inherited from Top IOC (defined in clause 4.3.29) and the following attributes:

Attribute Name	S	isReadable	isWritable	isInvariant	isNotifyable
jobType	М	Т	Т	F	T
listOfInterfaces	CO	Т	Т	F	Т
listOfNETypes	CM	Т	Т	F	Т
pLMNTarget	СМ	Т	Т	F	Т
traceReportingConsumerUri	CM	Т	Т	F	Т
traceCollectionEntityIPAddress	CM	Т	Т	F	Т
traceDepth	CM	Т	Т	F	Т
traceReference	Μ	Т	Т	F	Т
traceRecordingSessionReference	Μ	Т	Т	F	Т
jobld	0	Т	Т	Т	Т
traceReportingFormat	Μ	Т	Т	F	Т
traceTarget	Μ	Т	Т	F	Т
triggeringEvents	СМ	Т	Т	F	Т
anonymizationOfMDTData	CM	Т	Т	F	Т
areaConfigurationForNeighCell	CO	Т	Т	F	Т
areaScope	CO	Т	Т	F	Т
collectionPeriodRRMLTE	СМ	Т	Т	F	Т
collectionPeriodM6LTE	CM	Т	Т	F	Т
collectionPeriodM7LTE	CM	Т	Т	F	Т
collectionPeriodRRMUMTS	СМ	Т	Т	F	Т
collectionPeriodRRMNR	СМ	Т	Т	F	Т
collectionPeriodM6NR	СМ	Т	Т	F	Т
collectionPeriodM7NR	СМ	Т	Т	F	Т
beamLevelMeasurement	СМ	Т	Т	F	Т
eventListForEventTriggeredMeasurement	СМ	Т	Т	F	Т
eventThreshold	СМ	Т	Т	F	Т
listOfMeasurements	СМ	Т	Т	F	Т
loggingDuration	СМ	Т	Т	F	Т
loggingInterval	СМ	Т	Т	F	Т
eventThresholdL1	СМ	Т	Т	F	Т
hysteresisL1	СМ	Т	Т	F	Т
timeToTriggerL1	СМ	Т	Т	F	Т
mBSFNAreaList	СМ	Т	Т	F	Т
measurementPeriodLTE	CM	Т	Т	F	Т
measurementPeriodUMTS	CM	T	Т	F	Т
measurementQuantity	СМ	T	Т	F	T
eventThresholdUphUMTS	CO	T	T	F	T
pLMNList	CO	T	T	F	T
positioningMethod	CO	T	Т	F	T
reportAmount	CM	<u> </u>	<u> </u>	F	T
reportingTrigger	CM	Т	<u>Т</u> Т	F	T
reportInterval	CM	T	<u> </u>	F	T
reportType	CM	T	<u> </u>	F	Т
sensorInformation	CO	<u>Т</u>	<u>Т</u> Т	F	T
traceCollectionEntityId	CM	T	<u> </u>	F	T
excessPacketDelayThresholds	CO	Т	Т	F	Т

4.3.30.3 Attribute constraints

Name	Definition
listOfInterfaces (support qualifier)	This attribute shall be present when jobType includes Trace.
listOfNETypes (support qualifier)	This attribute shall be present only for Trace with Signalling Based Activation
pLMNTarget (support qualifier)	This attribute shall be present for management based
	activation when several PLMNs are supported in the RAN.
traceReportingConsumerUri (support qualifier)	This attribute shall be present if streaming trace data reporting
	is supported and traceReportingFormat set to
	"streaming".
traceCollectionEntityIPAddress (support qualifier)	This attribute shall be present if file based trace data reporting
	is supported and traceReportingFormat set to "file based"
	or when jobType is set to Logged MDT or Logged MBSFN
	MDT.
traceDepth (support qualifier)	This attribute shall be present when jobType includes Trace.
triggeringEvents (support qualifier)	This attribute shall be present when jobType includes Trace.
anonymizationOfMDTData (support qualifier)	This attribute shall be present only if MDT is supported and the
	areaScope attribute is present. This attribute is only
	applicable for management based activation.
areaConfigurationForNeighCell (support qualifier)	This attribute shall be present only if NR MDT is supported and
	the jobType attribute is set to Logged MDT.
areaScope (support qualifier)	This attribute shall be present if MDT is supported.
collectionPeriodRRMLTE (support qualifier)	This attribute shall be present only if MDT is supported and the
	jobType attribute is set to Immediate MDT or combine Trace
	and Immediate MDT and the listOfMeasurements attribute
	has any of M2, M3 measurement set in case of LTE.
collectionPeriodRRMUMTS (support qualifier)	This attribute shall be present only if MDT is supported and the
	jobType attribute is set to Immediate MDT or combine Trace
	and Immediate MDT and the listOfMeasurements attribute
	has any of M3, M4, M5 measurement set in case of UMTS.
eventListForEventTriggeredMeasurement (support	This attribute shall be present only if NR MDT is supported and
qualifier)	the jobType attribute is set to Logged MDT.
eventThreshold (support qualifier)	This attribute shall be present only if MDT is supported and the
	jobType attribute is set to Immediate MDT and the
	reportingTrigger attribute is configured for
	A2EventReporting in LTE and NR or 1f/1IEventReporting in
	UMTS.
listOfMeasurements (support qualifier)	This attribute shall be present only if MDT is supported and the
	jobType attribute is set to Immediate MDT.
loggingDuration (support qualifier)	This attribute shall be present only if MDT is supported and the
······································	jobType attribute is set to Logged MDT or Logged MBSFN
	MDT.
loggingInterval (support qualifier)	This attribute shall be present only if MDT is supported and the
	jobType attribute is set to Logged MDT or Logged MBSFN
	MDT.
eventThresholdL1 (support qualifier)	This attribute shall be present only if NR MDT is supported and
	the jobType attribute is set to Logged MDT.
hysteresisL1 (support qualifier)	This attribute shall be present only if NR MDT is supported and
······································	the jobType attribute is set to Logged MDT.
timeToTriggerL1 (support qualifier)	This attribute shall be present only if NR MDT is supported and
	the jobType attribute is set to Logged MDT.
mBSFNAreaList (support qualifier)	This attribute shall be present only if Logged MBSFN MDT is
	supported and the jobType attribute is set to Logged MBSFN
	MDT. This is applicable only for eUTRAN.
measurementPeriodLTE (support qualifier)	This attribute shall be present only if MDT is supported and the
	jobType attribute is set to Immediate MDT or combine Trace
	and Immediate MDT and the listOfMeasurements attribute
	for LTE has either M4 or M5 measurement set.
collectionPeriodM6LTE (support qualifier)	This attribute shall be present only if MDT is supported and the
	jobType attribute is set to Immediate MDT or combine Trace
	and Immediate MDT and the listOfMeasurements attribute
	for LTE has M6 measurement set.
collectionPeriodM7LTE (support qualifier)	This attribute shall be present only if MDT is supported and the
	jobType attribute is set to Immediate MDT or combine Trace
	and Immediate MDT and the listOfMeasurements attribute
	for LTE has M7 measurement set.
	$ U \perp \perp dS V $ III easule III e III Sel.

measurementPeriodUMTS (support qualifier)	This attribute shall be present only if MDT is supported and the
	jobType attribute is set to Immediate MDT or combine Trace
	and Immediate MDT and the listOfMeasurements attribute
	for UMTS has M6 or M7 measurements set.
collectionPeriodRRMNR (support qualifier)	This attribute shall be present only if MDT is supported and the
(jobType attribute is set to Immediate MDT or combine Trace
	and Immediate MDT and the listOfMeasurements attribute
	has any of M4, M5 measurement set in case of NR.
collectionPeriodM6NR (support qualifier)	This attribute shall be present only if MDT is supported and the
	jobType attribute is set to Immediate MDT or combine Trace
	and Immediate MDT and the listOfMeasurements attribute
	has M6 measurement set in case of NR.
collectionPeriodM7NR (support qualifier)	This attribute shall be present only if MDT is supported and the
concenter encountrix (support qualiter)	jobType attribute is set to Immediate MDT or combine Trace
	and Immediate MDT and the listOfMeasurements attribute
	has any of M7 measurement set in case of NR.
beamLevelMeasurement (support qualifier)	This attribute shall be present only if MDT is supported and the
	jobType attribute is set to Immediate MDT or combine Trace
	and Immediate MDT and the listOfMeasurements attribute
maggy rement Quentity (gunnert quelifier)	has M1 measurement set in case of NR.
measurementQuantity (support qualifier)	This attribute shall be present only if MDT is supported and the
	jobType attribute is set to Immediate MDT or combined Trace
	and Immediate MDT and the reportingTrigger parameter
eventThreehold Inh INTO (even ert evelitier)	is set to event 1F.
eventThresholdUphUMTS (support qualifier)	This attribute shall be present only if MDT is supported and the
	jobType attribute is set to Immediate MDT or combined Trace
	and Immediate MDT and the listOfMeasurements attribute
	has M4 measurement set in case of UMTS.
pLMNList (support qualifier)	This attribute shall be present only if MDT is supported, several
	PLMNs are supported in the RAN and the jobType attribute is
	set to Logged MDT.
positioningMethod (support qualifier)	This attribute shall be present only if MDT is supported and the
	jobType attribute is set to Immediate MDT or combine Trace
	and Immediate MDT.
reportAmount (support qualifier)	This attribute shall be present only if MDT is supported and the
	jobType attribute is set to Immediate MDT and the
	reportingTrigger attribute is configured for periodic
	measurements or event triggered periodic measurements.
reportingTrigger (support qualifier)	This attribute shall be present only if MDT is supported and the
	jobType attribute is set to Immediate MDT and the
	listOfMeasurements attribute is configured for M1 (for
	UMTS, LTE and NR) or M2 (only for UMTS).
reportInterval (support qualifier)	This attribute shall be present only if MDT is supported and the
	jobType attribute is set to Immediate MDT, the
	listOfMeasurements attribute is configured for M1 (for
	UMTS, LTE and NR) or M2 (only for UMTS) and the
	reportingTrigger is configured for periodic measurements
	or event triggered periodic measurements.
reportType (support qualifier)	This attribute shall be present only if NR MDT is supported and
	the jobType attribute is set to Logged MDT.
sensorInformation (support qualifier)	This attribute shall be present only if NR MDT is supported.
traceCollectionEntityId (support qualifier)	This attribute shall be present only if MDT is supported and the
·····	jobType attribute is set to Logged MDT.
excessPacketDelayThresholds	This attribute shall be present only if MDT is supported and the
	jobType attribute is set to Immediate MDT and the
	listOfMeasurements attribute is configured for M6 for UL in
	NR.
	INIX.

4.3.30.4 Notifications

The common notifications defined in clause 4.5 are valid for this IOC, without exceptions.

4.3.31 PerfMetricJob

4.3.31.1 Definition

This IOC represents a performance metric production job. It can be name-contained by SubNetwork, ManagedElement, or ManagedFunction.

To activate the production of the specified performance metrics, a MnS consumer needs to create a PerfMetricJob instance on the MnS producer. For ultimate deactivation of metric production, the MnS consumer should delete the job to free up resources on the MnS producer.

For temporary suspension of metric production, the MnS consumer can manipulate the value of the administrative state attribute. The MnS producer may disable metric production as well, for example in overload situations. This situation is indicated by the MnS producer with setting the operational state attribute to disabled. When production is resumed the operational state is set back to enabled.

The jobId attribute can be used to associate metrics from multiple PerfMetricJob instances. The jobId can be included when reporting performance metrics to allow a MnS consumer to associate received metrics for the same purpose. For example, it is possible to configure the same jobId value for multiple PerfMetricJob instances required to produce the measurements for a specific KPI.

The attribute performanceMetrics defines the performance metrics to be produced and the attribute granularityPeriod defines the granularity period to be applied.

All object instances below and including the instance name-containing the PerfMetricJob (base object instance) are scoped for performance metric production. Performance metrics are produced only on those object instances whose object class matches the object class associated to the performance metrics to be produced.

The optional attributes objectInstances and rootObjectInstances allow to restrict the scope. When the attribute objectInstances is present, only the object instances identified by this attribute are scoped. When the attribute rootObjectInstances is present, then the subtrees whose root objects are identified by this attribute are scoped. Both attributes may be present at the same time meaning the total scope is equal to the sum of both scopes. Object instances may be scoped by both the objectInstances and rootObjectInstances attributes. This shall not be considered as an error by the MnS producer.

When the performance metric requires performance metric production on multiple managed objects, which is for example the case for KPIs, the MnS consumer needs to ensure all required objects are scoped. Otherwise a PerfMetricJob creation request shall fail.

The attribute reportingCtrl specifies the method and associated control parameters for reporting the produced measurements to MnS consumers. Three methods are available: file-based reporting with selection of the file location by the MnS producer, file-based reporting with selection of the file location by the MnS consumer and stream-based reporting.

For file-based reporting, all performance metrics that are produced related to a "PerfMetricJob" instance for a reporting period shall be stored in a single reporting file.

When the administrative state is set to "UNLOCKED" after the creation of a "PerfMetricJob" the first granularity period shall start. When the administrative state is set to "LOCKED" or the operational state to "DISABLED", the ongoing reporting period shall be aborted, for streaming the ongoing granularity period. When the administrative state is set back to "UNLOCKED" or the operational state to "ENABLED" a new reporting period period shall start, in case of streaming a new granularity period.

Changes of all other configurable attributes shall take effect only at the beginning of the next reporting period, for streaming at the beginning of the next granularity period.

When the "PerfMetricJob" is deleted, the ongoing reporting period shall be aborted, for streaming the ongoing granularity period.

A PerfMetricJob creation request shall be rejected, if the requested performance metrics, the requested granularity period, the requested repoting method, or the requested combination thereof is not supported by the MnS producer.

Creation and deletion of PerfMetricJob instances by MnS consumers is optional; when not supported, PerfMetricJob instances may be created and deleted by the system or be pre-installed.

When the file retrieval NRM fragment is supported by the MnS producer, the "_linkToFiles" attribute shall be supported, for details on the usage of this attribute see the definition of the file retrieval NRM fragment.

4.3.31.2 Attributes

The PerfMetricJob IOC includes attributes inherited from Top IOC (defined in clause 4.3.29) and the following attributes:

Attribute name	S	isReadable	isWritable	isInvariant	isNotifyable
administrativeState	Μ	Т	Т	F	Т
operationalState	Μ	Т	F	F	Т
jobld	Μ	Т	Т	Т	Т
performanceMetrics	Μ	Т	Т	F	Т
granularityPeriod	Μ	Т	Т	F	Т
objectInstances	0	Т	Т	F	Т
rootObjectInstances	0	Т	Т	F	Т
reportingCtrl	Μ	Т	Т	F	Т
_linkToFiles	CO	Т	F	Т	F

4.3.31.3 Attribute constraints

Name	Definition
_linkToFiles	This attribute should be supported, when the MnS producer supports the
	file retrieval NRM fragment.

4.3.31.4 Notifications

The common notifications defined in clause 4.5 are valid for this IOC. In addition, the following set of notifications is also valid.

Name	S	Notes
notifyFileReady	Μ	
notifyFilePreparationError	Μ	

4.3.32 SupportedPerfMetricGroup <<dataType>>

4.3.32.1 Definition

This <<dataType>> captures a group of supported performance metrics, and associated (production and monitoring) granularity periods and reporting methods that are supported for the specified performance metric group.

4.3.32.2 Attributes

Attribute name	S	isReadable	isWritable	isInvariant	isNotifyable
performanceMetrics	Μ	Т	F	F	Т
granularityPeriods	Μ	Т	F	F	Т
reportingMethods	Μ	Т	F	F	Т
monitorGranularityPeriods	Μ	Т	F	F	Т

4.3.32.3 Attribute constraints

None

4.3.32.4 Notifications

Not applicable.

4.3.33 ReportingCtrl <<choice>>

4.3.33.1 Definition

This <<choice>> defines the method for reporting collected performance metrics to MnS consumers as well as the parameters for configuring the reporting function. It is a choice between the control parameter required for the reporting methods, whose presence selects the reporting method as follows:

When only the fileReportingPeriod attribute is present (CHOICE_1), the MnS producer shall store files on the MnS producer at a location selected by the MnS producer and, on condition that an appropriate subscription is in place, inform the MnS consumer about the availability of new files and the file location using the notifyFileReady notification. In case the preparation of a file fails, "notifyFilePreparationError" shall be sent instead.

When the "fileReportingPeriod" and "notificationRecipientAddress" attributes are present (CHOICE_2), then the MnS producer shall behave like described for the case that only the "fileReportingPeriod" is present. In addition, the MnS producer shall create on behalf of the MnS consumer a subscription, using "NtfSubscriptionControl", for the notification types "notifyMOICreation" and "notifyMOIDeletion" related to the "File" instances that will be produced later. In case an existing subscription does already include the "File" instances to be produced, no new subscription shall be created. The "notificationRecipientAddress" attribute in the created "NtfSubscriptionControl" instance shall be set to the value of the "notificationRecipientAddress" in the related "PerfMetricJob". This feature is called implicit notification subscription, as opposed to the case where the MnS consumer creates the subscription (explicit notification subscription). When the related "PerfMetricJob" is deleted, the "NtfSubscriptionControl" instance created due to the request for implicit subscription shall be deleted as well.

When only the fileReportingPeriod and fileLocation attributes are present (CHOICE_3), the MnS producer shall store the files on a MnS consumer, that can be any entity such as a file server, at the location specified by fileLocation. No notification is emitted by the MnS producer.

When only the streamTarget attribute is present (CHOICE_4), the MnS producer shall stream the data to the location specified by streamTarget.

For the file-based reporting methods the fileReportingPeriod attribute specifies the time window during which collected measurements are stored into the same file before the file is closed and a new file is opened.

Attribute name	S	isReadable	isWritable	isInvariant	isNotifyable
CHOICE_1.1 fileReportingPeriod	CM	Т	Т	F	Т
CHOICE_2.1 fileReportingPeriod	CM	Т	Т	F	Т
CHOICE_2.2 notificationRecipientAddress	CM	Т	Т	F	Т
CHOICE_3.1 fileReportingPeriod	CM	Т	Т	F	Т
CHOICE_3.2 fileLocation	CM	Т	Т	F	Т
CHOICE_4.1 streamTarget	CM	Т	Т	F	Т

4.3.33.2 Attributes

4.3.33.3 Attribute constraints

	Name	Definition
CHOICE_1.1	fileReportingPeriod	This attribute shall be supported, when the MnS producer supports file based reporting and storing files on the MnS producer.
	fileReportingPeriod notificationRecipientAddress	These attributes shall be supported, when the MnS producer supports file based reporting, storing files on the MnS producer and implicit notification subscription.
CHOICE_3.1 CHOICE_3.2	fileReportingPeriod fileLocation	These attributes shall be supported, when MnS producer supports file based reporting and storing files on a MnS consumer.
CHOICE_4.1	streamTarget	This attribute shall be supported, when the MnS producer supports stream-based reporting.

4.3.33.4 Notifications

The subclause 4.5 of the <<IOC>> using this <</dataType>> as one of its attributes, shall be applicable.

4.3.34 ThresholdInfo <<dataType>>

4.3.34.1 Definition

This data type defines a single threshold level.

4.3.34.2 Attributes

Attribute name	S	isReadable	isWritable	isInvariant	isNotifyable
performanceMetrics	Μ	Т	Т	F	Т
thresholdDirection	Μ	Т	Т	F	Т
thresholdValue	Μ	Т	Т	F	Т
hysteresis	0	Т	Т	F	Т

4.3.34.3 Attribute constraints

None

4.3.34.4 Notifications

The subclause 4.5 of the <<IOC>> using this <</dataType>> as one of its attributes, shall be applicable.

4.3.35 TraceReference <<dataType>>

4.3.35.1 Definition

This <<<dataType>> defines a globally unique identifier, which uniquely identifies the Trace Session that is created by the TraceJob. It is composed of the MCC, MNC (resulting in PLMN identifier) and the trace identifier.

4.3.35.2 Attributes

Attribute name	S	isReadable	isWritable	isInvariant	isNotifyable
mcc	Μ	Т	Т	Т	N/A
mnc	Μ	Т	Т	Т	N/A
traceld	Μ	Т	Т	Т	N/A

4.3.36 AreaConfig <<dataType>>

4.3.36.1 Definition

This <<<dataType>> defines the area for which measurement logging should be performed. It is described by a list of cells and a list of frequencies.

4.3.36.2 Attributes

Attribute name	S	isReadable	isWritable	isInvariant	isNotifyable
freqInfo	Μ	Т	Т	F	Т
pciList	Μ	Т	Т	F	Т

4.3.37 FreqInfo <<dataType>>

4.3.37.1 Definition

This <<<dataType>> defines the RF reference frequency and the frequency operating bands used in a cell for a given direction (UL or DL) in FDD or for both UL and DL directions in TDD.

4.3.37.2 Attributes

Attribute name	S	isReadable	isWritable	isInvariant	isNotifyable
arfcn	Μ	Т	Т	F	Т
freqBands	Μ	Т	Т	F	Т

4.3.38 AreaScope <<dataType>>

4.3.38.1 Definition

This <<dataType>> defines the area scope of MDT.

The Area Scope parameter in LTE and NR is either:

- list of Cells, identified by E-UTRAN-CGI or NG-RAN CGI. Maximum 32 CGI can be defined.
- list of Tracking Area, identified by TAC. Maximum of 8 TAC can be defined.
- list of Tracking Area Identity, identified by TAC with associated plmn-Identity perTAC-List containing the PLMN identity for each TAC. Maximum of 8 TAI can be defined.

4.3.38.2 Attributes

Attribute name	S	isReadable	isWritable	isInvariant	isNotifyable
choice					
> eutraCellIdList	0	Т	Т	F	Т
> nrCellIdList	0	Т	Т	F	Т
> tacList	0	Т	Т	F	Т
> taiList	0	Т	Т	F	Т

4.3.39 Tai <<dataType>>

4.3.39.1 Definition

This <<dataType>> defines a Tracking Area Identity (TAI) as specified in clause 28.6 of TS 23.003 [5], clause 8.2 of TS 38.300 [33] and clause 9.3.3.11 of TS 38.413 [34]. It is composed of the PLMN identifier (PLMN-Id, which is composed of the MCC and MNC) and the Tracking Area Code (TAC).

4.3.39.2 Attributes

Attribute name	S	isReadable	isWritable	isInvariant	isNotifyable
mcc	Μ	Т	Т	Т	N/A
mnc	Μ	Т	Т	Т	N/A
tac	Μ	Т	Т	Т	N/A

4.3.40 MbsfnArea <<dataType>>

4.3.40.1 Definition

This <<<dataType>>> defines a MBSFN area. It is composed of the MBSFN Area identifier and the carrier frequency (EARFCN).

4.3.40.2 Attributes

Attribute name	S	isReadable	isWritable	isInvariant	isNotifyable
mbsfnAreald	Μ	Т	Т	F	Т
earfcn	Μ	Т	Т	F	Т

4.3.41 MnsRegistry

4.3.41.1 Definition

This IOC is a container for MnsInfo IOC-s. It can be contained only by SubNetwork IOC. A SubNetwork IOC can contain only one instance of MnsRegistry.

The IOC is instantiated by the system.

4.3.41.2 Attributes

The MnsRegistry IOC includes the attributes inherited from Top IOC (defined in clause 4.3.29).

4.3.41.3 Attribute constraints

None.

4.3.41.4 Notifications

None.

4.3.42 MnsInfo

4.3.42.1 Definition

This IOC represents an available Management Service (MnS) and provides the data required to support its discovery. It is name-contained by MnsRegistry.

This information is used by the consumer to discover the producers of specific Management Services and to derive the addresses of the Management Service.

Attributes mnsLabel, mnsType, and mnsVersion are used to describe the Management Service.

Attribute mnsAddress is used to provide addressing information for the Management Service operations.

Attribute mnsScope is used to provide information about the management scope of the Management Service. The management scope is defined as the set of managed object instances that can be accessed using the Management Service.

4.3.42.2 Attributes

The MnsInfo IOC includes the attributes inherited from Top IOC (defined in clause 4.3.29) and the following attributes:

Attribute name	s	isReadable	isWritable	isInvariant	isNotifyable
mnsLabel	М	Т	F	F	Т
mnsType	М	Т	F	F	Т
mnsVersion	М	Т	F	F	Т
mnsAddress	М	Т	F	F	Т
mnsScope	М	Т	F	F	Т

4.3.43 ProcessMonitor <<DataType>>

4.3.43.1 Definition

This data type provides attributes to monitor the progress of processes with specific purpose and limited lifetime running on MnS producers. It may be used as data type for dedicated progress monitor attributes when specifying the management representation of these processes. The attributes in this clause are defined in a generic way. For some attributes specialisations may be provided when specifying a concrete process representation.

If a management operation on some IOCs triggers an associated asynchronous process (whose progress shall be monitored), this should also result in creating an attribute named "processMonitor" (of type "ProcessMonitor") in these IOC(s). The processMonitor attribute may be accompanied by use-case specific additional data items.

The progress of the process is described by the "status" and "progressPercentage" attributes. Additional textual qualifications for the "status" attribute may be provided by the "progressStateInfo" and "resultStateInfo" attributes.

When the process is instantiated, the "status" is set to "NOT_RUNNING" and the "progressPercentage" to "0". The MnS producer decides when to start executing the process and to transition into the "RUNNING" state. This time is captured in the "startTime" attribute. Alternatively, the process may start to execute directly upon its instantiation. One alternative must be selected when using this data type.

During the "RUNNING" state the "progressPercentage" attribute may be repeatedly updated. The exact semantic of this attribute is subject to further specialisation. The "progressInfo" attribute may be used to provide additional textual information in the "NOT_RUNNING", "CANCELLING" and "RUNNING" states. Further specialisation of "progressStateInfo" may be provided where this data type is used.

Upon successful completion of the process, the "status" attribute is set to "FINISHED", the "progressPercentage" to 100%. The time is captured in the "endTime" attribute. Additional textual information may be provided in the "resultStateInfo" attribute. The type of "resultStateInfo" in this data type definition is "String". Further specialisation of "resultStateInfo" may be provided where this data type is used.

In case the process fails to complete successfully, the "status" attribute is set to "FAILED" or "PARTIALLY_FAILED", the current value of "progressPercentage" is frozen, and the time captured in "endTime". The "resultStateInfo" specifies the reason for the failure. Specific failure reasons may be specified where the data type defined in this clause is used. The exact semantic of failure may be subject for further specialisation as well.

In case the process is cancelled, the "status" attribute is first set to "CANCELLING" and when the process is really cancelled then to "CANCELLED". The transition to "CANCELLED" is captured in the "endTime" attribute. The value of "progressPercentage" is frozen. Additional textual information may be provided in the "resultStateInfo" attribute.

The "resultStateInfo" attribute is provided only for additional textual qualification of the states "FINISHED", "FAILED", "PARTIALLY_FAILED" or "CANCELLED". It shall not be used for making the outcome, that the process may produce in case of success, available.

The process may have to be completed within a certain time after its creation, for example because required data may not be available any more after a certain time, or the process outcome is needed until a certain time and when not provided by this time is not needed any more. The time until the MnS producer automatically cancels the process is indicated by the "timer" attribute.

4.3.43.2 Attributes

Attribute name	S	isReadable	isWritable	isInvariant	isNotifyable
id	Μ	Т	F	F	Т
status	Μ	Т	F	F	Т
progressPercentage	0	Т	F	F	Т
progressStateInfo	0	Т	F	F	Т
resultStateInfo	0	Т	F	F	Т
<u>startTime</u>	0	Т	F	F	Т
endTime	0	Т	F	F	Т
timer	0	Т	Т	F	F

4.3.44 Files

4.3.44.1 Definition

This IOC represents a collection of files. It can be name-contained by "SubNetwork", "ManagedElement", "PerfMetricJob" or "TraceJob". The "Files" object name-contains "File" objects, that represent the files of the collection. File collections allow to structure related files under a common root.

Instances of "Files" are created by MnS producers. They shall be created at latest when the first file of the collection becomes available for retrieval by MnS consumers.

The attributes of "Files" represent properties of the file collection and not properties of individual files.

When the file retrieval NRM fragment is used together with a data collection job ("PerfMetricJob" or "TraceJob") the following provisions shall apply:

- The "Files" object shall be created at the same time as the object representing the data collection job.
- The attributes "jobRef" and "jobId" shall be supported and present in a "Files" instance. They shall identify the job that the files in the file collection relate to.
- A "Files" instance shall contain files related to one and only one job.
- The files produced by one job shall be contained in one and only one "Files" instance.
- The job object shall support an attribute with a link to the created "Files" instance ("_linkToFiles").
- The attribute "_linkToFiles" shall be returned in the job creation response, if the stage 3 protocol supports returning attributes in an object creation response.
- The MnS producer decides where to name-contain the "Files" instance related to a job.

The attribute "_linkToFiles" allows a MnS consumer to create simple and targeted subscriptions for "notifyFileReady", "notifyFilePreparationError" and file related notifications "notifyFileDeletion", or ""notifyMOIChanges", notifyMOICreation", and notifyMOIDeletion" related to "File" instances created or deleted under the "Files" instance of a specific job. The subscription needs to scope simply objects one level below the "Files" object.

In addition, the attribute "_linkToFiles" allows for simple deployments not relying on notifications for reporting the availability of new files, where the MnS consumer polls regularly for new files under "Files".

4.3.44.2 Attributes

Attribute name	S	isReadable	isWritable	isInvariant	isNotifyable
numberOfFiles	Μ	Т	F	F	F
Attributes related to roles					
jobRef	СМ	Т	F	Т	F
jobld	СМ	Т	F	Т	F

4.3.44.3 Attribute constraints

Name	Definition
jobRef	Condition: This attribute shall be supported when "PerfMetricJob" or "TraceJob" are
Support Qualifier	supported.
jobld	Condition: This attribute shall be supported when "PerfMetricJob" or "TraceJob" are
Support Qualifier	supported.

4.3.44.4 Notifications

The common notifications defined in clause 4.5 are valid for this IOC, without exceptions or additions.

4.3.45 File

4.3.45.1 Definition

This IOC represents a file. It is name-contained by "Files".

When a file becomes available on a MnS producer for retrieval by a MnS consumer, the MnS producer shall create a "File" instance representing that file.

The time of creation shall be captured by the MnS producer in the "fileReadyTime" attribute. The MnS producer shall keep the file at least until the time specified by "fileExpirationTime". After that time the MnS producer may delete the "File" instance. The "fileExpirationTime" is determined by the MnS producer based on considerations such as available storage space or file retention policies.

The attributes "fileSize", "fileCompression", "fileDataType" and "fileFormat" describe the file properties.

The "fileLocation" attribute indicates the address where the file can be retrieved. The address includes the file transfer protocol (schema). Allowed file transfer protocols are "sftp", "ftpes" and "https".

The value of "fileLocation" can be identical to or different from the address of the "File" instance. The attribute "fileContent" is provided for retrieving the actual file content. When identifying in the Read request a "File" instance and specifying only the "fileContent" attribute be returned, then only the file content shall be returned in the response. Note, as usual, multiple attributes can be specified to be returned, so that the file content together with some or all file meta data attributes can be returned in response to a single request.

In case the "fileLocation" specifies a location different than the "File" object location, then the attribute "fileContent" cannot be used for retrieving the file content. For example, the "File" object location may be given by

"https://companyA.com/ManagedElement=1/Files=1/File=1

and the value of the "fileLocation" attribute by

[&]quot;sftp://companyA.com/datastore/fileName.xml"

In this case the file needs to be retrieved using "sftp" from "sftp://companyA.com/datastore/fileName.xml". Attempts to read the "fileContent" attribute shall return an error.

When the file retrieval NRM fragment is used together with a data collection job ("PerfMetricJob" or "TraceJob") the following provisions shall apply:

- The attributes "jobRef" and "jobId" shall be supported and present. They shall identify the job that the file is related to.

The attributes "jobRef" and "jobId" allow to set notification filters in the subscription in such a way that only "notifyMOICreation", "notifyMOIDeletion" and "notifyMOIChanges" notifications are sent to subscribed MnS consumers if the created or deleted "File" instance represents data related to jobs the subscribed MnS consumer created or is interested in.

Upon creation of a "File" instance, a notification of type "notifyMOICreation" or "notifyMOIChanges" shall be emitted to subscribed MnS consumers as usual. For the case that the file contains performance metric data ("fileDataType" is "PERFORMANCE") the MnS producer shall emit either a notification of type "notifyMOICreation" or "notifyMOIChanges" or of type "notifyFileReady". The MnS consumer selects the notification type he wishes to receive with the subscription created on the MnS producer.

The "objectClass" and "objectInstance" parameters in the notification header of "notifyFileReady" shall identify the new "File" instance, instead of the related "PerfMetricJob", "TraceJob", "ManagedElement" or "ManagementNode" as described in 3GPP TS 28.532 [27], clause 11.6.1.1.1 for the case that "notifyFileReady" is used as part of the file data reporting MnS.

The notification "notifyFilePreparationError" shall be supported as well by the "File" object. It shall be sent when an error occurs during the preparation of the file. No "notifyFileReady" or "notifyMOICreation" or "notifyMOIChanges" shall be sent in that case. The "objectClass" and "objectInstance" parameters of the notification header shall identify the new "File" instance representing the corrupted file, instead of the related "PerfMetricJob", "TraceJob", "ManagedElement" or "ManagementNode" as described in 3GPP TS 28.532 [27], clause 11.6.1.1.1 for the case that "notifyFilePreparationError" is used as part of the file data reporting MnS. When the file is not created at all or deleted, the "objectClass" and "objectInstance" parameters of the notification header are populated as described in 3GPP TS 28.532 [27], clause 11.6.1.1.1. Note that to receive "notifyFilePreparationError" in that case the notification subscription needs to include these objects in its scope.

Attribute name	S	isReadable	isWritable	isInvariant	isNotifyable
fileLocation	М	Т	F	Т	F
fileCompression	Μ	Т	F	Т	F
fileSize	0	Т	F	Т	F
fileDataType	0	Т	F	Т	F
fileFormat	0	Т	F	Т	F
fileReadyTime	0	Т	F	Т	F
fileExpirationTime	0	Т	F	Т	F
fileContent	Μ	Т	F	Т	F
Attributes related to roles					
jobRef	CM	Т	F	Т	F
jobld	CM	Т	F	Т	F

4.3.45.2 Attributes

4.3.45.3 Attribute constraints

Name	Definition
jobRef	Condition: This attribute shall be supported when "PerfMetricJob" or "TraceJob" are
Support Qualifier	supported.
jobld	Condition: This attribute shall be supported when "PerfMetricJob" or "TraceJob" are
Support Qualifier	supported.

4.3.45.4 Notifications

The common notifications defined in clause 4.5 are valid for this IOC. In addition, the following set of notifications is also valid.

Name	S	Notes
notifyFileReady	Μ	
notifyFilePreparationError	Μ	

4.3.46 FileDownloadJob

4.3.46.1 Definition

The "FileDownloadJob" represents a job on a MnS producer that downloads a file to the MnS producer. It can be namecontained by "ManagedElement" or "SubNetwork".

A "FileDownloadJob" is created by a MnS consumer to request that the MnS producer download a file from a specified location. The creation request contains the information required by the MnS producer to download the file, namely the attribute "fileLocation".

The creation request may contain as well a "notificationRecipientAddress". If present, this attribute instructs the MnS producer to create, on behalf of the MnS consumer, a subscription for attribute value change notifications of the new "FileDownloadJob" (implicit notification subscription). In case the MnS producer supports the notification type "notifyMOIChanges", the created subscription shall be for this type, otherwise for "notifyMOIAttributeValueChanges". The MnS consumer needs to be prepared to receive either of them. The "notificationRecipientAddress" attribute of the created "NtfSubscriptionControl" object shall be set to the value of the "notificationRecipientAddress" in the "FileDownloadJob" creation request.

The "jobMonitor" attribute represents the status of a file download job and includes information the MnS consumer can use to monitor the progress and result of the file download job. The data type of this attribute is "ProcessMonitor". The following specialisations are provided for this data type for the file download job:

- The "status" attribute values are "NOT_STARTED", "RUNNING", "CANCELLING", "FINISHED, "FAILED" and "CANCELLED". The values "SUSPENDED" and "PARTIALLY_FAILED" are not used.
- The MnS consumer can set the value of the "timer" attribute to specify the time by which the file download is expected to complete, i.e. to indicate how long the file is available for download. If the timer expires before the MnS producer has finished the job the "status" is set to "FAILED" and "resultStateInfo" is set to "TIMER_EXPIRED".
- The "progessPercentage" attribute indicates how much percent of the file is already downloaded as measured by downloaded bytes from total file size in bytes.
- No specialisations are provided for the "progressStateInfo" attribute. Vendor specific information may be provided though.
- For the case that the "status" is equal to "FAILED" the "resultStateInfo" attribute shall indicate one of the following failure reasons: "UNKNOWN", "NO_STORAGE", "LOW_MEMROY", "NO_CONNECTION_TO_REMOTE_SERVER", "FILE_NOT_AVAILABLE", "DNS_CANNOT_BE_RESOLVED", "TIMER_EXPIRED", "OTHER".
- For the case that the "status" is equal to "FINISHED" or "CANCELLED" no specialisations are provided for the "resultStateInfo" attribute. Vendor specific information may be provided though.

Once the job is complete with "jobStatus" equal to "FINISHED", "CANCELLED", or "FAILED" the MnS consumer shall delete the "FileDownloadJob". The MnS producer may also delete the "FileDownloadJob".

4.3.46.2 Attributes

Attribute name	S	isReadable	isWritable	isInvariant	isNotifyable
fileLocation	М	Т	Т	Т	F
notificationRecipientAddress	0	Т	Т	Т	F
cancelJob	М	Т	Т	F	Т
jobMonitor	М	Т	Т	F	Т

4.3.46.3 Attribute constraints

None.

4.3.46.4 Notifications

The common notifications defined in clause 4.5 are valid for this IOC, without exceptions or additions.

4.3.42.3 Attribute constraints

None.

4.3.42.4 Notifications

The configuration notifications defined in clause 4.5.2 are valid for this IOC.

4.3.47 ManagementDataCollection

4.3.47.1 Definition

This IOC represents a management data collection request job. The requested data could be of kind Trace, MDT (Minimization of Drive Test), RLF (Radio Link Failure) report, RCEF (RRC Connection Establishment Failure) report, PM (performance measurements), KPI (end-to-end key performance indicators) or a combination of these.

The attribute "managementData" defines the management data which shall be reported. This may either include a list of data categories or a list of management data identified with their name. For further details see clause 4.3.50. The "targetNodeFilter" attribute can be used to target object instance(s) producing the required management data. It is assumed that the consumer may not have detailed knowledge of the network and hence may not identify the exact object instance producing the required management data. In this case consumer can request management data, specified by 3GPP, produced by certain object instance (s) based on a particular location, the domain (CN or RAN) of the object instances, and the handled traffic (CP or UP) of the object instances.

To activate the production of the requested data, a MnS consumer has to create a "ManagementDataCollection" object instance on the MnS producer.

The MnS producer may derive multiple jobs ("PerfMetricJob", "TraceJob") from a single "ManagementDataCollection" job for collecting the required management data. If the MnS producer receives the collected data from multiple sources, it consolidates the data into a set of management data for reporting.

The attribute "collectionTimeWindow" specifies the time window for which the management data should be reported.

The attribute "reportingCtrl" specifies the method and associated control parameters for reporting the produced management data to MnS consumers. Three methods are available: file-based reporting with selection of the file location by the MnS producer, file-based reporting with selection of the file location by the MnS consumer and stream-based reporting.

The attribute "dataScope" configures, whether the management data should be reported per S-NSSAI or per 5QI, if applicable.

4.3.47.2 Attributes

Attribute Name	S	isReadable	isWritable	isInvariant	isNotifyable
managementData	Μ	Т	Т	Т	N/A
targetNodeFilter	Μ	Т	Т	Т	N/A
collectionTimeWindow	Μ	Т	Т	Т	N/A
reportingCtrl	Μ	Т	Т	Т	N/A
dataScope	0	Т	Т	Т	N/A

4.3.47.3 Attribute constraints

None.

4.3.47.4 Notifications

The common notifications defined in clause 4.5 are valid for this IOC. In addition, the following set of notifications is also valid.

Name	S	Notes
notifyFileReady	Μ	
notifyFilePreparationError	Μ	

4.3.48 TimeWindow <<dataType>>

4.3.48.1 Definition

This data type defines the start time and end time for which the management data should be reported.

4.3.48.2 Attributes

Attribute name	S	isReadable	isWritable	isInvariant	isNotifyable
startTime	Μ	Т	Т	Т	Т
endTime	Μ	Т	Т	Т	Т

4.3.48.3 Attribute constraints

None.

4.3.48.4 Notifications

The clause 4.5 of the <<IOC>> using this <<dataType>> as one of its attributes, shall be applicable.

4.3.49 NodeFilter <<dataType>>

4.3.49.1 Definition

This data type defines several selection criteria for the target node(s) i.e., the node(s) producing the requested management data.

The attribute "areaOfInterest" determines the location for which the management data is collected. The system translates the area into the target managed objects. The location is either configured by a list of TAI, a list of cells (identified either by NG-RAN CGI, E-UTRAN CGI or UTRAN CGI) or by a geographical area. The geographical area will be mapped to the cells providing coverage for this area. The cell coverage status at the time of the request is used for the mapping. Managed objects providing service to these cells are considered as target managed objects. Furthermore, an object which name contains or is associated to a managed object providing service to the considered cell, is considered as target managed object as well.

The attribute "networkDomain" is used to select a particular domain (e.g. RAN, CN) for which the management data is collected. The system translates this information into the target managed objects. Managed objects from this selected particular domain (e.g RAN, CN) are considered as target managed objects. Furthermore, an object which name contains or is associated to a managed object of that domain, is considered as target managed object as well.

The attribute "cpUpType" is used to select the traffic type (CP, UP) for which the management data is collected. The system translates this information into the target managed objects. Managed objects catering particular traffic type (CP, UP) are considered as target managed objects. Furthermore, an object which name contains or is associated to a managed object of that traffic type, shall be considered as target managed object as well.

The attribute "sst" is used to select the SST (Slice/Service Type)[22] for which the management data is collected. The system translates this information into the target managed objects. Managed objects related to particular SST will be considered as target managed objects.

If it is not possible to select the target node(s) (based on a particular selection criteria) deterministically, the selection criteria should not be used.

4.3.49.2 Attributes

Attribute name	S	isReadable	isWritable	isInvariant	isNotifyable
areaOfInterest	0	Т	Т	Т	N/A
networkDomain	0	Т	Т	Т	N/A
срUрТуре	0	Т	Т	Т	N/A
sst	0	Т	Т	Т	N/A

4.3.49.3 Attribute constraints

None.

4.3.49.4 Notifications

The subclause 4.5 of the <<IOC>> using this <</dataType>> as one of its attributes, shall be applicable.

4.3.50 ManagementData <<choice>>

4.3.50.1 Definition

This <<<choice>>> defines the management data which is requested. It is a choice between

- a list of data categories (attribute mgtDataCategory) This may include "COVERAGE", "CAPACITY", "MOBILITY", "ENERGY_EFFICIENCY", "ACCESSIBILITY" etc. The mapping of exact measurement with the requested category will be done at the producer and is implementation specific.
- a list of management data identified with their name (attribute "mgtDataName"). The management data name presents a specific single measurement (e.g. by selecting "RRU.PrbTotDl", see TS 28.552 [20] or "immediateMdt.nr.m1", see TS 32.422 [30]) or a set of measurements (e.g. measurement families such as RRU (radio resource utilization) or MM (mobility management) in case of PM, see TS 28.552 [20], or group of measurements such as "immediateMdt.nr" in case of MDT, see TS 32.422 [30]).

4.3.50.2 Attributes

Attribute name	S	isReadable	isWritable	isInvariant	isNotifyable
CHOICE_1.1 mgtDataCategory	Μ	Т	Т	Т	N/A
CHOICE_2.1 mgtDataName	Μ	Т	Т	Т	N/A

4.3.51 AreaOfInterest <<choice>>

4.3.51.1 Definition

This <<<choice>>> defines the area which shall be considered for the service.

4.3.51.2 Attributes

Attribute name	S	isReadable	isWritable	isInvariant	isNotifyable
CHOICE_1.1 geoAreaToCellMapping	Μ	Т	Т	Т	N/A
CHOICE_2.1 taiList	Μ	Т	Т	Т	N/A
CHOICE_3.1 nrCellIdList	Μ	Т	Т	Т	N/A
CHOICE_4.1 eutraCellIdList	Μ	Т	Т	Т	N/A
CHOICE_5.1 utraCellIdList	Μ	Т	Т	Т	N/A

4.3.51.3 Attribute constraints

Name	Definition
CHOICE_1.1 geoAreaToCellMapping	This attribute shall be supported, when a service is
	requested for a geographical area.
CHOICE_2.1 taiList	This attribute shall be supported, when a service is
	requested for TAI.
CHOICE_3.1 nrCellIdList	This attribute shall be supported, in case of NR cells.
CHOICE_4.1 eutraCellIdList	This attribute shall be supported, in case of E-UTRAN
	cells.
CHOICE_5.1 utraCellIdList	This attribute shall be supported, in case of UTRA cells.

4.3.52 GeoAreaToCellMapping <<dataType>>

4.3.52.1 Definition

This data type contains a geographical area and an association threshold. The geo-area is defined as a convex polygon using the attribute "geoArea".

The MnS producer shall map the geographical area to cells. There are two evaluation criteria whether a cell belongs to a geographical area or not. If attribute "associationThreshold" is absent, the location of the base station antenna determines the belonging. If attribute "associationThreshold" is configured, the coverage area is considered. The attribute "associationThreshold" determines the lower boundary of the coverage ratio. For example, if the "associationThreshold" is considered as included in the geographical area if at least 60% of the coverage area of that cell overlaps with the specified geographical area.

The mapping of the geographical area to cells is performed at instantiation of the IOC.

4.3.52.2 Attributes

Attribute name	S	isReadable	isWritable	isInvariant	isNotifyable
geoArea	Μ	Т	Т	F	N/A
associationThreshold	0	Т	Т	Т	N/A

4.3.53 GeoCoordinate <<dataType>>

4.3.53.1 Definition

This data type defines a geographical location on earth.

4.3.53.2 Attributes

Attribute name	S	isReadable	isWritable	isInvariant	isNotifyable
latitude	Μ	Т	Т	F	Т
longitude	Μ	Т	Т	F	Т

4.3.54 GeoArea <<datatype>>

4.3.54.1 Definition

This data type defines a geographical area. The geo-area is defined using a a convex polygon in the attribute "convexGeoPolygon".

4.3.54.2 Attributes

Attribute name	S	isReadable	isWritable	isInvariant	isNotifyable
convexGeoPolygon	Μ	Т	Т	F	N/A

4.3.55 ExcessPacketDelayThresholds <<dataType>>

4.3.55.1 Definition

This <<dataType>> defines a excess packet delay threshold information to enable the calculation of the PDCP Excess Packet Delay in the uplink in case of M6 uplink measurements are requested. The excess packet delay threshold information is specified with the 5QI value and excess packet delay threshold value.

4.3.55.2 Attributes

Attribute name	S	isReadable	isWritable	isInvariant	isNotifyable
fiveQIValue	Μ	Т	Т	F	Т
excessPacketDelayThresholdValue	Μ	Т	Т	F	Т

4.3.55.3 Attribute constraints

None

4.3.55.4 Notifications

The subclause 4.5 of the <<IOC>> using this <</dataType>> as one of its attributes, shall be applicable.

4.4 Attribute definitions

4.4.1 Attribute properties

The following table defines the properties of attributes specified in the present document.

Attribute Name	Documentation and Allowed Values	Properties
numberOfFiles	Number of files in a file collection.	Type: Integer multiplicity: 1
	allowedValues: NA	isOrdered: N/A isUnique: N/A defaultValue: None isNullable: False
fileLocation	Location of the file incl. the file transfer protocol, and the file	Type: String
		multiplicity: 1 isOrdered: N/A isUnique: N/A
	The allowed file transfer protocols are: - sftp	defaultValue: None isNullable: False
	- ftpes - https	
	Examples: "sftp://companyA.com/datastore/fileName.xml", "https://companyA.com/ManagedElement=1/Files=1/File=1	
	allowedValues: NA	
fileCompression	Name of the algorithm used for compressing the file. An empty	Type: String
	or absent "fileCompression" parameter indicates the file is not	multiplicity: 1
	compressed. The MnS producer selects the compression	isOrdered: N/A
	algorithm. It is encouraged to use popular algorithms such as GZIP.	isUnique: N/A defaultValue: None
		isNullable: False
(III. 0)	allowedValues: N/A	—
fileSize	Size of the file.	Type: Integer multiplicity: 1
	Unit is byte.	isOrdered: N/A isUnique: N/A
	allowedValues: non-negative integers	defaultValue: None isNullable: False
fileDataType	Type of the management data stored in the file.	Type: ENUM multiplicity: 1
	AllowedValues:	isOrdered: N/A
	- "PERFORMANCE" - "TRACE"	isUnique: N/A defaultValue: None
	- "ANALYTICS"	isNullable: False
	- "PROPRIETARY"	
	The value "PERFORMANCE" refers to measurements and KPIs.	
fileFormat	Identifier of the XML or ASN.1 schema (incl. its version) used to produce the file content.	Type: String multiplicity: 1 isOrdered: N/A
	allowedValues: N/A	isUnique: N/A defaultValue: None
(l. D		isNullable: False
fileReadyTime	Date and time, when the file was closed (the last time) and made available on the MnS producer. The file content will not be	Type: DateTime multiplicity: 1 isOrdered: N/A
	changed anymore. allowedValues: N/A	isUnique: N/A defaultValue: None
		isNullable: False
fileExpirationTime	Date and time after which the file may be deleted.	Type: DateTime multiplicity: 1
	allowedValues: N/A	isOrdered: N/A isUnique: N/A defaultValue: None
fileContent	File content	isNullable: False
fileContent	File content.	Type: String multiplicity: 1
	allowedValues: N/A	isOrdered: N/A
		isUnique: N/A defaultValue: None
		isNullable: False

Attribute Name	Documentation and Allowed Values	Properties
jobMonitor	Provides monitoring for the file download job. The data type of	Type: JobMonitor
	this attribute is the "ProcessMonitor" as defined in clause 4.3.43	multiplicity: 1
	with the specialisations defined in clause 4.3.44.1.	isOrdered: N/A
		isUnique: N/A
	allowedValues: N/A	defaultValue: None
		isNullable: False
cancelJob	Setting this attribute to "TRUE" cancels the file download job. As	Type: ENUM
	specified in the definition of "ProcessMonitor", cancellation is	multiplicity: 01
	possible in the "NOT_STARTED" and "RUNNING" state. Setting	isOrdered: N/A
	the attribute to "FALSE" has no observable result.	isUnique: N/A
		defaultValue: FALSE
	allowedValues: TRUE, FALSE	isNullable: False
FileDownload lob iobMonitor re	Provides the following specialisation for the "resultStateInfo"	Type: String
sultStateInfo	attribute of the "ProcessMonitor" data type for the	multiplicity: 01
Suicialenno	"FileDownloadJob".	isOrdered: N/A
	In the event the file download faile, and the "status" is equal to	isUnique: N/A
	In the event the file download fails, and the "status" is equal to	defaultValue: None
	"FAILED", it provides the reason for the failure.	isNullable: False
	allowedValues for "status" = "FAILED":	
	- NULL	
	- UNKNOWN	
	- NO_STORAGE	
	- LOW_MEMORY	
	- NO_CONNECTION_TO_REMOTE_SERVER	
	- FILE_NOT_AVAILABLE	
	- DNS_CANNOT_BE_RESOLVED	
	- TIMER_EXPIRED	
	- OTHER	
	The allowed values for "FINISHED" or "CANCELLED" are	
	vendor specific.	
heartbeatNtfPeriod	Periodicity of the heartbeat notification emission. The value of	type: Integer
	zero has the special meaning of stopping the heartbeat	multiplicity: 1
	notification emission.	isOrdered: N/A
		isUnique: N/A
	Unit is in seconds.	defaultValue: 0
		isNullable: False
	AllowedValues: non-negative integers	
triggerHeartbeatNtf	Setting this attribute to TRUE triggers an immediate additional	type: ENUM
	heartbeat notification emission. Setting the value to FALSE has	multiplicity: 1
	no observable result.	isOrdered: N/A
		isUnique: N/A
	The periodicity of notifyHeartbeat emission is not changed.	defaultValue: FALSE
		isNullable: False
	AllowedValues: TRUE, FALSE	
notificationRecipientAddress	Address of the notification recipient.	type: String
		multiplicity: 1
	allowedValues: N/A	isOrdered: N/A
		isUnique: N/A
		defaultValue: None
		isNullable: False

Attribute Name	Documentation and Allowed Values	Properties
notificationTypes	Notification types of notifications that are candidates for being forwarding to the notification recipient. If this attribute is absent, notifications of all types are candidates for being forwarding to the notification recipient. If the notificationFilter attribute is absent, all candidate	type: ENUM multiplicity: * isOrdered: False isUnique: True defaultValue: None isNullable: False
	notifications are forwarded to the notification recipient, otherwise the candidate notifications are discriminated by the filter specified by the notificationFilter attribute.	
	Below is a list of notificationType values that are defined in 3GPP specifications. If the notificationType itself is supported by the system, it shall be supported in the NtfSubscriptionControl.notificationTypes attribute as well. Other notificationTypes defined by SDOs or enterprises may also be supported.	
	AllowedValues: - notifyMOICreation - notifyMOIDeletion - notifyMOIAttributeValueChanges - notifyMOIChanges	
	 notifyEvent notifyNewAlarm notifyChangedAlarm notifyAckStateChanged 	
	 notifyComments notifyCorrelatedNotificationChanged notifyChangedAlarmGeneral notifyClearedAlarm notifyAlarmLictRobuilt 	
	 notifyAlarmListRebuilt notifyPotentialFaultyAlarmList notifyFileReady notifyFilePreparationError notifyThresholdCrossing 	
notificationFilter	Filter to be applied to candidate notifications identified by the notificationTypes attribute. Only notifications that pass the filter criteria are forwarded to the notification recipient. All other notifications are discarded. The filter can be applied to any field of a notification.	type: String multiplicity: 01 isOrdered: N/A isUnique: N/A defaultValue: None isNullable: False
	allowedValues: N/A	-
scope	Scopes the managed object instances included in the notification subscription. If this attribute is absent, all objects below and including the base object are scoped.	type: Scope multiplicity: 01 isOrdered: N/A isUnique: N/A
	allowedValues: N/A	defaultValue: None isNullable: False

scopeTypeIf the optional scopeLevel attribute allowed values of scopeType are BAThe value BASE_ONLY indicates on selected.The value BASE_ALL indicates the b subordinate objects (incl. the leaf objects (incl. the leaf objects)If the scopeLevel attribute is support values of scopeType are BASE_NTH BASE_SUBTREE.The value BASE_NTH_LEVEL indicates which is specified by the scopeLevel object are selected. The base objectThe value BASE_SUBTREE indicates subordinate objects down to and include level, which is specified by the scope selected. The base object is at scope allowedValues: N/A	ASE_ONLY and BASE_ALL. ly the base object is ase object and all of its ects) are selected. Inted and present, allowed H_LEVEL and ates all objects on the level, el attribute, below the base is at scopeLevel zero. Is the base object and all uding the objects on the eLevel attribute, are	type: ENUM multiplicity: 1 isOrdered: N/A isUnique: N/A defaultValue: None isNullable: False
The value BASE_ONLY indicates onl selected. The value BASE_ALL indicates the b subordinate objects (incl. the leaf object of the scopeLevel attribute is support values of scopeType are BASE_NTH BASE_SUBTREE. The value BASE_NTH_LEVEL indicate which is specified by the scopeLevel object are selected. The base object The value BASE_SUBTREE indicate subordinate objects down to and inclu- level, which is specified by the scope- selected. The base object is at scope-	ly the base object is ase object and all of its ects) are selected. Inted and present, allowed H_LEVEL and attes all objects on the level, el attribute, below the base is at scopeLevel zero. Is the base object and all uding the objects on the eLevel attribute, are	isOrdered: N/A isUnique: N/A defaultValue: None
selected. The value BASE_ALL indicates the b subordinate objects (incl. the leaf objects) If the scopeLevel attribute is supported values of scopeType are BASE_NTH BASE_SUBTREE. The value BASE_NTH_LEVEL indicated which is specified by the scopeLevel object are selected. The base object The value BASE_SUBTREE indicated subordinate objects down to and inclu- level, which is specified by the scoped selected. The base object is at scoped	ase object and all of its ects) are selected. rted and present, allowed H_LEVEL and tes all objects on the level, el attribute, below the base is at scopeLevel zero. s the base object and all uding the objects on the eLevel attribute, are	
subordinate objects (incl. the leaf objects) If the scopeLevel attribute is supported values of scopeType are BASE_NTH BASE_SUBTREE. The value BASE_NTH_LEVEL indicate which is specified by the scopeLeve object are selected. The base object The value BASE_SUBTREE indicate subordinate objects down to and inclu- level, which is specified by the scope selected. The base object is at scope	ects) are selected. rted and present, allowed H_LEVEL and tes all objects on the level, el attribute, below the base is at scopeLevel zero. s the base object and all uding the objects on the eLevel attribute, are	
values of scopeType are BASE_NTI BASE_SUBTREE. The value BASE_NTH_LEVEL indica which is specified by the scopeLeve object are selected. The base object The value BASE_SUBTREE indicate subordinate objects down to and inclu level, which is specified by the scope selected. The base object is at scope	H_LEVEL and tes all objects on the level, attribute, below the base is at scopeLevel zero. s the base object and all uding the objects on the eLevel attribute, are	
which is specified by the scopeLeve object are selected. The base object The value BASE_SUBTREE indicate subordinate objects down to and inclu level, which is specified by the scope selected. The base object is at scope	al attribute, below the base is at scopeLevel zero. If the base object and all uding the objects on the eLevel attribute, are	
subordinate objects down to and inclu level, which is specified by the scope selected. The base object is at scope	uding the objects on the eLevel attribute, are	
allowedValues: N/A		•
allowedValues: N/A		
		te un e e lant
scopeLevel See definition of scopeType attribute	Э.	type: Integer
allowedValues: N/A		multiplicity: 1 isOrdered: N/A
allowed values. N/A		isUnique: N/A
		defaultValue: None
		isNullable: False
farEndEntity The value of this attribute shall be the		
far end network entity to which the re		multiplicity: 01
As an example, with EP_Iucs, if the		isOrdered: N/A
contained by one RncFunction inst		isUnique: N/A
is the Distinguished Name of the Msc		defaultValue: None isNullable: False
instance to which this lucs reference	point is related.	
allowedValues: N/A		
linkType This attribute defines the type of the l	ink.	type: String
<i>y</i> ₁ .		multiplicity: 0*
allowedValues: Signalling, Bearer, O	AM&P, Other or multiple	isOrdered: False
combinations of this type.		isUnique: True
		defaultValue: None
locationName The physical location of this entity (e.	a an address)	isNullable: False type: String
	y. an autress).	multiplicity: 01
allowedValues: N/A		isOrdered: N/A
		isUnique: N/A
		defaultValue: None
		isNullable: False
monitorGranularityPeriod Granularity period used to monitor mo		type: Integer
crossings. The period is defined in se		multiplicity: 1 isOrdered: N/A
		isUnique: True
See Note 5		defaultValue: None
		isNullable: False
allowedValues: Integer with a minimu		
monitorGranularityPeriods Granularity periods supported for the	monitoring of associated	type: Integer
measurement types for thresholds. The	he period is defined in	multiplicity: *
seconds.		isOrdered: False
allowed Values: Integer with a minimu	im value of 1	isUnique: True defaultValue: None
allowedValues: Integer with a minimu		isNullable: False

Attribute Name	Documentation and Allowed Values	Properties
thresholdInfoList	List of threshold infos.	type: ThresholdInfo multiplicity: 1* isOrdered: False isUnique: True defaultValue: None isNullable: False
thresholdValue	Value against which the monitored performance metric is compared at a threshold level in case the hysteresis is zero. allowedValues: float or integer	type: Union multiplicity: 1 isOrdered: NA isUnique: NA defaultValue: None isNullable: False
hysteresis	Hysteresis of a threshold. If this attribute is present the monitored performance metric is not compared against the threshold value as specified by the thresholdValue attribute but against a high and low threshold value given by highThresholdValue- = thresholdValue + hysteresis lowThresholdValue = thresholdValue - hysteresis When going up, the threshold is triggered when the performance	type: Union multiplicity: 01 isOrdered: NA isUnique: NA defaultValue: None isNullable: False
	metric reaches or crosses the high threshold value. When going down, the threshold is triggered when the performance metric reaches or crosses the low threshold value.A hysteresis may be present only when the monitored performance metric is not of type counter that can go up only. If present for a performance metric of type counter, it shall be ignored.	
	allowedValues: non-negative float or integer	
thresholdDirection	Direction of a threshold indicating the direction for which a threshold crossing triggers a threshold. When the threshold direction is configured to "UP", the associated treshold is triggered only when the performance metric value is going up upon reaching or crossing the threshold value. The treshold is not triggered, when the performance metric is going down upon reaching or crossing the threshold value.	type: ENUM multiplicity: 1 isOrdered: N/A isUnique: N/A defaultValue: None isNullable: False
	Vice versa, when the threshold direction is configured to "DOWN", the associated treshold is triggered only when the performance metric is going down upon reaching or crossing the threshold value. The treshold is not triggered, when the performance metric is going up upon reaching or crossing the threshold value. When the threshold direction is set to "UP_AND_DOWN" the treshold is active in both direcions.	
	In case a threshold with hysteresis is configured, the threshold direction attribute shall be set to "UP_AND_DOWN".	
	allowedValues: - UP - DOWN - UP_AND_DOWN	
objectClass	Class of a managed object instance. allowedValues: N/A	type: String multiplicity: 1 isOrdered: N/A isUnique: N/A defaultValue: None isNullable: False

Attribute Name	Documentation and Allowed Values	Properties
objectInstance	Managed object instance identified by its DN.	type: String
		multiplicity: 1
	allowedValues: N/A	isOrdered: N/A
		isUnique: N/A
		defaultValue: None
		isNullable: False
objectInstances	List of managed object instances. Each object instance is	type: Dn
	identified by its DN.	multiplicity: *
		isOrdered: False
	allowedValues: N/A	isUnique: True
		defaultValue: None
		isNullable: False

peeParametersList	This attribute contains the parameter list for the control and monitoring of power, energy and environmental parameters of ManagedFunction instance(s). This list contains the following parameters:	type: String multiplicity: 0* isOrdered: False isUnique: True defaultValue: None
	- siteIdentification	isNullable: True
	- siteLatitude (optional)	
	- siteLongitude (optional)	
	- siteAltitude (optional)	
	- siteDescription	
	- equipmentType	
	- environmentType	
	- powerInterface	
	siteIdentification: The identification of the site where the ManagedFunction resides.	
	allowedValues: N/A	
	siteLatitude: The latitude of the site where the ManagedFunction instance resides, based on World Geodetic System (1984 version) global reference frame (WGS 84). Positive values correspond to the northern hemisphere. This attribute is optional for BTSFunction, RNCFunction, GNBDUFunction and NRSectorCarrier instance(s).	
	allowedValues: -90.0000 to +90.0000	
	siteLongitude: The longitude of the site where the ManagedFunction instance resides, based on World Geodetic System (1984 version) global reference frame (WGS 84). Positive values correspond to degrees east of 0 degrees longitude. This attribute is optional for BTSFunction, RNCFunction, GNBDUFunction and NRSectorCarrier instance(s).	
	allowedValues: -180.0000 to +180.0000	
	siteAltitude: The altitude of the site where the ManagedFunction instance resides, in unit of meter. This attribute is optional for BTSFunction, RNCFunction, GNBDUFunction and NRSectorCarrier instance(s).	
	siteDescription: An operator defined description of the site where the ManagedFunction instance resides.	
	allowedValues: N/A	
	equipmentType: The type of equipment where the managedFunction instance resides.	
	allowedValues: see clause 4.4.1 of ETSI ES 202 336-12 [18].	
	environmentType: The type of environment where the managedFunction instance resides.	
	allowedValues: see clause 4.4.1 of ETSI ES 202 336-12 [18].	
	powerInterface: The type of power.	
	allowedValues: see clause 4.4.1 of ETSI ES 202 336-12 [18].	

Attribute Name	Documentation and Allowed Values	Properties
priorityLabel	This is a label that consumer would assign a value on a concrete instance of the managed object. The management system takes the value of this attribute into account. The effect of this attribute value to the subject managed entity is not standardized	type: Integer multiplicity: 1 isOrdered: N/A isUnique: N/A defaultValue: None isNullable: False
protocolVersion	Versions(s) and additional descriptive information for the protocol(s) used for the associated communication link. Syntax and semantic is not specified. allowedValues: N/A	type: String multiplicity: * isOrdered: False isUnique: True defaultValue: None isNullable: False
setOfMcc	Set of Mobile Country Code (MCC). The MCC uniquely identifies the country of domicile of the mobile subscriber. MCC is part of the IMSI (TS 23.003 [5]) This list contains all the MCC values in subordinate object instances to this SubNetwork instance. allowedValues: See clause 2.3 of TS 23.003 [5] for MCC allocation principles.	type: Integer multiplicity: 1* isOrdered: False isUnique: True defaultValue: None isNullable: False
swVersion	The software version of the ManagementNode or ManagedElement (this is used for determining which version of the vendor specific information is valid for the ManagementNode or ManagedElement). allowedValues: N/A	type: String multiplicity: 01 isOrdered: N/A isUnique: N/A defaultValue: None isNullable: False
systemDN	Distinguished Name (DN) of a IRPAgent or a MnSAgent. allowedValues: N/A	type: DN multiplicity: 01 isOrdered: N/A isUnique: N/A defaultValue: None isNullable: False
userDefinedState	An operator defined state for operator specific usage. allowedValues: N/A	type: String multiplicity: 01 isOrdered: N/A isUnique: N/A defaultValue: None isNullable: False
userLabel	A user-friendly (and user assignable) name of this object. allowedValues: N/A	type: String multiplicity: 01 isOrdered: N/A isUnique: N/A defaultValue: None isNullable: False
vendorName	The name of the vendor. allowedValues: N/A	type: String multiplicity: 01 isOrdered: N/A isUnique: N/A defaultValue: None isNullable: False

Attribute Name	Documentation and Allowed Values	Properties
vnfParametersList	This attribute contains the parameter set of the VNF instance(s) corresponding to an NE. Each entry in the list contains: - vnfInstanceId - vnfdId (optional)	type: String multiplicity: * isOrdered: False isUnique: True defaultValue: None isNullable: True
	- flavourId (optional)	
	- autoScalable (optional)	
	vnfInstanceId: VNF instance identifier (vnfInstanceId, see section 9.4.2 of [16] and section B2.4.2.1.2.3 of [17]).	
	See Note 1.	
	vnfdId: Identifier of the VNFD on which the VNF instance is based, see section 9.4.2 of [16]. This attribute is optional. Note: the value of this attribute is identical to that of the same attribute in clause 9.4.2 of ETSI GS NFV-IFA 008 [16].	
	flavourId: Identifier of the VNF Deployment Flavour applied to this VNF instance, see section 9.4.3 of [16]. This attribute is optional. Note: the value of this attribute is identical to that of the same attribute in clause 9.4.3 of ETSI GS NFV-IFA 008 [16].	
	autoScalable: Indicator of whether the auto-scaling of this VNF instance is enabled or disabled. The type is Boolean. This attribute is optional.	
	See Note2.	
	The presence of this attribute indicates that the ManagedFunction represented by the MOI is a virtualized function.	
	See Note 3.	
	allowedValues: N/A	
	A string length of zero for vnfInstanceld means the VNF instance(s) corresponding to the MOI does not exist (e.g. has not been instantiated yet, has already been terminated).	
vsData	Vendor specific attributes of the type vsDataType. The attribute definitions including constraints (value ranges, data types, etc.) are specified in a vendor specific data format file.	type: multiplicity: isOrdered: isUnique:
	allowedValues:	defaultValue: isNullable: False
vsDataFormatVersion	Name of the data format file, including version.	type: String
	allowedValues: N/A	multiplicity: 1 isOrdered: N/A isUnique: N/A defaultValue: None isNullable: False
vsDataType	Type of vendor specific data contained by this instance, e.g. relation specific algorithm parameters, cell specific parameters for power control or re-selection or a timer. The type itself is also vendor specific.	type: String multiplicity: 1 isOrdered: N/A isUnique: N/A defaultValue: None
	allowedValues: N/A	isNullable: False

Attribute Name	Documentation and Allowed Values	Properties
supportedPerfMetricGroups	A set of performance metric groups. When this attribute is contained in a managed object it may define performance metrics for this object and all descendant objects. allowedValues: N/A	type: SupportedPerfMetricGr oup multiplicity: * isOrdered: False isUnique: True defaultValue: None isNullable: False
performanceMetrics	List of performance metrics. Performance metrics include measurements defined in TS 28.552 [20] and KPIs defined in TS 28.554 [28]. Performance metrics can also be specified by other SDOs, or be vendor specific. Performance metrics are identified with their names. For measurements defined in TS 28.552 [20] the name is constructed as follows: "family.measurementName.subcounter" for measurement types with subcounters "family.measurementName" for measurement types without subcounters "family" for measurement families For KPIs defined in TS 28.554 [28] the name is defined in the KPI definitions template as the component designated with e). A name can also identify a vendor specific performance metric or a group of vendor specific performance metrics.	type: String multiplicity: * isOrdered: False isUnique: True defaultValue: None isNullable: False
supportedTraceMetrics	List of trace metrics. When this attribute is contained in a managed object it defines the trace metrics supported for this object and all descendant objects. Trace metrics include trace messages, MDT measurements (Immediate MDT, Logged MDT, Logged MBSFN MDT), RLF and RCEF reports, see TS 32.422 [30]. Trace metrics are identified with their metric identifier. The metric identifier is constructed as defined in clause 10 of TS 32.422 [30].	type: String multiplicity: * isOrdered: False isUnique: True defaultValue: None allowedValues: N/A isNullable: False
rootObjectInstances	List of object instances. Each object instance is identified by its DN and designates the root of a subtree that contains the root object and all descendant objects.	type: Dn multiplicity: * isOrdered: False isUnique: True defaultValue: None isNullable: False
reportingMethods	List of reporting methods for performance metrics allowedValues: - "FILE_BASED_LOC_SET_BY_PRODUCER", - "FILE_BASED_LOC_SET_BY_CONSUMER", - "STREAM_BASED"	type: ENUM multiplicity: * isOrdered: False isUnique: True defaultValue: None isNullable: False
nFServiceType	The parameter defines the type of the managed NF service instance allowedValues: See clause 7.2 of TS 23.501[22]	type: ENUM multiplicity: 1 isOrdered: N/A isUnique: N/A defaultValue: None isNullable: False
operations	This parameter defines set of operations supported by the managed NF service instance. allowedValues: See TS 23.502[23] for supporting operations	type: Operation multiplicity: 1* isOrdered: False isUnique: True defaultValue: None isNullable: False

Attribute Name	Documentation and Allowed Values	Properties
Operation.name	This parameter defines the name of the operation of the managed NF service instance.	type: String multiplicity: 1 isOrdered: N/A
	allowedValues: N/A	isUnique: N/A defaultValue: None isNullable: True
allowedNFTypes	This parameter identifies the type of network functions allowed to access the operation of the managed NF service instance.	type: ENUM multiplicity: 1*
	allowedValues: See TS 23.501[22] for NF types	isOrdered: False isUnique: True defaultValue: None isNullable: False
operationSemantics	This paramerter identifies the semantics type of the operation. See TS 23.502[23]	type: ENUM multiplicity: 1 isOrdered: N/A
	allowedValues: "Request/Response", "Subscribe/Notify".	isUnique: N/A defaultValue: None isNullable: False
sAP	This parameter specifies the service access point of the managed NF service instance.	type: SAP multiplicity: 1 isOrdered: N/A
	allowedValues: N/A	isUnique: N/A defaultValue: None isNullable: False
host	This parameter specifies the host address of the managed NF service instance. It can be FQDN (See TS 23.003 [5]) or an IPv4 address (See RFC 791 [24]) or an IPv6 address (See RFC 2373 [25]).	type: String multiplicity: 1 isOrdered: N/A isUnique: N/A defaultValue: None
port	allowedValues: N/A This parameter specifies the transport port of the managed NF	isNullable: False type: Integer
port	allowedValues: 1 - 65535	multiplicity: 1 isOrdered: N/A isUnique: N/A defaultValue: None
01.1		isNullable: False
usageState	Usage state of a managed object instance. It describes whether the resource is actively in use at a specific instant, and if so, whether or not it has spare capacity for additional users at that instant.	type: ENUM multiplicity: 1 isOrdered: N/A isUnique: N/A defaultValue: None
	allowedValues: "IDLE", "ACTIVE", "BUSY". The meaning of these values is as defined in 3GPP TS 28.625 [21] and ITU-T X.731 [19].	isNullable: False
registrationState	This parameter defines the registration status of the managed NF service instance.	type: ENUM multiplicity: 1 isOrdered: N/A
	allowedValues: "Registered", "Deregistered".	isUnique: N/A defaultValue: Deregistered isNullable: False
jobRef	Object instance of the "PerfMetricJob" or "TraceJob" that produced the file.	Type: Dn multiplicity: 0* isOrdered: False
	allowedValues: NA	isUnique: True defaultValue: None isNullable: False
jobld	Identifier of a PerfMetricJob job or a TraceJob.	type: String multiplicity: 01 isOrdered: N/A isUnique: N/A defaultValue: None isNullable: False

Attribute Name	Documentation and Allowed Values	Properties
granularityPeriod		type: Integer
	defined in seconds.	multiplicity: 1
	See Note 4.	isOrdered: N/A isUnique: N/A
	See Note 4.	defaultValue: None
	allowedValues: Integer with a minimum value of 1	isNullable: False
granularityPeriods	Granularity periods supported for the production of associated	type: Integer
3 ,	measurement types. The period is defined in seconds.	multiplicity: *
		isOrdered: False
	allowedValues: Integer with a minimum value of 1	isUnique: True
		defaultValue: None
reportingCtrl	Selecting the reporting method and defining associated control	isNullable: False type: ReportingCtrl
reportingeth	parameters.	multiplicity: 1
	parameters.	isOrdered: N/A
		isUnique: N/A
		defaultValue: None
		isNullable: False
fileReportingPeriod	For the file-based reporting method this is the time window	type: Integer
	during which collected measurements are stored into the same	multiplicity: 1
	file before the file is closed and a new file is opened. The period	isOrdered: N/A
	is defined in minutes.	isUnique: N/A defaultValue: None
	allowedValues: Multiples of granularityPeriod	isNullable: False
linkToCreatsSubscriptions	Link to the parent object below which "NtfSubscriptionControl"	type: Link
	instances can be created.	multiplicity: 1
		isOrdered: N/A
		isUnique: N/A
		defaultValue: None
		isNullable: False
_linkToFiles	Link to a "Files" object.	type: String
		multiplicity: 1
	allowedValues: N/A	isOrdered: N/A isUnique: N/A
		defaultValue: None
		isNullable: False
fileLocation	The location of a file.	type: String
		multiplicity: 1
	allowedValues: File URI [See RFC 8089 [49]).	isOrdered: N/A
		isUnique: N/A
		defaultValue: None isNullable: True
streamTarget	The stream target for the stream-based reporting method.	type: String
Stream arget	The stream target for the stream-based reporting method.	multiplicity: 1
	allowedValues: N/A	isOrdered: N/A
		isUnique: N/A
		defaultValue: None
a ducinistus (iOt.)		isNullable: True
administrativeState	Administrative state of a managed object instance. The administrative state describes the permission to use or	type: ENUM multiplicity: 1
	prohibition against using the object instance. The administrative	isOrdered: N/A
	state is set by the MnS consumer.	isUnique: N/A
		defaultValue: LOCKED
	allowedValues: LOCKED, UNLOCKED.	isNullable: False
operationalState	Operational state of manged object instance. The operational	type: ENUM
	state describes if an object instance is operable ("ENABLED") or	multiplicity: 1
	inoperable ("DISABLED"). This state is set by the object instance	
	or the MnS producer and is hence READ-ONLY.	isUnique: N/A defaultValue:
	allowedValues: ENABLED, DISABLED.	DISABLED
		isNullable: False
alarmRecords	List of alarm records	type: AlarmRecord
		multiplicity: *
	allowedValues: N/A	isOrdered: False
		isUnique: True
		default value: None
		isNullable: True

Attribute Name	Documentation and Allowed Values	Properties
numOfAlarmRecords	Number of alarm records in the AlarmList.	type: integer
		multiplicity: 1
	allowedValues: 0 to x where x is vendor specific.	isOrdered: N/A isUnique: N/A
		defaultValue: None
		isNullable: False
lastModification	Time an alarm record was modified the last time	type: DateTime
		multiplicity: 1
	allowedValues: N/A	isOrdered: N/A
		isUnique: N/A
		defaultValue: None
· · -		isNullable: False
јоbТуре	It specifies the MDT mode and it specifies also whether the	type: ENUM
	TraceJob represents only MDT, Logged MBSFN MDT, Trace or a combined Trace and MDT job. The attribute is applicable for	multiplicity: 1 isOrdered: N/A
	Trace, MDT, RCEF and RLF reporting.	isUnique: N/A
	See the clause 5.9a of TS 32.422 [30] for additional details on	defaultValue:
	the allowed values.	TRACE_ONLY
		isNullable: False
listOfInterfaces	It specifies the interfaces that need to be traced. The attribute is	type: ENUM
	applicable only for Trace. In case this attribute is not used, it	multiplicity: 1*
	carries a null semantic.	isOrdered: False
	See the clause 5.5 of TS 32.422 [30] for additional details on the	isUnique: True
	allowed values.	defaultValue: None
		isNullable: True
listOfNETypes	It specifies the network element types where the trace should be	multiplicity: 1*
	activated. The attribute is applicable only for Trace with Signalling Based Trace activation. In case this attribute is not	isOrdered: False
	used, it carries a null semantic.	isUnique: True
	See the clause 5.4 of TS 32.422 [30] for additional details on the	defaultValue: None
	allowed values.	isNullable: True
pLMNTarget	It specifies which PLMN that the subscriber of the session to be	type: Plmnld
	recorded uses as selected PLMN.	multiplicity: 1
		isOrdered: N/A
		isUnique: True
		defaultValue: None isNullable: True
traceReportingConsumerURI	It specifies the Uniform Resource Identifier (URI) of the	type: String
liacerceportingconsumeror	Streaming Trace data reporting MnS consumer (a.k.a. streaming	multiplicity: 1
	target).	isOrdered: N/A
	See the clause 5.9 c of TS 32.422 [30] for additional details on	isUnique: N/A
	the allowed values.	defaultValue: None
		isNullable: True
traceCollectionEntityIPAddress	It specifies the address of the Trace Collection Entity when the	type: IpAddress
	attribute traceReportingFormat is configured for the file-	multiplicity: 1
	based reporting. The attribute is applicable for both Trace and	isOrdered: N/A isUnique: N/A
	MDT. See the clause 5.9 of TS 32.422 [30] for additional details on the	defaultValue: None
	allowed values.	isNullable: True
traceDepth	It specifies the trace depth. The attribute is applicable only for	type: ENUM
	Trace. In case this attribute is not used, it carries a null semantic.	multiplicity: 1
	See the clause 5.3 of 3GPP TS 32.422 [30] for additional details	isOrdered: N/A
	on the allowed values.	isUnique: N/A
		defaultValue:
		MAXIMUM
traga Dafara za	A alabally unique identifies which uniquely identifies the T	isNullable: True
traceReference	A globally unique identifier, which uniquely identifies the Trace Session that is created by the TraceJob.	type: TraceReference
	In case of shared network, it is the MCC and	multiplicity: 1 isOrdered: True
	MNC of the Participating Operator that request the trace session	isUnique: True
	that shall be provided.	defaultValue: None
1	The attribute is applicable for both Trace and MDT.	isNullable: False
	See the clause 5.6 of 3GPP TS 32.422 [30] for additional details on the allowed values.	

Attribute Name	Documentation and Allowed Values	Properties
traceRecordingSessionRefere	An identifier, which identifies the Trace Recording Session.	type: String
nce	The attribute is applicable for both Trace and MDT.	multiplicity: 1
	See the clause 5.7 of 3GPP TS 32.422 [30] for additional details	isOrdered: True
	on the allowed values.	isUnique: True
		defaultValue: None
		isNullable: False
traceReportingFormat	It specifies the trace reporting format - streaming trace reporting	type: ENUM
	or file-based trace reporting.	multiplicity: 1
		isOrdered: N/A
	AllowedValues: FILE-BASED, STREAMING	isUnique: N/A
		defaultValue: FILE-
		BASED
		isNullable: False

Attribute Name	Documentation and Allowed Values	Properties
traceTarget	It specifies the target object of the Trace and MDT. The attribute	type: String
	is applicable for both Trace and MDT. This attribute includes the	multiplicity: 1
	ID type of the target as an enumeration and the ID value(s).	isOrdered: N/A
		isUnique: N/A
	The traceTarget shall be "PUBLIC_ID" in case of a	defaultValue: No
	Management Based Activation is done to an SCSCFFunction	isNullable: True
	(Serving Call Session Control Function) or PCSCFFunction	
	(Proxy Call Session Control Function) (TS 28.705[44]). The	
	traceTarget shall be "UTRAN_CELL" only in case of the	
	UTRAN cell traffic trace function.	
	The traceTarget shall be "E-UTRAN_CELL" only in case of E-	
	UTRAN cell traffic trace function.	
	The traceTarget shall be "NG-RAN_CELL" only in case of NR	
	cell traffic trace function.	
	The traceTarget shall be either "IMSI", "IMEI" or "IMEISV" if	
	the Trace Session is activated to any of the following	
	ManagedEntity(ies):	
	- HSSFunction (Home Subscriber Server) (TS 28.705 [44])	
	- MscServerFunction (Mobile Switching Centre Server) (TS	
	28.702 [45])	
	 SgsnFunction (Serving GPRS Support Node) (TS 28.702[45]) 	
	- GgsnFunction (Gateway GPRS Support Node) (TS	
	28.702[45])	
	- BmscFunction (Broadcast Multicast Service Centre) (TS	
	28.702[45])	
	- RncFunction (Radio Network Controller) (TS 28.652[46])	
	- MmeFunction (Mobility Management Entity) (TS 28.708[47])	
	- ServingGWFunction (Serving Gateway) (TS 28.708[47])	
	- PGWFunction (PDN Gateway) (TS 28.708[47]).	
	The traceTarget shall be either "SUPI" or "IMEISV" if the	
	Trace Session is activated to any of the following	
	ManagedEntity(ies) (TS 28.541[48]):	
	- AFFunction	
	- AMFFunction	
	- AUSFunction	
	- NEFFunction	
	- NRFFunction	
	- NSSFFunction	
	- PCFFunction	
	- SMFFunction	
	- UPFFunction	
	- UDMFunction	
	In case of signalling based MDT, the traceTarget attribute	
	shall be able to carry "PUBLIC_ID", "IMSI", "IMEI", "IMEISV)" or	
	"SUPI".	
	In case of management based Immediate MDT, the	
	traceTarget attribute shall be null value.	
	In case of management based Logged MDT, the traceTarget	
	attribute shall carry an "eNB" or a "gNB" or an "RNC". The	
	Logged MDT should be initiated on the specified eNB/gNB/RNC	
	in traceTarget.	
	In case of RLF reporting, or RCEF reporting, the traceTarget	
ria e a ria e Escarta	attribute shall be null value.	
riggeringEvents	It specifies the triggering event parameter of the trace session.	type: ENUM
	The attribute is applicable only for Trace. In case this attribute is	multiplicity: 1
	not used, it carries a null semantic.	isOrdered: N/A
	See the clause 5.1 of 3GPP TS 32.422 [30] for additional details	isUnique: N/A
	on the allowed values.	defaultValue: None
		isNullable: True

Attribute Name	Documentation and Allowed Values	Properties
anonymizationOfMDTData	It specifies the level of anonymization for management based	type: ENUM
	MDT.	multiplicity: 1
	See the clause 5.10.12 of 3GPP TS 32.422 [30] for additional	isOrdered: N/A
	details on the allowed values.	isUnique: N/A
		defaultValue: NO_IDENTITY
		isNullable: True
areaConfigurationForNeighCell	It specifies the area for which UE is requested to perform	type: AreaConfig
	measurement logging for neighbour cells which have list of	multiplicity: 1*
	frequencies. If it is not configured, the UE shall perform	isOrdered: False
	measurement logging for all the neighbour cells.	isUnique: True
	Applicable only to NR Logged MDT.	defaultValue: None
	See the clause 5.10.26 of 3GPP TS 32.422 [30] for additional	isNullable: True
	details on the allowed values.	
areaScope	It specifies the area where data shall be collected.	type: AreaScope
	List of eNB/list of gNB/eNB/gNB for RLF or RCEF.	multiplicity: 1*
	List of colle/TA/LA/PA for signalling based or management	isOrdered: False isUnique: True
	List of cells/TA/LA/RA for signalling based or management based Logged MDT.	defaultValue: None
		isNullable: True
	List of cells for management based Immediate MDT.	
	List of cells or Tracking Area for QMC.	
	Cell, TA, LA, RA are mutually exclusive.	
collectionPeriodRRMLTE	It specifies the collection period for collecting RRM configured	type: ENUM
	measurement samples for M3 in LTE. The attribute is applicable	multiplicity: 1
	only for Immediate MDT. In case this attribute is not used, it	isOrdered: N/A
	carries a null semantic.	isUnique: N/A
	See the clause 5.10.20 of 3GPP TS 32.422 [30] for additional	defaultValue: None
collectionPeriodRRMUMTS	details on the allowed values.	isNullable: True
collectionPeriodRRIVIOWITS	It specifies the collection period for collecting RRM configured measurement samples for M3, M4, M5 in UMTS. The attribute is	type: ENUM multiplicity: 1
	applicable only for Immediate MDT. In case this attribute is not	isOrdered: N/A
	used, it carries a null semantic.	isUnique: N/A
	See the clause 5.10.21 of 3GPP TS 32.422 [30] for additional	defaultValue: None
	details on the allowed values.	isNullable: True
	It specifies event types for event triggered measurement in the	type: ENUM
asurement	case of logged NR MDT. Each trace session may configure at	multiplicity: 1
	most one event. The UE shall perform logging of measurements	isOrdered: N/A
	only upon certain condition being fulfilled: - Out of coverage.	isUnique: N/A defaultValue: None
	- A2 event.	isNullable: True
	See the clause 5.10.28 of 3GPP TS 32.422 [30] for additional	
	details on the allowed values.	
eventThreshold	It specifies the threshold which should trigger	type: Integer
	the reporting in case A2 event reporting in LTE and NR or 1F/1I	multiplicity: 1
	event in UMTS. The attribute is applicable only for Immediate	isOrdered: N/A
	MDT and when reportingTrigger is configured for A2 event	isUnique: N/A
	in LTE and NR or 1F event or 1I event in UMTS. In case this	defaultValue: None
	attribute is not used, it carries a null semantic.	isNullable: True
	See the clauses 5.10.7 and 5.10.7a of 3GPP TS 32.422 [30] for additional details on the allowed values.	
listOfMeasurements	It specifies the UE measurements that shall be collected in an	type: ENUM
	Immediate MDT job. The attribute is applicable only for	multiplicity: 1
	Immediate MDT. In case this attribute is not used, it carries a null	
	semantic.	isUnique: N/A
	See the clause 5.10.3 of 3GPP TS 32.422 [30] for additional	defaultValue: None
	details on the allowed values.	isNullable: True
loggingDuration		type: ENUM
	case of Logged MDT. The attribute is applicable only for Logged	multiplicity: 1
	MDT and Logged MBSFN MDT. In case this attribute is not	isOrdered: N/A
	used, it carries a null semantic. See the clause 5.10.9 of 3GPP TS 32.422 [30] for additional	isUnique: N/A defaultValue: None
	details on the allowed values.	isNullable: True
	עסומווס סדו נדוס מווטיויסט ימועבס.	

Attribute Name	Documentation and Allowed Values	Properties
loggingInterval	It specifies the periodicity for Logged MDT. The attribute is applicable only for Logged MDT and Logged MBSFN MDT. In case this attribute is not used, it carries a null semantic. See the clause 5.10.8 of 3GPP TS 32.422 [30] for additional details on the allowed values.	type: ENUM multiplicity: 1 isOrdered: N/A isUnique: N/A defaultValue: None isNullable: True
eventThreshold L1	It specifies the threshold which should trigger the reporting in case of event based reporting of logged NR MDT. The attribute is applicable only for Logged MDT and when reportType is configured for event triggered reporting and when eventListEventForTriggeredMeasurement is configured for L1 event. In case this attribute is not used, it carries a null semantic. See the clause 5.10.36 of TS 32.422 [30] for additional details on the allowed values.	
hysteresis L1	It specifies the hysteresis used within the entry and leave condition of the L1 event based reporting of logged NR MDT. The attribute is applicable only for Logged MDT, when reportType is configured for event triggered reporting and when eventListForEventTriggeredMeasurement is configured for L1 event. In case this attribute is not used, it carries a null semantic. See the clause 5.10.37 of TS 32.422 [30] for additional details on the allowed values.	type: Integer multiplicity: 1 isOrdered: N/A isUnique: N/A defaultValue: None isNullable: True
timeToTrigger L1	It specifies the threshold which should trigger the reporting in case of event based reporting of logged NR MDT. The attribute is applicable only for Logged MDT, when reportType is configured for event triggered reporting and when eventListForEventTriggeredMeasurement is configured for L1 event. In case this attribute is not used, it carries a null semantic. See the clauses 5.10.38 of TS 32.422 [30] for additional details on the allowed values.	type: ENUM multiplicity: 1 isOrdered: N/A isUnique: N/A defaultValue: None isNullable: True
mBSFNAreaList	The MBSFN Area consists of a MBSFN Area ID and Carrier Frequency (EARFCN). The target MBSFN area List can have up to 8 entries. This parameter is applicable only if the job type is Logged MBSFN MDT. See the clause 5.10.25 of TS 32.422 [30] for additional details on the allowed values.	type: MbsfnArea multiplicity: 18 isOrdered: False isUnique: True defaultValue: None isNullable: True
measurementPeriodLTE	It specifies the collection period for the Data Volume (M4) and Scheduled IP throughput measurements (M5) for LTE MDT taken by the eNB. The attribute is applicable only for Immediate MDT. In case this attribute is not used, it carries a null semantic. See the clause 5.10.23 of TS 32.422 [30] for additional details on the allowed values.	type: ENUM multiplicity: 1 isOrdered: N/A isUnique: N/A defaultValue: None isNullable: True
collectionPeriodM6LTE	It specifies the collection period for the Packet Delay measurement (M6) for MDT taken by the eNB. The attribute is applicable only for Immediate MDT. In case this attribute is not used, it carries a null semantic. See the clause 5.10.32 of TS 32.422 [30] for additional details on the allowed values.	isNullable: True
collectionPeriodM7LTE	It specifies the collection period for the Packet Loss Rate measurement (M7) for LTE MDT taken by the eNB. The attribute is applicable only for Immediate MDT. In case this attribute is not used, it carries a null semantic. See the clause 5.10.33 of TS 32.422 [30] for additional details on the allowed values.	isOrdered: N/A isUnique: N/A
measurementPeriodUMTS	It specifies the collection period for the Data Volume (M6) and Throughput measurements (M7) for UMTS MDT taken by RNC. The attribute is applicable only for Immediate MDT. In case this attribute is not used, it carries a null semantic. See the clause 5.10.22 of TS 32.422 [30] for additional details on the allowed values.	type: ENUM multiplicity: 1 isOrdered: N/A isUnique: N/A

Attribute Name	Documentation and Allowed Values	Properties
collectionPeriodRRMNR	It specifies the collection period for collecting RRM configured	type: ENUM
	measurement samples for M4, M5 in NR. The attribute is	multiplicity: 1
	applicable only for Immediate MDT. In case this attribute is not	isOrdered: N/A
		isUnique: N/A
	See the clause 5.10.30 of TS 32.422 [30] for additional details on	
	the allowed values.	isNullable: True
collectionPeriodM6NR	It specifies the collection period for the Packet Delay	type: ENUM
		multiplicity: 1
	is applicable only for Immediate MDT. In case this attribute is not	
	used, it carries a null semantic.	isUnique: N/A
	See the clause 5.10.34 of TS 32.422 [30] for additional details on	
	the allowed values.	isNullable: True
collectionPeriodM7NR	It specifies the collection period for the Packet Loss Rate	type: ENUM
	measurement (M7) for NR MDT taken by the gNB. The attribute	multiplicity: 1
	is applicable only for Immediate MDT. In case this attribute is not	isOrdered: N/A
	used, it carries a null semantic.	isUnique: N/A
	See the clause 5.10.35 of TS 32.422 [30] for additional details on	defaultValue: None
	the allowed values.	isNullable: True
beamLevelMeasurement	This indicates whether the NR M1 beam level measurements	type: Boolean
	shall be included or not.	multiplicity: 1
	See the clause 5.10.40 of TS 32.422 [30] for additional details.	isOrdered: N/A
		isUnique: N/A
	The default value is "FALSE".	defaultValue: FALSE
		isNullable: False
	allowedValues: TRUE, FALSE	
eventThresholdUphUMTS	It specifies the threshold which should trigger	type: Integer
	the reporting in case of event-triggered periodic reporting for M4	multiplicity: 1
	(UE power headroom measurement) in UMTS. In case this	isOrdered: N/A
	attribute is not used, it carries a null semantic.	isUnique: N/A
	See the clause 5.10.39 of TS 32.422 [30] for additional details on	defaultValue: None
	the allowed values.	isNullable: True
measurementQuantity	It specifies the measurements that are collected in an MDT job	type: ENUM
	for a UMTS MDT configured for event triggered reporting.	multiplicity: 1
	See the clause 5.10.15 of TS 32.422 [30] for additional details on	isOrdered: N/A
	the allowed values.	isUnique: N/A
		defaultValue: None
		isNullable: True
pLMNList	It indicates the PLMNs where measurement collection, status	type: PlmnId
	indication and log reporting are allowed.	multiplicity: 116
	See the clause 5.10.24 of TS 32.422 [30] for additional details on	isOrdered: False
	the allowed values.	isUnique: True
		defaultValue: None
		isNullable: True
positioningMethod	It specifies what positioning method should be used in the MDT	type: Integer
	job.	multiplicity: 1
	See the clause 5.10.19 of TS 32.422 [30] for additional details on	
	the allowed values.	isUnique: N/A
		defaultValue: None
		isNullable: True
reportAmount	It specifies the number of measurement reports that shall be	type: ENUM
	taken for periodic reporting while the UE is in connected. The	multiplicity: 1
		isOrdered: N/A
	reportingTrigger is configured for periodical measurements.	
	In case this attribute is not used, it carries a null semantic.	defaultValue: None
		isNullable: True
	See the clause 5.10.6 of TS 32.422 [30] for additional details on	
roporting Trigger	the allowed values.	
reportingTrigger	It specifies whether periodic or event based measurements	type: ENUM
	should be collected. The attribute is applicable only for	multiplicity: 1
	Immediate MDT and when the listOfMeasurements is	isOrdered: N/A
	configured for M1 (for UMTS, LTE and NR) or M2 (only for	isUnique: N/A
	UMTS). In case this attribute is not used, it carries a null	defaultValue: None
	semantic.	isNullable: True
1	See the clause 5.10.4 of TS 32.422 [30] for additional details on	
	the allowed values.	

Attribute Name	Documentation and Allowed Values	Properties
reportInterval	It specifies the interval between the periodical measurements that shall be taken when the UE is in connected mode. The attribute is applicable only for Immediate MDT and when reportingTrigger is configured for periodical measurements. In case this attribute is not used, it carries a null semantic.	type: ENUM multiplicity: 1 isOrdered: N/A isUnique: N/A defaultValue: None isNullable: True
	See the clause 5.10.5 of TS 32.422 [30] for additional details on the allowed values.	
reportType	It specifies report type for logged NR MDT as: - periodical. - event triggered. See the clause 5.10.27 of TS 32.422 [30] for additional details on the allowed values.	type: ENUM multiplicity: 1 isOrdered: N/A isUnique: N/A defaultValue: None isNullable: True
sensorInformation	It specifies which sensor information shall be included in logged NR MDT and immediate NR MDT measurement if they are available. The following sensor measurement can be included or excluded for the UE: - Barometric pressure. - UE speed. - UE orientation. See the clause 5.10.29 of 3GPP TS 32.422 [30] for additional details on the allowed values.	type: ENUM multiplicity: 1* isOrdered: False isUnique: True defaultValue: None isNullable: True
traceCollectionEntityId	It specifies the TCE Id which is sent to the UE in Logged MDT. See the clause 5.10.11 of 3GPP TS 32.422 [30] for additional details on the allowed values.	type: Integer multiplicity: 1 isOrdered: N/A isUnique: N/A defaultValue: None isNullable: True
mcc	Mobile Country Code allowedValues: As defined by the data type	type: Mcc multiplicity: 1 isOrdered: N/A isUnique: N/A defaultValue: None isNullable: False
nnc	Mobile Network allowedValues: As defined by the data type	type: Mnc multiplicity: 1 isOrdered: N/A isUnique: N/A defaultValue: None isNullable: False
raceld	An identifier, which identifies the Trace (together with MCC and MNC). This is a 3 byte Octet String. See the clause 5.6 of 3GPP TS 32.422 [30] for additional details on the allowed values.	type: String multiplicity: 1 isOrdered: N/A isUnique: N/A defaultValue: None isNullable: False
freqInfo	It specifies the carrier frequency and bands used in a cell.	type: FreqInfo multiplicity: 1 isOrdered: N/A isUnique: N/A defaultValue: None isNullable: False
arfcn	RF Reference Frequency as defined in TS 38.104 [35], clause 5.4.2.1. The frequency provided identifies the absolute frequency position of the reference resource block (Common RB 0) of the carrier. Its lowest subcarrier is also known as Point A. allowedValues: 0, 1,,3279165	type: Integer
freqBands	List of NR frequency operating bands. Primary NR Operating Band as defined in TS 38.104 [35], clause 5.4.2.3. The value 1 corresponds to n1, value 2 corresponds to NR operating band n2, etc. allowedValues: 1, 2,,1024	type: Integer multiplicity: 1* isOrdered: False isUnique: True defaultValue: None isNullable: False

Attribute Name	Documentation and Allowed Values	Properties
pciList	List of neighbour cells subject for MDT scope.	type: Integer
	allowed Veluces 0, 1, 1007	multiplicity: 132
	allowedValues: 0, 1, …,1007	isOrdered: False isUnique: True
		defaultValue: None
		isNullable: False
tac	Tracking Area Code	type: Tac
	······································	multiplicity: 1
	allowedValues: As defined by the data type	isOrdered: N/A
		isUnique: N/A
		defaultValue: None
		isNullable: False
utraCellIdList	List of UTRAN cells identified by UTRAN CGI	type: UtraCellId
	allowed (alway: As defined by the data type	multiplicity: 132 isOrdered: False
	allowedValues: As defined by the data type	isUnique: True
		defaultValue: None
		isNullable: False
eutraCellIdList	List of E-UTRAN cells identified by E-UTRAN-CGI	type: EutraCellId
	,,,,,,,	multiplicity: 132
	allowedValues: As defined by the data type	isOrdered: False
		isUnique: True
		defaultValue: None
		isNullable: False
nrCellIdList	List of NR cells identified by NG-RAN CGI	type: NrCellId
	ellowed) (elveer Ac defined by the date type	multiplicity: 132
	allowedValues: As defined by the data type	isOrdered: False isUnique: True
		defaultValue: None
		isNullable: False
tacList	Tracking Area Code list	type: Tac
		multiplicity: 18
	allowedValues: As defined by the data type	isOrdered: False
		isUnique: True
		defaultValue: None
		isNullable: False
taiList	Tracking Area Identity list	type: Tai
		multiplicity: 18
	allowedValues: As defined by the data type	isOrdered: False isUnique: True
		defaultValue: None
		isNullable: False
mbsfnAreald	MBSFN Area Identifier	type: Integer
		multiplicity: 1
	AllowedValues: 1, 2,	isOrdered: N/A
		isUnique: N/A
		defaultValue: None
		isNullable: False
earfcn	Carrier Frequency	type: Integer
		multiplicity: 1
	AllowedValues: 1, 2,	isOrdered: N/A isUnique: N/A
		defaultValue: N/A
		isNullable: False
mnsLabel	Human-readable name of management service.	type: String
		multiplicity: 1
		isOrdered: N/A
		isUnique: N/A
		defaultValue: None
		isNullable: False
mnsType	Type of management service.	type: ENUM
		multiplicity: 1
	allowedValues: ProvMnS, FaultSupervisionMnS,	isOrdered: N/A
	StreamingDataReportingMnS, FileDataReportingMnS	isUnique: N/A
		defaultValue: None
		isNullable: False

Attribute Name	Documentation and Allowed Values	Properties
mnsVersion	Version of management service.	type: String multiplicity: 1 isOrdered: N/A isUnique: N/A defaultValue: None isNullable: False
mnsAddress	Addressing information for Management Service operations.	type: String multiplicity: 1 isOrdered: N/A isUnique: N/A defaultValue: None isNullable: False
ProcessMonitor.id	Id of the process. It is unique within a single multivalue attribute of type ProcessMonitor.	Type: String multiplicity: 1 isOrdered: N/A isUnique: True defaultValue: None isNullable: False
ProcessMonitor.status	This attribute represents the status of the associated process, whether it fails, succeeds etc. It does not represent the returned values of a successfully finished process. allowedValues: - NOT_STARTED - RUNNING - CANCELLING - FINISHED - FAILED - PARTIALLY_FAILED - CANCELLED	Type: ENUM multiplicity: 1 isOrdered: N/A isUnique: N/A defaultValue: None isNullable: False
ProcessMonitor.progressPerce ntage	Progress of the process as percentage. Allowed values: integer between 0 and 100	Type: Integer multiplicity: 01 isOrdered: N/A isUnique: N/A defaultValue: None isNullable: False
ProcessMonitor.progressStatel nfo	Additional textual qualification of the states "NOT_STARTED", "CANCELLING" and "RUNNING". For specific processes, specific well-defined strings (e.g. string patterns or enums) may be defined as a specialisation. allowedValues: N/A	Type: String multiplicity: 0* isOrdered: True isUnique: False defaultValue: None isNullable: False
ProcessMonitor.resultStateInfo	Additional textual qualification of the states "FINISHED", "FAILED", "PARTIALLY_FAILED and "CANCELLED". For example, in the "FAILED" or "PARTIALLY_FAILED" state this attribute may be used to provide error reasons. This attribute shall not be used to make the outcome of the process available for retrieval, if any. For this purpose, dedicated attributes shall be specified when specifying the representation of a specific processes, specific well-defined strings (e.g. string patterns or enums) may be defined as a specialisation.	Type: String multiplicity: 01 isOrdered: N/A isUnique: N/A defaultValue: None isNullable: False
ProcessMonitor.startTime	allowedValues: N/A Start time of the associated process, i.e. the time when the status changed from "NOT_STARTED" to "RUNNING". allowedValues: N/A	Type: DateTime multiplicity: 0 1 isOrdered: N/A isUnique: N/A defaultValue: None isNullable: False

Attribute Name	Documentation and Allowed Values	Properties
ProcessMonitor.endTime	Date and time when status changed to SUCCESS, CANCELLED, FAILED or PARTIALLY_FAILED. If the time is in the future, it is the estimated time the process will end. allowedValues: N/A	Type: DateTime multiplicity: 0 1 isOrdered: N/A isUnique: N/A defaultValue: None isNullable: False
ProcessMonitor.timer	Time until the associated process is automatically cancelled. If set, the system decreases the timer with time. When it reaches zero the cancellation of the associated process is initiated by the MnS_Producer. If not set, there is no time limit for the process. Once the timer is set, the consumer can not change it anymore. If the consumer has not set the timer the MnS Producer may set it. Unit is minutes. allowedValues: Positive integers	Type: Integer multiplicity: 0 1 isOrdered: N/A isUnique: N/A defaultValue: None isNullable: False
mnsScope	This attribute list contains the DNs of the managed object instances that can be accessed using the Management Service. If a complete SubNetwork can be accessed using the Management Service, this attribute may contain the DN of the SubNetwork instead of the DNs of the individual managed entities within the SubNetwork.	type: DN multiplicity: 1* isOrdered: False isUnique: True defaultValue: None isNullable: False
managementData	This attribute defines the list of management data that are requested.	Type: ManagementData multiplicity: 1 isOrdered: N/A isUnique: N/A defaultValue: None isNullable: False
mgtDataCategorye	This attributes defines the type of management data that are requested. Allowed values for data category are COVERAGE, CAPACITY, ENERGY_EFFICIENCY, MOBILITY, ACCESSIBILITY. The data categories will map to certain measurement families defined in TS 28.552 [2], see below. In addition to the below mappings, MnS producer may map the provided categories to any additional proprietary management data, as appropriate. The COVERAGE category will map to measurement families of MR (measurements related to Measurement Report) and L1M (measurements related to Layer 1 Measurement). The CAPACITY category will map to measurement family RRU (measurements related to Radio Resource Utilization). The ENERGY_EFFICIENCY category will map to measurement family PEE (measurements related to Power, Energy and Environment). The MOBILITY category will map to measurement family MM (measurements related to Mobility Management). The ACCESSIBILITY category will map to measurement family MM (measurements related to Connection Establishment). Allowed values: COVERAGE, CAPACITY, SERVICE EXPERIENCE, TRACE, ENERGY EFFICIENCY, MOBILITY, ACCESSIBILITY See NOTE 7.	type: ENUM multiplicity: 1* isOrdered: False isUnique: True defaultValue: None isNullable: True

Attribute Name	Documentation and Allowed Values	Properties
mgtDataName	The list may include metrics or set of metrics defined in TS 28.552 [20], TS 28.554 [28] and TS 32.422 [30].	type: string multiplicity: 1* isOrdered: False
	The metrics are identified with their names/identifiers. For performance measurements defined in TS 28.552 [20] the name is constructed as follows:	isUnique: True defaultValue: None isNullable: True
	 "family.measurementName.subcounter" for measurement types with subcounters "family.measurementName" for measurement types without subcounters "family" for measurement families 	
	For KPIs defined in TS 28.554 [28] the name is defined according to the KPI definitions template as the component designated with a).	
	For trace metrics (including trace messages, MDT measurements (Immediate MDT, Logged MDT, Logged MBSFN MDT), RLF and RCEF reports) defined in TS 32.422 [30], the name (metric identifier) is defined in clause 10 of TS 32.422 [30].	
targetNodeFilter	Set of information to target the Object Instance to collect the management data from.	type: NodeFilter multiplicity: 1* isOrdered: N/A isUnique: N/A defaultValue: No isNullable: True
areaOfInterest	It specifies a location(s) from where the management data shall be collected.	type: AreaOfInterest multiplicity: 1* isOrdered: False isUnique: True defaultValue: No isNullable: True
geoAreaToCellMapping	It specifies the geographical area from where the management data shall be collected and the mapping to cells.	type: GeoAreaToCellMappin g
	allowedValues: N/A	multiplicity: 1* isOrdered: False isUnique: True defaultValue: None isNullable: True
convexGeoPolygon	It specifies the geographical area with a convex polygon. The convex polygon is specified by its corners.	type: GeoCoordinate multiplicity: 3* isOrdered: True
	allowedValues: N/A	isUnique: True defaultValue: None isNullable: True
geoArea	It specifies the geographical area using the cordinates of the corners of a convex polygon.	type: GeoArea multiplicity: 1 isOrdered: N/A
	allowedValues: N/A	isUnique: N/A defaultValue: None isNullable: True
latitude	Latitude based on World Geodetic System (1984 version) global reference frame (WGS 84). Positive values correspond to the northern hemisphere.	type: float multiplicity: 1 isOrdered: N/A isUnique: N/A
	AllowedValues: -90.0000,+90.0000	defaultValue: None isNullable: False
longitude	Longitude based on World Geodetic System (1984 version) global reference frame (WGS 84). Positive values correspond to degrees east of 0 degrees longitude.	type: float multiplicity: 1 isOrdered: N/A isUnique: N/A
	AllowedValues: -180.0000, +180.0000	defaultValue: None isNullable: False

Attribute Name	Documentation and Allowed Values	Properties
associationThreshold	It specifies the threshold of coverage area in percentage whether a cell belongs to the geographical area or not. If this attribute is absent, the location of the base station antenna determines whether a cell belongs to the geographical area or not. Allowed values: 1,,100	multiplicity: 1
networkDomain	It specifies the network domain of the target node. This will also result in collecting appropriate management data from the nodes belonging to the specified domain. Allowed Values: CN, RAN	type: ENUM multiplicity: 1 isOrdered: N/A isUnique: N/A defaultValue: N/A isNullable: True
срUрТуре	It specifies the traffic type of the target node. This will also result in collecting appropriate management data from the nodes handling the specified traffic (e.g AMF for CP and UPF for UP). Allowed Values: CP, UP	type: ENUM multiplicity: 1 isOrdered: N/A isUnique: N/A defaultValue: N/A isNullable: True
sst	It specifies the slice service type (SST) of which the slice subnet should be targeted. Please refer to TS 23.501 [22].	type: Integer multiplicity: 1 isOrdered: N/A isUnique: N/A defaultValue: N/A isNullable: True
collectionTimeWindow	Collection time window for which the management data should be reported.	type: TimeWindow multiplicity: 1 isOrdered: N/A isUnique: N/A defaultValue: N/A isNullable: True
startTime	It specifies the start of collection period	type: DateTime multiplicity: 1 isOrdered: N/A isUnique: N/A defaultValue: N/A isNullable: True
endTime	It specifies the end of collection period	type: DateTime multiplicity: 1 isOrdered: N/A isUnique: N/A defaultValue: N/A isNullable: True
dataScope	It specifies whether the required data is reported per S-NSSAI or per 5QI. Allowed Value: SNSSAI, 5QI	type: ENUM multiplicity: 1 isOrdered: N/A isUnique: N/A defaultValue: N/A isNullable: True
excessPacketDelayThresholds	Excess packet delay thresholds info for M6 UL measurement.	type: ExcessPacketDelayThr esholds multiplicity:* isOrdered: False isUnique: True defaultValue: None isNullable: False
fiveQIValue	It indicates 5QI value. allowedValues: 0 - 255	type: Integer multiplicity: 1 isOrdered: False isUnique: True defaultValue: None isNullable: False

At	tribute Name	Documentation and Allowed Values	Properties				
excessPa alue	cketDelayThresholdV	Value of excess packet delay threshold for M6 UL measurement.	type: ENUM multiplicity: 1				
		allowedValues: 0.25ms, 0.5ms, 1ms, 2ms, 4ms, 5ms, 10ms,	isOrdered: N/A				
		20ms, 30ms, 40ms, 50ms, 60ms, 70ms, 80ms, 90ms, 100ms,	isUnique: N/A				
		150ms, 300ms, 500ms,	defaultValue: None				
			isNullable: False				
NOTE 1:	The value of this attri	bute is identical to that of the same attribute in clause 9.4.2 of ETS	SI GS NFV-IFA 008 [16].				
NOTE 2:		bute is identical to that of the attribute isAutoscaleEnabled include erty in clause 9.4.2 of ETSI GS NFV-IFA 008 [16].	ed in				
NOTE 3:		attribute vnfParametersList, whose vnfInstanceId with a string leng the instantiation of the related VNF/VNFC instances.	gth of zero, in createMO				
NOTE 4:	The GP defines the measurement data production rate. The supported rates are dependent on the capacity of the producer involved (e.g. the processing power of the producer, the complexity of the measurement type involved etc) and therefore, it cannot be standardized for all producers involved. The supported GPs reflects the agreement between producer and the consumer involved.						
NOTE 5:	The monitoring granularity period defines the measurements monitoring period. The supported monitoring periods are dependent on the capacity of the producer involved (e.g. the processing power of the producer, the complexity of the measurement type involved etc) and therefore, it cannot be standardized for all producers involved. The supported monitoring GPs reflect the agreement between producer and the consumer involved.						
NOTE 6:	power of the produce of the measurement supported levels can	nold levels are dependent on the capacity of the producer involved er, number of measurements being measured by the producer at the type involved etc) and therefore, it cannot be standardized for all p only reflect the negotiated agreement between producer and the n be further extended by the implementations, as appropriate.	ne time, the complexity producers involved. The				

4.4.2 Constraints

None

4.5 Common notifications

4.5.1 Alarm notifications

This clause presents a list of notifications, defined in [27], that a MnS consumer can receive. The notification header attribute objectClass/objectInstance, defined in [3], captures the DN of an instance of an IOC defined in the present document.

Name	S	Notes
notifyNewAlarm	М	
notifyClearedAlarm	М	
notifyChangedAlarm	0	
notifyChangedAlarmGeneral	0	
notifyCorrelatedNotificationChanged	0	
notifyAckStateChanged	0	
notifyComments	0	
notifyPotentialFaultyAlarmList	0	
notifyAlarmListRebuilt	М	

4.5.2 Configuration notifications

This clause presents a list of notifications, defined in [27], that a MnS consumer can receive. The notification header attribute objectClass/objectInstance, defined in [3], captures the DN of an instance of an IOC defined in the present document.

Name	S	Notes
notifyMOIObjectCreation	0	
notifyMOIObjectDeletion	0	
notifyMOIAttributeValueChanges	0	
notifyMOIChanges	0	
notifyEvent	0	

4.5.3 Threshold Crossing notifications

This clause presents a list of notifications, defined in [27], that a MnS consumer can receive. The notification header attribute objectClass/objectInstance, defined in [3], captures the DN of an instance of an IOC defined in the present document.

Name	S	Notes
notifyThresholdCrossing	Μ	

Annex A (informative): Alternate class diagram

This class diagram combines the Figure 4.2.1-1 of this document with Figure 1 of [9], the class diagram of UIM.

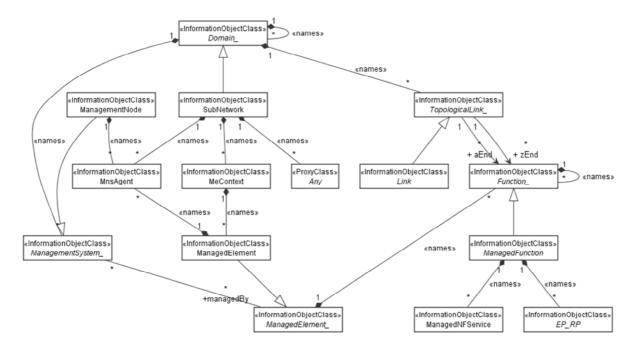


Figure A-1: Alternate class diagram

Annex B (informative): Change history

	Change history								
Date	TSG #	TSG Doc.	CR	Rev	/ Subject/Comment		New		
2012-12					New version after approval 2		11.0.0		
2012-02					MCC update of TOC	11.0.0	11.0.1		
2014-06	SA#64	SP-140332	001	-	Correction of reference	11.0.1	11.1.0		
		SP-140358	002	-	Remove the feature support statements				
2014-09	SA#65				Upgrade to Rel-12 11.1.0		12.0.0		
2015-12	SA#70	SP-150691	005	1	Add missing id attribute for 28.622 12.0.0		12.1.0		
2016-01					Upgrade to Rel-13 (MCC) 12.1.0 13				

Date	Meeting	TDoc	CR	Rev	Cat	Change history Subject/Comment	New
		0.0.000.000					version
2016-12	SA#74	SP-160853	0010	-	A	Clarification on the need to show VsDataContainer self-containing itself several times	13.1.0
2017-03	SA#75	SP-170139	0012	2	Α	Clarify notification triggered by VsDataContainer change	13.2.0
2017-03	SA#75	SP-170143	0015	1	В	Modify definitions of ME and MF to support virtualized network element	14.0.0
2017-03	SA#75	SP-170142	0016	3	В	Adding an attribute for ManagedFunction to support management of virtualized NE	14.0.0
2017-06	SA#76	SP-170510	0019	2	В	Add VNFInfo related attributes in IOC ManagedFunction	14.1.0
2018-01	SA#78	SP-170969	0021	-	F	Missing note in table of Attribute Properties	14.2.0
2018-03	SA#79	SP-180060	0022	-	B	Add new attribute peeParametersList to IOC ManagedFunction	15.0.0
2018-06	SA#80	SP-180421	0024	1	В	Remove references to Itf-N	15.1.0
2018-12	SA#82	SP-181156	0027	-	F	Add the missing NRM fragment supporting network performance management	15.2.0
2018-12	SA#82	SP-181042	0028	1	F	Replace MF with ManagedFunction	15.2.0
2018-12	SA#82	SP-181042	0029	1	F	Update NRM root IOCs to support slice priority	15.2.0
2019-06	SA#84	SP-190371	0031	2	В	Add IOCs for threshold monitoring control	16.0.0
2019-06	SA#84	SP-190373	0033	2	В	Update generic NRM Information Service to support Managed NF Service Object	16.0.0
2019-09	SA#85	SP-190744	0038	2	Α	Update class definition with inheritance information	16.1.0
2019-09	SA#85	SP-190744	0043	1	A	Correct PMControl (Add report period attribute and disambiguate the delivery method attributes)	16.1.0
2019-09	SA#85	SP-190751	0044	-	A	Correct NR definition to avoid misalignment with RAN2 and add NRM definition	16.1.0
2019-09	SA#85	SP-190744	0046	1	Α	Correct definitions of granularity period.	16.1.0
2019-09	SA#85					Correction in implementation of CR0043	16.1.1
2019-12	SA#86	SP-191158	0057	2	Α	Correct definition of network resource	16.2.0
2019-12	SA#86	SP-191173	0059	-	Α	Add measurementsList attribute into related IOCs	16.2.0
2019-12	SA#86	SP-191166	0062	2	В	Add heartbeat control NRM fragment	16.2.0
2019-12	SA#86	SP-191166	0063	2	В	Add notification subscription control fragment	16.2.0
2020-03	SA#87E	SP-200169	0066	-	В	Add configurable FM.	16.3.0
2020-03	SA#87E	SP-200163	0069	1	В	Add configurable KPI control NRM	16.3.0
2020-03	SA#87E	SP-200169	0071	1	F	Correct definition of HeartbeatControl and attribute NotificationType	16.3.0
2020-07	SA#88-e	SP-200489	0074	1	F	Add TOP_ as parent IOC	16.4.0
2020-07	SA#88-e	SP-200489	0075	1	F	Update concept of ME and MF	16.4.0
2020-07	SA#88-e	SP-200489	0076	-	F	Update the attribute priorityLabel for several IOCs	16.4.0
2020-07	SA#88-e	SP-200489	0077	-	F	Updated MF description with nested clarification	16.4.0
2020-07	SA#88-e	SP-200483	0078	1	В	Add trace control NRM fragment stage 2	16.4.0
2020-07	SA#88-e	SP-200484	0080	1	D	Fix inconsistent formatting	16.4.0
2020-07	SA#88-e	SP-200490	0083	1	F	Combine class diagrams of subscription and heartbeat NRM control fragments (stage 2)	16.4.0
2020-07	SA#88-e	SP-200490	0084	1	F	Update PM control fragment (stage 2)	16.4.0
2020-07	SA#88-e	SP-200490	0085	-	F	Clarify usage of the VsDataContainer (stage 2)	16.4.0
2020-07	SA#88-e	SP-200490	0086	1	F	Update FM control fragment (stage 2)	16.4.0
2020-09	SA#89e	SP-200729	0087	1	F	Correct ThresholdMonitor definition (stage 2)	16.5.0
2020-09	SA#89e	SP-200729	0088	-	F	Correct HeartbeatControl definition and some other smaller issues (stage 2)	16.5.0
2020-09	SA#90e	SP-201063	0089	1	F	Add new MDT specific parameter collection period for NR aligning with 32.422	16.6.0
2020-09	SA#90e	SP-201057	0090	1	F	Remove thresholdLevel attribute from ThresholdMonitor (stage 2)	16.6.0
2020-09	SA#90e	SP-201057	0091	1	F	Update the perfMetricJobGroupId attribute	16.6.0
2020-09	SA#90e	SP-201057	0092 0093	-	F	Remove value handling from the granularityPeriod description. Correct the attributes description of the IOCs inherited from Top	16.6.0
2020-09	SA#90e	SP-201088		-		and Top_	16.6.0
2020-09 2020-09	SA#90e SA#90e	SP-201063 SP-201089	0094 0095	-	F	Correct 5G trace parameter for trace control Update notifyThresholdCrossing to be a common notification.	16.6.0 16.6.0
2020-09	SA#90e SA#91e	SP-201089 SP-210150	0095	-	F	Correct notification support table for ManagedElement and ManagementNode	16.6.0
2021-03	SA#91e	SP-210153	0099	1	F	Correction of attribute properties and IOC inheritance description	16.7.0
2021-03	SA#91e	01-210100	0033			Editorial cleanup with the help of the Rapporteur	16.7.1
2021-04	SA#91e	SP-210406	0096	3	F	Replace legacy IRPAgent with MnsAgent (stage 2)	16.8.0
2021-00	SA#92e	SP-210400 SP-210397	0100	1	F	Addition, adaptation and cleanup of Trace/MDT related parameters (stage2)	16.8.0
2021-06	SA#92e	SP-210416	0102	-	F	Align different (abbreviated) names for support qualifier to S	16.8.0
2021-00	SA#92e	SP-210410	0102	1	F	Clarify a subscription is required for notifyFileReady	16.8.0
2021-00	SA#92e	SP-210406	0103	1	F	Clarify definition of PerfMetricJob	16.8.0
2021-06	SA#92e	SP-210406	0104	-	F	Clarify the notification filter applies to all parameters of a notification	16.8.0
	SA#92e	SP-210406	0106	+	F	Correct common notifications table	16.8.0

2021-06	SA#92e					Editorial fix on tables and fonts	16.8.1
2021-09	SA#93e	SP-210879	0110	1	Α	Correction for vnfParametersList	16.9.0
2021-09	SA#93e	SP-210885	0111	1	F	Add missing MnsAgent to class and inheritance diagrams	16.9.0
2021-09	SA#93e	SP-210871	0112	-	F	Add missing notification type "notifyClearedAlarm" to the attribute "notificationTypes"	16.9.0
2021-09	SA#93e	SP-210871	0113	1	F	Fix the issue caused by the updated NetworkSliceSubnet inheritence relationship	16.9.0
2021-09	SA#93e	SP-210865	0115	-	F	Correction and clarification of reporting in TraceJob (stage2)	16.9.0
2021-09	SA#93e	SP-210865	0116	-	F	Adaptation and cleanup of Trace/MDT related parameters (stage2)	16.9.0
2021-12	SA#94e	SP-211458	0121	-	F	Introduce missing references	16.10.0
2021-12	SA#94e	SP-211478	0124	-	Α	Update Scope to be applicable for SBMA	16.10.0
2021-12	SA#94e	SP-211475	0125	1	F	Clarify behavior of NtfSubscriptionControl	16.10.0
2021-12	SA#94e	SP-211467	0122	-	В	Add support for MnS Discovery	17.0.0
2022-03	SA#95e	SP-220168	0126	1	С	Asynchronous operation NRM additions	17.1.0
2022-03	SA#95e	SP-220179	0127	1	Α	Alarm Record changes	17.1.0
2022-03	SA#95e	SP-220179	0128	1	Α	Notification Subscription changes	17.1.0
2022-03	SA#95e	SP-220177	0131	1	В	Enhance NRM with geographical information supporting MDA	17.1.0
2022-03	SA#95e	SP-220163	0133	1	В	Add support for discovery of managed entities	17.1.0
2022-03	SA#95e	SP-220183	0134	1	В	Add attribute to configure an identifier of a TraceJob	17.1.0
2022-03	SA#95e	SP-220171	0141	-	В	Add parameter to configure beam level measurements in NR MDT	17.1.0
2022-03	SA#95e	SP-220183	0147	-	В	Add stage2 definition for file management	17.1.0
2022-03	SA#95e					Adding a missing parenthesis in clause 4.4.1 (misimplemented CR)	17.1.1
2022-06	SA#96	SP-220510	0151	1	Α	Correct isOrdered-isUnique for multivalue attributes	17.2.0
2022-06	SA#96	SP-220516	0154	-	A	Alignment of attribute names of TraceJob IOC to TS 32.422 (stage 2)	17.2.0
2022-06	SA#96	SP-220510	0156	-	Α	Clean up of attribute properties	17.2.0
2022-06	SA#96	SP-220510	0158	1	Α	Alarm Handling Clarifications	17.2.0
2022-06	SA#96	SP-220505	0166	-	В	Add stage 2 for management data collection and discovery	17.2.0
2022-09	SA#97e	SP-220863	0170	1	F	Include already approved changes or enhancements of attribute properties for IOC ManagementDataCollection	17.3.0
2022-09	SA#97e	SP-220864	0172	-	A	Correction of attribute names of IOC TraceJob in the attribute property table	17.3.0
2022-09	SA#97e	SP-220865	0176	-	F	Correcting Support Qualifier for jobId attribute	17.3.0
2022-12	SA#98e	SP-221186	0177	1	F	Correcting attribute definitions	17.4.0
2022-12	SA#98e	SP-221186	0180	1	F	Correct description for ManagementDataCollection IOC	17.4.0
2022-12	SA#98e	SP-221187	0182	2	F	Adding a new data type to represent GeoArea via convex polygon - Stage 2	17.4.0
2022-12	SA#98e	SP-221167	0185	2	F	Add missing notifyMOIChanges in Files and File IOC	17.4.0
2022-12	SA#98e	SP-221167	0188	-	F	Correct inheritance diagram of the file download NRM fragment	17.4.0
2022-12	SA#98e	SP-221200	0191	-	A	Removing reference to non-existing clause in 32.422	17.4.0
2022-12	SA#98e	SP-221170	0194	1	A	Update MnsAgent Definition	17.4.0
2022-12	SA#98e	SP-221186	0196	3	F	Correct ManagementDataCollection definition	17.4.0
2022-12	SA#98e	SP-221197	0201	1	F	Correct M6 Delay Threshold to align with TS 38.314 and TS 38.413	17.4.0
2023-01					<u> </u>	Correction of an implementation error	17.4.1
2020 01			1	1	1		

History

	Document history								
V17.1.1	May 2022	Publication							
V17.2.0	July 2022	Publication							
V17.3.0	October 2022	Publication							
V17.4.1	January 2023	Publication							