ETSITS 128 622 V16.15.0 (2023-04)



Universal Mobile Telecommunications System (UMTS);

LTE; 5G;

Telecommunication management;
Generic Network Resource Model (NRM)
Integration Reference Point (IRP);
Information Service (IS)
(3GPP TS 28.622 version 16.15.0 Release 16)



Reference
RTS/TSGS-0528622vgf0

Keywords
5G,LTE,UMTS

ETSI

650 Route des Lucioles F-06921 Sophia Antipolis Cedex - FRANCE

Tel.: +33 4 92 94 42 00 Fax: +33 4 93 65 47 16

Siret N° 348 623 562 00017 - APE 7112B Association à but non lucratif enregistrée à la Sous-Préfecture de Grasse (06) N° w061004871

Important notice

The present document can be downloaded from: https://www.etsi.org/standards-search

The present document may be made available in electronic versions and/or in print. The content of any electronic and/or print versions of the present document shall not be modified without the prior written authorization of ETSI. In case of any existing or perceived difference in contents between such versions and/or in print, the prevailing version of an ETSI deliverable is the one made publicly available in PDF format at www.etsi.org/deliver.

Users of the present document should be aware that the document may be subject to revision or change of status.

Information on the current status of this and other ETSI documents is available at https://portal.etsi.org/TB/ETSIDeliverableStatus.aspx

If you find errors in the present document, please send your comment to one of the following services: https://portal.etsi.org/People/CommitteeSupportStaff.aspx

If you find a security vulnerability in the present document, please report it through our Coordinated Vulnerability Disclosure Program:

https://www.etsi.org/standards/coordinated-vulnerability-disclosure

Notice of disclaimer & limitation of liability

The information provided in the present deliverable is directed solely to professionals who have the appropriate degree of experience to understand and interpret its content in accordance with generally accepted engineering or other professional standard and applicable regulations.

No recommendation as to products and services or vendors is made or should be implied.

No representation or warranty is made that this deliverable is technically accurate or sufficient or conforms to any law and/or governmental rule and/or regulation and further, no representation or warranty is made of merchantability or fitness for any particular purpose or against infringement of intellectual property rights.

In no event shall ETSI be held liable for loss of profits or any other incidental or consequential damages.

Any software contained in this deliverable is provided "AS IS" with no warranties, express or implied, including but not limited to, the warranties of merchantability, fitness for a particular purpose and non-infringement of intellectual property rights and ETSI shall not be held liable in any event for any damages whatsoever (including, without limitation, damages for loss of profits, business interruption, loss of information, or any other pecuniary loss) arising out of or related to the use of or inability to use the software.

Copyright Notification

No part may be reproduced or utilized in any form or by any means, electronic or mechanical, including photocopying and microfilm except as authorized by written permission of ETSI.

The content of the PDF version shall not be modified without the written authorization of ETSI.

The copyright and the foregoing restriction extend to reproduction in all media.

© ETSI 2023. All rights reserved.

Intellectual Property Rights

Essential patents

IPRs essential or potentially essential to normative deliverables may have been declared to ETSI. The declarations pertaining to these essential IPRs, if any, are publicly available for **ETSI members and non-members**, and can be found in ETSI SR 000 314: "Intellectual Property Rights (IPRs); Essential, or potentially Essential, IPRs notified to ETSI in respect of ETSI standards", which is available from the ETSI Secretariat. Latest updates are available on the ETSI Web server (https://ipr.etsi.org/).

Pursuant to the ETSI Directives including the ETSI IPR Policy, no investigation regarding the essentiality of IPRs, including IPR searches, has been carried out by ETSI. No guarantee can be given as to the existence of other IPRs not referenced in ETSI SR 000 314 (or the updates on the ETSI Web server) which are, or may be, or may become, essential to the present document.

Trademarks

The present document may include trademarks and/or tradenames which are asserted and/or registered by their owners. ETSI claims no ownership of these except for any which are indicated as being the property of ETSI, and conveys no right to use or reproduce any trademark and/or tradename. Mention of those trademarks in the present document does not constitute an endorsement by ETSI of products, services or organizations associated with those trademarks.

DECTTM, **PLUGTESTS**TM, **UMTS**TM and the ETSI logo are trademarks of ETSI registered for the benefit of its Members. **3GPP**TM and **LTE**TM are trademarks of ETSI registered for the benefit of its Members and of the 3GPP Organizational Partners. **oneM2M**TM logo is a trademark of ETSI registered for the benefit of its Members and of the oneM2M Partners. **GSM**[®] and the GSM logo are trademarks registered and owned by the GSM Association.

Legal Notice

This Technical Specification (TS) has been produced by ETSI 3rd Generation Partnership Project (3GPP).

The present document may refer to technical specifications or reports using their 3GPP identities. These shall be interpreted as being references to the corresponding ETSI deliverables.

The cross reference between 3GPP and ETSI identities can be found under https://webapp.etsi.org/key/queryform.asp.

Modal verbs terminology

In the present document "shall", "shall not", "should", "should not", "may", "need not", "will", "will not", "can" and "cannot" are to be interpreted as described in clause 3.2 of the <u>ETSI Drafting Rules</u> (Verbal forms for the expression of provisions).

"must" and "must not" are NOT allowed in ETSI deliverables except when used in direct citation.

Contents

Intelle	ectual Property Rights	2
Legal	Notice	2
Modal	l verbs terminology	2
Forew	vord	7
Introd	uction	7
1	Scope	8
2	References	8
3	Definitions and abbreviations	10
3.1	Definitions	
3.2	Abbreviations	
	Model	
4.1		
4.2	Imported information entities and local labels 12 Class diagrams 12 Relationships 12 Inheritance 15 Class definitions 17 Any 17 1 Definition 17 2 Attributes 17 3 Attribute constraints 17 4 Notifications 18 1 Definition 18 1 Definition 18 2 Attributes 18 2 Attributes 18 2 Attribute constraints 18	
4.2.1 4.2.2	i e e e e e e e e e e e e e e e e e e e	
4.2.2 4.3		
4.3.1		
4.3.1.1	<u>-</u>	
4.3.1.1 4.3.1.2		
4.3.1.3		
4.3.1.4		
4.3.2		
4.3.2.1		
4.3.2.2		
4.3.2.3		
4.3.2.4		
4.3.2a		
4.3.2a.	_	
4.3.2a.		
4.3.2a.		
4.3.2a.	4 Notifications	19
4.3.3	ManagedElement	19
4.3.3.1	Definition	19
4.3.3.2	Attributes	20
4.3.3.3	Attribute constraints	20
4.3.3.4	Notifications	20
4.3.4	ManagedFunction	20
4.3.4.1		
4.3.4.2		
4.3.4.3		
4.3.4.4		
4.3.5	ManagementNode	
4.3.5.1		
4.3.5.2		
4.3.5.3		
4.3.5.4		
4.3.6	MeContext	
4.3.6.1		
4.3.6.2 4.3.6.3		
4.3.6.3 4.3.6.4		
4.3.0.4 4.3.7	SubNetwork	22

4.3.7.1	Definition	22
4.3.7.2	Attributes	
4.3.7.3	Attribute constraints	
4.3.7.4	Notifications	
4.3.8	TopX	
4.3.8.1	Definition	
4.3.8.2	Attributes	
4.3.8.3	Attribute constraints	
4.3.8.4 4.3.9	Notifications	
4.3.9 4.3.9.1	VsDataContainer	
4.3.9.1	Attributes	
4.3.9.3	Attributes	
4.3.9.4	Notifications	
4.3.10	Link	
4.3.10.1	Definition	
4.3.10.2	Attributes	
4.3.10.3	Attribute constraints	
4.3.10.4	Notifications	24
4.3.11	EP_RP	24
4.3.11.1	Definition	
4.3.11.2	Attributes	
4.3.11.3	Attribute constraints	
4.3.11.4	Notifications	
4.3.12	Void	
4.3.13 4.3.14	Void	
4.3.14	Void Void	
4.3.16	ThresholdMonitor	
4.3.16.1	Definition	
4.3.16.2	Attributes.	
4.3.16.3	Attribute constraints	
4.3.16.4	Notifications	
4.3.17	ManagedNFService	
4.3.17.1	Definition	
4.3.17.2	Attributes	26
4.3.17.3	Attribute constraints	
4.3.17.4	Notifications	
4.3.18	Operation < <datatype>></datatype>	
4.3.18.1	Definition	
4.3.18.2	Attributes	
4.3.18.3	Attribute constraints	
4.3.18.4 4.3.19	Notifications	
4.3.19	SAP < <datatype>> Definition</datatype>	
4.3.19.1	Attributes	
4.3.19.2	Attributes	
4.3.19.4	Notifications	
4.3.20	ManagedEntity < <proxyclass>></proxyclass>	
4.3.20.1	Definition	
4.3.20.2	Attributes	
4.3.20.3	Attribute constraints	
4.3.20.4	Notifications	28
4.3.21	HeartbeatControl	
4.3.21.1	Definition	
4.3.21.2	Attributes	
4.3.21.3	Attribute constraints	
4.3.21.4	Notifications	
4.3.22 4.3.22.1	NtfSubscriptionControl	
4.3.22.1	Attributes.	
T.J. 44.4	/ NEL 117UID-5	

4.3.22.3	Attribute constraints	
4.3.22.4	Notifications	
4.3.23	Scope < <datatype>></datatype>	
4.3.23.1	Definition	
4.3.23.2	Attributes	
4.3.23.3 4.3.23.4	Attribute constraints	
4.3.23.4 4.3.24	NotificationsVoid	
4.3.24	Void	
4.3.26	AlarmList	
4.3.26.1	Definition	
4.3.26.2	Attributes	
4.3.26.3	Attribute constraints	
4.3.26.4	Notifications	
4.3.27	AlarmRecord < <datatype>></datatype>	
4.3.27.1	Definition	
4.3.27.2	Attributes	
4.3.27.3	Attribute constraints	32
4.3.27.4	Notifications	
4.3.28	Void	
4.3.29	Top	
4.3.29.1	Definition	
4.3.29.2	Attributes	
4.3.29.3	Attribute constraints	
4.3.29.4	Notifications	
4.3.30 4.3.30.1	TraceJob Definition	
4.3.30.1	Attributes	
4.3.30.2	Attributes Attribute constraints	
4.3.30.3	Notifications	
4.3.31	PerfMetricJob	
4.3.31.1	Definition	
4.3.31.2	Attributes	
4.3.31.3	Attribute constraints	
4.3.31.4	Notifications	41
4.3.32	SupportedPerfMetricGroup < <datatype>></datatype>	41
4.3.32.1	Definition	41
4.3.32.2	Attributes	41
4.3.32.3	Attribute constraints	
4.3.32.4	Notifications	
4.3.33	ReportingCtrl < <choice>></choice>	
4.3.33.1	Definition	
4.3.33.2	Attributes	
4.3.33.3 4.3.33.4	Attribute constraints	
4.3.34	ThresholdInfo < <datatype>></datatype>	
4.3.34.1	Definition	
4.3.34.2	Attributes	
4.3.34.3	Attribute constraints	
4.3.34.4	Notifications	
4.3.35	TraceReference < <datatype>></datatype>	
4.3.35.1	Definition	
4.3.35.2	Attributes	43
4.3.36	AreaConfig < <datatype>></datatype>	
4.3.36.1	Definition	
4.3.36.2	Attributes	
4.3.37	FreqInfo < <datatype>></datatype>	
4.3.37.1	Definition	
4.3.37.2	Attributes	
4.3.38 4 3 38 1	AreaScope < <datatype>></datatype>	4 ² 42
4 າ 1 δ Ι	Demillon	44

History			70
Annex B	(informative):	Change history	67
Annex A	(informative):	Alternate class diagram	66
4.5.3	Threshold Crossing	g notifications	65
4.5.2	Configuration noti	fications	64
4.5.1	Alarm notification	S	64
4.5	Common notifications		64
4.4.2	Constraints		64
4.4.1		s	
4.4	Attribute definitions		46
4.3.40.2			
4.3.40.1	Definition		44
4.3.40		lataType>>	
4.3.39.2			
4.3.39.1			
4.3.39		oe>>	
4.3.38.2	Attributes		44

Foreword

This Technical Specification has been produced by the 3rd Generation Partnership Project (3GPP).

The contents of the present document are subject to continuing work within the TSG and may change following formal TSG approval. Should the TSG modify the contents of the present document, it will be re-released by the TSG with an identifying change of release date and an increase in version number as follows:

Version x.y.z

where:

- x the first digit:
 - 1 presented to TSG for information;
 - 2 presented to TSG for approval;
 - 3 or greater indicates TSG approved document under change control.
- y the second digit is incremented for all changes of substance, i.e. technical enhancements, corrections, updates, etc.
- z the third digit is incremented when editorial only changes have been incorporated in the document.

Introduction

The present document is part of a TS-family covering the 3rd Generation Partnership Project; Technical Specification Group Services and System Aspects; Telecommunication management; as identified below:

28.621 Generic Network Resource Model (NRM) Integration Reference Point (IRP); Requirements;

28.622 Generic Network Resource Model (NRM) Integration Reference Point (IRP); Information Service (IS) :

28.623 Generic Network Resource Model (NRM) Integration Reference Point (IRP); Solution Set (SS) definitions.

The interface Itf-N, defined in 3GPP TS 32.102 [2], is built up by a number of Integration Reference Points (IRPs) and a related Name Convention, which realise the functional capabilities over this interface. The basic structure of the IRPs is defined in 3GPP TS 32.150 [4].

The present document is part of a set that has been developed for converged management solutions.

The present document is part of a set that is used for management and orchestration of 5G networks and network slicing.

1 Scope

The present document specifies the Generic network resource information that can be communicated between an IRPAgent and an IRPManager in the deployment scenarios using IRP framework as defined in TS 32.102 [2], or between an MnS producer and MnS consumer in deployment scenarios using the Service Based Management Architecture (SBMA) as defined in TS 28.533 [32], for telecommunication network management purposes, including management of converged networks and networks that include virtualized network functions.

This document specifies the semantics of information object class attributes and relations visible across the reference point in a protocol and technology neutral way. It does not define their syntax and encoding.

This document supports the Federated Network Information Model (FNIM) concept described in [8] in that the relevant Information Object Class (IOC)s defined in this specification are directly or indirectly inherited from those specified in the Umbrella Information Model (UIM) of [9].

2 References

The following documents contain provisions which, through reference in this text, constitute provisions of the present document.

- References are either specific (identified by date of publication, edition number, version number, etc.) or non-specific.
- For a specific reference, subsequent revisions do not apply.

convention for Managed Objects".

- For a non-specific reference, the latest version applies. In the case of a reference to a 3GPP document (including a GSM document), a non-specific reference implicitly refers to the latest version of that document *in the same Release as the present document*.

	•
[1]	3GPP TS 32.101: "Telecommunication management; Principles and high level requirements".
[2]	3GPP TS 32.102: "Telecommunication management; Architecture".
[3]	3GPP TS 32.302: "Telecommunication management; Configuration Management (CM); Notification Integration Reference Point (IRP): Information Service (IS)".
[4]	3GPP TS 32.150: "Telecommunication management; Integration Reference Point (IRP) Concept and Definitions".
[5]	3GPP TS 23.003: "Technical Specification Group Core Network and Terminals; Numbering, addressing and identification"
[6]	Void
[7]	ITU-T Recommendation X.710 (1991): "Common Management Information Service Definition for CCITT Applications".
[8]	TS 32.107: "Telecommunication management; Fixed Mobile Convergence (FMC) Federated Network Information Model (FNIM)"
[9]	TS 28.620: "Telecommunication management; Fixed Mobile Convergence (FMC) Federated Network Information Model (FNIM) Umbrella Information Model (UIM)"
[10]	TS 32.156: "Telecommunication management; Fixed Mobile Convergence (FMC) Model Repertoire"
[11]	Void
[12]	Void
[13]	3GPP TS 32.300: "Telecommunication management; Configuration Management (CM); Name

[14]	3GPP TS 32.600: "Telecommunication management; Configuration Management (CM); Concept and high-level requirements".
[15]	ETSI GS NFV 003 V1.1.1: "Network Functions Virtualisation (NFV); Terminology for Main Concepts in NFV".
[16]	ETSI GS NFV-IFA 008 v2.1.1: "Network Functions Virtualisation (NFV); Management and Orchestration; Ve-Vnfm reference point - Interface and Information Model Specification".
[17]	ETSI GS NFV-IFA 015 v2.1.2: "Network Functions Virtualisation (NFV); Management and Orchestration; Report on NFV Information Model".
[18]	ETSI ES 202 336-12 V1.1.1: "Environmental Engineering (EE); Monitoring and control interface for infrastructure equipment (power, cooling and building environment systems used in telecommunication networks); Part 12: ICT equipment power, energy and environmental parameters monitoring information model".
[19]	ITU-T Recommendation X.731: "Information technology - Open Systems Interconnection - Systems Management: State management function".
[20]	3GPP TS 28.552: "Management and orchestration; 5G performance measurements".
[21]	3GPP TS 28.625: "State Management Data Definition Integration Reference Point (IRP); Information Service (IS) ".
[22]	3GPP TS 23.501: "System Architecture for the 5G System".
[23]	3GPP TS 23.502: "Procedures for the 5G System; Stage 2".
[24]	IETF RFC 791: "Internet Protocol".
[25]	IETF RFC 2373: "IP Version 6 Addressing Architecture".
[26]	3GPP TR 21.905: "Vocabulary for 3GPP Specifications".
[27]	3GPP TS 28.532: "Management and orchestration; Generic management services".
[28]	3GPP TS 28.554: "Management and orchestration; 5G end to end Key Performance Indicators (KPI)".
[29]	3GPP TS 32.421: "Telecommunication management; Subscriber and equipment trace; Trace concepts and requirements".
[30]	3GPP TS 32.422: "Telecommunication management; Subscriber and equipment trace; Trace control and configuration management".
[31]	$ITU-T\ Recommendation\ X.733\ (02/92): "Information\ technology\ -\ Open\ Systems\ Interconnection\ -\ Systems\ Management:\ Alarm\ reporting\ function".$
[32]	3GPP TS 28.533: "Management and orchestration; Architecture framework".
[33]	3GPP TS 38.300: "NR; NR and NG-RAN Overall Description; Stage 2".
[34]	3GPP TS 38.413: "NG-RAN; NG Application Protocol (NGAP)".
[35]	3GPP TS 38.104: "NR; Base Station (BS) radio transmission and reception".
[36]	3GPP TS 38.321: "NR; Medium Access Control (MAC) protocol specification".
[37]	3GPP TS 36.321: "Evolved Universal Terrestrial Radio Access (E-UTRA); Medium Access Control (MAC) protocol specification".
[38]	3GPP TS 38.331: "NR; Radio Resource Control (RRC); Protocol specification".
[39]	3GPP TS 36.331: "Evolved Universal Terrestrial Radio Access (E-UTRA); Radio Resource Control (RRC); Protocol specification".

[40]	3GPP TS 25.321: "Medium Access Control (MAC) protocol specification".
[41]	3GPP TS 25.331: "Radio Resource Control (RRC); Protocol specification".
[42]	3GPP TS 38.304: "NR; User Equipment (UE) procedures in Idle mode and RRC Inactive state".
[43]	3GPP TS 37.320: "Universal Terrestrial Radio Access (UTRA) and Evolved Universal Terrestrial Radio Access (E-UTRA); Radio measurement collection for Minimization of Drive Tests (MDT); Overall description; Stage 2".
[44]	3GPP TS 28.705: "Telecommunication management; IP Multimedia Subsystem (IMS) Network Resource Model (NRM) Integration Reference Point (IRP); Information Service (IS)".
[45]	3GPP TS 28.702: "Telecommunication management; Core Network (CN) Network Resource Model (NRM) Integration Reference Point (IRP); Information Service (IS)".
[46]	3GPP TS 28.652: "Telecommunication management; Universal Terrestrial Radio Access Network (UTRAN) Network Resource Model (NRM) Integration Reference Point (IRP); Information Service (IS)".
[47]	3GPP TS 28.708: "Telecommunication management; Evolved Packet Core (EPC) Network Resource Model (NRM) Integration Reference Point (IRP); Information Service (IS)".
[48]	3GPP TS 28.541: " Management and orchestration; 5G Network Resource Model (NRM); Stage 2 and stage 3 ".

3 Definitions and abbreviations

3.1 Definitions

For the purposes of the present document, the following terms and definitions apply. For terms and definitions not found here, please refer to 3GPP TS 32.101 [1], 3GPP TS 32.102 [2], 3GPP TS 32.150 [4] and 3GPP TS 32.600 [14].

Association: In general, it is used to model relationships between Managed Objects. Associations can be implemented in several ways, such as:

- 1) name bindings,
- 2) reference attributes, and
- 3) association objects.

This IRP stipulates that name containment associations shall be expressed through name bindings, but it does not stipulate the implementation for other types of associations as a general rule. These are specified as separate entities in the object models (UML diagrams). Currently however, all (non-containment) associations are modelled by means of reference attributes of the participating MOs.

Information Object Class (IOC): An IOC represents the management aspect of a network resource. It describes the information that can be passed/used in management interfaces. Their representations are technology agnostic software objects. IOC has attributes that represents the various properties of the class of objects. See the term "attribute" defined in [10]. Furthermore, IOC can support operations providing network management services invocable on demand for that class of objects. An IOC may support notifications that report event occurrences relevant for that class of objects. It is modelled using the stereotype "Class" in the UML meta-model. See TS 32.156 [10] for additional information on IOC.

Managed Object (MO): A MO is an instance of a Managed Object Class (MOC) representing the management aspects of a network resource. Its representation is a technology specific software object. It is sometimes called MO instance (MOI). The MOC is a class of such technology specific software objects. An MOC is the same as an IOC except that the former is defined in technology specific terms and the latter is defined in technology agnostic terms. MOCs are used/defined in SS level specifications. IOCs are used/defined in IS level specifications.

Management Information Base (MIB): A MIB is an instance of an NRM and has some values on the defined attributes and associations specific for that instance. In the context of the present document, an MIB consists of:

- 1) a Name space (describing the MO containment hierarchy in the MIB through Distinguished Names),
- 2) a number of Managed Objects with their attributes and
- 3) a number of Associations between these MOs. Also note that TMN (ITU-T Recommendation X.710 [7]) defines a concept of a Management Information Tree (also known as a Naming Tree) that corresponds to the name space (containment hierarchy) portion of this MIB definition. Figure 3.1 depicts the relationships between a Name space and a number of participating MOs (the shown association is of a non-containment type)

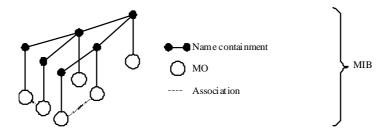


Figure 3.1: Relationships between a Name space and a number of participating MOs

Name space: A name space is a collection of names. The IRP name convention (see 3GPP TS 32.300 [13]) restricts the name space to a hierarchical containment structure, including its simplest form - the one-level, flat name space. All Managed Objects in a MIB are included in the corresponding name space and the MIB/name space shall only support a strict hierarchical containment structure (with one root object). A Managed Object that contains another is said to be the superior (parent); the contained Managed Object is referred to as the subordinate (child). The parent of all MOs in a single name space is called a Local Root. The ultimate parent of all MOs of all managed systems is called the Global Root.

Network resource: discrete entity represented by an Information Object Class (IOC) for the purpose of network and service management.

NOTE: A network resource may represent intelligence, information, hardware and software of a telecommunication network.

Network Resource Model (NRM): A collection of IOCs, inclusive of their associations, attributes and operations, representing a set of network resources under management.

3.2 Abbreviations

For the purposes of the present document, the abbreviations given in 3GPP TR 21.905 [26] and the following apply. An abbreviation defined in the present document takes precedence over the definition of the same abbreviation, if any, in 3GPP TR 21.905 [26].

DN	Distinguished Name (see 3GPP TS 32.300 [13])
IOC	Information Object Class
MO	Managed Object
MOC	Managed Object Class
MOI	Managed Object Instance
NFVI	Network Functions Virtualisation Infrastructure (NFVI): Defined in ETSI GS NFV 003 [15].
RDN	Relative Distinguished Name (see 3GPP TS 32.300 [13])
SS	Solution Set
VNF	Virtualised Network Function

4 Model

4.1 Imported information entities and local labels

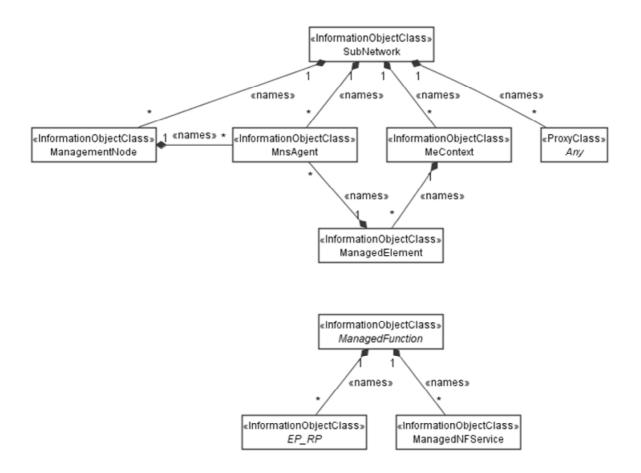
Label reference	Local label
3GPP TS 28.532 [27], notification, notifyMOICreation	notifyMOICreation
3GPP TS 28.532 [27], notification, notifyMOIDeletion	notifyMOIDeletion
3GPP TS 28.532 [27], notification, notifyMOIAttributeValueChanges	notifyMOIAttributeValueChanges
3GPP TS 28.532 [27], notification, notifyMOIChanges	notifyMOIChanges
3GPP TS 28.532 [27], notification, notifyNewAlarm	notifyNewAlarm
3GPP TS 28.532 [27], notification, notifyClearedAlarm	notifyClearedAlarm
3GPP TS 28.532 [27], notification, notifyChangedAlarm	notifyChangedAlarm
3GPP TS 28.532 [27], notification, notifyChangedAlarmGeneral	notifyChangedAlarmGeneral
3GPP TS 28.532 [27], notification, notifyCorrelatedNotificationChanged	notifyCorrelatedNotificationChanged
3GPP TS 28.532 [27], notification, notifyAckStateChanged	notifyAckStateChanged
3GPP TS 28.532 [27], notification, notifyComments	notifyComments
3GPP TS 28.532 [27], notification, notifyPotentialFaultyAlarmlist	notifyPotentialFaultyAlarmList
3GPP TS 28.532 [27], notification, notifyAlarmlistRebuilt	notifyAlarmListRebuilt
3GPP TS 28.532 [27], notification, notifyFileReady	notifyFileReady
3GPP TS 28.532 [27], notification, notifyFilePreparationError	notifyFilePreparationError
3GPP TS 28.532 [27], SupportIOC, AlarmInformation	AlarmRecord
3GPP TS 28.620 [9], IOC, Domain_	Domain_
3GPP TS 28.620 [9], IOC, ManagedElement_	ManagedElement_
3GPP TS 28.620 [9], IOC, Function_	Function_
3GPP TS 28.620 [9], IOC, ManagementSystem_	ManagementSystem_
3GPP TS 28.620 [9], IOC, TopologicalLink_	TopologicalLink_
3GPP TS 28.620 [9], IOC, <i>Top</i> _	Тор_

4.2 Class diagrams

4.2.1 Relationships

This clause depicts the set of classes (e.g. IOCs) that encapsulates the information relevant for this IRP. This clause provides the overview of the relationships of relevant classes in UML. Subsequent clauses provide more detailed specification of various aspects of these classes.

The following figure shows the containment/naming hierarchy and the associations of the classes defined in the present document. See Annex A of a class diagram that combines this figure with Figure 1 of [2], the class diagram of UIM.



- NOTE 1: ManagedElement may be contained either
 - -in a SubNetwork (since *SubNetwork* inherits from *Domain_* and *ManagedElement* inherits from *ManagedElement_* and *Domain_* name-contained *ManagedElement_* as observed in the figure of Annex A) or
 - -in a MeContext instance as observed by the above figure or in the figure of Annex A. This either-or relation cannot be shown by using an {xor} constraint in the above figure. ManagedElement may also have no parent instance at all.
- NOTE 2: Void
- NOTE 3: If the configuration contains several instances of SubNetwork, exactly one SubNetwork instance shall directly or indirectly contain all the other SubNetwork instances.
- NOTE 4: The SubNetwork instance not contained in any other instance of SubNetwork is referred to as "the root SubNetwork instance".
- NOTE 5: ManagementNode shall be contained in the root SubNetwork instance.
- NOTE 6: If contained in a SubNetwork instance, MnsAgent shall be contained in the root SubNetwork instance.
- NOTE 7: For a clarification on the choice of containment of the IRPAgent (since it has three possible parents), see the definition of MnsAgent.
- NOTE 8: The MnsAgent shall be replaced by the IRPAgent in deployments using the IRP framework as defined in TS 32.102 [2].

Figure 4.2.1-1: NRM fragment

Each Managed Object is identified with a Distinguished Name (DN) according to 3GPP TS 32.300 [13] that expresses its containment hierarchy. As an example, the DN of a ManagedElement instance could have a format like:

SubNetwork=Sweden,MeContext=MEC-Gbg-1,ManagedElement=RNC-Gbg-1.



NOTE 8: Void NOTE 9: Void

Figure 4.2.1-2: Vendor specific data container NRM fragment

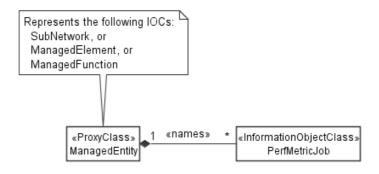


Figure 4.2.1-3: PM control NRM fragment

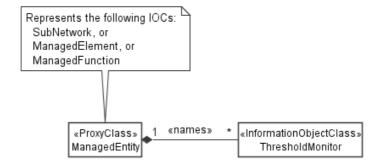


Figure 4.2.1-4: Threshold monitoring control NRM fragment

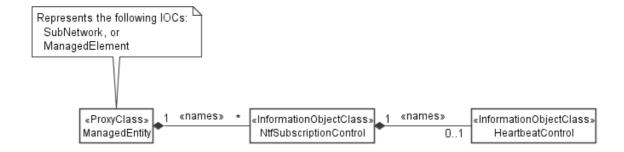


Figure 4.2.1-5: Notification subscription and heartbeat notification control NRM fragment

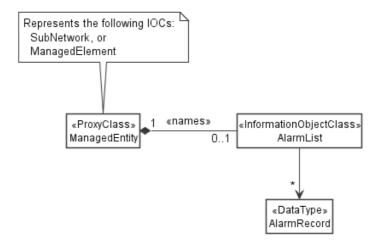


Figure 4.2.1-6: FM control NRM fragment

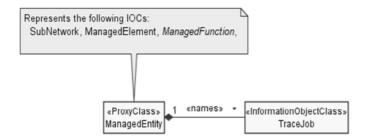


Figure 4.2.1-7: Trace control NRM fragment

4.2.2 Inheritance

This clause depicts the inheritance relationships.

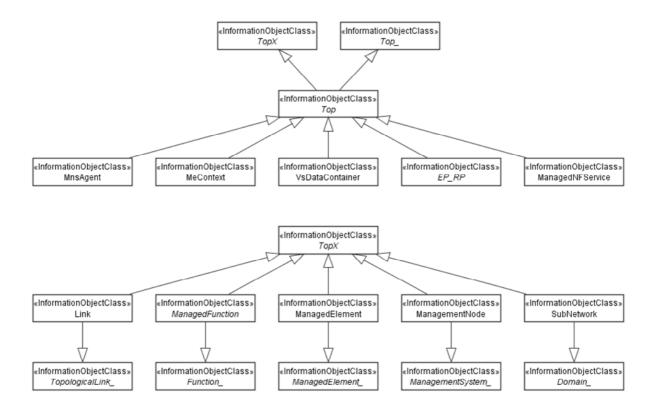


Figure 4.2.2-1: NRM fragment

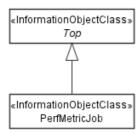


Figure 4.2.2-2: PM control NRM fragment

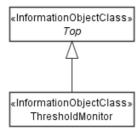


Figure 4.2.2-3: Threshold monitoring control NRM fragment

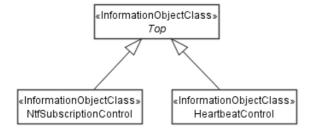


Figure 4.2.2-4: Notification subscription and heartbeat notification control NRM fragment

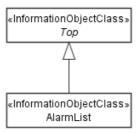


Figure 4.2.2-5: FM control NRM fragment

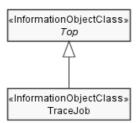


Figure 4.2.2-6: Trace control NRM fragment

4.3 Class definitions

4.3.1 Any

4.3.1.1 Definition

This class represents the classes (e.g. IOC) that are not defined in this specification but are or will be defined in other IRP specification(s).

4.3.1.2 Attributes

None

4.3.1.3 Attribute constraints

None

4.3.1.4 Notifications

This class does not support any notification.

4.3.2 IRPAgent

4.3.2.1 Definition

This IOC represents the functionality of an IRPAgent. It shall be present. For a definition of IRPAgent, see 3GPP TS 32.102 [2].

The IRPAgent will be contained under an IOC as follows (only one of the options shall be used):

- 1) ManagementNode, if the configuration contains a ManagementNode;
- 2) SubNetwork, if the configuration contains a SubNetwork and no ManagementNode;
- 3) ManagedElement, if the configuration contains no ManagementNode or SubNetwork.

The IRPAgent shall be used only in deployments using the IRP framework as defined in TS 32.102 [2]. The MnsAgent shall not be used in these deployments.

4.3.2.2 Attributes

The IRPAgent IOC includes the attributes inherited from Top IOC (defined in clause 4.3.29) and the following attributes:

Attribute Name	S	isReadable	isWritable	isInvariant	isNotifyable
systemDN	М	T	F	F	T

4.3.2.3 Attribute constraints

None

4.3.2.4 Notifications

The common notifications defined in clause 4.5 are valid for this IOC, without exceptions or additions.

4.3.2a MnsAgent

4.3.2a.1 Definition

The MnsAgent represents the MnS producers, incl. the supporting hardware and software, available for a certain management scope that is related to the object name-containing the MnS Agent.

The MnSAgent can be name-contained under an IOC as follows (only one of the options shall be used):

- 1) ManagementNode;
- 2) SubNetwork, if the SubNetwork does not contain a ManagementNode;
- 3) ManagedElement, if it is the root element.

In case the MnsAgent is name-contained under a ManagementNode, the management scope is the complete management scope of the ManagementNode or a subset thereof.

In case the MnsAgent is name-contained under a SubNetwork, the management scope is the complete SubNetwork or a subset thereof.

In case the MnsAgent is name-contained under a ManagedElement, the management scope is the complete ManagedElement or a subset thereof.

The MnsAgent shall be used only in deployments using the Service Based Management Architecture (SBMA) as defined in TS 28.533 [32]. The IRPAgent shall not be used in these deployments.

4.3.2a.2 Attributes

The MnSAgent IOC includes the attributes inherited from Top_IOC (defined in TS 28.620 [9]), attributes inherited from Top IOC (defined in clause 4.3.8) and the following attributes:

Attribute Name	S	isReadable	isWritable	isInvariant	isNotifyable
systemDN	М	Т	F	F	Т

4.3.2a.3 Attribute constraints

None.

4.3.2a.4 Notifications

The common notifications defined in clause 4.5 are valid for this IOC, without exceptions or additions.

4.3.3 ManagedElement

contains equipment that may or may not be geographically distributed.

4.3.3.1 Definition

This IOC represents telecommunications equipment or TMN entities within the telecommunications network providing support and/or service to the subscriber.

A ManagedElement IOC is used to represent a Network Element defined in TS 32.101[1] including virtualization or non-virtualization scenario. ManagementElement instance is used for communicating with a manager (directly or indirectly) over one or more management interfaces for the purpose of being monitored and/or controlled.

ManagedElement may or may not additionally perform element management functionality. A ManagedElement

A telecommunication equipment has software and hardware components. The ManagedElement IOC described above represents the following two cases:

- In the case when the software component is designed to run on dedicated hardware component, the ManagedElement IOC description includes both software and hardware component.
- In the case when the software is designed to run on ETSI NFV defined NFVI [15], the ManagedElement IOC description would exclude the NFVI component supporting the above mentioned subject software.

A ManagedElement may be contained in either a SubNetwork or in a MeContext instance. A ManagedElement may also exist stand-alone with no parent at all.

 $The \ relation \ of \ \texttt{ManagedElement} \ IOC \ and \ \texttt{ManagedFunction} \ \ IOC \ can \ be \ described \ as \ following:$

- A ManagedElement instance may have 1..1 containment relationship to a ManagedFunction instance. In this case, the ManagedElement IOC may be used to represent a NE with single ManagedFunction functionality. For example, a ManagedElement is used to represent the 3GPP defined RNC node.
- A ManagedElement instances may have 1..N containment relationship to multiple ManagedFunction IOC instances. In this case, the ManagedElement IOC may be used to represent a NE with combined ManagedFunction functionality (as indicated by the managedElementType attribute and the contained instances of different ManagedFunction IOCs). For example, a ManagedElement is used to represent the combined functionality of 3GPP defined gNBCUCPFunction, gNBCUUPFunction and gNBDUFunction.

NOTE: For some specific functional IOCs a 1..N containment relationship is permitted. The specific functional entities are identified in the NRMs that define subclasses of ManagedFunction.

4.3.3.2 Attributes

The ManagedElement IOC includes the attributes inherited from ManagedElement_IOC (defined in TS 28.620 [9]), attributes inherited from TopX IOC (defined in clause 4.3.8) and the following attributes:

Attribute Name	S	isReadable	isWritable	isInvariant	isNotifyable
vendorName	M	Т	F	F	Т
userDefinedState	М	Т	T	F	Т
swVersion	М	Т	F	F	Т
priorityLabel	0	Т	T	F	Т
supportedPerfMetricGroups	0	Т	F	F	Т

4.3.3.3 Attribute constraints

Attribute constrains for dnPrefix: The attribute dnPrefix shall be supported if an instance of ManagedElement is the local root instance of the MIB. Otherwise the attribute shall be absent or carry no information.

4.3.3.4 Notifications

The common notifications defined in clause 4.5 are valid for this IOC. In addition, the following set of notifications is also valid.

Name	S	Notes
notifyFileReady	М	
notifyFilePreparationError	М	
notifyDownloadNESwStatusChanged	М	
notifyInstallNESwStatusChanged	0	
notifyActivateNESwStatusChanged	М	

4.3.4 ManagedFunction

4.3.4.1 Definition

This IOC is provided for sub-classing only. It provides attribute(s) that are common to functional IOCs. Note that a ManagedElement may contain several managed functions, a managed function may contain other managed functions as specified for the specific subclass. The ManagedFunction may be extended in the future if more common characteristics to functional objects are identified.

This IOC can represent a telecommunication function either realized by software running on dedicated hardware or realized by software running on NFVI. Each ManagedFunction instance communicates with a manager (directly or indirectly) over one or more management interfaces exposed via its containing ME instance.

4.3.4.2 Attributes

The ManagedFunction IOC includes the attributes inherited from Function_ IOC (defined in TS 28.620 [9]), attributes inherited from TopX IOC (defined in clause 4.3.8) and the following attributes:

Attribute Name	S	isReadable	isWritable	isInvariant	isNotifyable
vnfParametersList	CM	T	T	F	Т
peeParametersList	CM	T	T	F	Т
priorityLabel	0	T	T	F	Т
supportedPerfMetricGroups	0	T	F	F	T

4.3.4.3 Attribute constraints

Name	Definition
vnfParametersList	Condition: The ManagedFunction instance is realized by one or more VNF instance(s).
Support Qualifier	Otherwise this attribute shall be absent.
peeParametersList	Condition: The control and monitoring of PEE parameters is supported by the
Support Qualifier	ManagedFunction or sub-class instance.

4.3.4.4 Notifications

There is no notification defined.

4.3.5 ManagementNode

4.3.5.1 Definition

This IOC represents a telecommunications management system (EM) within the TMN that contains functionality for managing a number of ManagedElements (MEs). The management system communicates with the MEs directly or indirectly over one or more interfaces for the purpose of monitoring and/or controlling these MEs.

This class has similar characteristics as the ManagedElement. The main difference between these two classes is that the ManagementNode has a special association to the managed elements that it is responsible for managing.

4.3.5.2 Attributes

The ManagementNode IOC includes the attributes inherited from ManagementSystem_ IOC (defined in TS 28.620 [9]), attributes inherited from TopX IOC (defined in clause 4.3.8) and the following attributes:

Attribute Name	S	isReadable	isWritable	isInvariant	isNotifyable
vendorName	М	Т	F	F	Т
userDefinedState	М	Т	Т	F	Т
locationName	М	Т	F	F	Т
swVersion	М	Т	F	F	Т

4.3.5.3 Attribute constraints

None

4.3.5.4 Notifications

The common notifications defined in clause 4.5 are valid for this IOC. In addition, the following set of notifications is also valid.

Name	S	Notes
notifyFileReady	М	
notifyFilePreparationError	М	

4.3.6 MeContext

4.3.6.1 Definition

This IOC is introduced for naming purposes. It may support creation of unique DNs in scenarios when some MEs have the same RDNs due to the fact that they have been manufacturer pre-configured.

If some MEs have the same RDNs (for the above mentioned reason) and they are contained in the same SubNetwork instance, some measure shall be taken in order to assure the global uniqueness of DNs for all IOC instances under those MEs. One way could be to set different dnPrefix for those NEs, but that would require either that:

- a) all LDNs or DNs are locally modified using the new dnPrefix for the upper portion of the DNs, or
- b) a mapping (translation) of the old LDNs or DNs to the new DNs every time they are used externally, e.g. in alarm notifications.

As both the two alternatives above may involve unacceptable drawbacks (as the old RDNs for the MEs then would have to be changed or mapped to new values), using MeContext offers a new alternative to resolve the DN creation. Using MeContext as part of the naming tree (and thus the DN) means that the dnPrefix, including a unique MeContext for each ME, may be directly concatenated with the LDNs, without any need to change or map the existing ME RDNs to new values.

MeContext have 0..N instances. It may exist even if no SubNetwork exists. Every instance of MeContext contains exactly one ManagedElement during steady-state operations.

4.3.6.2 Attributes

The McContext IOC includes the attributes inherited from Top IOC (defined in clause 4.3.29) and the following attributes:

Attribute Name	S	isReadable	isWritable	isInvariant	isNotifyable
dnPrefix	CM	Т	F	F	Т

4.3.6.3 Attribute constraints

Name	Definition
dnPrefix	Condition: The instance of MeContext is the local root instance of the MIB. Otherwise
Support Qualifier	the attribute shall be absent or carry no information.

4.3.6.4 Notifications

The common notifications defined in clause 4.5 are valid for this IOC, without exceptions or additions.

4.3.7 SubNetwork

4.3.7.1 Definition

This IOC represents a set of managed entities. There may be zero or more instances of a SubNetwork. It shall be present if either a ManagementNode or multiple ManagedElements are present (i.e. ManagementNode and multiple ManagedElement instances shall have SubNetwork as parent).

The SubNetwork instance not contained in any other instance of SubNetwork is referred to as the "root" SubNetwork instance.

4.3.7.2 Attributes

The SubNetwork IOC includes the attributes inherited from Domain_ IOC (defined in TS 28.620 [9]), attributes inherited from TopX IOC (defined in clause 4.3.8) and the following attributes:

Attribute Name	S	isReadable	isWritable	isInvariant	isNotifyable
setOfMcc	CM	Т	F	F	Т
priorityLabel	0	Т	Т	F	Т
supportedPerfMetricGroups	0	Т	F	F	Т

4.3.7.3 Attribute constraints

Name	Definition
dnPrefix (inherited from Domain_)	Condition: The instance of SubNetwork is the local root
i i i	instance of the MIB. Otherwise the attribute shall be absent or carry no information.
setOfMcc	Condition: There is more than one value in setOfMcc of the
Support Qualifier	SubNetwork; otherwise the support is optional.

4.3.7.4 Notifications

The common notifications defined in clause 4.5 are valid for this IOC, without exceptions or additions

4.3.8 TopX

4.3.8.1 Definition

This IOC is provided for sub-classing only. All information object classes defined in all TS that claim to be conformant to 32.102 [2] shall inherit from TopX.

4.3.8.2 Attributes

Attribute Name	S	isReadable	isWritable	isInvariant	isNotifyable
objectClass	М	T	T	T	T
objectInstance	М	T	T	T	Т

4.3.8.3 Attribute constraints

None

4.3.8.4 Notifications

There is no notification defined.

4.3.9 VsDataContainer

4.3.9.1 Definition

The VsDataContainer is a container for vendor specific data. The VsDataContainer is contained by Top and hence optionally name-contained by ech IOC.

4.3.9.2 Attributes

The VsDataContainer IOC includes the attributes inherited from Top IOC (defined in clause 4.3.29) and the following attributes:

Attribute Name	S	isReadable	isWritable	isInvariant	isNotifyable
vsDataType	М	Т	F	F	0
vsData	М	Т	0	F	0
vsDataFormatVersion	М	Т	F	F	0

4.3.9.3 Attribute constraints

None

4.3.9.4 Notifications

Support for notification on the change of attribute value is vendor-specific.

4.3.10 Link

4.3.10.1 Definition

This IOC is provided for sub-classing only. This IOC represents a communication link or reference point between two network entities. The Link IOC does not indicate whether the represented communication link or reference point is a physical or logical entity.

For the subclasses of Link, the following rules apply:

- 1) The subclass names shall have the form "Link_<X>_<Y>", where <X> is a string that represents the IOC at one end of the association related to the particular Link subclass, and <Y> is a string that represents the IOC at the other end of the association. For the order of the two strings, <X> shall come alphabetically before <Y>.
- 2) In case <X> and <Y> are YyyFunction IOCs (inheriting from ManagedFunction and on first level below ManagedElement), the <X> and <Y> strings shall have the same form as the legal values of the managedElementType attribute (see clause 4.5.1), e.g. "Auc". Otherwise <X> and <Y> shall be the full IOC names.

Thus, two valid examples of Link subclass names would be: Link_As_Cscf and Link_Mrfc_Mrfp.

4.3.10.2 Attributes

The Link IOC includes the attributes inherited from TopologicalLink_ (defined in TS 28.620 [9]), attributes inherited from TopX IOC (defined in clause 4.3.8) and the following attributes:

Attribute Name	S	isReadable	isWritable	isInvariant	isNotifyable
userLabel	M	Т	Т	F	Т
linkType	0	Т	F	F	Т
protocolVersion	0	Т	F	F	Т

4.3.10.3 Attribute constraints

Name	Definition
aEnd and zEnd (inherited from TopologicalLink_)	Condition: The property multiplicity is 1.
Support Qualifier	

4.3.10.4 Notifications

The common notifications defined in subclause 4.5 are valid for this IOC, without exceptions or additions

4.3.11 *EP_RP*

4.3.11.1 Definition

This IOC is provided for sub-classing only. This IOC represents an end point of a link used across a reference point between two network entities.

For naming the subclasses of EP_RP, the following rules shall apply:

- The name of the subclassed IOC shall have the form "EP_<rp>", where <rp> is a string that represents the name of the reference point.

Thus, two valid examples of EP_RP subclassed IOC names would be: EP_S1 and EP_X2 .

4.3.11.2 Attributes

The EP_RP IOC includes the attributes inherited from Top IOC (defined in clause 4.3.29) and the following attributes:

Attribute Name	S	isReadable	isWritable	isInvariant	isNotifyable
farEndEntity	0	Т	F	F	Т
userLabel	0	Т	Т	F	Т
supportedPerfMetricGroups	0	Т	F	F	Т

4.3.11.3 Attribute constraints

None

4.3.11.4 Notifications

This class does not support any notification.

- 4.3.12 Void
- 4.3.13 Void
- 4.3.14 Void
- 4.3.15 Void

4.3.16 ThresholdMonitor

4.3.16.1 Definition

This IOC represents a threshold monitor for performance metrics. It can be name-contained by SubNetwork, ManagedElement, or ManagedFunction. A threshold monitor checks for threshold crossings of performance metric values and generates a notification when that happens.

The ThresholdMonitor is used only when NRM based threshold monitoring is supported.

To activate threshold monitoring, a MnS consumer needs to create a ThresholdMonitor instance on the MnS producer. For ultimate deactivation of threshold monitoring, the MnS consumer should delete the monitor to free up resources on the MnS producer.

For temporary suspension of threshold monitoring, the MnS consumer can manipulate the value of the administrative state attribute. The MnS producer may disable threshold monitoring as well, for example in overload situations. This situation is indicated by the MnS producer with setting the operational state attribute to disabled. When monitoring is resumed the operational state is set again to enabled.

All object instances below and including the instance name-containing the ThresholdMonitor (base object instance) are scoped for performance metric production. Performance metrics are monitored only on those object instances whose object class matches the object class associated to the performance metrics to be monitored.

The optional attributes objectInstances and rootObjectInstances allow to restrict the scope. When the attribute objectInstances is present, only the object instances identified by this attribute are scoped. When the attribute rootObjectInstances is present, then the subtrees whose root objects are identified by this attribute are scoped. Both attributes may be present at the same time meaning the total scope is equal to the sum of both scopes. Object instances may be scoped by both the objectInstances and rootObjectInstances attributes. This shall not be considered as an error by the MnS producer.

Multiple thresholds can be defined for multiple performance metric sets in a single monitor using thresholdInfoList. The attribute monitorGranularityPeriod defines the granularity period to be applied. The value is a multiple of a supported granularity period for the measurements being monitored.

A threshold is defined using the attributes thresholdValue, thresholdDirection and hysteresis.

When hysteresis is absent or carries no information, a threshold is triggered when the thresholdValue is reached or crossed. When hysteresis is present, two threshold values are specified for the threshold as follows: A high threshold value equal to the threshold value plus the hysteresis value, and a low threshold value equal to the threshold value minus the hysteresis value. When the monitored performance metric increases, the threshold is triggered when the high threshold value is reached or crossed. When the monitored performance metric decreases, the threshold is triggered when the low threshold value is reached or crossed. The hysteresis ensures that the performance metric value can oscillate around a comparison value without triggering each time the threshold when the threshold value is crossed. Using the thresholdDirection attribute a threshold can be configured in such a manner that it is triggered only when the monitored performance metric is going up or down upon reaching or crossing the threshold.

A ThresholdMonitor creation request shall be rejected, if the performance metrics requested to be monitored, the requested granularity period, or the requested combination thereof is not supported by the MnS producer. A creation request may fail, when the performance metrics requested to be monitored are not produced by a PerfMetricJob.

Creation and deletion of ThresholdMonitor instances by MnS consumers is optional; when not supported, ThresholdMonitor instances may be created and deleted by the system or be pre-installed.

4.3.16.2 Attributes

The ThresholdMonitor IOC includes attributes inherited from Top IOC (defined in clause 4.3.29) and the following attributes:

Attribute name	S	isReadable	isWritable	isInvariant	isNotifyable
administrativeState	M	Т	Т	F	Т
operationalState	M	Т	F	F	Т
thresholdInfoList	M	Т	Т	F	Т
monitorGranularityPeriod	M	Т	Т	F	Т
objectInstances	0	Т	Т	F	F
rootObjectInstances	0	Т	Т	F	F

4.3.16.3 Attribute constraints

None.

4.3.16.4 Notifications

The common notifications defined in clause 4.5 are valid for this IOC.

4.3.17 ManagedNFService

4.3.17.1 Definition

A ManagedNFService represents a Network Function (NF) service as defined in clause 7 of 3GPP TS 23.501[22].

4.3.17.2 Attributes

The ManagedNFService IOC includes attributes inherited from Top IOC (defined in clause 4.3.29) and the following attributes:

Attribute Name	S	isReadable	isWritable	isInvariant	isNotifyable
administrativeState	М	Т	T	F	Т
operationalState	М	Т	F	Т	Т
userLabel	0	T	T	F	Т
nFServiceType	М	T	F	Т	F
sAP	М	Т	Т	F	Т
operations	М	Т	T	F	Т
usageState	М	Т	F	Т	Т
registrationState	CM	T	F	F	Т

4.3.17.3 Attribute constraints

Attribute constraint for registrationState: The attribute registrationState should be supported by instance of a ManagedNFService if the service is designed for being publicshed and discovered by other NFs, and need to be registered to a repository function. E.g. Authentication service provided by AUSF should include this attribute. NF management services provided by NRF don't include this attribute.

4.3.17.4 Notifications

The common notifications defined in clause 4.5 are valid for this IOC, without exceptions or additions

4.3.18 Operation <<dataType>>

4.3.18.1 Definition

This data type represents an Operation. An Operation is comprised of a name, an allowedNFType and an operationSemantics (See TS 23.502 [23]).

4.3.18.2 Attributes

Attribute Name	S	isReadable	isWritable	isInvariant	isNotifyable
name	М	T	F	T	F
allowedNFTypes	М	T	T	F	Т
operationSemantics	М	T	F	T	T

4.3.18.3 Attribute constraints

None

4.3.18.4 Notifications

The subclause 4.5 of the <<IOC>> using this <<dataType>> as one of its attributes, shall be applicable.

4.3.19 SAP <<dataType>>

4.3.19.1 Definition

This data type represents the access point of a managed NF service which is comprised of a host and a port.

4.3.19.2 Attributes

Attribute Name	S	isReadable	isWritable	isInvariant	isNotifyable
host	М	Т	T	F	Т
port	М	Т	Т	F	Т

4.3.19.3 Attribute constraints

None

4.3.19.4 Notifications

The subclause 4.5 of the <<IOC>> using this <<dataType>> as one of its attributes, shall be applicable.

4.3.20 ManagedEntity <<Pre><<Pre>roxyClass>>

4.3.20.1 Definition

This <<Pre><<Pre>ProxyClass>> represents one or multiple IOCs. The IOCs the <<Pre><<Pre><<Pre>ProxyClass>> is used.

4.3.20.2 Attributes

See respective IOCs.

4.3.20.3 Attribute constraints

See respective IOCs.

4.3.20.4 Notifications

See respective IOCs.

4.3.21 HeartbeatControl

4.3.21.1 Definition

MnS consumers (i.e. notification recipients) use heartbeat notifications to monitor the communication channels between them and data report MnS producers emitting notifications such as notifyNewAlarm and notifyFileReady.

A HeartbeatControl instance allows controlling the emission of heartbeat notifications by MnS producers. The recipients of heartbeat notifications are specified by the notificationRecipientAddress attribute of the NtfSubscriptionControl instance name containing the HeartbeatControl instance.

Note that the MnS consumer managing the HeartbeatControl instance and the MnS consumer receiving the heartbeat notifications may not be the same.

As a pre-condition for the emission of heartbeat notifications, a HeartbeatControl instance needs to be created. Creation of an instance with an initial non-zero value of the heartbeatNtfPeriod attribute triggers an immediate heartbeat notification emission. Creation of an instance with an initial zero value of the heartbeatPeriod attribute does not trigger an emission of a heartbeat notification. Deletion of an instance does not trigger an emission of a heartbeat notification.

Once the instance is created, heartbeat notifications are emitted with a periodicity defined by the value of the heartbeatNtfPeriod attribute. No heartbeat notifications are emitted if the value is equal to zero. Setting a zero value to a non zero value, or a non zero value to a different non zero value, triggers an immediate heartbeat notification, that is the base for the new heartbeat period. Setting a non zero value to a zero value stops emitting heartbeats immediately; no final heartbeat notification is sent.

The attribute triggerHeartbeatNtf allows MnS consumers to trigger the emission of an immediate additional heartbeat notification. The emission of heartbeat notifications according to the heartbeat period is not impacted by this additional notification.

Creation and deletion of HeartbeatControl instances by MnS Consumers is optional; when not supported, the HeartbeatControl instances may be created and deleted by the system or be pre-installed.

The emission of heartbeat notifications is fully controlled by HeartbeatControl instances. Subscription for heartbeat notifications is not supported by NtfSubscriptionControl.

4.3.21.2 Attributes

The HeartbeatControl IOC includes attributes inherited from Top IOC (defined in clause 4.3.29) and the following attributes:

Attribute Name	S	isReadable	isWritable	isInvariant	isNotifyable
heartbeatNtfPeriod	М	T	T	F	T
triggerHeartbeatNtf	М	F	Т	F	F

4.3.21.3 Attribute constraints

None.

4.3.21.4 Notifications

The common notifications defined in clause 4.5 are valid for this IOC. In addition, the following set of notifications is also valid.

Name	S	Notes
notifyHeartbeat	М	

4.3.22 NtfSubscriptionControl

4.3.22.1 Definition

NtfSubscriptionControl represents a notification subscription of a notification recipient. It can be name-contained by SubNetwork or ManagedElement.

The scope attribute is used to select managed object instances included in the subscription. The base object instance of the scope (see clause 4.3.23) is the object instance name-containing the NtfSubscriptionControl instance. When the scope attribute is absent, all objects below and including the base object are scoped. The notifications related to the selected managed object instances are candidates to be sent to the address specified by the notificationRecipientAddress attribute.

The notificationType attribute and notificationFilter attribute allow MnS consumers to control which candidate notifications are sent to the notificationRecipientAddress.

If the notificationType attribute is present, its value identifies the notification types that are candidates to be sent to the notificationRecipientAddress. If the notificationType attribute is absent, notifications of all types are candidates to be sent to notificationRecipientAddress.

If supported, the notificationFilter attribute defines a filter that is applied to the set of candidate notifications. The filter is applicable to all parameters of a notification. Only candidate notifications that pass the filter criteria are sent to the notificationRecipientAddress. If the notificationFilter attribute is absent, all candidate notificatios are sent to the notificationRecipientAddress.

To receive notifications, a MnS consumer has to create a NtfSubscriptionControl instance on the MnS producer. A MnS consumer can create a subscription for another MnS consumer since it is not required the notificationRecipientAddress be his own address.

When a MnS consumer does not wish to receive notifications any more the MnS consumer shall delete the corresponding NtfSubscriptionControl instance.

When a subscription is created and the notification scope inludes the created subscription object and the subscribed notification types include notifications reporting object creation (notifyMOICreation or notifyMOIChanges), the first notification sent related to the new subscription shall report the creation of the NtfSubscriptionControl instance. Likewise, when a subscription is deleted and the notification scope inludes the deleted subscription object and the subscribed notification types include notifications reporting object deletion (notifyMOIDeletion or notifyMOIChanges), the last notification sent related to the subscription shall report the deletion of the NtfSubscriptionControl instance.

Creation and deletion of NtfSubscriptionControl instances by MnS consumers is optional; when not supported, the NtfSubscriptionControl instances may be created and deleted by the system or be pre-installed.

4.3.22.2 Attributes

The NtfSubscriptionControl IOC includes attributes inherited from Top IOC (defined in clause 4.3.29) and the following attributes:

Attribute Name	S	isReadable	isWritable	isInvariant	isNotifyable
notificationRecipientAddress	M	T	Т	F	Т
notificationTypes	0	T	Т	F	Т
scope	0	T	Т	F	Т
notificationFilter	0	Т	Т	F	Т

4.3.22.3 Attribute constraints

None.

4.3.22.4 Notifications

The common notifications defined in clause 4.5 are valid for this IOC, without exceptions or additions.

4.3.23 Scope <<dataType>>

4.3.23.1 Definition

This <<dataType>> defines a scope for selecting managed object instances below and including a base managed object instance. The scope is specified with the scope type and a scope level attributes. The specification of the base object instance is not part of this <<dataType>> and needs to be specified by other means.

4.3.23.2 Attributes

Attribute Name	တ	isReadable	isWritable	isInvariant	isNotifyable
scopeType	M	T	T	F	Т
scopeLevel	0	T	T	F	Т

4.3.23.3 Attribute constraints

None.

4.3.23.4 Notifications

The subclause 4.5 of the <<IOC>> using this <<dataType>> as one of its attributes, shall be applicable.

4.3.24 Void

4.3.25 Void

4.3.26 AlarmList

4.3.26.1 Definition

The AlarmList represents the capability to store and manage alarm records. It can be name-contained by SubNetwork and ManagedElement. The management scope of an AlarmList is defined by all descendant objects of the base managed object, which is the object name-containing the AlarmList, and the base object itself.

AlarmList instances are created by the system or are pre-installed. They cannot be created nor deleted by MnS consumers.

An instance of SubNetwork or ManagedElement has at most one name-contained instance of AlarmList.

When the alarm list is locked or disabled, the existing alarm records are not updated or deleted, and new alarm records are not added to the alarm list.

4.3.26.2 Attributes

The AlarmList IOC includes attributes inherited from Top IOC (defined in clause 4.3.29) and the following attributes:

Attribute Name	S	isReadable	isWritable	isInvariant	isNotifyable
administrativeState	0	Т	Т	F	Т
operationalState	М	Т	F	F	Т
numOfAlarmRecords	М	Т	F	F	F
lastModification	М	Т	F	F	F
alarmRecords	М	Т	Т	F	F

4.3.26.3 Attribute constraints

None

4.3.26.4 Notifications

The common notifications defined in clause 4.5 are valid for this IOC, without exceptions or additions.

4.3.27 AlarmRecord <<dataType>>

4.3.27.1 Definition

An AlarmRecord contains alarm information of an alarmed object instance. A new record is created in the alarm list when an alarmed object instance generates an alarm and no alarm record exists with the same values for objectInstance, alarmType, probableCause and specificProblem. When a new record is created the MnS producer creates an alarmId, that unambiguously identifies an alarm record in the AlarmList.

Alarm records are maintained only for active alarms. Inactive alarms are automatically deleted by the MnS producer from the AlarmList. Active alarms are alarms whose

- a) perceivedSeverity is not "CLEARED", or whose
- b) perceivedSeverity is "CLEARED" and its ackState is not "ACKNOWLEDED".

4.3.27.2 Attributes

The attributes are defined in clause 11.2.2.1.5.1 of TS 28.532 [27]. Many of them are based on definitions in ITU-T X.733 [31].

Attribute name	S	isReadable	isWritable	isInvariant	isNotifyable
alarmId	M	T	F	T	F
objectInstance	M	Т	F	Т	F
notificationId	M	T	F	Т	F
alarmRaisedTime	M	Т	F	F	F (note 5)
alarmChangedTime	0	T	F	F	F (note 6)
alarmClearedTime	M	T	F	F	F (note 7)
alarmType	M	T	F	Т	F
probableCause	M	T	F	Т	F
specificProblem	0	T	F	Т	F
perceivedSeverity	M	T	T (note 4)	F	F(note 6)
backedUpStatus	0	T	F	F	F
backUpObject	0	T	F	F	F
trendIndication	0	T	F	F	F
thresholdInfo	0	T	F	F	F
stateChangeDefinition	0	T	F	F	F
monitoredAttributes	0	Т	F	F	F
proposedRepairActions	0	T	F	F	F
additionalText	0	Т	F	F	F
additionalInformation	O (see note 3)	T	F	F	F
rootCauseIndicator	0	T	F	F	F
ackTime	M	T	F	F	F
ackUserId	M	Т	T (see note 8)	F	F
ackSystemId	0	Т	T (see note 8)	F	F
ackState	M	Т	T (see note 8)	F	F
clearUserId	O (see note 1)	Т	Ť	F	F
clearSystemId	O (see note 1)	Т	Т	F	F
serviceUser	O (see note 2)	Т	F	F	F
serviceProvider	O (see note 2)	Т	F	F	F
securityAlarmDetector	O (see note 2)	Т	F	F	F
NOTE 4. These ettails uton and availties are	and the state of the state of			4	

- NOTE 1: These attributes and qualifiers are applicable only if producer supports consumer to set perceivedSeverity to CLEARED.
- NOTE 2: These attributes are supported if the producer emits notifyNewAlarm that carries security alarm information.
- NOTE 3: This attribute is supported to carry vendor specific information.
- NOTE 4: This isWritable property is True only if producer supports consumer to set perceivedSeverity to CLEARED
- NOTE 5: Emit notifyNewAlarm.
- NOTE 6: Emit notifyChangedAlarm
- NOTE 7: Emit notifyClearedAlarm
- NOTE 8: This is Writable property is True only if producer supports the consumer to acknowledge alarms.

4.3.27.3 Attribute constraints

None.

4.3.27.4 Notifications

See subclause 4.5.1.

4.3.28 Void

4.3.29 Top

4.3.29.1 Definition

This IOC is provided for sub-classing only. All information object classes defined in all TS that claim to be conformant to 32.102 [2] and support the Federated Network Information Model (FNIM) concept shall inherit from Top.

4.3.29.2 Attributes

This IOC includes attributes inherited from TopX IOC (defined in clause 4.3.8) and the attributes inherited from Top_IOC (defined in TS 28.620 [9]).

4.3.29.3 Attribute constraints

None

4.3.29.4 Notifications

There is no notification defined.

4.3.30 TraceJob

4.3.30.1 Definition

A TraceJob instance represents the Trace Control and Configuration parameters of a particular Trace Job (see TS 32.421 [29] and TS 32.422 [30] for details). It can be name-contained by SubNetwork, ManagedElement, ManagedFunction.

To activate Trace Jobs, a MnS consumer has to create TraceJob object instances on the MnS producer. A MnS consumer can activate a Trace Job for another MnS consumer since it is not required the value of traceCollectionEntityIpAddress or traceReportingConsumerUri to be his own.

For the details of Trace Job activation see clauses 4.1.1.1.2 and 4.1.2.1.2 of TS 32.422 [30].

When a MnS consumer wishes to deactivate a Trace Job, the MnS consumer shall delete the corresponding TraceJob instance. For details of management Trace Job deactivation see clauses 4.1.3.8 to 4.1.3.11 and 4.1.4.10 to 4.1.4.13 of TS 32.422 [30].

The attribute traceReference specifies a globally unique ID and identifies a Trace session. One Trace Session may be activated to multiple Network Elements. The traceReference is populated by the consumer that makes the request for a Trace Session, TS 32.422 [30].

The attribute traceReportingFormat defines the method for reporting the produced measurements. The selectable options are file-based or stream-based reporting. In case of file-based reporting the attribute traceCollectionEntityIPAddress is used to specify the IP address to which the trace records shall be transferred, while in case of stream-based reporting the attribute traceReportingConsumerUri specifies the streaming target.

The mandatory attribute traceTarget determines the target object of the TraceJob. Dependent on the network element to which the Trace Session is activated different types of the target object are possible. The attribute plmnTarget defines the PLMN for which sessions shall be selected in the Trace Session in case of management based activation when several PLMNs are supported in the RAN.

The attribute jobType specifies the kind of data to collect. Dependent on the selected type various parameters shall be available. The attributes jobType, traceReference, traceRecordingSessionReference, traceCollectionEntityIPAddress, traceTarget and traceReportingFormat are mandatory for all job types. If streaming reporting is selected for traceReportingFormat, traceReportingConsumerUri shall be present additionally. The attribute pLMNTarget shall be present if trace activation method is management based.

For the different job types the attributes are differentiated as follows:

- In case of TRACE_ONLY additionally the following attributes shall be available: listOfNeTypes, traceDepth, and triggeringEvents.

For this case the optional attribute listOfInterfaces allows to specify the interfaces to be recorded.

- In case of IMMEDIATE_MDT_ONLY additionally the following attributes shall be available:
 - anonymizationOfMDTData,
 - listOfMeasurements,
 - collectionPeriodRRMUMTS (conditional for M4 and M5 in UMTS),
 - measurementPeriodUMTS (conditional for M6 and M7 in UMTS),
 - collectionPeriodRRMLTE (conditional for M3 in LTE),
 - measurementPeriodLTE (conditional for M4 and M5 in LTE),
 - collectionPeriodM6LTE (conditional for M6 in LTE),
 - collectionPeriodM7LTE (conditional for M7 in LTE),
 - collectionPeriodRRMNR (conditional for M4 and M5 in NR),
 - collectionPeriodM6NR (conditional for M6 in NR),
 - collectionPeriodM7NR (conditional for M7 in NR),
 - reportInterval (conditional for M1 in LTE or NR and M1/M2 in UMTS),
 - reportAmount (conditional for M1 in LTE or NR and M1/M2 in UMTS),
 - reportingTrigger (conditional for M1 in LTE or NR and M1/M2 in UMTS),
 - eventThreshold (conditional for A2 event reporting or A2 event triggered periodic reporting),
 - measurementQuantity (conditional for 1F event reporting).

For this case the optional attribute areaScope allows to specify the area in terms of cells or Tracking Area/Routing Area/Location area where the MDT data collection shall take place and the optional attributes positioningMethod, sensorInformation allow to specify the positioning methods to use or the sensor information to include.

- In case of IMMEDIATE_MDT_AND_TRACE both additional attributes of TRACE_ONLY and IMMEDIATE_MDT_ONLY shall apply.
- In case of LOGGED_MDT_ONLY additionally the following attributes shall be available: anonymizationOfMDTData, traceCollectionEntityId, loggingInterval, loggingDuration, reportType, eventListForEventTriggeredMeasurements.

For this case the optional attribute areaScope allows to specify the area in terms of cells or Tracking Area/Routing Area/Location area where the MDT data collection shall take place, the optional attribute plmnList allows to specify the PLMNs where measurement collection, status indication and log reporting is allowed, the optional attribute areaConfigurationForNeighCell allows to specify the area for which UE is requested to perform measurements logging for neighbour cells which have list of frequencies and the optional attribute sensorInformation allows to specify the sensor information to include.

- In case of RLF_REPORT_ONLY and RCEF_REPORT_ONLY the optional attribute areaScope allows to specify the eNB or list of eNBs or gNB or list of gNBs where the reports should be collected.
- In case of LOGGED_MBSFN_MDT additionally the following attributes shall be available: anonymizationOfMDTData, loggingInterval, loggingDuration, mBSFNAreaList.

Reporting of measurements and messages can be periodical, event triggered or event triggered periodic depending on the selected job type.

- For trace the reporting is event based, where the triggering event is configured with attribute triggeringEvents. For each triggering event the first and last message (start/stop triggering event) to record are specified.
- For immediate MDT, the reporting is dependent on the configured measurements:
 - For measurement M1 in LTE or NR, it is possible to select between periodical, event triggered, event triggered periodic reporting or reporting according to all configured RRM event triggers. For M1 and M2 measurement in UMTS, it is possible to select between periodical, event triggered reporting or reporting according to all configured RRM event triggers. Parameter reportingTrigger determines which of the reporting methods is selected and in case of event triggered or event-triggered periodic, which is the decisive event type. For periodical reporting, parameters reportInterval and reportAmount determine the interval between two successive reports and the number of reports. This means the periodical reporting terminates after reportAmount reports have been sent as long as reportAmount is configured with a value different from infinity. For event-triggered periodic reporting, these two parameters apply in addition to parameter eventThreshold which determines the threshold of the event. In this case up to reportAmount reports are sent with a periodicity of reportInterval after the entering condition is fulfilled. The reporting is stopped, if the leaving condition is fulfulled and is restarted if the configured event reoccurs. For event based reporting, there is only one report sent after the event occurs. The parameters to configure are reportingTrigger and eventThreshold. In case of UMTS and If event reporting, additionally parameter measurementQuantity is necessary in order to determine for which measurement(s) the event threshold is applicable.
 - For measurement M2 in LTE or NR, reporting is according to RRM configuration, see TS 38.321 [36], TS 36.321 [37] and TS 38.331 [38], TS 36.331 [39]. For measurement M4 in UMTS, reporting is either according to RRM configuration, see TS 25.321 [40] and TS 25.331 [41] or periodic or event triggered periodic using parameter collectionPeriodRRMUMTS and eventThresholdUphUMTS.
 - For measurement M3 in UMTS, the reporting is done upon availability, see TS 37.320 [43].
 - For measurements M4, M5, M6 and M7 in NR, for measurements M3, M4, M5, M6 and M7 in LTE and for measurements M5, M6 and M7 in UMTS periodical reporting is applied. The configurable parameter is the interval between two measurements (collectionPeriodRRMNR, collectionPeriodM6NR, collectionPeriodM7NR, collectionPeriodRRMLTE, measurementPeriodLTE, collectionPeriodM7LTE, collectionPeriodRRMUMTS, measurementPeriodUMTS). If no collection period is configured for M5 in UMTS, all available measurements are logged according to RRM configuration.
- For logged MDT in UMTS and LTE, the reporting is periodical. Parameter loggingInterval determines the interval between the reports and parameter loggingDuration determines how long the configuration is valid meaning after this duration has passed no further reports are sent. In NR, the reporting can be periodical or event based, determined by parameter reportType. For periodical reporting the same parameters as in LTE and UMTS apply. For event based reporting, parameter eventListForEventTriggeredMeasurement configures the event type, namely 'out of coverage' or 'L1 event'. In case 'L1 event' is selected as event type, the logging is performed according to parameter loggingInterval at regular intervals only when the conditions indicated by eventThreshold L1, hysteresis L1, timeToTrigger L1 (defining the thresholds, hysteresis and time to trigger) are met and if UE is 'camped normally' state (TS 38.331 [38], TS 38.304 [42]). In case 'out of coverage' is selected as event type, the logging is performed according to parameter loggingInterval at regular intervals only when the UE is in 'any cell selection' state. Furthermore, logging is performed immediately upon transition from the 'any cell selection' state to the 'camped normally' state (TS 38.331 [38], TS 38.304 [42]).

Creation and deletion of TraceJob instances by MnS consumers is optional; when not supported, the TraceJob instances may be created and deleted by the system or be pre-installed.

4.3.30.2 Attributes

The TraceJob IOC includes attributes inherited from Top IOC (defined in clause 4.3.29) and the following attributes:

Attribute Name	S	isReadable	isWritable	isInvariant	isNotifyable
jobType	M	Т	T	F	T
listOfInterfaces	CO	Ť	Ť	F	T
listOfNeTypes	CM	T	T	F	T
PLMNTarget	CM	T	T T	F	T
traceReportingConsumerUri	CM	Ť	Ť	F	T
traceCollectionEntityIPAddress	CM	Ť	Ť	F	T
traceDepth	CM	T	T	F	T
traceReference	М	T	T	F	T
traceReportingFormat	М	T	T	F	T
traceTarget	М	Ť	T	F	T
triggeringEvents	СМ	Ť	T	F	T
anonymizationOfMDTData	СМ	Т	Т	F	Т
areaConfigurationForNeighCell	СО	Т	Т	F	Т
areaScope	СО	Т	Т	F	Т
collectionPeriodRRMLTE	СМ	Т	Т	F	Т
collectionPeriodM6LTE	СМ	Т	Т	F	Т
collectionPeriodM7LTE	СМ	Т	Т	F	Т
collectionPeriodRRMUMTS	СМ	Т	Т	F	Т
collectionPeriodRRMNR	СМ	Т	Т	F	Т
collectionPeriodM6NR	СМ	Т	Т	F	Т
collectionPeriodM7NR	СМ	Т	Т	F	Т
eventListForEventTriggeredMeasurement	СМ	T	T	F	Т
eventThreshold	CM	T	Т	F	Т
listOfMeasurements	CM	T	T	F	Т
loggingDuration	CM	T	T	F	Т
loggingInterval	CM	T	T	F	Т
eventThresholdL1	CM	T	T	F	Т
hysteresisL1	CM	T	T	F	Т
timeToTriggerL1	CM	Т	T	F	Т
mBSFNAreaList	CM	Т	Т	F	Т
measurementPeriodLTE	CM	Т	Т	F	Т
measurementPeriodUMTS	CM	Т	Т	F	Т
measurementQuantity	CM	Т	Т	F	Т
eventThresholdUphUMTS	CO	Т	Т	F	Т
plmnList	CO	Т	Т	F	Т
positioningMethod	CO	Т	Т	F	Т
reportAmount	CM	T	T	F	Т
reportingTrigger	CM	T	T	F	Т
reportInterval	СМ	Т	Т	F	Т
reportType	CM	T	Т	F	Т
sensorInformation	CO	T	Т	F	Т
traceCollectionEntityId	CM	Т	Т	F	Т

4.3.30.3 Attribute constraints

Name	Definition
listOfInterfaces (support qualifier)	This attribute shall be present when jobType includes Trace.
listOfNeTypes (support qualifier)	This attribute shall be present only for Trace with Signalling Based Activation
PLMNTarget (support qualifier)	This attribute shall be present for management based activation when several PLMNs are supported in the RAN.
traceReportingConsumerUri (support qualifier)	This attribute shall be present if streaming trace data reporting
	is supported and traceReportingFormat set to "streaming".
traceCollectionEntityIPAddress (support qualifier)	This attribute shall be present if file based trace data reporting
	is supported and traceReportingFormat set to "file based" or when jobType is set to Logged MDT or Logged MBSFN
	MDT.
traceDepth (support qualifier)	This attribute shall be present when jobType includes Trace.
triggeringEvents (support qualifier)	This attribute shall be present when jobType includes Trace.
anonymizationOfMDTData (support qualifier)	This attribute shall be present only if MDT is supported and the areaScope attribute is present. This attribute is only
	applicable for management based activation.
areaConfigurationForNeighCell (support qualifier)	This attribute shall be present only if NR MDT is supported and the <code>jobType</code> attribute is set to Logged MDT.
areaScope (support qualifier)	This attribute shall be present if MDT is supported.
collectionPeriodRRMLTE (support qualifier)	This attribute shall be present only if MDT is supported and the
	jobType attribute is set to Immediate MDT or combine Trace and Immediate MDT and the listOfMeasurements attribute
II C D : IDDAHIMTO (has any of M2, M3 measurement set in case of LTE.
collectionPeriodRRMUMTS (support qualifier)	This attribute shall be present only if MDT is supported and the
	jobType attribute is set to Immediate MDT or combine Trace
	and Immediate MDT and the listOfMeasurements attribute
eventListForEventTriggeredMeasurement (support	has any of M3, M4, M5 measurement set in case of UMTS. This attribute shall be present only if NR MDT is supported and
qualifier)	the jobType attribute is set to Logged MDT.
eventThreshold (support qualifier)	This attribute shall be present only if MDT is supported and the jobType attribute is set to Immediate MDT or combine Trace
	and Immediate MDT and the reportingTrigger attribute is
	configured for A2EventReporting in LTE and NR or 1f/1lEventReporting in UMTS.
listOfMeasurements (support qualifier)	This attribute shall be present only if MDT is supported and the
	jobType attribute is set to Immediate MDT or combine Trace and Immediate MDT.
loggingDuration (support qualifier)	This attribute shall be present only if MDT is supported and the jobType attribute is set to Logged MDT or Logged MBSFN MDT.
loggingInterval (support qualifier)	This attribute shall be present only if MDT is supported and the jobType attribute is set to Logged MDT or Logged MBSFN MDT.
eventThresholdL1 (support qualifier)	This attribute shall be present only if NR MDT is supported and
	the jobType attribute is set to Logged MDT.
hysteresisL1 (support qualifier)	This attribute shall be present only if NR MDT is supported and the <code>jobType</code> attribute is set to Logged MDT.
timeToTriggerL1 (support qualifier)	This attribute shall be present only if NR MDT is supported and the jobType attribute is set to Logged MDT.
mBSFNAreaList (support qualifier)	This attribute shall be present only if Logged MBSFN MDT is
	supported and the jobType attribute is set to Logged MBSFN MDT. This is applicable only for eUTRAN.
measurementPeriodLTE (support qualifier)	This attribute shall be present only if MDT is supported and the
	jobType attribute is set to Immediate MDT or combine Trace
	and Immediate MDT and the listOfMeasurements attribute
	for LTE has either M4 or M5 measurement set.
collectionPeriodM6LTE (support qualifier)	This attribute shall be present only if MDT is supported and the
	jobType attribute is set to Immediate MDT or combine Trace
	and Immediate MDT and the listOfMeasurements attribute
	for LTE has M6 measurement set.

reportType (support qualifier) sensorInformation (support qualifier) traceCollectionEntityId (support qualifier)	measurements or event triggered periodic measurements. This attribute shall be present only if NR MDT is supported and the jobType attribute is set to Logged MDT. This attribute shall be present only if NR MDT is supported. This attribute shall be present only if MDT is supported and the
,	measurements or event triggered periodic measurements. This attribute shall be present only if NR MDT is supported and the jobType attribute is set to Logged MDT.
reportType (support qualifier)	measurements or event triggered periodic measurements. This attribute shall be present only if NR MDT is supported and
reportType (support qualifier)	measurements or event triggered periodic measurements.
	UMTS) and the reportingTrigger is configured for periodic
	configured for M1 (for UMTS, LTE and NR) or M2 (only for
	and Immediate MDT, the listOfMeasurements attribute is
reportinterval (support qualifier)	jobType attribute is set to Immediate MDT or combine Trace
reportInterval (support qualifier)	This attribute shall be present only if MDT is supported and the
	UMTS).
	is configured for M1 (for UMTS, LTE and NR) or M2 (only for
	and Immediate MDT and the listOfMeasurements attribute
1. opening mggor (ouppoir qualifier)	jobType attribute is set to Immediate MDT or combine Trace
reportingTrigger (support qualifier)	This attribute shall be present only if MDT is supported and the
	periodic measurements.
	configured for periodic measurements or event triggered
	and Immediate MDT and the reportingTrigger attribute is
. Sport and the load point deciment	jobType attribute is set to Immediate MDT or combine Trace
reportAmount (support qualifier)	This attribute shall be present only if MDT is supported and the
	and Immediate MDT.
poorani grindrida (dapport qualifici)	jobType attribute is set to Immediate MDT or combine Trace
positioningMethod (support qualifier)	This attribute shall be present only if MDT is supported and the
	set to Logged MDT.
F	PLMNs are supported in the RAN and the jobType attribute is
plmnList (support qualifier)	This attribute shall be present only if MDT is supported, several
	has M4 measurement set in case of UMTS.
	and Immediate MDT and the listOfMeasurements attribute
1 2 (2.11 2.1 1.2 2.7)	jobType attribute is set to Immediate MDT or combined Trace
eventThresholdUphUMTS (support qualifier)	This attribute shall be present only if MDT is supported and the
	is set to event 1F.
	and Immediate MDT and the reportingTrigger parameter
	jobType attribute is set to Immediate MDT or combined Trace
measurementQuantity (support qualifier)	This attribute shall be present only if MDT is supported and the
	has any of M7 measurement set in case of NR.
	and Immediate MDT and the listOfMeasurements attribute
	jobType attribute is set to Immediate MDT or combine Trace
collectionPeriodM7NR (support qualifier)	This attribute shall be present only if MDT is supported and the
	has M6 measurement set in case of NR.
	and Immediate MDT and the listOfMeasurements attribute
	jobType attribute is set to Immediate MDT or combine Trace
collectionPeriodM6NR (support qualifier)	This attribute shall be present only if MDT is supported and the
	has any of M4, M5 measurement set in case of NR.
	and Immediate MDT and the listOfMeasurements attribute
	jobType attribute is set to Immediate MDT or combine Trace
collectionPeriodRRMNR (support qualifier)	This attribute shall be present only if MDT is supported and the
and a strange of a department of the strange of the	for UMTS has M6 or M7 measurements set.
	and Immediate MDT and the listOfMeasurements attribute
	jobType attribute is set to Immediate MDT or combine Trace
ineasurementPeriodUivi15 (support qualifier)	This attribute shall be present only if MDT is supported and the
measurementPeriodUMTS (support qualifier)	for LTE has M7 measurement set.
	and Immediate MDT and the listOfMeasurements attribute
collectionPeriodM7LTE (support qualifier)	jobType attribute is set to Immediate MDT or combine Trace
	This attribute shall be present only if MDT is supported and the

4.3.30.4 Notifications

The common notifications defined in clause 4.5 are valid for this IOC, without exceptions.

4.3.31 PerfMetricJob

4.3.31.1 Definition

This IOC represents a performance metric production job. It can be name-contained by SubNetwork, ManagedElement, or ManagedFunction.

To activate the production of the specified performance metrics, a MnS consumer needs to create a PerfMetricJob instance on the MnS producer. For ultimate deactivation of metric production, the MnS consumer should delete the job to free up resources on the MnS producer.

For temporary suspension of metric production, the MnS consumer can manipulate the value of the administrative state attribute. The MnS producer may disable metric production as well, for example in overload situations. This situation is indicated by the MnS producer with setting the operational state attribute to disabled. When production is resumed the operational state is set back to enabled.

The jobId attribute can be used to associate metrics from multiple PerfMetricJob instances. The jobId can be included when reporting performance metrics to allow a MnS consumer to associate received metrics for the same purpose. For example, it is possible to configure the same jobId value for multiple PerfMetricJob instances required to produce the measurements for a specific KPI.

The attribute performanceMetrics defines the performance metrics to be produced and the attribute granularityPeriod defines the granularity period to be applied.

All object instances below and including the instance name-containing the PerfMetricJob (base object instance) are scoped for performance metric production. Performance metrics are produced only on those object instances whose object class matches the object class associated to the performance metrics to be produced.

The optional attributes objectInstances and rootObjectInstances allow to restrict the scope. When the attribute objectInstances is present, only the object instances identified by this attribute are scoped. When the attribute rootObjectInstances is present, then the subtrees whose root objects are identified by this attribute are scoped. Both attributes may be present at the same time meaning the total scope is equal to the sum of both scopes. Object instances may be scoped by both the objectInstances and rootObjectInstances attributes. This shall not be considered as an error by the MnS producer.

When the performance metric requires performance metric production on multiple managed objects, which is for example the case for KPIs, the MnS consumer needs to ensure all required objects are scoped. Otherwise a PerfMetricJob creation request shall fail.

The attribute reportingCtrl specifies the method and associated control parameters for reporting the produced measurements to MnS consumers. Three methods are available: file-based reporting with selection of the file location by the MnS producer, file-based reporting with selection of the file location by the MnS consumer and stream-based reporting.

For file-based reporting, all performance metrics that are produced related to a "PerfMetricJob" instance for a reporting period shall be stored in a single reporting file.

When the administrative state is set to "UNLOCKED" after the creation of a "PerfMetricJob" the first granularity period shall start. When the administrative state is set to "LOCKED" or the operational state to "DISABLED", the ongoing reporting period shall be aborted, for streaming the ongoing granularity period. When the administrative state is set back to "UNLOCKED" or the operational state to "ENABLED" a new reporting period period shall start, in case of streaming a new granularity period.

Changes of all other configurable attributes shall take effect only at the beginning of the next reporting period, for streaming at the beginning of the next granularity period.

When the "PerfMetricJob" is deleted, the ongoing reporting period shall be aborted, for streaming the ongoing granularity period.

A PerfMetricJob creation request shall be rejected, if the requested performance metrics, the requested granularity period, the requested repoting method, or the requested combination thereof is not supported by the MnS producer.

Creation and deletion of PerfMetricJob instances by MnS consumers is optional; when not supported, PerfMetricJob instances may be created and deleted by the system or be pre-installed.

4.3.31.2 Attributes

The PerfMetricJob IOC includes attributes inherited from Top IOC (defined in clause 4.3.29) and the following attributes:

Attribute name	S	isReadable	isWritable	isInvariant	isNotifyable
administrativeState	М	T	T	F	T
operationalState	М	T	F	F	Т
jobld	М	Т	T	Т	Т
performanceMetrics	М	Т	T	F	Т
granularityPeriod	М	Т	T	F	Т
objectInstances	0	Т	T	F	Т
rootObjectInstances	0	Т	T	F	Т
reportingCtrl	М	T	T	F	T

4.3.31.3 Attribute constraints

None.

4.3.31.4 Notifications

The common notifications defined in clause 4.5 are valid for this IOC. In addition, the following set of notifications is also valid.

Name	S	Notes
notifyFileReady	М	
notifyFilePreparationError	М	

4.3.32 SupportedPerfMetricGroup <<dataType>>

4.3.32.1 Definition

This <<dataType>> captures a group of supported performance metrics, and associated (production and monitoring) granularity periods and reporting methods that are supported for the specified performance metric group.

4.3.32.2 Attributes

Attribute name	S	isReadable	isWritable	isInvariant	isNotifyable
performanceMetrics	М	T	F	F	Т
granularityPeriods	М	Т	F	F	T
reportingMethods	М	Т	F	F	Т
reportingPeriods	М	T	F	F	Т

4.3.32.3 Attribute constraints

None

4.3.32.4 Notifications

Not applicable.

4.3.33 ReportingCtrl <<choice>>

4.3.33.1 Definition

This <<choice>> defines the method for reporting collected performance metrics to MnS consumers as well as the parameters for configuring the reporting function. It is a choice between the control parameter required for the reporting methods, whose presence selects the reporting method as follows:

When only the fileReportingPeriod attribute is present, the MnS producer shall store files on the MnS producer at a location selected by the MnS producer and, on condition that an appropriate subscription is in place, inform the MnS consumer about the availability of new files and the file location using the notifyFileReady notification. In case the preparation of a file fails, "notifyFilePreparationError" shall be sent instead.

When only the fileReportingPeriod and fileLocation attributes are present, the MnS producer shall store the files on a MnS consumer, that can be any entity such as a file server, at the location specified by fileLocation. No notification is emitted by the MnS producer.

When only the streamTarget attribute is present, the MnS producer shall stream the data to the location specified by streamTarget.

For the file-based reporting methods the fileReportingPeriod attribute specifies the time window during which collected measurements are stored into the same file before the file is closed and a new file is opened.

4.3.33.2 Attributes

Attribute name	S	isReadable	isWritable	isInvariant	isNotifyable
CHOICE_1.1 fileReportingPeriod	СМ	Т	Т	F	Т
CHOICE_2.1 fileReportingPeriod	СМ	Т	Т	F	Т
CHOICE_2.2 fileLocation	CM	Т	Т	F	Т
CHOICE_3.1 streamTarget	СМ	Т	Т	F	Т

4.3.33.3 Attribute constraints

Name	Definition
CHOICE_1.1 fileReportingPeriod	This attribute shall be supported, when the MnS producer supports file based reporting and storing files on the MnS producer.
CHOICE_2.1 fileReportingPeriod CHOICE_2.2 fileLocation	These attributes shall be supported, when MnS producer supports file based reporting and storing files on a MnS consumer.
CHOICE_3.1 streamTarget	This attribute shall be supported, when the MnS producer supports stream-based reporting.

4.3.33.4 Notifications

The subclause 4.5 of the <<IOC>> using this <<dataType>> as one of its attributes, shall be applicable.

4.3.34 ThresholdInfo <<dataType>>

4.3.34.1 Definition

This data type defines a single threshold level.

4.3.34.2 Attributes

Attribute name	S	isReadable	isWritable	isInvariant	isNotifyable
performanceMetrics	М	T	T	F	Т
thresholdDirection	M	Т	T	F	Т
thresholdValue	М	Т	Т	F	Т
hysteresis	0	T	T	F	Т

4.3.34.3 Attribute constraints

None

4.3.34.4 Notifications

The subclause 4.5 of the <<IOC>> using this <<dataType>> as one of its attributes, shall be applicable.

4.3.35 TraceReference <<dataType>>

4.3.35.1 Definition

This <<dataType>> defines a globally unique identifier, which uniquely identifies the Trace Session that is created by the TraceJob. It is composed of the MCC, MNC (resulting in PLMN identifier) and the trace identifier.

4.3.35.2 Attributes

Attribute name	S	isReadable	isWritable	isInvariant	isNotifyable
mcc	М	T	T	T	N/A
mnc	М	T	Т	Т	N/A
traceld	М	Т	Т	Т	N/A

4.3.36 AreaConfig <<dataType>>

4.3.36.1 Definition

This <<dataType>> defines the area for which measurement logging should be performed. It is described by a list of cells and a list of frequencies.

4.3.36.2 Attributes

Attribute name	S	isReadable	isWritable	isInvariant	isNotifyable
freqInfo	М	Т	Т	F	Т
pciList	М	Т	Т	F	Т

4.3.37 FreqInfo <<dataType>>

4.3.37.1 Definition

This <<dataType>> defines the RF reference frequency and the frequency operating bands used in a cell for a given direction (UL or DL) in FDD or for both UL and DL directions in TDD.

4.3.37.2 Attributes

Attribute name	S	isReadable	isWritable	isInvariant	isNotifyable
arfcn	M	Т	Т	F	Т
freqBands	М	Т	Т	F	Т

4.3.38 AreaScope <<dataType>>

4.3.38.1 Definition

This <<dataType>> defines the area scope of MDT.

The Area Scope parameter in LTE and NR is either:

- list of Cells, identified by E-UTRAN-CGI or NG-RAN CGI. Maximum 32 CGI can be defined.
- list of Tracking Area, identified by TAC. Maximum of 8 TAC can be defined.
- list of Tracking Area Identity, identified by TAC with associated plmn-Identity perTAC-List containing the PLMN identity for each TAC. Maximum of 8 TAI can be defined.

4.3.38.2 Attributes

Attribute name	S	isReadable	isWritable	isInvariant	isNotifyable
choice					
> eutraCellIdList	0	Т	T	F	Т
> nrCellIdList	0	T	T	F	Т
> tacList	0	Т	T	F	Т
> taiList	0	Т	Т	F	Т

4.3.39 Tai <<dataType>>

4.3.39.1 Definition

This <<dataType>> defines a Tracking Area Identity (TAI) as specified in clause 28.6 of TS 23.003 [5], clause 8.2 of TS 38.300 [33] and clause 9.3.3.11 of TS 38.413 [34]. It is composed of the PLMN identifier (PLMN-Id, which is composed of the MCC and MNC) and the Tracking Area Code (TAC).

4.3.39.2 Attributes

Attribute name	S	isReadable	isWritable	isInvariant	isNotifyable
mcc	М	T	Т	Т	N/A
mnc	М	T	Т	Т	N/A
tac	М	T	T	T	N/A

4.3.40 MbsfnArea <<dataType>>

4.3.40.1 Definition

This <<dataType>> defines a MBSFN area. It is composed of the MBSFN Area identifier and the carrier frequency (EARFCN).

4.3.40.2 Attributes

Attribute name	S	isReadable	isWritable	isInvariant	isNotifyable
mbsfnAreald	М	Т	Т	F	Т
earfcn	М	T	T	F	T

4.4 Attribute definitions

4.4.1 Attribute properties

The following table defines the properties of attributes specified in the present document.

Attribute Name	Documentation and Allowed Values	Properties
heartbeatNtfPeriod	Periodicity of the heartbeat notification emission. The value of	type: Integer
	zero has the special meaning of stopping the heartbeat	multiplicity: 1
	notification emission.	isOrdered: N/A
		isUnique: N/A
	Unit is in seconds.	defaultValue: 0
		isNullable: False
	AllowedValues: non-negative integers	
triggerHeartbeatNtf	Setting this attribute to TRUE triggers an immediate additional	type: ENUM
l inggon loan boat vii	heartbeat notification emission. Setting the value to FALSE has	multiplicity: 1
	no observable result.	isOrdered: N/A
	no observable result.	isUnique: N/A
	The periodicity of not if fyllogythogythesis emission is not changed	defaultValue: FALSE
	The periodicity of notifyHeartbeat emission is not changed.	isNullable: False
	Allews Webser TDUE FALOE	isinullable. False
	AllowedValues: TRUE, FALSE	
notificationRecipientAddress	Address of the notification recipient.	type: String
		multiplicity: 1
	allowedValues: N/A	isOrdered: N/A
		isUnique: N/A
		defaultValue: None
		isNullable: False
notificationTypes	Notification types of notifications that are candidates for being	type: ENUM
	forwarding to the notification recipient. If this attribute is absent,	multiplicity: *
	notifications of all types are candidates for being forwarding to	isOrdered: False
	the notification recipient.	isUnique: True
		defaultValue: None
	If the notificationFilter attribute is absent, all candidate	isNullable: False
	notifications are forwarded to the notification recipient, otherwise	lor tanabio. I alco
	the candidate notifications are discriminated by the filter	
	specified by the notificationFilter attribute.	
	Below is a list of notificationType values that are defined in	
	3GPP specifications. If the notificationType itself is supported by	
	the system, it shall be supported in the	
	NtfSubscriptionControl.notificationTypes attribute as well. Other	
	notificationTypes defined by SDOs or enterprises may also be	
	supported.	
	All N/ I	
	AllowedValues:	
	- notifyMOICreation	
	- notifyMOIDeletion	
	- notifyMOIAttributeValueChanges	
	- notifyMOIChanges	
	- notifyEvent	
	- notifyNewAlarm	
	- notifyChangedAlarm	
	- notifyAckStateChanged	
	- notifyComments	
	- notifyCorrelatedNotificationChanged	
	- notifyChangedAlarmGeneral	
	- notifyClearedAlarm	
	- notifyAlarmListRebuilt	
	- notifyPotentialFaultyAlarmList	
	- notifyFileReady	
	- notifyFilePreparationError	
notification Filto -	- notifyThresholdCrossing	tunos Ctrina
notificationFilter	Filter to be applied to candidate notifications identified by the	type: String
	notificationTypes attribute. Only notifications that pass the	multiplicity: 01
	filter criteria are forwarded to the notification recipient. All other	isOrdered: N/A
	notifications are discarded.	isUnique: N/A
	The filter can be applied to any field of a notification.	defaultValue: None
		isNullable: False
	allowedValues: N/A	
	•	

48

Attribute Name	Documentation and Allowed Values	Properties
scope	Scopes the managed object instances included in the notification subscription. If this attribute is absent, all objects below and including the base object are scoped. allowedValues: N/A	
		isNullable: False
scopeType	If the optional scopeLevel attribute is not supported or absent, allowed values of scopeType are BASE_ONLY and BASE_ALL. The value BASE_ONLY indicates only the base object is	type: ENUM multiplicity: 1 isOrdered: N/A isUnique: N/A
	selected.	defaultValue: None isNullable: False
	The value BASE_ALL indicates the base object and all of its subordinate objects (incl. the leaf objects) are selected.	
	If the scopeLevel attribute is supported and present, allowed values of scopeType are BASE_NTH_LEVEL and BASE_SUBTREE.	
	The value BASE_NTH_LEVEL indicates all objects on the level, which is specified by the scopeLevel attribute, below the base object are selected. The base object is at scopeLevel zero.	
	The value BASE_SUBTREE indicates the base object and all subordinate objects down to and including the objects on the level, which is specified by the scopeLevel attribute, are selected. The base object is at scopeLevel zero.	
	allowedValues: N/A	
scopeLevel	See definition of scopeType attribute. allowedValues: N/A	type: Integer multiplicity: 1 isOrdered: N/A
		isUnique: N/A defaultValue: None isNullable: False
farEndEntity	far end network entity to which the reference point is related.	type: DN multiplicity: 01
	As an example, with EP_Iucs, if the instance of EP_Iucs is contained by one RncFunction instance, the farEndEntity	isOrdered: N/A isUnique: N/A
	is the Distinguished Name of the MscServerFunction instance to which this lucs reference point is related.	defaultValue: None isNullable: False
	allowedValues: N/A	
linkType	This attribute defines the type of the link.	type: String
	allowedValues: Signalling, Bearer, OAM&P, Other or multiple combinations of this type.	multiplicity: 0* isOrdered: False isUnique: True defaultValue: None
		isNullable: False
locationName	The physical location of this entity (e.g. an address). allowedValues: N/A	type: String multiplicity: 01 isOrdered: N/A
	allowed values. IV/A	isUnique: N/A defaultValue: None isNullable: False
monitorGranularityPeriod	Granularity period used to monitor measurements for threshold crossings. The period is defined in seconds.	type: Integer multiplicity: 1 isOrdered: N/A
	See Note 5	isUnique: True defaultValue: None isNullable: False
	allowedValues: a multiple of a supported GP of the associated measurements	

Attribute Name	Documentation and Allowed Values	Properties
reportingPeriods	Reporting periods supported for the associated measurement types. The period is defined in seconds.	type: Integer multiplicity: * isOrdered: False
	allowedValues: Integer with a minimum value of 1	isUnique: True defaultValue: None isNullable: False
thresholdInfoList	List of threshold infos.	type: ThresholdInfo multiplicity: 1* isOrdered: False isUnique: True defaultValue: None isNullable: False
thresholdValue	Value against which the monitored performance metric is compared at a threshold level in case the hysteresis is zero.	type: Union multiplicity: 1 isOrdered: NA
	allowedValues: float or integer	isUnique: NA defaultValue: None isNullable: False
hysteresis	Hysteresis of a threshold. If this attribute is present the monitored performance metric is not compared against the threshold value as specified by the thresholdValue attribute but against a high and low threshold value given by highThresholdValue = thresholdValue + hysteresis	type: Union multiplicity: 01 isOrdered: NA isUnique: NA defaultValue: None isNullable: False
	lowThresholdValue = thresholdValue - hysteresis	
	When going up, the threshold is triggered when the performance metric reaches or crosses the high threshold value. When going down, the threshold is triggered when the performance metric reaches or crosses the low threshold value.	
	A hysteresis may be present only when the monitored performance metric is not of type counter that can go up only. If present for a performance metric of type counter, it shall be ignored.	
thresholdDirection	allowedValues: non-negative float or integer Direction of a threshold indicating the direction for which a threshold crossing triggers a threshold.	type: ENUM multiplicity: 1 isOrdered: N/A
	When the threshold direction is configured to "UP", the associated treshold is triggered only when the performance metric value is going up upon reaching or crossing the threshold value. The treshold is not triggered, when the performance metric is going down upon reaching or crossing the threshold value.	isUnique: N/A defaultValue: None isNullable: False
	Vice versa, when the threshold direction is configured to "DOWN", the associated treshold is triggered only when the performance metric is going down upon reaching or crossing the threshold value. The treshold is not triggered, when the performance metric is going up upon reaching or crossing the threshold value.	
	When the threshold direction is set to "UP_AND_DOWN" the treshold is active in both directions.	
	In case a threshold with hysteresis is configured, the threshold direction attribute shall be set to "UP_AND_DOWN".	
	allowedValues: - UP - DOWN - UP_AND_DOWN	

Attribute Name	Documentation and Allowed Values	Properties
objectClass	Class of a managed object instance.	type: String multiplicity: 1
	allowedValues: N/A	isOrdered: N/A isUnique: N/A
		defaultValue: None isNullable: False
objectInstance	Managed object instance identified by its DN.	type: String multiplicity: 1
	allowedValues: N/A	isOrdered: N/A isUnique: N/A defaultValue: None isNullable: False
objectInstances	List of managed object instances. Each object instance is identified by its DN.	type: Dn multiplicity: * isOrdered: False
	allowedValues: N/A	isUnique: True defaultValue: None isNullable: False

Attribute Name	Documentation and Allowed Values	Properties
peeParametersList	This attribute contains the parameter list for the control and monitoring of power, energy and environmental parameters of ManagedFunction instance(s). This list contains the following parameters:	type: String multiplicity: 0* isOrdered: False isUnique: True defaultValue: None
	- siteIdentification	isNullable: True
	- siteLatitude (optional)	
	- siteLongitude (optional)	
	- siteDescription	
	- equipmentType	
	- environmentType	
	- powerInterface	
	siteIdentification: The identification of the site where the ManagedFunction resides.	
	allowedValues: N/A	
	siteLatitude: The latitude of the site where the ManagedFunction instance resides, based on World Geodetic System (1984 version) global reference frame (WGS 84). Positive values correspond to the northern hemisphere. This attribute is optional in case of BTSFunction and RNCFunction instance(s).	
	allowedValues: -90.0000 to +90.0000	
	siteLongitude: The longitude of the site where the ManagedFunction instance resides, based on World Geodetic System (1984 version) global reference frame (WGS 84). Positive values correspond to degrees east of 0 degrees longitude. This attribute is optional in case of BTSFunction and RNCFunction instance(s).	
	allowedValues: -180.0000 to +180.0000	
	siteDescription: An operator defined description of the site where the ManagedFunction instance resides.	
	allowedValues: N/A	
	equipmentType: The type of equipment where the managedFunction instance resides.	
	allowedValues: see clause 4.4.1 of ETSI ES 202 336-12 [18].	
	environmentType: The type of environment where the managedFunction instance resides.	
	allowedValues: see clause 4.4.1 of ETSI ES 202 336-12 [18].	
	powerInterface: The type of power.	
	allowedValues: see clause 4.4.1 of ETSI ES 202 336-12 [18].	
priorityLabel	This is a label that consumer would assign a value on a concrete instance of the managed object. The management system takes the value of this attribute into account. The effect of this attribute value to the subject managed entity is not standardized	type: Integer multiplicity: 1 isOrdered: N/A isUnique: N/A defaultValue: None isNullable: False

Attribute Name	Documentation and Allowed Values	Properties
protocolVersion	Versions(s) and additional descriptive information for the protocol(s) used for the associated communication link. Syntax and semantic is not specified.	type: String multiplicity: * isOrdered: False
	allowedValues: N/A	isUnique: True defaultValue: None isNullable: False
setOfMcc	Set of Mobile Country Code (MCC). The MCC uniquely identifies the country of domicile of the mobile subscriber. MCC is part of the IMSI (TS 23.003 [5]) This list contains all the MCC values in subordinate object	type: Integer multiplicity: 1* isOrdered: False isUnique: True defaultValue: None
	instances to this SubNetwork instance. allowedValues: See clause 2.3 of TS 23.003 [5] for MCC	isNullable: False
	allocation principles.	
swVersion	The software version of the ManagementNode or ManagedElement (this is used for determining which version of the vendor specific information is valid for the ManagementNode or ManagedElement). allowedValues: N/A	type: String multiplicity: 01 isOrdered: N/A isUnique: N/A defaultValue: None isNullable: False
systemDN	Distinguished Name (DN) of a IRPAgent or a MnsAgent. allowedValues: N/A	type: DN multiplicity: 01 isOrdered: N/A isUnique: N/A defaultValue: None isNullable: False
userDefinedState	An operator defined state for operator specific usage. allowedValues: N/A	type: String multiplicity: 01 isOrdered: N/A isUnique: N/A defaultValue: None isNullable: False
userLabel	A user-friendly (and user assignable) name of this object. allowedValues: N/A	type: String multiplicity: 01 isOrdered: N/A isUnique: N/A defaultValue: None isNullable: False
vendorName	The name of the vendor. allowedValues: N/A	type: String multiplicity: 01 isOrdered: N/A isUnique: N/A defaultValue: None isNullable: False

Attribute Name	Documentation and Allowed Values	Properties
vnfParametersList	This attribute contains the parameter set of the VNF instance(s) corresponding to an NE. Each entry in the list contains: - vnfInstanceId	type: String multiplicity: * isOrdered: False
	- vnfdId (optional)	isUnique: True defaultValue: None
	- flavourId (optional)	isNullable: True
	- autoScalable (optional)	
	vnfInstanceId: VNF instance identifier (vnfInstanceId, see section 9.4.2 of [16] and section B2.4.2.1.2.3 of [17]).	
	See Note 1.	
	vnfdId: Identifier of the VNFD on which the VNF instance is based, see section 9.4.2 of [16]. This attribute is optional. Note: the value of this attribute is identical to that of the same attribute in clause 9.4.2 of ETSI GS NFV-IFA 008 [16].	
	flavourId: Identifier of the VNF Deployment Flavour applied to this VNF instance, see section 9.4.3 of [16]. This attribute is optional. Note: the value of this attribute is identical to that of the same	
	attribute in clause 9.4.3 of ETSI GS NFV-IFA 008 [16]. autoScalable: Indicator of whether the auto-scaling of this	
	VNF instance is enabled or disabled. The type is Boolean. This attribute is optional.	
	See Note2.	
	The presence of this attribute indicates that the ManagedFunction represented by the MOI is a virtualized function.	
	See Note 3.	
	allowedValues: N/A	
	A string length of zero for vnflnstanceld means the VNF instance(s) corresponding to the MOI does not exist (e.g. has not been instantiated yet, has already been terminated).	
vsData	Vendor specific attributes of the type vsDataType. The attribute definitions including constraints (value ranges, data types, etc.) are specified in a vendor specific data format file.	type: multiplicity: isOrdered: isUnique:
	allowedValues:	defaultValue: isNullable: False
vsDataFormatVersion	Name of the data format file, including version.	type: String multiplicity: 1
	allowedValues: N/A	isOrdered: N/A isUnique: N/A defaultValue: None
		isNullable: False
vsDataType	Type of vendor specific data contained by this instance, e.g. relation specific algorithm parameters, cell specific parameters for power control or re-selection or a timer. The type itself is also vendor specific.	type: String multiplicity: 1 isOrdered: N/A isUnique: N/A
	allowedValues: N/A	defaultValue: None isNullable: False

Attribute Name	Documentation and Allowed Values	Properties
supportedPerfMetricGroups	A set of performance metric groups. When this attribute is contained in a managed object it may define performance metrics for this object and all descendant objects. allowedValues: N/A	type: SupportedPerfMetricGr oup multiplicity: * isOrdered: False isUnique: True defaultValue: None
		isNullable: False
performanceMetrics	List of performance metrics. Performance metrics include measurements defined in TS 28.552 [20] and KPIs defined in TS 28.554 [28]. Performance metrics can also be specified by other SDOs, or be vendor specific. Performance metrics are identified with their names.	type: String multiplicity: * isOrdered: False isUnique: True defaultValue: None isNullable: False
	For measurements defined in TS 28.552 [20] the name is constructed as follows:	
	 "family.measurementName.subcounter" for measurement types with subcounters "family.measurementName" for measurement types without subcounters "family" for measurement families 	
	For KPIs defined in TS 28.554 [28] the name is defined in the KPI definitions template as the component designated with e).	
	A name can also identify a vendor specific performance metric or a group of vendor specific performance metrics.	
rootObjectInstances	allowedValues: N/A List of object instances. Each object instance is identified by its DN and designates the root of a subtree that contains the root object and all descendant objects.	type: Dn multiplicity: * isOrdered: False isUnique: True defaultValue: None isNullable: False
reportingMethods	List of reporting methods for performance metrics	type: ENUM multiplicity: *
	allowedValues: - "FILE_BASED_LOC_SET_BY_PRODUCER", - "FILE_BASED_LOC_SET_BY_CONSUMER", - "STREAM_BASED"	isOrdered: False isUnique: True defaultValue: None isNullable: False
nFServiceType	The parameter defines the type of the managed NF service instance	type: ENUM multiplicity: 1 isOrdered: N/A
	allowedValues: See clause 7.2 of TS 23.501[22]	isUnique: N/A defaultValue: None isNullable: False
operations	This parameter defines set of operations supported by the managed NF service instance.	type: Operation multiplicity: 1*
	allowedValues: See TS 23.502[23] for supporting operations	isOrdered: False isUnique: True defaultValue: None isNullable: False
Operation.name	This parameter defines the name of the operation of the managed NF service instance.	type: String multiplicity: 1 isOrdered: N/A
	allowedValues: N/A	isUnique: N/A defaultValue: None isNullable: True
allowedNFTypes	This parameter identifies the type of network functions allowed to access the operation of the managed NF service instance.	type: ENUM multiplicity: 1* isOrdered: False
	allowedValues: See TS 23.501[22] for NF types	isUnique: True defaultValue: None isNullable: False

Attribute Name	Documentation and Allowed Values	Properties
operationSemantics	This parametter identifies the semantics type of the operation.	type: ENUM
	See TS 23.502[23]	multiplicity: 1
		isOrdered: N/A
	allowedValues: "Request/Response", "Subscribe/Notify".	isUnique: N/A defaultValue: None
		isNullable: False
sAP	This parameter specifies the service access point of the	type: SAP
57 11	managed NF service instance.	multiplicity: 1
		isOrdered: N/A
	allowedValues: N/A	isUnique: N/A
		defaultValue: None
		isNullable: False
host	This parameter specifies the host address of the managed NF	type: String
	service instance. It can be FQDN (See TS 23.003 [5]) or an IPv4 address (See RFC 791 [24]) or an IPv6 address (See RFC 2373	multiplicity: 1 isOrdered: N/A
	[25]).	isUnique: N/A
	[20]).	defaultValue: None
	allowedValues: N/A	isNullable: False
port	This parameter specifies the transport port of the managed NF	type: Integer
	service instance.	multiplicity: 1
	H N/ L 4 05505	isOrdered: N/A
	allowedValues: 1 - 65535	isUnique: N/A
		defaultValue: None isNullable: False
usageState	Usage state of a managed object instance. It describes whether	type: ENUM
usageotate	the resource is actively in use at a specific instant, and if so,	multiplicity: 1
	whether or not it has spare capacity for additional users at that	isOrdered: N/A
	instant.	isUnique: N/A
		defaultValue: None
	allowedValues: "IDLE", "ACTIVE", "BUSY".	isNullable: False
	The meaning of these values is as defined in 3GPP TS 28.625	
registrationState	[21] and ITU-T X.731 [19]. This parameter defines the registration status of the managed	type: ENUM
legistrationstate	NF service instance.	multiplicity: 1
	THE COLVIDO INSTANCE.	isOrdered: N/A
	allowedValues: "Registered", "Deregistered".	isUnique: N/A
		defaultValue:
		Deregistered
		isNullable: False
jobld	Identifier of a PerfMetricJob job.	type: String
		multiplicity: 01 isOrdered: N/A
		isUnique: N/A
		defaultValue: None
		isNullable: False
granularityPeriod	Granularity period used to produce measurements. The period is	
	defined in seconds.	multiplicity: 1
	One Mate 4	isOrdered: N/A
	See Note 4.	isUnique: N/A defaultValue: None
	allowedValues: Integer with a minimum value of 1	isNullable: False
granularityPeriods	Granularity periods supported for the production of associated	type: Integer
	measurement types. The period is defined in seconds.	multiplicity: *
		isOrdered: False
	allowedValues: Integer with a minimum value of 1	isUnique: True
		defaultValue: None
roporting Ctrl	Colocting the reporting method and defining accomisted as a test	isNullable: False
reportingCtrl	Selecting the reporting method and defining associated control	type: ReportingCtrl multiplicity: 1
	parameters.	isOrdered: N/A
		isUnique: N/A
		defaultValue: None
		isNullable: False

Attribute Name	Documentation and Allowed Values	Properties
fileReportingPeriod	For the file-based reporting method this is the time window	type: Integer
	during which collected measurements are stored into the same	multiplicity: 1
	file before the file is closed and a new file is opened. The period	isOrdered: N/A
	is defined in minutes.	isUnique: N/A
		defaultValue: None
	allowedValues: Multiples of granularityPeriod	isNullable: False
fileLocation	File location	type: String
	-Harris Wishing a National Eagle In	multiplicity: 1
	allowedValues: Not applicable.	isOrdered: N/A
		isUnique: N/A defaultValue: None
		isNullable: True
streamTarget	The stream target for the stream-based reporting method.	type: String
on dam ranger	The stream tanger for the stream based reporting metrical	multiplicity: 1
	allowedValues: N/A	isOrdered: N/A
		isUnique: N/A
		defaultValue: None
		isNullable: True
administrativeState	Administrative state of a managed object instance. The	type: ENUM
	administrative state describes the permission to use or	multiplicity: 1
	prohibition against using the object instance. The adminstrative	isOrdered: N/A
	state is set by the MnS consumer.	isUnique: N/A
		defaultValue: LOCKED
	allowedValues: LOCKED, UNLOCKED.	isNullable: False
operationalState	Operational state of manged object instance. The operational	type: ENUM
	state describes if an object instance is operable ("ENABLED") or	multiplicity: 1
	inoperable ("DISABLED"). This state is set by the object instance	
	or the MnS producer and is hence READ-ONLY.	isUnique: N/A defaultValue:
	allowedValues: ENABLED, DISABLED.	DISABLED
	allowed values. LIVADLED, DISADLED.	isNullable: False
alarmRecords	List of alarm records	type: AlarmRecord
alami tocordo	List of diam rosords	multiplicity: *
	allowedValues: N/A	isOrdered: False
		isUnique: True
		defaultValue: None
		isNullable: True
numOfAlarmRecords	Number of alarm records in the AlarmList.	type: integer
		multiplicity: 1
	allowedValues: 0 to x where x is vendor specific.	isOrdered: N/A
		isUnique: N/A
		defaultValue: None
I = 48 A = 400 = 40 = 4		isNullable: False
lastModification	Time an alarm record was modified the last time	type: DateTime
	allowedValues: N/A	multiplicity: 1 isOrdered: N/A
	allowed values. N/A	isUnique: N/A
		defaultValue: None
		isNullable: False
jobType	It specifies the MDT mode and it specifies also whether the	type: ENUM
, , , , ,	TraceJob represents only MDT, Logged MBSFN MDT, Trace or	multiplicity: 1
	a combined Trace and MDT job. The attribute is applicable for	isOrdered: N/A
	Trace, MDT, RCEF and RLF reporting.	isUnique: N/A
	See the clause 5.9a of TS 32.422 [30] for additional details on	defaultValue:
	the allowed values.	TRACE_ONLY
		isNullable: False
listOfInterfaces	It specifies the interfaces that need to be traced. The attribute is	type: ENUM
	applicable only for Trace. In case this attribute is not used, it	multiplicity: 1*
	carries a null semantic.	isOrdered: False
	See the clause 5.5 of TS 32.422 [30] for additional details on the	isUnique: True
	allowed values.	defaultValue: None
		isNullable: True

Attribute Name	Documentation and Allowed Values	Properties
listOfNeTypes	It specifies the network element types where the trace should be	type: ENUM
,.	activated. The attribute is applicable only for Trace with	multiplicity: 1*
	Signalling Based Trace activation. In case this attribute is not	isOrdered: False
	used, it carries a null semantic.	isUnique: True
	See the clause 5.4 of TS 32.422 [30] for additional details on the	
	allowed values.	isNullable: True
PLMNTarget	It specifies which PLMN that the subscriber of the session to be	type: PlmnId
Limitaget	recorded uses as selected PLMN. PLMN Target might differ from	
	the PLMN specified in the Trace Reference.	isOrdered: N/A
	See the clause 5.9b of 3GPP TS 32.422 [30] for additional	isUnique: N/A
	details on the allowed values.	defaultValue: None
		isNullable: True
traceReportingConsumerUri	It specifies the Uniform Resource Identifier (URI) of the	type: String
indocreporting condumer on	Streaming Trace data reporting MnS consumer (a.k.a. streaming	multiplicity: 1
	target).	isOrdered: N/A
	See the clause 5.9 c of TS 32.422 [30] for additional details on	isUnique: N/A
	the allowed values.	defaultValue: None
	line allowed values.	isNullable: True
traceCollectionEntityIDAddress	It specifies the address of the Trace Collection Entity when the	type: IpAddress
l'acecollectionEntityFAddress		multiplicity: 1
	attribute traceReportingFormat is configured for the file-	isOrdered: N/A
	based reporting. The attribute is applicable for both Trace and	
	MDT.	isUnique: N/A
	See the clause 5.9 of TS 32.422 [30] for additional details on the	defaultValue: None
	allowed values.	isNullable: True
traceDepth	It specifies the trace depth. The attribute is applicable only for	type: ENUM
	Trace. In case this attribute is not used, it carries a null semantic.	multiplicity: 1
	See the clause 5.3 of 3GPP TS 32.422 [30] for additional details	isOrdered: N/A
	on the allowed values.	isUnique: N/A
		defaultValue:
		MAXIMUM
		isNullable: True
traceReference	A globally unique identifier, which uniquely identifies the Trace	type: TraceReference
	Session that is created by the TraceJob.	multiplicity: 1
	In case of shared network, it is the MCC and	isOrdered: N/A
	MNC of the Participating Operator that request the trace session	isUnique: N/A
	that shall be provided.	defaultValue: None
	The attribute is applicable for both Trace and MDT.	isNullable: False
	See the clause 5.6 of 3GPP TS 32.422 [30] for additional details	
	on the allowed values.	
traceRecordingSessionRefere	An identifier, which identifies the Trace Recording Session.	type: String
nce	The attribute is applicable for both Trace and MDT.	multiplicity: 1
	See the clause 5.7 of 3GPP TS 32.422 [30] for additional details	isOrdered: N/A
	on the allowed values.	isUnique: N/A
		defaultValue: None
		isNullable: False
traceReportingFormat	It specifies the trace reporting format - streaming trace reporting	type: ENUM
	or file-based trace reporting.	multiplicity: 1
		isOrdered: N/A
	AllowedValues: FILE-BASED, STREAMING	isUnique: N/A
	, -	defaultValue: FILE-
		BASED
		isNullable: False
l	1	

Attribute Name	Documentation and Allowed Values	Properties
traceTarget	It specifies the target object of the Trace and MDT. The attribute is applicable for both Trace and MDT. This attribute includes the ID type of the target as an enumeration and the ID value(s).	type: String multiplicity: 1 isOrdered: N/A isUnique: N/A
	The traceTarget shall be "PUBLIC_ID" in case of a Management Based Activation is done to an SCSCFFunction (Serving Call Session Control Function) or PCSCFFunction (Proxy Call Session Control Function) (TS 28.705[44]). The traceTarget shall be "UTRAN_CELL" only in case of the UTRAN cell traffic trace function. The traceTarget shall be "E-UTRAN_CELL" only in case of E-UTRAN cell traffic trace function. The traceTarget shall be "NG-RAN_CELL" only in case of NR cell traffic trace function. The traceTarget shall be either "IMSI", "IMEI" or "IMEISV" if the Trace Session is activated to any of the following ManagedEntity(ies): HSSFunction (Home Subscriber Server) (TS 28.705 [44]) MscServerFunction (Mobile Switching Centre Server) (TS 28.702 [45]) SgsnFunction (Serving GPRS Support Node) (TS 28.702[45]) BmscFunction (Broadcast Multicast Service Centre) (TS 28.702[45])	
	 RncFunction (Radio Network Controller) (TS 28.652[46]) MmeFunction (Mobility Management Entity) (TS 28.708[47]) ServingGWFunction (Serving Gateway) (TS 28.708[47]) PGWFunction (PDN Gateway) (TS 28.708[47]). The traceTarget shall be either "SUPI" or "IMEISV" if the Trace Session is activated to any of the following ManagedEntity(ies) (TS 28.541[48]): AFFunction AWFFunction NEFFunction NRFFunction NSSFFunction PCFFunction SMFFunction UPFFunction UDMFunction 	
	In case of signalling based MDT, the traceTarget attribute shall be able to carry "PUBLIC_ID", "IMSI", "IMEI", "IMEISV)" or "SUPI". In case of management based Immediate MDT, the traceTarget attribute shall be null value. In case of management based Logged MDT, the traceTarget attribute shall carry an "eNB" or a "gNB" or an "RNC". The Logged MDT should be initiated on the specified eNB/gNB/RNC in traceTarget. In case of RLF reporting, or RCEF reporting, the traceTarget attribute shall be null value.	
triggeringEvents	It specifies the triggering event parameter of the trace session. The attribute is applicable only for Trace. In case this attribute is not used, it carries a null semantic. See the clause 5.1 of 3GPP TS 32.422 [30] for additional details on the allowed values.	type: ENUM multiplicity: 1 isOrdered: N/A isUnique: N/A defaultValue: None isNullable: True

Attribute Name	Documentation and Allowed Values	Properties
anonymizationOfMDTData	It specifies the level of anonymization for management based	type: ENUM
	MDT.	multiplicity: 1
	See the clause 5.10.12 of 3GPP TS 32.422 [30] for additional	isOrdered: N/A
	details on the allowed values.	isUnique: N/A defaultValue:
		NO_IDENTITY
		isNullable: True
areaConfigurationForNeighCell	It specifies the area for which UE is requested to perform	type: AreaConfig
	measurement logging for neighbour cells which have list of	multiplicity: 1*
	frequencies. If it is not configured, the UE shall perform	isOrdered: False
	measurement logging for all the neighbour cells. Applicable only to NR Logged MDT.	isUnique: True defaultValue: No
	See the clause 5.10.26 of 3GPP TS 32.422 [30] for additional	isNullable: True
	details on the allowed values.	
areaScope	It specifies MDT area scope when activates an MDT job.	type: AreaScope
	For RLF and RCEF reporting it specifies the eNB/gNB or list of	multiplicity: 1*
	eNBs/gNBs where the RLF or RCEF reports should be collected.	isOrdered: False isUnique: True
	List of cells/TA/LA/RA for signalling based MDT or management	defaultValue: None
	based Logged MDT.	isNullable: True
	List of cells for management based Immediate MDT.	
	Cell, TA, LA, RA are mutually exclusive.	
	One or list of eNBs/gNBs for RLF and RCEF reporting	
	See the clause 5.10.2 of 3GPP TS 32.422 [30] for additional	
	details on the allowed values.	
collectionPeriodRRMLTE	It specifies the collection period for collecting RRM configured measurement samples for M3 in LTE. The attribute is applicable	type: ENUM multiplicity: 1
	only for Immediate MDT. In case this attribute is not used, it	isOrdered: N/A
	carries a null semantic.	isUnique: N/A
	See the clause 5.10.20 of 3GPP TS 32.422 [30] for additional	defaultValue: None
	details on the allowed values.	isNullable: True
collectionPeriodRRMUMTS	It specifies the collection period for collecting RRM configured	type: ENUM
	measurement samples for M3, M4, M5 in UMTS. The attribute is applicable only for Immediate MDT. In case this attribute is not	multiplicity: 1 isOrdered: N/A
	used, it carries a null semantic.	isUnique: N/A
	See the clause 5.10.21 of 3GPP TS 32.422 [30] for additional	defaultValue: None
	details on the allowed values.	isNullable: True
	It specifies event types for event triggered measurement in the	type: ENUM
asurement	case of logged NR MDT. Each trace session may configure at	multiplicity: 1
	most one event. The UE shall perform logging of measurements only upon certain condition being fulfilled:	isUnique: N/A
	- Out of coverage.	defaultValue: None
	- A2 event.	isNullable: True
	See the clause 5.10.28 of 3GPP TS 32.422 [30] for additional	
eventThreshold	details on the allowed values.	tura e lata sas
eventinresnoid	It specifies the threshold which should trigger the reporting in case A2 event reporting in LTE and NR or 1F/1I	type: Integer multiplicity: 1
	event in UMTS. The attribute is applicable only for Immediate	isOrdered: N/A
	MDT and when reportingTrigger is configured for A2 event	isUnique: N/A
	in LTE and NR or 1F event or 1I event in UMTS. In case this	defaultValue: None
	attribute is not used, it carries a null semantic.	isNullable: True
	See the clauses 5.10.7 and 5.10.7a of 3GPP TS 32.422 [30] for additional details on the allowed values.	
listOfMeasurements	It specifies the UE measurements that shall be collected in an	type: ENUM
	Immediate MDT job. The attribute is applicable only for	multiplicity: 1
	Immediate MDT. In case this attribute is not used, it carries a null	isOrdered: N/A
	semantic.	isUnique: N/A
	See the clause 5.10.3 of 3GPP TS 32.422 [30] for additional details on the allowed values.	defaultValue: None isNullable: True
loggingDuration	It specifies how long the MDT configuration is valid at the UE in	type: ENUM
	case of Logged MDT. The attribute is applicable only for Logged	multiplicity: 1
	MDT and Logged MBSFN MDT. In case this attribute is not	isOrdered: N/A
	used, it carries a null semantic.	isUnique: N/A defaultValue: None
	See the clause 5.10.9 of 3GPP TS 32.422 [30] for additional details on the allowed values.	isNullable: True
	gastano on the anomer values.	iortaliable. Hue

Attribute Name	Documentation and Allowed Values	Properties			
loggingInterval	It specifies the periodicty for Logged MDT. The attribute is applicable only for Logged MDT and Logged MBSFN MDT. In case this attribute is not used, it carries a null semantic. See the clause 5.10.8 of 3GPP TS 32.422 [30] for additional details on the allowed values.	type: ENUM multiplicity: 1 isOrdered: N/A isUnique: N/A defaultValue: None isNullable: True			
eventThresholdL1	It specifies the threshold which should trigger the reporting in case of event based reporting of logged NR MDT. The attribute is applicable only for Logged MDT and when reportType is configured for event triggered reporting and when eventListForEventTriggeredMeasurement is configured for L1 event. In case this attribute is not used, it carries a null semantic. See the clause 5.10.36 of TS 32.422 [30] for additional details on the allowed values.				
hysteresisL1	It specifies the hysteresis used within the entry and leave condition of the L1 event based reporting of logged NR MDT. The attribute is applicable only for Logged MDT, when reportType is configured for event triggered reporting and when eventListForEventTriggeredMeasurement is configured for L1 event. In case this attribute is not used, it carries a null semantic. See the clause 5.10.37 of TS 32.422 [30] for additional details on the allowed values.	type: Integer multiplicity: 1 isOrdered: N/A isUnique: N/A defaultValue: None isNullable: True			
timeToTriggerL1	It specifies the threshold which should trigger the reporting in case of event based reporting of logged NR MDT. The attribute is applicable only for Logged MDT, when reportType is configured for event triggered reporting and when eventListForEventTriggeredMeasurement is configured for L1 event. In case this attribute is not used, it carries a null semantic. See the clauses 5.10.38 of TS 32.422 [30] for additional details on the allowed values.	type: ENUM multiplicity: 1 isOrdered: N/A isUnique: N/A defaultValue: None isNullable: True			
mBSNFnAreaList	The MBSFN Area consists of a MBSFN Area ID and Carrier Frequency (EARFCN). The target MBSFN area List can have up to 8 entries. This parameter is applicable only if the job type is Logged MBSFN MDT. See the clause 5.10.25 of TS 32.422 [30] for additional details on the allowed values.	type: MbsfnArea multiplicity: 18 isOrdered: False isUnique: True defaultValue: None isNullable: True			
measurementPeriodLTE	It specifies the collection period for the Data Volume (M4) and Scheduled IP throughput measurements (M5) for LTE MDT taken by the eNB. The attribute is applicable only for Immediate MDT. In case this attribute is not used, it carries a null semantic. See the clause 5.10.23 of TS 32.422 [30] for additional details on the allowed values.	type: ENUM multiplicity: 1 isOrdered: N/A isUnique: N/A defaultValue: None isNullable: True			
collectionPeriodM6LTE	It specifies the collection period for the Packet Delay measurement (M6) for MDT taken by the eNB. The attribute is applicable only for Immediate MDT. In case this attribute is not used, it carries a null semantic. See the clause 5.10.32 of TS 32.422 [30] for additional details on the allowed values.	type: ENUM multiplicity: 1 isOrdered: N/A isUnique: N/A defaultValue: None isNullable: True			
collectionPeriodM7LTE	It specifies the collection period for the Packet Loss Rate	isUnique: N/A			
measurementPeriodUMTS	It specifies the collection period for the Data Volume (M6) and Throughput measurements (M7) for UMTS MDT taken by RNC. The attribute is applicable only for Immediate MDT. In case this attribute is not used, it carries a null semantic. See the clause 5.10.22 of TS 32.422 [30] for additional details on the allowed values.	type: ENUM multiplicity: 1 isOrdered: N/A isUnique: N/A defaultValue: None isNullable: True			

Attribute Name	Documentation and Allowed Values	Properties
collectionPeriodRRMNR	It specifies the collection period for collecting RRM configured	type: ENUM
	measurement samples for M4, M5 in NR. The attribute is	multiplicity: 1
	applicable only for Immediate MDT. In case this attribute is not	isOrdered: N/A
	used, it carries a null semantic. See the clause 5.10.30 of TS 32.422 [30] for additional details	isUnique: N/A defaultValue: None
	on the allowed values.	isNullable: True
collectionPeriodM6NR	It specifies the collection period for the Packet Delay	type: ENUM
	measurement (M6) for NR MDT taken by the gNB. The attribute	multiplicity: 1
	is applicable only for Immediate MDT. In case this attribute is not	
	used, it carries a null semantic. See the clause 5.10.34 of TS 32.422 [30] for additional details	isUnique: N/A defaultValue: None
	on the allowed values.	isNullable: True
collectionPeriodM7NR	It specifies the collection period for the Packet Loss Rate	type: ENUM
	measurement (M7) for NR MDT taken by the gNB. The attribute	multiplicity: 1
	is applicable only for Immediate MDT. In case this attribute is not	isOrdered: N/A
	used, it carries a null semantic.	isUnique: N/A defaultValue: None
	See the clause 5.10.35 of TS 32.422 [30] for additional details on the allowed values.	isNullable: True
eventThresholdUphUMTS	It specifies the threshold which should trigger	type: Integer
·	the reporting in case of event-triggered periodic reporting for M4	multiplicity: 1
	(UE power headroom measurement) in UMTS. In case this	isOrdered: N/A
	attribute is not used, it carries a null semantic.	isUnique: N/A
	See the clause 5.10.39 of TS 32.422 [30] for additional details on the allowed values.	isNullable: True
measurementQuantity	It specifies the measurements that are collected in an MDT job	type: ENUM
	for a UMTS MDT configured for event triggered reporting.	multiplicity: 1
	See the clause 5.10.15 of TS 32.422 [30] for additional details	isOrdered: N/A
	on the allowed values.	isUnique: N/A
		defaultValue: None
plmnList	It indicates the PLMNs where measurement collection, status	isNullable: True type: PlmnId
	indication and log reporting are allowed.	multiplicity: 116
	See the clause 5.10.24 of TS 32.422 [30] for additional details on	
	the allowed values.	isUnique: True
		defaultValue: None isNullable: True
positioningMethod	It specifies what positioning method should be used in the MDT	type: Integer
	job.	multiplicity: 1
	See the clause 5.10.19 of TS 32.422 [30] for additional details on	isOrdered: N/A
	the allowed values.	isUnique: N/A
		defaultValue: None isNullable: True
reportAmount	It specifies the number of measurement reports that shall be	type: ENUM
	taken for periodic reporting while the UE is in connected. The	multiplicity: 1
	attribute is applicable only for Immediate MDT and when	isOrdered: N/A
	reportingTrigger is configured for periodical measurements.	isUnique: N/A
	In case this attribute is not used, it carries a null semantic.	defaultValue: None
	See the clause 5.10.6 of TS 32.422 [30] for additional details on the allowed values.	isNullable: True
reportingTrigger	It specifies whether periodic or event based measurements	type: ENUM
. 3 33 -	should be collected. The attribute is applicable only for	multiplicity: 1
	Immediate MDT and when the listOfMeasurements is	isOrdered: N/A
	configured for M1 (for UMTS, LTE and NR) or M2 (only for	isUnique: N/A
	UMTS). In case this attribute is not used, it carries a null	defaultValue: None isNullable: True
	semantic. See the clause 5.10.4 of TS 32.422 [30] for additional details on	iortaliabio. Huo
	the allowed values.	
reportInterval	It specifies the interval between the periodical measurements	type: ENUM
	that shall be taken when the UE is in connected mode. The	multiplicity: 1
	attribute is applicable only for Immediate MDT and when	isOrdered: N/A
	reportingTrigger is configured for periodical	isUnique: N/A defaultValue: None
	measurements. In case this attribute is not used, it carries a null semantic.	isNullable: True
	See the clause 5.10.5 of 3GPP TS 32.422 [30] for additional	
	details on the allowed values.	

Attribute Name	Documentation and Allowed Values	Properties
reportType	It specifies report type for logged NR MDT as:	type: ENUM
	- periodical.	multiplicity: 1
	- event triggered.	isOrdered: N/A
	See the clause 5.10.27 of 3GPP TS 32.422 [30] for additional	isUnique: N/A
	details on the allowed values.	defaultValue: None
sensorInformation	It specifies which sensor information shall be included in logged	isNullable: True type: ENUM
Sensonnormation	NR MDT and immediate NR MDT measurement if they are	multiplicity: 1*
	available. The following sensor measurement can be included or	
	excluded for the UE:	isUnique: True
	- Barometric pressure.	defaultValue: None
	- UE speed.	isNullable: True
	- UE orientation.	
	See the clause 5.10.29 of 3GPP TS 32.422 [30] for additional	
tro a Callantia a Catituda	details on the allowed values.	tura latara
traceCollectionEntityId	It specifies the TCE Id which is sent to the UE in Logged MDT. See the clause 5.10.11 of 3GPP TS 32.422 [30] for additional	type: Integer multiplicity: 1
	details on the allowed values.	isOrdered: N/A
	dotallo on the allowed valdes.	isUnique: N/A
		defaultValue: None
		isNullable: True
mcc	Mobile Country Code	type: Mcc
		multiplicity: 1
	allowedValues: As defined by the data type	isOrdered: N/A
		isUnique: N/A
		defaultValue: None isNullable: False
mnc	Mobile Network	type: Mnc
iiiio	MODILE NEEWORK	multiplicity: 1
	allowedValues: As defined by the data type	isOrdered: N/A
	, , , , , , , , , , , , , , , , , , ,	isUnique: N/A
		defaultValue: None
		isNullable: False
traceld	An identifier, which identifies the Trace (together with MCC and	type: String
	MNC). This is a 3 byte Octet String.	multiplicity: 1
	See the clause 5.6 of 3GPP TS 32.422 [30] for additional details	isOrdered: N/A isUnique: N/A
	on the allowed values.	defaultValue: None
	on the anomed values.	isNullable: False
fregInfo	It specifies the carrier frequency and bands used in a cell.	type: FreqInfo
		multiplicity: 1
		isOrdered: N/A
		isUnique: N/A
		defaultValue: None
arfcn	RF Reference Frequency as defined in TS 38.104 [35], clause	isNullable: False type: Integer
aricii		multiplicity: 1
	position of the reference resource block (Common RB 0) of the	isOrdered: N/A
	carrier. Its lowest subcarrier is also known as Point A.	isUnique: N/A
		defaultValue: None
	allowedValues: 0, 1,,3279165	isNullable: False
freqBands	List of NR frequency operating bands. Primary NR Operating	type: Integer
	Band as defined in TS 38.104 [35], clause 5.4.2.3.	multiplicity: 1*
	The value 1 corresponds to n1, value 2 corresponds to NR	isOrdered: False isUnique: True
	operating band n2, etc.	defaultValue: Nonee
	allowedValues: 1, 2,,1024	isNullable: False
pciList	List of neighbour cells subject for MDT scope.	type: Integer
		multiplicity: 132
	allowedValues: 0, 1,,1007	isOrdered: False
		isUnique: True
		defaultValue: None
		isNullable: False

Attribute Name	Documentation and Allowed Values	Properties
tac	Tracking Area Code	type: Tac
		multiplicity: 1
	allowedValues: As defined by the data type	isOrdered: N/A
		isUnique: N/A
		defaultValue: None
		isNullable: False
eutraCellIdList	List of E-UTRAN cells identified by E-UTRAN-CGI	type: EutraCellId
		multiplicity: 132
	allowedValues: As defined by the data type	isOrdered: False
		isUnique: True
		defaultValue: None
		isNullable: False
nrCellIdList	List of NR cells identified by NG-RAN CGI	type: NrCellId
	·	multiplicity: 132
	allowedValues: As defined by the data type	isOrdered: False
		isUnique: True
		defaultValue: None
		isNullable: False
tacList	Tracking Area Code list	type: Tac
		multiplicity: 18
	allowedValues: As defined by the data type	isOrdered: False
		isUnique: True
		defaultValue: None
		isNullable: False
taiList	Tracking Area Identity list	type: Tai
		multiplicity: 18
	allowedValues: As defined by the data type	isOrdered: False
		isUnique: True
		defaultValue: None
		isNullable: False
mbsfnAreald	MBSFN Area Identifier	type: Integer
		multiplicity: 1
	AllowedValues: 1, 2,	isOrdered: N/A
		isUnique: N/A
		defaultValue: None
		isNullable: False
earfcn	Carrier Frequency	type: Integer
		multiplicity: 1
	AllowedValues: 1, 2,	isOrdered: N/A
		isUnique: N/A
		defaultValue: None
		isNullable: False
dnPrefix	It carries the DN Prefix information or no information. See Annex	
	C of 32.300 [13] for one usage of this attribute.	multiplicity: 01
		isOrdered: N/A
	allowedValues: N/A	isUnique: True
		defaultValue: None
		isNullable: False

Attribute Name	Documentation and Allowed Values	Properties
NOTE 1: The value of this attri	bute is identical to that of the same attribute in clause 9.4.2 of ETS	SI GS NFV-IFA 008 [16].

- NOTE 2: The value of this attribute is identical to that of the attribute isAutoscaleEnabled included in vnfConfigurableProperty in clause 9.4.2 of ETSI GS NFV-IFA 008 [16].
- NOTE 3: The presence of the attribute vnfParametersList, whose vnfInstanceId with a string length of zero, in createMO operation can trigger the instantiation of the related VNF/VNFC instances.
- NOTE 4: The GP defines the measurement data production rate. The supported rates are dependent on the capacity of the producer involved (e.g. the processing power of the producer, the complexity of the measurement type involved etc) and therefore, it cannot be standardized for all producers involved. The supported GPs reflects the agreement between producer and the consumer involved.
- NOTE 5: The monitoring granularity period defines the measurements monitoring period. The supported monitoring periods are dependent on the capacity of the producer involved (e.g. the processing power of the producer, the complexity of the measurement type involved etc) and therefore, it cannot be standardized for all producers involved. The supported monitoring GPs reflect the agreement between producer and the consumer involved.
- NOTE 6: The supported threshold levels are dependent on the capacity of the producer involved (e.g. the processing power of the producer, number of measurements being measured by the producer at the time, the complexity of the measurement type involved etc) and therefore, it cannot be standardized for all producers involved. The supported levels can only reflect the negotiated agreement between producer and the consumer involved.

4.4.2 Constraints

None

4.5 Common notifications

4.5.1 Alarm notifications

This clause presents a list of notifications, defined in [27], that a MnS consumer can receive. The notification header attribute objectClass/objectInstance, defined in [3], captures the DN of an instance of an IOC defined in the present document.

Name	S	Notes
notifyNewAlarm	М	
notifyClearedAlarm	М	
notifyChangedAlarm	0	
notifyChangedAlarmGeneral	0	
notifyCorrelatedNotificationChanged	0	
notifyAckStateChanged	0	
notifyComments	0	
notifyPotentialFaultyAlarmList	0	
notifyAlarmListRebuilt	М	

4.5.2 Configuration notifications

This clause presents a list of notifications, defined in [27], that a MnS consumer can receive. The notification header attribute objectClass/objectInstance, defined in [3], captures the DN of an instance of an IOC defined in the present document.

Name	S	Notes
notifyMOIObjectCreation	0	
notifyMOIObjectDeletion	0	
notifyMOIAttributeValueChanges	0	
notifyMOIChanges	0	
notifyEvent	0	

4.5.3 Threshold Crossing notifications

This clause presents a list of notifications, defined in [27], that a MnS Producer can send. The notification header attribute objectClass/objectInstance, defined in [3], captures the DN of an instance of an IOC defined in the present document.

Name	S	Notes
notifyThresholdCrossing	CM	Mandatory if NRM based threshold monitoring is
		supported.

Annex A (informative): Alternate class diagram

This class diagram combines the Figure 4.2.1-1 of this document with Figure 1 of [9], the class diagram of UIM.

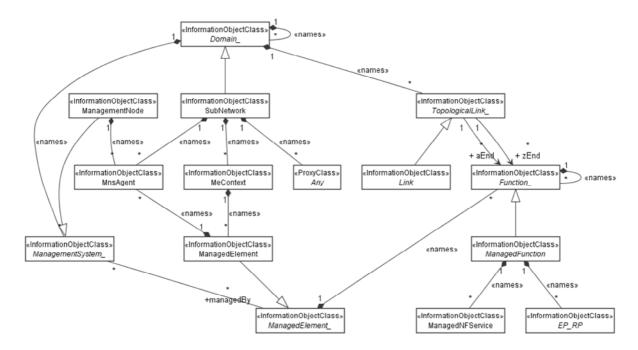


Figure A-1: Alternate class diagram

Annex B (informative): Change history

Change history								
Date	TSG #	TSG Doc.	CR Rev		Subject/Comment	Old	New	
2012-12					New version after approval	2.0.0	11.0.0	
2012-02					MCC update of TOC	11.0.0	11.0.1	
2014-06	SA#64	SP-140332	001	-	Correction of reference		11.1.0	
		SP-140358	002	-	Remove the feature support statements	1		
2014-09	SA#65				Upgrade to Rel-12		12.0.0	
2015-12	SA#70	SP-150691	005	1	Add missing id attribute for 28.622		12.1.0	
2016-01					Upgrade to Rel-13 (MCC)	12.1.0	13.0.0	

68

	l	1		1_		Change history	
Date	Meeting	TDoc	CR	Rev	Cat	Subject/Comment	New version
2016-12	SA#74	SP-160853	0010	-	Α	Clarification on the need to show VsDataContainer self-containing itself several times	13.1.0
2017-03	SA#75	SP-170139	0012	2	Α	Clarify notification triggered by VsDataContainer change	13.2.0
2017-03	SA#75	SP-170143	0015	1	В	Modify definitions of ME and MF to support virtualized network element	14.0.0
2017-03	SA#75	SP-170142	0016	3	В	Adding an attribute for ManagedFunction to support management of virtualized NE	14.0.0
2017-06	SA#76	SP-170510	0019	2	В	Add VNFInfo related attributes in IOC ManagedFunction	14.1.0
2018-01	SA#78	SP-170969	0021	-	F	Missing note in table of Attribute Properties	14.2.0
2018-03	SA#79	SP-180060	0022	-	В	Add new attribute peeParametersList to IOC ManagedFunction	15.0.0
2018-06	SA#80	SP-180421	0024	1	В	Remove references to ltf-N	15.1.0
2018-12	SA#82	SP-181156	0027	-	F	Add the missing NRM fragment supporting network performance management	15.2.0
2018-12	SA#82	SP-181042	0028	1	F	Replace MF with ManagedFunction	15.2.0
2018-12	SA#82	SP-181042	0029	1	F	Update NRM root IOCs to support slice priority	15.2.0
2019-06	SA#84	SP-190371	0031	2	В	Add IOCs for threshold monitoring control	16.0.0
2019-06	SA#84	SP-190373	0033	2	В	Update generic NRM Information Service to support Managed NF Service Object	16.0.0
2019-09	SA#85	SP-190744	0038	2	Α	Update class definition with inheritance information	16.1.0
2019-09	SA#85	SP-190744	0043	1	Α	Correct PMControl (Add report period attribute and disambiguate the delivery method attributes)	16.1.0
2019-09	SA#85	SP-190751	0044	-	Α	Correct NR definition to avoid misalignment with RAN2 and add NRM definition	16.1.0
2019-09	SA#85	SP-190744	0046	1	Α	Correct definitions of granularity period.	16.1.0
2019-09	SA#85					Correction in implementation of CR0043	16.1.1
2019-12	SA#86	SP-191158	0057	2	Α	Correct definition of network resource	16.2.0
2019-12	SA#86	SP-191173	0059	-	Α	Add measurementsList attribute into related IOCs	16.2.0
2019-12	SA#86	SP-191166	0062	2	В	Add heartbeat control NRM fragment	16.2.0
2019-12	SA#86	SP-191166	0063	2	В	Add notification subscription control fragment	16.2.0
2020-03	SA#87E	SP-200169	0066	-	В	Add configurable FM.	16.3.0
2020-03 2020-03	SA#87E SA#87E	SP-200163 SP-200169	0069 0071	1	B F	Add configurable KPI control NRM Correct definition of HeartbeatControl and attribute	16.3.0 16.3.0
2020-07	SA#88-e	SP-200489	0074	1	F	NotificationType Add TOP_ as parent IOC	16.4.0
2020-07	SA#88-e	SP-200489	0074	1	F	Update concept of ME and MF	16.4.0
2020-07	SA#88-e	SP-200489	0075	-	F	Update the attribute priorityLabel for several IOCs	16.4.0
2020-07	SA#88-e	SP-200489	0077	-	F	Updated MF description with nested clarification	16.4.0
2020-07	SA#88-e	SP-200483	0078	1	В	Add trace control NRM fragment stage 2	16.4.0
2020-07	SA#88-e	SP-200484	0800	1	D	Fix inconsistent formatting	16.4.0
2020-07	SA#88-e	SP-200490	0083	1	F	Combine class diagrams of subscription and heartbeat NRM control fragments (stage 2)	16.4.0
2020-07	SA#88-e	SP-200490	0084	1	F	Update PM control fragment (stage 2)	16.4.0
2020-07	SA#88-e	SP-200490	0085	-	F	Clarify usage of the VsDataContainer (stage 2)	16.4.0
2020-07	SA#88-e	SP-200490	0086	1	F	Update FM control fragment (stage 2)	16.4.0
2020-09	SA#89e	SP-200729	0087	1	F	Correct ThresholdMonitor definition (stage 2)	16.5.0
2020-09	SA#89e	SP-200729	8800	-	F	Correct HeartbeatControl definition and some other smaller issues (stage 2)	16.5.0
2020-09	SA#90e	SP-201063	0089	1	F	Add new MDT specific parameter collection period for NR aligning with 32.422	16.6.0
2020-09	SA#90e	SP-201057	0090	1	F	Remove thresholdLevel attribute from ThresholdMonitor (stage 2)	16.6.0
2020-09	SA#90e	SP-201057	0091	1	F	Update the perfMetricJobGroupId attribute	16.6.0
2020-09	SA#90e	SP-201057	0092	-	F	Remove value handling from the granularityPeriod description.	16.6.0
2020-09	SA#90e	SP-201088	0093	-	F	Correct the attributes description of the IOCs inherited from Top and Top_	16.6.0
2020-09	SA#90e	SP-201063	0094		F	Correct 5G trace parameter for trace control	16.6.0
2020-09	SA#90e	SP-201089	0095	-	F	Update notifyThresholdCrossing to be a common notification.	16.6.0
2021-03	SA#91e	SP-210150	0097	-	F	Correct notification support table for ManagedElement and ManagementNode	16.7.0
2021-03	SA#91e	SP-210153	0099	1	F	Correction of attribute properties and IOC inheritance description	16.7.0
2021-04	SA#91e	05		<u> </u>	<u> </u>	Editorial cleanup with the help of the Rapporteur	16.7.1
2021-06 2021-06	SA#92e SA#92e	SP-210406 SP-210397	0096	1	F	Replace legacy IRPAgent with MnsAgent (stage 2) Addition, adaptation and cleanup of Trace/MDT related	16.8.0 16.8.0
2024 06	CV#00°	QD 040446	0102		-	parameters (stage2)	16 0 0
2021-06	SA#92e	SP-210416	0102	1	F	Align different (abbreviated) names for support qualifier to S	16.8.0
2021-06	SA#92e	SP-210406	0103		F	Clarify a subscription is required for notifyFileReady	16.8.0
2021-06 2021-06	SA#92e	SP-210406 SP-210406	0104 0105	1 -	F	Clarify definition of PerfMetricJob Clarify the notification filter applies to all parameters of a	16.8.0
	SA#92e					notification	16.8.0
2021-06	SA#92e	SP-210406	0106	-	F	Correct common notifications table	16.8.0

69

2221 22	0.100		ı	1		le management and a second	
2021-06	SA#92e					Editorial fix on tables and fonts	16.8.1
2021-09	SA#93e	SP-210879	0110	1	Α	Correction for vnfParametersList	16.9.0
2021-09	SA#93e	SP-210885	0111	1	F	Add missing MnsAgent to class and inheritance diagrams	16.9.0
2021-09	SA#93e	SP-210871	0112	-	F	Add missing notification type "notifyClearedAlarm" to the attribute "notificationTypes"	16.9.0
2021-09	SA#93e	SP-210871	0113	1	F	Fix the issue caused by the updated NetworkSliceSubnet inheritence relationship	16.9.0
2021-09	SA#93e	SP-210865	0115	-	F	Correction and clarification of reporting in TraceJob (stage2)	16.9.0
2021-09	SA#93e	SP-210865	0116	ı	F	Adaptation and cleanup of Trace/MDT related parameters (stage2)	16.9.0
2021-12	SA#94e	SP-211458	0121	•	F	Introduce missing references	16.10.0
2021-12	SA#94e	SP-211478	0124	-	Α	Update Scope to be applicable for SBMA	16.10.0
2021-12	SA#94e	SP-211475	0125	1	F	Clarify behavior of NtfSubscriptionControl	16.10.0
2022-03	SA#95e	SP-220179	0129	1	F	Notification Subscription changes	16.11.0
2022-03	SA#95e	SP-220179	0130	1	F	Alarm Record changes	16.11.0
2022-06	SA#96	SP-220510	0150	1	F	Correct isOrdered-isUnique for multivalue attributes	16.12.0
2022-06	SA#96	SP-220516	0153	ı	F	Alignment of attribute names of TraceJob IOC to TS 32.422 (stage 2)	16.12.0
2022-06	SA#96	SP-220510	0155	-	F	Clean up of attribute properties	16.12.0
2022-06	SA#96	SP-220510	0157	1	F	Alarm Handling Clarifications	16.12.0
2022-06	SA#96					Correction in implementation of CR0153	16.12.1
2022-09	SA#97e	SP-220964	0171	•	F	Correction of attribute names of IOC TraceJob	16.13.0
2022-12	SA#98e	SP-221200	0190	-	F	Removing reference to non-existing clause in 32.422	16.14.0
2022-12	SA#98e	SP-221170	0193	1	F	Update MnsAgent Definition	16.14.0
2023-03	SA#99	SP-230210	0210	1	F	Correcting traceRecordingSessionReference property. Aligning with 32.422.	16.15.0
2023-03	SA#99	SP-230199	0213	-	F	Correcting attribute constraints for Trace Job	16.15.0
2023-03	SA#99	SP-230208	0228	1	F	Clarify reporting and monitoring period usage in SupportedPerfMetricGroup datatype.	16.15.0
2023-03	SA#99	SP-230199	0231	-	F	Correction of reference list	16.15.0
2023-03	SA#99	SP-230202	0239	-	Α	Correction of attribute dnPrefix	16.15.0

History

Document history					
V16.4.0	August 2020	Publication			
V16.5.0	November 2020	Publication			
V16.6.0	January 2021	Publication			
V16.7.0	April 2021	Publication (withdrawn)			
V16.7.1	May 2021	Publication			
V16.8.1	August 2021	Publication			
V16.9.0	September 2021	Publication			
V16.10.0	January 2022	Publication			
V16.11.0	March 2022	Publication			
V16.12.1	July 2022	Publication			
V16.13.0	October 2022	Publication			
V16.14.0	January 2023	Publication			
V16.15.0	April 2023	Publication			