ETSI TS 128 536 V16.2.1 (2021-01)



LTE; 5G;

Management and orchestration;
Management services for communication service assurance;
Stage 2 and stage 3
(3GPP TS 28.536 version 16.2.1 Release 16)



Reference
RTS/TSGS-0528536vg21

Keywords
5G,LTE

ETSI

650 Route des Lucioles F-06921 Sophia Antipolis Cedex - FRANCE

Tel.: +33 4 92 94 42 00 Fax: +33 4 93 65 47 16

Siret N° 348 623 562 00017 - NAF 742 C Association à but non lucratif enregistrée à la Sous-Préfecture de Grasse (06) N° 7803/88

Important notice

The present document can be downloaded from: <u>http://www.etsi.org/standards-search</u>

The present document may be made available in electronic versions and/or in print. The content of any electronic and/or print versions of the present document shall not be modified without the prior written authorization of ETSI. In case of any existing or perceived difference in contents between such versions and/or in print, the prevailing version of an ETSI deliverable is the one made publicly available in PDF format at www.etsi.org/deliver.

Users of the present document should be aware that the document may be subject to revision or change of status.

Information on the current status of this and other ETSI documents is available at https://portal.etsi.org/TB/ETSIDeliverableStatus.aspx

If you find errors in the present document, please send your comment to one of the following services: https://portal.etsi.org/People/CommiteeSupportStaff.aspx

Copyright Notification

No part may be reproduced or utilized in any form or by any means, electronic or mechanical, including photocopying and microfilm except as authorized by written permission of ETSI.

The content of the PDF version shall not be modified without the written authorization of ETSI.

The copyright and the foregoing restriction extend to reproduction in all media.

© ETSI 2021. All rights reserved.

DECT™, **PLUGTESTS™**, **UMTS™** and the ETSI logo are trademarks of ETSI registered for the benefit of its Members. **3GPP™** and **LTE™** are trademarks of ETSI registered for the benefit of its Members and of the 3GPP Organizational Partners.

oneM2M[™] logo is a trademark of ETSI registered for the benefit of its Members and of the oneM2M Partners.

GSM® and the GSM logo are trademarks registered and owned by the GSM Association.

Intellectual Property Rights

Essential patents

IPRs essential or potentially essential to normative deliverables may have been declared to ETSI. The information pertaining to these essential IPRs, if any, is publicly available for **ETSI members and non-members**, and can be found in ETSI SR 000 314: "Intellectual Property Rights (IPRs); Essential, or potentially Essential, IPRs notified to ETSI in respect of ETSI standards", which is available from the ETSI Secretariat. Latest updates are available on the ETSI Web server (https://ipr.etsi.org/).

Pursuant to the ETSI IPR Policy, no investigation, including IPR searches, has been carried out by ETSI. No guarantee can be given as to the existence of other IPRs not referenced in ETSI SR 000 314 (or the updates on the ETSI Web server) which are, or may be, or may become, essential to the present document.

Trademarks

The present document may include trademarks and/or tradenames which are asserted and/or registered by their owners. ETSI claims no ownership of these except for any which are indicated as being the property of ETSI, and conveys no right to use or reproduce any trademark and/or tradename. Mention of those trademarks in the present document does not constitute an endorsement by ETSI of products, services or organizations associated with those trademarks.

Legal Notice

This Technical Specification (TS) has been produced by ETSI 3rd Generation Partnership Project (3GPP).

The present document may refer to technical specifications or reports using their 3GPP identities. These shall be interpreted as being references to the corresponding ETSI deliverables.

The cross reference between 3GPP and ETSI identities can be found under http://webapp.etsi.org/key/queryform.asp.

Modal verbs terminology

In the present document "shall", "shall not", "should", "should not", "may", "need not", "will", "will not", "can" and "cannot" are to be interpreted as described in clause 3.2 of the <u>ETSI Drafting Rules</u> (Verbal forms for the expression of provisions).

"must" and "must not" are NOT allowed in ETSI deliverables except when used in direct citation.

Contents

Intelle	ectual Property Rights	2
Legal	Notice	2
Moda	ıl verbs terminology	2
Forev	vord	5
Introd	luction	<i>6</i>
1	Scope	7
2	References	7
3	Definitions of terms, symbols and abbreviations	8
3.1	Terms	
3.2	Symbols	
3.3	Abbreviations	
4	Communication service assurance service	
4		
4.1	Stage 2	
4.1.1	Overview	
4.1.2	Model	
4.1.2.1	r	
4.1.2.1	1	
4.1.2.1		
4.1.2.2	8	
4.1.2.2	-1 1.01.01.01.01.01	
4.1.2.2		
4.1.2.3		
4.1.2.3		
4.1.2.3		
4.1.2.3		
4.1.2.3		
4.1.2.3	5 11	
4.1.2.4	4 Attribute definitions	12
4.1.2.4	1 1	
4.1.2.4		
4.1.2.4		
4.1.2.5		
4.1.2.5		
4.1.2.5	5.2 Configuration notifications	16
4.1.3	Procedures	16
4.1.3.1		
4.2	Stage 3	
4.2.1	Solution Set (SS) for JSON/YAML	17
Anne	ex A (informative): Control loop deployed in different layers	18
A.1	Introduction	
A.2	Control loop in communication service layer	
A.3	Control loop in network slice layer	
A.4	Control loop in network slice subnet layer	
A.5	Control loop in NF layer	
Anne	ex B (normative): OpenAPI definition of the COSLA NRM	20
B.1	General	20
B.2	Solution Set (SS) definitions	20
B.2.1	OpenAPI document "coslaNrm.yml"	
	•	
Anno	x C (normativa): AssuranceClosedControlL oon state management	24

3GPP TS 28.536 version 16.2.1	Release 16	4	ETSI TS 128 536 V16.2.1 (2021-01)
Annex D (informative):	Change history	•••••	26

Foreword

This Technical Specification has been produced by the 3rd Generation Partnership Project (3GPP).

The contents of the present document are subject to continuing work within the TSG and may change following formal TSG approval. Should the TSG modify the contents of the present document, it will be re-released by the TSG with an identifying change of release date and an increase in version number as follows:

Version x.y.z

where:

- x the first digit:
 - 1 presented to TSG for information;
 - 2 presented to TSG for approval;
 - 3 or greater indicates TSG approved document under change control.
- y the second digit is incremented for all changes of substance, i.e. technical enhancements, corrections, updates, etc.
- z the third digit is incremented when editorial only changes have been incorporated in the document.

In the present document, modal verbs have the following meanings:

shall indicates a mandatory requirement to do somethingshall not indicates an interdiction (prohibition) to do something

The constructions "shall" and "shall not" are confined to the context of normative provisions, and do not appear in Technical Reports.

The constructions "must" and "must not" are not used as substitutes for "shall" and "shall not". Their use is avoided insofar as possible, and they are not used in a normative context except in a direct citation from an external, referenced, non-3GPP document, or so as to maintain continuity of style when extending or modifying the provisions of such a referenced document.

should indicates a recommendation to do something

should not indicates a recommendation not to do something

may indicates permission to do something

need not indicates permission not to do something

The construction "may not" is ambiguous and is not used in normative elements. The unambiguous constructions "might not" or "shall not" are used instead, depending upon the meaning intended.

can indicates that something is possiblecannot indicates that something is impossible

The constructions "can" and "cannot" are not substitutes for "may" and "need not".

will indicates that something is certain or expected to happen as a result of action taken by an agency

the behaviour of which is outside the scope of the present document

will not indicates that something is certain or expected not to happen as a result of action taken by an

agency the behaviour of which is outside the scope of the present document

might indicates a likelihood that something will happen as a result of action taken by some agency the

behaviour of which is outside the scope of the present document

might not indicates a likelihood that something will not happen as a result of action taken by some agency

the behaviour of which is outside the scope of the present document

In addition:

is (or any other verb in the indicative mood) indicates a statement of fact

is not (or any other negative verb in the indicative mood) indicates a statement of fact

The constructions "is" and "is not" do not indicate requirements.

Introduction

The present document describes closed control loop assurance solution enabling a service provider or an operator to continuously deliver the requested level of communication service quality to the customer and is part of a TS-family covering the 3rd Generation Partnership Project Technical Specification Group Services and System Aspects Management and orchestration of networks, as identified below:

TS 28.535: Management Services for Communication Service Assurance; Requirements

TS 28.536: Management Services for Communication Service Assurance; Stage 2 and stage 3

The solution described builds upon the management services specifications as identified below:

TS 28.530: Management and orchestration; Concepts, use cases and requirements

TS 28.533: Management and orchestration; Architecture framework

TS 28.532: Management and orchestration; Generic management services.

TS 28.540: Management and orchestration; 5G Network Resource Model (NRM); Stage 1

TS 28.541: Management and orchestration; 5G Network Resource Model (NRM); Stage 2 and stage 3

TS 28.531: Management and orchestration; Provisioning

TS 28.545: Management and orchestration; Fault Supervision (FS)

TS 28.550: Management and orchestration; Performance assurance

TS 28.552: Management and orchestration; 5G performance measurements

TS 28.554: Management and orchestration; 5G End to end Key Performance Indicators (KPI)

1 Scope

The present document describes the management services for communication service assurance and specifies stage 2 and stage 3 for closed control loop communication service assurance solution that adjusts and optimizes the services provided by NG-RAN and 5GC.

2 References

The following documents contain provisions which, through reference in this text, constitute provisions of the present document.

- References are either specific (identified by date of publication, edition number, version number, etc.) or non-specific.
- For a specific reference, subsequent revisions do not apply.
- For a non-specific reference, the latest version applies. In the case of a reference to a 3GPP document (including a GSM document), a non-specific reference implicitly refers to the latest version of that document *in the same Release as the present document*.
- [1] 3GPP TR 21.905: "Vocabulary for 3GPP Specifications". ETSI GS ZSM 002 (V1.1.1) (2019-08): "Zero-touch network and Service Management (ZSM); [2] Reference Architecture". 3GPP TS 28.550: "Management and orchestration; Performance assurance". [3] 3GPP TS 28.545: "Management and orchestration; Fault Supervision (FS)". [4] [5] 3GPP TS 28.622: "Telecommunication management; Generic Network Resource Model (NRM) Integration Reference Point (IRP); Information Service (IS)". 3GPP TS 28.541: "Management and orchestration; 5G Network Resource Model (NRM); Stage 2 [6] and stage 3". 3GPP TS 28.532: "Management and orchestration; Generic management services". [7] [8] 3GPP TS 32.302: "Telecommunication management; Configuration Management (CM); Notification Integration Reference Point (IRP); Information Service (IS)". [9] 3GPP TS 28.531: "Management and orchestration; Provisioning". [10] 3GPP TS 32.160: "Management and orchestration; Management service template". 3GPP TS 29.520: "5G System; Network Data Analytics Services; Stage 3". [11] [12] 3GPP TS 28.552: "Management and orchestration; 5G performance measurements". 3GPP TS 28.554: "Management and orchestration; 5G end to end Key Performance Indicators [13] (KPI)". [14] 3GPP TS 28.625: "State Management Data Definition Integration Reference Point (IRP); Information Service (IS)". [15] ITU-T Recommendation X.731: "Information technology - Open Systems Interconnection -Systems Management: State management function". [16] 3GPP TS 28.623: "Telecommunication management; Generic Network Resource Model (NRM) Integration Reference Point (IRP); Solution Set (SS)".

3 Definitions of terms, symbols and abbreviations

3.1 Terms

For the purposes of the present document, the terms given in TR 21.905 [1] and the following apply. A term defined in the present document takes precedence over the definition of the same term, if any, in TR 21.905 [1].

3.2 Symbols

Void.

3.3 Abbreviations

For the purposes of the present document, the abbreviations given in TR 21.905 [1] and the following apply. An abbreviation defined in the present document takes precedence over the definition of the same abbreviation, if any, in TR 21.905 [1].

COSLA	Closed control loop SLS Assurance
CSC	Communication Service Customer
CSP	Communication Service Provider
IOC	Information Object Class
IS	Information Service
JSON	JavaScript Object Notation
YAML	YAML Ain't Markup Language
MDAS	Management Data Analytics Service
MDT	Minimization of Drive Tests
MnS	Management Service
NF	Network Function
NRM	Network Resource Model
NSSI	NetworkSlice Subnet Instance
NWDAF	NetWork Data Analytics Function
QoE	Quality of Experience
SLA	Service Level agreement
SLS	Service Level Specification

4 Communication service assurance service

4.1 Stage 2

4.1.1 Overview

Communication service assurance relies on a set of management services that together provide the CSP with the capability to assure the communication service as per agreement with a CSC (e.g. enterprise). The overall solution and information flows between management services and control steps [2] are shown in Figure 4.1.1.1.

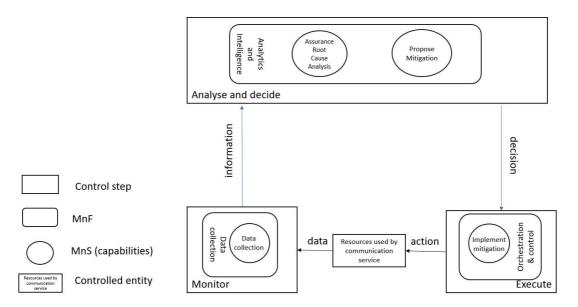


Figure 4.1.1.1: Overview of information flows

In Figure 4.1.1.1 the controlled entity represents the resources used by a communication service and the assurance of this communication service is provided by the loop between the different management services provided by the management system. The input to the loop is the data concerning the resources used by the communication service which is monitored by the control step Monitor and the output of the step " Analysis and Decide" may be a possible action from the control step "Execute", when for example the service experience degrades, the resources used by a communication service have to be adjusted. The data associated with the communication service is monitored by the management services for data collection, the management service provides information to the assurance root cause analysis management service and based on that information the assurance root cause analysis takes place followed by propose mitigation or suggestion to solve the problem. The mitigation or problem-solving suggestion is executed to bring the behaviour of the communication service within the requested boundaries of the metrics (SLS goals) that are controlled by the loop.

NOTE: The interface for interaction between the capabilities in the Analyse and decide step is not addressed in this document.

The management services available for the control steps for "Monitor" and "Analyse" as well as "Decide" are based on file transfer described in TS 28.550 [3], or data streaming described in TS 28.550 [3] and notifications described in TS 28.545 [4].

The information provided from the "Monitor" step to the "Analyse and Decide" step includes performance measurements (see TS 28.552 [12]), KPI's (see TS 28.554 [13]), performance threshold monitoring events and fault supervision events (see TS 28.532 [7]).

4.1.2 Model

4.1.2.1 Imported and associated information entities

4.1.2.1.1 Imported information entities and local labels

Label reference	Local label
TS 28.622 [5], IOC, Top	Тор

4.1.2.1.2 Associated information entities and local labels

Label reference	Local label
TS 28.622 [5], IOC, SubNetwork	SubNetwork
TS 28.541 [6], IOC, NetWorkSlice	NetworkSlice
TS 28.541 [6], IOC, NetWorkSliceSubnet	NetworkSliceSubnet
TS 28.622 [5], IOC, ManagedElement	ManagedElement
TS 28.623 [16], datatype, AttributeNameValuePairSet	AttributeNameValuePairSet
TS 28.541 [6], dataType, ServiceProfile	ServiceProfile
TS 28.541 [6], dataType, SliceProfile	SliceProfile
TS 28.541 [6], attribute, serviceProfileId	serviceProfileId
TS 28.541 [6], attribute, sliceProfileId	sliceProfileId
TS 28.623 [16], attribute, operationalState	operationalState
TS 28.623 [16], attribute, administrativeState	administrativeState

4.1.2.2 Class diagram

4.1.2.2.1 Relationships

This clause depicts the set of classes that encapsulates the information relevant for this MnS. This clause provides an overview of the relationships between relevant classes in UML.

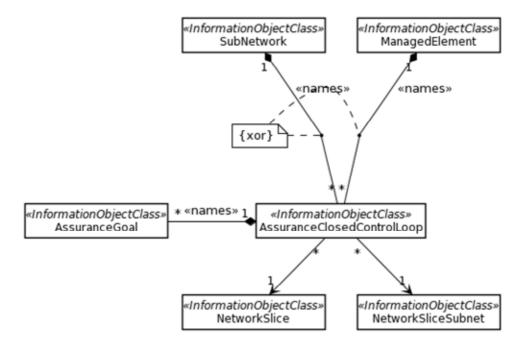


Figure 4.1.2.2.1.1: Assurance management NRM fragment

4.1.2.2.2 Inheritance

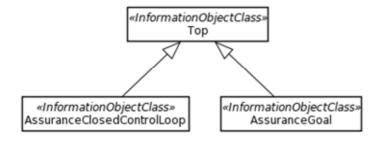


Figure 4.1.2.2.2.1: Assurance management inheritance relationships

4.1.2.3 Class definitions

4.1.2.3.1 AssuranceClosedControlLoop

4.1.2.3.1.1 Definition

This IOC represents assurance closed control loop, an assurance closed control loop monitors and adjusts the resources associated with a NetworkSlice or NetworkSliceSubnet in order to meet the objectives described by one or more assurance goals. The capabilities include:

-

- to report achievement of the goal fulfilment of an AssuranceClosedControlLoop
- state management of an AssuranceClosedControlLoop
- to keep track of the lifecycle of an AssuranceClosedControlLoop

A consumer can check the effectiveness of the assuranceClosedControlLoop by consulting the performance measurements [12] and KPI's [13] associated with the target and comparing values of the targets with the values of the characteristics related attributes reported by the performance assurance service.

4.1.2.3.1.2 Attributes

Attribute name	Support Qualifier	isReadable	isWritable	isInvariant	isNotifyable
operationalState	M	Т	F	F	Т
administrativeState	M	Т	T	F	Т
controlLoopLifeCyclePhase	M	Т	T	F	Т

4.1.2.3.1.3 Constraints

No constraints have been defined for this document.

4.1.2.3.1.4 Notifications

The common notifications defined in clause 4.1.2.5 are valid for this IOC, without exceptions or additions.

4.1.2.3.2 AssuranceGoal

4.1.2.3.2.1 Definition

This class represents the subset of attributes (typically characteristics attributes) from an SLS, i.e. a ServiceProfile or a SliceProfile, that are subject to assurance requirements. A single instance of AssuranceGoal represents a list of assurance targets. The assurance goal includes information about the time a goal should be observed and the status of the the goal fulfilment

NOTE: A NetworkSlice or NetworkSliceSubnet can support multiple instances of AssuranceGoal.

4.1.2.3.2.2 Attributes

Attribute name	Support Qualifier	isReadable	isWritable	isInvariant	isNotifyable
assuranceTargetList	M	Т	F	F	Т
sliceProfileId	CM	Т	Т	F	Т
serviceProfileId	CM	Т	Т	F	Т
observationTime	M	Т	Т	F	Т
AssuranceGoalStatusObserved	0	Т	F	F	Т
AssuranceGoalStatusPredicted	0	Т	F	F	Т
Attributes related to role					
networkSliceRef	CM	Т	Т	F	Т
networkSliceSubnetRef	CM	Т	Т	F	Т

.

4.1.2.3.2.3 Attribute constraints

Name	Definition
sliceProfileId	Condition: the AssuranceGoal applies to a NetworkSliceSubNet
serviceProfileId	Condition: the AssuranceGoal applies to a NetworkSlice
networkSliceSubnet	Condition: the AssuranceGoal applies to a NetworkSliceSubNet
networkSlice	Condition: the AssuranceGoal applies to a NetworkSlice

4.1.2.3.2.4 Notifications

The common notifications defined in subclause 4.1.2.5 are valid for this IOC, without exceptions or additions.

4.1.2.3.3 Void

4.1.2.3.4 Void

4.1.2.3.5 AssuranceTarget <<dataType>>

4.1.2.3.5.1 Definition

This data type represents a single attribute name-value-pair of which one or more are included in an AssuranceGoal.

4.1.2.3.5.2 Attributes

Attribute name	Support Qualifier	isReadable	isWritable	isInvariant	isNotifyable
assuranceTargetname-value-pair	М	Т	F	F	T

4.1.2.3.5.3 Attribute constraints

No constraints have been defined for this document.

4.1.2.3.5.4 Notifications

The common notifications defined in clause 4.1.2.5 are valid for the <<IOC>> using this <<dataType>> as one of its attributes, shall be applicable.

4.1.2.4 Attribute definitions

4.1.2.4.1 Attribute properties

The following table defines the properties of attributes that are specified in the present document.

Table 4.1.2.4.1.1

Attribute Name	Documentation and Allowed Values	Properties
controlLoopLifeCyclePh	It indicates the lifecycle phase of the	type: Enum
ase	AssuranceClosedControlLoop instance.	multiplicity: 1
	AllowedValues: Preparation, Commissioning,	isOrdered: N/A isUnique: N/A
	Operation and Decommissioning.	defaultValue: NULL
	operaneaa 2 eeeg.	isNullable: False
assuranceTargetName	The name of the attribute which is part of a name-	type: String
	value-pair in the AssuranceTargetList.	multiplicity: 1
	The assuranceTargetName shall be equal to the name of an attribute in the relevant ServiceProfile or	isOrdered: N/A isUnique: N/A
	SliceProfile. The relevant ServiceProfile or	defaultValue: None
	SliceProfile is identified by the attribute	isNullable: True
	serviceProfileId or sliceProfileId in the	
	AssuranceGoal.	
assuranceTargetValue	The value of the attribute which is part of a name-	type: String
	value-pair in the AssuranceTargetList	multiplicity: 1 isOrdered: N/A
		isUnique: N/A
		defaultValue: None
		isNullable: True
assuranceTargetList	This is an attribute containing a list of name-value- pairs that are part of an AssuranceTargetList	type: Attribute name/value pair
	pans marate part of all Assurance largethist	multiplicity: 1*
		isOrdered: N/A
		isUnique: N/A
		defaultValue: None isNullable: True
observationTime	It indicates the time duration over which an	type: Integer
	AssuranceGoal is observed.	multiplicity: 1
	The observation time is expressed in seconds.	isOrdered: N/A
		isUnique: N/A defaultValue: None
		isNullable: False
operationalState	It indicates the operational state of the assurance	type: ENUM
	control loop. It describes whether the resource is	multiplicity: 1
	physically installed and working.	isOrdered: N/A isUnique: N/A
	allowedValues: "ENABLED", "DISABLED".	defaultValue: Disabled
	The meaning of these values is as defined in 3GPP	allowedValues: N/A
	TS 28.625 [14] and ITU-T X.731 [15].	isNullable: False
administrativeState	It indicates the administrative state of the assurance	type: ENUM
administrativestate	control loop. It describes the permission to use or	multiplicity: 1
	prohibition against using the instance, imposed	isOrdered: N/A
	through the OAM services.	isUnique: N/A
	allowedValues: "LOCKED", "UNLOCKED",	defaultValue: Locked allowedValues: N/A
	The meaning of these values is as defined in 3GPP	isNullable: False
	TS 28.625 [14] and ITU-T X.731 [15].	
assuranceGoalStatusObs	It holds the status of the observed goal fulfilment to	type: ENUM
erved	the assuranceGoal	multiplicity: 1 isOrdered: N/A
	allowed\/aluggy "FLILER LED" "NOT FLILER LED	isUnique: N/A
	allowedValues: "FULFILLED", "NOT_FULFILLED	defaultValue: None
		isNullable: False
assuranceGoalStatusPre dicted	It holds the status of the predicted future goal	type: ENUM multiplicity: 1
arcted	fulfilment to the assuranceGoal	isOrdered: N/A
	allowedValues: "FULFILLED", "NOT_FULFILLED"	isUnique: N/A
		defaultValue: None
networkSliceRef	It holds the reference to the NetworkSlice	isNullable: False type: Dn
ITECMOTYBITCEKET	instance subject to assurance requirements	multiplicity: 1
	instance subject to assurance requirements	isOrdered: N/A
		isUnique: N/A
		defaultValue: None isNullable: False
		เอเงนแสมเษ. ศิสเรีย

networkSliceSubnetRef	It holds the reference to the NetworkSliceSubnet instance subject to assurance requirements	type: Dn multiplicity: 1 isOrdered: N/A isUnique: N/A defaultValue: None isNullable: False
operationalState	It indicates the operational state of the AssuranceClosedControlLoop instance. It describes whether the resource is installed and partially or fully operable (Enabled) or the resource is not installed or not operable (Disabled). Allowed values; Enabled/Disabled allowedValues: "ENABLED", "DISABLED". The meaning of these values is as defined in 3GPP TS 28.625 [14] and ITU-T X.731 [15].	type: ENUM multiplicity: 1 isOrdered: N/A isUnique: N/A defaultValue: Disabled allowedValues: Enabled, Disabled isNullable: False
administrativeState	It indicates the administrative state of the AssuranceClosedControlLoop instance. It describes the permission to use or the prohibition against using the AssuranceClosedControlLoop instance. The administrative state is set by the MnS consumer. Allowed values; Locked/Unlocked allowedValues: "LOCKED", "UNLOCKED". The meaning of these values is as defined in 3GPP TS 28.625 [14] and ITU-T X.731 [15].	type: ENUM multiplicity: 1 isOrdered: N/A isUnique: N/A defaultValue: Locked allowedValues: Locked, Unlocked isNullable: False
NOTE 1: Void NOTE 2: Void		

4.1.2.4.2 Constraints

No constraints have been identified for this document.

4.1.2.4.3 Notifications

This subclause presents a list of notifications, defined in [7], that provisioning management service consumer can receive. The notification parameter objectClass/objectInstance, defined in [10], would capture the DN of an instance of an IOC defined in the present document.

4.1.2.5 Common notifications

4.1.2.5.1 Alarm notifications

This clause presents a list of notifications, defined in TS 28.532 [7], that an MnS consumer may receive. The notification header attribute objectClass/objectInstance, defined in TS 32.302 [8], shall capture the DN of an instance of a class defined in the present document.

Name	Qualifier	Notes
notifyNewAlarm	M	
notifyClearedAlarm	M	
notifyAckStateChanged	М	
notifyAlarmListRebuilt	M	
notifyChangedAlarm	0	
notifyCorrelatedNotificationChanged	0	
notifyChangedAlarmGeneral	0	
notifyComments	0	
notifyPotentialFaultyAlarmList	0	

4.1.2.5.2 Configuration notifications

This clause presents a list of notifications, defined in TS 28.532 [7], that an MnS consumer may receive. The notification header attribute objectClass/objectInstance, defined in TS 32.302 [8], shall capture the DN of an instance of a class defined in the present document.

Name	Qualifier	Notes
notifyMOICreation	0	
notifyMOIDeletion	0	
notifyMOIAttributeValueChanges	0	
notifyEvent	0	

4.1.3 Procedures

4.1.3.1 SLS Assurance Procedure

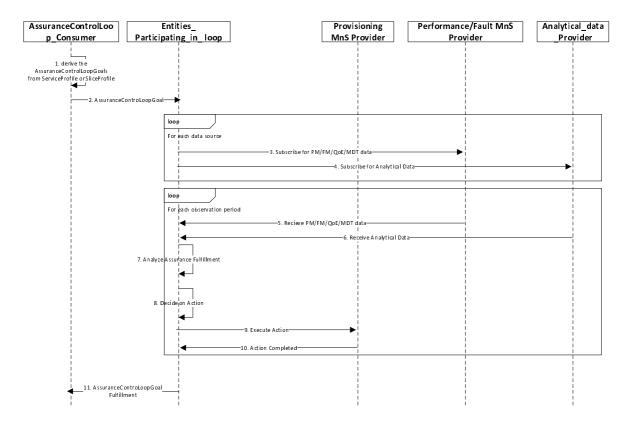


Figure 4.1.3.1.1 SLS assurance procedure

- $1.\ Assurance Control Loop_consumer\ derives\ Assurance Control LoopGoal\ from\ the\ Service Profile\ or\ Slice Profile\ .$
- 2. AssuranceControlLoop_consumer provides the AssuranceControlLoopGoal to Entities_Participating_in_loop by utilizing the provision management services defined in as defined in clause 11.1.1.3 of TS 28.532 [7].
- NOTE 1: In case the Entities_Participating_in_loop represents CrossDomain_Entities_Participating_in_loop, the AssuranceControlLoopGoal is the attribute(s) of the ServiceProfile. In case the Entities_Participating_in_loop represents Domain_Entities_Participating_in_loop, the AssuranceControlLoopGoal is the attribute(s) of the SliceProfile.
- 3. Entities_Participating_in_loop subscribes the related performance data (e.g., the packet delay related measurements), fault data, QoE data (e.g., buffer level) and MDT data from respective sources by utilizing the Operation establishStreamingConnection as defined in clause 6.2.1 of TS 28.550 [3].

- 4. Entities_Participating_in_loop, optionally, subscribes the related analytical data from MDAS or network functions, e.g., NWDAF. In case of NWDAF as a provider, Nnwdaf_EventsSubscription Service as defined in clause 4.2 of TS 29.520 [11] is used.
- 5. Entities_Participating_in_loop collects the related performance, fault, QoE and MDT data (e.g., the packet delay related measurements), fault data, QoE data (e.g., buffer level) and MDT data from respective sources by utilizing the Operation establishStreamingConnection as defined in clause 6.2.1 of TS 28.550 [3].
- 6. Entities_Participating_in_loop, optionally, collects the related analytical data from MDAS or network functions, e.g., NWDAF. In case of NWDAF as a provider, Nnwdaf_EventsSubscription Service as defined in clause 4.2 of TS 29.520 [11] is used.
- 7. Entities Participating in loop assesses if the AssuranceControlLoopGoal has been fulfilled.
- 8. Entities_Participating_in_loop assesses if and which action to take in case the AssuranceControlLoopGoal has not been fulfilled.
- 9. As per the mitigation action (e.g., scale out) resources are changed, the generic provisioning management service as defined in clause 11.1 of TS 28.532 [7] is utilized for the same.
- 10. Action completed.
- NOTE 2: The Entities_Participating_in_loop continues to monitor and analyse the performance and perform the adjustment until the attribute(s) of SliceProfile is assured.
- 11. AssuranceControlLoop_consumer receives the confirmation of assurance fulfilment from Entities_Participating_in_loop by utilizing the provision management services defined in clause 11.1.1.3 of TS 28.532 [7].

4.2 Stage 3

4.2.1 Solution Set (SS) for JSON/YAML

The JSON/YAML solution set is documented in clause B.2.

Annex A (informative): Control loop deployed in different layers

A.1 Introduction

This example gives a high-level view of control loops deployed in different layers, which consists of control loop in communication service layer, control loop in network slice layer, control loop in network slice subnet layer and control loop in NF layer, as described as Figure A.1.1, where the analytic could be leverage MDAS, and different control loops can provide input (interact with) to other control loops (in the same layer or different layers) and obtain the output from other control loops (in the same layer or different layers).

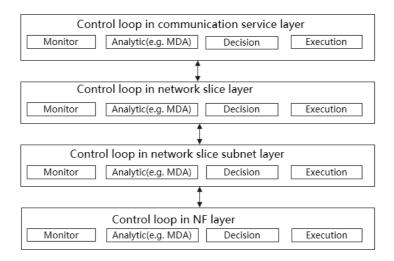


Figure A.1.1: Control loop in different layers

A.2 Control loop in communication service layer

SLA/SLS requirements provided from CSC are translated into serviceProfile, which represents the requirements for communication service assurance to the CSP. Coordination between control loop in communication service layer and control loop in network slice layer is needed to calculate the communication service requirements and to assure the communication service SLA/SLS requirements.

When the communication service is active, network slice performance is monitored and analysed for the communication service according to end user service experiences.

If service degradation occurs or it is predicted, the 3GPP management system could take actions, i.e. the allocated resources are scaled up or the SLS is adjusted based on pre-agreement/interaction between CSP and CSC.

A.3 Control loop in network slice layer

After receiving SLA/SLS requirements from service profile and completing the network slice provisioning, the network slice performance (e.g. KPI, QoE) are monitored and reported. Compared to the SLA/SLS requirements from service profile, when network slice performance is not met, the 3GPP management system identifies the root cause and may reconfigure the resources according to analytical report from MDAS producer. The network slice resources are also modified accordantly in case the network slice performance requirement needs to be changed based on communication service requirement adjustment.

A.4 Control loop in network slice subnet layer

After decomposing service profile to slice profile, the performance requirements for each network slice subnet are obtained. The 3GPP management system could have the capability of service observation (e.g., the supervision to the NSSI) based on MDAS. Based on such observation and comparison with initial subnet performance requirements, management actions on the NSSI might be performed if NSSI performance requirements fulfillment indicates a problem. Another possible scenario is that, when the NSSI performance requirement is changed because of the network slice modification management action, the NSSI resources might be also reconfigured.

A.5 Control loop in NF layer

NOTE: The control loop in NF layer is not addressed in the present document.

Annex B (normative): OpenAPI definition of the COSLA NRM

B.1 General

This annex contains the OpenAPI definition of the COSLA NRM in YAML format.

The Information Service (IS) of the COSLA NRM is defined in clause 4.

Mapping rules to produce the OpenAPI definition based on the IS are defined in TS 32.160 [10].

B.2 Solution Set (SS) definitions

B.2.1 OpenAPI document "coslaNrm.yml"

```
openapi: 3.0.2
info:
 title: coslaNrm
 version: 16.4.0
 description:
   OAS 3.0.1 specification of the Cosla NRM
   © 2020, 3GPP Organizational Partners (ARIB, ATIS, CCSA, ETSI, TSDSI, TTA, TTC).
   All rights reserved.
externalDocs:
 description: 3GPP TS 28.536 V16.4.0; 5G NRM, Slice NRM
 url: http://www.3gpp.org/ftp/Specs/archive/28_series/28.536/
paths: {}
components:
 schemas:
#----- Type definitions ------
   ControlLoopLifeCyclePhase:
        - type: string
         enum:
           - PREPARATION
           - COMMISSIONING
           - OPERATION
           - DECOMMISSIONING
   ObservationTime:
     type: integer
   AssuranceGoalStatusObserved:
     type: string
     enum:
       - FULFILLED
        - NOT_FULFILLED
   AssuranceGoalStatusPredicted:
     type: string
      enum:
        - FULFILLED
       - NOT_FULFILLED
   AssuranceTarget:
      type: array
      items:
        $ref: 'comDefs.yaml#/components/schemas/AttributeNameValuePairSet'
   AssuranceTargetList:
```

```
type: array
            items:
                 $ref: '#/components/schemas/AssuranceTarget'
#----- Definition of concrete IOCs ------
       SubNetwork-Single:
            allOf:
                - $ref: 'genericNrm.yaml#/components/schemas/Top'
                - type: object
                   properties:
                       attributes:
                           allOf:
                                 - $ref: 'genericNrm.yaml#/components/schemas/SubNetwork-Attr'
                - $ref: 'genericNrm.yaml#/components/schemas/SubNetwork-ncO'
                - type: object
                   properties:
                       AssuranceClosedControlLoop:
                           $ref: '#/components/schemas/AssuranceClosedControlLoop-Multiple'
       ManagedElement-Single:
           allOf:
                - $ref: 'genericNrm.yaml#/components/schemas/Top'
                - type: object
                   properties:
                       attributes:
                               - $ref: 'genericNrm.yaml#/components/schemas/ManagedElement-Attr'
                - $ref: 'genericNrm.yaml#/components/schemas/ManagedElement-ncO'
                - type: object
                   properties:
                       AssuranceClosedControlLoop:
                           \verb| fref: | \#/components/schemas/AssuranceClosedControlLoop-Multiple| | #/components/schemas/AssuranceClosedControlLoop-Multiple| | #/components/schemas/schemas/schemas/schemas/schemas/schemas/schemas/schemas/schemas/schemas/schemas/schemas/schemas/schemas/schemas/schemas/schemas/schemas/schemas/schemas/schemas/schemas/schemas/schemas/schemas/schemas/schemas/schemas/schemas/schemas/schemas/schemas/schemas/schemas/schemas/schemas/schemas/schemas/schemas/schemas/schemas/schemas/schemas/schemas/schemas/schemas/schemas/schemas/schemas/schemas/schemas/schemas/schemas/schemas/schemas/schemas/schemas/schemas/schemas/schemas/schemas/schemas/schemas/schemas/schemas/schemas/schemas/schemas/schemas/schemas/schemas/schemas/schemas/schemas/schemas/schemas/schemas/schemas/schemas/schemas/schemas/schemas/schemas/schemas/schemas/schemas/schemas/schemas/schemas/schemas/schemas/schemas/schemas/schemas/schemas/schemas/schemas/schemas/schemas/schemas/schemas/schemas/schemas/schemas/schemas/schemas/schemas/schemas/schemas/schemas/schemas/schemas/schemas/schemas/schemas/schemas/schemas/schemas/schemas/schemas/schemas/schemas/schemas/schemas/schemas/schemas/schemas/schemas/schemas/schemas/schemas/schemas/sche
       AssuranceClosedControlLoop-Single:
                - $ref: 'genericNrm.yaml#/components/schemas/Top'
                - type: object
                   properties:
                       attributes:
                           type: object
                                   properties:
                                       operationalState:
                                           $ref: comDefs.yaml'#/components/schemas/OperationalState'
                                       administrativeState:
                                           $ref: comDefs.yaml'#/components/schemas/AdministrativeState'
                                       controlLoopLifeCyclePhase:
                                           $ref: '#/components/schemas/ControlLoopLifeCyclePhase'
                       AssuranceGoal:
                           $ref: '#/components/schemas/ AssuranceClosedControlLoop-Multiple'
       AssuranceGoal-Single:
                - - $ref: 'genericNrm.yaml#/components/schemas/Top'
                - type: object
                   properties:
                       attributes:
                           allOf:
                               - type: object
                                   properties:
                                       observationTime:
                                           $ref: '#/components/schemas/ObservationTime'
                                       assuranceTargetList:
                                           $ref: '#/components/schemas/AssuranceTargetList'
                                       assuranceGoalStatusObserved:
                                          $ref: '#/components/schemas/AssuranceGoalStatusObserved'
                                       assuranceGoalStatusPredicted:
                                           $ref: '#/components/schemas/AssuranceGoalStatusPredicted'
                                       serviceProfileId:
                                           $ref: 'sliceNrm.yaml#/components/schemas/ServiceProfileId'
                                       sliceProfileId:
                                           $ref: 'sliceNrm.yaml#/components/schemas/SliceProfileId'
                                       networkSliceRef:
                                           $ref: 'genericNrm.yaml#/components/schemas/Dn'
                                       networkSliceSubnetRef:
                                           $ref: 'genericNrm.yaml#/components/schemas/Dn'
```

Annex C (normative): AssuranceClosedControlLoop state management

An AssuranceClosedControlLoop is a logical object in the management system that represents complex interaction between the assurance information and configuration information of a grouping of resources. At any time, the management system needs to know the state of an AssuranceClosedControlLoop.

The ITU-T X.731 [15], to which [14] refers, has defined the inter-relation between the administrative state and operational state of systems in general. Figure X.1 shows the state diagram of an AssuranceClosedControlLoop, where the number in the Figure identify the state changes. The explanations for the state changes are described in Table C.1.

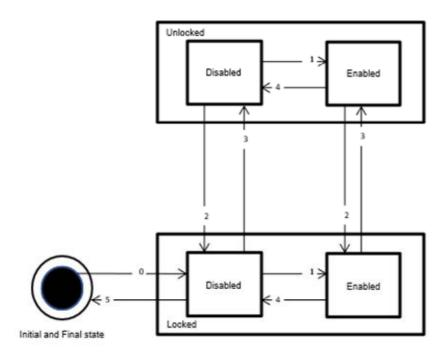


Figure C.1: AssuranceClosedControlLoop state diagram

In an AssuranceClosedControlLoop deployment scenario, the interactions between various management services allow the reconfiguration of the resources controlled by the AssuranceClosedControlLoop based on predefined goal(s). The interactions specified under the column "The state transition events and actions" of Table C.1 shall be present for the state transition.

Table C.1: The AssuranceClosedControlLoop state transition table

Trigger number	The state transition events and actions	State
0	The Assurance MnS producer responds positively to the "create ACCL" message, the ACCL is created and the state is set to Locked	Locked & Disabled
1	The Assurance MnS producer has assurance goals to fulfil and starts or resumes operation by setting the operational state to Enabled	Locked & Enabled
2	The Assurance MnS consumer suspends operation of the ACCL by setting the adminstrative state to Locked	Locked (Enabled or Disabled)
3	The Assurance MnS consumer resumes operation of the ACCL by setting the administrative state to Unlocked.	Unlocked

		(Enabled or Disabled)
4	The Assurance MnS producer does not have any assurance goals to fulfil and suspends operation by setting the operational state to Disabled	Disabled (Locked or Unlocked)
5	The Assurance MnS producer responds positively to the "delete ACCL" message, the ACCL is deleted, and the state is set to NULL (the Initial and Final state)	NULL

NOTE: The trigger numbers in the first column represent the state changes in Figure C.1

Annex D (informative): Change history

	Change history						
Date	Meeting	TDoc	CR	Rev	Cat	Subject/Comment	New
							version
2020-07	SA#88e					Upgrade to change control version	16.0.0
2020-09	SA#89e	SP-200749	0001	-	F	Update control loop deployed in different layers with SLA	16.1.0
						decomposition	
2020-09	SA#89e	SP-200750	0004	-	F	Add references to clause 4.1.2.3	16.1.0
2020-09	SA#89e	SP-200750	0005	-	F	Correct title and add references in clause 4.1.1	16.1.0
2020-09	SA#89e	SP-200750	0006	-	F	Remove Editor's Note in clause 4.1.1	16.1.0
2020-09	SA#89e	SP-200750	0007	-	F	Replace Editors Note in clause Annex A.5 with a Note	16.1.0
2020-09	SA#89e	SP-200750	0003	-	F	Add abbreviations to clause 3.3	16.1.0
2020-12	SA#90e	SP-201050	8000	-	F	Update references to other specifications	16.2.0
2020-12	SA#90e	SP-201056	0011	-	F	Update and make closed control loop term consistent	16.2.0
2020-12	SA#90e	SP-201056	0013	-	F	Add Annex on state management	16.2.0
2020-12	SA#90e	SP-201056	0016	-	F	Implement Assurance Closed Loop model changes	16.2.0
2020-12	SA#90e					Correction in history table of SP numbers	16.2.1

History

	Document history				
V16.0.0	July 2020	Publication			
V16.1.0	November 2020	Publication			
V16.2.1	January 2021	Publication			