ETSI TS 128 531 V17.8.0 (2023-07)



5G; Management and orchestration; Provisioning (3GPP TS 28.531 version 17.8.0 Release 17)



Reference RTS/TSGS-0528531vh80

Keywords

5G

ETSI

650 Route des Lucioles F-06921 Sophia Antipolis Cedex - FRANCE

Tel.: +33 4 92 94 42 00 Fax: +33 4 93 65 47 16

Siret N° 348 623 562 00017 - APE 7112B Association à but non lucratif enregistrée à la Sous-Préfecture de Grasse (06) N° w061004871

Important notice

The present document can be downloaded from: <u>https://www.etsi.org/standards-search</u>

The present document may be made available in electronic versions and/or in print. The content of any electronic and/or print versions of the present document shall not be modified without the prior written authorization of ETSI. In case of any existing or perceived difference in contents between such versions and/or in print, the prevailing version of an ETSI deliverable is the one made publicly available in PDF format at www.etsi.org/deliver.

Users of the present document should be aware that the document may be subject to revision or change of status. Information on the current status of this and other ETSI documents is available at <u>https://portal.etsi.org/TB/ETSIDeliverableStatus.aspx</u>

If you find errors in the present document, please send your comment to one of the following services: https://portal.etsi.org/People/CommiteeSupportStaff.aspx

If you find a security vulnerability in the present document, please report it through our Coordinated Vulnerability Disclosure Program: https://www.etsi.org/standards/coordinated-vulnerability-disclosure

Notice of disclaimer & limitation of liability

The information provided in the present deliverable is directed solely to professionals who have the appropriate degree of experience to understand and interpret its content in accordance with generally accepted engineering or other professional standard and applicable regulations.

No recommendation as to products and services or vendors is made or should be implied.

No representation or warranty is made that this deliverable is technically accurate or sufficient or conforms to any law and/or governmental rule and/or regulation and further, no representation or warranty is made of merchantability or fitness for any particular purpose or against infringement of intellectual property rights.

In no event shall ETSI be held liable for loss of profits or any other incidental or consequential damages.

Any software contained in this deliverable is provided "AS IS" with no warranties, express or implied, including but not limited to, the warranties of merchantability, fitness for a particular purpose and non-infringement of intellectual property rights and ETSI shall not be held liable in any event for any damages whatsoever (including, without limitation, damages for loss of profits, business interruption, loss of information, or any other pecuniary loss) arising out of or related to the use of or inability to use the software.

Copyright Notification

No part may be reproduced or utilized in any form or by any means, electronic or mechanical, including photocopying and microfilm except as authorized by written permission of ETSI.

The content of the PDF version shall not be modified without the written authorization of ETSI. The copyright and the foregoing restriction extend to reproduction in all media.

> © ETSI 2023. All rights reserved.

Intellectual Property Rights

Essential patents

IPRs essential or potentially essential to normative deliverables may have been declared to ETSI. The declarations pertaining to these essential IPRs, if any, are publicly available for **ETSI members and non-members**, and can be found in ETSI SR 000 314: "Intellectual Property Rights (IPRs); Essential, or potentially Essential, IPRs notified to ETSI in respect of ETSI standards", which is available from the ETSI Secretariat. Latest updates are available on the ETSI Web server (https://ipr.etsi.org/).

Pursuant to the ETSI Directives including the ETSI IPR Policy, no investigation regarding the essentiality of IPRs, including IPR searches, has been carried out by ETSI. No guarantee can be given as to the existence of other IPRs not referenced in ETSI SR 000 314 (or the updates on the ETSI Web server) which are, or may be, or may become, essential to the present document.

Trademarks

The present document may include trademarks and/or tradenames which are asserted and/or registered by their owners. ETSI claims no ownership of these except for any which are indicated as being the property of ETSI, and conveys no right to use or reproduce any trademark and/or tradename. Mention of those trademarks in the present document does not constitute an endorsement by ETSI of products, services or organizations associated with those trademarks.

DECTTM, **PLUGTESTSTM**, **UMTSTM** and the ETSI logo are trademarks of ETSI registered for the benefit of its Members. **3GPPTM** and **LTETM** are trademarks of ETSI registered for the benefit of its Members and of the 3GPP Organizational Partners. **oneM2MTM** logo is a trademark of ETSI registered for the benefit of its Members and of the oneM2M Partners. **GSM**[®] and the GSM logo are trademarks registered and owned by the GSM Association.

Legal Notice

This Technical Specification (TS) has been produced by ETSI 3rd Generation Partnership Project (3GPP).

The present document may refer to technical specifications or reports using their 3GPP identities. These shall be interpreted as being references to the corresponding ETSI deliverables.

The cross reference between 3GPP and ETSI identities can be found under https://webapp.etsi.org/key/queryform.asp.

Modal verbs terminology

In the present document "shall", "shall not", "should", "should not", "may", "need not", "will", "will not", "can" and "cannot" are to be interpreted as described in clause 3.2 of the <u>ETSI Drafting Rules</u> (Verbal forms for the expression of provisions).

"must" and "must not" are NOT allowed in ETSI deliverables except when used in direct citation.

ETSI TS 128 531 V17.8.0 (2023-07)

Contents

Intelle	ectual Property Rights	2
Legal	Notice	2
Moda	l verbs terminology	2
Forew	/ord	6
1	Scope	7
2	References	7
3	Definitions and abbreviations	7
3.1	Definitions	
3.2	Abbreviations	8
4	General	8
4.1	Overview	8
4.2	Configuration information for the constituents of an NSI	
4.3	General information for network slice instance	
4.4	General information for network slice subnet instance	
4.5	Void	
4.6	Void	
5	Specification level requirements	
5.1	Use cases	
5.1.1	Network slice instance allocation	
5.1.2	Network slice subnet instance allocation	
5.1.3	Network slice instance deallocation	
5.1.4	Network slice subnet instance deallocation	
5.1.5	Obtaining network slice subnet instance information	
5.1.6	Network slice feasibility check	
5.1.7	Network slice instance activation	
5.1.8	Network slice instance deactivation	
5.1.9	Network slice instance modification	
5.1.10		
5.1.11	Network slice subnet instance deactivation	
5.1.12	Network slice subnet instance modification	
5.1.13 5.1.14	Network slice subnet configuration Obtaining network slice management data	
5.1.14	Void	
5.1.15	Void	
5.1.17	Creation of a 3GPP NF	
5.1.18	Configuration of a 3GPP NF instance	
5.1.19		
5.1.20		
5.1.21	Network slice subnet feasibility check	
5.1.22	Void	
5.1.23	Network slice subnet management with assigned priority	
5.1.24	8 · · · · · · · · · · · · · · · · · · ·	
5.1.25	Void	
5.1.26		
5.2	Requirements	
5.2.1	Requirements for network slice provisioning service	
5.2.2	Requirements for network slice subnet provisioning service	
5.2.3	Requirements for NF provisioning service	
5.2.4	Requirements for sub-network provisioning service	
6	Management services for provisioning of networks and network slicing	35
6.1	Management services for network slice provisioning	
6.2	Management services for network slice subnet provisioning	

6.3	Management services for network function provisioning	
6.4	Management services for network and sub-network provisioning	
6.5.	Operations of provisioning	
6.5.1	AllocateNsi operation	
6.5.1.1	Description	
6.5.1.2	Input parameters	
6.5.1.3	Output parameters	
6.5.2	AllocateNssi operation	
6.5.2.1	Description	
6.5.2.2	Input parameters	
6.5.2.3	Output parameters	
6.5.3	DeallocateNsi operation	41
6.5.3.1	Description	
6.5.3.2	Input parameters	
6.5.3.3	Output parameters	
6.5.4	DeallocateNssi operation	
6.5.4.1	Description	
6.5.4.2	Input parameters	
6.5.4.3	Output parameters	
6.5.5	AllocateNetwork operation	
6.5.5.1	Description	
6.5.5.2	Input parameters	
6.5.5.3	Output parameters	
7 P	rovisioning procedures of networks and network slicing	
7.1	General	
7.2	Procedure of Network Slice Instance Allocation	
7.3	Procedure of Network Slice Subnet Instance Allocation	
7.4	Procedure of Network Slice Instance Deallocation	
7.5	Procedure of network slice subnet instance deallocation	
7.6	Procedure of Network Slice Instance Modification	49
7.7	Procedure of Network Slice Subnet Instance Modification	
7.8	Procedure of Obtaining Network Slice Subnet Management Service Producer Capability	
7.8.1	Introduction	
7.8.2	Querying Network Slice Subnet Capability Information	
7.8.3	Void	
7.9	Procedure of TN coordination supporting network slicing	
7.9.1	Introduction	
7.9.2	Interaction with NFVO as TN Manager	
7.10	Procedure of NF instance creation	
7.11	Procedure of NF instance modification	
7.12	Procedure of NF instance deletion	
7.13	Procedure of feasibility check and reservation of NSI	
7.14	Procedure of feasibility check and reservation of network slice subnet	
7.15	Void	
7.16	Procedure of allocating network with or without slicing for communication services	
7.17	Procedure of management interaction with NFV MANO for network service priority	60
8 V	/oid	61
9 R	ESTful HTTP-based solution set of provisioning	62
9.1	Network slice provisioning management service	62
9.1.1	Mapping of operations	62
9.1.1.1	Introduction	62
9.1.1.2	Operation allocateNsi	62
9.1.1.3	Operation deallocateNsi	
9.1.2	Resources	
9.1.2.1	Resource definitions	
9.1.2.1.1		
9.2	Network slice subnet provisioning management service	
9.2.1	Mapping of operations	
9.2.1.1	Introduction	

9.2.1.2	Operation al	locateNssi	65
9.2.1.3	Operation de	allocateNssi	66
9.2.2			
9.2.2.1		nitions	
9.2.2.1.1	Resource	"/SliceProfile	66
Annex A	(informative):	A network slice journey example	68
Annex B	(informative):	General information for network slice related identifiers	71
Annex C	(informative):	Change history	72
History			75

Foreword

This Technical Specification has been produced by the 3rd Generation Partnership Project (3GPP).

The contents of the present document are subject to continuing work within the TSG and may change following formal TSG approval. Should the TSG modify the contents of the present document, it will be re-released by the TSG with an identifying change of release date and an increase in version number as follows:

Version x.y.z

where:

- x the first digit:
 - 1 presented to TSG for information;
 - 2 presented to TSG for approval;
 - 3 or greater indicates TSG approved document under change control.
- y the second digit is incremented for all changes of substance, i.e. technical enhancements, corrections, updates, etc.
- z the third digit is incremented when editorial only changes have been incorporated in the document.

1 Scope

The present document specifies use cases, requirements, management services and procedures for provisioning of 5G networks.

2 References

The following documents contain provisions which, through reference in this text, constitute provisions of the present document.

- References are either specific (identified by date of publication, edition number, version number, etc.) or non-specific.
- For a specific reference, subsequent revisions do not apply.
- For a non-specific reference, the latest version applies. In the case of a reference to a 3GPP document (including a GSM document), a non-specific reference implicitly refers to the latest version of that document *in the same Release as the present document*.
- [1] 3GPP TR 21.905: "Vocabulary for 3GPP Specifications".
- [2] 3GPP TS 28.525: "Telecommunication management; Life Cycle Management (LCM) for mobile networks that include virtualized network functions; Requirements".
- [3] ETSI GS NFV-IFA 013 (V2.4.1) (2018-02): "Network Function Virtualisation (NFV); Release 2; Management and Orchestration; Os-Ma-nfvo reference point - Interface and Information Model Specification".
- [4] 3GPP TS 28.530: "Management and orchestration; Concepts, use cases and requirements".
- [5] 3GPP TS 22.261 "Service requirements for next generation new services and markets".
- [6] 3GPP TS 28.541: "Management and orchestration; 5G Network Resource Model (NRM); Stage 2 and stage 3".
- [7] 3GPP TS 28.526: "Life Cycle Management (LCM) for mobile networks that include virtualized network functions; Procedures".
- [8] 3GPP TS 28.532: "Management and orchestration; Generic management services".
- [9] GSMA NG.116 Generic Network Slice Template v1.0 (2019-05-23) https://www.gsma.com/newsroom/wp-content/uploads//NG.116-v1.0-4.pdf.
- [10] 3GPP TS 23.501: "Technical Specification Group Services and System Aspects;System Architecture for the 5G System;Stage 2".
- [11] 3GPP TS 38.300: "Technical Specification Group Radio Access Network;NR; NR and NG-RAN Overall Description;Stage 2".
- [12] ETSI GS NFV-IFA 014 (V4.2.1) (2021-05): "Network Function Virtualisation (NFV); Release 4; Management and Orchestration; Network Service Templates Specification".

3 Definitions and abbreviations

3.1 Definitions

For the purposes of the present document, the terms and definitions given in TR 21.905 [1], TS 28.530 [4] and the following apply. A term defined in the present document takes precedence over the definition of the same term, if any, in TR 21.905 [1] and TS 28.530 [4].

3.2 Abbreviations

For the purposes of the present document, the abbreviations given in TR 21.905 [1], TS 28.530 [4] and the following apply. An abbreviation defined in the present document takes precedence over the definition of the same abbreviation, if any, in TR 21.905 [1].

5GAA	5G Automative Association
5G-ACIA	5G Association for Connected Industries and Automation
5GC	5G Core Network
AMF	Access and Mobility Management Function
CSC	Communication Service Customer
CSP	Communication Service Provider
СР	Control Plane
GST	Generic Slice Template
IOC	Information Object Class
MANO	Management and Orchestration
MnS	Management Service
NEST	Network Slice Type
NF	Network Function
NFV	Network Functions Virtualisation
NRM	Network Resource Model
NSaaS	Network Slice as a Service
NSC	Network Slice Customer
NSI	Network Slice Instance
NSP	Network Slice Provider
NSSI	Network Slice Subnet Instance
P-NEST	Private NEST
S-NEST	Standardized NEST
TN	Transport Network
VNF	Virtualized Network Function
UP	User Plane

4 General

4.1 Overview

A 5G system consists of a 5G Access Network (AN), and a 5G Core Network (5GC). Network slicing is one of the key 5G features.

The management aspects of a Network Slice Instance (NSI) are described by the four phases shown in Figure 4.3.1.1 of TS 28.530 [4].

The provisioning of network slicing includes the four phases which are preparation, commissioning, operation and decommissioning:

- In the preparation phase the NSI does not exist. The preparation phase includes network slice design, onboarding, evaluation of the network slice requirements, preparing the network environment and other necessary preparations required to be done before the creation of an NSI.
- During the NSI lifecycle stage which include commissioning phase, operation phase and decommissioning phase, the NSI provisioning operations include:
 - Create an NSI;
 - Activate an NSI;
 - Deactivate an NSI;

- Modify an NSI;
- Terminate an NSI.

The operations of the provisioning of an NSI occurs during different phases of a NSI:

- a) During the commissioning phase:
 - Create an NSI.

During NSI creation all resources to the NSI have been created and configured to satisfy the network slice requirements. NSI creation may trigger NSSI(s) creation or using existing NSSI(s) and setting up the corresponding associations.

- b) During the operation phase:
 - Activate an NSI;
 - Modify an NSI;
 - Deactivate an NSI.

NSI activation includes any actions that make the NSI active to provide communication services. NSI activation may trigger NSSI activation.

NSI modification in operation phase could map to several workflows, e.g. changes of NSI capacity, changes of NSI topology, NSI reconfiguration. NSI modification can be triggered by receiving new network slice related requirements, new communication service requirements, or the result of NSI supervision automatically. NSI modification may trigger NSSI modification.

The NSI deactivation operation may be needed before NSI modification operation and the NSI activation operation may be needed after the NSI modification operation. NSI deactivation includes any actions that make the NSI inactive and not providing any communication services. NSI deactivation trigger NSSI deactivation to deactivate constituent NSSI(s) which is not used by other NSI(s). Operator may decide to keep the NSI without termination after deactivation and reactivate it when receives new communication service request.

- c) During the decommissioning phase:
 - Terminate an NSI.

NSI termination step includes any action that make the NSI does not exist anymore and release resources that are not used by other NSI(s). NSI termination may trigger NSSI termination to terminate constituent NSSI(s) which is not used by other NSI(s).

Similarly, provisioning for network slice subnet instance includes the following operations:

- Create an NSSI;
- Activate an NSSI and associate it with certain NSI to be used by the NSI;
- Disassociate the NSSI with certain NSI and deactivate the NSSI if it's not associated with any NSI;
- Modify an NSSI;
- Terminate an NSSI.

4.2 Configuration information for the constituents of an NSI

To use network slice to support communication service or deliver a network slice as a service, the 3GPP defined constituents of the NSI should be configured by 3GPP management system according to the types and requirements of the network slice so that the NSI can be operated and maintained.

The configuration information of these components may include:

- Information on the requirements to be applied to every NSI constituent to satisfy the requirements of multiple NSIs if the constituent is shared by multiple NSIs;

- *Network function selection information:* Information on the selection of the NFs (e.g., AMF) according to the requirements of this NSI;
- *Connection information*: The information of the logical links to carry the NSI's CP and UP data between the component and other NFs and NSSIs belonging to the NSI.

NOTE 1: The list of information above is not exhaustive.

NOTE 2: The list of information above is not all necessary for an NSI.

4.3 General information for network slice instance

The general information used to describe a network slice instance may include:

- Resource model information, which describes the static parameters and functional components of network slice, includes service profile, network slice type (e.g. eMBB), additional system feature (e.g. multicast, Edge Computing), priority.
- Management model information, which describes the information model that is used for network slice lifecycle management, includes configuration profile (e.g. application configuration parameters).
- Capability model information, which describes the capability including supported communication service characteristic information (e.g. service type, UE mobility level, density of users, traffic density), QoS attributes (e.g. bandwidth, latency, throughput and so on) and capacity (e.g. maximum number of UEs), can be exposed to CSC.

4.4 General information for network slice subnet instance

The general information used to describe a network slice subnet instance may include:

- Resource model information, which describes the static parameters and functional component of network slice subnet, includes slice profile, network slice subnet type (e.g. RAN eMBB, CN eMBB), additional system feature (e.g. multicast, Edge Computing), priority, QoS attributes (e.g. bandwidth, latency, number of subscribers and so on), NSD ID.
- Management model information, which describes the information model that is used for network slice subnet lifecycle management, includes configuration profile (e.g. application configuration parameters).
- Capability model information, which describes the capability including supported communication service characteristic information (e.g. service type, UE mobility level, density of users, traffic density), QoS attributes (e.g. bandwidth, latency, throughput and so on) and capacity (e.g. maximum number of UEs).
- 4.5 Void
- 4.6 Void

5 Specification level requirements

- 5.1 Use cases
- 5.1.1 Network slice instance allocation

Use case stage	Evolution/Specification	< <uses>> Related use</uses>
Goal	To satisfy request for allocation of a network slice instance with certain characteristics, by creating a new or using an existing network slice instance.	
Actors and Roles	A network slice provisioning management service consumer.	
Telecom	Network slice instance	
resources	Network slice subnet instance	
	Transport network	
	A network slice provisioning management service provider.	
Assumptions	A network slice subnet provisioning management service provider.	
Pre-conditions	N/A	
Begins when	The network slice provisioning management service provider receives the request	
	for allocation of the network slice instance with network slice related requirements. The network slice provisioning management service provider has the capability	
	toprocess the network slice related requirements (e.g. SLA information from GSMA GST) which are represented by service profile parameters [6]. The service profile can be translated to the corresponding requirements for dedicated	
	domains and NSSIs.	
Step 1 (M)	If the requested NSI can be shared and if an existing NSI can be used, the network slice provisioning management service provider decides to use the existing NSI.	
	Modification of the existing NSI may be needed to satisfy the network slice	
	instance related requirements. Use case is completed go to "Step 8".	
	Otherwise, the network slice provisioning management service provider triggers to create a new NSI, for which the following steps 2 – 8 are needed.	
Step 2 (M)	The network slice provisioning management service provider decides on the	
	constituent NSSIs and the topology of the NSI to be created using the information	
	from service profile [6]. For the constituent NSSIs, the network slice provisioning	
	management service provider derives network slice subnet related requirements	
	from the network slice related requirements. If reconfiguration of the transport	
	network is needed, the network slice provisioning management service provider	
	derives transport network related requirements (e.g., latency, bandwidth) from the	
Step 3 (M)	network slice related requirements. For the required NSSI(s), the network slice provisioning management service	Network slice
	provider sends network slice subnet related requirements to the network slice	subnet
	subnet provisioning management service provider to request allocation of the required NSSI(s).	instance
		allocation use
Step 4 (M)	The network slice provisioning management service provider receives the	case
Step 4 (M)	The network slice provisioning management service provider receives the information of the allocated NSSI(s) (e.g., the management identifier of NSSI,	
Step 4 (M)	The network slice provisioning management service provider receives the information of the allocated NSSI(s) (e.g., the management identifier of NSSI, service access point information of NSSI, external connection point information of	
,	The network slice provisioning management service provider receives the information of the allocated NSSI(s) (e.g., the management identifier of NSSI, service access point information of NSSI, external connection point information of NSSI) from NSSMF.	
,	The network slice provisioning management service provider receives the information of the allocated NSSI(s) (e.g., the management identifier of NSSI, service access point information of NSSI, external connection point information of NSSI) from NSSMF. The network slice provisioning management service provider, via the network slice subnet provisioning management service provider, sends the transport	
,	The network slice provisioning management service provider receives the information of the allocated NSSI(s) (e.g., the management identifier of NSSI, service access point information of NSSI, external connection point information of NSSI) from NSSMF. The network slice provisioning management service provider, via the network slice subnet provisioning management service provider, sends the transport network related requirements (e.g., external connection point, latency and	
,	The network slice provisioning management service provider receives the information of the allocated NSSI(s) (e.g., the management identifier of NSSI, service access point information of NSSI, external connection point information of NSSI) from NSSMF. The network slice provisioning management service provider, via the network slice subnet provisioning management service provider, sends the transport	
Step 5 (M)	The network slice provisioning management service provider receives the information of the allocated NSSI(s) (e.g., the management identifier of NSSI, service access point information of NSSI, external connection point information of NSSI) from NSSMF. The network slice provisioning management service provider, via the network slice subnet provisioning management service provider, sends the transport network related requirements (e.g., external connection point, latency and bandwidth) to the TN Manager. The TN manager reconfigures the TN accordingly and responds to the network slice provisioning management service provider, service provider via the network slice subnet provisioning management service provider.	
Step 5 (M)	The network slice provisioning management service provider receives the information of the allocated NSSI(s) (e.g., the management identifier of NSSI, service access point information of NSSI, external connection point information of NSSI) from NSSMF. The network slice provisioning management service provider, via the network slice subnet provisioning management service provider, sends the transport network related requirements (e.g., external connection point, latency and bandwidth) to the TN Manager. The TN manager reconfigures the TN accordingly and responds to the network slice provisioning management service provider. The network slice subnet provisioning management service provider.	
Step 5 (M)	The network slice provisioning management service provider receives the information of the allocated NSSI(s) (e.g., the management identifier of NSSI, service access point information of NSSI, external connection point information of NSSI) from NSSMF. The network slice provisioning management service provider, via the network slice subnet provisioning management service provider, sends the transport network related requirements (e.g., external connection point, latency and bandwidth) to the TN Manager. The TN manager reconfigures the TN accordingly and responds to the network slice provisioning management service provider. The network slice subnet provisioning management service provider.	
Step 5 (M) Step 6 (M)	The network slice provisioning management service provider receives the information of the allocated NSSI(s) (e.g., the management identifier of NSSI, service access point information of NSSI, external connection point information of NSSI) from NSSMF. The network slice provisioning management service provider, via the network slice subnet provisioning management service provider, sends the transport network related requirements (e.g., external connection point, latency and bandwidth) to the TN Manager. The TN manager reconfigures the TN accordingly and responds to the network slice provisioning management service provider. The network slice subnet provisioning management service provider the transport network slice subnet provisioning management service provider the transport provisioning management service provider the transport of the network slice provisioning management service provider.	
Step 5 (M) Step 6 (M)	The network slice provisioning management service provider receives the information of the allocated NSSI(s) (e.g., the management identifier of NSSI, service access point information of NSSI, external connection point information of NSSI) from NSSMF. The network slice provisioning management service provider, via the network slice subnet provisioning management service provider, sends the transport network related requirements (e.g., external connection point, latency and bandwidth) to the TN Manager. The TN manager reconfigures the TN accordingly and responds to the network slice provisioning management service provider. The network slice subnet provisioning management service provider the network slice subnet provisioning management service provider. The network slice provisioning management service provider. The network slice provisioning management service provider. The network slice provisioning management service provider the response from TN Manager via the network slice subnet provisioning management service provider. The network slice provisioning management service provider receives the response from TN Manager via the network slice subnet provisioning management service provisioning management service provider.	
Step 5 (M) Step 6 (M)	The network slice provisioning management service provider receives the information of the allocated NSSI(s) (e.g., the management identifier of NSSI, service access point information of NSSI, external connection point information of NSSI) from NSSMF. The network slice provisioning management service provider, via the network slice subnet provisioning management service provider, sends the transport network related requirements (e.g., external connection point, latency and bandwidth) to the TN Manager. The TN manager reconfigures the TN accordingly and responds to the network slice provisioning management service provider. The network slice subnet provisioning management service provider. The network slice provisioning management service provider receives the response from TN Manager via the network slice subnet provisioning management service provider.	
Step 5 (M) Step 6 (M)	The network slice provisioning management service provider receives the information of the allocated NSSI(s) (e.g., the management identifier of NSSI, service access point information of NSSI, external connection point information of NSSI) from NSSMF. The network slice provisioning management service provider, via the network slice subnet provisioning management service provider, sends the transport network related requirements (e.g., external connection point, latency and bandwidth) to the TN Manager. The TN manager reconfigures the TN accordingly and responds to the network slice provisioning management service provider. The network slice provisioning management service provider receives the response from TN Manager via the network slice subnet provisioning management service provider. The network slice provisioning management service provider associates the NSSI(s) with the corresponding NSI (e.g., allocation of the management identifier of NSI and mapping the management identifier of NSI with the received	
Step 5 (M) Step 6 (M)	The network slice provisioning management service provider receives the information of the allocated NSSI(s) (e.g., the management identifier of NSSI, service access point information of NSSI, external connection point information of NSSI) from NSSMF. The network slice provisioning management service provider, via the network slice subnet provisioning management service provider, sends the transport network related requirements (e.g., external connection point, latency and bandwidth) to the TN Manager. The TN manager reconfigures the TN accordingly and responds to the network slice provisioning management service provider. The network slice provisioning management service provider via the network slice subnet provisioning management service provider. The network slice provisioning management service provider. The network slice provisioning management service provider. The network slice provisioning management service provider receives the response from TN Manager via the network slice subnet provisioning management service provider associates the NSSI(s) with the corresponding NSI (e.g., allocation of the management identifier of NSI and mapping the management identifier of NSI with the received management ldentifier of NSSI(s)) and triggers to establish the links between the service access points of the NSSI(s).	
Step 5 (M) Step 6 (M) Step 7 (M)	The network slice provisioning management service provider receives the information of the allocated NSSI(s) (e.g., the management identifier of NSSI, service access point information of NSSI, external connection point information of NSSI) from NSSMF. The network slice provisioning management service provider, via the network slice subnet provisioning management service provider, sends the transport network related requirements (e.g., external connection point, latency and bandwidth) to the TN Manager. The TN manager reconfigures the TN accordingly and responds to the network slice provisioning management service provider. The network slice provisioning management service provider receives the response from TN Manager via the network slice subnet provisioning management service provider. The network slice provisioning management service provider receives the response from TN Manager via the network slice subnet provisioning management service provider associates the NSSI(s) with the corresponding NSI (e.g., allocation of the management identifier of NSI and mapping the management identifier of NSI with the received management Identifier of NSSI(s)) and triggers to establish the links between the	
Step 5 (M) Step 6 (M) Step 7 (M)	The network slice provisioning management service provider receives the information of the allocated NSSI(s) (e.g., the management identifier of NSSI, service access point information of NSSI, external connection point information of NSSI) from NSSMF. The network slice provisioning management service provider, via the network slice subnet provisioning management service provider, sends the transport network related requirements (e.g., external connection point, latency and bandwidth) to the TN Manager. The TN manager reconfigures the TN accordingly and responds to the network slice provisioning management service provider. The network slice subnet provisioning management service provider. The network slice provisioning management service provider receives the response from TN Manager via the network slice subnet provisioning management service provider associates the NSSI(s) with the corresponding NSI (e.g., allocation of the management identifier of NSI and mapping the management identifier of NSI with the received management lentifier of NSSI(s). The network slice provisioning management service provider notifies the network slice provisioning management service provider NSI (s).	
Step 5 (M) Step 6 (M) Step 7 (M) Step 8 (M) Ends when	The network slice provisioning management service provider receives the information of the allocated NSSI(s) (e.g., the management identifier of NSSI, service access point information of NSSI, external connection point information of NSSI) from NSSMF. The network slice provisioning management service provider, via the network slice subnet provisioning management service provider, sends the transport network related requirements (e.g., external connection point, latency and bandwidth) to the TN Manager. The TN manager reconfigures the TN accordingly and responds to the network slice provisioning management service provider. The network slice provisioning management service provider receives the response from TN Manager via the network slice subnet provisioning management service provider associates the NSSI(s) with the corresponding NSI (e.g., allocation of the management identifier of NSI and mapping the management identifier of NSI with the received management ldentifier of NSSI(s). The network slice provisioning management service provider notifies the network slice provisioning management service provider notifies the network slice instance information of NSI (e.g., the management identifier of NSI). All the steps identified above are successfully completed.	
Step 4 (M) Step 5 (M) Step 6 (M) Step 7 (M) Step 8 (M) Ends when Exceptions Post-conditions	The network slice provisioning management service provider receives the information of the allocated NSSI(s) (e.g., the management identifier of NSSI, service access point information of NSSI, external connection point information of NSSI) from NSSMF. The network slice provisioning management service provider, via the network slice subnet provisioning management service provider, sends the transport network related requirements (e.g., external connection point, latency and bandwidth) to the TN Manager. The TN manager reconfigures the TN accordingly and responds to the network slice provisioning management service provider. The network slice subnet provisioning management service provider. The network slice provisioning management service provider receives the response from TN Manager via the network slice subnet provisioning management service provider associates the NSSI(s) with the corresponding NSI (e.g., allocation of the management identifier of NSI and mapping the management identifier of NSI with the received management lentifier of NSSI(s). The network slice provisioning management service provider notifies the network slice provisioning management service provider NSI (s).	

5.1.2 Network slice subnet instance allocation

Use case stage	Evolution/Specification	< <uses>> Related use</uses>
Goal	Create a new network slice subnet instance or use an existing network slice subnet instance to satisfy the network slice subnet related requirements; provide the provisioning service consumer with identity of the NFVO which the consumer can use for further access to the information of the involved VNFs, PNFs and NSs.	
Actors and Roles	A network slice subnet provisioning management service consumer.	
Telecom	Network Slice Subnet instance	
resources	Network Service instance A network slice subnet provisioning management service provider. The operator deployed NFVO to manage the lifecycle of VNFs and interconnection between the VNFs and PNFs in terms of the NS instances.	
Assumptions	Network slice subnet instance may include network functions which are virtualized.	
Pre-conditions	VNF Packages for virtualized network functions to be included in the network slice subnet instance have been already on-boarded.	
Begins when	The network slice subnet provisioning management service consumer sends to the network slice subnet provisioning management service provider a request for an NSSI to be associated with the NSI; the request contains network slice subnet related requirements in TS 28.541 [6]. The network slice subnet provisioning management service provider receives request for a network slice subnet instance. The request contains network slice subnet related requirements. The request may also include query of the identity of the NFVO to be used.	
Step 1 (M)	Based on the network slice subnet related requirements received, the network slice subnet provisioning management service provider decides to create a new NSSI or use an existing NSSI.	
Step 2 (M)	If an existing network slice subnet instance is decided to be used, the network slice subnet provisioning management service provider may trigger to modify the existing network slice subnet instance to satisfy the network slice subnet related requirements. Go to "Step 8". Otherwise, the network slice subnet provisioning management service provider triggers to create a new NSSI, the following steps are needed.	
Step 3 (O)	If the required NSSI contains constituent NSSI(s) managed by other network slice subnet provisioning management service provider (s), the first network slice subnet provisioning management service provider derives the requirements for the constituent NSSI(s) and sends those requirements to the corresponding network slice subnet provisioning management service provider (s) which manages the constituent NSSI(s). The first network slice subnet provisioning management service provider receives the constituent NSSI information from the other network slice subnet provisioning management service provider (s) and associates the constituent NSSI(s) with the required NSSI.	
Step 4 (M)	Based on the network slice subnet related requirements received and SliceProfile [6], the network slice subnet provisioning management service provider decides that to satisfy the NSSI requirements, the part of the network controlled by certain NFVO should be involved. The network slice subnet provisioning management service provider determines the NS related requirements (i.e., information about the target NSD and additional parameterization for the specific NS to instantiate, see clause 7.3.3 in ETSI GS NFV-IFA013 [3]).	
Step 5 (M)	Based on the NS related requirements, the network slice subnet provisioning management service provider triggers corresponding NS instantiation request to NFVO via Os-Ma-nfvo interface as described in clause 6.4.3 in TS 28.525 [2], and the NFVO performs NS instantiation. (see note)	TS 28.525 [2] Clause 6.4.3 NS instance use cases
Step 6 (M)	The network slice subnet provisioning management service provider associates the NS instance with corresponding network slice subnet instance (e.g., allocation of the management identifier of NSSI and mapping with the corresponding identifiers).	
Step 7 (M)	The network slice subnet provisioning management service provider is using the NF provisioning service to configure the NSSI constituents. In case of RAN NSSI, the configuration contains RRM policy information for individual Radio cells. In the cells shared by multiple NSSIs such policy includes guidance for split of Radio resources between the NSSIs.	NF provisioning service
Step 8 (M)	The network slice subnet provisioning management service provider notifies the provisioning service consumer with the NSSI information (e.g. the management identifier of NSSI). The network slice provisioning management service provider associates the NSSI with the NSI.	

Use case stage	Evolution/Specification	< <uses>> Related use</uses>
Ends when	All the steps identified above are successfully completed.	
Exceptions	One of the steps identified above fails.	
Post-conditions	A NSSI is ready to satisfy the network slice subnet related requirements.	
Traceability	REQ-PRO_NSSI-FUN-2, REQ-PRO_NSSI-FUN-3, REQ-PRO_NSSI-FUN-4,	
	REQ-PRO_NSSI-FUN-5, REQ-PRO_NSSI-FUN-6, REQ-PRO_NSSI-FUN-14.	
NOTE: According with othe	g to the TS 28.525 [2], for the PNFs, NS instantiation includes only establishment of r NFs.	interconnection

5.1.3 Network slice instance deallocation

Use case stage	Evolution/Specification	< <uses>> Related use</uses>
Goal	To deallocate a network slice instance.	
Actors and Roles	A network slice provisioning management service consumer.	
Telecom	Network slice instance	
resources	Network slice subnet instances	
	A network slice provisioning management service provider.	
	A network slice subnet provisioning management service provider.	
Assumptions	N/A	
Pre-conditions	N/A	
Begins when	The network slice provisioning management service provider receives the request indicating that an existing NSI is no longer needed to support a particular service (identified by service profile Id). The NSI identification is included in the request.	
Step 1 (M)	Based on the request, the network slice provisioning management service provider deletes the corresponding slice profile and checks if there are other services to be supported by the NSI. If there are none the network slice provisioning management service provider may decide to terminate the NSI; then proceed to Step 2. Otherwise, the network slice provisioning management service provider may decide to trigger to modify the NSI or to do nothing. The use case is completed; go to step 5.	NSI modification use case
Step 2 (M)	If the NSI to be terminated is active, the network slice provisioning management service provider de-activates the NSI. Then, the NSI to be terminated is inactive.	NSI de- activation use case
Step 3 (M)	The network slice provisioning management service provider identifies the network slice subnet instances used by the NSI, and for every such NSSI sends the request to the corresponding network slice subnet provisioning management service provider (s) indicating that the NSSI(s) are longer needed for the NSI. The network slice subnet provisioning management service provider (s) may decide to terminate or modify the NSSI(s) based on the request and disassociates them with the NSI.	
Step 4 (M)	The network slice provisioning management service provider receives the response from the network slice subnet provisioning management service provider (s) and terminates the NSI.	
Step 5 (M)	The network slice provisioning management service provider notifies its consumer of the deallocation.	
Ends when	All the steps identified above are successfully completed or skipped per condition in the Step 1.	
Exceptions	One of the steps identified above fails.	
Post-conditions	The NSI has been deallocated.	
Traceability	REQ-PRO_NSI-FUN-3	

Use case stage	Evolution/Specification	< <uses>> Related use</uses>
Goal	To deallocate a network slice subnet instance	
Actors and Roles	Network slice subnet provisioning management service consumer.	
Telecom	Network slice subnet instance	
resources	Network slice subnet provisioning management service provider.	
Assumptions	N/A	
Pre-conditions	N/A	
Begins when	The network slice subnet provisioning management service provider receives	
	network slice subnet related request from its authorized consumer indicating that	
	an existing NSSI is no longer needed to support a particular set of network slice	
	subnet requirements identified by a slice profile id). The NSSI identification is	
	included in the request.	
Step 1 (M)	Based on the request, the network slice subnet provisioning management service	
	provider decides whether the NSSI should be terminated.	
	If the decision is the NSSI should be terminated, go to the Step 2.	
	If the decision is that the NSSI should not be terminated (e.g., the NSSI is shared	
	or the network slice subnet provisioning management service provider decides to	
	keep the NSSI for later use), the network slice subnet provisioning management	
	service provider disassociates the NSSI from its consumer and provides feedback	
	to the authorized consumer, maybe with removing its consumer's configuration or	
	not. Go to Step 5.	
Step 2 (M)	If the NSSI consists of constituent NSSIs that are not managed directly by the	
	network slice subnet provisioning management service provider, the network slice	
	subnet provisioning management service provider sends a request to other	
	network slice subnet provisioning management service provider schus a request to other	
	the constituent NSSIs are no longer needed for the NSSI.	
Step 3 (M)	If the NSSI is associated with NSI, the network slice subnet provisioning	
	management service provider disassociates the NSI from the NSSI to be	
	terminated, and the network slice subnet provisioning management service	
	provider may trigger request to NFVO for terminating or updating (e.g. scaling-in)	
	the NS instance (see note).	
Step 4 (M)	If there exists a transport network segment used by the NSSI, the network slice	
	subnet provisioning management service provider may indicate that the transport	
	network segment is no longer needed to support the NSSI.	
Step 5 (M)	The network slice subnet provisioning management service provider sends	
	response to its consumer.	
Ends when	All the steps identified above are successfully completed.	
Exceptions	One of the steps identified above fails.	
Post-conditions	The NSSI has been deallocated.	
Traceability		
	REQ-PRO_NSSI-FUN-8, REQ-PRO_NSSI-FUN-11	• • • • • • •
	se where the NS instance is not dedicated for the NSSI, the network slice subnet progement service provider does not terminate the NS instance.	visioning
mana	gement service provider does not terminate the rub instance.	

5.1.4 Network slice subnet instance deallocation

Use case stage	Evolution/Specification	< <uses>> Related use</uses>
Goal	Enable the network slice subnet provisioning management service consumer to	
	obtain network slice subnet instance information (e.g. Slice/Service type).	
Actors and Roles	Network slice subnet provisioning management service consumer.	
Telecom	Network slice subnet instance	
resources	Network slice subnet provisioning management service provider.	
Assumptions	The network slice subnet provisioning management service consumer is	
	authorized to obtain the network slice subnet instance information from the	
	network slice subnet provisioning management service provider.	
Pre-conditions	NSSI is created.	
Begins when	The network slice subnet provisioning management service consumer wants to	
	obtain the network slice subnet instance information.	
Step 1 (M)	The network slice subnet provisioning management service consumer sends a	
	request to the network slice subnet provisioning management service provider to	
	obtain the network slice subnet instance information.	
	The indication on which information needs to be obtained may be included in the	
	request.	
Step 2 (M)	The network slice subnet provisioning management service provider processes	
	this request.	
Step 3 (M)	The network slice subnet provisioning management service provider sends the	
	result of network slice subnet instance information to the network slice subnet	
	provisioning management service consumer.	
Ends when	All the steps identified above are successfully completed.	
Exceptions	One of the steps identified above fails.	
Post-conditions	The network slice subnet provisioning management service consumer has	
	obtained the network slice subnet instance information.	
Traceability	REQ-PRO_NSSI-FUN-7.	

5.1.5 Obtaining network slice subnet instance information

5.1.6 Network slice feasibility check

Use case stage	Evolution/Specification	< <uses>> Related use</uses>
Goal	To check the feasibility of provisioning a network slice to determine whether the	
	network slice requirements can be satisfied at a particular point in time (e.g., in	
	terms of resources), and optionally reserve resources to satisfy the network slice requirements.	
Actors and Roles	Network slice management service consumer. For example, CSP providing	
	NSaaS plays the role of network slice management service consumer.	
Telecom resources	Network slice management service provider.	
Assumptions	Network slice management service consumer has decided to check the feasibility	
	of provisioning a network slice based on, for example, internal decision or to	
	facilitate an external service requests.	
	Network slice management service consumer has optionally decided to request	
	reservation of the resources to satisfy the network slice requirements.	
Pre-conditions	Network slice requirements have been derived or received by network slice	
	management service consumer.	
Begins when	Network slice management service provider receives the request to evaluate the	
	feasibility of provisioning a network slice and optionally reserve resources,	
Ctop 4 (M)	according to the network slice requirements at a particular point in time.	
Step 1 (M)	Network slice management service provider identifies the network slice subnets according to the requirements.	
Step 2 (M)	Network slice management service provider obtains the information necessary to	
	evaluate the feasibility of provisioning a network slice by requesting the network	
	slice subnet service provider(s) to evaluate the availability of resources under	
	their contol.	
	If the Network slice management service consumer has requested reservation of	
	resources, then Network slice management service provider requests network	
	slice subnet service provider(s) to reserve resources.	
Step 3 (M)	Network slice subnet management service provider(s) checks the feasibility of	5.1.21 Network
	provisioning a slice subnet(s) by analysing network constituents to ensure that	slice subnet
	their capabilities, e.g., resources, management services, etc. are (or will be)	feasibility
	adequate to provision network slice instance, satisfying all requirements without	check
	impacting existing services. For the purpose of checking the feasibility of	
	provisioning a network slice subnet(s) of the network slice, network slice subnet	
	management service provider(s) may obtain information from the network (e.g., current or predicted load level information from the NWDAF).	
	If the Network slice management service provider has requested reservation of	
	resources, then Network slice subnet management service provider (s) reserves	
	the resrources necessary to provision the network slice instance.	
Ends when	Feasibility check results have been provided to network slice management	
	service consumer.	
	If the Network slice management service consumer has requested reservation of	
	resources, then resources to satisfy the network slice requirements are reserved.	
Exceptions	One of the mandatory steps fails.	
Post-conditions	N/A	
Traceability	REQ-PRO_NSSI-FUN-12, REQ-PRO_NSSI-FUN-13, REQ-PRO_NSI-FUN-8.	

Use case stage	Evolution/Specification	< <uses>> Related use</uses>
Goal	To activate an existing network slice instance which is inactive	
Actors and Roles	Network slice provisioning management service consumer. For example, CSP	
	providing NSaaS plays the role of Network slice management service consumer.	
Telecom	Network slice instance	
resources	Network slice provisioning management service provider.	
	Network slice subnet provisioning management service provider.	
Assumptions	N/A	
Pre-conditions	An NSI has already been created and it is inactive.	
Begins when	The network slice provisioning management service provider decides to activate an NSI based on the received network slice related request from its authorized consumer.	
Step 1 (M)	The network slice provisioning management service provider checks whether NSSIs associated with the NSI are all active, if there is an inactive NSSI, the network slice provisioning management service provider requests the network slice subnet provisioning management service provider to activate the corresponding NSSI.	Network slice subnet instance activation use case
Step 2 (M)	The network slice provisioning management service provider receives response from the network slice subnet provisioning management service provider indicating that the NSSI is active.	
Step 3 (M)	The network slice provisioning management service provider activates the NSI and sends response to the requesting consumer.	
Ends when	All the steps identified above are successfully completed.	
Exceptions	One of the steps identified above fails.	
Post-conditions	An NSI has been activated.	
Traceability	REQ-PRO_NSI–FUN-4	

5.1.7 Network slice instance activation

Use case stage	Evolution/Specification	< <uses>> Related use</uses>
Goal	To deactivate an existing network slice instance which is active.	
Actors and Roles	Network slice provisioning management service consumer. For example, CSP providing NSaaS plays the role of network slice provisioning management service consumer.	
Telecom	Network slice instance	
resources	Network slice provisioning management service provider. Network slice subnet provisioning management service provider.	
Assumptions	N/A	
Pre-conditions	NSI has already been created and it is active.	
Begins when	The network slice provisioning management service provider decides to deactivate an NSI based on the received network slice related request from its authorized consumer.	
Step 1 (M)	The network slice provisioning management service provider stops the NSI serving its subscribers.	
Step 2 (M)	The network slice provisioning management service provider checks whether NSSIs associated with the NSI are all inactive. If there is an active NSSI, the network slice provisioning management service provider requests the network slice subnet provisioning management service provider to deactivate the corresponding NSSI. The network slice subnet provisioning management service provider to the the network slice subnet provisioning management service provider to the the corresponding NSSI.	Network slice subnet instance deactivation use case
Step 3 (M)	The network slice provisioning management service provider receives response from the network slice subnet provisioning management service provider that the NSSI deactivation request has been processed.	
Step 4 (M)	The network slice provisioning management service provider deactivates the NSI and sends response to its authorized consumer.	
Ends when	All the steps identified above are successfully completed.	
Exceptions	One of the steps identified above fails.	
Post-conditions	An NSI has been deactivated.	
Traceability	REQ-PRO_NSI-FUN-5	

5.1.8 Network slice instance deactivation

Use case stage	Evolution/Specification	< <uses>> Related use</uses>
Goal	To modify an existing network slice instance	
Actors and Roles	Network slice provisioning management service consumer. See NOTE.	
Telecom	Network slice instance	
resources	Network slice provisioning management service provider.	
Assumptions	N/A	
Pre-conditions	N/A.	
Begins when	The network slice provisioning management service provider receives request from its authorized customer with new set of network slice related requirements and decides to modify an existing NSI.	
Step 1 (M)	The network slice provisioning management service provider identifies the NSSI(s) associated with the NSI to be modified and generates network slice subnet related requirements for the NSSI(s).	
Step 2 (M)	The network slice provisioning management service provider sends requests to the network slice subnet provisioning management service provider with new sets of network slice subnet related requirements. The network slice provisioning management service provider receives request and decides whether the NSSI needs to be modified.	Network slice subnet instance modification use case
Step 3 (M)	The network slice provisioning management service provider receives the response from the network slice subnet provisioning management service provider. If the NSSI modification request cannot be satisfied by the network slice subnet provisioning management service provider, the network slice provisioning management service provider, the network slice subnet related requirements for the NSSI and go to step 2, or the network slice provisioning management service provider the modification request cannot be satisfied.	
Step 4 (M)	The network slice provisioning management service provider sends response to its authorized consumer.	
Ends when	All the steps identified above are successfully completed.	
Exceptions	One of the steps identified above fails.	
Post-conditions	The NSI is modified.	
Traceability	REQ-PRO_NSI-FUN-6	
NOTE: Examples of	roles and actors for this use case can be found in TS 28.530 [4].	•

5.1.9 Network slice instance modification

Use case stage	Evolution/Specification	< <uses>> Related use</uses>
Goal	To activate an existing network slice subnet instance which is inactive.	
Actors and Roles	Network slice subnet provisioning management service consumer.	
Telecom	Network slice subnet instance	
resources	Network slice subnet provisioning management service provider.	
Assumptions	N/A	
Pre-conditions	An NSSI has already been created and it is inactive.	
Begins when	The network slice subnet provisioning management service provider decides to activate an NSSI based on the received network slice subnet related request from its authorized consumer.	
Step 1 (M)	The network slice subnet provisioning management service provider identifies inactive constituents (e.g. NSSI, NF) of the NSSI and decides to activate those constituents.	
Step 2 (M)	If the constituent of NSSI is managed directly by the the network slice subnet provisioning management service provider, the network slice subnet provisioning management service provider activates the NSSI constituent directly.	
Step 3 (M)	If an NSSI constituent is managed by other network slice subnet provisioning management service provider, the network slice subnet provisioning management service provider requests other network slice subnet provisioning management service provider to activate the constituent NSSI.	
Step 4 (M)	If an NSSI constituent is an NF managed by NF related provisioning management service provider, the network slice subnet provisioning management service provider request the NF related provisioning management service provider to activate the NF (e.g., activate the NF in sleep mode, turn on the ports).	
Step 5 (M)	The network slice subnet provisioning management service provider receives response indicating that NSSI constituents are all activated.	
Step 6 (M)	The network slice subnet provisioning management service provider activates the network slice subnet instance and sends response to its authorized consumer.	
Ends when	All the steps identified above are successfully completed.	
Exceptions	One of the steps identified above fails.	
Post-conditions	An NSSI has been activated.	
Traceability	REQ-PRO_NSSI_FUN-9	

5.1.10 Network slice subnet instance activation

Use case stage	Evolution/Specification	< <uses>> Related use</uses>
Goal	To deactivate an existing network slice subnet instance which is active.	
Actors and Roles	Network slice subnet provisioning management service consumer.	
Telecom	Network slice subnet instance.	
resources	Network slice subnet provisioning management service provider.	
Assumptions	N/A	
Pre-conditions	An NSSI has already been created and is active.	
Begins when	The network slice subnet provisioning management service provider decides to deactivate an NSSI based on the received network slice subnet related request from its authorized customer.	
Step 1 (M)	The network slice subnet provisioning management service provider identifies the NSSI constituents that need to be deactivated.	
Step 2 (M)	If the constituent of NSSI is managed directly by the network slice subnet provisioning management service provider, the network slice subnet provisioning management service provider deactivates the NSSI constituent directly.	
Step 3 (M)	If an NSSI constituent is managed by other network slice subnet provisioning management service provider, the network slice subnet provisioning management service provider requests other network slice subnet provisioning management service provider to deactivate the constituent NSSI.	
Step 4 (M)	If an NSSI constituent is managed by the NF related provisioning management service provider, the network slice subnet provisioning management service provider requests the NF related provisioning management service provider to either deactivate the NF (if it is dedicated for this NSSI and not being used by any other NSSI) or to modify the NF (if it is shared by other NSSI).	
Step 5 (M)	The network slice subnet provisioning management service provider receives response indicating that corresponding NSSI constituents are deactivated or not deactivated (e.g., shared constituents cannot be deactivated).	
Step 6 (M)	The network slice subnet provisioning management service provider deactivates the network slice subnet instance and send response to its authorized consumer.	
Ends when	All the steps identified above are successfully completed.	
Exceptions	One of the steps identified above fails.	
Post-conditions	A network slice subnet instance has been deactivated.	
Traceability	REQ-PRO_NSSI–FUN-10	

5.1.11 Network slice subnet instance deactivation

Use case stage	Evolution/Specification	< <uses>> Related use</uses>
Goal	To modify an existing network slice subnet instance	
Actors and Roles	Network slice subnet provisioning management service consumer.	
Telecom	Network slice subnet instance	
resources	Network SliceSubnet slice subnet provisioning management service provider.	
Assumptions	N/A	
Pre-conditions	N/A	
Begins when	The network slice subnet provisioning management service provider receives request from its authorized consumer with new sets of network slice subnet related requirements and decides to modify an existing NSSI.	
Step 1 (M)	The network slice subnet provisioning management service provider identifies the NSSI constituents as well as the transport network (TN) part within the NSSI that needs to be modified, and generates new sets of requirements for the NSSI constituents and transport network if needed.	
Step 2 (M)	The network slice subnet provisioning management service provider checks whether the requirements for the identified NSSI constituents managed by itself could be satisfied, and then triggers the modification of the corresponding NSSI constituents if needed.	
Step 3 (M)	If the NSSI consists of constituent NSSI managed by other network slice subnet provisioning management service provider, and the constituent NSSI is identified to be modified, the network slice subnet provisioning management service provider sends modification request to other network slice subnet provisioning management service provider which manages the constituent NSSI with new sets of constituent NSSI requirements.	Network slice subnet instance modification use case
Step 4 (M)	If the NS instance associated with the NSSI needs to be modified, the network slice subnet provisioning management service provider derives the new sets of NS related requirements and triggers corresponding NS instance request to NFVO with Os-Ma-nfvo interface as described in clause 6.4.3 in TS 28.525 [2].	TS 28.525 [2] Clause 6.4.3 NS instance use cases
Step 5 (M)	If the related TN part of the NSSI is identified to be modified, the network slice subnet provisioning management service provider derives new sets of requirements for the TN part and coordinates with the corresponding TN management system.	
Step 6 (M)	The network slice subnet provisioning management service provider generates the modification result based on the received response and send response to its authorized consumer.	
Ends when	All the steps identified above are successfully completed.	
Exceptions	One of the steps identified above fails.	
Post-conditions	The NSSI is modified.	
Traceability	REQ-PRO_NSSI-FUN-11	

5.1.12 Network slice subnet instance modification

Use case stage	Evolution/Specification	< <uses>> Related use</uses>
Goal	To provide service for slice-specific (re)configuration of NSSI.	
Actors and Roles	Network slice subnet provisioning management service consumer (e.g., the operator)	
Telecom resources	Network slice subnet provisioning management service provider (e.g., NSSMF) Network slice subnet instance NF(s)	
Assumptions	Authorized network slice subnet provisioning management service consumer provide slice operation information (see 4.2) for (re-)configuring NSSI constituents.	
Pre-conditions	NSSI exists.	
Begins when	The network slice subnet provisioning management service consumer wants to (re-)configure the constituents of a NSSI.	
Step 1 (M)	The network slice subnet provisioning management service consumer sends requests to the network slice subnet provisioning NSS management service provider with slice operation information for (re-)configuring a network slice subnet.	
Step 2 (M)	The network slice subnet provisioning management service provider (derives and) decomposes the received slice operation information, and then makes them as separate CM requests for each constituent if necessary and applicable. These (decomposed) requests may be delegated to other provisioning management service providers (e.g., other network slice subnet provisioning service providers, NF provisioning management service providers) with corresponding slice operation information.	
	These requests may contain configuration for specific NFs such as 1) <i>Configuration of dedicated NFs</i> (e.g., configure the SMF with the information of new instantiated UPFs, see 5.3.2, 5.3.3 in [6]) and 2) <i>Configuration of shared</i> <i>NFs</i> (see 4.2 so that this information can be accessed by other constituents of the NSS (e.g., NSSF, AMF, SMF).	
Step 3 (M)	the network slice subnet provisioning management service provider sends the processing result to the network slice subnet provisioning management service consumer (might be based on applicable processing results from other CM service providers).	
Ends when	All the steps identified above are successfully completed.	
Exceptions	One of the steps identified above fails.	
Post-conditions	The required (re)configuration is configured at the corresponding constituent(s).	
Traceability	REQ-PRO_NSSI-FUN-16	

5.1.13 Network slice subnet configuration

Use case stage	Evolution/Specification	< <uses>> Related use</uses>
Goal	Enable network slice management service consumer to obtain network slice management data (e.g. PM data, FM data).	
Actors and Roles	Network slice management service consumer. Network slice management service provider.	
Telecom resources	Network slice instance	
Assumptions	The network slice management service consumer is authorized to obtain the network slice management data from the network slice management service provider.	
Pre-conditions	NSI is created.	
Begins when	The network slice management service consumer wants to obtain the network slice management data.	
Step 1 (M)	The network slice management service consumer sends a request to the network slice management service provider to obtain the network slice management data.	
Step 2 (M)	The network slice management service provider provides the network slice management service consumer with the network slice management data .	
Ends when	All the steps identified above are successfully completed.	
Exceptions	One of the steps identified above fails.	
Post-conditions	The network slice management service consumer obtained the network slice management data.	
Traceability	REQ-PRO_NSI-FUN-7	

5.1.14 Obtaining network slice management data

5.1.15 Void

5.1.16 Void

5.1.17 Creation of a 3GPP NF

Use case stage	Evolution/Specification	< <uses>> Related use</uses>
Goal	To enable the authorized consumer to request creation of an instance of 3GPP NF.	
Actors and Roles	An authorized consumer of the NF creation provisioning management service.	
Telecom	VNF package(s) of the virtualized part of 3GPP NF;	
resources	ETSI NFV MANO system;	
	NF provisioning management service producer.	
Assumptions	N/A	
Pre-conditions	The VNF package(s) of the virtualized part of 3GPP NF have been on-boarded to ETSI NFV MANO system.	
Begins when	The authorized consumer needs to create a new instance of 3GPP NF.	
Step 1 (M)	The authorized consumer requests the NF provisioning management service producer to create a new instance of 3GPP NF.	
Step 2 (M)	The NF provisioning management service producer checks the subject 3GPP NF contains virtualized part and/or non-virtualized part. If it contains virtualized part, then the NF instantiation service producer performs the step 3 and 4 to instantiate the virtualized part of the subject 3GPP NF. How to instantiate the non-virtualized part of the subject 3GPP NF is out of scope	
0(0.(M))	of present specification.	
Step 3 (M)	The NF provisioning management service producer interacts, or requests another NF provisioning management service producer to interact, with ETSI NFV MANO system to instantiate the VNF(s) that are realizing the virtualized part of subject 3GPP NF.	
Step 4 (M)	If all of the contained parts (i.e., virtualized part and non-virtualized part if any) of the 3GPP NF have been successfully instantiated, the NF provisioning management service producer informs the consumer(s) (who have subscribed to the notifications for NF creation) that the instance of 3GPP NF has been created, and creates the MOI(s) for the subject 3GPP NF.	
Step 5 (M)	Created MOI(s) may be maintained by a Management Function which has the NF provisioning management service or the 3GPP NF. When the MOI(s) is maintained by the 3GPP NF, the NF provisioning management service producer sends a request of creating the MOI(s) to the corresponding NF provisioning management service producers in the created NF.	
Ends when	All the steps identified above are successfully completed.	
Exceptions	One of the steps identified above fails.	
Post-conditions	The instance of 3GPP NF has been created, and the MOI(s) of the 3GPP NF have been created.	
Traceability	REQ-PRO_NF-FUN-1, REQ-PRO_NF-FUN-2, REQ-PRO_NF-FUN-7	

5.1.18 Configuration of a 3GPP NF instance

Use case stage	Evolution/Specification	< <uses>> Related use</uses>
Goal	To enable the authorized consumer to request configuration of a 3GPP NF instance.	
Actors and Roles	An authorized consumer of the NF provisioning management service.	
Telecom	ETSI NFV MANO system;	
resources	NF provisioning management service producer.	
Assumptions	N/A	
Pre-conditions	The NF to be configured has been instantiated; The MOI of the NF has been created.	
Begins when	The authorized consumer needs to configure a 3GPP NF instance.	
Step 1 (M)	The consumer requests the NF provisioning management service producer to modify the attribute(s) of the MOI of the 3GPP NF instance.	
Step 2 (O)	If the 3GPP NF contains virtualized part and the corresponding VNF instance(s) need to be updated, the NF provisioning management service producer interacts, or requests another NF provisioning management service producer to interact, with ETSI NFV MANO system to update the corresponding VNF instance(s).	
Step 3 (M)	The NF provisioning management service producer configures the 3GPP NF instance, per the MOI attribute modification request received from the consumer.	
Step 4 (M)	The NF provisioning management service producer modifies the attributes of the MOI and informs the consumer that the 3GPP NF instance has been configured successfully.	
Ends when	All the steps identified above are successfully completed.	
Exceptions	One of the steps identified above fails.	
Post-conditions	The 3GPP NF instance has been configured.	
Traceability	REQ-PRO_NF-FUN-4, REQ-PRO_NF-FUN-5, REQ-PRO_NF-FUN-6, REQ- PRO_NF-FUN-3	

5.1.19 Creation of a 3GPP sub-network

Use case stage	Evolution/Specification	< <uses>> Related use</uses>
Goal	To enable the authorized consumer to request creation of a 3GPP sub-network.	
Actors and Roles	An authorized consumer of the sub-network provisioning management service.	
Telecom	VNF package(s) of the virtualized part of 3GPP NF(s);	
resources	NSD(s) of the NS(s);	
	ETSI NFV MANO system;	
	Network provisioning service producer;	
	NF provisioning service producer.	
Assumptions	N/A	
Pre-conditions	The non-virtualized part of the NFs (including completely non-virtualized NFs)	
	constituting the 3GPP sub-network have been deployed;	
	The VNF package(s) of the virtualized part of 3GPP NF(s) have been on-boarded	
	to ETSI NFV MANO system;	
	The NSD(s) of the NS realizing the 3GPP sub-network have been on-boarded to	
<u> </u>	ETSI NFV MANO system.	
Begins when	The authorized consumer needs to create a 3GPP sub-network.	
Step 1 (M)	The authorized consumer requests the sub-network provisioning management	
	service producer to create a 3GPP sub-network. The request needs to indicate	
	the network capacity (e.g., the number of instances of each kind of NFs, and the	
	capacity of each NF instance, for example, number of flows with certain QoS	
	attributes to be supported), network topology information (e.g., the connections	
	between NF instances), and the network QoS requirements (e.g., bandwidth and	
0(latency requirements of the interface between two NF instances).	
Step 2 (M)	The network provisioning management service producer interacts, or requests	
	another network provisioning management service producer to interact, with ETSI	
	NFV MANO system to instantiate the NS(s) realizing the sub-network.	
Step 3 (M)	ETSI NFV MANO system informs the NF provisioning management service	
Step 5 (W)	producer about the instantiation of the NSs and the new VNFs.	
	producer about the instantiation of the NOS and the new VNFS.	
Step 4 (M)	The NF provisioning management configuration service producer creates the	
••••••••••••••••••••••••••••••••••••••	MOI(s) of the 3GPP NFs that are realized by the newly instantiated VNF(s); there	
	may be MOI(s) that specify the topology of the instantiated NSs.	
Step 5 (M)	The sub-network provisioning management service producer is using the NF	NF
	provisioning management service to configure the 3GPP NF instance(s) that are	configuration
	constituting the subject 3GPP sub-network.	service
Ends when	All the steps identified above are successfully completed.	
Exceptions	One of the steps identified above fails.	
Post-conditions	The 3GPP sub-network has been created.	
Traceability	REQ-PRO_NW-FUN-1, REQ-PRO_NW-FUN-2	

5.1.20 Configuration of a 3GPP sub-network

Use case stage	Evolution/Specification	< <uses>> Related use</uses>
Goal	To enable the authorized consumer to request configuration of a 3GPP sub- network.	
Actors and Roles	An authorized consumer of the network provisioning management service.	
Telecom	3GPP network;	
resources	3GPP NFs;	
	ETSI NFG MANO system; Network provisioning management service producer.	
Assumptions	N/A	
Pre-conditions	The 3GPP sub-network has been created;	
Decine when	The MOI(s) related to the sub-network has been created.	
Begins when Step 1 (M)	The authorized consumer needs to configure a 3GPP sub-network. The authorized consumer requests to configure a 3GPP sub-network.	
Step 2 (M)	The consumer requests the network provisioning management management	
Step z (W)	service producer to modify the attribute of the MOI(s) related to the 3GPP sub- network.	
Step 3 (O)	If the 3GPP network is realized by NS(s) (ETSI ISG NFV concept), the network provisioning management service producer requests (directly or indirectly via another) ETSI NFV MANO system to update the NS(s) realizing the 3GPP subnetwork.	
Step 4 (O)	If there are new VNFs instantiated by the NS update, ETSI NFV MANO system informs the NF provisioning management service producer about the instantiation of VNFs.	
Step 5 (O)	The NF provisioning management service producer creates the MOI(s) of the 3GPP NFs that are realized by the newly instantiated VNF(s).	
Step 6 (M)	The network provisioning management service producer consumes the NF provisioning management service to configure the impacted 3GPP NF instance(s).	NF configuration service
Step 7 (M)	The network provisioning management service producer configures the 3GPP sub-network, per the MOI attribute modification request received from the consumer.	
Step 8 (M)	The NF provisioning management service producer modifies the attributes of the MOI(s) of the 3GPP network and informs the consumer that the 3GPP subnetwork has been configured successfully.	
Ends when	All the steps identified above are successfully completed.	
Exceptions	One of the steps identified above fails.	
Post-conditions	The 3GPP network has been configured.	
Traceability	REQ-PRO_NW-FUN-3, REQ-PRO_NW-FUN-4	

Use case stage	Evolution/Specification	< <uses>> Related use</uses>
Goal	To check the feasibility of provisioning a network slice subnet to determine whether network slice subnet requirements can be satisfied at a particular point of time (e.g., in terms of resources)	
	Network slice subnet management service consumer. For example, when a network slice subnet instance is to be provided as a constituent of a network slice instance.	
Telecom resources	Network slice subnet instance Network slice management service provider. For example, a management function that plays the role of network slice management service provider.	
Assumptions	Network slice subnet management service consumer has decided to check the feasibility of provisioning a network slice subnet based on, for example, internal decision or to facilitate an external service requests.	
Pre-conditions	Network slice subnet requirements have been derived or received by network slice subnet management service consumer.	
Begins when	Network slice subnet management service provider receives the request to evaluate the feasibility of provisioning a network slice subnet according to the network slice requirements at a particular point in time.	
Step 1 (M)	Network slice subnet management service provider identifies the network slice subnets constituents according to the requirements, e.g., network services to be requested from MANO.	
Step 2 (O)	For the purpose of checking the feasibility of provisioning a network slice subnet(s) of the network slice instance, network slice subnet management service provider(s) may obtain information from the network (e.g., current or predicted load level information, current or predicted resource usage information from management data analytics services).	
Step 3 (M)	Network slice subnet management service provider sends enquiries with reservation requests to other management providers (e.g., MANO) to determine availability of network constituents, e.g., network services, network functions. If some of the responses are negative, network slice subnet management service provider may send enquiries to different management providers.	
Ends when	Feasibility check results have been provided to network slice subnet management service consumer.	
Exceptions	One of the mandatory steps fails.	
Post-conditions	N/A	
Traceability		

5.1.21 Network slice subnet feasibility check

5.1.22 Void

Use case stage	Evolution/Specification	< <uses>> Related use</uses>
Goal	To assign priority on existing network slice subnet instance(s).	
Actors and Roles	Network slice subnet provisioning management service consumer.	
	Network slice subnet provisioning management service provider (e.g. NSSMF)	
Telecom	Network slice subnet instance (i.e. NSSI)	
resources	Network slice subnet provisioning management service provider	
Assumptions	Network slice subnet instance is deployed to support a communication service	
	with priority, set by the operator.	
Pre-conditions	This use case is based on the condition that operator requires a priority assigned	
	to network slice subnet.	
Begins when	The NSSI(s) should have been assigned with priority set by the operator.	
Step 1 (M)	The network slice provisioning management service provider identifies the NSSI(s) that needs to be associated with the priority, requested by authorized network slice subnet provisioning management service consumer. The network slice provisioning management service provider assigns priority to the identified NSSI(s)	Network slice subnet instance modification use case
Step 2 (M)	The network slice provisioning management service provider sends response to its authorized consumer about assigned priority on identified NSSI(s).	
Ends when	All the steps identified above are successfully completed. Network slice subnet priority was assigned by the network slice subnet management service provider.	
Exceptions	One of the steps identified above fails.	
Post-conditions		
Traceability	REQ-PRO_NSI-FUN-x	

5.1.23 Network slice subnet management with assigned priority

5.1.24 Management interaction with NFV MANO for network service priority

Use case stage	Evolution/Specification	< <uses>> Related use</uses>
Goal	To enable the authorized consumer to request creation of a 3GPP sub-network, management interactions with NFV MANO is needed. This management interaction will assign priority on NFV NS(s).	
Actors and Roles	An authorized consumer of 3GPP sub-network creation.	
Telecom	VNF package(s) of the virtualized part of 3GPP NF(s);	
resources	NSD(s) of the NS(s); ETSI NFV MANO system;	
Assumptions	N/A	
Pre-conditions	The ETSI NFV VNF package(s) of the virtualized part of 3GPP NF(s) have been on-boarded to ETSI NFV MANO system; The ETSI NFV NSD(s) used to instantiate NS(s) for realizing the 3GPP sub- network have been on-boarded to ETSI NFV MANO system.	
Begins when	The authorized consumer needs to create a 3GPP sub-network. This creation operation also needs to assign priority on 3GPP sub-network and on related ETSI NFV NS(s).	
Step 1 (M)	The authorized consumer requests the 3GPP sub-network creation service producer to create a 3GPP sub-network.	
Step 2 (M)	The sub-network creation service producer interacts, or requests another sub- network creation service producer to interact, with ETSI NFV MANO system to instantiate the NS(s) realizing the 3GPP sub-network.	
Step 3 (M)	ETSI NFV MANO is informed about NS priority.	
Ends when	All the steps identified above are successfully completed.	
Exceptions	One of the steps identified above fails.	
Post-conditions	The 3GPP sub-network has been created. Network service priority is identified by NFVO to support the 3GPP sub-network.	
Traceability	REQ-PRO_NW-FUN-1, REQ-PRO_NW-FUN-2	

5.1.25 Void

Use case stage	Evolution/Specification	< <uses>> Related use</uses>
Goal	To satisfy the query for obtaining network slice subnet provider capability	
	information.	
Actors and Roles	Network slice subnet provisioning management service consumer.	
Telecom	Network slice subnet provider capabilities	
resources		
Assumptions	N/A	
Pre-conditions	N/A	
Begins when	A network slice subnet provisioning management service consumer wants to	
	obtain the network slice subnet provider capability information	
Step 1 (M)	The network slice subnet provisioning management service provider receives the	
	request from its authorized consumer querying as to what the network slice	
	subnet provisioning management service provider is capable of supporting.	
Step 2 (M)	The network slice subnet provisioning management service provider processes	
o	the request.	
Step 3 (M)	The network slice subnet provisioning management service provider sends the	
	result of network slice subnet provider capability information request to the	
	network slice subnet provisioning management service consumer.	
Ends when	All the steps identified above are successfully completed.	
Exceptions	One of the steps identified above fails.	
Post-conditions	The query for obtaining network slice subnet capability information has been	
	satisfied.	
Traceability	REQ-PRO_NSSI-FUN-x	

5.1.26 Obtaining network slice subnet provider capability information

5.2 Requirements

5.2.1 Requirements for network slice provisioning service

REQ-PRO_NSI-FUN-1 The network slice provisioning service provider shall have the capability allowing its authorized consumer to request a network slice instance.

REQ-PRO_NSI-FUN-2 The network slice provisioning service provider shall have the capability allowing its authorized consumer to send the network slice related requirements.

- NOTE 1: The network slice related requirements include requirements such as area traffic capacity, coverage area, isolation/sharing, end-to-end latency, mobility, overall user density, priority, service availability, service reliability, UE speed; see TS 22.261 [5] where these parameters are defined for end user services.
- NOTE 2: The network slice related requirements also include requirements derived from the Generic network Slice Template (GST) defined by GSMA in [9].
- NOTE 3: The SLA requirements can be translated to service profile which can be used to decides on the constituent NSSIs and the topology of the NSI.

NOTE 4: Void

REQ-PRO_NSI-FUN-3 The network slice provisioning service provider shall have the capability allowing its authorized consumer to request the deallocation of a network slice instance.

REQ-PRO_NSI-FUN-4 The network slice provisioning service provider shall have the capability allowing its authorized consumer to request activation of a network slice instance.

REQ-PRO_NSI-FUN-5 The network slice provisioning service provider shall have the capability allowing its authorized consumer to request deactivation of a network slice instance.

REQ-PRO_NSI-FUN-6 The network slice provisioning service provider shall have the capability allowing its authorized consumer to request the modification of a network slice instance.

REQ-PRO_NSI-FUN-7 The network slice provisioning service provider shall have the capability allowing its consumer to obtain the network slice management data.

REQ-PRO_NSI-FUN-8 The network slice provisioning service provider shall have the capability allowing its authorized consumer to obtain the feasibility of provisioning the requested network slice instance at a particular point of time.

REQ-PRO_NSI-FUN-9 Void.

REQ-PRO_NSI-FUN-10 Void

5.2.2 Requirements for network slice subnet provisioning service

REQ-PRO_NSSI-FUN-1 The network slice subnet provisioning service provider shall have the capability allowing its authorized consumer to request a network slice subnet instance.

REQ-PRO_NSSI-FUN-2 The network slice subnet provisioning service provider shall have the capability of interaction with NFVO via the NS lifecycle management interface.

REQ-PRO_NSSI-FUN-3 The network slice subnet provisioning service provider shall have the capability allowing its authorized consumer to send network slice subnet related requirements.

REQ-PRO_NSSI-FUN-4 The network slice subnet provisioning service provider shall have the capability allowing its authorized consumer to request to create a new NSSI or use an existing NSSI based on the network slice subnet related requirements.

REQ-PRO_NSSI-FUN-5 The network slice subnet provisioning service provider shall have the capability allowing its authorized consumer to request to associate the NS instance with corresponding NSSI.

REQ-PRO_NSSI-FUN-6 The network slice subnet provisioning service provider shall have the capability allowing its authorized consumer to request the configuration of the RAN NSSI constituents with the RRM policy information for simultaneous support of multiple NSIs.

REQ-PRO_NSSI-FUN-7 The network slice subnet provisioning service provider shall have the capability allowing its authorized consumer to obtain network slice subnet instance information.

REQ-PRO_NSSI-FUN-8 The network slice subnet provisioning service provider shall have the capability of allowing its authorized consumer to request the deallocation of a network slice subnet instance.

REQ-PRO_NSSI-FUN-9 The network slice subnet provisioning service provider shall have the capability allowing its authorized consumer to request activation of a network slice subnet instance.

REQ-PRO_NSSI-FUN-10 The network slice subnet provisioning service provider shall have the capability allowing its authorized consumer to request deactivation of a network slice subnet instance.

REQ-PRO_NSSI-FUN-11 The network slice subnet provisioning service provider shall have the capability allowing its authorized consumer to request modification of a network slice subnet instance.

REQ-PRO_NSSI-FUN-12 The network slice subnet provisioning service provider shall have the capability allowing its consumer to obtain information regarding available network slice subnet resources.

REQ-PRO_NSSI-FUN-13 The network slice subnet provisioning service provider shall have the capability allowing its authorized consumer to obtain the feasibility of provisioning a network slice subnet instance at a particular point of time.

REQ-PRO_NSSI-FUN-14 The network slice subnet provisioning service provider shall have the capability to satisfy the request to consume the NF provisioning service.

REQ-PRO_NSSI-FUN-16 The network slice subnet provisioning service provider shall have the capability allowing its consumer to provide slice specific operation information for the (re)configuration to a NSSI.

REQ-PRO_NSI-FUN-17 The network slice subnet provisioning service provider shall have the capability allowing its authorized consumer to assign priority of a network slice subnet.

REQ-PRO_NSSI-FUN-18 The network slice subnet provisioning service provider shall have the capability allowing its authorized consumer to obtain network slice subnet provider capability information.

5.2.3 Requirements for NF provisioning service

REQ-PRO_NF-FUN-1 The NF provisioning service producer shall have the capability allowing its authorized consumer to request creation of an instance of 3GPP NF.

REQ-PRO_NF-FUN-2 The NF provisioning service producer shall have the capability to fulfill the consumer's request to create an instance of 3GPP NF.

REQ-PRO_NF-FUN-3 The NF provisioning service producer shall have the capability to provide the VNF and VNFC related information of the NF instance to its authorized consumer.

REQ-PRO_NF-FUN-4 The NF provisioning service producer shall have the capability allowing its authorized consumer to request configuration of a 3GPP NF instance.

REQ-PRO_NF-FUN-5 The NF provisioning service producer shall have the capability to request updating the VNF(s) that are realizing the virtualized part of a 3GPP NF.

REQ-PRO_NF-FUN-6 The NF provisioning service producer shall have the capability to fulfill the consumer's request to configure a 3GPP NF instance.

REQ-PRO_NF-FUN-7 The NF provisioning service producer shall have the capability to request NF management service producers working in the concerned NF instance to create and maintain the MOI(s) for it.

5.2.4 Requirements for sub-network provisioning service

REQ-PRO_NW-FUN-1 The sub-network provisioning service producer shall have the capability allowing its authorized consumer to request creation of a 3GPP sub-network.

REQ-PRO_NW-FUN-2 The sub-network provisioning service producer shall have the capability to fulfil the consumer's request to create a 3GPP sub-network.

REQ-PRO_NW-FUN-3 The sub-network provisioning service producer shall have the capability allowing its authorized consumer to request configuration of a 3GPP sub-network.

REQ-PRO_NW-FUN-4 The sub-network provisioning service producer shall have the capability to fulfil the consumer's request to configure a 3GPP sub-network.

6 Management services for provisioning of networks and network slicing

6.1 Management services for network slice provisioning

The management services for network slice provisioning are listed in table 6.1-1.

MnS Name	MnS Component Type A (operations and notifications)	MnS Component Type B (information model)	Note
Network Slice Provisioning	 Operations defined in clause 5 of TS 28.532 [8]: createMOI operation deleteMOI operation getMOIAttributes operation modifyMOIAttributes operation modifyMOIAttributes allocateNsi operation deallocateNsi operation 	NSI information model defined in clause 6.3 of TS 28.541 [6]	This management service enables its consumer to request allocating, deallocating, or modifying an NSI. The typical scenario is "Network Slices as NOP internals" model where this MnS is consumed by operators.
Network Slice Provisioning data reporting	Operations defined in clause 5 of TS 28.532 [8]: - subscribe operation - unSubscribe operation Notifications defined in clause 5 of TS 28.532 [8]: - notifyMOICreation notification - notifyMOIDeletion notification - notifyMOIDeletion notification	NSI information model defined in clause 6.3 of TS 28.541 [6]	This management service enables its consumer to obtain notifications about NSI Information model data. The typical scenario is "Network Slices as NOP internals" model where this MnS is consumed by operators

Table 6.1-1: Management services for network slice provisioning

6.2 Management services for network slice subnet provisioning

The management services for network slice subnet provisioning are listed in table 6.2-1.

MnS Name	MnS Component of type A (Operations and notifications)	MnS Component of type B (information model)
Network Slice Subnet Provisioning	Operations defined in clause 5 of TS 28.532 [8]: - createMOI operation - modifyMOIAttributes operation - getMOIAttributes operation - deleteMOI operation Operations defined in clause 6.5: - allocateNssi operation - deallocateNssi operation	NSSI information model defined in clause 6.3 of TS 28.541 [6]
Network Slice Subnet Provisioning data reporting	Operations defined in clause 5 of TS 28.532 [8]: - subscribe operation - unSubscribe operation Notifications defined in clause 5 of TS 28.532 [8]: - notifyMOICreation notification - notifyMOIDeletion notification - notifyMOIDeletion notification	NSSI information model defined in clause 6.3 of TS 28.541 [6]

Table 6.2-1: Management services for NSS provisioning

6.3 Management services for network function provisioning

The management services for network function provisioning are listed in table 6.3-1.

MnS Name	MnS Component of type A (Operations and notifications)	MnS Component of type B (information model)
Network Function Provisioning	Operations defined in clause 5 of TS 28.532 [8]: - createMOI operation - modifyMOIAttributes operation - getMOIAttributes operation - getMOIAttributes - deleteMOI operation	NF(s)/ME(s) information model defined in TS 28.541 [6]
Network Function Provisioning data reporting	Operations defined in clause 5 of TS 28.532 [8]: - subscribe operation - unSubscribe operation Notifications defined in clause 5 of TS 28.532 [8]: - notifyMOICreation notification - notifyMOIDeletion notification - notifyMOIAttributeVal ueChanges notification	NF(s)/ME(s) information model defined in TS 28.541 [6]

Table 6.3-1: Management services for NF provisioning

6.4 Management services for network and sub-network provisioning

The management services for network and sub-networks provisioning are listed in table 6.4-1.

M. 0	MnS Component of type A	MnS Component of type B
MnS name	(Operations and notifications)	(information model)
	Operations defined in clause 5 of TS 28.532 [8]: - createMOI operation	IOC(s) of sub-network, as defined in TS 28.541 [6]
Provisioning for	- modifyMOIAttributes operation	
network and sub- networks	- getMOIAttributes operation	
	- deleteMOI operation	
	Operation defined in clause 6.5: - AllocateNetwork operation	
	Operations defined in clause 5 of TS 28.532 [8]:	IOC(s) of sub-network, as defined in TS 28.541 [6]
	- subscribe operation	
	- unSubscribe operation	
	Notifications defined in clause 5 of TS 28.532 [8]:	
Provisioning data report for sub-networks	 notifyMOICreation notification 	
	- notifyMOIDeletion notification	
	- notifyMOIAttributeV alueChanges notification	

Table 6.4-1: Management services for network and sub-network provisioning

6.5. Operations of provisioning

6.5.1 AllocateNsi operation

6.5.1.1 Description

This operation is invoked by network slice provisioning MnS consumer to request the provider to allocate a network slice instance to satisfy network slice related requirements. The provider may create a new NSI or using existing NSI to satisfy the request. The requirements in the request are compared/matched against the actual capabilities of all candidate NSIs by the provider. If an existing NSI can be found, it is eligible for allocation, or else a new NSI is created, provided that the required NSSIs can be created.

Parameter Name	Support Qualifier	Information Type / Legal Values	Comment
attributeListIn		LIST OF SEQUENCE<	This parameter specifies the network slice related
		,	requirements defined in ServiceProfile in Clause 6.3.3
		value>	in TS 28.541 [6].

6.5.1.2 Input parameters

6.5.1.3 Output parameters

Parameter name	Support Qualifier	Matching Information / Legal Values	Comment
attributeListOut	М	LIST OF SEQUENCE< attribute name, attribute value>	This list of name/value pairs contains the attributes of the ServiceProfile [6] which has been allocated and the actual value assigned to each.
status	М	ENUM (OperationSucceeded, OperationFailed)	An operation may fail because of a specified or unspecified reason.
networkSliceDN	Μ	The DN of NetworkSlice MOI uniquely identifying the network slice instance.	

6.5.2 AllocateNssi operation

6.5.2.1 Description

This operation is invoked by network slice subnet provisioning MnS consumer to request the provider to allocate a network slice subnet instance to satisfy the network slice subnet related requirements. The provider may create a new NSSI or using existing NSSI to satisfy the request. The requirements in the request are compared/matched against the actual capabilities of all candidate NSSIs by the provider. If an existing NSSI can be found it is eligible for allocation, or else a new NSSI is created, provided that enough resources are available.

6.5.2.2 Input parameters

Parameter Name	Support Qualifier	Information Type / Legal Values	Comment
attributeListIn		attribute name, attribute	This parameter specifies the network slice subnet related requirements defined in SliceProfile in Clause 6.3.4 in TS 28.541 [6].

6.5.2.3 Output parameters

Parameter name	Support Qualifier	Matching Information / Legal Values	Comment
attributeListOut	М		This list of name/value pairs contains the attributes of the SliceProfile [6] which has been allocated and the actual value assigned to each.
status	М	ENUM (OperationSucceeded, OperationFailed)	An operation may fail because of a specified or unspecified reason.
networkSliceSubnetDN	Μ	The DN of NetworkSliceSubnet MOI uniquely identifying the network slice subnet instance.	

6.5.3 DeallocateNsi operation

6.5.3.1 Description

This operation is invoked by network slice provisioning MnS consumer to request the provider to deallocate a service profile in an NSI. The provider may terminate the requested NSI or modify the requested NSI without termination to satisfy the request.

6.5.3.2 Input parameters

Parameter Name	Support Qualifier	Information Type / Legal Values	Comment
networkSliceDN	М	The DN of NetworkSlice MOI uniquely identifying the network slice instance.	
serviceProfileId	М	identifies the service profile in an NSI.	It specifies the global unifique identifier of the service profile in the NSI which is to be deallocated.

6.5.3.3 Output parameters

Parameter name	Support Qualifier	Matching Information / Legal Values	Comment
status		· · · · · · · · · · · · · · · · · · ·	An operation may fail because of a specified or unspecified reason.

6.5.4 DeallocateNssi operation

6.5.4.1 Description

This operation is invoked by network slice subnet provisioning MnS consumer to request the provider to deallocate a slice profile in an NSSI. The provider may terminate the requested NSSI or modify the requested NSSI without termination to satisfy the request.

6.5.4.2 Input parameters

Parameter Name	Support Qualifier	Information Type / Legal Values	Comment
networkSliceSubnetDN		The DN of NetworkSliceSubnet MOI identifying the network slice subnet instance.	
sliceProfileId		profile in an NSSI.	It specifies the unifique identifier of the slice profile in the NSSI which is to be deallocated.

6.5.4.3 Output parameters

Parameter name	Support Qualifier	Matching Information / Legal Values	Comment
status	Μ		An operation may fail because of a specified or unspecified reason.

6.5.5 AllocateNetwork operation

6.5.5.1 Description

This operation is invoked by allocateNetwork operation service consumer to request the provider to satisfy the network related requirements.

6.5.5.2 Input parameters

Parameter Name	Support Qualifier	Information Type / Legal Values	Comment
attributeListIn		attribute name, attribute	This parameter specifies the network related requirements defined in ServiceProfile in Clause 6.3.3 in TS 28.541 [6].

6.5.5.3 Output parameters

Parameter name	Support Qualifier	Matching Information / Legal Values	Comment
serviceProfileId	М		A unique identifier of the network related requirements which have been supported by the allocated network.
status	Μ	ENUM (OperationSucceeded, OperationFailed)	An operation may fail because of a specified or unspecified reason.

7 Provisioning procedures of networks and network slicing

7.1 General

The procedures of provisioning of 5G networks are listed in this following subclauses.

7.2 Procedure of Network Slice Instance Allocation

The Figure 7.2-1 illustrates the procedure of creating a new NSI or using an existing NSI to satisfy the required network slice related requirements.

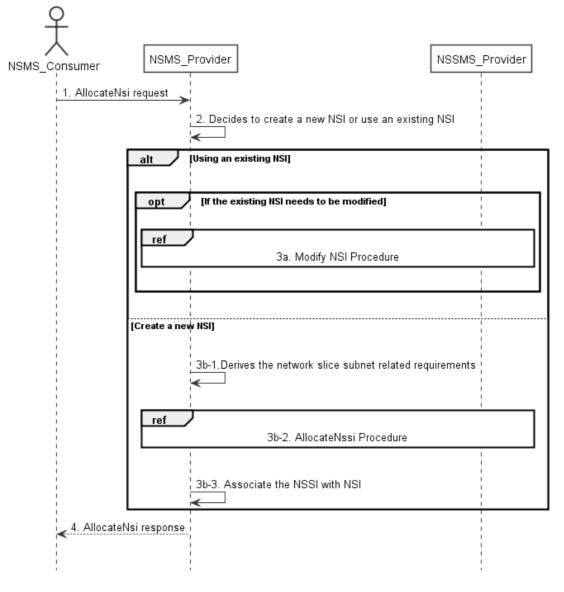


Figure 7.2-1: Network Slice Instance Allocation Request procedure

- Network Slice Management Service Provider (NSMS_Provider) receives an AllocateNsi request (see AllocateNsi operation defined in clause 6.5.1) from Network Slice Management Service Consumer (NSMS_Consumer) with network slice related requirements (the network slice related requirements are defined as the attributes in the ServiceProfile see clause 6.3.3 in TS 28.541 [6]).
- 2) Based on the network slice related requiremen and the knowledge of the capabilities of existing deployed network slices, the NSMS_Provider compare/match the provided requirements against all the candidate NetworkSlice instances, and then decides whether to use an existing NSI or create a new NSI. If the network slice related requirements allow the requested NSI to be shared and if an existing suitable NSI can be reused, the NSMS_Provider may decide to use the existing NSI.
- 3a) If using an existing NSI and the existing NSI needs to be modified to satisfy the network slice related requirements, the NSMS_Provider invokes the procedure to modify the existing NSI as described in clause 7.6.
- 3b-1) If creating a new NSI, the NSMS_Provider derives the network slice subnet related requirements from the received network slice related requirements. Before NSMS_Provider derives the network slice subnet related requirements, NSMS_Provider may invoke corresponding network slice subnet capability information querying procedure as described in clause 7.8.
- 3b-2) The NSMS_Provider invokes the NSSI allocation procedure as described in clause 7.3.Before NSMS_Provider invokes the NSSI allocation procedure, NSMS_Provider may invoke corresponding network slice subnet feasibility check procedure as described in clause 7.14.

- 3b-3) The NSMS_Provider creates the MOI for NetworkSlice and configures the MOI with the DN of MOI for the NetworkSliceSubnet, other configuration information may be configured for the created MOI.
- NOTE: The detailed configuration information is described in network slice NRM (see NetworkSlice IOC defined in clause 6.3.1 in TS 28.541 [6]).
- 4) The NSMS_Provider sends NSI allocation result (see AllocateNsi operation defined in clause 6.5.1) to the NSMS_Consumer. If an existing NSI is modified or a new NSI is created successfully to satisfy the network slice related requirements, the result includes the relevant network slice instance information (see NetworkSlice IOC defined in clause 6.3.1 in TS 28.541 [6]):
 - DN of the NetworkSlice.

Otherwise the result may include the reason of failure, for example, the required latency or user number cannot be satisfied, or the physical resource is not enough.

7.3 Procedure of Network Slice Subnet Instance Allocation

The Figure 7.3-1 illustrates the procedure of creating a new network slice subnet instance or using an existing network slice subnet instance to satisfy the required network slice subnet related requirements.

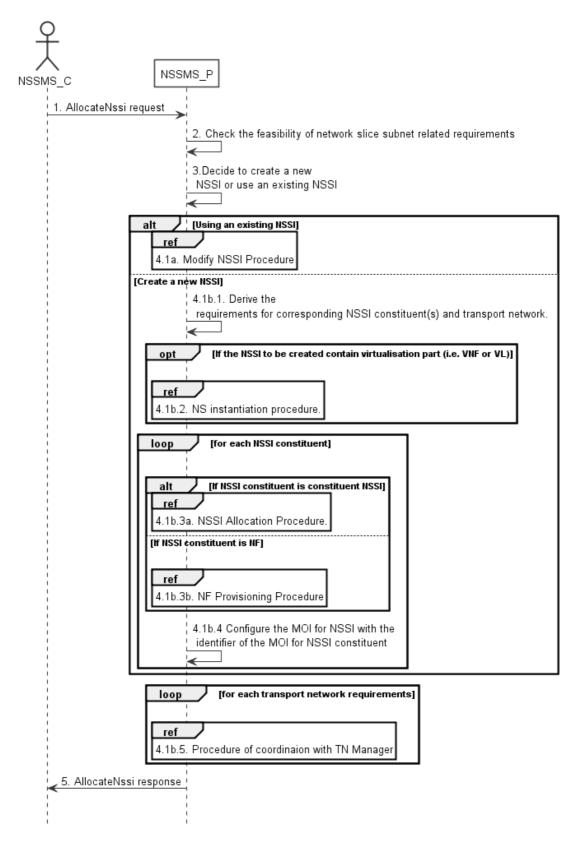


Figure 7.3-1: Network Slice Subnet Instance Allocation Request procedure

 Network Slice Subnet Management Service Provider (NSSMS_P) receives an AllocateNssi request (see AllocateNssi operation defined in clause 6.5.2) from Network Slice Subnet Management Service Consumer (NSSMS_C) with network slice subnet related requirements (network slice subnet related requirements defined in SliceProfile see clause 6.3.4 in TS 28.541 [6]).

- 2) NSSMS_P check the feasibility of network slice subnet related requirements. If the network slice subnet related requirements can be satisfied, the following step 3) are needed, else go to step 5).
- 3) Based on the network slice subnet related requirements and the existing NSSI capabilities, NSSMS_P decides whether to use an existing NSSI or create a new NSSI. If the network slice subnet related requirements allow the requested NSSI to be shared and if an existing suitable NSSI can be reused, the NSSMS_P decides to use the existing NSSI.
- 4.1a) If using an existing NSSI and the existing NSSI needs to be modified to satisfy the network slice subnet related requirements, the NSSMS_P invokes the procedure to modify the existing NSSI as described in clause 7.7.
- 4.1b.1) If creating a new NSSI, the NSSMS_P creates the NetworkSliceSubnet MOI. NSSMS_P derives the corresponding network slice subnet constituent (i.e. NF, constituent NSS) related requirements and transport network related requirements (e.g. 3GPP endpoint information, latency requirements, bandwidth requirements and isolation requirements) from the received network slice subnet related requirements. Part of these requirements may be referenced by attribute "epTransportRef" as defined in clause 6.3.2.2 in TS 28.541[6]. Before NSSMS_Provider derives the constituent network slice subnet related requirements, NSMS_Provider may invoke corresponding network slice subnet capability information querying procedure as described in clause 7.8.2.
- 4.1b.2)If the NSSI to be created contains virtualisation part (i.e. VNF or VL), NSSMS_P derives the NS instance instantiation information information is described in clause 7.3.2.2 and clause 7.3.3.2 [3]) based on network slice subnet related requirements. NSSMS_P determines new VNF instance(s) that need to be deployed and the existing VNF instance(s) that need to be reused according to the necessary network function(s) and then derives the profile of virtual link(s) according to the connection requirements between the network functions. NSSMS_P chooses a proper NSD deployment flavour and creates data concerning the SAPs of the NS instance. NSSMS_P invokes the NS instantiation procedures to create a NS instance. NSSMS_P configures the NSS MOI with the NS instance identifier.
- NOTE: NS instantiation procedure is described in TS 28.526 [7].
- 4.1b.3) For each required NSSI constituent, the following step 4.1b.3a) and 4.1b.3b) are needed:
- 4.1b.3a) If the required NSSI constituent is constituent NSSI, NSSMS_P invokes NSSI Allocation Procedure.
- 4.1b.3b) If the required NSSI constituent is NF instance, NSSMS_P invokes NF Creation Procedure as described in clause 7.10 or NF Modification Procedure as described in clause 7.11.
- 4.1b.4)NSSMS_P configures the NetworkSliceSubnet MOI with the DN of the MOI for NSSI constituent (i.e. ManagedFunction MOI, NetworkSliceSubnet MOI).
- 4.1b.5)For each required transport network related requirements, NSSMS_P invokes corresponding procedure of coordination with relevant TN Manager to handle the TN part as described in clause 7.9.
- 5) The NSSMS_P sends the NSSI allocation result (see AllocateNssi operation defined in clause 6.5.2) to the NSSMS_C. If the NSSI is created successfully, the result includes the relevant constituent network slice subnet instance information (see NetworkSliceSubnet IOC defined in clause 6.3.2 in TS 28.541 [6]):
 - DN of the NetworkSliceSubnet MOI.
 - NS instance Info (e.g. NSinstanceId)

Otherwise the result may include the reason of failure, for example, the required latency or user Number cannot be satisfied, or the physical resource is not enough.

7.4 Procedure of Network Slice Instance Deallocation

Figure 7.4-1 depicts the procedure of deallocating a network slice instance by the network slice management service provider to satisfy the NSI deallocation request received from an authorized consumer.

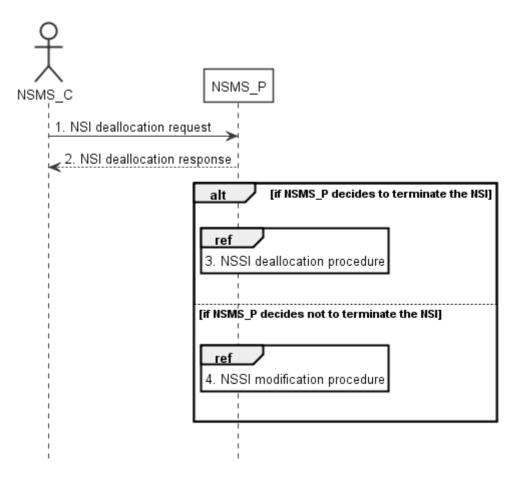


Figure 7.4-1: Network slice instance deallocation procedure

- The network slice management service provider (NSMS_P) receives a NSI deallocation request (see DeallocateNsi operation defined in clause 6.5.3) from network slice management service consumer (NSMS_C) indicating that the NetworkSlice MOI is no longer needed for the given requirements i.e ServiceProfile.
- 2) The NSMS_P sends the NSI deallocation response (see DeallocateNsi operation defined in clause 6.5.3) to NSMS_C.
- 3) The NSMS_P may decide to terminate the NSI, then it invokes the NSSI deallocation procedure as described in clause 7.5.
- 4) The NSMS_P may decide not to terminate the NSI but to modify the NSI, then it invokes the NSI modification procedure as described in clause 7.6.

7.5 Procedure of network slice subnet instance deallocation

Figure 7.5-1 depicts the procedure of deallocating a network slice subnet instance by the network slice subnet management service provider to satisfy the NSSI deallocation request received from an authorized consumer.

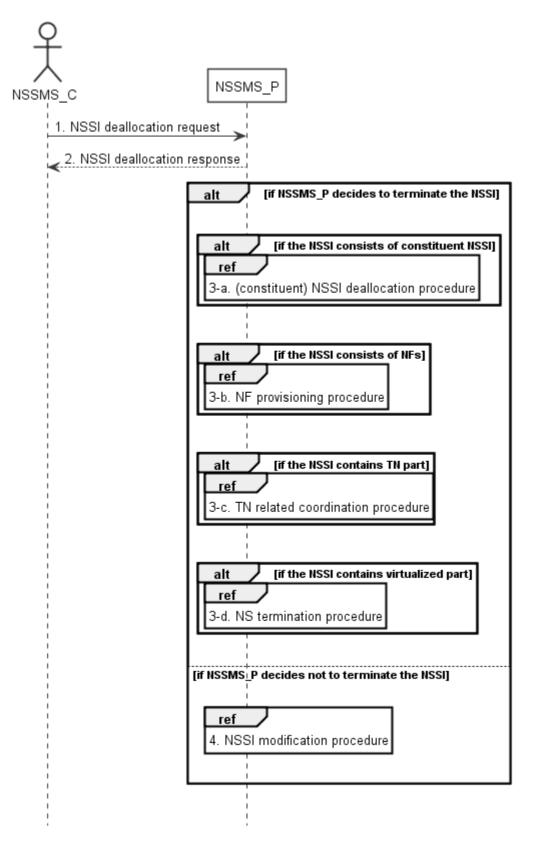


Figure 7.5-1: Network slice subnet instance deallocation procedure

 The network slice subnet management service provider (NSSMS_P) receives NSSI deallocation request (see DeallocateNssi operation defined in clause 6.5.4) from network slice subnet management service consumer (NSSMS_C) indicating that the NetworkSliceSubnet MOI is no longer needed for the given requirements i.e SliceProfile.

- 2) NSSMS_P sends response (see DeallocateNssi operation defined in clause 6.5.4) of NSSI deallocation service to NSSMS_C.
- 3-a) NSSMS_P may decide to terminate the NSSI, it invokes (constituent) NSSI deallocation procedure as described in clause 7.5 if the NSSI consists of constituent NSSI.
- 3-b) NSSMS_P invokes NF deletion procedure as described in clause 7.12 only if the NF is dedicated for this NSSI and not being used by any other NSSI in the network, otherwise, NSSMS_P invokes NF modification procedure as described in clause 7.11.
- 3-c) NSSMS_P invokes TN related coordination procedure with responsible manager as described in clause 7.9 if the NSSI consists of TN part.
- 3-d) NSSMS_P invokes NS termination procedure if the NSSI contains virtualized part.
- NOTE: NS termination procedure is described in TS 28.526 [7].
- 4) NSSMS_P may decide not to terminate the NSSI, it invokes NSSI modification procedure as described in clause 7.7.

7.6 Procedure of Network Slice Instance Modification

The Figure 7.6-1 illustrates the procedure of modifying an existing NSI.

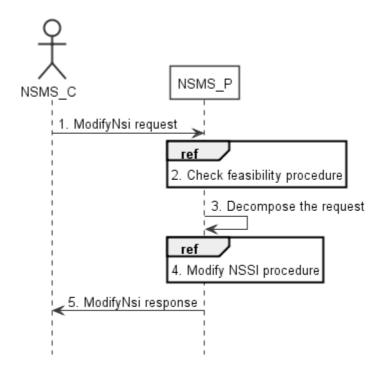


Figure 7.6-1: Network Slice Instance Modification Request procedure

- Network Slice Management Service Provider (NSMS_P) receives a modifyMOIAttributes operation defined in TS 28.532 [8] from Network Slice Management Service Consumer (NSMS_C) with the DN of NetworkSlice MOI and the new network slice related requirements (see ServiceProfile defined in clause 6.3.3 in TS 28.541[6]).
- 2) Based on the new network slice related requirements, NSMS_P invokes the feasibility check procedure. If the modification requirements can be satisfied, go to step 3), else go to step 5).
- 3) NSMS_P decomposes the NetworkSlice MOI modification request into NSSI modification request(s), i.e., generating the new network slice subnet related requirements for each NSSI if needed.
- 4) NSMS_P, as the role of Network Slice Subnet Management Service Consumer (NSSMS_C), invokes the NSSI modification procedure.

5) NSMS_P sends NSI modification result (see modifyMOIAttributes operation defined in TS 28.532 [8]) to NSMS_C.

7.7 Procedure of Network Slice Subnet Instance Modification

The Figure 7.7-1 illustrates the procedure of modifying an existing NSSI.

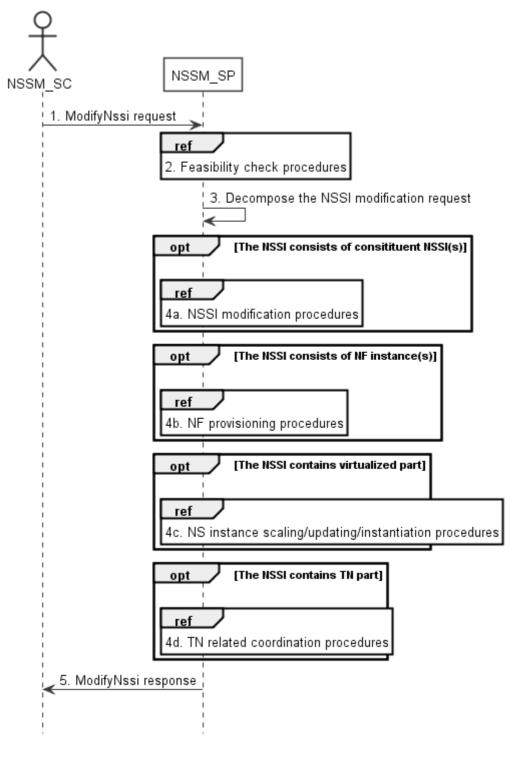


Figure 7.7-1: Network Slice Subnet Instance Modification Request procedure

- Network Slice Subnet Management Service Provider (NSSM_SP) receives a modifyMOIAttributes operation defined in TS 28.532 [8] from Network Slice Subnet Management Service Consumer (NSSM_SC) with the DN of NetworkSliceSubnet MOI and the new network slice subnet related requirements (see SliceProfile defined in clause 6.3.3 in TS 28.541[6]).
- 2) Based on the new network slice subnet related requirements, NSSM_SP invokes the feasibility check procedure. If the modification requirements can be satisfied, go to step 3), else go to step 5).
- 3) NSSM_SP decomposes the NetworkSliceSubnet MOI modification request into modification requests for each NSSI constituent.
- 4a) If the requested NSSI constituent is constituent NSSI, NSSM_SP invokes NSSI modification procedure as described in clause 7.7.
- 4b) If the requested NSSI constituent is NF instance, NSSM_SP invokes NF creation procedure as described in clause 7.10 or NF modification procedure as described in clause 7.11.
- 4c) If the NSSI contains the virtualized part, NSSM_SP invokes the NS instance scaling and/or NS instance updating and/or NS instance instantiation procedure as described in TS 28.526 [7].
- 4d) If the NSSI contains the TN part, NSSM_SP invokes the TN related coordination procedure as described in clause 7.9.
- 5) NSSM_SP sends NSSI modification results (see modifyMOIAttributes operation defined in TS 28.532 [8]) to NSSM_SC.

7.8 Procedure of Obtaining Network Slice Subnet Management Service Producer Capability

7.8.1 Introduction

The clause illustrates possible procedures of obtaining network slice subnet capability information (e.g. supported maximum latency, supported capacity (e.g. maximum user number)) of network slice subnet instance(s) which can be provided by network slice subnet management service provider.

7.8.2 Querying Network Slice Subnet Capability Information

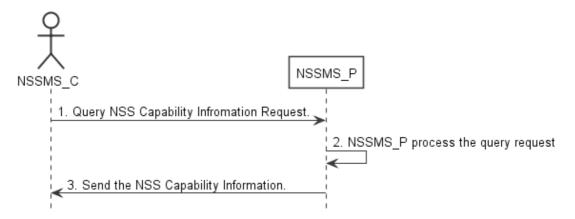


Figure 7.8-2: Procedure of querying network slice subnet capability information

- 1) Network Slice Subnet Management Service Consumer (NSSMS_C) wants to query the NSS capability information of the NSSI(s) which can be provided by corresponding Network Slice Subnet Management Service Producer (NSSMS_P) NSSMS_C sends getMOIAttributes operation (defined in TS 28.532 [8]), for NetworkSliceSubnetProviderCapabilities IOC, to NSSMS_P to obtain the NSS capability information of the NSSI(s) which can be provided by corresponding NSSMS_P.
- 2) NSSMS_P processes the NSS capability information querying request.

- NSSMS_P sends the NSS capability information (e.g. supported maximum latency, supported capacity (e.g. user number)) of NSSI(s) that can be provided by itself, as a response to getMOIAttributes operation (as defined in TS 28.532 [8]), to NSSMS_C.
- 7.8.3 Void

7.9 Procedure of TN coordination supporting network slicing

7.9.1 Introduction

This clause describes procedures of coordination with TN Manager to handle TN part supporting network slicing.

NOTE: The present document: addresses interactions with NFVO as TN manager, interactions with other types of TN Manager (e.g. Optical, IP bearer transport network, etc.) have not been addressed.

7.9.2 Interaction with NFVO as TN Manager

This clause considers the procedure of interaction between the 3GPP management system and the NFVO, which behaves as TN Manager, to satisfy the TN related requirements for the virtual links used in NSSI. The procedure is applicable to creation and modification of the NSSI.




Figure 7.9.2-1: Interaction with NFVO as TN manager to support network slicing

- Network Slice Subnet Management Service Provider (NSSMS_P) derives the TN related requirements (e.g. 3GPP endpoint information, latency requirements, bandwidth requirements, isolation requirements) for the TN part to be used in the NSSI.
- 2) To satisfy the TN related requirements NSSMS_P invokes the corresponding NS instance lifecycle management procedures as described in TS 28.526 [7].
- 3) After the NFVO executes the requested operation, it sends the corresponding notification to the NSSMS_P as described in TS 28.526 [7].

7.10 Procedure of NF instance creation

The Figure 7.10-1 illustrates the procedure of creating a new network function instance to satisfy the required network function related requirements.

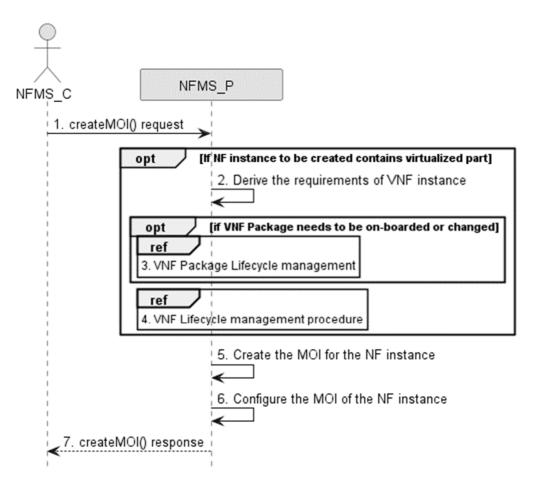


Figure 7.10-1: Network Function Instance Creation procedure

- Network Function Management Service Provider (NFMS_P) receives a createMOI, for ManagedFunction IOC, request from Network Function Management Service Consumer (NFMS_C) with network function related requirements.
- NOTE: The network function related requirements see information model definition for NR NRM in clause 4 and information model definition for 5GC NRM in clause 5 in TS 28.541[6].
- 2) If NF instance to be created contains virtualized part, NFMS_P derives the requirements for VNF instance based on the network function related requirements.
- 3) If corresponding VNF Package needs to be on-boarded or changed, the NFMS_P invoke corresponding VNF Package management procedure as described in clause 4.3 in TS 28.526 [7].
- 4) The NFMS_P invokes VNF lifecycle management with requirements for VNF instance as descried in clause 4.2.2.2 in TS 28.526 [7].
- 5) The NFMS_P creates the MOI for the ManagedFunction to be created. If the ManagedFunction contains virtualized part, the NFMS_P may send the request of creating the MOI to the NFMS_P in the ManagedFunction.
- 6) The NFMS_P configures the new created MOI with corresponding configuration information (see information model definition for NR NRM in clause 4 and information model definition for 5GC NRM in clause 5 in TS 28.541[6]).
- 7) The NFMS_P sends the createMOI response to NFMS_C with DN of MOI for ManagedFunction.

7.11 Procedure of NF instance modification

The Figure 7.11-1 illustrates the procedure of modify NF instance.

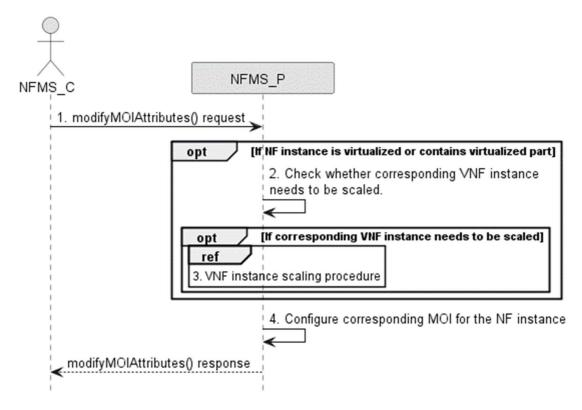


Figure 7.11-1: Network Function Instance Modify procedure

- Network Function Management Service Provider (NFMS_P) receives a modifyMOIAttributes operation defined in TS 28.532 [8] from Network Function Management Service Consumer (NFMS_C) with DN of MOI for ManagedFunction and network function related requirements.
- NOTE: The network funcation related requirements see information model definition for NR NRM in clause 4 and information model definition for 5GC NRM in clause 5 in TS 28.541[6].
- 2) If ManagedFunction instance contains virtualized part, NFMS_P checks whether corresponding VNF instance needs to be scaled to satisfy the network function related requirements.
- 3) If corresponding VNF instance needs to be scaled, NFMS_P invokes corresponding VNF instance scaling procedure as described in clause 4.2.3 in TS 28.526 [7].
- 4) NFMS_P reconfigures corresponding ManagedFunction MOI.
- 5) The NFMS_P sends the response (see modifyMOIAttributes operation defined in TS 28.532 [8]) to NFMS_C.

7.12 Procedure of NF instance deletion

The Figure 7.12-1 illustrates the procedure of deleting NF instance.

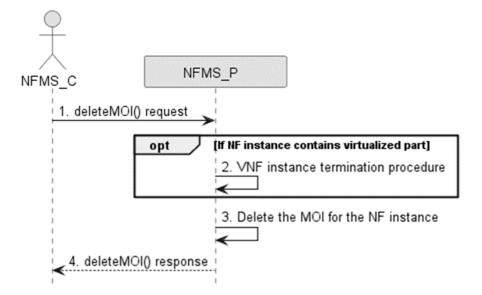


Figure 7.12-1: Network Function Instance Deletion procedure

- 1) Network Function Management Service Provider (NFMS_P) receives deletetMOI from Network Function Management Service Consumer (NFMS_C) with DN of ManagedFunction MOI.
- 2) If the ManagedFunction instance contains virtualized part, NFMS_P invokes VNF instance termination procedure as described in clause 4.2.4 in TS 28.526 [7].
- 3) NFMS_P deletes the ManagedFunction MOI.
- 4) NFMS_P sends the response (see deleteMOI operation defined in TS 28.532 [8]) to NFMS_C.

7.13 Procedure of feasibility check and reservation of NSI

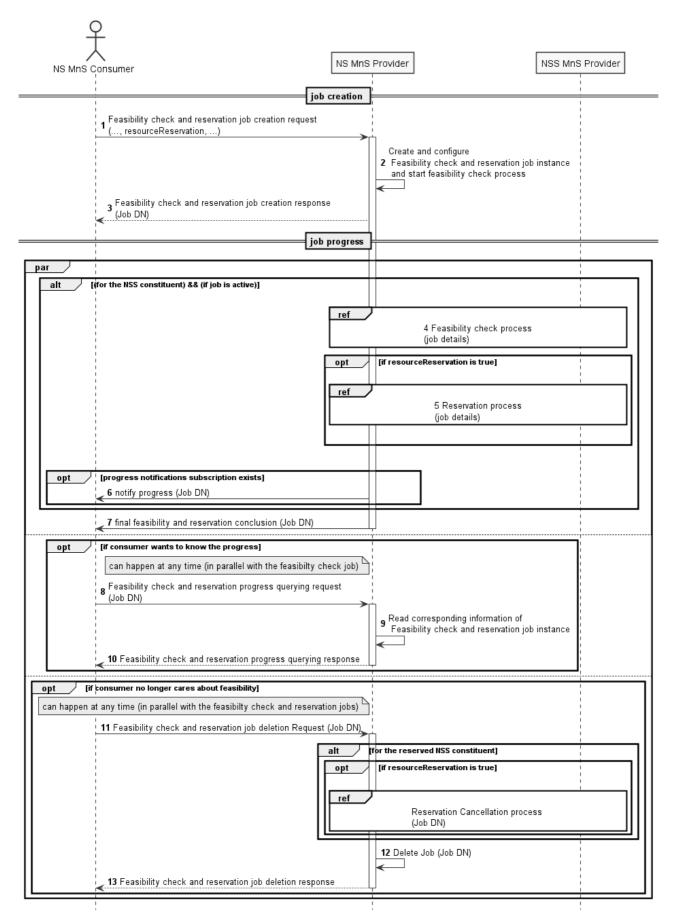


Figure 7.13-1 Network slice feasibility check and reservation procedure

- Network Slice Management Service Provider (NS MnS Provider) receives a feasibility check with or without
 reservation job creation request (see createMOI operation defined in TS 28.532 [8]) from Network Slice
 Management Service Consumer (NS MnS Consumer) with feasibility check and reservation requirements
 (including serviceProfile, resourceReservation and requestedReservationExpiration of
 FeasibilityCheckAndReservationJob IOC defined in TS 28.541 [6]). The request is to check whether the network
 slice related requirements (i.e., ServiceProfile) can be satisfied and optionally be requested to be reserved. The
 resourceReservation attribute in the request may indicate whether reservation is also requested or not.
- NS MnS Provider creates the FeasibilityCheckAndReservationJob instance and configures the attribute "ServiceProfile" and other attributes received from the request and NS MnS Provider starts executing the feasibility check process.
- NS MnS Provider sends the feasibility check and reservation job creation response with the DN of the FeasibilityCheckAndReservationJob instance (see createMOI operation defined in TS 28.532 [8]) to NS MnS Consumer.
- 4) NS MnS Provider performs feasibility check locally on whether the resources are available.
 - NS MnS Provider may invoke the feasibility check and reservation procedure for the constituent network slice subnet as described in clause 7.14
- 5) NS MnS Provider performs resource reservation process when resourceReservation is True and feasibilityResult is feasible.
- 6) The NS MnS Consumer may subscribe for the attribute value change notifications for this specific job or for any of the job(s) created by it to receive any asynchronous job progress notifications for those job(s). NS MnS Provider then sends the asynchronous job progress notification for feasibility check and reservation process with processMonitor attributes.
- 7) NS MnS Provider sends the final notification with the feasibility check and reservation status (including feasibilityResult, inFeasibleReason, resourceReservationStatus, reservationFailureReason, reservationExpiration and recommendedRequirements of FeasibilityCheckAndReservationJob IOC in TS 28.541 [6]).
- 8-10) Once after step 3, NS MnS Consumer can send query request to NS MnS Provider any time, to know the feasibility check and reservation job status and receive the feasibility check and reservation job status.
- 11-13) NS MnS consumer can request to delete the feasibility check and reservation job any time and the NS MnS Provider deletes the Job and sends the Job deletion response. NS MnS Provider will cancel the resource reservation when the feasibility check and reservation job is deleted.

7.14 Procedure of feasibility check and reservation of network slice subnet




Figure 7.14-2 Network slice subnet feasibility check and reservation procedure

- Network Slice Subnet Management Service Provider (NSS MnS Provider) receives a feasibility check with or without reservation job creation request (see createMOI operation defined in TS 28.532 [8]) from Network Slice Subnet Management Service Consumer (NSS MnS Consumer) with feasibility check and reservation requirements (including sliceProfile, resourceReservation and requestedReservationExpiration defined in FeasibilityCheckAndReservationJob IOC defined in TS 28.541 [6]). The request is to check whether the network slice subnet related requirements (i.e. SliceProfile) can be satisfied and optionally be requested to be reserved. The resourceReservation attribute in the request may indicate whether reservation is also requested or not.
- NSS MnS Provider creates the FeasibilityCheckAndReservationJob instance and configures the attribute "SliceProfile" and other attributes received from the request and NSS MnS Provider starts executing the feasibility check process.
- 3) NSS MnS Provider sends the feasibility check and reservation job creation response for the received DN of theFeasibilityCheckAndReservationJob (see createMOI operation defined in TS 28.532 [8]) requests to NSS MnS Consumer.
- 4) NSS MnS Provider performs feasibility check locally (e.g 3GPP MnFs) on whether the resources are available.

NSS MnS Provider may optionally perform feasibility check with other entities in control of the network slice subnet constituents (e.g., MANO, TN Manager) of the network slice subnet.

- 5) NSS MnS Provider performs resource reservation process when resourceReservation is True and feasibilityResult is feasible.
- 6) The NSS MnS Consumer may subscribe for the attribute value change notifications for this specific job or for any of the job(s) created by it to receive any asynchronous job progress notifications for those job(s). NSS MnS Provider then sends the asynchronous job progress notification for feasibility check and reservation process with processMonitor attributes.
- 7) NSS MnS Provider sends the final notification with the feasibility check and reservation status (including feasibilityResult, inFeasibleReason, resourceReservationStatus, reservationFailureReason, reservationExpiration and recommendedRequirements defined in FeasibilityCheckAndReservationJob IOC in TS 28.541 [6]).
- 8-10) Once after step 3, NSS MnS Consumer can send query request to NSS MnS Provider any time, to know the feasibility check and reservation job status and receive the feasibility check and reservation job status.

11-13) NSS MnS consumer can request to delete the feasibility check and reservation job any time and the NSS MnS Provider deletes the Job and sends the Job deletion response. NSS MnS Provider will cancel the resource reservation when the feasibility check and reservation job is deleted.

7.15 Void

7.16 Procedure of allocating network with or without slicing for communication services

The Figure 7.16-1 illustrates the procedure of allocating network with or without slicing for communication services.

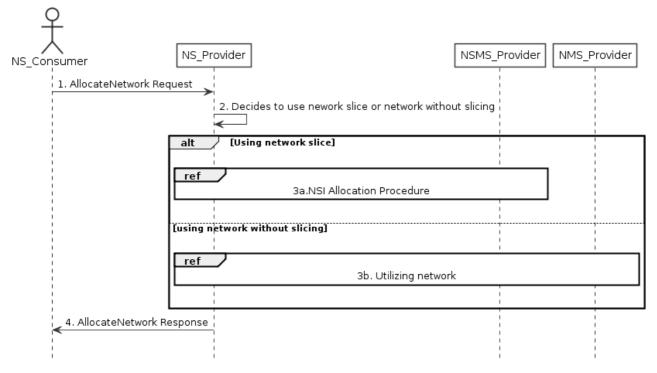


Figure 7.16-1 Allocating network with or without slicing for communication services

- Network Service Provider (NS_Provider) receives AllocateNetwork request (see AllocateNetwork operation defined in clause 6.5.5) from Network Service Consumer (NS_Consumer). The received request includes network related service requirements (e.g. isolation, latency, coverage).
- 2) NS_Provider decides to use the network with or without slicing depending on these network related service requirements based on some internal admission control.
- 3) Based on the decision by NS_Provider:
 - 3a) If NS_Provider decides to use a network with slicing, network slice instance allocation procedures in clause7.2 follows. These procedures may result a new network slice to be created, or use an existing network slice with modification.
 - 3b)If NS_Provider decides to use network without slicing, the network without slicing is utilized to satisfy the network related service requirements, there may be modification of the existing network or creation of a new network.
- 4) NS_Provider sends the AllocateNetwork response (see AllocateNetwork operation defined in clause 6.5.5) to NS_Consumer.

7.17 Procedure of management interaction with NFV MANO for network service priority

The Figure 7.17-1 illustrates the procedure of management interaction with NFV MANO for network service priority.

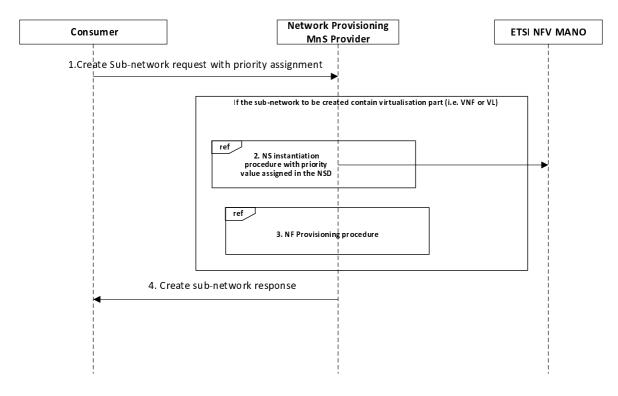


Figure 17.1-1: Management interaction with NFV MANO

- 1. Network provisioning management service provider receives a CreateMOI requrest for SubNetwork IOC from a consumer. In the request, the priority is assigned by providing the value to the priorityLabel attribute.
- 2. If the sub-network to be created contains virtualisation part (i.e. VNF or VL), Network provisioning management service provider chooses a proper NSD deployment flavour with appropriate priority (see clause 6.3.2.2 in ETSI GS NFV-IFA 014 [12]) according to the value of priorityLabel attribute in the CreateMOI requrest. Network provisioning management service provider invokes the NS instantiation procedures to create a NS instance.
- Note: NS instantiation procedure is described in TS 28.526 [7].
- 3. For each constituent NF, Network provisioning management service provider invokes NF Creation Procedure as described in clause 7.10.
- 4. The Network provisioning management service provider sends the response to the consumer with DN of MOI for the created sub-network.

8 Void

9 RESTful HTTP-based solution set of provisioning

9.1 Network slice provisioning management service

9.1.1 Mapping of operations

9.1.1.1 Introduction

Table 9.1.1-1: Mapping of IS operations to SS equivalents

IS operation	HTTP	Resource URI	Qualifier
	Method		
allocateNsi	POST	{MnSRoot}/NSProvMnS/{MnSVersion}/ServiceProfile	М
deallocateNsi	DELETE	{MnSRoot}/NSProvMnS/{MnSVersion}/ServiceProfile={ServiceProfileId}	М

9.1.1.2 Operation allocateNsi

This operation is to allocate a network slice instance provided by the service provider, the network slice instance may be new or existing.

Table 9.1.2-1: Mapping of IS operation input parameters to SS equivalents (HTTP POST)

IS operation parameter name	SS parameter location	SS parameter name	SS parameter type	Qualifier
attributeListIn	request body	n/a	n/a	М

Table 9.1.2-2: Mapping of IS operation output parameters to SS equivalents (HTTP POST)

IS operation parameter name	SS parameter location	SS parameter name	SS parameter type	Qualifier
attributeListOut	response body	n/a	n/a	М
status	response status codes	n/a	n/a	М
	response body	error	ErrorResponse	0
networkSliceDN	response body	n/a	Resource	М

The message flow for allocation is as follows:

- 1. The MnS consumer sends a HTTP POST request to the MnS producer.
 - The target URI is equal to the concatenation of URI of the parent resource of resource to be created, and the resource (in this case ServiceProfile) to be created.
 - The message body shall carry the complete representation of the resource to be created. The resource identifier shall be absent or carry null semantics.
- 2. The MnS producer sends a HTTP POST response to the MnS consumer.
 - On success, "201 Created" shall be returned. The Location header shall carry the URI of the new resource (in this case ServiceProfile) and the message body shall contain the complete representation of the ServiceProfile and networkSliceDN identifying the NetworkSlice MOI created.
 - On failure, an appropriate error code shall be returned. The response message body may provide additional error information.

9.1.1.3 Operation deallocateNsi

This operation deallocate a service profile in an NSI. The provider may terminate the requested NSI or modify the requested NSI without termination to satisfy the request.

Table 9.1.1.3-1: Mapping of IS operation input parameters to SS equivalents (HTTP DELETE)

IS operation parameter name	SS parameter location	SS parameter name	SS parameter type	Qualifier
networkSliceDN	request body	n/a	Resource	М
serviceProfileId	Request body	n/a	Resource	М

Table 9.1.1.3-2: Mapping of IS operation output parameters to SS equivalents (HTTP DELETE)

IS operation parameter name	SS parameter location	SS parameter name	SS parameter type	Qualifier
status	response status codes	n/a	n/a	М
	response body	error	ErrorResponse	0

The message flow for deallocation is as follows:

- 1. The MnS consumer sends a HTTP DELETE request to the MnS producer.
 - The target URI is equal to the concatenation of URI of the parent resource and the resource (in this case ServiceProfile) to be deleted.
 - The message body shall contain the networkSliceDN identifying the NetworkSlice MOI.
- 2. The MnS producer sends a HTTP DELETE response to the MnS consumer.
 - On success, "204 No content" shall be returned.
 - On failure, an appropriate error code shall be returned. The response message body may provide additional error information.

9.1.2 Resources

- 9.1.2.1 Resource definitions
- 9.1.2.1.1 Resource ".../ServiceProfile
- 9.1.2.1.1.1 Description

This resource represents collects of network slice related requirement (i.e. ServiceProfiles).

9.1.2.1.1.2 URI

Resource URI: {MnSRoot}/NSProvMnS/{MnSVersion}/ServiceProfile

- 9.1.2.1.1.3 HTTP methods
- 9.1.2.1.1.3.1 POST

The POST method create a serviceProfile, the provider may create a NSI or using existing NSI to satisfy the serviceProfile.

This method shall support the request data structures, and the response data structures and response codes specified in the following tables.

Table 9.2.1.1.3.1-1: Data structures	supported by the POST R	equest Body on this resource

Name	DATA TYPE	Р	Cardinalit y	Description
	LIST OF SEQUENC E< attribute name, attribute value>	Μ		This parameter specifies the network slice related requirements or network related requirements defined in ServiceProfile in Clause 6.3.3 in TS 28.541 [6].

Table Y.2.1.1.3.1-2: Data structures supported by the POST Request Body on this resource

Name	DATA TYPE	Р	Cardinality	Description
attributeListO ut	LIST OF SEQUEN CE< attribute name, attribute value>	М	1	This list of name/value pairs contains the attributes of the SliceProfile[6] which has been allocated and the actual value assigned to each.
status	HTTP response code	Μ	1	HTTP response code 200 indicates "OperationSucceeded". All other HTTP response codes indicate "OperationFailed".
networkSliceDN	Resource	М	1	The DN of NetworkSlice MOI uniquely identifying the network slice instance.

9.1.2.1.1.3.2 DELETE

The DELETE method deletes a ServiceProfile.

This method shall support the request data structures, and the response data structures and response codes specified in the following tables.

Table 9.2.2.2.3.1-1: Data structures supported by the DELETE Request Body on this resource

Name	DATA TYPE	Р	Cardinalit y	Description
networkSliceDN	Resource	М	1	The DN of NetworkSlice MOI uniquely identifying the network slice instance.
serviceProfileId	Resource	М		It specifies the global unifique identifier of the service profile in the NSI which is to be deallocated.

Table 9.2.2.2.3.1-2: Data structures supported by the DELETE Request Body on this resource

Name	DATA TYPE	Р	Cardinality	Description
status	HTTP response code	М		HTTP response code 200 indicates "OperationSucceeded". All other HTTP response codes indicate "OperationFailed".

9.2 Network slice subnet provisioning management service

9.2.1 Mapping of operations

9.2.1.1 Introduction

Table 9.2.1.1-1: Mapping of IS operations to SS equivalents

IS operation	HTTP Method	Resource URI	Qualifier
allocateNssi	POST	{MnSRoot}/NSSProvMnS/{MnSVersion}/SliceSubnetMgmt/SliceProfile	М
deallocateNssi	DELETE	{MnSRoot}/NSSProvMnS/{MnSVersion}/SliceSubnetMgmt/SliceProfile={id}	M

9.2.1.2 Operation allocateNssi

This operation is to allocate a network slice instance provided by the service provider, the network slice subnet instance may be new or existing.

Table 9.2.1.2-1: Mapping of IS operation input parameters to SS equivalents (HTTP POST)

IS operation parameter name	SS parameter location	SS parameter name	SS parameter type	Qualifier
attributeListIn	request body	n/a	Resource	М

Table 9.2.1.2-2: Mapping of IS operation output parameters to SS equivalents (HTTP POST)

IS operation parameter name	SS parameter location	SS parameter name	SS parameter type	Qualifier
attributeListOut	response body	n/a	Resource	Μ
status	response status codes	n/a	n/a	М
	Response body	error	ErrorResponse	0
networkSliceSubnetDN	response body	n/a	Resource	М

The message flow for allocation is as follows:

- 1. The MnS consumer sends a HTTP POST request to the MnS producer.
 - The target URI is equal to the concatenation of URI of the parent resource of resource to be created, and the resource (in this case SliceProfile) to be created.
 - The message body shall carry the complete representation of the resource to be created. The resource identifier shall be absent or carry null semantics.
- 2. The MnS producer sends a HTTP POST response to the MnS consumer.
 - On success, "201 Created" shall be returned. The Location header shall carry the URI of the new resource (in this case SliceProfile) and the message body shall contain the complete representation of the SliceProfile and networkSliceSubnetDN identifying the NetworkSliceSubnet MOI created.

- On failure, an appropriate error code shall be returned. The response message body may provide additional error information.

9.2.1.3 Operation deallocateNssi

This operation deallocate a slice profile in an NSSI. The provider may terminate the requested NSSI or modify the requested NSSI without termination to satisfy the request.

Table 9.2.1.3-1: Mapping of IS operation input parameters to SS equivalents (HTTP DELETE)

IS operation parameter name	SS parameter location	SS parameter name	SS parameter type	Qualifier
networkSliceSubnetDN	request body	n/a	Resource	М
sliceProfileId	request body	n/a	Resource	М

Table 9.2.1.3-2: Mapping of IS operation output parameters to SS equivalents (HTTP DELETE)

IS operation parameter name	SS parameter location	SS parameter name	SS parameter type	Qualifier
status	response status codes	n/a	n/a	М
	response body	error	ErrorResponse	0

The message flow for deallocation is as follows:

- 1. The MnS consumer sends a HTTP DELETE request to the MnS producer.
 - The target URI is equal to the concatenation of URI of the parent resource and the resource (in this case SliceProfile) to be deleted.
 - The message body shall contain the networkSliceSubnetDN identifying the NetworkSliceSubnet MOI.
- 2. The MnS producer sends a HTTP DELETE response to the MnS consumer.
 - On success, "204 No content" shall be returned.
 - On failure, an appropriate error code shall be returned. The response message body may provide additional error information.

9.2.2 Resources

- 9.2.2.1 Resource definitions
- 9.2.2.1.1 Resource ".../SliceProfile
- 9.2.2.1.1.1 Description

This resource represents collects of network slice subnet related requirements (i.e. SliceProfile).

9.2.2.1.1.2 URI

Resource URI: {MnSRoot}/NSSProvMnS/{MnSVersion}/SliceSubnetMgmt/SliceProfile

- 9.2.2.1.1.3 HTTP methods
- 9.2.2.1.1.3.1 POST

The POST method create a SliceProfile, the provider may create a new NSSI or using existing NSSI to support the SliceProfile.

This method shall support the request data structures, and the response data structures and response codes specified in the following tables.

Table 9.2.1.2.3.1-1: Data structures	supported by	the POST Requ	est Body on this	resource
Table 3.2.1.2.3.1-1. Data structures a	supported by	y life FOST Kequ	est bouy on this	resource

Name	DATA TYPE	Р	Cardinalit y	Description
	LIST OF SEQUENC E< attribute name, attribute value>	Μ		This parameter specifies the network slice subnet related requirements defined in SliceProfile in Clause 6.3.4 in TS 28.541 [6].

Table 9.2.1.2.3.1-2: Data structures supported by the POST Request Body on this resource

Name	DATA TYPE	Р	Cardinality	Description
attributeListO ut	LIST OF SEQUEN CE< attribute name, attribute value>	Μ	1	This list of name/value pairs contains the attributes of the SliceProfile[6] which has been allocated and the actual value assigned to each.
status	HTTP response code	М	1	HTTP response code 200 indicates "OperationSucceeded". All other HTTP response codes indicate "OperationFailed".
networkSliceSu bnetDN	Resource	М	1	The DN of NetworkSliceSubnet MOI uniquely identifying the network slice instance.

9.2.2.1.1.3.2 DELETE

The DELETE method deletes a SliceProfile.

This method shall support the request data structures, and the response data structures and response codes specified in the following tables.

Table 9.2.2.2.2.3.1-1: Data structures supported	by the DELETE Request Body on this resource

Name	DATA TYPE	Р	Cardinalit y	Description
networkSliceSubnetDN	Resource	М	1	The DN of NetworkSliceSubnet MOI uniquely identifying the network slice subnet instance.
sliceProfileId	Resource	М		It specifies the unifique identifier of the slice profile in the NSSI which is to be deallocated.

Table 9.2.2.2.3.1-2: Data structures supported by the DELETE Request Body on this resource

Name	DATA TYPE	Р	Cardinality	Description
	HTTP response code	Μ		HTTP response code 200 indicates "OperationSucceeded". All other HTTP response codes indicate "OperationFailed".

Annex A (informative): A network slice journey example

The Generic Slice Template (GST) ([9]) provides a standardized list of attributes that can be used to characterise different types of network slice. GST is generic and is not tied to any:

- Type of network slice

- Agreement between a Network Slice Customer (NSC) and a Network Slice Provider (NSP).

A Network Slice Type (NEST) is a GST filled with (ranges of) values. There may be two kinds of NESTs:

- Standardized NESTs (S-NEST), i.e. NESTs which character attributes are assigned (ranges of) values by SDOs, working groups, foras, etc. such as e.g. 3GPP, GSMA, 5GAA, 5G-ACIA, etc.;
- Private NESTs (P-NEST), i.e. NESTs which character attributes are assigned (ranges of) values by the Network Slice Providers, which are different from those assigned in S-NESTs.

Network Slice Providers can build their network slice product offering based on S-NESTs and/or their P-NESTs. For example, a Standardized Network Slice Type (S-NEST) NST-A, for which the attribute 'Packet delay budget' (see [x] – clause 3.4.26) value range is between 1 ms and 100 ms, is specified by 3GPP. Netwok Slice Provider Y may offer e.g. 3 products based on NST-A:

- Platinum NST-A based network slice product, where the attribute 'Packet delay budget' (see [x] clause 3.4.26) value range is between 1 ms and 10 ms;
- Gold NST-A based network slice product, where the attribute 'Packet delay budget' (see [x] clause 3.4.26) value range is between 11 ms and 50 ms;
- Silver NST-A based network slice product, where the attribute 'Packet delay budget' (see [x] clause 3.4.26) value range is between 51 ms and 100 ms.
- NSP Y's customers can then order network slice instances from Y's product catalog, as depicted by Figure A.1.

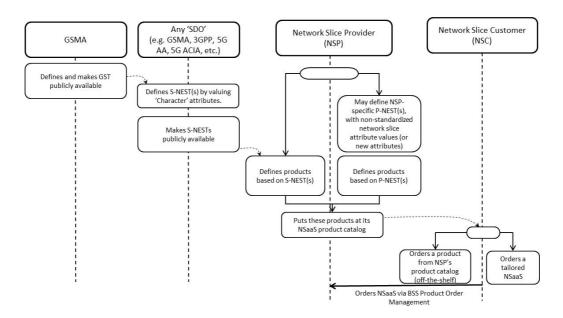


Figure A.1: From GST to S-(/P-)NEST based product ordering

 A Network Slice Customer orders network slice instance to a Network Slice Provider, based on NSP's product offering, by sending a request to NSP' BSS

- 2) NSP's BSS receives the request from NSC and translates NSC requirements into NSP technical parameter values
- 3) NSP's BSS sends a request to NSP's OSS to provide a network slice instance which fits NSC's requirements (see Table 6.1-1)
- 4) NSP's Network Slice Provisioning MnS either creates a new network slice instance or assigns an already existing network slice instance to NSC's request
- 5) NSP's Network Slice Provisioning MnS may have to request the Network Slice Subnet Provisioning MnS to provide a network slice subnet instance corresponding to the network slice instance (see Table 6.2-1)
- 6) NSP's Network Slice Subnet Provisioning MnS may have to create one or more inner network slice subnet instances
- 7) NSP's Network Function Provisioning MnS configures VNFs and/or PNFs (see Table 6.3-1).

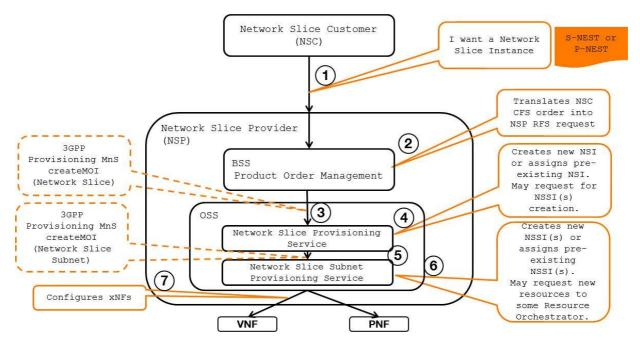


Figure A.2: Network Slice journey (NSaaS model) – high-level call flow

Depending on NSP's product offering, NSC can order network slice instances spanning one or more network domains, e.g.:

- network slice instances composed of a RAN-only network slice subnet instance

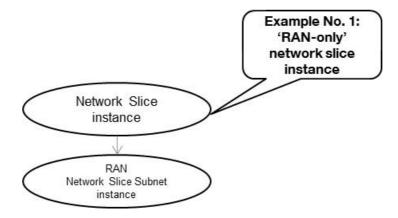


Figure A.3: RAN-only network slice subnet exposed as network slice

- network slice instances composed of a CN-only network slice subnet instance
- network slice instances composed of a RAN network slice subnet instance + Transport network slice subnet + CN network slice subnet instance

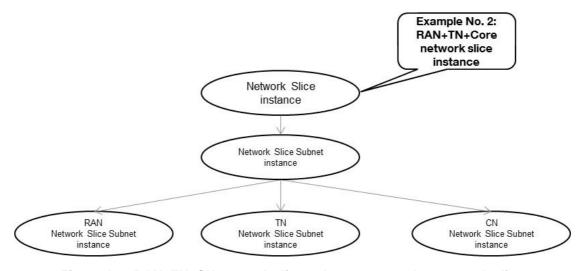


Figure A.4: RAN+TN+CN network slice subnets exposed as network slice

- network slice instances composed of a RAN network slice subnet instance + CN network slice subnet instance + IMS network slice subnet instance
- or more, as shown below..

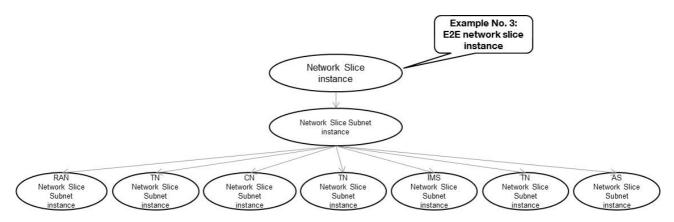


Figure A.5: RAN+TN+CN+TN+IMS+TN+AS network slice subnets exposed as network slice

Annex B (informative): General information for network slice related identifiers

The following network slice related identifiers serve different purposes:

Identifier	Description			
Identifiers for network slice ma	anagement purpose			
NetworkSlice identifier	To identify a NetworkSlice instance defined in TS 28.530 (see [4]), it is DN of a managed object instance of NetworkSlice IOC, see TS 28.541 [6]			
NetworkSliceSubnet identifier	To identify a NetworkSliceSubnet instance defined in TS 28.530 (see [4]), it is DN of a managed object instance of NetworkSliceSubnet IOC, see TS 28.541 [6]			
Identifiers for network slice sig	gnaling purpose			
NSI ID	NSI ID is only for 5GC signaling use, i.e. to identify Core Network part of a Network Slice instance when multiple Network Slice instances of the same Network Slice are deployed, and there is a need to differentiate between them in the 5GC, see clause 3.1 of TS 23.501 [10]. The NRM attribute cNSIIdList of NRFFunction and NSSFFunction, see TS 28.541 [6], is a list for NSI ID(s).			
S-NSSAI	To identify Network Slice defined in TS 23.501. Referred to TS 23.501 [10] and TS 38.300 [11]. NRM attribute sNSSAIList defines the S-NSSAI(s) supported by the corresponding managed object, see TS 28.541 [6].			
PLMN ID	Represent PLMN identifier.			

The NSI ID and S-NSSAI are configuration parameters of the management system.

Annex C (informative): Change history

Data	Monting	TDee	00	Darr	0-1	Change history Subject/Comment	
Date	Meeting	TDoc	CR	Rev	Cat	Subject/Comment	New version
2018-09	SA#81					Upgrade to change control version	15.0.0
2018-12	SA#82	SP-181043	0001	1	F	Complete the reference information and reword the note	15.1.0
2018-12	SA#82	SP-181043	0002	-	F	Update operation names in the procedures of NSI provisioning	15.1.0
2018-12	SA#82	SP-181043	0003	-	F	Update operation names in the procedures of NSSI provisioning	15.1.0
2018-12	SA#82	SP-181043	0004	1		Update operation names in the procedures of NF provisioning	15.1.0
2018-12	SA#82	SP-181043	0005	1		Remove release specific information from clause 7.9.1	15.1.0
2018-12	SA#82	SP-181043	0006	1		Correct procedures with reference to TS 28.541	15.1.0
2018-12	SA#82	SP-181043	0009	1		Add Network slice subnet management use case with assigned priority	15.1.0
2018-12	SA#82	SP-181043	0010	2		Add network slice management interactions with NFV MANO for network service priority	15.1.0
2018-12	SA#82	SP-181044	0011	2		Implement minor corrections	16.0.0
2019-03	SA#83	SP-190123	0013	-	A	Update management services tables	16.1.0
2019-03	SA#83	SP-190123	0015	-	A	Correction on procedure of Network Slice Subnet Instance Deallocation	16.1.0
2019-03	SA#83	SP-190123	0017	1		Correct management service term	16.1.0
2019-05	SA#84	SP-190370	0019	1		Editor's change for configuration management service	16.2.0
2019-09 2019-09	SA#85 SA#85	SP-190754 SP-190750	0022 0024	- 1	A B	Update the incorrect reference Add informative annex to describe a network slice journey	16.3.0 16.3.0
2019-09	SA#85 SA#85	SP-190750 SP-190754	0024	1		Add the identifier description	16.3.0
2019-09	SA#85	SP-190734 SP-190742	0020	1		Fix inconsistencies related to service requirements	16.3.0
2019-03	SA#86	SP-191175	0020	1		Fix inconsistencies in feasibility check use cases and requirements	16.4.0
2019-12	SA#86	SP-191159	0033	1	F	Clean up for incosistence	16.4.0
2020-03	SA#87E	SP-200166	0039	-	F	Replace occurences of Management Function by Management Service	16.5.0
2020-07	SA#88-e	SP-200498	0044	1		Fix Network Slice subnet termination use case	16.6.0
2020-07	SA#88-e	SP-200484	0045	1		Fix NSI activation and deactivation use cases	16.6.0
2020-07	SA#88-e	SP-200484	0047	1		Clarification on network slice related identifiers	16.6.0
2020-09	SA#89-e	SP-200724	0053	1		Editorial corrections to remove redundant text from use cases	16.7.0
2020-09	SA#89-e	SP-200735	0056	-	A	Add clarifying note to ServiceProfile	16.7.0
2020-09 2020-12	SA#89-e SA#90e	SP-200724 SP-201053	0057 0058	- 1	F	Fix general information of network slice related identifiers	16.7.0 16.8.0
2020-12	SA#90e	SP-201055 SP-201050	0058	1		Move service profile definition to 28530 Correction of allocateNsi operations and procedures	16.8.0
2020-12	SA#90e	SP-210146	00000	-	F	Correction of URI of Resource	16.9.0
2021-03	SA#91e	SP-210146	0061	1		Correction of NSI and NSSI Operations	16.9.0
2021-05	SA#92e	SP-210417	0064	1		Clarify misleading information in network slicing use cases	16.10.0
2021-06	SA#92e	SP-210401	0065	1		Add reference to EP_transport for transport network requirements	17.0.0
2021-06	SA#92e	SP-210410	0066	1		Add the SLA management related requirements and procedure	17.0.0
2021-09	SA#93e	SP-210881	0069	1	Α	Correction of network slice subnet configuration	17.1.0
2021-09	SA#93e	SP-210885	0071	1		Updating NSSI deallocation	17.1.0
2021-09	SA#93e	SP-210885	0074	1	Α	Updating NSSI deactivation	17.1.0
2021-09	SA#93e	SP-210881	0076	-	Α	Removing network slice capacity planning	17.1.0
2021-09	SA#93e	SP-210881	0079	-	Α	Removing Notify Network Slice Subnet Capability Information	17.1.0
2021-09	SA#93e	SP-210885	0800	1		Updating NSSI allocation	17.1.0
2021-12	SA#94e	SP-211454	0087	1		Technical errors in use case descriptions	17.2.0
2021-12	SA#94e	SP-211455	0088	1	С	Fixing NetworkSlice and NetworkSliceSubnet Allocation and Deallocation Stage 2	17.2.0
2021-12	SA#94e	SP-211466	0098	1		Modification of network slice related requirements	17.2.0
2022-03	SA#95e	SP-220178	0099		F	Update procedure of network slice subnet instance allocation	17.3.0
2022-03	SA#95e	SP-220178	0104	1	F	Fixing Network slice and network slice subnet provisioning management service - profiles not convert to IOC - Stage 3	17.3.0
2022-06	SA#96	SP-220499	0106	-	В	Update procedure of reservation and checking feasibility of network slice subnet	17.4.0
2022-06	SA#96	SP-220499	0107	1	В	Update procedure of reservation and checking feasibility of network slice	17.4.0
2022-06	SA#96	SP-220499	0108	-	F	Deleting network slice capability exposure	17.4.0
2022-06	SA#96	SP-220499	0110	1		Network slice subnet capabilities	17.4.0
2022-06	SA#96	SP-220499	0113	1		Adding procedure for network service priority management	17.4.0
2022-06	SA#96	SP-220499	0114	-	В	Update procedure of reservation and checking feasibility of network slice subnet	17.4.0
2022-06	SA#96	SP-220499	0115	1	В	Update operations of deallocateNsi, deallocateNssi	17.4.0
2022-09	SA#97e	SP-220849	0122	1		Deleting capacity planning use case	17.5.0
2022-09	SA#97e	SP-220849	0125	1		Update feasibility check procedure to align with FeasibilityCheckAndReservationJob	17.5.0
2022-09	SA#97e	SP-220857	0131	1	А	Remove example from network slice subnet instance modification	17.5.0
2022-09	SA#97e	SP-220857	0133	1		Remove example from network slice subject instance modification	17.5.0
2022-09	SA#97e		0135	1		Correct roles in network slice subnet allocation use case	17.5.0
2022-09	SA#97e	SP-220849	0139	1		Clarify translation in network slice subject anocation use case	17.5.0
2022-09	SA#97e	SP-221173	0148	1		Correct vocabulary	17.6.0

2022-09	SA#97e	SP-221167	0155	1	F	Add missing use case and requirement for capability class	17.6.0
2022-09	SA#97e	SP-221178	0160	1	Α	Clarification and update of deallocation use case	17.6.0
2023-03	SA#99	SP-230196	0164	-	F	Removal of redundant network slice modification use case	17.7.0
2023-06	SA#100	SP-230671	0169	3	Α	Clarify network slicing provisioning use case	17.8.0
2023-06	SA#100	SP-230649	0179	1	F	Align figure with description in Procedure of NF instance creation	17.8.0
2023-06	SA#100	SP-230649	0181	-	F	Align figure with description in Procedure of NF instance deletion	17.8.0
2023-06	SA#100		0183	-	F	Align figure with description in Procedure of NF instance	17.8.0
						modification	

History

Document history						
V17.3.0	May 2022	Publication				
V17.4.0	July 2022	Publication				
V17.5.0	October 2022	Publication				
V17.6.0	January 2023	Publication				
V17.7.0	April 2023	Publication				
V17.8.0	July 2023	Publication				