ETSI TS 124 341 V7.0.0 (2007-03)

Technical Specification

Digital cellular telecommunications system (Phase 2+); Universal Mobile Telecommunications System (UMTS); Support of SMS over IP networks; Stage 3 (3GPP TS 24.341 version 7.0.0 Release 7)



Reference

DTS/TSGC-0124341v700

Keywords GSM, UMTS

ETSI

650 Route des Lucioles F-06921 Sophia Antipolis Cedex - FRANCE

Tel.: +33 4 92 94 42 00 Fax: +33 4 93 65 47 16

Siret N° 348 623 562 00017 - NAF 742 C Association à but non lucratif enregistrée à la Sous-Préfecture de Grasse (06) N° 7803/88

Important notice

Individual copies of the present document can be downloaded from: http://www.etsi.org

The present document may be made available in more than one electronic version or in print. In any case of existing or perceived difference in contents between such versions, the reference version is the Portable Document Format (PDF). In case of dispute, the reference shall be the printing on ETSI printers of the PDF version kept on a specific network drive within ETSI Secretariat.

Users of the present document should be aware that the document may be subject to revision or change of status. Information on the current status of this and other ETSI documents is available at http://portal.etsi.org/tb/status/status.asp

If you find errors in the present document, please send your comment to one of the following services: <u>http://portal.etsi.org/chaircor/ETSI_support.asp</u>

Copyright Notification

No part may be reproduced except as authorized by written permission. The copyright and the foregoing restriction extend to reproduction in all media.

> © European Telecommunications Standards Institute 2007. All rights reserved.

DECTTM, **PLUGTESTS**TM and **UMTS**TM are Trade Marks of ETSI registered for the benefit of its Members. **TIPHON**TM and the **TIPHON logo** are Trade Marks currently being registered by ETSI for the benefit of its Members. **3GPP**TM is a Trade Mark of ETSI registered for the benefit of its Members and of the 3GPP Organizational Partners.

Intellectual Property Rights

IPRs essential or potentially essential to the present document may have been declared to ETSI. The information pertaining to these essential IPRs, if any, is publicly available for **ETSI members and non-members**, and can be found in ETSI SR 000 314: "Intellectual Property Rights (IPRs); Essential, or potentially Essential, IPRs notified to ETSI in respect of ETSI standards", which is available from the ETSI Secretariat. Latest updates are available on the ETSI Web server (http://webapp.etsi.org/IPR/home.asp).

Pursuant to the ETSI IPR Policy, no investigation, including IPR searches, has been carried out by ETSI. No guarantee can be given as to the existence of other IPRs not referenced in ETSI SR 000 314 (or the updates on the ETSI Web server) which are, or may be, or may become, essential to the present document.

Foreword

This Technical Specification (TS) has been produced by ETSI 3rd Generation Partnership Project (3GPP).

The present document may refer to technical specifications or reports using their 3GPP identities, UMTS identities or GSM identities. These should be interpreted as being references to the corresponding ETSI deliverables.

The cross reference between GSM, UMTS, 3GPP and ETSI identities can be found under <u>http://webapp.etsi.org/key/queryform.asp</u>.

Contents

 B.2 Introduction	Intelle	ectual Property Rights	2
1 Scope 6 2 References 6 3 Definitions and abbreviations 7 3.1 Definitions 7 3.2 Abbreviations 7 4 Overview of SMS over IP functionality 8 4.1 Introduction 8 4.2 SMS over IP 8 5.3 SIP related procedures 8 5.1 Introduction 8 5.2.1 Variation utilisation of SMS over IP 8 5.3 Roles 8 5.1 User Equipment (UE) 8 5.2.2 Application Server (AS) 8 5.3.1 General 8 5.3.1.1 General 8 5.3.1.2 Submitting a short message 9 5.3.2.1 General 9 5.3.2.2 Registration 9 5.3.2.3 Delivery of a short message 10 5.3.2.4 Sending a divery report 10 5.3.3.1 General 11 5.3.4 Delivery of a short message in a SIP MESSA	Forew	vord	2
2 References	Forew	vord	5
2 References	1	Scope	6
3 Definitions and abbreviations. 7 3.1 Definitions 7 3.2 Abbreviations 7 3.4 Overview of SMS over IP functionality 8 4.1 Introduction 8 4.2 SMS over IP 8 4.3 Application utilisation of SMS over IP 8 5.4 SIP related procedures 8 5.2 Functional entities 8 5.2.1 User Equipment (UE) 8 5.3 Roles 8 5.3.1 General 8 5.3.1.1 General 8 5.3.2.1 General 8 5.3.1.2 Submitting a short message 9 5.3.2.1 General 9 5.3.2.2 Registration 9 5.3.2.3 Delivery of a short message 0 5.3.2.4 Sending a delivery report. 10 5.3.3.3 Receiving a short message in a SIP MESSAGE request. 11 5.3.3.4 Delivery of a short message in a SIP MESSAGE request. 11 5.3.3.4 Delivering a short m	2	-	
3.1 Definitions 7 3.2 Abbreviations 7 4 Overview of SMS over IP functionality 8 4.1 Introduction 8 4.2 SMS over IP 8 4.3 Application utilisation of SMS over IP 8 5 SIP related procedures 8 5.1 Introduction 8 5.2 Functional entities 8 5.3.1 User Equipment (UE) 8 5.3 Roles 8 5.3.1 SM-over-IP sender 8 5.3.1.2 Submitting a short message 9 5.3.2.1 General 9 5.3.2.2 SM-over-IP receiver 9 5.3.2.1 Submitting a short message 9 5.3.2.1 General 9 5.3.2.2 Registration 9 5.3.2.3 Delivery of a short message 9 5.3.2.4 Sending a delivery report 10 5.3.3.5 Sending a short message in a SIP MESSAGE request 11 5.3.3.4 Delivering a short message in a SIP MESSAGE reques			
3.2 Abbreviations 7 4 Overview of SMS over IP functionality 8 4.1 Introduction 8 4.2 SMS over IP 8 5 SIP related procedures 8 5.1 Introduction 8 5.2 Functional entities 8 5.3.1 User Equipment (UE) 8 5.2.1 User Equipment (UE) 8 5.3.1 SM-over-IP sender 8 5.3.1 SM-over-IP sender 8 5.3.1 SM-over-IP receiver 9 5.3.2 Sending a obtification about SM-over-IP receiver having memory available 10 5.3.3 Delivery of a short message 10 5.3.4 Sending a obtification about SM-over-IP receiver having memory available 10 5.3.3 Delivering a short message in a SIP MESSAGE request. 11 5.3.3.4 Delivery of ashort message in	-		
4 Overview of SMS over IP functionality 8 4.1 Introduction 8 4.2 SMS over IP 8 4.3 Application utilisation of SMS over IP 8 5 SIP related procedures 8 5.1 Introduction 8 5.2 Functional entities 8 5.2.1 User Equipment (UE) 8 5.3 Roles 8 5.3.1 SM-over-IP sender 8 5.3.1 General 8 5.3.2 Submitting a short message 9 5.3.2.1 General 9 5.3.2.2 Registration 9 5.3.2.3 Sending a dilivery report 10 5.3.2.4 Sending a dilivery report 10 5.3.3.1 General 9 5.3.2.4 Sending a short message 10 5.3.2.5 Sending a short message in a SIP MESSAGE request 11 5.3.3.1 General 11 5.3.3.4 Delivering a short message in a SIP MESSAGE request 12 5.3.3.5 Forwarding a subnit messa			
4.1 Introduction 8 4.2 SMS over IP 8 4.3 Application utilisation of SMS over IP 8 5 SIP related procedures 8 5.1 Introduction 8 5.2 Functional entities 8 5.2.1 User Equipment (UE) 8 5.3 Roles 8 5.3.1 SM-over-IP sender 8 5.3.1.2 Submitting a short message 9 5.3.2 SM-over-IP receiver 9 5.3.2 SM-over-IP receiver 9 5.3.2.1 General 9 5.3.2.2 Registration 9 5.3.2.3 Delivery of a short message 10 5.3.2.4 Sending a dilivery report 10 5.3.3.1 General 10 5.3.4 Sending a short message in a SIP MESSAGE request 11 5.3.3.5 Forwarding a short message in a SIP MESSAGE request 12 5.3.3.4 Delivering a short message in a SIP MESSAGE request 12 5.3.3.5 Forwarding a submit report in a SIP MESSAGE request 12	4		
4.3 Application utilisation of SMS over IP 8 5 SIP related procedures. 8 5.1 Introduction 8 5.2 Functional entities 8 5.2.1 User Equipment (UE) 8 5.2.2 Application Server (AS) 8 5.3.1 SM-over-IP sender 8 5.3.1.1 General 8 5.3.2 SM-over-IP receiver 9 5.3.2.1 General 9 5.3.2.2 Registration 9 5.3.2.3 Delivery of a short message 9 5.3.2.4 Sending a delivery report 10 5.3.3 IP-Short-Message-Gateway (IP-SM-GW) 11 5.3.3.1 General 11 5.3.3 Indication of SM-over-IP receiver availability status for delivery of short messages 11 5.3.3 Indication of SM-over-IP receiver availability status for delivery of short messages 11 5.3.3.5 Forwarding a short message in a SIP MESSAGE request 12 5.3.3.6 Answering routing information query 12 5.3.3.6 Ansering routing information query <t< td=""><td></td><td></td><td></td></t<>			
4.3 Application utilisation of SMS over IP 8 5 SIP related procedures 8 5.1 Introduction 8 5.2 Functional entities 8 5.2.1 User Equipment (UE) 8 5.2.2 Application Server (AS) 8 5.3.1 SM-over-IP sender 8 5.3.1.1 General 8 5.3.2 SM-over-IP receiver 9 5.3.2.1 General 9 5.3.2.1 General 9 5.3.2 SM-over-IP receiver 9 5.3.2.3 Delivery of a short message 10 5.3.2.4 Sending a delivery propt. 10 5.3.3.1 General 10 5.3.2.3 Deliverion a short message 10 5.3.2.4 Sending a delivery propt. 10 5.3.3.1 General 11 5.3.3.1 General 11 5.3.3.1 General 11 5.3.3.4 Sending a short message in a SIP MESSAGE request. 11 5.3.3.4 Delivering a short message in a SIP MESSAGE req			
5.1 Introduction 8 5.2 Functional entities 8 5.2.1 User Equipment (UE) 8 5.2 Application Server (AS) 8 5.3 Roles 8 5.3.1 SM-over-IP sender 8 5.3.1 SM-over-IP sender 8 5.3.1 General 9 5.3.2 SM-over-IP receiver 9 5.3.2 SM-over-IP receiver 9 5.3.2 SM-over-IP receiver 9 5.3.2.3 Delivery of a short message 10 5.3.2.3 Delivery of a short message 10 5.3.2.4 Sending a delivery report 10 5.3.3 IP-Short-Message-Gateway (IP-SM-GW) 11 5.3.3.1 General 11 5.3.3 Receiving a short message in a SIP MESSAGE request 11 5.3.3.4 Delivering a short message in a SIP MESSAGE request 12 5.3.3.5 Forwarding a submit report in a SIP MESSAGE request 12 5.3.3.6 Answering routing information query 12 Annex A (normative): Media feature tags d	4.3		
5.1 Introduction 8 5.2 Functional entities 8 5.2.1 User Equipment (UE) 8 5.2 Application Server (AS) 8 5.3 Roles 8 5.3.1 SM-over-IP sender 8 5.3.1 SM-over-IP sender 8 5.3.1 General 9 5.3.2 SM-over-IP receiver 9 5.3.2 SM-over-IP receiver 9 5.3.2 SM-over-IP receiver 9 5.3.2.3 Delivery of a short message 10 5.3.2.3 Delivery of a short message 10 5.3.2.4 Sending a delivery report 10 5.3.3 IP-Short-Message-Gateway (IP-SM-GW) 11 5.3.3.1 General 11 5.3.3 Receiving a short message in a SIP MESSAGE request 11 5.3.3.4 Delivering a short message in a SIP MESSAGE request 12 5.3.3.5 Forwarding a submit report in a SIP MESSAGE request 12 5.3.3.6 Answering routing information query 12 Annex A (normative): Media feature tags d	5	••	
5.2 Functional entities 8 5.1 User Equipment (UE) 8 5.2 Application Server (AS) 8 5.3 Roles 8 5.3 Roles 8 5.3.1 SM-over-IP sender 8 5.3.1.2 Submitting a short message 9 5.3.2 SM-over-IP receiver 9 5.3.2 SM-over-IP receiver 9 5.3.2.3 Delivery of a short message 9 5.3.2.4 Sending a delivery report 10 5.3.2.5 Sending a notification about SM-over-IP receiver having memory available. 10 5.3.3.1 General 10 5.3.4 Sending a notification about SM-over-IP receiver having memory available. 10 5.3.3 IP-Short-Message-Gateway (IP-SM-GW) 11 5.3.3 Indication of SM-over-IP receiver availability status for delivery of short messages. 11 5.3.3 IP-Short-Message in a SIP MESSAGE request. 12 5.3.3 Forwarding a submit report in a SIP MESSAGE request. 12 5.3.3.6 Answering routing information query. 12 Annex A (n			
5.2.1 User Equipment (UE) 8 5.2.2 Application Server (AS) 8 5.3 Roles 8 5.3.1 SM-over-IP sender 8 5.3.1.2 Submitting a short message 9 5.3.2 SM-over-IP receiver 9 5.3.2.1 General 9 5.3.2.2 Registration 9 5.3.2.3 Delivery of a short message 10 5.3.2.4 Sending a divery report 10 5.3.2.5 Sending an otification about SM-over-IP receiver having memory available 10 5.3.3 IP-Short-Message-Gateway (IP-SM-GW) 11 5.3.3.1 General 11 5.3.3 Indication of SM-over-IP receiver availability status for delivery of short messages 11 5.3.3.3 Receiving a short message in a SIP MESSAGE request 12 5.3.3.5 Forwarding a submit report in a SIP MESSAGE request 12 5.3.3.5 Forwarding a submit report in a SIP MESSAGE request 12 5.3.3.6 Answering routing information query 12 Annex A (normative): Media feature tags defined within the current document 14			
5.2.2 Application Server (AS) 8 5.3 Roles 8 5.3.1 SM-over-IP sender 8 5.3.1.1 General 8 5.3.1.2 Submitting a short message 9 5.3.2 SM-over-IP receiver 9 5.3.2.1 General 9 5.3.2 SM-over-IP receiver 9 5.3.2.3 Delivery of a short message 10 5.3.2.4 Sending a delivery report 10 5.3.2.5 Sending a delivery report 10 5.3.3 IP-Short-Message-Gateway (IP-SM-GW) 11 5.3.3 IP-Short-Message-Gateway (IP-SM-GW) 11 5.3.3 Indication of SM-over-IP receiver availability status for delivery of short messages 11 5.3.3 Indication of SM-over-IP receiver availability status for delivery of short messages 11 5.3.3 Indication of SM-over-IP receiver availability status for delivery of short messages 11 5.3.3 Forwarding a submit report in a SIP MESSAGE request 12 5.3.3.6 Answering routing information query 12 Annex A (normative): Media feature tags defined within t			
5.3.1 SM-over-IP sender 8 5.3.1.1 General 8 5.3.1.2 Submitting a short message 9 5.3.2 SM-over-IP receiver 9 5.3.2.1 General 9 5.3.2.2 Registration 9 5.3.2.3 Delivery of a short message 9 5.3.2.4 Sending a delivery report 10 5.3.3 Delivery of a short message 10 5.3.4 Sending a delivery report 10 5.3.5 Sending a notification about SM-over-IP receiver having memory available 10 5.3.3 Delivery of Amore	5.2.2		
5.3.1.1 General 8 5.3.1.2 Submitting a short message 9 5.3.2 SM-over-IP receiver 9 5.3.2.1 General 9 5.3.2 Registration 9 5.3.2.2 Registration 9 5.3.2.3 Delivery of a short message 10 5.3.2.4 Sending a delivery report 10 5.3.2.5 Sending a notification about SM-over-IP receiver having memory available 10 5.3.2.5 Sending a notification about SM-over-IP receiver having memory available 10 5.3.3.1 General 11 5.3.3.3 Indication of SM-over-IP receiver availability status for delivery of short messages 11 5.3.3.3 Receiving a short message in a SIP MESSAGE request 12 5.3.3.4 Delivering a short message in a SIP MESSAGE request 12 5.3.3.5 Forwarding a submit report in a SIP MESSAGE request 12 5.3.3.6 Answering routing information query 12 Annex A (normative): Media feature tags defined within the current document 14 A.1 General 14 A.2 Definition	5.3		
5.3.1.2 Submitting a short message 9 5.3.2 SM-over-IP receiver 9 5.3.2.1 General 9 5.3.2.2 Registration 9 5.3.2.3 Delivery of a short message 10 5.3.2.4 Sending a delivery report 10 5.3.2.5 Sending a notification about SM-over-IP receiver having memory available 10 5.3.3 IP-Short-Message-Gateway (IP-SM-GW) 11 5.3.3.1 General 11 5.3.3.1 General 11 5.3.3.2 Indication of SM-over-IP receiver availability status for delivery of short messages 11 5.3.3.3 Receiving a short message in a SIP MESSAGE request 12 5.3.3.4 Delivering a short message in a SIP MESSAGE request 12 5.3.3.5 Forwarding a submit report in a SIP MESSAGE request 12 5.3.3.6 Answering routing information query 12 Annex A (normative): Media feature tags defined within the current document 14 A.1 General 14 A.2 Definition of "+g.3gpp.smsip" 15 B.1 Scope of signalling flows	5.3.1		
5.3.2 SM-over-IP receiver 9 5.3.2.1 General 9 5.3.2.2 Registration 9 5.3.2.3 Delivery of a short message 10 5.3.2.4 Sending a delivery report 10 5.3.3 IP-Short-Message-Gateway (IP-SM-GW) 11 5.3.3.1 General 11 5.3.3.2 Indication of SM-over-IP receiver having memory available 10 5.3.3 IP-Short-Message-Gateway (IP-SM-GW) 11 5.3.3.1 General 11 5.3.3.2 Indication of SM-over-IP receiver availability status for delivery of short messages 11 5.3.3.4 Delivering a short message in a SIP MESSAGE request 12 5.3.3.5 Forwarding a submit report in a SIP MESSAGE request 12 5.3.3.6 Answering routing information query 12 Annex A (normative): Media feature tags defined within the current document 14 A.1 General 14 A.2 Definition of "+g.3gpp.smsip" 15 B.1 Scope of signalling flows 15 B.2 Introduction 15 B.2.			
5.3.2.1 General 9 5.3.2.2 Registration 9 5.3.2.3 Delivery of a short message 10 5.3.2.4 Sending a delivery report 10 5.3.2.5 Sending a notification about SM-over-IP receiver having memory available 10 5.3.3 IP-Short-Message-Gateway (IP-SM-GW) 11 5.3.3 IP-Short-Message-Gateway (IP-SM-GW) 11 5.3.3 General 11 5.3.3 Indication of SM-over-IP receiver availability status for delivery of short messages. 11 5.3.3 Receiving a short message in a SIP MESSAGE request. 11 5.3.3.4 Delivering a short message in a SIP MESSAGE request. 12 5.3.3.5 Forwarding a submit report in a SIP MESSAGE request. 12 5.3.3.6 Answering routing information query. 12 Annex A (normative): Media feature tags defined within the current document 14 A.1 General 14 A.2 Definition of "+g.3gpp.smsip" 14 Annex B (informative): Example signalling flows of SMS over IP functionality 15 B.1 Scope of signalling flows 15 <td></td> <td></td> <td></td>			
5.3.2.2 Registration 9 5.3.2.3 Delivery of a short message 10 5.3.2.4 Sending a delivery report 10 5.3.2.5 Sending a notification about SM-over-IP receiver having memory available. 10 5.3.3 IP-Short-Message-Gateway (IP-SM-GW) 11 5.3.3.1 General 11 5.3.3.2 Indication of SM-over-IP receiver availability status for delivery of short messages. 11 5.3.3.3 Receiving a short message in a SIP MESSAGE request. 11 5.3.3.4 Delivering a short message in a SIP MESSAGE request. 12 5.3.3.5 Forwarding a submit report in a SIP MESSAGE request. 12 5.3.3.6 Answering routing information query. 12 Annex A (normative): Media feature tags defined within the current document 14 A.1 General 14 A.2 Definition of "+g.3gpp.smsip" 14 Annex B (informative): Example signalling flows of SMS over IP functionality 15 B.1 Scope of signalling flows 15 15 B.2 Introduction 15 15 B.2.1 General <td< td=""><td></td><td></td><td></td></td<>			
5.3.2.3 Delivery of a short message 10 5.3.2.4 Sending a delivery report 10 5.3.2.5 Sending a notification about SM-over-IP receiver having memory available 10 5.3.3 IP-Short-Message-Gateway (IP-SM-GW) 11 5.3.3.1 General 11 5.3.3.2 Indication of SM-over-IP receiver availability status for delivery of short messages 11 5.3.3.3 Receiving a short message in a SIP MESSAGE request 11 5.3.3.4 Delivering a short message in a SIP MESSAGE request 12 5.3.3.5 Forwarding a submit report in a SIP MESSAGE request 12 5.3.3.6 Answering routing information query 12 Annex A (normative): Media feature tags defined within the current document 14 A.1 General 14 A.2 Definition of "+g.3gpp.smsip" 15 B.1 Scope of signalling flows 15 B.2 Introduction 15 B.2.1 General 15 B.2.2 Key required to interpret signalling flows 15 B.2.3 Signalling flows demonstrating how IP-SM-GW indicates to HSS the availability of public user ident			
5.3.2.4 Sending a delivery report 10 5.3.2.5 Sending a notification about SM-over-IP receiver having memory available. 10 5.3.3 IP-Short-Message-Gateway (IP-SM-GW) 11 5.3.3.1 General 11 5.3.3 IP-Short-Message-Gateway (IP-SM-GW) 11 5.3.3 IP-Short-Message-Gateway (IP-SM-GW) 11 5.3.3 IP-Short-Message-Gateway (IP-SM-GW) 11 5.3.3 Indication of SM-over-IP receiver availability status for delivery of short messages 11 5.3.3 Receiving a short message in a SIP MESSAGE request 12 5.3.4 Delivering a short message in a SIP MESSAGE request 12 5.3.5 Forwarding a submit report in a SIP MESSAGE request 12 5.3.6 Answering routing information query 12 Annex A (normative): Media feature tags defined within the current document 14 A.1 General 14 A.2 Definition of "+g.3gpp.smsip" 14 Annex B (informative): Example signalling flows of SMS over IP functionality 15 B.1 Scope of signalling flows 15 15 B.2.1 Ge			
5.3.2.5 Sending a notification about SM-over-IP receiver having memory available		• •	
5.3.3.1 General 11 5.3.3.2 Indication of SM-over-IP receiver availability status for delivery of short messages 11 5.3.3.3 Receiving a short message in a SIP MESSAGE request 11 5.3.3.4 Delivering a short message in a SIP MESSAGE request 12 5.3.3.5 Forwarding a submit report in a SIP MESSAGE request 12 5.3.3.6 Answering routing information query 12 Annex A (normative): Media feature tags defined within the current document 14 A.1 General 14 A.2 Definition of "+g.3gpp.smsip" 14 A.2 Definition of signalling flows 15 B.1 Scope of signalling flows 15 B.2 Introduction 15 B.2.1 General 15 B.3 Signalling flows demonstrating how IP-SM-GW indicates to HSS the availability of public user identity for delivery of short messages 16 B.4 Signalling flows demonstrating how IP-SM-GW indicates to HSS the unavailability of UE for 16	5.3.2.5		
5.3.3.2 Indication of SM-over-IP receiver availability status for delivery of short messages	5.3.3		
5.3.3.3 Receiving a short message in a SIP MESSAGE request 11 5.3.3.4 Delivering a short message in a SIP MESSAGE request 12 5.3.3.5 Forwarding a submit report in a SIP MESSAGE request 12 5.3.3.6 Answering routing information query 12 Annex A (normative): Media feature tags defined within the current document 14 A.1 General 14 A.2 Definition of "+g.3gpp.smsip" 14 A.2 Definition of "+g.3gpp.smsip" 15 B.1 Scope of signalling flows 15 B.2 Introduction 15 B.2.1 General 15 B.3 Signalling flows demonstrating how IP-SM-GW indicates to HSS the availability of public user identity for delivery of short messages 16 B.4 Signalling flows demonstrating how IP-SM-GW indicates to HSS the unavailability of UE for 16			
5.3.3.4 Delivering a short message in a SIP MESSAGE request 12 5.3.3.5 Forwarding a submit report in a SIP MESSAGE request 12 5.3.3.6 Answering routing information query 12 Annex A (normative): Media feature tags defined within the current document 14 A.1 General 14 A.2 Definition of "+g.3gpp.smsip" 14 Annex B (informative): Example signalling flows of SMS over IP functionality 15 B.1 Scope of signalling flows 15 B.2 Introduction 15 B.2.1 General 15 B.2.2 Key required to interpret signalling flows 15 B.3 Signalling flows demonstrating how IP-SM-GW indicates to HSS the availability of public user identity for delivery of short messages 16 B.4 Signalling flows demonstrating how IP-SM-GW indicates to HSS the unavailability of UE for 16			
5.3.3.5 Forwarding a submit report in a SIP MESSAGE request 12 5.3.3.6 Answering routing information query 12 Annex A (normative): Media feature tags defined within the current document 14 A.1 General 14 A.2 Definition of "+g.3gpp.smsip" 14 Annex B (informative): Example signalling flows of SMS over IP functionality 15 B.1 Scope of signalling flows 15 B.2 Introduction 15 B.2.1 General 15 B.2.2 Key required to interpret signalling flows 15 B.3 Signalling flows demonstrating how IP-SM-GW indicates to HSS the availability of public user identity for delivery of short messages 16 B.4 Signalling flows demonstrating how IP-SM-GW indicates to HSS the unavailability of UE for 16			
5.3.3.6 Answering routing information query. 12 Annex A (normative): Media feature tags defined within the current document 14 A.1 General 14 A.2 Definition of "+g.3gpp.smsip" 14 Annex B (informative): Example signalling flows of SMS over IP functionality 15 B.1 Scope of signalling flows 15 B.2 Introduction 15 B.2.1 General 15 B.2.2 Key required to interpret signalling flows 15 B.3 Signalling flows demonstrating how IP-SM-GW indicates to HSS the availability of public user identity for delivery of short messages 16 B.4 Signalling flows demonstrating how IP-SM-GW indicates to HSS the unavailability of UE for 16			
Annex A (normative): Media feature tags defined within the current document			
A.1 General 14 A.2 Definition of "+g.3gpp.smsip" 14 Annex B (informative): Example signalling flows of SMS over IP functionality 15 B.1 Scope of signalling flows 15 B.2 Introduction 15 B.2.1 General 15 B.2.2 Key required to interpret signalling flows 15 B.3 Signalling flows demonstrating how IP-SM-GW indicates to HSS the availability of public user identity for delivery of short messages 16 B.4 Signalling flows demonstrating how IP-SM-GW indicates to HSS the unavailability of UE for 16			
 A.2 Definition of "+g.3gpp.smsip"	Anne	-	
Annex B (informative): Example signalling flows of SMS over IP functionality 15 B.1 Scope of signalling flows 15 B.2 Introduction 15 B.2.1 General 15 B.2.2 Key required to interpret signalling flows 15 B.3 Signalling flows demonstrating how IP-SM-GW indicates to HSS the availability of public user identity for delivery of short messages 16 B.4 Signalling flows demonstrating how IP-SM-GW indicates to HSS the unavailability of UE for	A.1	General	14
B.1 Scope of signalling flows 15 B.2 Introduction 15 B.2.1 General 15 B.2.2 Key required to interpret signalling flows 15 B.3 Signalling flows demonstrating how IP-SM-GW indicates to HSS the availability of public user identity for delivery of short messages 16 B.4 Signalling flows demonstrating how IP-SM-GW indicates to HSS the unavailability of UE for	A.2	Definition of "+g.3gpp.smsip"	14
B.1 Scope of signalling flows 15 B.2 Introduction 15 B.2.1 General 15 B.2.2 Key required to interpret signalling flows 15 B.3 Signalling flows demonstrating how IP-SM-GW indicates to HSS the availability of public user identity for delivery of short messages 16 B.4 Signalling flows demonstrating how IP-SM-GW indicates to HSS the unavailability of UE for	Anne	x B (informative): Example signalling flows of SMS over IP functionality	15
 B.2 Introduction	B.1		
 B.2.1 General	рĵ		
 B.2.2 Key required to interpret signalling flows			
 B.3 Signalling flows demonstrating how IP-SM-GW indicates to HSS the availability of public user identity for delivery of short messages			
identity for delivery of short messages			
B.4 Signalling flows demonstrating how IP-SM-GW indicates to HSS the unavailability of UE for	B.3		1
			16
	B.4	Signalling flows demonstrating how IP-SM-GW indicates to HSS the unavailability of UE for delivery of short messages	19

	J		
Histo	rv		
Anne	ex C (informative):	Change history	29
B.6		onstrating successful UE terminated SM deliver procedure over IP port)	25
B.5	Signalling flows dem	onstrating successful UE originated SM submit procedure over IP	21

Foreword

This Technical Specification has been produced by the 3rd Generation Partnership Project (3GPP).

The contents of the present document are subject to continuing work within the TSG and may change following formal TSG approval. Should the TSG modify the contents of the present document, it will be re-released by the TSG with an identifying change of release date and an increase in version number as follows:

Version x.y.z

where:

- x the first digit:
 - 1 presented to TSG for information;
 - 2 presented to TSG for approval;
 - 3 or greater indicates TSG approved document under change control.
- y the second digit is incremented for all changes of substance, i.e. technical enhancements, corrections, updates, etc.
- z the third digit is incremented when editorial only changes have been incorporated in the document.

1 Scope

The present document provides the protocol details for SMS over IP within the IP Multimedia (IM) Core Network (CN) subsystem based on the Session Initiation Protocol (SIP) and SIP Events as defined in 3GPP TS 24.229 [10].

Where possible the present document specifies the requirements for this protocol by reference to specifications produced by the IETF within the scope of SIP and SIP Events, either directly, or as modified by 3GPP TS 24.229 [10].

The present document is applicable to Application Servers (ASs) and User Equipment (UE) providing SMS over IP functionality.

2 References

The following documents contain provisions which, through reference in this text, constitute provisions of the present document.

- References are either specific (identified by date of publication, edition number, version number, etc.) or non-specific.
- For a specific reference, subsequent revisions do not apply.
- For a non-specific reference, the latest version applies. In the case of a reference to a 3GPP document (including a GSM document), a non-specific reference implicitly refers to the latest version of that document *in the same Release as the present document*.
- [1] 3GPP TR 21.905: "Vocabulary for 3GPP Specifications".
- [2] 3GPP TS 23.002: "Network Architecture".
- [3] 3GPP TS 23.040: "Technical realization of the Short Message Service (SMS)".
- [4] 3GPP TS 23.140: "Multimedia Messaging Service (MMS); Functional description; Stage 2".

Editor"s Note: Currently no Release 7 version available.

- [5] 3GPP TS 23.204: "Support of SMS over generic 3GPP IP access; Stage 2".
- [6] 3GPP TS 23.218: "IP Multimedia (IM) session handling; IM call model; Stage 2".
- [7] 3GPP TS 23.228: "IP Multimedia Subsystem (IMS); Stage 2".
- [8] 3GPP TS 24.011: "Point-to-Point (PP) Short Message Service (SMS) support on mobile radio interface".

Editor"s Note: Currently no Release 7 version available.

- [9] 3GPP TS 24.228 Release 5: "Signalling flows for the IP multimedia call control based on Session Initiation Protocol (SIP) and Session Description Protocol (SDP); Stage 3".
- [10] 3GPP TS 24.229: "Internet Protocol (IP) multimedia call control protocol based on Session Initiation Protocol (SIP) and Session Description Protocol (SDP); Stage 3".
- [11] 3GPP TS 29.002: "Mobile Application Part (MAP) specification".
- [12] RFC 3261 (June 2002): "SIP: Session Initiation Protocol".
- [13] RFC 3325 (November 2002): "Private Extensions to the Session Initiation Protocol (SIP) for Asserted Identity within Trusted Networks".
- [14] RFC 3428 (December 2002): "Session Initiation Protocol (SIP) Extension for Instant Messaging".
- [15] RFC 3680 (March 2004): "A Session Initiation Protocol (SIP) Event Package for Registrations".

- [16] RFC 3840 (August 2004): "Indicating User Agent Capabilities in the Session Initiation Protocol (SIP)".
- [17] RFC 3841 (August 2004): "Caller Preferences for the Session Initiation Protocol (SIP)".

3 Definitions and abbreviations

3.1 Definitions

For the purposes of the present document, the terms and definitions given in TR 21.905 [1] and the following apply. A term defined in the present document takes precedence over the definition of the same term, if any, in TR 21.905 [1].

SM-over-IP sender: the A party that sends an SM using a SIP MESSAGE request including a vnd.3gpp.sms payload (introduced in 3GPP TS 23.140 [4]).

SM-over-IP receiver: the B party that receives an SM encapsulated in the vnd.3gpp.sms payload of a SIP MESSAGE request.

For the purposes of the present document, the following terms and definitions given in RFC 3261 [12] apply.

Header Header field Method Request Response (SIP) transaction Status-code (see RFC 3261 [12], subclause 7.2) Tag (see RFC 3261 [12], subclause 19.3)

For the purposes of the present document, the following terms and definitions given in 3GPP TS 23.002 [2], subclauses 4.1.1.1 and 4a.7 apply:

Call Session Control Function (CSCF) Home Subscriber Server (HSS)

For the purposes of the present document, the following terms and definitions given in 3GPP TS 23.218 [6], subclause 3.1 apply:

Filter criteria Initial filter criteria

For the purposes of the present document, the following terms and definitions given in 3GPP TS 23.228 [7], subclauses 4.3.3.1 and 4.6 apply:

Interrogating-CSCF (I-CSCF) Proxy-CSCF (P-CSCF) Serving-CSCF (S-CSCF)

3.2 Abbreviations

For the purposes of the present document, the abbreviations given in TR 21.905 [1], TS 23.040 [3] and the following apply. An abbreviation defined in the present document takes precedence over the definition of the same abbreviation, if any, in TR 21.905 [1].

```
AS Application Server
IP-SM-GW IP-Short-Message-Gateway
```

4 Overview of SMS over IP functionality

4.1 Introduction

SMS over IP functionality provides the UE with the capability of sending traditional short messages over IMS network. The architecture for SMS is specified in 3GPP TS 23.040 [3] and for SMS over IP functionality in 3GPP TS 23.204 [5].

4.2 SMS over IP

In order to guarantee SMS interoperability the SM-over-IP sender, the SM-over-IP receiver and the IP-SM-GW shall support encapsulation of RPDUs defined in 3GPP TS 24.011 [8], subclause 7.3. The SM-over-IP sender, the SM-over-IP receiver and the IP-SM-GW shall use the MIME type "application/vnd.3gpp.sms" for this purpose.

4.3 Application utilisation of SMS over IP

SMS over generic IP access can be used to support all applications and services that use SMS.

5 SIP related procedures

5.1 Introduction

5.2 Functional entities

5.2.1 User Equipment (UE)

A UE may implement the role of an SM-over-IP sender (see subclause 5.3.1) or an SM-over-IP receiver (see subclause 5.3.2).

NOTE: The capability of sending short messages over IP does not affect current limitations, thus the UE is limited to send at most one UE originated SM and to receive at most one UE terminated SM at a time.

5.2.2 Application Server (AS)

An AS may implement the role of an IP-SM-GW (see subclause 5.3.3).

5.3 Roles

5.3.1 SM-over-IP sender

5.3.1.1 General

In addition to the procedures specified in subclause 5.3.1, the SM-over-IP sender shall support the procedures specified in 3GPP TS 24.229 [10] appropriate to the functional entity in which the SM-over-IP sender is implemented. The SM-over-IP sender shall build and populate RP-DATA message, containing all the information that a mobile station submitting an SM according to 3GPP TS 24.011 [8] would place, for successful delivery. The SM-over-IP sender shall parse and interpret RP- DATA, RP-ACK and RP-ERROR messages, containing all the information that a mobile station receiving an SM according to 3GPP TS 24.011 [8] would see, in a SM submission or status report.

5.3.1.2 Submitting a short message

When an SM-over-IP sender wants to submit an SM over IP, the SM-over-IP sender shall send a SIP MESSAGE request with the following information:

- a) the Request-URI, which shall contain the destination user"s URI;
- Editor"s Note: It is FFS whether UE shall insert destination user"s URI, IP-SM-GW address, or SC address as R-URI.
- b) the Content-Type header, which shall contain "application/vnd.3gpp.sms";
- c) the To header, which shall contain the destination user"s URI;
- Editor"s Note: It is FFS whether UE shall insert destination user"s URI, IP-SM-GW address, or SC address into the To header.
- d) the From header, which shall contain a public user identity of the SM-over-IP sender; and
- NOTE 1: The IP-SM-GW will have to use an address of the SM-over-IP sender that the SC can process (i.e. an E.164 number). This address will come from a tel URI in a P-Asserted-Identity header (as defined in RFC 3325 [13]) placed in the SIP MESSAGE request by the P-CSCF or S-CSCF.
- NOTE 2: The SM-over-IP sender has to store the Call-ID of the SIP MESSAGE request, so it can associate the appropriate SIP MESSAGE request including a submit report with it.
- e) the body of the request shall contain an RP-DATA message as defined in 3GPP TS 24.011 [8], including the SMS headers and the SMS user information encoded as specified in 3GPP TS 23.040 [3].
- NOTE 3: The address of the SC is included in the RP-DATA message content. The address of the SC is configured in the SM-over-IP sender.
- NOTE 4: The SM-over-IP sender will use content transfer encoding of type "binary" for the encoding of the SM in the body of the SIP MESSAGE request.

When a SIP MESSAGE request including a submit report in the "vnd.3gpp.sms" payload is received, the SM-over-IP sender shall:

- generate a 200 (OK) SIP response according to RFC 3428 [14] if the request corresponds to a short message submitted by the SM-over-IP sender. Otherwise generate a 486 (Not Acceptable here) SIP response according to RFC 3428 [14]; and
- extract the payload encoded according to 3GPP TS 24.011 [8] for RP-ACK or RP-ERROR.

5.3.2 SM-over-IP receiver

5.3.2.1 General

In addition to the procedures specified in subclause 5.3.2, the SM-over-IP receiver shall support the procedures specified in 3GPP TS 24.229 [10] appropriate to the functional entity in which the SM-over-IP receiver is implemented. The SM-over-IP receiver shall build and populate RP-SMMA, RP-ACK, and RP-ERROR messages, containing all the information that a mobile station according to 3GPP TS 24.011 [8] would place, for a notification for availability of memory and a delivery report. The SM-over-IP receiver shall parse and interpret RP- DATA message, containing all the information that a mobile station receiving an SM according to 3GPP TS 24.011 [8] would see, in a SM delivery.

5.3.2.2 Registration

On sending a REGISTER request, the SM-over-IP receiver shall indicate its capability to receive traditional short messages over IMS network by including a "+g.3gpp.smsip" parameter into the Contact header according to RFC 3840 [16].

Editor's Note: It is FFS whether the media feature tag value will be hard coded or it will be an operator specific value distributed as part of the service provisioning process.

5.3.2.3 Delivery of a short message

When a SIP MESSAGE request including a short message in the "vnd.3gpp.sms" payload is delivered, the SM-over-IP receiver shall:

- generate a SIP response according to RFC 3428 [14];
- extract the payload encoded according to 3GPP TS 24.011 [8] for RP-DATA; and
- create a delivery report as described in subclause 5.3.2.4. The content of the report is defined in 3GPP TS 24.011 [8].

5.3.2.4 Sending a delivery report

When an SM-over-IP receiver wants to send an SM delivery report over IP, the SM-over-IP receiver shall send a SIP MESSAGE request with the following information:

- a) the Request-URI, which shall contain the IP-SM-GW;
- NOTE 1: The address of the IP-SM-GW is received in the SIP MESSAGE request including the delivered short message.
- b) the Content-Type header shall contain "application/vnd.3gpp.sms"; and
- c) the body of the request shall contain the RP-ACK or RP-ERROR message for the SM delivery report, as defined in 3GPP TS 24.011 [8].
- NOTE 2: The SM-over-IP sender will use content transfer encoding of type "binary" for the encoding of the SM in the body of the SIP MESSAGE request.

5.3.2.5 Sending a notification about SM-over-IP receiver having memory available

When an SM-over-IP receiver wants to send a notification about UE having memory available, the SM-over-IP receiver shall send a SIP MESSAGE request with the following information:

- a) the Request-URI, which shall contain the SC;
- Editor's Note: It is FFS whether UE shall insert the IP-SM-GW address (the address of the IP-SM-GW is received in the SIP MESSAGE request including the delivered SMS message that the UE could not store), or SC address as Request-URI.
- NOTE 1: The address of the SC is included in the RP-SMMA message content. The address of SC is configured in SM-over-IP receiver.
- b) the Content-Type header shall contain "application/vnd.3gpp.sms";
- c) the body of the request shall contain an RP-SMMA message, see 3GPP TS 24.011 [8], including the SMS headers and the SMS user information encoded as specified in 3GPP TS 23.040 [3];
- NOTE 2: The SM-over-IP receiver will use content transfer encoding of type "binary" for the encoding of the SMS in the body of the SIP MESSAGE request.
- d) the To header, which shall contain the SC; and
- Editor's Note: It is FFS whether UE shall insert the IP-SM-GW address (the address of the IP-SM-GW is received in the SIP MESSAGE request including the delivered SMS message that the UE could not store), or SC address into the To header.
- e) the From header, which shall contain a public user identity of the SM-over-IP receiver.

5.3.3 IP-Short-Message-Gateway (IP-SM-GW)

5.3.3.1 General

An IP-SM-GW is an entity that provides the protocol interworking for the submission of short messages from the SMover-IP sender to the SC, for the delivery of short messages from the SC to the SM-over-IP receiver, and for the SMS-Status Reports from the SC to the SM-over-IP sender.

In addition to the procedures specified in subclause 5.3.3, the IP-SM-GW shall support the procedures specified in subclause 5.7 in 3GPP TS 24.229 [10].

5.3.3.2 Indication of SM-over-IP receiver availability status for delivery of short messages

NOTE 1: If operator policy does not require the indication the availability status of public user identity for receiving SMS over IP messages, then IP-SM-GW will not receive third-party REGISTER request.

Upon receipt of a third-party REGISTER request, the IP-SM-GW shall:

- send a 200 (OK) response for the REGISTER request;
- store the MSISDN sent in the message body of the REGISTER request within the <service-info> XML element; and

NOTE 2: The actual format is transparent to the S-CSCF.

- subscribe to the reg event package for the public user identity registered at the user's registrar (S-CSCF) as described in RFC 3680 [15].

Upon receipt of a NOTIFY request the IP-SM-GW shall check the availability status for receiving SMS over IP messages, i.e. if the public user identity has a contact registered with the ability to receive SMS over IP messages. If the availability status of the public user identity for receiving SMS over IP messages has changed, the IP-SM-GW shall start a data update procedure to the HSS as specified in 3GPP TS 29.002 [11] to indicate that the MSISDN registered with it is available/unavailable for delivery of SMS.

5.3.3.3 Receiving a short message in a SIP MESSAGE request

NOTE 1: The SIP MESSAGE received from the SM-over-IP sender/receiver will include a P-Asserted-Identity header (as defined in RFC 3325 [13]) containing a tel URI of the SM-over-IP sender/receiver and will contain either a short message (RP-DATA), or a notification for availability of memory (RP-SMMA), or a delivery report (RP-ACK or RP-ERROR).

If a SIP MESSAGE request including "vnd.3gpp.sms" payload is received from the SM-over-IP sender/receiver, the IP-SM-GW shall:

- 1) respond with a 202 (Accepted) response;
- 2) extract and validate the format of the SC address from the received payload as defined in 3GPP TS 24.011 [8] and 3GPP TS 23.040 [3];
- 3) extract the RPDU type (see 3GPP TS 24.011 [8]) from the received payload;
- 4) add the MSISDN of the SM-over-IP receiver to the RP International Mobile Subscriber Identity field if the received payload is a notification for availability of memory. If the MSISDN of the SM-over-IP receiver is not available then insert the tel URI received in a P-Asserted-Identity header (as defined in RFC 3325 [13]) placed in the SIP MESSAGE request by the P-CSCF or S-CSCF; and

NOTE 2: The MSISDN is not available if the registration is not required according to the operator policy.

- 5) include the RPDU type in the appropriate message to
 - the SC via SMS-IWMSC in case of a short message or a delivery report; or
 - the HSS in case of a notification for availability of memory.

If step 2) or 3) above fails for message that contains RPDU with RP-DATA or RP-SMMA content, the IP-SM-GW shall send a SIP MESSAGE request with the following information:

- a) the Request-URI, containing the sending user's URI;
- b) the Content-Type header, set to "application/vnd.3gpp.sms"; and
- c) the body of the request containing an RP-ERROR message including an appropriate error code as defined in 3GPP TS 24.011 [8].
- NOTE 3: The IP-SM-GW will use content transfer encoding of type "binary" for the encoding of the SM in the body of the SIP MESSAGE request.

5.3.3.4 Delivering a short message in a SIP MESSAGE request

If a short message is received from the SMS-GMSC, the IP-SM-GW shall extract the IMSI of the SM-over-IP receiver from the received message. Then the IP-SM-GW shall obtain a corresponding public user identity and deliver a SIP MESSAGE request with the following information:

- a) the Request-URI, which shall contain a public user identity of the SM-over-IP receiver;
- b) the Accept-Contact header, which shall contain a "+g.3gpp.smsip" parameter and the "explicit" and "require" tags according to RFC 3841 [17];

Editor's Note: It is FFS whether the media feature tag value will be hard coded or it will be an operator specific value distributed as part of the service provisioning process.

- c) the Request-Disposition header which shall contain the "no-fork" directive;
- d) the Content-Type header which shall contain "application/vnd.3gpp.sms"; and
- e) the body of the request which shall contain an RP-DATA message as defined in 3GPP TS 24.011 [8], including the SMS headers and the SMS user information encoded as specified in 3GPP TS 23.040 [3].
- NOTE: The IP-SM-GW will use content transfer encoding of type "binary" for the encoding of the SM in the body of the SIP MESSAGE request.

If the IP-SM-GW can not deliver the short message successfully, the IP-SM-GW shall construct and send a proper delivery report to SC via SMS-IWMSC.

5.3.3.5 Forwarding a submit report in a SIP MESSAGE request

If an SM submit report is received from the SMS-GMSC, the IP-SM-GW shall retrieve the IMSI of the SM-over-IP sender from the existing MAP context. Then the IP-SM-GW shall obtain a corresponding public user identity and send a SIP MESSAGE request with the following information:

- a) the Request-URI, which shall contain a public user identity of the SM-over-IP sender;
- b) the Request-Disposition header which shall contain the "fork" and optionally the "sequential" directives;
- c) the In-Reply-To header which shall contain the Call-Id of the SIP MESSAGE request that included the submitted short message;
- d) the Content-Type header which shall contain "application/vnd.3gpp.sms"; and
- e) the body of the request which shall contain an RP-ACK or RP-ERROR message as defined in 3GPP TS 24.011 [8].
- NOTE: The IP-SM-GW will use content transfer encoding of type "binary" for the encoding of the SM in the body of the SIP MESSAGE request.

5.3.3.6 Answering routing information query

If a routing information query is received from the HSS/HLR, the IP-SM-GW shall extract the MSISDN of the SMover-IP receiver (destination UE) from the received message. If the IP-SM-GW has information about a public user identity associated with the MSISDN, the IP-SM-GW shall return the address of itself to the SMS-GMSC that originated the routing information query.

If the IP-SM-GW has no information related to the MSISDN of the SM-over-IP receiver (destination UE), the IP-SM-GW shall query the HSS/HLR for routing information and send the received information (MSC and/or SGSN address) to the SMS-GMSC that originated the routing information query.

NOTE: The address of the SMS-GMSC is available in the received routing information query.

Annex A (normative): Media feature tags defined within the current document

Editor's note: Currently the requirement for capability indication in stage 2 specification is available as architecture requirement only.

A.1 General

This subclause describes the media feature tag definitions that are applicable for the 3GPP IM CN Subsystem for the realisation of SMS over IP.

Editor"s note: It is FFS whether the media feature tag values defined in this Annex will be hard coded and registered by IANA, or it will be an operator specific value and distributed as part of the service provisioning process.

A.2 Definition of "+g.3gpp.smsip"

Media feature tag name: +g.3gpp.smsip.

ASN.1 Identifier: New assignment by IANA.

Summary of the media feature indicated by this tag: This feature-tag indicates that the device is SMS capable.

Values appropriate for use with this media feature tag: Boolean.

The media feature tag is intended primarily for use in the following applications, protocols, services, or negotiation mechanisms:

This media feature tag is most useful in a communications application, for describing the capabilities of a device, such as a phone or PDA.

Examples of typical use: Indicating that a mobile phone can receive short message encapsulated in a SIP MESSAGE request.

Related standards or documents:

3GPP TS 24.341: "Support of SMS over IP networks, stage 3"

Security Considerations: Security considerations for this media feature tag are discussed in subclause 11.1 of RFC 3840 [16].

Annex B (informative): Example signalling flows of SMS over IP functionality

B.1 Scope of signalling flows

This annex gives examples of signalling flows for the SMS over IP within the IP Multimedia (IM) Core Network (CN) subsystem based on the Session Initiation Protocol (SIP) and SIP Events.

These signalling flows provide detailed signalling flows, which expand on the overview information flows provided in 3GPP TS 23.204 [5].

B.2 Introduction

B.2.1 General

The signalling flows provided in this annex follow the methodology developed in 3GPP TS 24.228 [9]. The following additional considerations apply:

- a) 3GPP TS 24.228 [9] shows separate signalling flows with no configuration hiding between networks, and with configuration hiding between networks. There is no SMS over IP specific functionality associated with this hiding, and therefore such separate signalling flows are not show in the present document; and
- b) 3GPP TS 24.228 [9] does not show the functionality between the S-CSCF and the AS. As the SMS over IP functionality depends on the functionality provided by an AS, the signalling flows between S-CSCF and AS are shown in the present document.

B.2.2 Key required to interpret signalling flows

The key to interpret signalling flows specified in 3GPP TS 24.228 [9] subclauses 4.1 and 4.2 applies with the additions specified below.

- ipsmgw.home1.net: an IP-SM-GW in the home network of the SM-over-IP sender/receiver;
- user1_public1@home1.net: SM-over-IP sender;
- user2_public2@home2.net: SM-over-IP receiver.

As in 3GPP TS 24.228 [9], in order to differentiate between SIP methods and other protocol messages, the message name is preceded with the associated protocol for all non-SIP messages.

Each signalling flow table contains descriptions for headers where the content of the header is new to that signalling flow, as is already performed in 3GPP TS 24.228 [9].

However, 3GPP TS 24.228 [9] includes extensive descriptions for the contents of various headers following each of the tables representing the contents of the signalling flows. Where the operation of the header is identical to that shown in 3GPP TS 24.228 [9], then such text is not reproduced in the present document.

Additional text may also be found on the contents of headers within 3GPP TS 24.228 [9] in addition to the material shown in the present document.

B.3 Signalling flows demonstrating how IP-SM-GW indicates to HSS the availability of public user identity for delivery of short messages

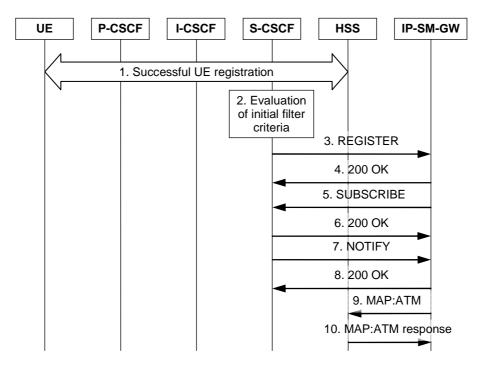


Figure B.3-1: IP-SM-GW registration signalling

Figure B.3-1 shows the registration signalling flow for the scenario when IP-SM-GW registers to HSS. The details of the signalling flows are as follows:

1. See 3GPP TS 24.228 [9], subclause 6.2 steps 1 through 22

NOTE 1: 3GPP TS 24.228 [9] contains Rel-5 registration; additional parameters might appear in Rel-7 registration.

2. Initial filter criteria

The S-CSCF analyses the incoming request against the initial filter criteria and decides to send a third-party REGISTER request to the IP-SM-GW. Initial Filter Criteria for IP-SM-GW includes a Service Information that contains the MSISDN belonging to "sip:user1_public1@home1.net".

3. REGISTER request (S-CSCF to IP-SM-GW) - see example in table B.3-1

This signalling flow forwards the REGISTER request from the S-CSCF to the IP-SM-GW.

Table B.3-1: REGISTER request (S-CSCF to IP-SM-GW)

```
REGISTER sip:ipsmgw.homel.net SIP/2.0
Via: SIP/2.0/UDP sip:scscfl.homel.net
Max-Forwards: 70
P-Access-Network-Info:
P-Visited-Network-ID:
P-Charging-Vector:
P-Charging-Function-Addresses:
From: <sip:scscfl.homel.net>;tag=14142
To: <sip:userl_publicl@homel.net>
Contact: <sip:scscfl.homel.net>
Expires: 600000
Call-ID: apb03a0s09dkjdfglkj49112
```

```
CSeq: 43 REGISTER
Content-Type: application/3gpp-ims+xml
Content-Length: (...)
<?xml version="1.0"?>
<ims-3gpp version ="1">
<service-info> "MSISDN=1111111" </service-info>
</ims-3gpp>
```

Editor"s Note: No '<!DOCTYPE ims-3gpp SYSTEM "ims-3gpp.dtd">' line is included in the example above. It is FFS whether it can be assumed that the DTD defined in subclause 7.6.2 of 3GPP TS 24.229 [10] will be stored on every 3GPP node.

4. 200 OK response (IP-SM-GW to S-CSCF) - see example in table B.3-2

The IP-SM-GW sends a 200 (OK) response to the S-CSCF indicating that registration was successful.

Table B.3-2: 200 OK response (IP-SM-GW to S-CSCF)

```
SIP/2.0 200 OK
Via: SIP/2.0/UDP sip:scscfl.homel.net
From:
To:
Call-ID:
Contact: <sip:scscfl.homel.net>;expires=600000
CSeq:
Date: Wed, 11 July 2001 08:49:37 GMT
Content-Length:
```

5. SUBSCRIBE request (IP-SM-GW to S-CSCF) – see example in table B.3-3

The IP-SM-GW subscribes to the S-CSCF for the registration status of the registered subscriber.

Table B.3-3 SUBSCRIBE request (IP-SM-GW to S-CSCF)

```
SUBSCRIBE sip:user1_publicl@homel.net SIP/2.0
Max-Forwards: 70
Route: <sip:scscfl.homel.net;lr>
P-Asserted-Identity: <sip:ipsmgw.homel.net>
P-Charging-Vector: icid-value="gwrg65hy35gw5hfrD46=583735358"; orig-ioi="type-3homel.net"
P-Charging-Function-Addresses: ccf=[5555:c88:d77::c66]; ecf=[5555:c88:d77::e67]
From: <sip:ipsmgw.homel.net>;tag=31415286
To: <sip:scscfl.homel.net>
Call-ID: 56uher6y5hrwy5wseg5y4w
CSeq: 111 SUBSCRIBE
Event: reg
Expires: 60000
Accept: application/reginfo+xml
Contact: <sip:ipsmgw.homel.net>
Content-Length: 0
```

Request-URI: Public user identity whose registration status event the IP-SM-GW subscribes to.

6. 200 (OK) response (S-CSCF to IP-SM-GW) - see example in table B.3-4

The S-CSCF sends a 200 (OK) response to the IP-SM-GW.

```
SIP/2.0 200 OK
Via: SIP/2.0/UDP scscfl.homel.net;branch=z9hG4bK240tfe2
P-Asserted-Identity:
From: <sip:ipsmgw.homel.net>;tag=31415286
To: <sip:scscfl.homel.net>;tag=14142
Call-ID:
CSeq:
Contact:
Expires:
Content-Length:
```

Table B.3-4: 200 (OK) response (S-CSCF to IP-SM-GW)

7. NOTIFY request (S-CSCF to IP-SM-GW) - see example in table B.3-5

The S-CSCF sends a first NOTIFY request to the IP-SM-GW. The notification indicates that the monitored public user identity registered using an SMS capable UE.

Table B.3-5: NOTIFY request (S-CSCF to IP-SM-GW)

```
NOTIFY sip: ipsmgw.homel.net SIP/2.0
Max-Forwards: 70
From: <sip:scscfl.homel.net>;tag=14142
To: <sip:ipsmgw.homel.net>;tag=31415286
Call-ID: 56uher6y5hrwy5wseg5y4w
CSeq: 222 NOTIFY
Subscription-State: active; expires=600000
Event: reg
Content-Type: application/reginfo+xml
Contact: <sip:scscfl.homel.net>
Content-Length: (...)
<?xml version="1.0"?>
<reginfo xmlns="urn:ietf:params:xml:ns:reginfo" version="1" state="full">
     <registration aor="sip:userl_public1@homel.net" id="a7" state="active">
         <contact id="76" state="active" event="registered">
             <uri>sip:[5555::aaa:bbb:ccc:ddd]</uri>
             <unknown-param name="+g.3gpp.smsip"/>
         </contact>
     </registration>
</reginfo>
```

Editor's Note: It is FFS whether the media feature tag value will be hard coded or it will be an operator specific value distributed as part of the service provisioning process.

8. 200 (OK) response (IP-SM-GW to S-CSCF) - see example in table B.3-6

IP-SM-GW sends a 200 (OK) response to the S-CSCF.

Table B.3-6: 200 (OK) response (IP-SM-GW to S-CSCF)

```
SIP/2.0 200 OK
Via: SIP/2.0/UDP scscfl.homel.net;branch=z9hG4bK240tfe2
From:
To:
Call-ID:
CSeq:
Content-Type:
Content-Length: 0
```

9. MAP: AnyTimeModification

The IP-SM-GW sends the request to inform the HSS/HLR that the user with MSISDN "11111111" is ready to receive short messages via the sender of the request.

For detailed message flows and coding see 3GPP TS 29.002 [11].

Table B.3-2a provides the parameters in the AnyTimeModification request, which are sent to the HSS/HLR.

Message source	MAP Information element	Information	Description
and destination	name	source	
IP-SM-GW to	SubscriberIdentity	MSISDN in	This information element indicates the
HSS/HLR		SIP	MSISDN of the subscriber
		REGISTER	
		request	
IP-SM-GW to	gsmSCF-Address	(static) IP-SM-	HSS/HLR should forward messages
HSS/HLR		ĠW	related to SM delivery to this address
IP-SM-GW to	modifyRegistrationStatus of	(static) IP-SM-	This information element indicates the
HSS/HLR	the modificationRequestFor-	ĠW	registration status (activate) towards
	SM-GW-Data		HŠS/HLR

Table B.3-2a: Data update procedure (IP-SM-GW to HSS/HLR)

10. MAP: AnyTimeModification response

The HSS/HLR acknowledges the request.

B.4 Signalling flows demonstrating how IP-SM-GW indicates to HSS the unavailability of UE for delivery of short messages

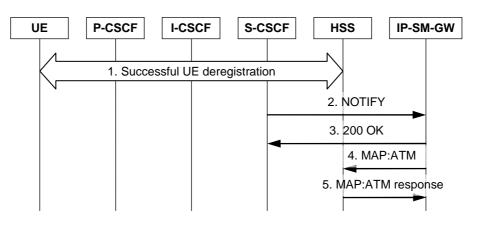


Figure B.4-1: IP-SM-GW deregistration signalling

Figure B.4-1 shows the registration signalling flow for the scenario when IP-SM-GW deregisters to HSS. The details of the signalling flows are as follows:

1. See 3GPP TS 24.228 [9], subclause 6.2 steps 1 through 22

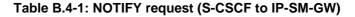
Expires header set to zero. Public user identity deregisters its last SMS capable contact.

NOTE 1: 3GPP TS 24.228 [9] contains Rel-5 registration; additional parameters might appear in Rel-7 registration.

2. NOTIFY request (S-CSCF to IP-SM-GW) - see example in table B.4-1

The S-CSCF sends a first NOTIFY request to the IP-SM-GW. The notification indicates that the monitored public user identity is not registered any more with an SMS capable UE.

NOTE 2: The positive ATM response (Result message) does not contain any result code, negative response (Error message) contains an error code.



```
NOTIFY sip:ipsmgw.homel.net SIP/2.0
Max-Forwards: 70
From: <sip:scscfl.homel.net>;tag=14142
To: <sip:ipsmgw.homel.net>;tag=31415286
Call-ID: 56uher6y5hrwy5wseg5y4w
CSeq: 222 NOTIFY
Subscription-State: active; expires=234546
Event: req
Content-Type: application/reginfo+xml
Contact: <sip:scscfl.homel.net>
Content-Length: (...)
<?xml version="1.0"?>
<reginfo xmlns="urn:ietf:params:xml:ns:reginfo" version="1" state="full">
     <registration aor="sip:user1_public1@home1.net" id="a8" state="active">
         <contact id="77" state="active" event="registered">
             <uri>sip:[5555::aaa:bbb:ccc:eee]</uri>
         </contact>
     </registration>
</reginfo>
```

3. 200 (OK) response (IP-SM-GW to S-CSCF) - see example in table B.4-2

IP-SM-GW sends a 200 (OK) response to the S-CSCF.

Table B.4-2: 200 (OK) response (IP-SM-GW to S-CSCF)

```
SIP/2.0 200 OK
Via: SIP/2.0/UDP scscfl.homel.net;branch=z9hG4bK240tfe2
From:
To:
Call-ID:
CSeq:
Content-Type:
Content-Length: 0
```

4. MAP: AnyTimeModification

The IP-SM-GW sends the request to inform the HSS/HLR that the user with MSISDN "11111111" is not available to receive short messages via the sender of the request.

For detailed message flows and coding see 3GPP TS 29.002 [11].

Table B.4-2a provides the parameters in the AnyTimeModification request, which are sent to the HSS/HLR.

Message source	MAP Information element	Information	Description
and destination	name	source	
IP-SM-GW to	SubscriberIdentity	MSISDN in	This information element indicates the
HSS/HLR	-	SIP	MSISDN of the subscriber
		REGISTER	
		request	
IP-SM-GW to	gsmSCF-Address	(static) IP-SM-	HSS/HLR should forward messages
HSS/HLR			related to SM delivery to this address
IP-SM-GW to	modifyRegistrationStatus of	(static) IP-SM-	This information element indicates the
HSS/HLR	the modificationRequestFor-	ĠW	registration status (deactivate)
	SM-GW-Data		towards HSS/HLR.

Table B.4-2a: MAP: AnyTimeModification request (IP-SM-GW to HSS/HLR)

5. MAP: AnyTimeModification response

The HSS/HLR acknowledges the request.

NOTE 2: The positive ATM response (Result message) does not contain any result code; negative response (Error message) contains an error code.

B.5 Signalling flows demonstrating successful UE originated SM submit procedure over IP

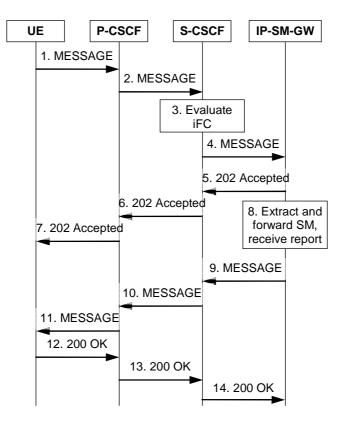


Figure B.5-1: UE originated SM submit procedure over IP signalling

Figure B.5-1 shows a successful UE originated SM over IP submission. For simplicity it is assumed that IP-SM-GW has direct access to SC. The details of the signalling flows are as follows:

1. MESSAGE request (UE to P-CSCF) - see example in table B.5-1

This request includes a vnd.3gpp.sms payload that includes the short message and routing information for the IP-SM-GW to forward the short message.

Table B.5-1: MESSAGE request (UE to P-CSCF)

```
MESSAGE sip:TBD@TBD.net SIP/2.0
Via: SIP/2.0/UDP [5555::aaa:bbb:ccc:ddd]:1357;comp=sigcomp; branch=z9hG4bKnashds7
Max-Forwards: 70
Route: <sip:pcscfl.visitedl.net:7531;lr;comp=sigcomp>, <sip:orig@scscfl.homel.net;lr>
P-Preferred-Identity: "John Doe" <sip:userl_publicl@homel.net>
From: <sip:userl_publicl@homel.net>; tag=171828
To: <sip:TBD@TBD.net>
Call-ID: cb03a0s09a2sdfglkj490333
Cseq: 666 MESSAGE
Content-Type: application/vnd.3gpp.sms
Content-Length: (...)
```

Request-URI: This is FFS.

Editor"s Note: It is FFS whether UE shall insert destination user"s URI, IP-SM-GW address, or SC address as R-URI. The population of To header must be defined as well.

21

The payload includes an RP-DATA message (see 3GPP TS 24.011 [8]). It includes:

- Address of the originating UE: this field includes the length indicator only;
- Address of the destination SC, which is configured in the UE; and
- RP-User-Data (see 3GPP TS 23.040 [3]), which includes SMS-SUBMIT as type indicator.

2. MESSAGE request (P-CSCF to S-CSCF) - see example in table B.5-2

Table B.5-2: MESSAGE request (P-CSCF to S-CSCF)

```
MESSAGE sip:TBD@TBD.net SIP/2.0
Via: SIP/2.0/UDP pcscfl.visitedl.net;branch=z9hG4bK240f341, SIP/2.0/UDP
[5555::aa:bbb:ccc:ddd]:1357;comp=sigcomp; branch=z9hG4bKnashds7
Max-Forwards: 69
Route: <sip:orig@scscfl.homel.net;lr>
P-Asserted-Identity: "John Doe" <sip:userl_publicl@homel.net>
From: <sip:userl_publicl@homel.net; tag=171828
To: <sip:TBD@TBD.net>
Call-ID: cb03a0s09a2sdfglkj490333
Cseq: 666 MESSAGE
Content-Type: application/vnd.3gpp.sms
Content-Length: (...)
```

3. Initial filter criteria

The S-CSCF analyses the incoming request against the initial filter criteria and decides to send the SIP MESSAGE request to the IP-SM-GW.

4. MESSAGE request (S-CSCF to IP-SM-GW) - see example in table B.5-3

Table B.5-3: MESSAGE request (S-CSCF to IP-SM-GW)

```
MESSAGE sip:TBD@TBD.net SIP/2.0
Via: SIP/2.0/UDP scscf1.homel.net;branch=z9hG4bK344a651, SIP/2.0/UDP
        pcscf1.visited1.net;branch=z9hG4bK240f341, SIP/2.0/UDP
        [5555::aaa:bbb:ccc:ddd]:1357;comp=sigcomp; branch=z9hG4bKnashds7
Max-Forwards: 68
Route: <sip:ipsmgw.homel.net;lr>, <sip:cb03a0s09a2sdfglkj490333@scscf1.homel.net;lr>
P-Asserted-Identity: "John Doe" <sip:user1_publicl@homel.net>
From: <sip:user1_publicl@homel.net>; tag=171828
To: <sip:TBD@TBD.net>
Call-ID: cb03a0s09a2sdfglkj490333
Cseq: 666 MESSAGE
Content-Type: application/vnd.3gpp.sms
Content-Length: (...)
```

5. 202 (Accepted) response (IP-SM-GW to S-CSCF) - see example in table B.5-4

Table B.5-4: 202 (Accepted) response (IP-SM-GW to S-CSCF)

```
SIP/2.0 202 Accepted
Via: SIP/2.0/UDP scscfl.homel.net;branch=z9hG4bK344a651, SIP/2.0/UDP
        pcscfl.visitedl.net;branch=z9hG4bK240f341, SIP/2.0/UDP
        [5555::aaa:bbb:ccc:ddd]:1357;comp=sigcomp; branch=z9hG4bKnashds7
From:
To:
Call-ID:
Cseq:
```

6. 202 (Accepted) response (S-CSCF to P-CSCF) - see example in table B.5-5

Table B.5-5: 202 (Accepted) response (S-CSCF to P-CSCF)

SIP/2.0 202 Accepted
Via: SIP/2.0/UDP pcscfl.visitedl.net;branch=z9hG4bK240f341, SIP/2.0/UDP
[5555::aaa:bbb:ccc:ddd]:1357;comp=sigcomp; branch=z9hG4bKnashds7

```
From:
To:
Call-ID:
Cseq:
```

7. 202 (Accepted) response (P-CSCF to UE) - see example in table B.5-6

Table B.5-6: 202 (Accepted) response (P-CSCF to UE)

```
SIP/2.0 202 Accepted
Via: SIP/2.0/UDP [5555::aaa:bbb:ccc:ddd]:1357;comp=sigcomp; branch=z9hG4bKnashds7
From:
To:
Call-ID:
Cseq:
```

8. Extracting and forwarding the short message, waiting and processing report

NOTE 1: This step can be done right after step 5, in parallel with step 6 and 7.

The IP-SM-GW forwards the short message TPDU (SMS-SUBMIT) to the SC. The SC returns a submit report which includes SMS-SUBMIT-REPORT as type indicator.

9. MESSAGE request (IP-SM-GW to S-CSCF) - see example in table B.5-7

This request includes a vnd.3gpp.sms payload that includes the short message submission report and routing information for the IP-SM-GW to forward the submission report.

Table B.5-7: MESSAGE request (IP-SM-GW to S-CSCF)

```
MESSAGE sip:user1_public1@home1.net SIP/2.0
Via: SIP/2.0/UDP ipsmgw.home1.net; branch=z9hG4bK876ffa3
Max-Forwards: 70
Route: <sip:scscf1.home1.net;lr>
From: <sip:ipsmgw.home1.net>; tag=583558
To: <sip:user1_public1@home1.net>
Call-ID: fy365h43g3f36f3f6fth74g3
Cseq: 888 MESSAGE
In-Reply_to: cb03a0s09a2sdfglkj490333
Request-Disposition:fork,sequential
Content-Type: application/vnd.3gpp.sms
Content-Length: (...)
```

Request-URI: Public user identity receiving the submission report.

The payload includes an RP-ACK message (see 3GPP TS 24.011 [8]). It includes RP-User-Data (see 3GPP TS 23.040 [3]), which includes SMS-SUBMIT-REPORT as type indicator.

10. MESSAGE request (S-CSCF to P-CSCF) - see example in table B.5-8

Table B.5-8: MESSAGE request (S-CSCF to P-CSCF)

```
MESSAGE sip:[5555::aa:bb:ccc:dd]:l357;comp=sigcomp SIP/2.0
Via: SIP/2.0/UDP scscfl.homel.net;branch=z9hG4bK344a651, SIP/2.0/UDP ipsmgw.homel.net;
branch=z9hG4bK876ffa3
Max-Forwards: 69
Route: <sip:pcscfl.visitedl.net:7531;lr;comp=sigcomp>
From: <sip:ipsmgw.homel.net>; tag=583558
To: <sip:userl_publicl@homel.net>
Call-ID: fy365h43g3f36f3f6fth74g3
Cseq: 888 MESSAGE
P-Called-Party-ID: <sip:userl_publicl@homel.net>
In-Reply_to: cb03a0s09a2sdfglkj490333
Request-Disposition:fork,sequential
Content-Type: application/vnd.3gpp.sms
Content-Length: (...)
```

11. MESSAGE request (P-CSCF to UE) - see example in table B.5-9

Table B.5-9: MESSAGE request (P-CSCF to UE)

```
MESSAGE sip:[5555::aaa:bbb:ccc:ddd]:1357;comp=sigcomp SIP/2.0
Via: SIP/2.0/UDP pcscfl.visitedl.net;branch=z9hG4bK2524fd2, SIP/2.0/UDP
    scscfl.homel.net;branch=z9hG4bK344a651, SIP/2.0/UDP ipsmgw.homel.net; branch=z9hG4bK876ffa3
Max-Forwards: 68
From: <sip:ipsmgw.homel.net>; tag=583558
To: <sip:user1_publicl@homel.net>
Call-ID: fy365h43g3f36f3f6fth74g3
Cseq: 888 MESSAGE
P-Called-Party-ID: <sip:user1_publicl@homel.net>
In-Reply_to: cb03a0s09a2sdfglkj490333
Request-Disposition:fork,sequential
Content-Type: application/vnd.3gpp.sms
Content-Length: (...)
```

NOTE 2: If the request is sent to a UE that did not originate the SIP MESSAGE request in step 1, the request is rejected with 486 (Not Acceptable here) response and the S-CSCF tries to find the correct UE.

12.200 (OK) response (IP-SM-GW to S-CSCF) - see example in table B.5-10

Table B.5-10: 200 (OK) response (UE to P-S-CSCF)

```
SIP/2.0 200 OK
Via: SIP/2.0/UDP pcscfl.visitedl.net;branch=z9hG4bK2524fd2, SIP/2.0/UDP
    scscfl.homel.net;branch=z9hG4bK344a651, SIP/2.0/UDP ipsmgw.homel.net; branch=z9hG4bK876ffa3
From:
To:
Call-ID:
Cseq:
```

13.200 (OK) response (P-CSCF to S-CSCF) - see example in table B.5-11

Table B.5-11: 200 (OK) response (P-CSCF to S-CSCF)

14.200 (OK) response (S-CSCF to IP-SM-GW) - see example in table B.5-12

Table B.5-12: 200 (OK) response (S-CSCF to IP-SM-GW)

```
SIP/2.0 200 OK
Via: SIP/2.0/UDP ipsmgw.homel.net; branch=z9hG4bK876ffa3
From:
To:
Call-ID:
Cseq:
```

 B.6 Signalling flows demonstrating successful UE terminated SM deliver procedure over IP (including delivery report)

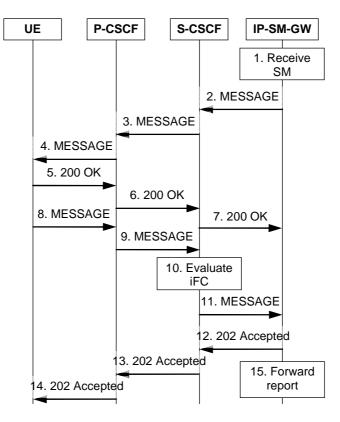


Figure B.6-1: UE originated SM deliver procedure over IP signalling

It is assumed that "sip:user1_public1@home1.net" associated with MSISDN=11111111 is registered at ipsmgw.home1.net using an SMS capable UE.

Figure B.6-1 shows a successful UE terminated SM over IP delivery. The details of the signalling flows are as follows:

1. Receiving SM from SC

The IP-SM-GW receives a short message from SC (SC@home-a.net) which includes SMS-DELIVER as type indicator and MSISDN=11111111 as destination UE.

2. MESSAGE request (IP-SM-GW to S-CSCF) - see example in table B.6-1

This request includes a vnd.3gpp.sms payload that includes the short message and routing information for the S-CSCF to forward the short message.

Table B.6-1: MESSAGE request (IP-SM-GW to S-CSCF)

```
MESSAGE sip:userl_publicl@homel.net SIP/2.0
Via: SIP/2.0/UDP ipsmgw.homel.net; branch=z9hG4bK876ffa3
Max-Forwards: 70
Route: <sip:scscfl.homel.net;lr>
From: <sip:ipsmgw.homel.net>; tag=583558
To: <sip:userl_publicl@homel.net>
Call-ID: fy365h43g3f36f3f6fth74g3
Cseq: 888 MESSAGE
Request-Disposition: no-fork
Accept-Contact: *;+g.3gpp.smsip;require;explicit
Content-Type: application/vnd.3gpp.sms
Content-Length: (...)
```

Editor's Note: It is FFS whether the media feature tag value will be hard coded or it will be an operator specific value distributed as part of the service provisioning process.

Request-URI: Public user identity receiving the delivery report.

The payload includes the RP-DATA message (see 3GPP TS 24.011 [8]). Its RP-User-Data information element includes a TPDU of type SMS-DELIVER.

3. MESSAGE request (S-CSCF to P-CSCF) - see example in table B.6-2

S-CSCF performs the caller preferences to callee capabilities matching and builds the Request-URI with the selected contact.

Table B.6-2: MESSAGE request (S-CSCF to P-CSCF)

```
MESSAGE sip:[5555::aaa:bbb:ccc:dd]:1357;comp=sigcomp SIP/2.0
Via: SIP/2.0/UDP scscfl.homel.net;branch=z9hG4bK344a651, SIP/2.0/UDP ipsmgw.homel.net;
branch=z9hG4bK876ffa3
Max-Forwards: 69
Route: <sip:pcscfl.visitedl.net:7531;lr;comp=sigcomp>
From: <sip:ipsmgw.homel.net>; tag=583558
To: <sip:userl_publicl@homel.net>
Call-ID: fy365h43g3f36f3f6fth74g3
Cseq: 888 MESSAGE
P-Called-Party-ID: <sip:userl_publicl@homel.net>
Request-Disposition: no-fork
Accept-Contact: *;+g.3gpp.smsip;require;explicit
Content-Type: application/vnd.3gpp.sms
Content-Length: (...)
```

Request-URI: SMS capable contact of the public user identity.

4. MESSAGE request (P-CSCF to UE) - see example in table B.6-3

Table B.6-3: MESSAGE request (P-CSCF to UE)

```
MESSAGE sip:[5555::aaa:bbb:ccc:ddd]:1357;comp=sigcomp SIP/2.0
Via: SIP/2.0/UDP pcscfl.visitedl.net;branch=z9hG4bK2524fd2, SIP/2.0/UDP
scscfl.homel.net;branch=z9hG4bK344a651, SIP/2.0/UDP ipsmgw.homel.net; branch=z9hG4bK876ffa3
Max-Forwards: 68
From: <sip:ipsmgw.homel.net>; tag=583558
To: <sip:userl_public1@homel.net>
Call-ID: fy365h43g3f36f3f6fth74g3
Cseq: 888 MESSAGE
P-Called-Party-ID: <sip:userl_public1@homel.net>
Request-Disposition: no-fork
Accept-Contact: *;+g.3gpp.smsip;require;explicit
Content-Type: application/vnd.3gpp.sms
Content-Length: (...)
```

5. 200 (OK) response (UE to P-CSCF) - see example in table B.6-4

Table B.6-4: 200 (OK) response (UE to P-S-CSCF)

SIP/2.0 200 OK Via: SIP/2.0/UDP pcscfl.visitedl.net;branch=z9hG4bK2524fd2, SIP/2.0/UDP scscfl.homel.net;branch=z9hG4bK344a651, SIP/2.0/UDP ipsmgw.homel.net; branch=z9hG4bK876ffa3 From: To: Call-ID: Call-ID: Cseq:

6. 200 (OK) response (P-CSCF to S-CSCF) - see example in table B.6-5

Table B.6-5: 200 (OK) response (P-CSCF to S-CSCF)

<pre>SIP/2.0 200 OK Via: SIP/2.0/UDP scscf1.homel.net;branch=z9hG4bK344a651,</pre>	SIP/2.0/UDP	ipsmgw.homel.net;	
From:			
To:			
Call-ID:			
Cseq:			

7. 200 (OK) response (S-CSCF to IP-SM-GW) - see example in table B.6-6

Table B.6-6: 200 (OK) response (S-CSCF to IP-SM-GW)

SIP/2.0 200 OK
Via: SIP/2.0/UDP ipsmgw.homel.net; branch=z9hG4bK876ffa3
From:
To:
Call-ID:
Cseq:

8. MESSAGE request (UE to P-CSCF) - see example in table B.6-7

This request includes a vnd.3gpp.sms payload that includes the SMS-DELIVER-REPORT and routing information for the IP-SM-GW to forward the delivery report.

Table B.6-7: MESSAGE request (UE to P-CSCF)

```
MESSAGE sip:TBD@TBD.net SIP/2.0
Via: SIP/2.0/UDP [5555::aaa:bbb:ccc:dd]:1357;comp=sigcomp; branch=z9hG4bKnashds7
Max-Forwards: 70
Route: <sip:pcscf1.visited1.net:7531;lr;comp=sigcomp>, <sip:orig@scscf1.home1.net;lr>
P-Preferred-Identity: "John Doe" <sip:user1_publicl@home1.net>
From: <sip:user1_publicl@home1.net>; tag=171828
To: <sip:TBD@TBD.net>
Call-ID: cb03a0s09a2sdfglkj490333
Cseq: 999 MESSAGE
Content-Type: application/vnd.3gpp.sms
Content-Length: (...)
```

Request-URI: This is FFS.

Editor's Note: It is FFS whether UE shall insert IP-SM-GW address or SC address as R-URI. The population of To header must be defined as well.

The payload includes an RP-ACK message (see 3GPP TS 24.011 [8]). Its RP-User-Data information element includes a TPDU of type SMS-DELIVER-REPORT.

9. MESSAGE request (P-CSCF to S-CSCF) - see example in table B.6-8

Table B.6-8: MESSAGE request (P-CSCF to S-CSCF)

```
MESSAGE sip:TBD@TBD.net SIP/2.0
Via: SIP/2.0/UDP pcscfl.visitedl.net;branch=z9hG4bK240f341, SIP/2.0/UDP
    [5555::aaa:bbb:ccc:ddd]:1357;comp=sigcomp; branch=z9hG4bKnashds7
Max-Forwards: 69
Route: <sip:orig@scscfl.homel.net;lr>
P-Asserted-Identity: "John Doe" <sip:userl_publicl@homel.net>
From: <sip:userl_publicl@homel.net;; tag=171828
To: <sip:TBD@TBD.net>
Call-ID: cb03a0s09a2sdfglkj490333
Cseq: 999 MESSAGE
Content-Type: application/vnd.3gpp.sms
Content-Length: (...)
```

10. Initial filter criteria

The S-CSCF analyses the incoming request against the initial filter criteria and decides to send the SIP MESSAGE request to the IP-SM-GW.

11. MESSAGE request (S-CSCF to IP-SM-GW) - see example in table B.6-9

```
Table B.6-9: MESSAGE request (S-CSCF to IP-SM-GW)
```

```
MESSAGE sip:TBD@TBD.net SIP/2.0
Via: SIP/2.0/UDP scscfl.homel.net;branch=z9hG4bK344a651, SIP/2.0/UDP
        pcscfl.visitedl.net;branch=z9hG4bK240f341, SIP/2.0/UDP
        [5555::aaa:bbb:ccc:ddd]:1357;comp=sigcomp; branch=z9hG4bKnashds7
Max-Forwards: 68
Route: <sip:ipsmgw.homel.net;lr>, <sip:cb03a0s09a2sdfglkj490333@scscfl.homel.net;lr>
P-Asserted-Identity: "John Doe" <sip:userl_public1@homel.net>
P-Asserted-Identity: tel:+1212552222
From: <sip:userl_public1@homel.net>; tag=171828
To: <sip:TBD@TBD.net>
Call-ID: cb03a0s09a2sdfglkj490333
Cseq: 666 MESSAGE
Content-Type: application/vnd.3gpp.sms
Content-Length: (...)
```

12. 202 (Accepted) response (IP-SM-GW to S-CSCF) - see example in table B.6-10

Table B.6-10: 202 (Accepted) response (IP-SM-GW to S-CSCF)

```
SIP/2.0 202 Accepted
Via: SIP/2.0/UDP scscfl.homel.net;branch=z9hG4bK344a651, SIP/2.0/UDP
        pcscfl.visitedl.net;branch=z9hG4bK240f341, SIP/2.0/UDP
        [5555::aaa:bbb:ccc:ddd]:1357;comp=sigcomp; branch=z9hG4bKnashds7
From:
To:
Call-ID:
Cseq:
```

13. 202 (Accepted) response (S-CSCF to P-CSCF) - see example in table B.6-11

Table B.6-11: 202 (Accepted) response (S-CSCF to P-CSCF)

```
SIP/2.0 202 Accepted
Via: SIP/2.0/UDP pcscfl.visitedl.net;branch=z9hG4bK240f341, SIP/2.0/UDP
    [5555::aaa:bbb:ccc:ddd]:1357;comp=sigcomp; branch=z9hG4bKnashds7
From:
To:
Call-ID:
Cseq:
```

14. 202 (Accepted) response (P-CSCF to UE) - see example in table B.6-12

Table B.6-12: 202 (Accepted) response (P-CSCF to UE)

```
SIP/2.0 202 Accepted
Via: SIP/2.0/UDP [5555::aaa:bbb:ccc:ddd]:1357;comp=sigcomp; branch=z9hG4bKnashds7
From:
To:
Call-ID:
Cseq:
```

15. Extracting and forwarding the delivery report

NOTE 1: This step can be done right after step 12, in parallel with step 13 and 14.

The IP-SM-GW forwards the short message TPDU (SMS-DELIVER-REPORT) to the SC.

Annex C (informative): Change history

Change history							
Date	TSG #	TSG Doc.	CR	Rev	Subject/Comment	Old	New
2006-05					Initial version		
2006-05					Version 0.1.0 incorporating results of CT1 discussions at CT1 #42. Agreed documents: C1-061049 (revised TS skeleton), C1-061050, C1-061052, C1-061053, and C1-061067.		
2006-07					Version 0.2.0 incorporating results of CT1 discussions at CT1 #42bis. Agreed documents: C1-061140, C1-061329, C1-061330, C1-061333, C1-061334, C1-061335, C1-061353, C1-061354, C1- 061359, and C1-061360.		
2006-09					Version 0.3.0 incorporating results of CT1 discussions at CT1 #43. Agreed documents: C1-061429, C1-061431, C1-061546, C1- 061567, C1-061635, C1-061787, C1-061788, C1-061789, C1- 061790, and C1-061791.	0.2.0	0.3.0
2006-11					Version 0.4.0 incorporating results of CT1 discussions at CT1 #44. Agreed documents: C1-062055, C1-062182, C1-062218, C1- 062224, C1-062384, C1-062385, C1-062386, C1-062387, C1- 062388, C1-062389, C1-062391, and C1-062432.	0.3.0	0.4.0
2006-11					Version 1.0.0 created by MCC for presentation of the TS to TSG	0.4.0	1.0.0
2007-02					Version 1.1.0 incorporating results of CT1 discussions at CT1 #45. Agreed documents: C1-070331, C1-070334, C1-070335, C1- 070338, C1-070543, C1-070545, C1-070546, and C1-070637.	1.0.0	1.1.0
2007-02					Version 2.0.0 created by MCC	1.1.0	2.0.0
2007-03					Version 7.0.0 created by MCC	2.0.0	7.0.0

History

Document history						
V7.0.0	V7.0.0 March 2007 Publication					