ETSI TS 102 941 V1.4.1 (2021-01)



Intelligent Transport Systems (ITS); Security; Trust and Privacy Management

Reference

RTS/ITS-00559

Keywords

interoperability, ITS, management, security

ETSI

650 Route des Lucioles F-06921 Sophia Antipolis Cedex - FRANCE

Tel.: +33 4 92 94 42 00 Fax: +33 4 93 65 47 16

Siret N° 348 623 562 00017 - NAF 742 C Association à but non lucratif enregistrée à la Sous-Préfecture de Grasse (06) N° 7803/88

Important notice

The present document can be downloaded from: http://www.etsi.org/standards-search

The present document may be made available in electronic versions and/or in print. The content of any electronic and/or print versions of the present document shall not be modified without the prior written authorization of ETSI. In case of any existing or perceived difference in contents between such versions and/or in print, the prevailing version of an ETSI deliverable is the one made publicly available in PDF format at www.etsi.org/deliver.

Users of the present document should be aware that the document may be subject to revision or change of status.

Information on the current status of this and other ETSI documents is available at https://portal.etsi.org/TB/ETSIDeliverableStatus.aspx

If you find errors in the present document, please send your comment to one of the following services: https://portal.etsi.org/People/CommitteeSupportStaff.aspx

Copyright Notification

No part may be reproduced or utilized in any form or by any means, electronic or mechanical, including photocopying and microfilm except as authorized by written permission of ETSI.

The content of the PDF version shall not be modified without the written authorization of ETSI.

The copyright and the foregoing restriction extend to reproduction in all media.

© ETSI 2021. All rights reserved.

DECT™, **PLUGTESTS™**, **UMTS™** and the ETSI logo are trademarks of ETSI registered for the benefit of its Members. **3GPP™** and **LTE™** are trademarks of ETSI registered for the benefit of its Members and of the 3GPP Organizational Partners.

oneM2M™ logo is a trademark of ETSI registered for the benefit of its Members and of the oneM2M Partners.

GSM® and the GSM logo are trademarks registered and owned by the GSM Association.

Contents

Intelle	ectual Property Rights	6
Forew	vord	6
Moda	l verbs terminology	6
1	Scope	7
2	References	7
2.1	Normative references	
2.1	Informative references	
3	Definition of terms, symbols, abbreviations and notations	
3.1	Terms	
3.2	Symbols	
3.3 3.4	Abbreviations	
4	ITS authority hierarchy	
	·	
5	Privacy in ITS	12
6	Trust and privacy management	13
6.1	ITS-S Security Lifecycle	
6.1.1	ITS-S Life-cycle management	13
6.1.2	Manufacture	13
6.1.3	Enrolment	
6.1.4	Authorization	
6.1.5	Maintenance	
6.1.6	End of life	
6.2 6.2.0	Public Key Infrastructure	
6.2.0 6.2.0.1		
6.2.0.2		
6.2.1	CA certificate request	
6.2.2	Enrolment/Authorization assumption and requirements	
6.2.3	Message Sequences.	24
6.2.3.1		
6.2.3.2	e	
6.2.3.2		
6.2.3.2	1	
6.2.3.2 6.2.3.3	1	
6.2.3.3 6.2.3.3	· · · · · · · · · · · · · · · · · · ·	
6.2.3.3		
6.2.3.3		
6.2.3.4	<u> </u>	
6.2.3.4	4.0 Overview	36
6.2.3.4		37
6.2.3.4		
6.3	Generation, distribution and use of Trust information lists	
6.3.1	Generation and distribution of CTL by TLM	
6.3.2	Generation and distribution of CTL by RCA	
6.3.3 6.3.4	Generation and distribution of CRL by RCA	
6.3.5	Transmission of CTL and CRL	
6.3.6	CTL and CRL use by ITS-Ss	
6.4	Generation and distribution of TLM / RCA Link Certificates	
6.4.1	General	
6.4.2	Generation of Link Certificate Messages	45
6.4.2.1	Generation of Link Certificate Message by the TLM	45

6.4.2.	2 Generation of	f Link Certificate Message by a Root CA	46
7	Security association a	and key management between ITS Stations	50
7.0			
7.1 7.2			
7.3			
Anne	ex A (normative):	ITS security management messages specified in ASN.1	53
A.1	ITS trust and privacy	messages specified in ASN.1	53
A.2	Security management	messages structures	53
A.2.1		ires	
A.2.2 A.2.3		nt messages for CAnt messages for ITS-S_WithPrivacy	
A.2.4	, ,	nt messages for ITS-S_Withi ITVacy	
A.2.5	5	orization data types	
A.2.5			
A.2.5 A.2.5		lidation	
A.2.6		ictures	
A.2.7	C	3	
A.2.8	Link certificate mes	sage data types	56
Anne	ex B (normative):	Service specific parameters (SSPs) definition	57
B.1	Overview		57
B.2	CTL SSPs definition.		57
B.3	CRL SSPs definition		58
B.4	Certificate request me	essages SSPs definition	59
B.5	Security Management	t certificate permissions	59
Anne	ex C (informative):	Communication profiles for security credential provisioning services (EC request, AT request)	61
C.0	General		61
C.1	Communication profi	les description	62
Anne	ex D (normative):	Communication profiles for CTL and CRL	66
D.1	` ,	onse protocol	
D.2		onse protocol	
D.3		ation of CTL/CRL	
Anne	ex E (normative):	Communication profiles for TLM Certificates, TLM Link Certificate Messages, ECTLs and delta ECTLs access	
E.1	CPOC HOST URL D	efinition	
E.2		ficate	
E.3	•	certificate message	
E.4	-	vortificate incosage	
E.5	-	L	
	ex F (informative):	Encryption of a message from a sender to a receiver	
	,	Bibliography	
лин	LA G (IIIIUI III all VC).	PIVILVEL AVILY	•••• / J

Annex H (informative):	Change history	74
History		75

Intellectual Property Rights

Essential patents

IPRs essential or potentially essential to normative deliverables may have been declared to ETSI. The information pertaining to these essential IPRs, if any, is publicly available for **ETSI members and non-members**, and can be found in ETSI SR 000 314: "Intellectual Property Rights (IPRs); Essential, or potentially Essential, IPRs notified to ETSI in respect of ETSI standards", which is available from the ETSI Secretariat. Latest updates are available on the ETSI Web server (https://ipr.etsi.org/).

Pursuant to the ETSI IPR Policy, no investigation, including IPR searches, has been carried out by ETSI. No guarantee can be given as to the existence of other IPRs not referenced in ETSI SR 000 314 (or the updates on the ETSI Web server) which are, or may be, or may become, essential to the present document.

Trademarks

The present document may include trademarks and/or tradenames which are asserted and/or registered by their owners. ETSI claims no ownership of these except for any which are indicated as being the property of ETSI, and conveys no right to use or reproduce any trademark and/or tradename. Mention of those trademarks in the present document does not constitute an endorsement by ETSI of products, services or organizations associated with those trademarks.

Foreword

This Technical Specification (TS) has been produced by ETSI Technical Committee Intelligent Transport Systems (ITS).

Modal verbs terminology

In the present document "shall", "shall not", "should", "should not", "may", "need not", "will", "will not", "can" and "cannot" are to be interpreted as described in clause 3.2 of the <u>ETSI Drafting Rules</u> (Verbal forms for the expression of provisions).

"must" and "must not" are NOT allowed in ETSI deliverables except when used in direct citation.

1 Scope

The present document specifies the trust and privacy management for Intelligent Transport System (ITS) communications. Based upon the security services defined in ETSI TS 102 731 [1] and the security architecture defined in ETSI TS 102 940 [5], it identifies the trust establishment and privacy management required to support security in an ITS environment and the relationships that exist between the entities themselves and the elements of the ITS reference architecture defined in ETSI EN 302 665 [2].

The present document identifies and specifies security services for the establishment and maintenance of identities and cryptographic keys in an Intelligent Transport System (ITS). Its purpose is to provide the functions upon which systems of trust and privacy can be built within an ITS.

2 References

2.1 Normative references

services".

References are either specific (identified by date of publication and/or edition number or version number) or non-specific. For specific references, only the cited version applies. For non-specific references, the latest version of the referenced document (including any amendments) applies.

Referenced documents which are not found to be publicly available in the expected location might be found at https://docbox.etsi.org/Reference.

NOTE: While any hyperlinks included in this clause were valid at the time of publication, ETSI cannot guarantee their long term validity.

The following referenced documents are necessary for the application of the present document.

[1]	ETSI TS 102 731: "Intelligent Transport Systems (ITS); Security; Security Services and Architecture".
[2]	ETSI EN 302 665: "Intelligent Transport Systems (ITS); Communications Architecture".
[3]	ETSI TS 103 097: "Intelligent Transport Systems (ITS); Security; Security header and certificate formats".
[4]	ETSI TS 102 942: "Intelligent Transport Systems (ITS); Security; Access control".
[5]	ETSI TS 102 940: "Intelligent Transport Systems (ITS); Security; ITS communications security architecture and security management".
[6]	ISO/IEC 8824-1:2015: "Information technology Abstract Syntax Notation One (ASN.1): Specification of basic notation; Part 1".
[7]	Recommendation ITU-T X.696 (10/2015): "ASN.1 encoding rules: Specification of Octet Encoding Rules (OER)".
[8]	Void.
[9]	ETSI TS 102 943: "Intelligent Transport Systems (ITS); Security; Confidentiality services".
[10]	ETSI EN 302 637-2: "Intelligent Transport Systems (ITS); Vehicular Communications; Basic Set of Applications; Part 2: Specification of Cooperative Awareness Basic Service".
[11]	ETSI EN 302 637-3: "Intelligent Transport Systems (ITS); Vehicular Communications; Basic Set of Applications; Part 3: Specifications of Decentralized Environmental Notification Basic Service".
[12]	ETSI TS 103 301: "Intelligent Transport Systems (ITS); Vehicular Communications; Basic Set of Applications; Facilities layer protocols and communication requirements for infrastructure

[13]	NIST FIPS PUB 198-1: "The Keyed-Hash Message Authentication Code (HMAC)".
[14]	Void.
[15]	IETF RFC 4862: "IPv6 Stateless Address Autoconfiguration".
[16]	ETSI EN 302 636-6-1: "Intelligent Transport Systems (ITS); Vehicular Communications; GeoNetworking; Part 6: Internet Integration; Sub-part 1: Transmission of IPv6 Packets over GeoNetworking Protocols".
[17]	Void.
[18]	ETSI EN 302 636-4-1: "Intelligent Transport Systems (ITS); Vehicular communications; GeoNetworking; Part 4: Geographical addressing and forwarding for point-to-point and point-to-multipoint communications; Sub-part 1: Media-Independent Functionality".
[19]	ETSI TS 102 965: "Intelligent Transport Systems (ITS); Application Object Identifier (ITS-AID); Registration".
[20]	IEEE Std 802.11 TM : "IEEE Standard for Information technology Telecommunications and information exchange between systems Local and metropolitan area networks-Specific requirements Part 11: Wireless LAN Medium Access Control (MAC) and Physical Layer (PHY) Specifications".

2.2 Informative references

[21]

References are either specific (identified by date of publication and/or edition number or version number) or non-specific. For specific references, only the cited version applies. For non-specific references, the latest version of the referenced document (including any amendments) applies.

communication requirements and distribution protocols".

ETSI TS 103 601: "Intelligent Transport Systems (ITS); Security; Security management messages

NOTE: While any hyperlinks included in this clause were valid at the time of publication, ETSI cannot guarantee their long term validity.

The following referenced documents are not necessary for the application of the present document but they assist the user with regard to a particular subject area.

	The state of the s
[i.1]	ISO/IEC 15408-2: "Information technology Security techniques Evaluation criteria for IT security; Part 2: Security functional components".
[i.2]	ETSI TR 102 638: "Intelligent Transport Systems (ITS); Vehicular Communications; Basic Set of Applications; Definitions".
[i.3]	IETF RFC 4046: "Multicast Security (MSEC) Group Key Management Architecture".
[i.4]	IETF RFC 4301: "Security Architecture for the Internet Protocol".
[i.5]	IETF RFC 4302: "IP Authentication Header".
[i.6]	IETF RFC 4303: "IP Encapsulating Security Payload (ESP)".
[i.7]	IETF RFC 5246: "The Transport Layer Security (TLS) Protocol Version 1.2".
[i.8]	IETF RFC 3547: "The Group Domain of Interpretation".
[i.9]	IETF RFC 3830: "MIKEY: Multimedia Internet KEYing".
[i.10]	IETF RFC 4535: "GSAKMP: Group Secure Association Key Management Protocol".
[i.11]	IETF RFC 4306: "Internet Key Exchange (IKEv2) Protocol", December 2005.
[i.12]	IETF RFC 4877: "Mobile IPv6 Operation with IKEv2 and the Revised IPsec Architecture".

[i.13] ETSI TS 102 723-8: "Intelligent Transport Systems (ITS); OSI cross-layer topics; Part 8: Interface between security entity and network and transport layer".

[i.14] CVRIA: "Connected Vehicle Reference Implementation Architecture".

NOTE: Available at http://www.iteris.com/cvria/.

[i.15] ISO 21210-2010: "Intelligent Transport Systems (ITS) - Communications access for land mobiles (CALM) - Ipv6 networking".

[i.16] IETF RFC 5280: "Internet X.509 Public Key Infrastructure Certificate and Certificate Revocation List (CRL) Profile".

[i.17] Certificate Policy for Deployment and Operation of European Cooperative Intelligent Transport Systems (C-ITS), Release from preparatory phase of C-ITS Delegated Regulation, 13rd March 2019.

NOTE: Available at https://cpoc.jrc.ec.europa.eu/.

[i.18] Annex I of CPOC Protocol: Requirements & best practices of TLM certificates, RCA certificates

and the ECTL.

NOTE: Available at https://cpoc.jrc.ec.europa.eu/.

3 Definition of terms, symbols, abbreviations and notations

3.1 Terms

For the purposes of the present document, the terms given in ETSI TS 102 731 [1], ETSI TS 102 940 [5], ISO/IEC 15408-2 [i.1] and the following apply:

delta CTL: partial CTL that only contains CTL entries that have been updated since the issuance of the prior, base CTL

nextUpdate: information (in a CRL or CTL) indicating the date by which the next CRL (respectively the next CTL) will be issued

NOTE: The next CRL (respectively the next CTL) could be issued before the indicated date, but it will not be issued any later than the indicated date (as specified in IETF RFC 5280 [i.16]).

thisUpdate: information (in a CRL) indicating the issue date of this CRL

NOTE: This information is specified in IETF RFC 5280 [i.16].

3.2 Symbols

Void.

3.3 Abbreviations

For the purposes of the present document, the abbreviations given in ETSI TS 103 097 [3], ETSI TS 102 940 [5], ETSI EN 302 636-4-1 [18] and the following apply:

AA Authorization Authority
AES Advanced Encryption Standard
ASN Abstract Syntax Notation
AT Authorization Ticket
CA Certification Authority

CBC-MAC Cipher Block Chaining Message Authentication Code

CCH Control CHannel
CCM Counter with CBC-MAC

CCMS Cooperative-ITS Certificate Management System

COER Canonical Octet Encoding Rule
CPOC C-ITS Point Of Contact
CRL Certificate Revocation List
CTL Certificate Trust List

CVRIA Connected Vehicle Reference Implementation Architecture

DC Distribution Centre

DEN Decentralized Environmental Notification

DENM Decentralized Environmental Notification Message

EA Enrolment Authority
EC Enrolment Credential
ECC Elliptic Curve Cryptography
ECTL European Certificate Trust List

EV Electric Vehicle

FIPS Federal Information Processing Standard

GET command HTTP GET

GN/BTP GeoNetworking/Basic Transport Protocol

GN6 GeoNetworking-IPv6

HMAC keyed-Hash Message Authentication Code

HTTP Hyper Text Transfer Protocol IETF Internet Engineering Task Force

IP Internet Protocol ITS-AID ITS Application ID

ITU-T International Telecommunication Union - Telecommunication Standardization Sector

KDF Key Derivation Function
LTE Long Term Evolution (4G)
MSB Most Significant Bit
MSEC Multicast SECurity
OBD On-Board Diagnosis
PA Policy Authority
PDU Protocol Data Unit

PII Personally Identifiable Information

POP Proof Of Possession
PSID Provider Service Identifier
RCA Root Certification Authority
RFC Request For Comment
SA Security Association
SCH Service CHannel

SLAAC StateLess Address Auto Configuration

SM Security Management
SSP Service Specific Permissions
TCP Transmission Control Protocol

TLM Trust List Manager
TLS Transport Layer Security
URL Uniform Resource Locator
V2I Vehicle-to-Infrastructure
WLAN Wireless Local Area Network
XOR eXclusive OR function

3.4 Notations

The requirements identified in the present document include:

- a) mandatory requirements strictly to be followed in order to conform to the present document. Such requirements are indicated by clauses without any additional marking;
- b) requirements strictly to be followed if applicable to the type of ITS Station concerned.

Such requirements are indicated by clauses marked by "[CONDITIONAL]"; and where relevant is marked by an identifier of the type of ITS-S for which the clauses are applicable as follows:

- [Itss_WithPrivacy] is used to denote requirements applicable to ITS-S for which pseudonymity has to be assured and re-identification by the AA is not allowed. This includes for instance personal user vehicle ITS-S or personal ITS-S Portable.
- [Itss_NoPrivacy] is used to denote requirements applicable to ITS-S for which pseudonymity does not have to be assured and are allowed to be re-identified by the AA. This may be for instance fixed or mobile RSUs or special vehicles.

4 ITS authority hierarchy

operation

Functional element

Operator

Trust and privacy management requires secure distribution and maintenance (including revocation when applicable) of trust relationships, which may be enabled by specific security parameters that include enrolment credentials that provide 3rd party certificates of proof of identity or other attributes such as pseudonym certificates. Public key certificates and Public Key Infrastructure (PKI) are used to establish and maintain trust between the ITS-S and other ITS-S and authorities.

ETSI TS 102 731 [1] specifies requirements on security management services and security management roles such as EAs and AAs. The ITS security architecture is defined in ETSI TS 102 940 [5] and covers both the secured Communication Architecture, the architecture of the ITS-S Communication security system and the Security Management System architecture.

The present document assumes the definition of the security management entities specified in ETSI TS 102 940 [5] and the top-level entities for the management of multiple Root CAs collaborating within a single Trust Model. For ease of reading and for further specification of trust and privacy management the relevant tables from ETSI TS 102 940 [5] are copied here.

Root Certification Authority The Root CA is the highest level CA in the certification hierarchy. It provides EA and AA with proof that it may issue enrolment credentials, respectively authorization tickets **Enrolment Authority** Security management entity responsible for the life cycle management of enrolment credentials. Authenticates an ITS-S and grants it access to ITS communications **Authorization Authority** Security management entity responsible for issuing, monitoring the use of authorization tickets. Provides an ITS-S with authoritative proof that it may use specific ITS services **Distribution Centre** Provides to ITS-S the updated trust information necessary for performing the validation (optional) process to control that received information is coming from a legitimate and authorized ITS-S or a PKI certification authority by publishing the CTL and CRL Sending ITS-S Acquires rights to access ITS communications from Enrolment Authority Negotiates rights to invoke ITS services from Authorization Authority Sends single-hop and relayed broadcast messages Relaying ITS-S Receives broadcast message from the sending ITS-S and forwards them to the receiving ITS-S if required Receiving ITS-S Receives broadcast messages from the sending or relaying ITS-S Manufacturer Installs necessary information for security management in ITS-S at production

Table 1: Functional element roles of the PKI

Description

Installs and updates necessary information for security management in ITS-S during

Table 2: Functional element roles of the top-level trust management

Functional element	Description
Policy Authority	Policy authority is a role composed by the representatives of public and private stakeholders (e.g. Authorities, Road Operators, Vehicle Manufacturers, etc.) participating to the C-ITS trust model. It designates and authorizes the TLM and the CPOC to operate in the C-ITS Trust system. It decides if root CAs are trustable and approves/removes the Root CAs operation in C-ITS trust domain by notifying the TLM about approved/revoked Root CAs certificates
Central Point of Contact (optional)	The CPOC is a unique entity appointed by the Policy Authority. It has responsibility to establish and contribute to ensure communication exchange between the Root CAs, to collect the Root CA certificates and provide them to the Trust List Manager (TLM). The CPOC is also responsible for distributing the ECTL to any interested entities in the trust model
Trust List Manager	Trust List Manager is responsible for creating the list of root CA certificates and TLM certificates and signing it. The signed list issued by the TLM is called the ECTL

5 Privacy in ITS

ISO/IEC 15408-2 [i.1] identifies 4 key attributes that relate to privacy:

- anonymity;
- pseudonymity;
- unlinkability; and
- unobservability.

Anonymity alone is insufficient for protection of an ITS user's privacy and unsuitable as a solution for ITS, as one of the main requirements of ITS is that the ITS-S should be observable in order to provide improved safety. Consequently, pseudonymity and unlinkability offer the appropriate protection of the privacy of a sender of basic ITS safety messages (CAM and DENM). Pseudonymity ensures that an ITS-S may use a resource or service without disclosing its identity but can still be accountable for that use ISO/IEC 15408-2 [i.1]. Unlinkability ensures that an ITS-S may make multiple uses of resources or services without others being able to link them together [i.1].

Pseudonymity shall be provided by using temporary identifiers in ITS safety messages, and never transmitting the station's canonical identifier in communications between ITS stations. Unlinkability can be achieved by limiting the amount of detailed immutable (or slowly changing) information carried in the ITS safety message, thus preventing the possible association of transmissions from the same vehicle over a long time period (such as two similar transmissions broadcast on different days).

ITS Privacy is provided in two dimensions:

- i) privacy of ITS registration and authorization tickets provisioning:
 - ensured by permitting knowledge of the canonical identifier of an ITS-S to only a limited number of authorities (EAs);
 - provided by the separation of the duties and roles of PKI authorities into an entity verifying the canonical identifier known as the Enrolment Authority (EA) and an entity responsible for authorizing and managing services known as the Authorization Authority (AA);
- ii) privacy of communications between ITS-Ss.

Separation of duties for enrolment (identification and authentication) and for authorization has been shown in ETSI TS 102 731 [1] as an essential component of privacy management and provides protection against attacks on a user's privacy. However, it is possible for the EA role to be delegated to the manufacturer and for the EA and AA roles to be assumed by a single authority.

When the same operational authority manages both the EA and AA, it shall guarantee privacy of requesting ITS-S i.e. providing all the technical and organizational measures to ensure that ITS identity information held by the EA is kept separately to avoid re-identification of pseudonym certificates (ATs).

When dedicated authorities are used only for certificates provisioning to ITS-S which do not have privacy requirements such as Road-Side Units, the EA and AA may not provide technical and operational separation.

6 Trust and privacy management

6.1 ITS-S Security Lifecycle

6.1.1 ITS-S Life-cycle management

The ITS-S Security Lifecycle includes the following stages (see Figure 1):

- initial ITS-S configuration during manufacture;
- enrolment;
- authorization;
- operation and maintenance;
- end of life.

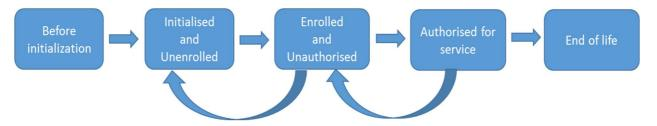


Figure 1: ITS Station Security Life Cycle

6.1.2 Manufacture

As part of the ITS-S manufacturing process, the following information elements associated with the identity of the station shall be established within the ITS-S itself and within the Enrolment Authority (EA):

- In the ITS-S, the following information elements shall be established using a physically secure process. The specification of this physically secure process is out of scope for the present document:
 - a canonical identifier which is globally unique (see note 1);
 - contact information for the EA and AA which will issue certificates for the ITS-S:
 - network address:
 - public key certificate;
 - the set of current known trusted AA certificates which the ITS-S may use to trust communications from other ITS-S;
 - a public/private key pair for cryptographic purposes (canonical key pair); and
 - the trust anchor (Root CA) public key certificate and the DC network address;
 - in case of a multiple root CAs architecture as specified in [5], the TLM public key certificate and the CPOC network address.

NOTE 1: The management of the canonical identifier and the means to guarantee uniqueness are not addressed in the present document.

- In the EA, the following three items of information shall be established, all associated with each other (see note 2):
 - the permanent canonical identifier of the ITS-S;
 - the profile information for the ITS-S that may contain an initial list of maximum appPermissions (ITS-AIDs with SSPs), region restrictions and assurance level which may be modified over time;
 - the public key from the key pair belonging to the ITS-S (canonical public key).

NOTE 2: The process for establishing this information within the ITS-S and the EA is beyond the scope of the present document.

6.1.3 Enrolment

The ITS-S requests its enrolment certificate from the EA (see clause 6.2.3.2).

The state transitions for enrolment are shown in Figure 2.

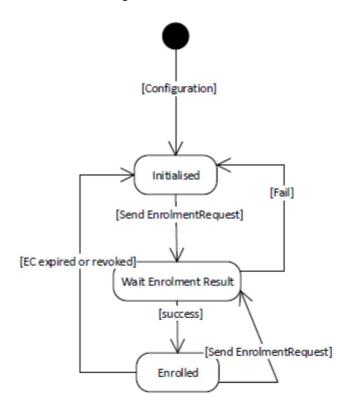


Figure 2: Simplified state machine for the enrolment process

After a successful enrolment process, the ITS-S shall possess an enrolment credential that shall be used in subsequent authorization requests.

For renewing the Enrolment Certificate at the EA, the ITS-S shall send an EnrolmentRequest signed by the previous valid enrolment credential issued by this EA.

6.1.4 Authorization

Having received the enrolment credentials (i.e. in state "Enrolled" as shown in Figure 2), the ITS-S is able to request its authorization ticket(s) from the AA (see clause 6.2.3.3).

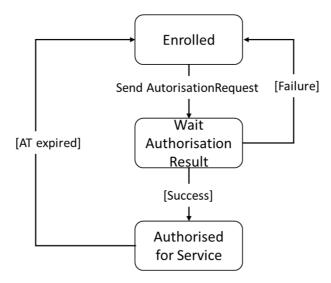


Figure 3: Simplified state machine for the authorization process

NOTE 1: This state machine only considers one instance of Authorization Request for one service (or class of services). Eventually, an ITS-S may perform several Authorization Requests to fill a pool of ATs stored in ITS-S memory (depending of the policy). The management of the pool of ATs within an ITS-S is out of the scope of the present document.

When in the state "Authorized for service" the ITS-S has a set of authorization tickets to allow signed transmission of messages to any other ITS-S that do not reveal the canonical identity nor the enrolment credential of the transmitting ITS-S.

- NOTE 2: It is assumed that the ITS service requesting the use of a secure message transfer service only reveals PII in the payload if the release of that PII has been consented by the sending party.
- NOTE 3: The ITS-S in state Authorized for Service may still have the possibility to obtain or update its pool of Authorization Tickets by sending Authorization requests (not representing on the Figure 3).

When the complete set of authorization tickets is exhausted, the ITS-S cannot sign transmission of messages to others ITS-S and is back to the state Enrolled.

NOTE 4: In this state diagram, it is assumed that revocation of authorization tickets is not possible as passive revocation is preferred (the ITS-S receives ATs of limited validity period and of limited allowed preloading period, renewing them frequently so that compromised ITS-S can be evicted from the ITS network by not reissuing them new ATs).

6.1.5 Maintenance

If an EA or AA is added to or removed from the system, the Root CA shall inform enrolled ITS-Ss of this change.

When multiple Root CAs are used in the same Trust Domain (as specified in ETSI TS 102 940 [5]), the trust relationship between the different PKIs may be managed by a Trusted Third Party (Trust List Manager). If a Root CA is added or removed from the system, the TLM should inform enrolled ITS-Ss of this change.

The process for updating the trust information lists such as the CTL and the CRL and for publishing these lists by the associated trust authority is specified in clause 6.3 and include different possible methods for updating the enrolled ITS-Ss:

- requesting ECTL, TLM certificates and their linkage information (TLM link certificate messages) to the distribution centre of the CPOC;
- requesting CRL and CTL from the distribution centre associated to the root CA;
- sending a trust information list (CRL or CTL) across a wireless interface e.g. using a RSU able to transmit the CRL/CTL on ITS G5; or

 providing information to a trusted maintenance entity to enable it to update an individual ITS-S in a controlled environment.

6.1.6 End of life

In case of the device's end of life or following a compromise (revocation decided by its issuing EA), the ITS Station should be revoked and removed from operation in the ITS G5 communication network by means of a passive revocation mechanism, i.e. the EA shall reject the authorization of all the next Authorization Ticket requests for this specific ITS-S.

6.2 Public Key Infrastructure

6.2.0 General

6.2.0.1 Messages format

All the security management messages (SM_PDU) specified in the present document shall follow the message format shown in Figure 5.

Each SM-PDU message shall be encoded into an EtsiTs103097Data-Encrypted, EtsiTs103097Data-Signed or an EtsiTs103097Data-SignedAndEncrypted structure, depending on the specific message. This outermost structure shall contain an EtsiTs102941Data which in turn contains the content of the specific message.

Figure 4 shows an example of the use of above structures to provide enrolment/authorization requests and responses between an ITS-S and a Certification Authority. The same diagram applies for authorization validation requests and responses exchanged between Certification Authorities (EA and AA) as specified in clause 6.2.3.4.

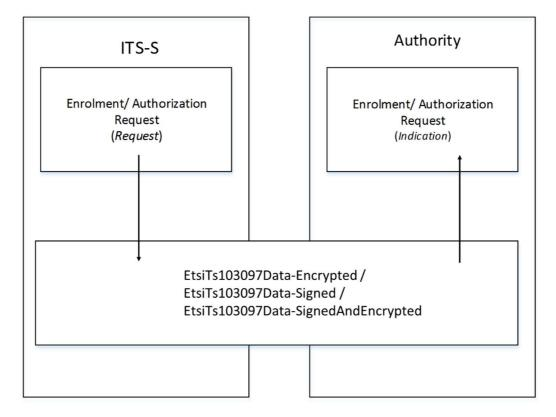


Figure 4: Illustration of using Security Management PDU structure

This outermost data structure EtsiTs103097Data-Encrypted, EtsiTs103097Data-Signed or EtsiTs103097Data-SignedAndEncrypted structure shall encapsulate an EtsiTs102941Data as shown in Figure 5. Specification of all containers and enclosed data structures are given in annex A.

EtsiTs103097Data-Encrypted / EtsiTs103097Data-Signed / EtsiTs103097Data-SignedAndEncrypted




Figure 5: Generic Security Management PDU structure

Each of the SM_PDU is containing an EtsiTS102941Data as specified in clause A.2.1:

```
EtsiTS102941Data::= SEQUENCE {
  version Version (v1),
  content EtsiTS102941DataContent
  }
EtsiTS102941DataContent ::= CHOICE {
  ...}
```

In the present document, the version of EtsiTS102941Data structure shall be set to version v1 (integer value 1).

Data structures in the present document are defined using Abstract Syntax Notation 1 (ASN.1) and shall be encoded using the Canonical Octet Encoding Rules (COERs) as defined in Recommendation ITU-T X.696 [7].

The ASN.1 representation of Security Management PDUs shall be as specified in the annex A of the present document.

6.2.0.2 Signed and encrypted data structures

The present document assumes the definition of the data structures specified in ETSI TS 103 097 [3].

Especially the following TS103097 data structures shall be used for encrypted/signed messages specified in the present document:

- EtsiTs103097Data-Signed;
- EtsiTs103097Data-Encrypted;
- EtsiTs103097Data-SignedAndEncrypted;
- EtsiTs103097Data-SignedExternalPayload.

All signed data structures contain a headerinfo which itself includes a PSID/ITS-AID. This PSID/ITS-AID is mandatory and shall be used for certificate management with value as assigned in ETSI TS 102 965 [19].

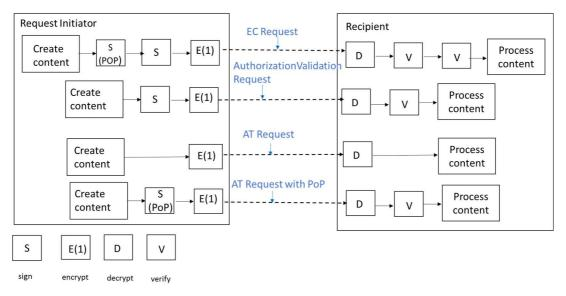
For all messages that are using the EtsiTs103097Data-SignedAndEncrypted structure as outermost message format, the EtsiTs1030971Data-SignedAndEncrypted structure shall be built using the security profile for signed and encrypted messages defined in [3] and shall be composed of an EtsiTs103097Data-Encrypted structure containing an encrypted EtsiTs103097Data-Signed structure, containing a EtsiTs102941 Data structure, containing a version and an EtsiTs102941DataContent structure corresponding to the specific message (see clauses 6.2.3.2 to 6.2.3.4).

For all request and responses messages used for the provisioning of EC or ATs to an ITS-S, the following generic request and responses messages are used as depicted in Figure 6 and Figure 7.

For each generation of a REQUEST message, the request initiator shall generate a new AES symmetric key k which is used to encrypt the inner message as shown in Figure 6.

The EtsiTs103097Data-Encrypted structure shall be used to encapsulate all this message data using encryption option 1: encryption is done using the recipient public encryption key corresponding to the recipient's certificate. The field recipients shall contain **one single** RecipientInfo of type certRecipInfo.

The request initiator shall store the encryption symmetric key (k) in memory until it receives and processes the corresponding RESPONSE message as this key is to be used to decrypt the response (session encryption key). See clause 7.3.

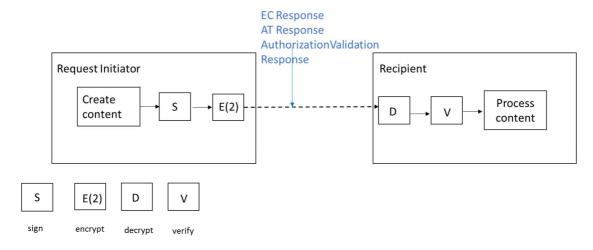


E(1): use EtsiTs103097Data-Encrypted with option 1 (using the recipient public encryption key corresponding to the recipient's certificate): the field recipients shall contain <u>one single</u> RecipientInfo of type certRecipInfo

NOTE: The AT Request depicted in Figure 6 uses different authentication mechanisms. See clause 6.2.3.3.1 for details.

Figure 6: Generic REQUEST message

For generating the RESPONSE message, the Recipient of the request shall use an outermost EtsiTs103097Data-Encrypted structure that encapsulates the response message as shown in Figure 7 using encryption option 2: the AES symmetric key used to encrypt the corresponding request is reused to encrypt the response, with the pskRecipInfo option in the RecipientInfo that indicates the use of a pre-shared symmetric key.



E(2): use EtsiTs103097Data-Encrypted with option 2. The key used to encrypt the corresponding request is reused to encrypt the response using <u>one single</u> RecipientInfo of type pskRecipInfo.

Figure 7: Generic RESPONSE message

An algorithm for encryption of a message from a sender to a receiver (Recipient) is given in annex F.

6.2.1 CA certificate request

The CACertificateRequest message defines a standalone certificate request, which shall be used to transport SubCA (i.e. EA or AA) certificate request to the RCA (across the interface at reference point S_9 or S_{10} as specified in ETSI TS 102 940 [5]).

For the initial application of a SubCA to the RCA, the SubCA needs to submit an application form containing organization identity and other registration information specified in the respective policy. The details of this application form and process are out of the scope of the present document.

The SubCA shall transfer the signed certificate request (CACertificateRequest) by an off-band mechanism to the RCA entity: for initial application of the subCA, the subCA shall use a separate communication channel with the RCA (electronic communication means) other than the channel used for transmitting the application form and documents to the RCA. The application form should include the digital fingerprint of the CACertificateRequest in printable format. For rekeying, an application form is not needed because the RCA has a trust relation after the initial request.

NOTE 1: The digital fingerprint of the CACertificateRequest is computed using an ETSI TS 103 097 [3] approved hash algorithm.

For the initial application of a Sub CA to the RCA for issuance of its certificate, the SubCA shall generate its key pairs and the CACertificateRequest shall be signed with the private key corresponding to the verification public key provided by the Sub-CA for certification, to prove possession of the private key.

After approval of the application form and associated documents supplied by the SubCA and validation of the integrity and authenticity of the certificate request transmitted by the SubCA, the RCA shall generate the certificate of the SubCA, which is provided as a response to the CACertificateRequest: the certificate issued by the RCA to the SubCA shall follow the requirements of CA certificate as defined in ETSI TS 103 097 [3].

For the subsequent applications of the SubCA for requesting new certificate to the RCA, the SubCA shall generate its new key pairs. Then the CA certificate request shall be signed with the new private key corresponding to the verification public key (inner signature) and the whole request shall be signed with the current valid private key (outer signature) to ensure the integrity and authenticity of the request. If the current private key has reached its end of validity period or is revoked, the SubCA shall restart the initial certificate application process.

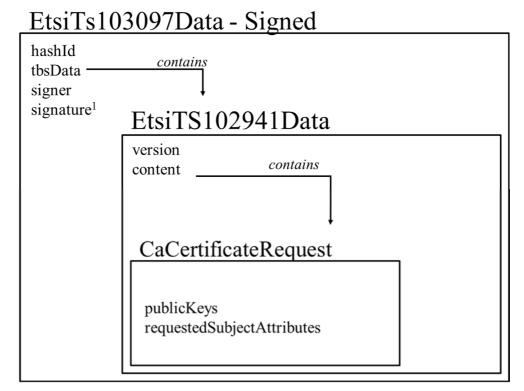
The content of the CACertificateRequest message shall be as described in Figure 8.

The specification of the CACertificateRequest message using ASN.1 [6], [7] shall be as specified in clause A.2.6.

For the initial application to the RCA, an EA or AA shall follow this process to create a CaCertificateRequestMessage:

- An ECC private key is randomly generated, the corresponding public key (verificationKey) is provided to be included in the CaCertificateRequest.
- An ECC encryption private key is randomly generated, the corresponding public key (encryptionKey) is provided to be included in the CACertificateRequest.
- An EtsiTs102941Data structure is built, containing:
 - version is set to v1 (integer value set to 1);
 - a CaCertificateRequest is built with:
 - publicKeys shall contain verification_key and encryption_key;
 - requestedSubjectAttributes shall contain the requested certificates attributes as specified in ETSI TS 103 097 [3], clause 7.2.4.
- An EtsiTs103097Data-Signed structure is built, containing: hashId, tbsData, signer and signature:
 - the hashId shall indicate the hash algorithm to be used as specified in ETSI TS 103 097 [3];

- in tbsData:
 - the payload shall contain the previous EtsiTs102941Data structure;
 - in the headerInfo:
 - o the psid shall be set to "secured certificate request" as assigned in ETSI TS 102 965 [19];
 - o the generationTime shall be present;
 - o all other components of the component tbsdata.headerInfo not used and absent;
- the signer is set to 'self'.
- the signature over the tbsData computed using the private key corresponding to the new verificationKey to be certified (i.e. the request is self-signed).



NOTE: ¹ Signature computed using the private key corresponding to the verification public key to be certified.

Figure 8: CA Certificate Request message for initial creation

For the re-keying application to the RCA, an EA or AA shall follow this process to create a CaCertificateRekeyingMessage:

- An EtsiTs103097Data-Signed structure is built, containing: hashId, tbsData, signer and signature:
 - the hashId shall indicate the hash algorithm to be used as specified in ETSI TS 103 097 [3];
 - in the tbsData:
 - the payload shall contain the previous CaCertificateRequestMessage structure;
 - in the headerInfo:
 - o the psid shall be set "secured certificate request" as assigned in ETSI TS 102 965 [19];
 - o the generationTime shall be present;

- o all other components of the component tbsdata.headerInfo not used and absent;
- the signer declared as a digest, containing the hashedId8 of the EA or AA certificate;
- the signature over tbsData computed using the currently valid private key corresponding to the AA or EA certificate (outer signature).

EtsiTs103097Data - Signed hashId contains tbsData signer signature1 EtsiTs103097Data - Signed hashId contains tbsData signer signature² EtsiTS102941Data version contains content CaCertificateRequest publicKeys requestedSubjectAttributes

NOTE: ¹ Signature computed using the currently valid private key corresponding to the AA or EA certificate.

² Signature computed using the private key corresponding to the verification public key to be certified.

Figure 9: CA certificate Request message for certificate re-keying

NOTE 2: If the SubCA certificate contains an encryption public key, a proof of possession for this private key may be provided by the requesting SubCA. The method for establishing this proof of possession between the SubCA and the RCA is beyond the scope of the present document.

6.2.2 Enrolment/Authorization assumption and requirements

The present document assumes the ITS security reference model that is described in ETSI TS 102 940 [5].

For obtaining security credentials from the PKI, the ITS station has to set up a communication with the Certificate Authority (EA or AA). The ITS station may use different communication types for the provisioning of certificates, such as for instance:

- An ITS G5 communication via a roadside station.
- A WLAN consumer network using IEEE Std 802.11 [20] protocol (via a public or private hotspot or a home network).
- A Cellular network link (3G, 4G or LTE).
- A wired or wireless connection at EV Charging station.
- Using the Vehicle On-Board Diagnostic (OBD) port and a diagnostic system at the Service Garage or inspection workshop.

Figure 10 and Figure 11 present two possible options for ITS-S communication with the PKI, in order to support the security management services as specified in ETSI TS 102 940 [5] and shown in clause 4 above.

This functional model extends the ITS Communication security model specified in ETSI TS 102 940 [5] with the different communication paths. It introduces functional entities as defined in Table 3 and specifies the communication paths needed to support the ITS-S communication via a cellular network (Figure 10) or via an ITS G5 access network to the ITS infrastructure (Figure 11).

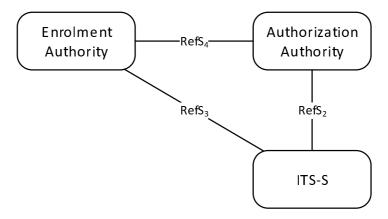


Figure 10: Communication with PKI using a cellular network connection

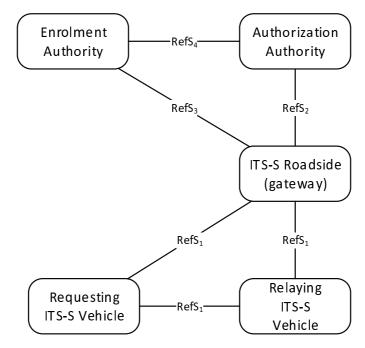


Figure 11: Communication with PKI using a V2I connection

In Figure 11, the model specified in ETSI TS 102 940 [5] is refined by considering one ITS-S sending the certificate request message, one roadside ITS-S for relaying the message via the infrastructure network to the recipient Certificate Authority and the receiving Certificate Authority (EA or AA). The certificate request message shall be sent in one-hop or multi-hops using the GeoNetworking protocol specified in ETSI EN 302 636-4-1 [18].

Table 3: Functional element roles

Role
See definition of functional elements, as specified in ETSI
TS 102 940 [5]
Receives broadcast messages from mobile ITS-S and relays
certificate requests and responses to/from the Receiving Certificate Authority within the PKI

The model depicted in Figure 11 assumes that a mobile ITS-S has the capabilities to transmit security management messages such as defined in clauses 6.2.3.2, 6.2.3.3 and 6.2.3.4 through the ITS G5 communication interface (Reference Point S_1). For that scenario, a communication bandwidth should be made available to the requesting ITS-S on an allocated G5 channel for security management purpose (e.g. CCH, SCH1 or SCH2).

The present document specifies messages format for certificate provisioning that is agnostic to the underlying communication path and communication media.

The term message refers to the Security Management PDUs which are processed by the Security Management Functional entity specified in ETSI TS 102 940 [5], clause 5. There is no application payload in these messages provided by the ITS Applications layer. The generation and processing of Security Management Messages in the ITS-S should be executed in a trusted software platform environment.

Several communication profiles are possible as described in annex C.

For all the communication profiles which are using IP protocol, HTTP/1.1 over TCP/IP shall be used in end-to-end communication paths, over the reference points S_2 and S_3 . (directly or after forwarding via reference points S_1). No supplementary cryptographic layer such as TLS is required.

The term message refers to the Security Management PDUs which are processed by the Security Management Functional entity specified in ETSI TS 102 940 [5], clause 5. There is no application payload in these messages provided by the ITS Applications layer. The generation and processing of Security Management Messages in the ITS-S shall be executed in a trusted software platform environment.

NOTE 1: The present document does not specify the interface between Security Entity and the ITS-S communication layers and does not specify the interface between the Security Entity and the Facilities layer, i.e. mechanism for transferring Security Management PDUs via the SF-SAP. It does not specify the way the communication profile parameters are provided to the ITS-S communication stacks.

If an ITS station needs to provide pseudonym change management for privacy protection (e.g. vehicle ITS-S or personal ITS-S Portable), the following requirements shall be satisfied:

- [Itss_WithPrivacy] if the requesting ITS-S uses an Ipv6 communication link to request a CCMS service, the ITS-S shall support temporary pseudonyms instead of permanent identifiers such as defined in ETSI TS 102 731 [1] and further specified in [5] and shall use automatically configured Ipv6 address using Stateless Address Autoconfiguration (SLAAC) as specified in IETF RFC 4862 [15].
- [Itss_WithPrivacy] upon notification of an ID Change, the ITS-S Ipv6 layer shall modify the MAC address of each virtual interface which implies a change in the Ipv6 addresses associated to the virtual interfaces.
- [Itss_WithPrivacy] in case the ITS-S communication profile used is based on Ipv6 over GeoNetworking (GN6), the ITS-S shall provide support for pseudonym change as specified in ETSI EN 302 636-6-1 [16], clause 11. This function enables change of the GN_Addr and the change of MAC address implies creation of a new temporary Ipv6 address for the ITS-S originating the connection with the CCMS service. For security protection of Ipv6 over GeoNetworking traffic, the ITS-S should protect integrity & authenticity of packets by signature as presented in ETSI EN 302 636-6-1 [16], clause G.1.
- [Itss_WithPrivacy] the ITS-S security entity shall perform an ID change (as specified in ETSI TS 102 940 [5]) each time before sending an AT request to the Authorization Authority (i.e. change the used Ipv6 address, MAC address, etc.) if no previous Authorization request is waiting for the response. Otherwise the ITS-S shall block ID Change until it receives the corresponding response from the AA or after a maximum time limit.

NOTE 2: The security entity uses the ID Change service in order to force ITS-S' IPv6 address change. To this end, it is not mandatory to change the AT prior to use the ID Change service. When no AT change occurs, the HashedId8 passed with the ID_Change should contain a random value (SN-IDCHANGE-EVENT as specified in ETSI TS 102 723-8 [i.13]).

6.2.3 Message Sequences

6.2.3.1 Introduction

The overall ITS-S initialization sequence to achieve ITS secured message transfer on ITS G5 is given in Figure 12. The messages are specified in details in clauses 6.2.3.2, 6.2.3.3 and 6.2.3.4.

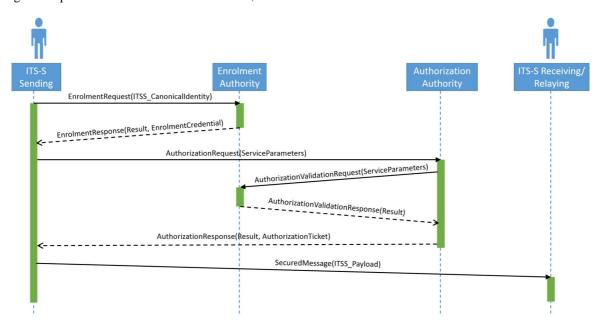


Figure 12: Sequence to achieve signed message transfer between ITS-Ss

6.2.3.2 Enrolment Management

6.2.3.2.0 Overview

The Enrolment Request message shall be sent by an ITS-S to the Enrolment Authority (EA) across the interface at reference point S_3 (see Figure 8 in ETSI TS 102 940 [5]) to request an enrolment certificate to be used in a subsequent authorization request. Figure 13 shows an example of a message sequence for a successful or unsuccessful enrolment request.

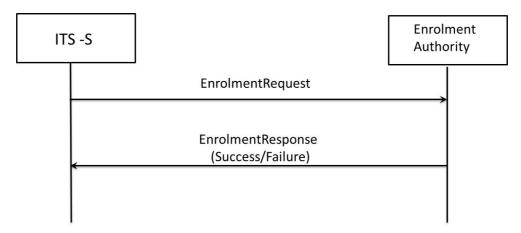


Figure 13: Message sequence for enrolment request and response

6.2.3.2.1 Enrolment request

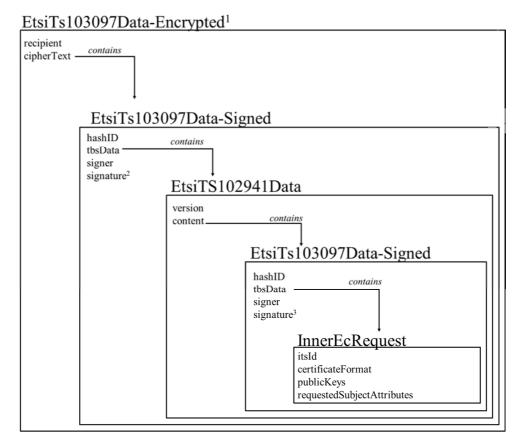
The following functional requirements are defined on the state machine of Figure 2 (sender ITS-S for the enrolment process):

- The EnrolmentRequest message shall be encrypted using a ETSI TS 103 097 [3] approved encryption algorithm and the public key provided by the enrolment authority.
- For each enrolment request, the ITS-S shall generate a new verification key pair corresponding to an approved signature algorithm as specified in ETSI TS 103 097 [3].
- The contents of the EnrolmentRequest message shall be as described in Figure 14. The specification of the ITS-S EnrolmentRequest message using ASN.1 [6], [7] shall be as specified in clause A.2.

To create an enrolment request, an ITS-S shall follow this process:

- An ECC private key is randomly generated, the corresponding public key (verificationKey) is provided to be included in the EC.
- An InnerECRequest structure is built, containing:
 - the identifier of the requesting ITS-S (itsId): this identifier shall be set to the canonical identifier of the ITS-S for the initial enrolment with the recipient EA. For a re-enrolment of the ITS-S, the requesting ITS-S shall use the identifier of its current valid Enrolment Credential (EC identifier) which is computed as the HashedID8 of the Enrolment Credential (as specified in ETSI TS 103 097 [3]);
 - the certificateFormat which specifies the version used for the certificate format specification. In the present document, the certificate format shall be set to ts103097v131 (integer value 1);
 - the verificationKey for the EC;
 - the desired attributes (requestedSubjectAttributes);
 - the requestedSubjectAttributes shall not contain a certIssuePermissions field and the fields validityPeriod and region are optional because the EA already knows the ITS-S and can set duration and region restrictions on its own.
- For the proof of possession of the verification key pair, an EtsiTs103097Data-Signed structure (InnerECRequestSignedForPOP) is built containing: hashId, tbsData, signer and signature:
 - the hashId shall indicate the hash algorithm to be used as specified in ETSI TS 103 097 [3];
 - in the tbsData:
 - the payload shall contain the previous InnerEcRequest structure;
 - in the headerInfo:
 - o the psid shall be set to "secured certificate request" as assigned in ETSI TS 102 965 [19];
 - o the generationTime shall be present;
 - o all other component of the component tbsdata.headerInfo not used and absent;
 - the signer is set to 'self';
 - the signature over the tbsData computed using the private key corresponding to the new verificationKey to be certified (i.e. the request is self-signed) to prove possession of the generated verification key pair.
- An EtsiTs102941Data structure is built, with:
 - version is set to v1 (integer value set to 1);
 - the content is set to the previous signed data structure (InnerECRequestSignedForPOP).

- An EtsiTs1030971Data-Signed structure is built containing: hashId, tbsData, signer and signature:
 - the hashId shall indicate the hash algorithm to be used as specified in ETSI TS 103 097 [3];
 - in the tbsData:
 - the payload field shall contain the previous EtsiTs102941Data structure;
 - in the headerInfo:
 - o the psid shall be set to "secured certificate request" as assigned in ETSI TS 102 965 [19];
 - o the generationTime shall be present;
 - o all other components of the component tbsData.headerInfo not used and absent;
 - the signer declared as self when the itsId is set to canonical identifier in the initial request or declared as digest, containing the HashedId8 of the EC when the itsId is set to the EC identifier in a successive re-keying request. In the latter case, the digest of the SignerIdentifier shall match with the digest in the itsId;
 - the signature computed using the canonical private key if the itsId is set to canonical identifier or the current valid EC private key corresponding to the verification public key.
- An EtsiTs103097Data-Encrypted structure is built, with:
 - the component recipients containing one instance of RecipientInfo of choice certRecipInfo, containing:
 - the hashedId8 of the EA certificate in recipientId; and
 - the encrypted data encryption key in encKey; the public key to use for encryption is the encryptionKey found in the EAcertificate referenced in recipientId;
 - the component ciphertext containing the encrypted representation of the EtsiTs1030971Data-Signed structure.



NOTE:

- ¹ Encryption is done with ECIES using the public encryption key of the EA.
- ² In the outer signed data structure, the signature is computed using either the canonical private key if the itsld is set to the canonical identifier or the current valid private key corresponding to the EC's verification public key if the itsld is set to the EC identifier.
- ³ In the inner signed data structure (InnerECRequestSignedForPOP), the signature is computed on InnerECRequest with the private key corresponding to the new verificationKey to prove possession of the generated verification key pair.

Figure 14: EnrolmentRequest message

6.2.3.2.2 Enrolment response

The EnrolmentResponse message shall be sent by the EA to the ITS-S across the interface at reference point S_3 in response to a received EnrolmentRequest message.

The EnrolmentResponse message shall be encrypted using an ETSI TS 103 097 [3] approved algorithm and the encryption shall be done with the same AES key as the one used by the ITS-S requestor for the encryption of the EnrolmentRequest message.

The contents of the EnrolmentResponse message shall be as described in Figure 15. The specification of the ITS-S EnrolmentResponse message using ASN.1 [6], [7] shall be as specified in clause A.2.

To read an EnrolmentResponse message, the ITS-S shall receive an EtsiTs103097Data-Encrypted structure, containing an EtsiTs103097Data-Signed structure, containing an EtsiTs102941Data, containing an InnerECResponse structure.

The outermost structure is an EtsiTs103097Data-Encrypted structure containing:

- the component recipients containing one instance of RecipientInfo of choice pskRecipInfo, which contains the HashedId8 of the SymmetricEncryptionKey structure containing the symmetric key used by the ITS-S to encrypt the EnrolmentRequest message to which the response is built;
- the component ciphertext, once decrypted, contains an EtsiTs103097Data-Signed structure.

If the ITS-S has been able to decrypt the content, this expected EtsiTs103097Data-Signed structure shall contain hashId, tbsData, signer and signature:

- the hashId shall indicate the hash algorithm to be used as specified in ETSI TS 103 097 [3];
- in the tbsData:
 - the payload shall contain the EtsiTS102941Data structure;
 - in the headerInfo:
 - the psid shall be set to "secured certificate request" as assigned in ETSI TS 102 965 [19];
 - the generationTime shall be present;
 - all other components of the component tbsData.headerInfo not used and absent;
- the signer declared as a digest, containing the HashedId8 of the EA certificate;
- the signature over tbsData computed using the EA private key corresponding to its publicVerificationKey found in the referenced EA certificate.

The EtsiTS102941Data shall contain:

- the version set to v1 (integer value set to 1);
- the content set to InnerECResponse.

The InnerECResponse shall contain:

- the requestHash is the left-most 16 octets of the SHA256 digest of the topmost EtsiTs103097Data-Encrypted structure received in the request;
- a responseCode indicating the result of the request;
- if responseCode is 0, indicating a positive response, then a certificate is returned;
- if responseCode is different than 0, indicating a negative response, then no certificate will be returned.

EtsiTs103097Data-Encrypted¹ recipient contains cipherText · EtsiTs103097Data-Signed hashID contains tbsData signer signature² EtsiTS102941Data version contains content InnerECResponse requestHash responseCode certificate (optional)

NOTE:

- ¹ Encryption is done with the AES key used in ECIES for the encryption of the ECrequest.
- ² Signature computed using the private key corresponding to the EA certificate's verification public key.

Figure 15: EnrolmentResponse message

6.2.3.3 **Authorization Management**

6.2.3.3.0 Overview

The Authorization Request message shall be sent by an ITS-S to the Authorization Authority (AA) across the interface at reference point S_2 (see clause 6.2.2) to request an authorization ticket to be used in subsequent ITS communications. Figure 16 shows an example of a message sequence for a successful or unsuccessful authorization request.




Figure 16: Message sequence for authorization request and response

All messages supporting the authorization process will satisfy the following security and privacy requirements:

- integrity, data origin authenticity, and confidentiality shall be ensured;
- authorization and access control: only registered and authenticated ITS stations shall get Authorization Tickets that enable them to access to cooperative ITS services.

For ITS-S that need privacy protection such as ITS-S vehicles or personal devices, the following requirements apply:

- pseudonymity of the ITS-S requester towards external attackers and against the Authorization Authority should be ensured;
- unlinkability of the ITS-S requesting Authorization Tickets: several successive requests should not be linked to the same ITS-S requester or linked between them.

6.2.3.3.1 Authorization request

The following functional requirements are defined on the state machine of Figure 3 (sender ITS-S for the authorization process):

- The AuthorizationRequest message shall be encrypted using an ETSI TS 103 097 [3] approved encryption algorithm and the public key provided by the authorization authority.
- For each authorization request, the ITS-S shall generate a new verification key pair corresponding to an approved signature algorithm as specified in ETSI TS 103 097 [3].
- The contents of the Authorization Request message shall be as described in Figure 17.
- The complete nested data structure of the Authorization Request message is specified in Figure 17. The specification of the content of the ITS-S Authorization Request message using ASN.1 [6], [7] shall be as specified in clause A.2.

To create an authorization request, the ITS-S shall follow this process:

- An ECC private key is randomly generated, the corresponding public key (verificationKey) is provided to be included in the AT.
- Optionally, an ECC encryption private key is randomly generated, the corresponding public key (encryptionKey) is provided to be included in the AT.
- A random 32 octets long secret key (hmac-key) is generated.
- A tag using the HMAC-SHA256 function is computed using the previously generated hmac-key, on the concatenation of the serialization of verificationKey and encryptionKey elements (encryptionKey is optional); this tag is truncated to the leftmost 128 bits and named keyTag (see FIPS 198-1 [13]). By including the tag in the SharedATRequest structure the integrity as well as the non-repudiation of the verificationKey and encryptionKey elements is ensured. The use of an HMAC function ensures that the tag can only be verified by the instances that are in possession of the hmac-key. By this means the AA can verify that the HMAC value of the public keys match the given keyTag and the EA is not able to draw conclusions on the keys requested by the ITS-S.
- A SharedATRequest structure is built, with:
 - the eald identifying the EA certificate of the EA that can be contacted for validation;
 - the calculated keyTag;
 - the certificateFormat which specifies the version used for the certificate format specification. In the present document, the certificate format shall be set to ts103097v131 (integer value 1);
 - the desired attributes (requestedSubjecAttributes).

- An EtsiTs103097Data-SignedExternalPayload structure is built containing: hashId, tbsData, signer and signature:
 - the hashId shall indicate the hash algorithm to be used as specified in ETSI TS 103 097 [3];
 - in the tbsData:
 - the payload shall contain an extDataHash with the hash of SharedATRequest;
 - in the headerInfo:
 - o the psid shall be se to "secured certificate request" as assigned in ETSI TS 102 965 [19];
 - o the generationTime shall be present;
 - all other components of the component tbsdata.headerInfo not used and absent;
 - the signer declared as a digest referencing the hashedId8 of the EC certificate;
 - the signature over tbsData computed using the private key corresponding to the EC's verification public key.
- [Itss_WithPrivacy] An EtsiTs103097Data-Encrypted structure (encryptedEcSignature) is built with:
 - the component recipients with one instance of RecipientInfo of choice certRecipInfo, containing:
 - the HashedId8 of the EA certificate in recipientId; and
 - the encrypted data encryption key in encKey; the public key to use for encryption is the encryptionKey found in the EA certificate referenced in recipientId;
 - the component ciphertext containing the encrypted representation of the EtsiTs103097Data-SignedExternalPayload structure;
 - [Itss_NoPrivacy] For special purpose ITS-Ss which do not require privacy and are allowed to be re-identified by the AA, the message structure shall omit the encryption of the signer information and signature by omitting the pervious step.
- An InnerATRequest structure is built, containing:
 - the publicKeys: a verificationKey requested for certification and an optional encryptionKey to be placed in the same certificate;
 - the generated hmac-key;
 - the SharedATRequest structure;
 - [Itss_WithPrivacy] the encrypted detached signature containing the EtsiTs103097Data-Encrypted structure (encryptedEcSignature);
 - [Itss_NoPrivacy] the not encrypted detached signature containing the EtsiTs103097Data-SignedExternalPayload.
- An EtsiTs102941Data structure is built, with:
 - the version set to v1 (integer value set to 1);
 - the content set to the previous InnerATRequest structure.

The POP signature is optional. That is why there is two types of messages for the authorization request provided in the ASN.1 module present in clause A.2: AuthorizationRequestMessage and AuthorizationRequestMessageWithPop. The use of this signature is recommended since it is an important security mechanism to ensure the trustworthiness of the ITS-S. It ensures that the requesting ITS-S is in possession of the corresponding private key. If present, this EtsiTs103097Data-Signed contains a signature providing a proof of possession of the ITS-S verification key that is provided to the AA for certification. This component is an EtsiTs103097Data-Signed structure containing (see Figure 18) the hashId, the tbsData, the signer and signature:

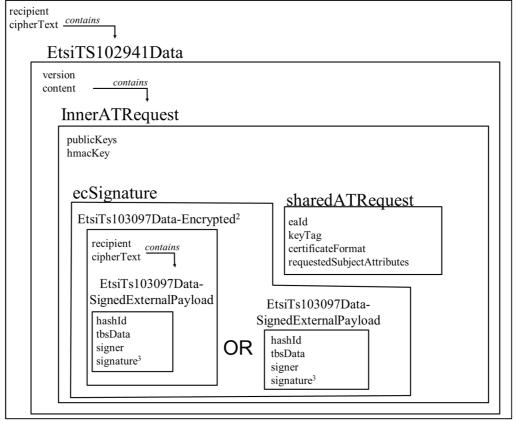
- The hashId shall indicate the hash algorithm to be used as specified in ETSI TS 103 097 [3].
- In the tbsData:
 - the payload shall contain the previous EtsiTs102941Data structure;
 - in the headerinfo:
 - the psid shall be set to "secured certificate request" as assigned in ETSI TS 102 965 [19];
 - the generationTime in the headerInfo shall be present;
 - all other components of the component tbsdata.headerInfo not used and absent.
- The signer declared as self.
- The signature over tbsData computed using the private key corresponding to the verification public key verificationKey to be certified and provided in the ATRequest.
- An EtsiTs103097Data-Encrypted structure is built, with:
 - the component recipients containing one instance of RecipientInfo of choice certRecipInfo, containing:
 - the hashedId8 of the AA certificate in recipientId; and
 - the encrypted data encryption key in encKey, the public key to use for encryption is the encryptionKey found in the AA certificate referenced in recipientId;
 - the component ciphertext containing the encrypted representation of the previous

 EtsiTs103097Data-Signed structure if the POP signature is present otherwise the

 EtsiTs103097Data unsecured envelope containing the EtsiTs102941Data structure.

The requestedSubjecAttributes shall not contain a certIssuePermissions attribute, but shall contain an appPermissions attribute.

 $EtsiTs103097Data-Encrypted^1\\$



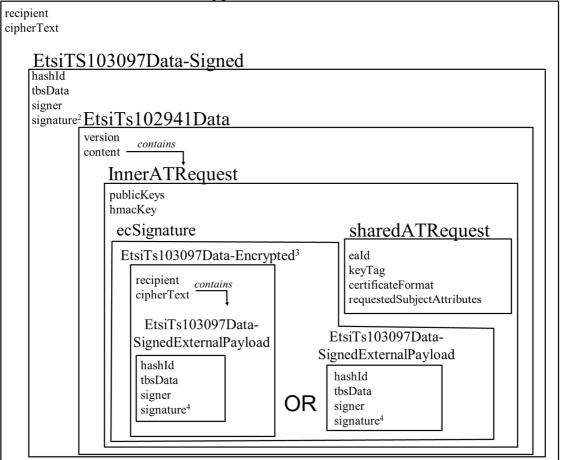
NOTE: ¹ Encryption is done with ECIES using the public encryption key of the AA.

² Encryption is done with ECIES using the public encryption key of the EA.

Figure 17: AuthorizationRequest message

³ Signature computed using currently valid private key corresponding to the EC's verification public key.

EtsiTs103097Data – Encrypted¹



NOTE:

- ¹ Encryption is done with ECIES using the public encryption key of the AA.
- ² Signature computed using the private key corresponding to the verification public key to be certified.
- ³ Encryption is done with ECIES using the public encryption key of the EA.
- ⁴ Signature computed using currently valid EC private key corresponding to the verification public key.

Figure 18: AuthorizationRequestMessageWithPop

When receiving an AuthorizationRequest or an AuthorizationRequestMessageWithPop message, the AA shall make the following verifications before preparing and sending the corresponding AuthorizationResponse (see Figure 12):

- AA shall decrypt the AuthorizationRequest using the encryption private key corresponding to the recipient certificate (certRecipInfo specified in the message Recipients field).
- AA shall verify the inner signature (if the POP is present).
- AA shall verify the HMAC-SHA256 value on the concatenation of the serialization of publicKeys using the received hmacKey to check the request authenticity.
- If the result is equal to the keyTag in the received request, the AA shall request to the EA identified by its certificate digest (eaId) the authorization validation for the requested AT. If result is not equal, the AA shall return an AuthorizationResponse with negative response code (different than 0).
- After receiving a positive AuthorizationValidationResponse from the EA, the AA shall be authorized to issue the requested AT. Otherwise it shall return a negative response code in the AuthorizationResponse.

6.2.3.3.2 Authorization response

The AuthorizationResponse message shall be sent by the AA to the ITS-S across the interface at reference point S_2 in response to a received AuthorizationRequest message.

The AuthorizationResponse message shall be encrypted using an ETSI TS 103 097 [3] approved algorithm and the encryption shall be done with the same AES key as the one used by the ITS-S requestor for the encryption of the AuthorizationRequest message.

The complete nested data structure of the AuthorizationResponse message is specified in Figure 19. The specification of the ITS-S AuthorizationResponse message using ASN.1 [6], [7] shall be as specified in clause A.2.

To read an authorization response, the ITS-S shall receive an EtsiTs103097Data-Encrypted structure, containing an EtsiTs103097Data-Signed structure, containing an EtsiTs102941Data structure, containing an authorizationResponse structure:

- The outermost structure is an EtsiTs103097Data-Encrypted structure with:
 - the component recipients containing one instance of RecipientInfo of choice pskRecipInfo, which contains the HashedId8 of the SymmetricEncryptionKey structure containing the symmetric key used by the ITS-S to encrypt the AuthorizationRequest message to which the response is built;
 - the component ciphertext, once decrypted, contains an EtsiTs103097Data-Signed structure.

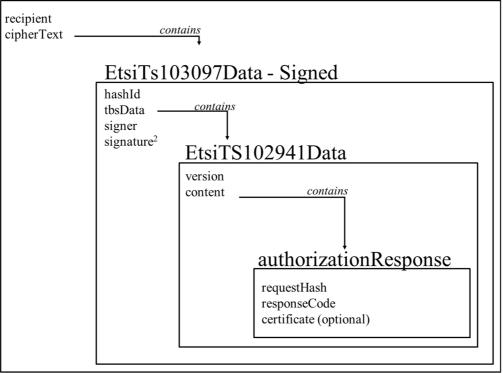
If the ITS-S has been able to decrypt the content, this expected EtsiTs103097Data-Signed structure shall contain hashId, tbsData, signer and signature:

- The hashId shall indicate the hash algorithm to be used as specified in ETSI TS 103 097 [3]:
 - in the tbsData:
 - the payload shall contain an EtsiTs102941Data structure;
 - in the headerInfo:
 - o the psid shall be se to "secured certificate request" as assigned in ETSI TS 102 965 [19];
 - o the generationTime shall be present;
 - o all other components of the component tbsdata.headerInfo not used and absent;
 - the signer as a digest referencing the hashedId8 of AA certificate;
 - the signature over tbsData computed using the AA private key corresponding to its public verification key found in the AA certificate.

The authorizationResponse shall contain:

- The requestHash is the left-most 16 octets of the SHA256 digest of the COER representation of the topmost EtsiTs103097Data-Encrypted structure of the received request (see Figure 17 and Figure 18).
- A responseCode indicating the result of the request.
- If responseCode is 0, indicating a positive response, then a certificate is returned.
- If responseCode is different than 0, indicating a negative response, then no certificate will be returned.

EtsiTs103097Data - Encrypted¹



NOTE:

- ¹ Encryption is done with the AES key used for the encryption of the ATRequest.
- ² Signature computed using the verification private key associated with the AA certificate.

Figure 19: AuthorizationResponse message

6.2.3.4 Authorization Validation protocol

6.2.3.4.0 Overview

The Authorization Validation Request message shall be sent by the Authorization Authority (AA) to the Enrolment Authority (EA) across the interface at reference point S_4 (see Figure 8 in ETSI TS 102 940 [5]) to request the validation of the Authorization Ticket (AT) request receiving from an ITS-S.

Figure 20 shows an example of a message sequence for a successful or unsuccessful AT validation request.




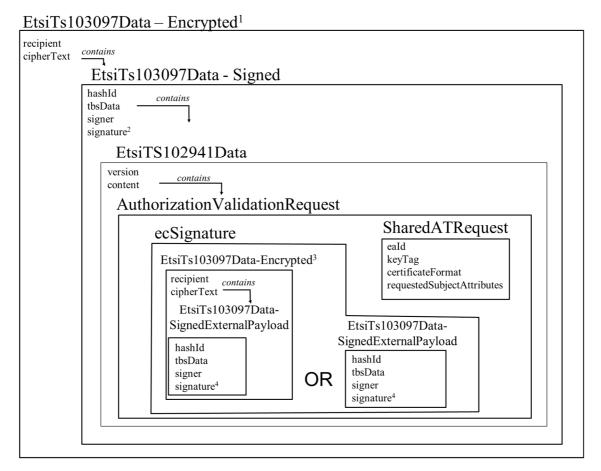
Figure 20: Message sequence for an authorization validation request

6.2.3.4.1 Authorization validation request

The following functional requirements are defined on the communication flow of Figure 20.

The AuthorizationValidationRequest message shall be encrypted using a ETSI TS 103 097 [3] approved encryption algorithm and the public key provided by the enrolment authority.

The contents of the AuthorizationValidationRequest message shall be as described in Figure 21.



NOTE:

- ¹ Encryption is done with ECIES using the public encryption key of the EA.
 - ² Signature computed using the private key corresponding to the AA certificate's verification public key.
 - ³ Encryption is done with ECIES using the public encryption key of the EA.
 - ⁴ Signature computed using current valid EC verification private key.

Figure 21: AuthorizationValidationRequest message

The specification of the ITS-S AuthorizationValidationRequest message using ASN.1 [6], [7] shall be as specified in clause A.2.

To create an AuthorizationValidationRequest, the AA shall follow this process:

- An AuthorizationValidationRequest structure is built, with:
 - in the component sharedAtRequest, the sharedAtRequest component from the InnerAtRequest received in the AuthorizationRequestMessage or AuthorizationRequestMessageWithPop;
 - in the component ecSignature, the ecSignature component from the InnerAtRequest received in the AuthorizationRequestMessage or AuthorizationRequestMessageWithPop.

- An EtsiTs102941Data structure is built, with:
 - the version set to v1 (integer value set to 1);
 - the content set to the previous data structure (AuthorizationValidationRequest).
- An EtsiTs103097Data-Encrypted with:
 - the component recipients with one instance of RecipientInfo of choice certRecipInfo, containing:
 - the hashedId8 of the EA certificate in recipientId; and
 - the encrypted data encryption key in encKey; the public key to use for encryption is the encryptionKey found in the EA certificate referenced in recipientId;
 - the component ciphertext containing the encrypted representation of the EtsiTs103097Data-Signed structure.
- An EtsiTs103097Data-Signed structure is built containing hashId, tbsData, signer and signature:
 - the hashId shall indicate the hash algorithm to be used as specified in ETSI TS 103 097 [3];
 - in the tbsData:
 - the payload shall contain the previous EtsiTs102941Data structure;
 - in the headerInfo:
 - the psid shall be set to "secured certificate request" as assigned in ETSI TS 102 965 [19];
 - o the generationTime shall be present;
 - all other components of the component tbsdata.headerInfo not used and absent;
 - the signer declared as a digest referencing the hashedId8 of the AA certificate;
 - the signature over tbsData computed using the AA private key corresponding to its public verification key found in the AA certificate.

6.2.3.4.2 Authorization validation response

The AuthorizationValidationResponse message shall be sent by the EA to the AA across the interface at reference point S_4 in response to a received AuthorizationValidationRequest message.

The following functional requirements are defined on the communication flow of Figure 20.

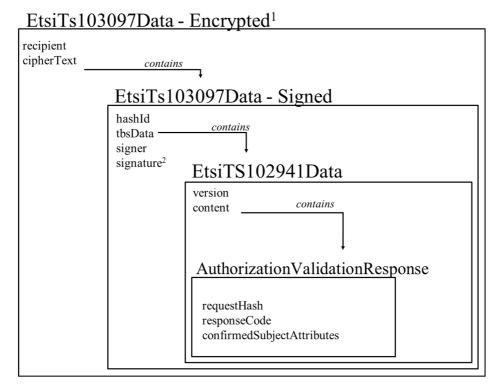
The AuthorizationValidationResponse message shall be encrypted using an ETSI TS 103 097 [3] approved algorithm and the response encryption key provided in the AuthorizationValidationRequest message.

The complete nested data structure of the AuthorizationValidationResponse message is specified in Figure 22. The specification of the ITS-S AuthorizationValidationRequest message using ASN.1 [6], [7] shall be as specified in clause A.2.

To read an authorization validation response, the AA shall receive an EtsiTs103097Data-Encrypted structure, containing an EtsiTs103097Data-Signed structure, containing an EtsiTs102941Data structure, containing an AuthorizationValidationResponse structure.

To create an AuthorizationValidationResponse message, an EA shall follow this process:

- An AuthorizationValidationResponse structure is built, containing:
 - the requestHash is the left-most 16 octets of the SHA256 digest of the topmost EtsiTs103097Data-Encrypted structure received in the AuthorizationValidationRequest;
 - a responseCode the response code applying to the request, based on EA internal verification results;
 - if responseCode is 0, in the field confirmedSubjectAttributes, the attributes the EA wishes to confirm, except for certIssuePermissions which is not allowed to be present;
 - if responseCode is different than 0, no component confirmedSubjectAttributes.
- An EtsiTs102941Data structure is built, with:
 - the version set to v1 (integer value set to 1);
 - the content set to the previous data structure (AuthorizationValidationResponse).
- An EtsiTs103097Data-Encrypted with:
 - the component recipients containing one instance of RecipientInfo of choice pskRecipInfo, which contains the HashedId8 of the SymmetricEncryptionKey structure containing the symmetric key used by the AA to encrypt the AuthorizationValidationRequest message to which the response is built;
 - the component ciphertext containing the encrypted representation of the EtsiTs103097Data-Signed.
- An EtsiTs103097Data-Signed structure is built containing hashId, tbsData, signer and signature:
 - the hashId shall indicate the hash algorithm to be used as specified in ETSI TS 103 097 [3];
 - in the tbsData:
 - the payload shall contain the previous EtsiTs102941Data structure;
 - in the headerInfo:
 - o the psid shall be set to "secured certificate request" as assigned in ETSI TS 102 965 [19];
 - o the generationTime shall be present;
 - all other components of the component tbsdata.headerInfo not used and absent;
 - the signer declared as a digest referencing the hashedId8 of the EA certificate;
 - the signature over tbsData computed using the EA private key corresponding to its public verification key found in the referenced EA certificate.



NOTE: ¹ Encryption is done with the AES key used for the encryption of the AuthorizationValidationRequest.

Figure 22: AuthorizationValidationResponse

A successful response shall contain a subject assurance, a start date and an end date, which shall be in the produced AT certificate. The subject assurance is defined in ETSI TS 103 097 [3].

6.3 Generation, distribution and use of Trust information lists

6.3.1 Generation and distribution of CTL by TLM

The Trust List Manager (TLM) is a superior entity in the C-ITS trust model. It is responsible for approving or rejecting the insertion of a Root CA certificate in the Certificate Trust List (CTL) in accordance with the Policy Authority (PA) as specified in ETSI TS 102 940 [5].

NOTE: In the planned deployment of C-ITS in Europe, the CTL issued by the TLM is called ECTL (European Certificate Trust List).

The TLM shall update and publish the Certificate Trust List (CTL) using the Full CTL format specified in clause 6.3.4. Especially, the update and distribution of CTL information to all C-ITS entities is needed to support the following use cases:

- add a new Root CA;
- update trust information of a Root CA, i.e. renewing the Root CA certificate, removing expired Root CA certificate;
- delete a Root CA certificate (revoked);
- add, remove or modify DC access points of Root CAs;
- update the TLM certificate after a renewal process (creation of new key and generation of TLM certificates);
- update the CPOC access point (URL) to enable secure distribution of TLM contact details.

² Signature computed using the private key corresponding to the EA certificate's verification public key.

The CTL issued by the TLM shall be signed using the TLM verification key and time-stamped using a time-stamp counter (ctlSequence) which is specified as a monotonically increasing counter, with increased value of 1 and maximum value 255. The list is valid when received and shall contain a validity end (nextUpdate).

The CTL issued by the TLM shall contain only the following information:

- TLM certificates and optionally their link information (the previous TLM certificates);
- Root CA certificates and optionally their link information (the previous RCA certificates);
- CPOC access point.

The CTL issued by the TLM may contain the following information:

• Root CA DC access points.

The CTL issued by the TLM shall not contain any other information.

NOTE: In the EU CCMS as specified in [i.17], the TLM is not going to include the TLM Link Certificate Messages and RCA Link Certificate Messages inside the ECTL. The TLM is not providing any link information associated to a TLM certificate in the ECTL.

For each update of the CTL, the TLM shall also generate the Delta CTL list using the formats specified in clause 6.3.4. The sequence number of the Full CTL (ctlSequence) shall be identical to the sequence number of the Delta CTL.

The full and delta CTL should be published via the C-ITS Point Of Contact (CPOC).

6.3.2 Generation and distribution of CTL by RCA

The Root CA is the root of trust for the PKI hierarchy. The RCA is responsible of managing and providing trust information about all its subordinate authorities (EAs, AAs), e.g. CA certificates and access points (URL) as specified in ETSI TS 102 940 [5].

The RCA shall update and publish the Certificate Trust List (CTL) using the Full CTL format specified in clause 6.3.4. Especially, the update and distribution of CTL information to all C-ITS entities is needed to support the following use cases:

- add a new trusted EA or AA;
- update EA certificates (renewing the EA certificate, removing expired EA certificate) and access points (URL);
- update AA certificates (renewing the AA certificate, removing expired AA certificate) and access points (URL);
- update DC access point to enable secure distribution of RCA contact details.

The CTL issued by the RCA shall be signed using the private key corresponding to the RCA certificate's verification public key and time-stamped using a time-stamp counter (ctlSequence) which is specified as a monotonically increasing counter, with increased value of 1 and maximum value 255. The list is valid when received and shall contain a validity end (nextUpdate).

The CTL issued by a RCA may contain the following information:

- EA certificates and access points;
- AA certificates and access point;
- DC access point.

The CTL issued by a RCA shall not contain the following information: the TLM certificate and associated linked certificate (optional) and the Root CAs certificates.

For each update of the CTL, the RCA shall also generate the Delta CTL list using the formats specified in clause 6.3.4. The sequence number of the Full CTL (ctlSequence) shall be identical to the sequence number of the Delta CTL.

The full and delta CTL should be published via the Distribution Centre (DC) associated to the RCA.

6.3.3 Generation and distribution of CRL by RCA

A Certificate Revocation List (CRL) is issued and signed by the RCA verification key. It contains the CA certificates identifiers (HashedID8) that are no longer worthy of being trusted. It is accessible through a defined DC associated to the RCA.

NOTE: The CRL may contain revoked Root CA certificates.

The CRL issued by a Root CA shall not contain RCA certificates identifiers of other RCAs.

The RCA shall update the CRL by adding the identifiers of the revoked CA certificates and removing the identifiers of the expired ones.

The generated CRL CA shall be signed and time-stamped (thisUpdate) and shall use the CRL data structure as specified in clause A.2.7.

The RCA shall publish and distribute the updated CRL CA via a Distribution Centre (DC).

6.3.4 Specification of Full CTL and Delta CTL

The CTL messages are split in two different message types depending of the issuer category: the TlmCertificateTrustListMessage shall be issued by a TLM entity and an RcaCertificateTrustListMessage shall be issued by a Root CA.

The signer in the SignedData shall contain the certificate of the CTL issuer.

The CTL data structure as specified in clause A.2.7 takes into account the need for transmitting the Full CTL list over any kind of medium (providing that message fragmentation is supported) and the possible transmission of a small size format for transmission over ITS G5 (Delta CTL).

A ToBeSignedTlmCtl or ToBeSignedRcaCtl shall be of type FullCtl or DeltaCtl. Both types use the same common format CtlFormat.

The type CtlFormat shall have the following components:

- version indicates the version of the CTL Format. For this version of the Technical Specification the version is set to 1;
- nextUpdate indicates the time when a next update of the CTL is expected, and consequently the time after which the CTL is to be considered expired;
- isFullCtl is a flag indicating if the list is a full or delta list;
- ctlSequence indicated the sequence number of the list and is monotonically increased with steps of one unit, and clipped around 255;
- ctlCommands contains the CTL commands add or delete, add is of type CtlEntry, and indicates that the entry shall be trusted; delete is of type CtlDelete, and indicates explicitly that an entry that was previously trusted is not trustable anymore and shall be removed.

A ToBeSignedCtl of type FullCtl shall have isFullCtl set to TRUE and shall contain only ctlCommands of type CtlEntry, generating the full list of trustable entries.

A ToBeSignedCtl of type DeltaCtl shall have isFullCtl set to FALSE, and shall contain ctlCommands of type CtlEntry to indicate trust in new or updated entries, and ctlCommands of type CtlDelete to indicate that trust in previous entries has been revoked, and that such entries shall be considered deleted from the full List. A ToBeSignedCtl of type DeltaCtl shall always be generated with respect to the previous full list, i.e. the full list with ctlSequence with one unit less than the current.

Note that a full list and a delta list may exist in parallel, e.g. a full list of ctlSequence 5 may coexist with a delta list of CtlSequence 5, generated with respect to the Full List of CtlSequence of 4.

A CtlEntry shall provide either a rca, ea, aa, dc or tlm entry of type respectively RootCaEntry, EaEntry, AaEntry, DcEntry, TlmEntry.

A CtlDelete shall provide either the cert to revoke a CtlEntry entry corresponding to a certificate (i.e. rca, ea, aa, tlm) using its HashedId8 or the dc to delete a CtlEntry entry corresponding to a distribution centre using its URL.

RootCAEntry shall contain a Root CA certificate and optionally a link information to the previous old RCA certificate.

In case a RCA re-keys with the help of RCA Link Certificate Messages at the CPOC and passes all checks, the TLM shall insert the RootCAEntry in the ECTL containing the following fields:

- the field selfsignedRootCa shall contain the new re-keyed RCA certificate of type EtsiTs103097Certificate indicating that this RCA EtsiTs103097Certificate is trusted;
- the field successorTo shall be filled with the EtsiTs103097Certificate of the old RCA certificate (that is still valid).

Through this insertion in the ECTL a clear link between the previous old and the new re-keyed RCA Certificate shall be directly established inside the ECTL.

In case multiple Root CAs re-key to the same new RCA Certificate an identical selfsignedRootCa entry may appear multiple times in different RootCaEntry fields on the ECTL.

After the expiry of validity of RCA Certificates on the ECTL the TLM shall remove their entries in newly published versions of the ECTL. However, the TLM shall only remove the RootCaEntry of the actual expired certificates. successorTo entries of RootCaEntry of RCA Certificates that are still valid (and where successorTo may hence point to already expired RCA Certificates) shall stay on the ECTL until the corresponding successor RCA Certificate has also expired.

In case of a compromised RCA and the consequently necessary revocation of its RCA certificate, the TLM shall delete the RootCaEntry of this RCA certificate. Depending on the exact nature of the compromise situation and the decision of the CPA/TLM the successorTo entries pointing to this RCA may also have to be deleted, and potentially all new RCA rekeyed certificate appearing in the deleted RootCaEntries may be removed.

The validation of the successorTo entries on the ECTL by an ITS-S is an optional feature.

NOTE 1: There may be relevant use-cases for C-ITS stations to make use of the interpretation of linkages of RCA certificates on the ECTL, such as the management of its own "home" PKI (i.e. where the ITS-S is being registered), in order to identify if its own root CA has re-keyed its certificate and hence if the station requires updates accordingly.

EaEntry shall contain an EA certificate, the URL for the connection by the AA, and optionally the URL for the connection by the ITS-Station.

AaEntry shall contain an AA certificate, and optionally the URL for the connection by the ITS-Station.

TlmEntry shall contain the TLM Certificate which is a self-signed certificate, the CPOC URL for the connection by all the entities of C-ITS trust domain and optionally the TLM link information (successorTo).

NOTE 2: Currently as specified in [i.17], the TLM is not including link information to the previous old TLM certificate in the ECTL (successorTo field is absent).

DcEntry shall contain the URL of the Distribution Centre and a list of certificate digests (HashedId8).

The CTL issued by a RCA shall contain one or multiple DCEntry with elements as follows:

- URL of Distribution Centre concerned:
- the RCA(s) certificate digests that publish via the Distribution Centre. This list of certificate digests may not be exhaustive.

A CTL issued by a RCA shall have at least one DC entry where its certificate is contained in the list of certificate digests.

6.3.5 Transmission of CTL and CRL

Different methods for updating the enrolled ITS-Ss may be used as specified in clause 6.1.5. Communication profiles for transmitting the CTL or CRL CA to enrolled ITSs are specified in annex D.

The communication requirements for requesting the ECTL, Delta ECTL, TLM certificates and TLM link certificate messages to the CPOC are specified in Annex E.

For broadcasting a CTL issued by TLM over ITS-G5, an ITS-S shall re-transmit the received TlmCertificateTrustListMessage defined in clause A.2 without modifications. The CTL transmitted issued by the TLM shall contain a DeltaCtl (the value of CtlFormat shall be set to DeltaCtl). The communication profile for CTL broadcast communication is specified in clause D.3.

For broadcasting a CTL issued by RCA over ITS-G5, an ITS-S shall re-transmit the received RcaCertificateTrustListMessage defined in clause A.2 without modifications. The CTL transmitted issued by a RCA shall contain a DeltaCtl (the value of CtlFormat shall be set to DeltaCtl). The communication profile for CTL broadcast communication is specified in clause D.3.

For broadcasting a CRL over ITS-G5, an ITS-S shall re-transmit the received CertificateRevocationListMessage defined in annex A without modifications.

The communication profile for CRL broadcast communication is specified in clause D.3.

6.3.6 CTL and CRL use by ITS-Ss

Upon the reception of the CTL or the CRL, the ITS-S verifies that it is signed by the associated RCA.

The ITS-S uses the CTL to update its trust information list in terms of trust anchors. This information allows to build a candidate certificate chain only based on declared issuer component as specified in ETSI TS 103 097 [3].

The ITS-S extracts the list of revoked CA certificates from the CRL and utilizes this information while performing the validation of the certification path.

6.4 Generation and distribution of TLM / RCA Link Certificates

6.4.1 General

The main objective of link certificates is the update of trust anchors (RCA, TLM) in all C-ITS entities: Link certificates are used to change trust anchors certificates in an integrity/authenticated protected way.

According to the Certificate Policy document ([i.16]), the TLM shall regularly re-keys its TLM Certificate. Each time the TLM is re-keying its certificate, it shall generate the TLM Link Certificate message as specified in clause 6.4.2.1. The TLM shall provide the pair of new re-keyed TLM Certificate and corresponding TLM Link Certificate to all participants of the C-ITS Trust Domain via the CPOC distribution centre (CPOC-WEB).

NOTE 1: The TLM is publishing the pair of new re-keyed TLM certificate and corresponding TLM Link Certificate across the interface at reference point S12 as specified in ETSI TS 102 940 [5], clause 7.1. This information is made available in read access to all participants of the C-ITS Trust Domain, including PKI authorities, ITS-Stations, Manufacturers/Operators.

For the creation of a new Root CA, after issuing its Root CA certificate it shall follow the initial enrolment of a new RCA to the CPOC to get the approval of the CPA (via the initial application form process).

According to the Certificate Policy [i.16], the Root CA shall change its RCA certificate regularly via a re-keying process. When re-keying its certificate, the RCA may generate the linkage information to its current valid RCA certificate using the RCA Link Certificate message specified in clause 6.4.2.2.

If the RCA follows the re-enrolment process, it shall provide the pair of new rekeyed RCA certificate and corresponding RCA Link Certificate to the CPOC via the CPOC-RCA interface (CPOC-ENTRY). Otherwise, the full initial application form process (like initial enrolment of a new RCA) is applied.

- NOTE 2: The RCA is publishing the new re-keyed RCA certificate and (optional) corresponding RCA Link Certificate across the interface at reference point S11 as specified in ETSI TS 102 940 [5], clause 7.1.
- NOTE 3: The Annex I of CPOC protocol [i.18] presents different use cases on how re-keying process of RCA certificates are managed in the EU CCMS. The detailed specification of the enrolment/re-enrolment processes is out of the scope of the present document.

6.4.2 Generation of Link Certificate Messages

6.4.2.1 Generation of Link Certificate Message by the TLM

When the TLM is re-keying its certificate, the TLM generates its "new" re-keyed certificate (tlmCertificate of type EtsiTs103097Certificate) following the TLM certificate profile as specified in ETSI TS 103 097 [3] and generates a TLM Link Certificate. This message is a signed "link certificate" which is to be used to establish the trust continuity of the TLM certificate when this continuity is not established directly using the ECTL.

The following functional requirements shall be satisfied:

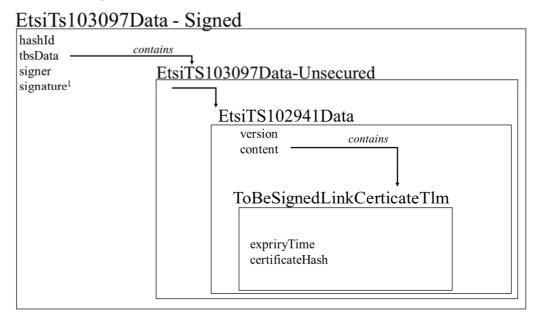
- The TlmLinkCertificateMessage shall be a signed message using the private key corresponding to the public key contained in the "old" current valid TLM certificate.
- The TLM old certificate shall have the permissions to sign the TLM link certificate message. Its appPermissions shall contain the CTL Service ITS-AID (0x02 70 / decimal 624) and the TLM CTL SSPs (bit at position 0 (80h) set to 1) as specified in clause B.2.
- The content of the TlmLinkCertificateMessage message shall be as described in Figure 23. The specification of the TlmLinkCertificateMessage message using ASN.1 [6], [7] shall be as specified in clause A.2.2.

To create a TLM Link Certificate message, the TLM shall follow this process:

- An EtsiTs102941Data structure is built, containing:
 - version is set to v1 (integer value set to 1);
 - a linkCertificateTlm of type ToBeSignedLinkCertificateTlm is built with:
 - expiryTime is the time at which the link certificate message expires. It shall be equal to the end of the validity period of the TLM certificate that signs the message;
 - certificateHash is the hash of the "new" generated TLM certificate, tlmCertificate.
 - o if the TLM certificate has an issuer field of choice self and the corresponding hash algorithm is sha256, the hash value is calculated using the HashedData structure of choice sha256HashedData and the input data to the hash function is set to the COERencoding of the tlmCertificate;
 - o if the TLM certificate has an issuer field of choice self and the corresponding hash algorithm is sha384, the hash value is calculated using the HashedData structure of choice sha384HashedData. The input data to the hash function is set to the COERencoding of the tlmCertificate.
- NOTE 1: To be compliant to the CP [i.17], the TLM certificate is a self-signed certificate containing an IssuerIdentifier of value 'self' with corresponding hash value set to sha384 and containing a verification key of type ecdsaBrainpoolP384r1.
- NOTE 2: The extension to the ASN.1 HashedData structure is required as specified in ETSI TS 103 097 [3], clause A.2.2.

- An EtsiTs103097Data-Signed structure is built, containing: hashId, tbsData, signer and signature:
 - the hashId shall indicate the hash algorithm of the TLM "old" certificate;
 - in tbsData:
 - the payload shall contain the previous EtsiTs102941Data structure;
 - in the headerInfo:
 - o the psid shall be set to the value of "Certificate Trust List service" as assigned in ETSI TS 102 965 [19];
 - o the generationTime shall be present and set to the time at which the link certificate message is generated;
 - all other components of the component tbsdata.headerInfo not used and absent;
 - the signer is declared as a digest, containing the hashedId8 of the "old" current valid TLM certificate:
 - the signature over the tbsData computed using the currently valid private key corresponding to "old" TLM certificate.

TlmLinkCertificateMessage



NOTE: ¹ Signature computed using the currently valid private key corresponding to "old" TLM certificate.

Figure 23: Message TlmLinkCertificateMessage

6.4.2.2 Generation of Link Certificate Message by a Root CA

When a RCA is re-keying its certificate, the RCA generates its "new" re-keyed certificate (rcaCertificate of type EtsiTs103097Certificate) following the RCA certificate profile as specified in ETSI TS 103 097 [3]. The RCA generates a signed RCA Link Certificate message and transmits it with the new RCA certificate at the CPOC-RCA interface (CPOC-ENTRY) to establish that it is the successor to an existing RCA certificate. The link certificate is a signed message which ensures the trust migration from a current valid self-signed certificate (denoted as the "old" certificate in Figure 24) to the "new" self-signed one.

The following functional requirements shall be satisfied:

- A Double Signed RCA Link Certificate Message shall be created as specified in this clause. The two steps are:
 - the "old" CA creates an EtsiTs102941Data of choice singleSignedLinkCertificateRca containing the ToBeSignedLinkCertificateRca(containing the hash of the new root certificate) and signs it;
 - the "new" CA creates an EtsiTs102941Data of choice doubleSignedLinkCertificateRca containing the RcaSingleSignedLinkCertificateMessage and signs it.
- Both the old and the new RCA certificates shall have the permissions to sign the RCA link certificate messages (singleSignedLinkCertificateRca and doubleSignedLinkCertificateRca). RCA certificates's appPermissions shall contain the CTL Service ITS-AID (0x02 70 / decimal 624) and one of the RCA CTL SSPs bits at position 2 (20h) or position 3 (10h) shall be set to 1 as specified in clause B.2.
- The content of the RcaSingleSignedLinkCertificateMessage structure is depicted in Figure 24 and the content of the RcaDoubleSignedLinkCertificateMessage is depicted in Figure 25. The specification of the RcaDoubleSignedLinkCertificateMessage message using ASN.1 [6], [7] shall be as specified in clause A.2.2.

To create a Double Signed RCA Link Certificate message, the RCA shall follow this process:

- Single Signed RCA Link certificate Message: An EtsiTs102941Data structure is built, containing:
 - version is set to v1 (integer value set to 1);
 - a singleSignedlinkCertificateRca of type ToBeSignedLinkCertificateRca is built with:
 - expiryTime is the time at which the link certificate message expires. It shall be equal to the end of the validity period of the RCA certificate that signs the message;
 - certificateHash is the hash of the "new" generated RCA certificate, rcaCertificate.
 - o if the RCA certificate has an issuer field of choice self and the corresponding hash algorithm is sha256, the hash value is calculated using the HashedData structure of choice sha256HashedData and the input data to the hash function is set to the COERencoding of the rcaCertificate;
 - if the RCA certificate has an issuer field of choice self and the corresponding hash algorithm is sha384, the hash value is calculated using the HashedData structure of choice sha384HashedData. The input data to the hash function is set to the COERencoding of the rcaCertificate.
- NOTE 1: To be compliant to the CP [i.17], the RCA certificate is a self-signed certificate containing an IssuerIdentifier of value 'self' with corresponding hash value set to sha256 or to sha384 and containing a verification key of type ecdsaNistP256, ecdsaBrainpoolP256r1 or ecdsaBrainpoolP384r1.
- NOTE 2: The extension to the ASN.1 HashedData structure is required as specified in ETSI TS 103 097 [3], clause A.2.2.
- An EtsiTs103097Data-Signed structure of type

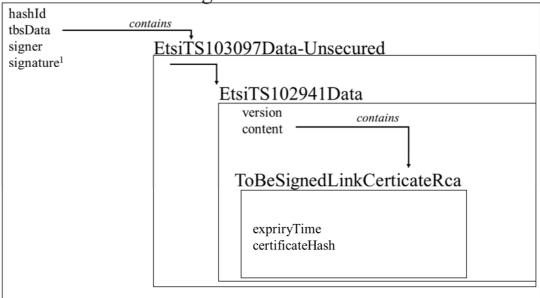
 RcaSingleSignedLinkCertificateMessage is built (see Figure 24), containing: hashId, tbsData, signer and signature:
 - the hashId shall indicate the hash algorithm of the RCA "old" certificate;
 - in tbsData:
 - the payload shall contain the previous EtsiTs102941Data structure;

- in the headerInfo:
 - o the psid shall be set to the value of "Certificate Trust List service" as assigned in ETSI TS 102 965 [19];
 - o the generationTime shall be present and set to the time at which the link certificate message is generated;
 - o all other components of the component tbsdata.headerInfo not used and absent;
- the signer is declared as a digest, containing the hashedId8 of the "old" current valid RCA certificate:
- the signature over the tbsData computed using the currently valid private key corresponding to "old" RCA certificate.
- Double Signed RCA Link certificate Message: An EtsiTs102941Data structure is built, containing:
 - version is set to v1 (integer value set to 1);
 - the content is set to the previous signed data structure of type RcaSingleSignedLinkCertificateMessage.
- An EtsiTs103097Data-Signed structure of type

 RcaSingleSignedLinkCertificateMessage is built (see Figure 25), containing: hashId, tbsData, signer and signature:
 - the hashId shall indicate the hash algorithm of the RCA "new" certificate;
 - in tbsData:
 - the payload shall contain the previous EtsiTs102941Data structure;
 - in the headerInfo:
 - the psid shall be set to the value of "Certificate Trust List service" as assigned in ETSI TS 102 965 [19];
 - o the generationTime shall be present and set to the time at which the link certificate message is generated;
 - o all other components of the component tbsdata.headerInfo not used and absent;
 - the signer is declared as a digest, containing the hashedId8 of the "new" current valid RCA certificate:
 - the signature over the tbsData computed using the private key corresponding to "new" RCA certificate.

RcaSingleSignedLinkCertificateMessage

EtsiTs103097Data - Signed

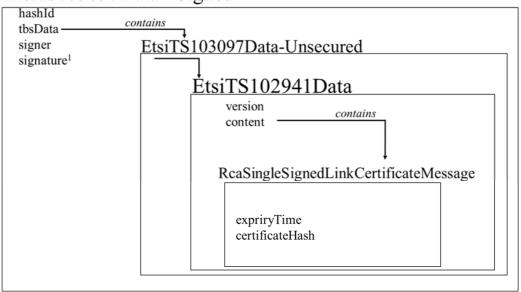


NOTE: ¹ Signature computed using the currently valid private key corresponding to "old" RCA certificate.

Figure 24: Single Signed RCA Link certificate Message

RcaDouble Signed Link Certificate Message

EtsiTs103097Data - Signed



NOTE: ¹ Signature computed using the private key corresponding to "new" certificate.

Figure 25: Double Signed RCA Link certificate Message

7 Security association and key management between ITS Stations

7.0 Introduction

A detailed set of use case examples for ITS applications is presented in ETSI TR 102 638 [i.2]. In addition, ETSI TS 102 940 [5] categorizes the application communication (addressing) patterns used as:

- Broadcast;
- Multicast;
- Unicast.

In contrast to the strictly safety-related broadcast applications (CAM and DENM), multicast and unicast applications are assumed to be offered by several providers and, possibly, to be commercially sensitive. Therefore, the requirements depend heavily on the specific application and the respective business model.

With the exception of broadcast applications, all other multicast and unicast communications can use either asymmetric or symmetric key systems to provide for Security Association (SA) lifecycle and the related key management (registration, key establishment, updates and removal).

Unicast and multicast applications shall use link layer encryption and regular changes of the ITS MAC addresses to protect the privacy of the ITS-S (and its user) as well as all higher layer information from radio channel eavesdropping. Further details can be found in ETSI TS 102 942 [4] and ETSI TS 102 943 [9].

7.1 Broadcast SAs

Broadcast applications such as CA basic service, DEN basic service or Infrastructure messages service specified in ETSI EN 302 637-2 [10], ETSI EN 302 637-3 [11] and ETSI TS 103 301 [12] require authentication, authorization and integrity but not confidentiality. Senders of CAM and DENM shall obtain this service by signing with an authorization ticket using the mechanisms specified in ETSI TS 103 097 [3], clauses 7.1 (Security profile for CAMs), 7.2 (Security profile for DENMs) or 7.3 (Generic profile for other broadcast messages) respectively.

To enable broadcast message signature verification, a receiving ITS-S or a relaying ITS-S shall have the capabilities to construct the certificate chain from the certificate of the Sending ITS-S up to a trust anchor. A trust anchor is either a trusted root certificate or any other CA certificate that is known to be trustworthy from the receiving or relaying ITS-S.

A receiving or relaying ITS-S shall have the capabilities to cryptographically verify the constructed certificate chain.

A receiving or relaying ITS-S shall have the capabilities to cryptographically verify the signature of the broadcasted message.

7.2 Multicast SAs

Multicast applications such as public transport information and Point of Interest notification services require secure group communications with message authentication, authorization and encryption depending on that group's particular security policy.

The following specifications assume that the ITS-S is using an IP-based multicast communication.

An ITS-S may join a multicast group using an authorization ticket (see clause 6.2.3.3) followed, possibly, by further registration steps.

The key management for multicast applications can be controlled by the multicast service provider or a separate security manager. Such key management may be application-specific or it may use a standard multicast key management system such as the IETF Multicast Security (MSEC) Group Key Management Architecture IETF RFC 4046 [i.3], IETF RFC 3547 [i.8], IETF RFC 3830 [i.9] and IETF RFC 4535 [i.10].

For other use cases using communications that are not IP-based, ETSI TS 103 097 [3] provides data structures that may be used to establish SA in a multicast group.

For key establishment, the multicast group leader should generate a fresh symmetric key k, use it to encrypt the first multicast message (with AES-CCM), then encrypt k for each recipient with the corresponding recipient key.

The structure EtsiTs103097Data-Encrypted can be used to encapsulate all this data in the following way:

- The field recipients shall contain one or more RecipientInfos, one for each key used to encrypt the symmetric key k.
- Each RecipientInfo shall be of type certRecipInfo or signedDataRecipInfo:
 - certRecipInfo shall be used if the symmetric key k is encrypted with a public encryption key present in a certificate.
 - signedDataRecipInfo shall be used if the symmetric key k is encrypted with an encryption key present in a previously received SignedData structure.
- The field ciphertext shall contain the encrypted message.

After each recipient in the multicast group receives the encrypted data structure, it shall decrypt the key k and the encrypted multicast message. This key may be reused to encrypt further confidential multicast messages, with the pskRecipInfo option in the RecipientInfo that indicates the use of a pre-shared symmetric key. However, the AES-CCM nonce shall be chosen randomly and shall never be reused with the same key.

If the multicast group already has a pre-shared key obtained through another key establishment protocol, the group can use this key with the structure EtsiTs103097Data-Encrypted and the pskRecipInfo option in the RecipientInfo.

The structure EtsiTs103097Data-SignedAndEncrypted can be used if authentication is also required in the key establishment step and/or the multicast group communication.

NOTE: The detailed requirements and the protocols for secure group communications with message authentication, authorization and encryption will be later specified in ETSI TS 102 943 [9].

7.3 Unicast SAs

Unicast applications such as automatic access control, parking management and media downloading services require secure unicast communications with message authentication, authorization and encryption.

The following specifications assume that the ITS-S is using an IP-based unicast communication.

An ITS-S may join such services using its authorization ticket followed, possibly, by further registration protocol steps.

Unicast key management may be application-specific or it may use a standard key management systems such as network layer security using Ipsec as defined by the IETF RFC 4301 [i.4], IETF RFC 4877 [i.12], IETF RFC 4306 [i.11], IETF RFC 4302 [i.5] and IETF RFC 4303 [i.6]. Also, security in the transport layer can be provided using methods such as the IETF Transport Layer Security (TLS) [i.7].

For other use cases such as the Trust and Privacy management services specified in the present document, other unicast solutions using the ETSI ITS security standards for ITS G5 communications shall be considered (ETSI TS 103 097 [3]).

For non-IP unicast SA, it is possible to proceed in the same way as multicast SA to establish a shared key. The SA initiator should generate a fresh symmetric key k, use it to encrypt the first confidential message, then encrypt k for the recipient with the corresponding recipient key. The structure <code>EtsiTs103097Data-Encrypted</code> shall be used to encapsulate all this data in the following way:

- The field recipients shall contain one RecipientInfo of type certRecipInfo or signedDataRecipInfo depending on which recipient key is used.
- The field ciphertext shall contain the encrypted message.

After the recipient receives the encrypted data structure, it shall decrypt the key k and the encrypted message. This key may be reused to encrypt further confidential messages, with the pskRecipInfo option in the RecipientInfo that indicates the use of a pre-shared symmetric key. However, the AES-CCM nonce shall be chosen randomly and shall never be reused with the same key.

If the units involved in a unicast communication already have a pre-shared key obtained through another key establishment protocol, the units can use this key with the structure EtsiTs103097Data-Encrypted and the pskRecipInfo option in the RecipientInfo.

The structure EtsiTs103097Data-SignedAndEncrypted can be used if authentication is also required in the key establishment step and/or the unicast communication.

NOTE: The detailed requirements and the protocols for Secure unicast communications with message authentication, authorization and encryption will be later specified in ETSI TS 102 943 [9].

Annex A (normative):

ITS security management messages specified in ASN.1

A.1 ITS trust and privacy messages specified in ASN.1

The ASN.1 [6] modules in this annex specify data types for ITS trust and privacy services together with useful ASN.1 value notations. Security Management Messages specified in the present document shall comply with the structures specified here but the definitive encoding of messages in an implementation of the present document is specified in clause 6.2.0.

A.2 Security management messages structures

A.2.1 Security data structures

The ASN.1 module EtsiTs102941BaseTypes is identified by the Object Identifier {itu-t(0) identified-organization(4) etsi(0) itsDomain(5) wg5(5) ts(102941) baseTypes(3) version3(3)}. The module can be downloaded as a file as indicated in table A.1. The associated SHA-256 cryptographic hash digest of the referenced file offers a means to verify the integrity of that file.

Table A.1: EtsiTs102941BaseTypes ASN.1 module information

Module name	EtsiTs102941BaseTypes
OID	{itu-t(0) identified-organization(4) etsi(0) itsDomain(5) wg5(5) ts(102941)
	baseTypes(3) version3(3)}
Link	https://forge.etsi.org/rep/ITS/asn1/pki_ts102941/blob/v1.4.1/EtsiTs102941BaseTypes
	<u>.asn</u>
SHA-256 hash	

A.2.2 Security Management messages for CA

The ASN.1 module EtsiTs102941MessagesCa is identified by the Object Identifier {itu-t(0) identified-organization(4) etsi(0) itsDomain(5) wg5(5) ts(102941) messagesCa(0) version3(3)}. The module can be downloaded as a file as indicated in table A.2. The associated SHA-256 cryptographic hash digest of the referenced file offers a means to verify the integrity of that file.

Table A.2: EtsiTs102941MessagesCa ASN.1 module information

Module name	EtsiTs102941MessagesCa	
OID	{ itu-t(0) identified-organization(4) etsi(0) itsDomain(5)	
	wg5(5) ts(102941) messagesCa(0) version3(3)}	
Link	https://forge.etsi.org/rep/ITS/asn1/pki_ts102941/blob/v1.4.1/EtsiTs102941Messages	
	<u>Ca.asn</u>	
SHA-256 hash		

NOTE: The EtsiTs102941DataContent is extended to add three additional options to support the messages defined in clause 6.4.

A.2.3 Security Management messages for ITS-S_WithPrivacy

The ASN.1 module EtsiTs102941MessagesItss is identified by the Object Identifier {itu-t(0) identified-organization(4) etsi(0) itsDomain(5) wg5(5) ts(102941) messagesItsss (1) version3(3)}. The module can be downloaded as a file as indicated in table A.3. The associated SHA-256 cryptographic hash digest of the referenced file offers a means to verify the integrity of that file.

Table A.3: EtsiTs102941MessagesItss ASN.1 module information

Module name	EtsiTs102941MessagesItss
OID	{ itu-t(0) identified-organization(4) etsi(0) itsDomain(5)
	<pre>wg5(5) ts(102941) messagesItss(1) version3(3)}</pre>
Link	https://forge.etsi.org/rep/ITS/asn1/pki_ts102941/blob/v1.4.1/EtsiTs102941MessagesIt
	<u>ss.asn</u>
SHA-256 hash	

NOTE: The EtsiTs102941DataContent is extended to add the additional option to support the TLM Link Certificate message defined in clause 6.4. Other additional choices are NULL.

A.2.4 Security Management messages for ITSS_NoPrivacy

The ASN.1 module EtsiTs102941MessagesItss-OptionalPrivacy is identified by the Object Identifier {itu-t(0) identified-organization(4) etsi(0) itsDomain(5) wg5(5) ts(102941) messagesItsss (1) version3(3)}. The module can be downloaded as a file as indicated in table A.4. The associated SHA-256 cryptographic hash digest of the referenced file offers a means to verify the integrity of that file.

Table A.4: EtsiTs102941MessagesItss-OptionalPrivacy ASN.1 module information

Module name	EtsiTs102941MessagesItss-OptionalPrivacy	
OID	{ itu-t(0) identified-organization(4) etsi(0) itsDomain(5)	
	<pre>wg5(5) ts(102941) messagesItssOp(2)version3(3)}</pre>	
Link	https://forge.etsi.org/rep/ITS/asn1/pki_ts102941/blob/v1.4.1/EtsiTs102941MessagesIt	
	ss-OptionalPrivacy.asn	
SHA-256 hash		

NOTE: The EtsiTs102941DataContent is extended to add the additional option to support the TLM Link Certificate message defined in clause 6.4. Other additional choices are NULL.

A.2.5 Enrolment and authorization data types

A.2.5.1 Enrolment

The ASN.1 module EtsiTs102941TypesEnrolment is identified by the Object Identifier {itu-t(0) identified-organization(4) etsi(0) itsDomain(5) wg5(5) ts(102941) enrolment(4) version3(3)}. The module can be downloaded as a file as indicated in table A.5. The associated SHA-256 cryptographic hash digest of the referenced file offers a means to verify the integrity of that file.

Table A.5: EtsiTs102941TypesEnrolment ASN.1 module information

Module name	EtsiTs102941TypesEnrolment	
OID	{ itu-t(0) identified-organization(4) etsi(0) itsDomain(5)	
	wg5(5) ts(102941) enrolment(4) version3(3)}	
Link	https://forge.etsi.org/rep/ITS/asn1/pki_ts102941/blob/v1.4.1/EtsiTs102941TypesEnrol	
	ment.asn	
SHA-256 hash		

A.2.5.2 Authorization

The ASN.1 module EtsiTs102941TypesAuthorization is identified by the Object Identifier {itu-t(0) identified-organization(4) etsi(0) itsDomain(5) wg5(5) ts(102941) authorization(5) version3(3)}. The module can be downloaded as a file as indicated in table A.6. The associated SHA-256 cryptographic hash digest of the referenced file offers a means to verify the integrity of that file.

Table A.6: EtsiTs102941TypesAuthorization ASN.1 module information

Module name	EtsiTs102941TypesAuthorization	
OID	{ itu-t(0) identified-organization(4) etsi(0) itsDomain(5)	
	<pre>wg5(5) ts(102941) authorization(5) version3(3)}</pre>	
Link	https://forge.etsi.org/rep/ITS/asn1/pki_ts102941/blob/v1.4.1/EtsiTs102941TypesAuth	
	<u>orization.asn</u>	
SHA-256 hash		

A.2.5.3 AuthorizationValidation

The ASN.1 module EtsiTs102941TypesAuthorizationValidation is identified by the Object Identifier {itu-t(0) identified-organization(4) etsi(0) itsDomain(5) wg5(5) ts(102941) authorization(5) version3(3)}. The module can be downloaded as a file as indicated in table A.7. The associated SHA-256 cryptographic hash digest of the referenced file offers a means to verify the integrity of that file.

Table A.7: EtsiTs102941TypesAuthorizationValidation ASN.1 module information

Module name	EtsiTs102941TypesAuthorizationValidation	
OID	{ itu-t(0) identified-organization(4) etsi(0) itsDomain(5)	
	wg5(5) ts(102941) authValidation(7) version3(3)}	
Link	https://forge.etsi.org/rep/ITS/asn1/pki_ts102941/blob/v1.4.1/EtsiTs102941TypesAuth	
	orizationValidation.asn	
SHA-256 hash		

A.2.6 Offline message structures

The ASN.1 module EtsiTs102941TypesCaManagement is identified by the Object Identifier {itu-t(0) identified-organization(4) etsi(0) itsDomain(5) wg5(5) ts(102941) authorization(5) version3(3)}. The module can be downloaded as a file as indicated in table A.8. The associated SHA-256 cryptographic hash digest of the referenced file offers a means to verify the integrity of that file.

Table A.8: EtsiTs102941TypesCaManagement ASN.1 module information

Module name	EtsiTs102941TypesCaManagement	
OID	{ itu-t(0) identified-organization(4) etsi(0) itsDomain(5)	
	<pre>wg5(5) ts(102941) authValidation(7) version3(3)}</pre>	
Link	https://forge.etsi.org/rep/ITS/asn1/pki_ts102941/blob/v1.4.1/EtsiTs102941TypesCaM	
	anagement.asn	
SHA-256 hash		

A.2.7 Trust lists data types

The ASN.1 module EtsiTs102941TrustLists is identified by the Object Identifier {itu-t(0) identified-organization(4) etsi(0) itsDomain(5) wg5(5) ts(102941) trustLists(6)version3(3)}. The module can be downloaded as a file as indicated in table A.9. The associated SHA-256 cryptographic hash digest of the referenced file offers a means to verify the integrity of that file.

Table A.9: EtsiTs102941TrustLists ASN.1 module information

Module name	EtsiTs102941TrustLists	
OID	{ itu-t(0) identified-organization(4) etsi(0) itsDomain(5)	
	wg5(5) ts(102941) trustLists(6) version3(3)}	
Link	https://forge.etsi.org/rep/ITS/asn1/pki_ts102941/blob/v1.4.1/EtsiTs102941TrustLists.a	
	<u>sn</u>	
SHA-256 hash		

A.2.8 Link certificate message data types

The ASN.1 module EtsiTs102941TypesLinkCertificate is identified by the Object Identifier {itu-t(0) identified-organization(4) etsi(0) itsDomain(5) wg5(5) ts(102941) linkCertificate(9) version3(3)}. The module can be downloaded as a file as indicated in table A.10. The associated SHA-256 cryptographic hash digest of the referenced file offers a means to verify the integrity of that file.

Table A.10: EtsiTs102941TypesLinkCertificate ASN.1 module information

Module name	EtsiTs102941TypesLinkCertificate	
OID	{ itu-t(0) identified-organization(4) etsi(0) itsDomain(5)	
	<pre>wg5(5) ts(102941) linkCertificate(9)version3(3)}</pre>	
Link	https://forge.etsi.org/rep/ITS/asn1/pki_ts102941/blob/v1.4.1/EtsiTs102941TypesLink	
	<u>Certificate.asn</u>	
SHA-256 hash		

Annex B (normative): Service specific parameters (SSPs) definition

B.1 Overview

Service permissions are indicated by a pair of identifiers within a certificate, the ITS-AID and the SSP. The ITS-Application Identifier (ITS-AID) as given in ETSI TS 102 965 [19] indicates the overall type of permissions being granted.

The Service Specific Permissions (SSP) is a field that indicates specific sets of permissions within the overall permissions indicated by the ITS-AID. The originating ITS-S shall provide SSP information in its certificate for all generated signed messages.

The SSP information for Security Management messages is constructed in a common way, containing 1 or more octets depending of the actual service. For each octet, the Most Significant Bit (MSB) shall be the leftmost bit. The transmission order shall always be the MSB first.

The first octet shall control the SSP version and be interpreted in the following way:

0: No version, length 1 octet; the value shall only be used for testing purposes.

1: First version, SSP contains information as defined in the present document.

2 to 255: Reserved for future usage.

B.2 CTL SSPs definition

The interpretation of the CTL SSP octet scheme is defined as depicted in Figure B.1.

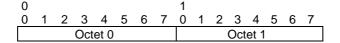


Figure B.1: The CTL SSP schema

The SSP for the CTL service shall be of 2 octets length, corresponding to the scheme defined in Table B.1.

Table B.1: Octet Scheme for CTL SSPs

Octet #	Description	
0	SSP version control	
1	Service-specific parameters	

The service specific parameter bits shall be as defined in Table B.2.

Table B.2: CTL service-specific permissions

Bit position	Permission	Bit Value
0 (80h)	The certificate can be used to sign CTL containing	0: certificate not allowed to sign
	the TLM entries	1: certificate allowed to sign
	The certificate can be used to sign TLM Link	
	certificates messages.	
1 (40h)	The certificate can be used to sign CTL containing	0: certificate not allowed to sign
	the Root CA entries	1: certificate allowed to sign
2 (20h)	The certificate can be used to sign CTL containing	0: certificate not allowed to sign
	the EA entries	1: certificate allowed to sign
	The certificate can be used to sign root CA link certificates messages.	-
3 (10h)	The certificate can be used to sign CTL containing	0: certificate not allowed to sign
(101.)	the AA entries	1: certificate allowed to sign
	The certificate can be used to sign root CA link	j ,
	certificates messages.	
4 (08h)	The certificate can be used to sign CTL containing	0: certificate not allowed to sign
	the DC entries	1: certificate allowed to sign
5 to 7	unused	

To sign a RCA link certificate message, a Root CA certificate shall contain CTL Service ITS-AID $(0x02\ 70\ /\ decimal\ 624)$ with one of the associated SSPs bits at position 2 (20h) or position 3 (10h) set to 1. The receiver shall enforce an OR condition on these two bits position 2-3 to accept RCA link cert messages.

According to clauses 6.3.1 and 6.3.2 of the present document, only combinations of SSPs defined in the Table B.3 shall be allowed.

Table B.3: Allowed combinations of CTL SSPs

CTL type	Allowed CTL entries	Value
TLM CTL (ECTL)	 TLM certificate entries; 	C8h
	 Root CA entries; 	
	 DC entry (for CPOC and Root CA DC 	
	access points).	
RootCA CTL	 EA entries; 	38h
	 AA entries; 	
	 Root CA_DC access point entries. 	

B.3 CRL SSPs definition

The interpretation of the CRL SSP octet scheme is defined as depicted in Figure B.2.

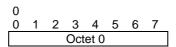


Figure B.2: The CRL SSP schema

The SSP for the CTL service shall be of 1 octet length, containing the SSP version control only.

B.4 Certificate request messages SSPs definition

The interpretation of the Certificate Request SSP octet scheme is defined as depicted in Figure B.3.

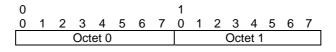


Figure B.3: The Security Management SSP schema

The SSP for the Security Management service shall be of 2 octets length, corresponding to the scheme defined in Table B.4.

Table B.4: Octet Scheme for Security Management SSPs

Octet #	Description
0	SSP version control
1	Service-specific parameters

The service specific parameter shall be as defined in Table B.5.

Table B.5: Security Management service-specific permissions

Bit position	Permission	Bit Value
0 (80h)	The certificate can be used to sign the Enrolment	0: certificate not allowed to sign
	Request messages	1: certificate allowed to sign
1 (40h)	The certificate can be used to sign the	0: certificate not allowed to sign
	Authorization Request messages	1: certificate allowed to sign
2 (20h)	The certificate can be used to sign the	0: certificate not allowed to sign
	AuthorizationValidation Request messages	1: certificate allowed to sign
3 (10h)	The certificate can be used to sign the	0: certificate not allowed to sign
	Authorization Response messages	1: certificate allowed to sign
4 (08h)	The certificate can be used to sign the	0: certificate not allowed to sign
	Authorization Validation Response messages	1: certificate allowed to sign
5 (04h)	The certificate can be used to sign the Enrolment	0: certificate not allowed to sign
	Response messages	1: certificate allowed to sign
6 (02h)	The certificate can be used to sign the CA	0: certificate not allowed to sign
	Certificate Request messages	1: certificate allowed to sign
7 (01h)	Unused	

B.5 Security Management certificate permissions

The overall allowance of certificate permissions for Security Management purpose is defined in Table B.6.

Table B.6: SM_PDU certificate permissions

	CTL SSP					Secured Certificate Request SSP								
ITS Entity	Certificat e	TLM entry (bit 0)	RootCA entry (bit 1)	EA entry (bit 2)	AA entry (bit 3)	DC entry (bit 4)	CRL	Enr Req (bit 0)	Auth Req (bit 1)	Auth Valid Req (bit 2)	Auth Resp (bit 3)	Auth Valid Resp (bit 4)	Enr Resp (bit 5)	CA Cert Req (bit 6)
TLM	TLM	Α	Α	-	-	Α	-	-	-	-	-	-	-	-
RootCA	Root	-	-	Α	Α	Α	Α	ı	ı	ı	I	ı	ı	ı
EA	EA	-	-	-	-	-	-	ı	ı	-	-	Α	Α	Α
AA	AA	-	-	-	-	-	-	-	-	Α	Α	-	-	Α
ITC C	EC	-	-	-	-	-	-	Α	Α	-	-	-	-	-
ITS-S	AT	-	-	-	-	-	-	-	-	-	-	-	-	-

A Certificate may contain correspondent application permission.

All issuing permissions, described in Table B.6, shall be included in the certIssuePermissions field of the certificate with EndEntityType equal to 'app', permitting to include these permissions into the appPermissions field of subordinated certificates.

Certificate may contain correspondent certificate issuing permission.

Certificate shall not contain correspondent permission.

Annex C (informative):

Communication profiles for security credential provisioning services (EC request, AT request)

C.0 General

All the messages exchanged are sent as HTTP POST requests. HTTP/1.1 is used.

Parameters for the POST requests and responses are described in the tables below containing the corresponding messages descriptions.

Table C.1: Enrolment Credential Request

POST http://<ea_access_point>

Inputs:

- Content-type: application/x-its-request
- Content: binary encoded EnrolmentRequestMessage object

Outputs:

- Content-type: application/x-its-response
- Content: binary encoded EnrolmentResponseMessage object

Table C.2: Request Authorization Ticket (AT)

POST http://<aa_access_point>

Inputs:

- Content-type: application/x-its-request
- Content: binary encoded AuthorizationRequestMessage object

Outputs:

- Content-type: application/x-its-response
- Content: binary encoded AuthorizationResponseMessage object

Table C.3: Request Authorization Ticket (AT) with PoP

POST http://<aa_access_point>

Inputs:

- Content-type: application/x-its-request
- Content: binary encoded AuthorizationRequestMessageWithPop object

Outputs:

- Content-type: application/x-its-response
- Content: binary encoded AuthorizationResponseMessage object

Table C.4: Validate Authorization Ticket (AT) request

POST http://<ea_access_point>

Inputs:

• Content-type: application/x-its-request

• Content: binary encoded AuthorizationValidationRequestMessage object

Outputs:

• Content-type: application/x-its-response

• Content: binary encoded AuthorizationValidationResponseMessage object

C.1 Communication profiles description

This annex follows the CVRIA approach ([i.14]) for the specification of the layered sets of communications protocols that are required to support communications between the ITS-S and other ITS stations and PKI authorities.

Figure C.1, Figure C.2, Figure C.3 and Figure C.4 specify the communication protocols of the requesting ITS-S for different communication media (cellular networks or ITS G5 access network).

Figure C.1 specifies the communication protocols that should be used between the ITS-S and the PKI authorities when a cellular network connection is used. It shows the mapping to ITS-S Communication layers such as specified in ETSI EN 302 665 [2]. This figure specifies the reference points S_2 and S_3 in the model of Figure 10.

	S commu rchitectu	nications re	Requesting ITS-S				
	Security	ITS Applications	ITS-S Certificate Reloading application				
ment		Security Management	Enrolment Credential / Authorization Ticket Request ASN.1 OER				
Management		Secur	Facilities	нттр			
						Noticeding 9 Transport	ТСР
			Networking & Transport	IPv6			
		Access	Cellular (2G/3G/LTE)				

Figure C.1: Communication protocols between Requesting ITS-S and PKI authorities using cellular networks

Figure C.2, Figure C.3 and Figure C.4 depict the possible communication stacks of the requesting ITS-S when communication is based on ITS G5 media. These figures specify alternative communication profiles available on ITS G5 and the required security services that should be applied for message authentication. These figures specify the reference points S_1 between the requesting ITS-S and the Relaying ITS-S or the ITS-S Roadside Gateway shown in Figure 11.

		munications cture	Reques	ting ITS-S									
		ITS Applications											
Management	urity	Facilities	Enrolment Credential / Authorization Ticket Request ASN.1 OER HTTP										
Иапад	noes	Security	Secu	Secu	Secu	Secu	Secu	Secu	Secu	Seci		ТСР	Security ETSI TS 103 097
2			IPv6	Generic profile									
			Networking & Transport	GN6ASL									
			GeoNetworkin g										
				GUC or GBC	:								
		Access	ITS G5 (IEEE 802.11p)										
			ITS G5A/G5B										

Figure C.2: Communication protocols of the Requesting ITS-S Vehicle and ITS-S Roadside Gateway using Ipv6 over GeoNetworking

NOTE 1: With respect to Figure C.2, the protocol layers include GN6ASL as specified in ETSI EN 302 636-6-1 [16] and the Ipv6 (and mobility extensions as defined in ISO 21210 [i.15]).

NOTE 2: Security management services may use any service channel (SCH) available in the ITS G5A, except the CCH channel reserved for safety messages or other supplementary ITS channels when available (G5B, G5D).




Figure C.3: Communication protocols between Requesting ITS-S Vehicle and ITS-S Roadside Gateway using GN/BTP protocol

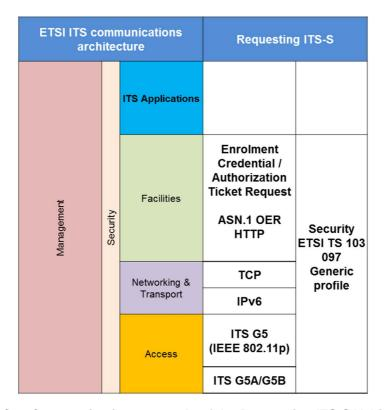


Figure C.4: Communication protocols of the Requesting ITS-S Vehicle and ITS-S Roadside Gateway using Ipv6 over G5

Figure C.5 specifies the communication path and the communication protocols used between the requesting ITS-S and the PKI when V2I communication is based on Ipv6 over GeoNetworking, for sending a service request to the CCMS, for instance requesting a EC (or AT) certificate to the EA (or AA).

Requesting ITS-S	ITS-S R Gateway			C-ITS Security Management System (EA or AA)
Enrolment Credential /				Enrolment Credential /
Authorization Ticket Request				Authorization Ticket Request
ASN.1 OER				ASN.1 OER
НТТР				НТТР
ТСР				ТСР
IPv6	IPv6			
GN6ASL	GN6ASL	IPv6	IP link to	. IPv6
GeoNetworking GUC or GBC	GeoNetworking GUC or GBC		EA or AA	
ITS G5 (IEEE 802.11p)	ITS G5 (IEEE 802.11p)	Access		Data Link layer
ITS G5	ITS G5			Physical Layer

Figure C.5: Communication path between requesting ITS-S and PKI authorities

Annex D (normative): Communication profiles for CTL and CRL

D.1 CTL request and response protocol

In order to obtain the CTL from a Distribution Centre, an ITS-S may contact the DC using an HTTP GET as specified in Table D.1 using the Certificate Identifier of its Root CA (HashedID8) or the Certificate Identifier of a trusted Root CA included in the ECTL.

Table D.1: Get CTL

GET http://dc_access_point/getctl/HashedId8/ctlSequence

The abs_path part of the HTTP request is built by taking the DC access point (from the CTL or from an ad-hoc

configuration), appending "/getctl/" and the uppercase hexadecimal representation of HashedId8, then appending the /ctlSequence if necessary.

Where the last part /ctlSequence may be missing.

If /ctlSequence is specified, the DC shall provide the deltaCTL of sequence ctlSequence issued by the entity identified by HashedId8.

If /ctlSequence is ABSENT, the DC shall provide the latest fullCTL issued by the entity identified by HashedId8.

Inputs:

No inputs

Outputs:

- Content-type: application/x-its-ctl
- Content: binary encoded CTL object issued by the entity identified by HashedId8

The format of CTL is described in clause A.2.7.

D.2 CRL request and response protocol

In order to obtain the CRL from a Distribution Centre, an ITS-S may contact the DC using an HTTP GET as specified in the Table D.2 using the Certificate Identifier of its Root CA (HashedID8) or the Certificate Identifier of a trusted Root CA included in the ECTL.

Table D.2: Get CRL

GET http://dc_access_point/getcrl/HashedId8

The abs_path part of the HTTP request is built by taking the DC access point (from the CTL or from an ad-hoc configuration), appending "/getcrl/", and the uppercase hexadecimal representation of HashedId8.

Inputs:

• No inputs

Outputs:

- Content-type: application/x-its-crl
- Content: binary encoded CRL object issued by the entity identified byHashedId8

The format of CRL is described in clause A.2.7.

D.3 Broadcast communication of CTL/CRL

This clause specifies the communication profile which may be used for transmitting the trust information list such as the CRL or CTL on ITS G5.

To provide a CTL/ CRL broadcasting service over G5, the RSU shall provide a proxy application which periodically transmits updated trust list information issued by the Distribution Centre. The Trust List message shall be sent in one-hop (SHB packets) using the GeoNetworking protocol specified in ETSI EN 302 636-4-1 [18].

The size of CRL/CTL messages to be transmitted should be small, using the CRL/DeltaCTL format structures as specified in clause A.2.3. No data segmentation/reassembling is provided in the lower or upper protocol layers depicted in Figure D.1.

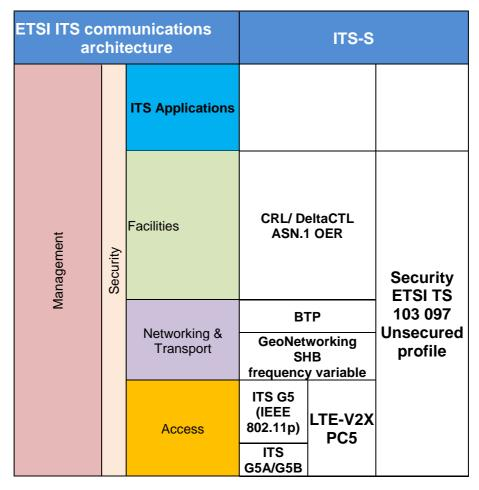


Figure D.1: Communication protocols for CRL/CTL transmission using GN/BTP SHB over ITS-G5 or LTE-V2X PC5

NOTE: As shown in figure D.1, this communication profile is agnostic from the network access layers.

The detailed requirements of the CRL/CTL broadcast protocol are specified in ETSI TS 103 601 [21], clause 5.4.

Annex E (normative):

Communication profiles for TLM Certificates, TLM Link Certificate Messages, ECTLs and delta ECTLs access

E.1 CPOC HOST URL Definition

In order to provide a machine-readable interface, the distribution of TLM certificates, TLM Link certificate messages, ECTLs and delta ECTLs shall be done via a defined HOST URL of the CPOC distribution centre.

NOTE 1: In the EU C-ITS Security Credential Management System (EU CCMS), the CPOC HOST URL is currently set to cpoc.jrc.ec.europa.eu [i.18].

Naming scheme and interpretation of TLM name

The TLM certificate profile specified in ETSI TS 103 097 [3], clause 7.2.5 requires that the CertificateId component of the ToBeSignedCertificate contains the TLM unique name of type string (UTF8String(SIZE(0..255))).

In the EU CCMS a mandatory naming scheme for TLM name in the CertificateID component is specified as well as a naming scheme and names meaning for Root CAs ([i.18]).

NOTE 2: In the EU CCMS, the naming scheme for TLM certificates is specified as follows allowing to be able to reflect different possible levels of its operating environment:

- the CertificateID in TLM Certificates consists of the pre-fix "EU-TLM" and an optional <TLM-ENVIRONMENT> component, combined with a separator ("_"): EU-TLM_<TLM-ENVIRONMENT>;
- the <TLM-ENVIRONMENT> post-fix is an optional component which is set by the TLM to create TLM certificates which are used to sign specific ECTLs for specific RCA certificate environments (in this case the same optional <RCA_ENVIRONMENT> field is set in the RCA CertificateID component of the TobesignedCertificate). If the post-fix is ABSENT, the regular operational TLM entity used to sign the ECTL.

The following clauses assume that the name for the "default TLM" (i.e. the regular operational TLM entity used for the operation of deployed C-ITS services) is specified and hence the ECTL issued by these TLM certificates is called "default ECTL".

E.2 Request of TLM certificate

GET http(s)://<HOST>/[<subpath>]/gettlmcertificate/[<HashedId8>]

The absolute path in the GET request shall be set to <host > [<subpath>] where the <host > is the URL of the CPOC Distribution Centre and [<subpath>] may optionally contain a defined value in order to enable the CPOC to provide different sets of TLM Certificates and ECTLs using this specific access point:

- Inputs:
 - < HOST>: The fixed hostname as described in clause E.1.
 - <subpath>: Optional as described above.
 - <HashedId8>: Optional: The HashedId8 of the requested TLM certificate. If omitted, the latest valid TLM certificate will be returned.
- Outputs:
 - Content-type: application/octet-stream.

- Content: The requested TLM certificate, COER-encoded of type EtsiTs103097Certificate.

If the <subpath> is omitted, the CPOC shall either return:

- the TLM Certificate used to sign ECTLs for RCA certificates where no specific RCA environment is set; or

NOTE: What is currently provided as such "default ECTL" in the EU CCMS is subject to decision of the CPA which instructs the CPOC accordingly.

- no file at all.

E.3 Request of TLM link certificate message

GET http(s)://<HOST>/[<subpath>]/gettlmlinkcertificate/[<HashedId8>]

- Inputs:
 - <HOST>: The fixed hostname as described in clause E.1.
 - <subpath>: Optional as described in clause E.2.
 - <HashedId8>: Optional: The HashedId8 of the TLM certificate to which the TLM link certificate message links to. If omitted, the link certificate message linking to the latest issued and valid TLM certificate ("current valid TLM Certificate") will be returned.
- Return value:
 - Content-type: application/octet-stream.
 - Content: The requested TLM link certificate message (as specified in clause 6.4).

If the <subpath> is omitted, the CPOC shall either return:

• the TLM link certificate message establishing the link to the specified TLM Certificate (through its certificate digest HashedId8) used to sign ECTLs for RCA certificates where no specific RCA environment is set; or

NOTE: What is currently provided as such "default ECTL" in the EU CCMS is subject to decision of the CPA which instructs the CPOC accordingly.

• no file at all.

E.4 Request of full ECTL

GET http(s)://<HOST>/[<subpath>]/getectl/HashedId8

- Inputs:
 - < HOST>: The fixed hostname as described in clause E.1.
 - <subpath>: Optional as described in clause E.2.
 - <HashedId8>: The HashedId8 of the signing TLM certificate which shall return the last ECTL signed by that TLM certificate.
- Outputs:
 - Content-type: application/octet-stream.
 - $\hbox{--} Content: The \ requested \ full \ ECTL, \ COER-encoded \ of \ type \ {\tt TlmCertificateTrustListMessage}.$

Even if the TLM has already re-keyed its TLM Certificate, the TLM shall continue to provide the last ECTL signed with the specific (old) TLM Certificate through the above GET command.

If the <subpath> is omitted, the CPOC shall either return:

the full ECTL containing RCA certificates where no specific RCA environment is set; or

NOTE: What is currently provided as such "default ECTL" in the EU CCMS is subject to decision of the CPA which instructs the CPOC accordingly.

• no file at all.

E.5 Request of delta ECTL

GET http(s)://<HOST>/[<subpath>]/getdeltaectl/<HashedId8>/[<EctlSequenceNumber>]

- Inputs:.
 - <HOST>: The fixed hostname as described in clause E.1.
 - <subpath>: Optional as described in clause E.2.
 - <HashedId8>: The HashedId8 of the signing TLM certificate.
 - <EctlSequenceNumber>: Optional: The sequence number of the requested delta ECTL. If omitted, the latest delta ECTL will be returned.
- Outputs:
 - Content-type: application/octet-stream.
 - Content: The requested delta ECTL, COER-encoded of type TlmCertificateTrustListMessage.

The EctlSequenceNumber of range [0...255] in (delta) ECTLs is reset to 0 with every new signing TLM certificate (i.e. with each TLM re-key and the first signing of a new ECTL making use of the new re-keyed TLM certificate). This is done in order to reduce the chance of overruns of EctlSequenceNumber during the lifetime of each used TLM certificate. In case the TLM has to sign more than 255 (delta) ECTLs during the validity period of a TLM certificate, the TLM shall re-key its TLM certificate before it reaches 255.

If the <subpath> is omitted, the CPOC shall either return:

• the delta ECTL containing RCA certificates where no specific RCA environment is set; or

NOTE: What is currently provided as such "default ECTL" in the EU CCMS is subject to decision of the CPA which instructs the CPOC accordingly.

no file at all.

Annex F (informative): Encryption of a message from a sender to a receiver

This annex describes cryptographic operations to be implemented to encrypt a message using mechanisms compliant with the present document. Message encryption is used for example to encrypt EC requests or AT requests.

The message is encrypted with a freshly generated symmetric key (AES-CCM key). Then, this symmetric key is encrypted with the public key of the receiver (using ECIES) and transmitted alongside the encrypted message.

Detailed description

Parameters

- Key Derivation Function (KDF). Here: KDF(S) = SHA256(S || counter).
- Symmetric encryption algorithm for ECIES. Here a XOR function is used $(E(m, k) = m \oplus k, E^{-1}(c, k) = c \oplus k)$. This should not be confused with AES-CCM which is used for message encryption.
- Message Authentication Code (MAC). Here: MAC (m, km) = HMAC (m, km).
- Elliptic curve parameters (p: curve prime, G: base point, q: base point order, O point at infinity).
- ||: concatenation.

Encryption

Input

m: Message of the sender.

Kr: Encryption public key of the receiver.

Output

C: Encryption of the message m with AES-CCM concatenated with CCM authentication tag.

V: ECIES ephemeral public key.

c: encryption of the AES-CCM key used to encrypt m.

t: ECIES authentication tag.

Algorithm

- 1) The sender encrypts the message with AES-CCM:
 - a) Sender generates a random AES key A (16 octets).
 - b) Sender chooses a random nonce n, 12 octets.
 - c) Sender encrypts the message m with AES-CCM mode using the key A and the nonce n. The output is the value C that consists of the encrypted message followed by the encrypted authentication value.
- 2) The sender encrypts the key A with ECIES:
 - a) Sender generates an ephemeral private key r in [1, q-1], and the associated public key V=r.G, 33 octets if compressed.
 - b) Sender derives a shared secret S from receiver encryption public key Kr: S = Px, where Px is the x-coordinate of the point P = r.Kr = (Px, Py). (verify that P != O, if not, back to previous step).
 - c) Sender then derives a set of keys ke and km with derivation algorithm: (ke || km)=KDF(S), ke is 16 octets long, km is 32 octets long.

- d) Sender encrypts the AES key: c=E(A, ke), c is 16 octets long.
- e) Sender produces a tag on the encrypted message: t=MAC(c, km), t is 16 octets long.
- 3) Sender transmits to the receiver a message containing:
 - The identifier for the recipient's certificate (cert_id), 8 octets.
 - The encrypted message C.
 - The encryption parameters (algorithm identifier aes_128_ccm, nonce n), 13 octets.
 - The ephemeral public key (V).
 - The encrypted key (c) with the associated tag (t).

Decryption

Input

kr: Private key of the receiver.

n: Nonce used for AES-CCM.

C: Output of the AES-CCM encryption: encrypted message || CCM tag.

V: ECIES ephemeral public key.

c: encryption of the AES-CCM key used to encrypt m.

t: ECIES authentication tag.

Output

m: Message of the sender or *failed* if any of the checks fails.

Algorithm

- 1) ECIES decryption to get the AES-CCM key A:
 - a) Receiver derives a shared secret S=Px, with (Px, Py)=kr.V or outputs failed if s.V = O.
 - b) Receiver derives the keys (ke | km)=KDF(S).
 - c) Receiver checks that the tag t=MAC(c, km), if not, receiver outputs failed.
 - d) Receiver decrypts the key $A = E^{-1}(c, ke) = c \oplus ke$.
- 2) AES-CCM decryption and verification of the message:
 - a) Receiver decrypts the encrypted message part of C using AES-CCM with the key A.
 - b) Receiver checks the validity of the authentication tag computed on the plaintext, if it is not valid, receiver outputs *failed*.

NOTE: It is important that the nonce of CCM should be carefully chosen to never be used more than once for a given key.

To avoid timing attacks, the output of decryption should be given after performing all the computations even if it outputs failed.

Annex G (informative): Bibliography

- 26th International Conference on Computer Communication and Networks (ICCCN), July 2017: "Securing PKI Requests for C-ITS Systems", JP. Monteuuis, Badis Hammi, Eduardo Sallés, Houda Labiod, Rémi Blancher, Erwan Abalea, Brigitte Lonc.
- ISE Project (SystemX): "PKI system requirements specification, v1.1", (PUBLIC); March 2015.
- ISE Project (SystemX): "PKI architecture and technical specifications, v1.1", (PUBLIC), July 2015.
- SCOOP@F technical specifications Release 2: Deliverable 2.4.4.6: "PKI architecture and technical specifications", May 2016.

NOTE: Available at http://www.scoop.developpement-durable.gouv.fr/en/technical-specifications-a22.html.

Annex H (informative): Change history

Date	Version	Information about changes			
June 2012	1.1.1	First version of the TS			
April 2018	1.2.1	Revised to add new roles in Security architecture and align to ETSI TS 103 097 ASN.1 format			
January 2019	1.2.2	Revised to add corrections and clarifications provided for the ETSI ITS CMS6 - Security plugtest			
February 2019	1.3.1	Ready for publication			
June 2020	1.3.2	Revised to add following CRs: CR #0001 (Allowing of DC entries in the ECTL), CR #0002 (Add definitions of CTL and CRL update fields), CR #0003 (Add a specification of Link Certificates as ETSI TS 102 941 messages for RCAs and TLM), CR #0004 (typo error in AuthorizationValidationResponse clause).			
July 2020	1.3.3	Completed the EtsiTs102941TypesLinkCertificate module in A.2.8. The following CRs are implemented: CR TS 102 941#0005: Move newly defined TS103097 data types from ETSI TS 102 941 to ETSI TS 103 097. All the CRs are available at the following link: https://docbox.etsi.org/ITS/Open/CRs .			
October 2020	1.3.4	 The following CRs are integrated: CR TS 102 941#0006: Replace RCA link certificate by successorTo to provide linkage information in the RootCaEntry entry of the ECTL. Replace TLM link certificate by successorTo to provide linkage information in the TlmEntry entry of the ECTL. CR TS 102 941#0007: Specify the CPOC distribution protocol for TLM certificates, TLM link certificates, ECTL and DeltaECTL. CR TS 102 941#0008: Align the figure D.1 of Annex D.3 with the corresponding figure in ETSI TS 103 601 V1.1.1 (CPS_003) and add a reference to the protocol specification in ETSI TS 103 601. All the CRs are available at the following link: https://docbox.etsi.org/ITS/Open/CRs. 			
November 2020	1.3.5	Replace modules' ASN.1 code by the corresponding reference to the ETSI forge in clause A.2			

History

Document history				
V1.1.1	June 2012	Publication		
V1.2.1	May 2018	Publication		
V1.3.1	February 2019	Publication		
V1.4.1	January 2021	Publication		