ETSI TS 102 371 V3.2.1 (2016-05)



Digital Audio Broadcasting (DAB); Digital Radio Mondiale (DRM); Transportation and Binary Encoding Specification for Service and Programme Information (SPI)



Reference RTS/JTC-DAB-77

Keywords audio, broadcasting, DAB, digital, DRM, EPG

ETSI

650 Route des Lucioles F-06921 Sophia Antipolis Cedex - FRANCE

Tel.: +33 4 92 94 42 00 Fax: +33 4 93 65 47 16

Siret Nº 348 623 562 00017 - NAF 742 C Association à but non lucratif enregistrée à la Sous-Préfecture de Grasse (06) N° 7803/88

Important notice

The present document can be downloaded from: http://www.etsi.org/standards-search

The present document may be made available in electronic versions and/or in print. The content of any electronic and/or print versions of the present document shall not be modified without the prior written authorization of ETSI. In case of any existing or perceived difference in contents between such versions and/or in print, the only prevailing document is the print of the Portable Document Format (PDF) version kept on a specific network drive within ETSI Secretariat.

Users of the present document should be aware that the document may be subject to revision or change of status. Information on the current status of this and other ETSI documents is available at https://portal.etsi.org/TB/ETSIDeliverableStatus.aspx

If you find errors in the present document, please send your comment to one of the following services: https://portal.etsi.org/People/CommiteeSupportStaff.aspx

Copyright Notification

No part may be reproduced or utilized in any form or by any means, electronic or mechanical, including photocopying and microfilm except as authorized by written permission of ETSI. The content of the PDF version shall not be modified without the written authorization of ETSI. The copyright and the foregoing restriction extend to reproduction in all media.

> © European Telecommunications Standards Institute 2016. © European Broadcasting Union 2016. All rights reserved.

DECT[™], PLUGTESTS[™], UMTS[™] and the ETSI logo are Trade Marks of ETSI registered for the benefit of its Members. 3GPP[™] and LTE[™] are Trade Marks of ETSI registered for the benefit of its Members and of the 3GPP Organizational Partners. GSM® and the GSM looo are Trade Marks registered and owned by the GSM Association.

Contents

Intelle	ectual Property Rights	6
Forew	word	6
Moda	al verbs terminology	6
Introd	duction	6
1	Scope	8
2	References	8
2.1	Normative references	
2.2	Informative references	
2	Definitions and abbreviations	0
3 3.1	Definitions and abbreviations	
3.2	Abbreviations	
5.2		
4	Encoding	
4.0	Introduction	
4.1	Syntax specification	
4.2	Binary objects Elements	
4.3 4.3.0	General	
4.3.1	Top-level elements	
4.4	Attributes	
4.4.0	General	
4.4.1	Default attributes	
4.5	CDATA and strings	
4.5.0	General	
4.5.1	Character encoding	
4.6	Enumerated data values	
4.7	Common data types	
4.7.0	Introduction	
4.7.1	CRID type	
4.7.2 4.7.3	Short CRID type	
4.7.3	MIME typetimePoint type	
4.7.5	Duration type	
4.7.6	bearerURI type	
4.7.6.0		
4.7.6.1		
4.7.6.2	2 drm: domain	
4.7.6.3	3 http://domain	
4.7.7	georss:doubleList type	16
4.8	Miscellaneous fields	
4.8.1	xml:lang	
4.8.2	index	
4.8.3	version	
4.8.4 4.8.5	numOfItems width and height	
4.8.3 4.9	Token table element	
4.9	General	
4.9.1	Tokens	
4.10	Void	
4.11	Default language	
4.12	Genre element	
4.13	location element	19
4.14	onDemand element	
4.15	bearer element	
4.16	serviceScope element	

4.17	serviceInformation element	
4.17.0		
4.17.1	8	
4.18	Unencoded elements	20
5	Profiling	20
5.1	Profiles	
5.1.0	Introduction	
5.1.1	Basic profile	
5.1.2	Advanced profile	
5.2	Fragmentation of the profile data into objects	
5.2.0 5.2.1	Introduction Service Information (SI)	
5.2.1 5.2.2	Programme Information (PI)	
5.2.2	Group Information (GI)	
5.3	Scheme to combine the profile data	
5.4	Attributes required for merging	
5.4.0	Introduction	
5.4.1	Service Information	22
5.4.2	Programme Information	
5.4.3	Group Information	22
6	Transportation	23
6.1	Transport mechanism	
6.2	Maximum object size	
6.3	Maximum channel size	
6.4	MOT parameters	
6.4.0	General	
6.4.1	MOT header core	
6.4.2	ProfileSubset	
6.4.3	ContentName	
6.4.4	CompressionType	
6.4.5 6.4.6	CAInfo ScopeStart	
6.4.7	ScopeEnd	
6.4.8	ScopeID	
6.5	Transportation of other objects	
7		
7 7.1	Signalling DAB	
7.1.1	FIG 0/13 (application type) signalling	
7.1.2	FIG0/9 and FIG 0/10 (Reference time) signalling	
7.2	DRM.	
7.2.1	Data entity type 5 (data application) signalling	
7.2.2	Data entity type 8 (reference time) signalling	
7.2.3	FAC data application signalling	27
		20
Anne	x A (normative): Profiling tables	
A.1	Elements and attributes that are transmitted in the "Basic" profile	
A.1.0	General	
A.1.1	Service Information (SI)	
A.1.2	Programme Information (PI)	
A.1.3	Group Information (GI)	
A.2	Elements and attributes that are transmitted in the "Advanced" profile	30
Anne	x B (informative): Profiling examples	31
B.1	Profiling/fragmenting example 1	31
B.2	Profiling/fragmenting example 2	
Anne	x C (informative): Binary encoding example	34

5

Intellectual Property Rights

IPRs essential or potentially essential to the present document may have been declared to ETSI. The information pertaining to these essential IPRs, if any, is publicly available for **ETSI members and non-members**, and can be found in ETSI SR 000 314: "Intellectual Property Rights (IPRs); Essential, or potentially Essential, IPRs notified to ETSI in respect of ETSI standards", which is available from the ETSI Secretariat. Latest updates are available on the ETSI Web server (https://ipr.etsi.org/).

6

Pursuant to the ETSI IPR Policy, no investigation, including IPR searches, has been carried out by ETSI. No guarantee can be given as to the existence of other IPRs not referenced in ETSI SR 000 314 (or the updates on the ETSI Web server) which are, or may be, or may become, essential to the present document.

Foreword

This Technical Specification (TS) has been produced by Joint Technical Committee (JTC) Broadcast of the European Broadcasting Union (EBU), Comité Européen de Normalisation ELECtrotechnique (CENELEC) and the European Telecommunications Standards Institute (ETSI).

NOTE 1: The EBU/ETSI JTC Broadcast was established in 1990 to co-ordinate the drafting of standards in the specific field of broadcasting and related fields. Since 1995 the JTC Broadcast became a tripartite body by including in the Memorandum of Understanding also CENELEC, which is responsible for the standardization of radio and television receivers. The EBU is a professional association of broadcasting organizations whose work includes the co-ordination of its members' activities in the technical, legal, programme-making and programme-exchange domains. The EBU has active members in about 60 countries in the European broadcasting area; its headquarters is in Geneva.

European Broadcasting Union CH-1218 GRAND SACONNEX (Geneva) Switzerland Tel: +41 22 717 21 11 Fax: +41 22 717 24 81

The Eureka Project 147 was established in 1987, with funding from the European Commission, to develop a system for the broadcasting of audio and data to fixed, portable or mobile receivers. Their work resulted in the publication of European Standard, ETSI EN 300 401 [3], for DAB (see note 2) which now has worldwide acceptance.

NOTE 2: DAB is a registered trademark owned by one of the Eureka Project 147 partners.

The DAB family of standards is supported by World DAB, an organization with members drawn from broadcasting organizations and telecommunication providers together with companies from the professional and consumer electronics industry.

Modal verbs terminology

In the present document "shall", "shall not", "should", "should not", "may", "need not", "will", "will not", "can" and "cannot" are to be interpreted as described in clause 3.2 of the ETSI Drafting Rules (Verbal forms for the expression of provisions).

"must" and "must not" are NOT allowed in ETSI deliverables except when used in direct citation.

Introduction

The present document defines how the SPI data will be transported, compressed and profiled such that a good user experience can be achieved using limited broadcast capacity. Using a combination of SPI profiles it is possible that a range of features could be supported in devices, including:

- Navigation and selection of services and programmes.
- The display of schedules at varying levels of detail for programmes from a range of services.

- The display of schedules, with programmes and events ordered into particular groups.
- Searching through current, future and past programme listings, including on-demand content (Filecast).
- Timed recording of individual programmes, or of groups of programmes and themed or similar programming.

The present document is compatible with the hybrid digital radio SPI, ETSI TS 102 818 (V3.1.1 or later) [1].

1 Scope

The present document defines how the XML schema data model for Service and Programme Information (SPI) (ETSI TS 102 818 [1]) should be compressed, profiled and broadcast. Within the present document the term "DAB" is used to refer to the Digital Audio Broadcasting standard (ETSI EN 300 401 [3]) and "DRM" is used to refer to the Digital Radio Mondiale standard (ETSI ES 201 980 [6]).

In respect to previous versions of the present document, hybrid radio provisions have been added to allow a seamless experience for users when consuming radio services delivered by digital radio broadcasting systems (DAB, DRM) or IP or a combination of both. The use of the present document allows content to be created once by the service provider for delivery by both mechanisms and allows manufacturers to implement devices with many common elements.

2 References

2.1 Normative references

References are either specific (identified by date of publication and/or edition number or version number) or non-specific. For specific references, only the cited version applies. For non-specific references, the latest version of the referenced document (including any amendments) applies.

Referenced documents which are not found to be publicly available in the expected location might be found at http://docbox.etsi.org/Reference.

NOTE: While any hyperlinks included in this clause were valid at the time of publication, ETSI cannot guarantee their long term validity.

The following referenced documents are necessary for the application of the present document.

[1]	ETSI TS 102 818 (V3.1.1 or later): "Hybrid Digital Radio (DAB, DRM, RadioDNS); XML Specification for Service and Programme Information (SPI)".
[2]	ETSI EN 301 234: "Digital Audio Broadcasting (DAB); Multimedia Object Transfer (MOT) Protocol".
[3]	ETSI EN 300 401: "Radio broadcasting systems; Digital Audio Broadcasting (DAB) to mobile, portable and fixed receivers".
[4]	ISO/IEC 10646: "Information technology - Universal Coded Character Set (UCS)".
[5]	ETSI TS 101 756: "Digital Audio Broadcasting (DAB); Registered Tables".
[6]	ETSI ES 201 980: "Digital Radio Mondiale (DRM); System specification".
[7]	ETSI TS 101 968: "Digital Radio Mondiale (DRM); Data applications directory".
2.2	Informative references
References a	re either specific (identified by date of publication and/or edition number or version number) or

References are either specific (identified by date of publication and/or edition number or version number) or non-specific. For specific references, only the cited version applies. For non-specific references, the latest version of the referenced document (including any amendments) applies.

NOTE: While any hyperlinks included in this clause were valid at the time of publication, ETSI cannot guarantee their long term validity.

The following referenced documents are not necessary for the application of the present document but they assist the user with regard to a particular subject area.

- [i.1] ETSI TS 102 371 (V1.3.1): "Digital Audio Broadcasting (DAB); Digital Radio Mondiale (DRM); Transportation and Binary Encoding Specification for Electronic Programme Guide (EPG)".
- [i.2] ETSI TS 102 818 (V1.5.1): "Digital Audio Broadcasting (DAB); Digital Radio Mondiale (DRM); XML Specification for Electronic Programme Guide (EPG)".

[i.3] ETSI TS 103 177: "Digital Audio Broadcasting (DAB); Filecasting; User application specification".

9

3 Definitions and abbreviations

3.1 Definitions

For the purposes of the present document, the following terms and definitions apply:

delivery system: broadcast system, either DAB or DRM, used to deliver the SPI service

Ensemble Identifier (EId): unique 16-bit code, allocated to a DAB ensemble and intended to allow unambiguous worldwide identification of that ensemble

entity reference: group of characters used in text strings as a substitute for a single specific character, e.g. & amp

filecast channel: data service component containing media files according to ETSI TS 103 177 [i.3]

Programme Associated Data (PAD): information that is related to the audio data in terms of contents and synchronization

service: "radio station" such as BBC Radio 4 or Heart

Service Identifier (SId): 16-bit, 24-bit or 32-bit code used to identify a particular service

3.2 Abbreviations

For the purposes of the present document, the following abbreviations apply:

СА	Conditional Access
CDATA	Character DATA
CRID	Content Reference ID
CS	Classification Scheme
DAB	Digital Audio Broadcasting
DRM	Digital Radio Mondiale
ECC	Extended Country Code
EId	Ensemble Identifier
EPG	Electronic Programme Guide
FAC	Fast Access Channel
FIG	Fast Information Group
GCC	Global Country Code
GI	Group Information
GZIP	GnuZIP
IP	Internet Protocol
ISO	International Organization for Standardization
LTO	Local Time Offset
MIME	Multipurpose Internet Mail Extensions
MJD	Modified Julian Date
MOT	Multimedia Object Transfer
PAD	Programme Associated Data
PI	Programme Information
Rfa	Reserved for future addition
Rfu	Reserved for future use
SCIdS	Service Component Identifier within the Service
SDC	Service Description Channel
SI	Service Information
SId	Service Identifier
SPI	Service and Programme Information
UA	User Application
UTC	Co-ordinated Universal Time
UTF	Unicode Transformation Format
XML	eXtensible Markup Language

X-PAD eXtended - Programme Associated Data

4 Encoding

4.0 Introduction

The present document provides a method to encode raw SPI XML data, generated as per the hybrid radio SPI XML specification ETSI TS 102 818 [1], into a compact binary format to be broadcast using the MOT protocol [2] using the DAB [3] or DRM [4] systems.

The hybrid SPI XML contains elements and attributes that are not relevant for broadcast use and consequently these are not binary encoded. Similarly, it also represents the data in a slightly modified form to the former broadcast only version ETSI TS 102 818 [i.2], and in order to generate backwards compatible binary that permits devices equipped with an EPG decoder based on the former broadcast only version of the present document ETSI TS 102 371 [i.1], to continue to decode correctly, some additional steps are required to generate the binary.

In the present document the term "delivery system" is used to indicate whether the SPI service is delivered over DAB or DRM. This parameter is used in the encoding of several elements and attributes, but is not itself encoded. Therefore, decoders need to know which system delivered the binary data in order to correctly decode it.

The binary encoding described here uses a tag-length-value encoding. Each element or attribute is encoded using a unique tag value, a length value (indicating the length of the data contained within this element or attribute) and the actual data value(s). This enables devices to easily skip elements that are not wanted or were undefined.

Tag Length Value Tag Length

Figure 1: Tag-length-value encoding scheme

XML elements are all encoded in these binary structures as described in clause 4.2. Attributes are coded in a similar way (see clause 4.4). The hierarchical nature of the SPI XML is generally preserved in these binary structures, but the structure is not necessarily identical. Various common data types have been assigned efficient binary encodings as described in clause 4.7. For an example of a binary encoded XML object, see annex C.

Note that although the length of certain data types can be worked out from their encoding, there shall still be a length field in the attribute encoding (see clause 4.4).

4.1 Syntax specification

The specifications of syntax that appear in the present document are written using a form of pseudo-code that is similar to the procedural language "C"; this provides for easy specification of loops and conditional data structures. Within these specifications, the type of individual data fields is expressed using the mnemonics given in table 1.

Table 1: Data type	e mnemonics for	r syntax specificatio	n
--------------------	-----------------	-----------------------	---

Mnemonic	Description
Uimsbf	Unsigned integer, most significant bit first

4.2 Binary objects

The basic binary objects defined by the present document are defined in table 2. Each binary object carries a single top level element and shall be carried within a single MOT object.

Table 2: Structure of a binary object

Syntax	Size	Туре
<pre>binary_object() {</pre>		
top_level_element()		
}		

top_level_element: A top level element as defined in clause 4.3.1.

4.3 Elements

4.3.0 General

All elements use basically the same encoding, as defined here.

Table 3:	Structure	of an	element
----------	-----------	-------	---------

Syntax	Size	Туре
element() {		
element_tag	8 bits	uimsbf
element_length	8 bits	uimsbf
<pre>if (element_length == 0xFE) {</pre>		
extended_element_length	16 bits	uimsbf
}		
<pre>if (element_length == 0xFF) {</pre>		
extended_element_length	24 bits	uimsbf
}		
<pre>for (i=0; i<element_length extended_element_length;="" i++)="" or="" pre="" {<=""></element_length></pre>		
element_data_byte	8 bits	uimsbf
}		
}		

element_tag: This byte identifies the element. The tag uniquely identifies the element - i.e. there is a one to one mapping between a tag and an element. If new elements are required in the future then they will use new tag values. The possible values are defined in annex D. Elements with tags that are not defined here are reserved for future use; the tags and their associated content shall not be processed by devices.

element_length: This field indicates the number of data bytes contained in this element, i.e. the number of bytes that follow the length byte up to the end of the element. The range of this is 0×00 to $0 \times FD$ (i.e. 0 to 253). If this value is either $0 \times FE$ or $0 \times FF$ then the additional *extended_element_length* field defines the element length.

extended_element_length: When used, this field indicates the number of data bytes contained in this element, i.e. the number of bytes that follow the last extended length byte up to the end of the element.

element_data_byte: These bytes contain the element's attributes, CDATA (i.e. string data) and child elements. They shall be encoded in the following order:

- 1) Attributes.
- 2) Child elements.
- 3) CDATA content (including special codings, see clause 4.5).

4.3.1 Top-level elements

There are two top-level elements defined in the present document; *epg* and *serviceInformation*. A top-level element shall be carried within a binary object (see clause 4.2) and it shall be the only element (apart from its nested children) in that object. The possible values of the *element_tag* for top-level elements are defined in table 4. Top-level elements with tags that are not defined here are reserved for future use; these tags and their associated content shall not be processed by devices.

Table 4:	Top-level	element	tags
----------	------------------	---------	------

Element	Tag
epg	0x02
serviceInformation	0x03

As well as the appropriate elements defined by the SPI XML specification the top-level elements may also, optionally, contain a string token table (see clause 4.9) and a default language (see clause 4.11). If present, these elements shall be the first elements to occur in the top-level element after the attributes.

A top-level element is encoded in the same way as a normal element (see clause 4.3) with the exception that the *element_data_bytes* shall be encoded in the following order:

12

- 1) Attributes.
- 2) String token table (if present).
- 3) Default language (if present).
- 4) Child elements.
- 5) CDATA content.

4.4 Attributes

4.4.0 General

All attributes use basically the same encoding, as defined here.

Table 5:	Structure	of an	attribute
----------	-----------	-------	-----------

Syntax	Size	Туре
attribute() {		
attribute_tag	8 bits	uimsbf
attribute_length	8 bits	uimsbf
if (attribute_length == 0xFE) {		
extended_attribute_length	16 bits	uimsbf
}		
if (attribute_length == 0xFF) {		
extended_attribute_length	24 bits	uimsbf
}		
for (i=0; i <attribute_length extended_attribute_length;="" i++)="" or="" td="" {<=""><td></td><td></td></attribute_length>		
attribute_data_byte	8 bits	uimsbf
}	0 0.10	
}		

attribute_tag: This byte uniquely identifies the attribute **within the parent element**. The possible values are defined in annex E.

Attributes with tags that are not defined here are reserved for future use and should not be processed by devices.

attribute_length: This field indicates the number of data bytes contained in this attribute, i.e. the number of bytes that follow the length byte up to the end of the attribute. The range of this is 0×00 to $0 \times FD$ (i.e. 0 to 253). If this value is either $0 \times FE$ or $0 \times FF$ then the additional *extended_attribute_length* field defines the attribute length.

extended_attribute_length: When used, this field indicates the number of data bytes contained in this attribute, i.e. the number of bytes that follow the last extended length byte up to the end of the attribute.

attribute_data_byte: These bytes contain either a string (also see clause 4.5.1), an enumerated data value (see clause 4.6), a common data type (see clause 4.7) or a specific encoding (see clause 4.8).

NOTE: Any entity references should be expanded.

4.4.1 Default attributes

Where an attribute has a default value there is no need for it to be present in the binary encoding as the device shall always automatically use the default value.

Type

uimsbf

uimsbf

uimsbf

uimsbf

uimsbf

16 bits

24 bits

8 bits

4.5 CDATA and strings

4.5.0General

cdata()

}

}

All CDATA or text strings, except textual attributes (see clause 4.4.0) and elements of the georss:doubleList type (see clause 4.7.7) shall be encoded as detailed in table 6.

Syntax	Size
ta() {	
cdata_tag	8 bits
cdata_length	8 bits
<pre>If (cdata_length == 0xFE) {</pre>	

Table 6:	Structure	of a C	DATA	element
----------	-----------	--------	------	---------

cdata_tag:	This shall	always	be	0x01.
------------	------------	--------	----	-------

cdata_length: This field indicates the number of data bytes contained in this string. The range of this is 0x00 to 0xFD (i.e. 0 to 253). If this value is either 0xFE or 0xFF then the additional extended_cdata_length field defines the attribute length.

extended cdata length: When used, this field indicates the number of data bytes contained in this string.

for (i=0; i<cdata_length or extended_cdata_length; i++) {</pre>

cdata data byte: These bytes contain the characters for this CDATA element.

- NOTE 1: Attributes with text values are encoded as an attribute (see clause 4.4.0) with the *attribute_data_bytes* being the character data bytes only.
- NOTE 2: Any entity references should be expanded.

extended_cdata_length

If (cdata_length == 0xFF) { extended_cdata_length

cdata_data_byte

4.5.1Character encoding

All CDATA and other text strings shall use ISO/IEC 10646 [4] with UTF-8 encoding. The ISO/IEC 10646 [4] characters 0xE000 to 0xF8FF shall not be included within any binary encoded strings.

4.6 Enumerated data values

Those attributes that are enumerated types are encoded by a single byte; the value of this byte is specific to that particular attribute and is defined in table F.1.

4.7 Common data types

4.7.0 Introduction

Various common data types within the SPI specification (ETSI TS 102 818 [1]) have been identified and the specific encodings to be used are defined in clause 4.7.

4.7.1CRID type

All attributes defined as CRID type are encoded as a string attribute (see clause 4.4.0).

4.7.2 Short CRID type

All attributes defined as shortCRID type are encoded as a 24-bit unsigned integer.

4.7.3 MIME type

All attributes defined as mimeType are encoded as a string attribute (see clause 4.4.0).

4.7.4 timePoint type

All elements defined as timePoint type are encoded as follows:

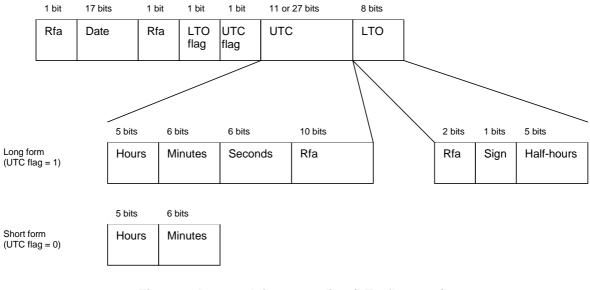


Figure 2: Date and time encoding (LTO flag == 1)

1 bit	17 bits	1 bit	1 bit	1 bit	11 or 27 bits
Rfa	Date	Rfa	LTO flag	UTC flag	UTC

Figure 3: Date and time encoding (LTO flag == 0)

Rfa: This 1-bit field shall be reserved for future additions. The bit shall be set to zero for the currently specified definition of this field. Devices shall ignore this bit.

Date: This 17-bit unsigned binary number shall define the current date according to the Modified Julian Date (MJD) coding strategy (ETSI EN 300 401 [3]). This number increments daily at 00:00 UTC and extends over the range 0 to 99 999. As an example MJD 50 000 corresponds to October 10th, 1995.

Rfa: This 1-bit field shall be reserved for future additions. The bit shall be set to zero for the currently specified definition of this field. Devices shall ignore this bit.

LTO flag: This 1-bit field indicates whether the LTO field (see below) is present or not, as follows:

- 0: LTO not present, local time is UTC (LTO = 0). •
- 1: LTO present, local time is UTC plus LTO. •

UTC flag: This 1-bit field indicates whether the UTC (see below) takes the short form or the long form, as follows:

- 0: UTC short form. •
- UTC long form. 1:

14

UTC (Co-ordinated Universal Time): Two forms are available depending upon the state of the UTC flag. They are defined as follows:

- **Short form:** This 11-bit field contains two sub-fields, coded as unsigned binary numbers. The first sub-field is a 5-bit field which shall define the hours and the other sub-field is a 6-bit field which shall define the minutes.
- Long form: In addition to the hours and minutes fields defined in the short form, this 27-bit field shall contain one further sub-field which shall be encoded as an unsigned binary number. This is a 6-bit field which shall define the seconds. The following 10-bits shall be reserved for future additions. These bits shall be set to zero for the currently specified definition of this field.

LTO (Local Time Offset): This 8-bit field shall give the Local Time Offset (LTO) for the time given. It is only present if the LTO flag is set to 1. The first two bits are reserved for future additions, they shall be set to zero for the currently specified definition and shall be ignored by devices. The next bit shall give the sense of the LTO, as follows:

- 0: Positive offset.
- 1: Negative offset.

The final 5 bits define the offset in multiples of half-hours in the range 0 to 14 hours.

It is important to remember that times specified in XML documents give the local time and the time offset to UTC, whereas the binary encoding specifies the UTC time and the time offset to local time.

EXAMPLE: A programme broadcast at 05:00 in the UK during Daylight Savings time would be specified in the XML document as T05:00:00+01 (i.e. local time and offset to UTC) but when binary encoded would be specified as UTC of 04:00 and an LTO of +1 hour.

4.7.5 Duration type

All attributes defined as duration type are encoded as a 16-bit unsigned integer, representing the duration in seconds from 0 to 65 535 (just over 18 hours).

4.7.6 bearerURI type

4.7.6.0 General

The uri domain is used to determine how elements with attributes of bearerURI type shall be encoded.

4.7.6.1 dab: domain

Attributes defined as bearerURI type in the dab: domain are encoded using the "id" tag as follows:

1 bit	1 bit	1 bit	1 bit	4 bits	8 bits	16 bits	16 or 32 bits
Rfa	Ens flag	X-PAD flag	Sld flag	SCIdS	ECC	Eld	Sld

Figure 4: bearerURI encoding for DAB

Rfa: This 1-bit field shall be reserved for future additions. This bit shall be set to zero for the currently specified definition of this field. Devices shall ignore this bit.

Ens flag: This 1-bit flag shall be set to 1 for reasons of backwards compatibility.

X-PAD flag: This 1-bit flag shall be set to 0 for reasons of backwards compatibility.

SId flag: This 1-bit flag shall indicate how the SId field is encoded, as follows:

- 0: SId is encoded as a 16-bit service identifier (i.e. audio service).
- 1: SId is encoded as a 32-bit service identifier (i.e. data service).

SCIdS: This 4-bit field defines the Service Component Id within the Service (SCIdS).

ECC: This 8-bit field carries the Extended Country Code (ECC). It is the least significant 8-bits of the GCC value.

16

EId: This 16-bit field carries the Ensemble Id (EId).

SId: This 16-bit or 32-bit field (indicated by the SId flag) carries the Service Identifier (SId).

4.7.6.2 drm: domain

Attributes defined as bearerURI type in the drm: domain are encoded using the "id" tag as follows:



Figure 5: bearerURI encoding for DRM

SId: This 24-bit field defines the service identifier.

4.7.6.3 http: domain

Attributes defined as bearerURI type in the http: domain are encoded using the "url" tag as a string attribute (see clause 4.4.0).

4.7.7 georss:doubleList type

All elements defined as georss:doubleList type are encoded as follows:

Each coordinate pair is coded as two 24-bit signed integers: the first coordinate of the pair is the latitude value which is coded as a 24-bit signed integer, representing the value of latitude multiplied by 92 000 (i.e. in 1/92 000 of a degree, ca. 2,4 m); the second coordinate of the pair is the longitude value which is coded as a 24-bit signed integer, representing the value of longitude multiplied by 46 000 (i.e. in 1/46 000 of a degree, ca. 2,4 m).

4.8 Miscellaneous fields

4.8.1 xml:lang

All attributes defined as xml:lang are encoded as a string attribute (see clause 4.4.0).

4.8.2 index

Used in memberOf. Encoded as a 16-bit unsigned integer.

4.8.3 version

Used in **programme, programmeEvent, serviceinformation, service, programmeGroups, programmeGroup** and **schedule**. Encoded as a 16-bit unsigned integer. This value shall be incremented by one, every time a change is made.

4.8.4 numOfItems

Used in programmeGroup. Encoded as a 16-bit unsigned integer.

4.8.5 width and height

Used in multimedia. Each encoded as a 16-bit unsigned integer.

4.9 Token table element

4.9.0 General

This element is not defined in the XML specification. Frequently recurring strings in the SPI character data ("tokens") can be encoded using a token table. A maximum of 16 tokens are allowed per table. This table defines tags (bytes that can be identified in the character data stream) and their equivalent strings. Whenever a decoder finds a token tag in a character stream it shall replace the tag with its equivalent string. This element can only occur within the two top-level elements (epg and serviceInformation) and, if present, it shall occur before any other elements. This element applies to all character data within the parent top-level element (i.e. epg or serviceInformation) and all children of the parent element. This element shall be encoded as defined in clause 4.3, with the following provisos.

element_tag: This shall always be 0x04.

element_data_byte: These bytes contain a sequence of one or more tokens (see below).

The use of the token table can provide good gains in transmission efficiency, provided the encoding of the token table is done well. Decoding advantages are achieved when the token table is ordered such that the string length of tokens increases token by token (i.e. the shortest string is assigned the lowest tag value).

4.9.1 Tokens

Entries in the token table are encoded as a unique tag and its associated string. Token strings shall never include references to other tokens. Every token shall represent a unique string. All defined tokens shall be referenced within the encoded data.

Table 7: Structure of a token

Syntax	Size	Туре
token() {		
token_tag	8 bits	uimsbf
token_length	8 bits	uimsbf
<pre>for (i=0; i<token_ i++)="" length;="" pre="" {<=""></token_></pre>		
token_data_byte	8 bits	uimsbf
}		
}		

token_tag: This byte identifies the token. There are 16 possible tag values (these are all non-printing characters):

0x01, 0x02, 0x03, 0x04, 0x05, 0x06, 0x07, 0x08, 0x0B, 0x0C, 0x0E, 0x0F, 0x10, 0x11, 0x12, 0x13

NOTE: The values 0x00 (null), 0x09 (tab), 0x0A (linefeed) and 0x0D (carriage return) are excluded.

Each tag shall occur at most once within the token table.

token_length: This field indicates the number of data bytes in the token string. The range of this is 0×00 to $0 \times FF$ (i.e. 0 to 255).

token_data_byte: The token string.

4.10 Void

4.11 Default language

This element is not defined in the XML specification. This element can only occur within the top-level elements **serviceInformation** and **epg** and, if present, it shall occur after the **string token table** (if present) and before any other child elements. This element applies to all elements within the parent top-level element and all children of the parent element. If the **default language** element is present, then whenever an **xml:lang** attribute with the same value as the **default language** occurs within an element, it does not need to be encoded. Whenever a decoder finds a missing **xml:lang** attribute for an element, then it shall use the **default language** value. If an **xml:lang** is present for a particular element then the decoder shall use that **xml:lang** value rather than the **default language** value. This element shall be encoded as defined in clause 4.3 with the following provisos:

element_tag: This shall always be 0x06.

element_data_byte: These bytes shall be an xml:lang as defined in clause 4.8.1.

4.12 Genre element

The genre element shall be encoded as follows.

The **href** attribute of the **genre** element shall be encoded as follows:

4 bits	4 bits	0 or 8 bits	0 or 8 bits	0 or 8 bits
Rfu	CS	Level 1	Level 2	Level 3

Figure 6: Genre href encoding

Rfu: This 4-bit field shall be reserved for future use of the remainder of the structure. The four bits shall be set to zero for the currently specified definition of this field.

CS field: This 4-bit field shall indicate which classification scheme (CS, e.g. the 1 of "1.2.3.4") this genre is a member of, as follows:

- 0: Undefined. Genres with this CS shall be ignored.
- 1: Intention CS.
- 2: Format CS.
- 3: Content CS.
- 4: Intended audience CS.
- 5: Origination CS.
- 6: Content alert CS.
- 7: Media type CS.
- 8: Atmosphere CS.
- 9 to 15: Undefined. Genres with this CS shall be ignored.

Level 1 field: This 8-bit field shall indicate the genre value for the first (i.e. highest) level after the CS (e.g. the 2 of "1.2.3.4"). If this value is not present then this and subsequent genre bytes should not be present.

Level 2 field: This 8-bit field shall indicate the genre value for the second level after the CS (e.g. the 3 of "1.2.3.4"). If this value is not present then this and subsequent genre bytes should not be present.

Level 3 field: This 8-bit field shall indicate the genre value for the third level after the CS (e.g. the 4 of "1.2.3.4"). If this value is not present then this and subsequent genre bytes should not be present.

The type attribute of the genre element shall be encoded as an enumerated attribute as described in clause 4.6.

4.13 location element

The **location** element shall be encoded as follows:

- location elements containing only time or relativeTime elements shall always be encoded;
- **location** elements containing **bearer** elements shall only be encoded if at least one **bearer** element has an **id** attribute with the same domain as the delivery system.

4.14 onDemand element

The **onDemand** element shall be encoded as follows:

• **onDemand** elements shall only be encoded if at least one **bearer** element has an **id** attribute with the same domain as the delivery system, or with an http: domain.

4.15 bearer element

Of the attributes of the bearer element, only the **id** attribute shall be encoded.

When the domain of the id attribute matches the delivery system, it shall be encoded according to clause 4.7.6.

As a child element of **onDemand**, when the domain of the **id** attribute is http:, it shall be encoded according to clause 4.7.6, using the **url** attribute tag in place of the **id** attribute tag.

NOTE: **bearer** elements that do not meet the criteria above are not encoded.

4.16 serviceScope element

When the domain of the id attribute matches the delivery system, it shall be encoded according to clause 4.7.6.

NOTE: serviceScope elements that do not meet the criteria above are not encoded.

4.17 serviceInformation element

4.17.0 Introduction

The structure of the XML now places two container elements **services** and **serviceGroups** as child elements of **serviceInformation**. For a broadcast compliant XML file, the **serviceGroups** element may contain a **serviceGroup** element that represents the former **ensemble** element and the **services** element contains one or more **service** elements. In order to provide backwards compatibility to devices that decode the broadcast only version, the **serviceInformation** element shall be encoded as follows:

- The serviceInformation element shall be encoded.
- If the delivery system is DAB, the **ensemble** element shall be encoded according to clause 4.17.1.
- Each **service** element contained in the **services** element shall be encoded; only the **bearer** elements with a domain that matches the delivery system shall be encoded.
- NOTE 1: If the delivery system is DAB, the **ensemble** element is required and the **service** element(s) are encoded as children of **ensemble**.
- NOTE 2: If the delivery system is DRM, the **ensemble** element is not used and the **service** element(s) are encoded as children of **serviceInformation**.

4.17.1 DAB ensemble element encoding

The **ensemble** element is no longer defined in the XML specification but for compatibility reasons, it is still required in the binary encoding when the delivery system is DAB. Two methods of providing the minimum necessary information are possible:

- the encoder configuration information holds the ECC and EId of the ensemble and an **id** attribute to identify a **serviceGroup** element in the SI file that carries the other ensemble information;
- the encoder configuration information holds the ECC and EId of the ensemble and, at a minimum, the **shortName** and **mediumName** elements for the ensemble.

The ensemble element shall be encoded as follows:

• The **ensemble** element tag shall be encoded.

The **id** attribute shall encoded as follows:



NOTE: **ECC:** This 8-bit field defines the Extended Country Code (ECC) of the ensemble. **Eld:** This 16-bit field defines the Ensemble Id (Eld).

Figure 7: id attribute encoding

- For the first method, all child elements of the **serviceGroup** element identified by the **id** attribute in the encoder configuration shall be encoded except the **genre** and **geolocation** elements (if present).
- For the second method, the **shortName**, **mediumName** and any additional child elements present in the encoder configuration shall be encoded.

4.18 Unencoded elements

The following hybrid XML elements are not encoded for broadcast delivery: **serviceServiceProvider**, **serviceGroups**, **serviceGroup** (except as the "ensemble" element, see clause 4.17.1), **serviceGroupMember**.

5 Profiling

5.1 Profiles

5.1.0 Introduction

There are two different profiles for each of the three SPI "data types" (service information, programme information and group information), a "**Basic**" profile and an "**Advanced**" profile.

5.1.1 Basic profile

The target devices for the **"Basic"** profile are simple/embedded devices. These devices typically have in the order of 25 kbytes or less of available memory for the SPI decoder code and for data storage.

In order to maximize the available broadcast bandwidth and storage capacity a simple binary encoding mechanism is utilized (see clause 4). This profile does not permit the use of GZIP (deflate) compression of any of the **"Basic"** profile objects or of the MOT directory of the carousel in which it is broadcast.

The attributes and elements from the XML specification that can be used in the **''Basic''** profile are restricted. A list of the permitted attributes and elements is included in annex A.

5.1.2 Advanced profile

Any remaining attributes or elements from the SPI XML specification are broadcast within the "Advanced" profile. Again, the data is binary encoded, but this profile also allows for the optional application of GZIP (deflate) compression to the encoded data.

21

5.2 Fragmentation of the profile data into objects

5.2.0 Introduction

The SPI data is fragmented into objects based on the data type and profile. Note that an SPI may describe services that are not transmitted on the same ensemble/channel as the SPI service.

For examples of the fragmentation of the data, please see annex B.

Note that the **"Advanced"** data shall be carried as **"Advanced"** profile objects with a link to the **"Basic"** information. Note that the **"Basic"** and **"Advanced"** profile data for a specific service shall be contained within a single carousel. An appropriate decoder shall then internally combine the sets of information from the different profiles to present a consistent SPI. Consequently, when providing an **"Advanced"** profile SPI service there shall also be an associated **"Basic"** profile service; decoders wishing to decode an **"Advanced"** profile service shall also decode the associated **"Basic"** profile service.

For details of the scheme to combine profile data, please see clause 5.3.

5.2.1 Service Information (SI)

The "**Basic**" profile service information for all of the services on a single ensemble/channel described by this SPI service shall be contained within one object. If the SPI service contains data for more than one ensemble/channel, then there shall be one "**Basic**" profile service information object per ensemble/channel.

If there is additional service information for any of these services, then they shall be carried within additional objects as **"Advanced"** profile service information objects and can be additionally compressed with GZIP. The grouping of this additional service information into objects is flexible; the advanced data can be grouped in any way. For instance, all the additional service information data for **each ensemble/channel** can be contained within individual objects, or contained within a single object.

5.2.2 Programme Information (PI)

For programme information in the **"Basic"** profile shall be one object per single service per period of one day. The total number of **"Basic"** profile programme information objects shall therefore be the number of services described, multiplied by the number of days covered by the SPI.

One day is defined as all programmes carried on one or more services that are billed to start at or between 00:00:00 (local time) and 23:59:59 (local time) on a particular date.

All programmes within the "Basic" profile PI object shall be sorted chronologically by start time.

Where a programme contains multiple time elements, these individual time elements shall be sorted chronologically. The individual programme shall be sorted within the PI object based on the start time of its first time element.

The grouping of all other programme information (i.e. the greater detail carried by the "Advanced" profile programme information) is flexible; the advanced data can be grouped by ensemble/channel, service or by day. Devices shall be capable of supporting all methods of grouping the advanced programme information data.

NOTE: Programme Information objects should not be removed from the broadcast channel until the billed stop times for all of the programmes contained within those objects have expired (i.e. the current local time is later than the latest billed stop time contained within the programme information data).

5.2.3 Group Information (GI)

The **"Basic"** profile group information for all of the services on a single ensemble/channel described by this SPI service shall be contained within one object. If the SPI service contains data for more than one ensemble/channel, then there shall be one **"Basic"** profile group information object per ensemble/channel.

If there is additional group information for any of these services, then they shall be carried within additional objects as "**Advanced**" profile group information objects and can be additionally compressed with GZIP.

5.3 Scheme to combine the profile data

The **"Basic"** and **"Advanced"** profile data is derived from a *master* XML file that conforms to the SPI schemas defined in ETSI TS 102 818 [1]. These derived files are well-formed XML documents that are encoded separately using the binary encoding format referred to in clause 4.

The format of the **"Basic"** profile binary shall match the form of the master XML but with only the **"Basic"** profile elements and attributes included. Each element shall have the same nesting and order as in the master document.

The "Advanced" profile data shall match the form of original XML with the following data removed:

- attributes and elements that are included in the basic profile;
- text/CDATA that are included in the basic profile;
- elements that are empty as a result of these removals.

There shall be no duplication of attributes and text across the **"Basic"** and **"Advanced"** documents apart from those required by the device to merge the two documents, as detailed in tables 8, 9 and 10.

For an SPI that contains no "Advanced" profile data, the "Basic" profile document will be the same as the master document.

5.4 Attributes required for merging

5.4.0 Introduction

To enable an advanced device to combine the basic and advanced files some attributes and tags shall be duplicated in both the basic and advanced files. The elements/attributes that need to be present in both are:

5.4.1 Service Information

Table 8: Service information merging attributes

Delivery system	Element	Attribute
DAB, DRM	serviceInformation	version
DAB	serviceInformation.ensemble	id
DAB	serviceInformation.ensemble.service.bearer	id
DRM	serviceInformation.service.bearer	id

5.4.2 Programme Information

Table 9: Programme information merging attributes

Element	Attribute
epg.schedule	version
programme	shortld

5.4.3 Group Information

Table 10: Group information merging attributes

Element	Attribute
epg.programmeGroups	version
epg.programmeGroup	shortId

A device should not attempt to merge data unless the specified attributes match in the basic and advanced data. If these do not match, then only the basic profile data shall be used.

6 Transportation

6.1 Transport mechanism

MOT in Directory Mode (ETSI EN 301 234 [2]) will be employed as the method for transporting the SPI data.

The mapping of the SPI data onto MOT objects is described in clause 5.2.

Additionally, the MOT Directory shall not be compressed and the header information within the MOT directory shall be sorted in ascending order of the ContentName, signalled by the MOT Directory extension parameter SortedHeaderInformation as detailed within the MOT specification (ETSI EN 301 234 [2]).

23

6.2 Maximum object size

Each "**Basic**" profile MOT object shall have a maximum size of 16 Kbytes (16 384 bytes), and a maximum size for the MOT directory of 8 Kbytes (8 192 bytes). The size of each of the "**Advanced**" profile objects is not restricted.

If the size of the MOT directory object exceeds 8 Kbytes, then individual services shall be moved to an alternative carousel until the size of the directory object is at or below the maximum size.

If the size of any of the "**Basic**" profile SPI objects exceeds 16 Kbytes (16 384 bytes), then the level of detail within the affected object should be reduced until the size of the object is at or below the maximum size.

The "Basic" and "Advanced" profile data for a specific service shall be contained within a single carousel.

6.3 Maximum channel size

For any carousels containing SPI objects, the data rate for MOT transported in either packet mode or PAD is limited to a maximum of 64 kbps. For packet mode transport the overall size of the subchannel including the SPI is limited to a maximum of 128 kbps.

6.4 MOT parameters

6.4.0 General

In order to provide useful tracking information for devices to efficiently download and cache data, MOT parameters will be used.

MOT parameters that are to be applied to individual MOT objects are carried within the MOT header information of each directory entry in the MOT directory. A summary of the MOT parameters for individual objects that apply to the SPI specification are given in table 11, and are specified in detail by the following clauses.

The MOT functionality "caching" is optional for both UA provider and device.

If the MOT parameters ProfileSubset, CAInfo, ContentName and/or UniqueBodyVersion are used then these parameters should be sorted in this order and placed at the beginning of the MOT parameter list of the MOT header.

Note that other parameters may be defined within the context of a specific profile definition. Any parameters that are encountered that are not understood by a given device profile shall be ignored.

The MOT parameters detailed in table 11 will be used to identify the content of the individual objects.

Parameter	Parameter Id	Specified in	Mandatory for UA	Mandatory for device	Occurrence
			provider		
ProfileSubset	0x21	MOT	No (but the parameter shall	Yes	Single
			be used for all "Advanced"		-
			profile objects)		
ContentName	0x0C	MOT	Yes	Yes	Single
CompressionType	0x11	MOT	No (but the parameter shall	Yes for "Advanced"	Single
			be used for all objects	profile devices ("basic"	-
			compressed on MOT	profile objects shall not	
			transport level)	be compressed)	
CAInfo	0x23	MOT	No (but the parameter shall	Yes (non CA capable	Single
			be used for all objects	devices shall discard	-
			encrypted on MOT level)	encrypted objects)	
ScopeStart	0x25	SPI	See clause 6.4.6	No	Single
ScopeEnd	0x26	SPI	See clause 6.4.7	No	Single
ScopeID	0x27	SPI	Yes	No	Single

6.4.1 MOT header core

The ContentType parameter indicates the main category of the body's content. The ContentSubType parameter indicates the exact type of the body's content depending on the value of the field (ETSI EN 301 234 [2]).

The parameters ContentType / ContentSubType identify whether the SPI data is schedule, service or group information. A list of permitted values for ContentType / ContentSubtype for SPI specific data is listed in table 12. The ContentType of all SPI-specific data is the "application" value (7).

Please therefore note that these ContentSubType values are only unique within the (SPI) application. Other applications could use the same values for other content types.

ContentType/ContentSubType value	Description	
7/0	Object contains Service Information	
7/1	Object contains Programme Information	
7/2	Object contains Group Information	

ProfileSubset 6.4.2

Where a carousel contains objects for more than one profile, additional handling may be applied by the MOT decoder if it knows which profile a given object is used by. The ProfileSubset parameter identifies the profile for which the object is relevant. The possible ProfileSubset values are those defined for the profile IDs in table 13. If the ProfileSubset parameter is not specified for an object in the carousel, the device shall assume that the object is relevant to all profiles supported by the SPI user application that are indicated by the application signalling. The ProfileSubset parameter is used as specified in the MOT specification (ETSI EN 301 234 [2]).

NOTE: Basic objects are required by both basic and advanced profile devices, and so it not necessary to specify the ProfileSubset parameter for basic objects.

6.4.3 ContentName

This mandatory MOT parameter uniquely identifies the object within the MOT carousel and within the SPI service.

The ContentName parameter is used as specified in the MOT specification (ETSI EN 301 234 [2]).

NOTE: The ContentName itself should be kept to a minimum, as it contains no useful information other than a unique identifier.

6.4.4 CompressionType

The CompressionType parameter is used as specified in the MOT specification (ETSI EN 301 234 [2]).

No objects containing "basic" profile data shall be compressed.

The objects containing "Advanced" profile information may include large amounts of raw text. Consequently, GZIP (deflate) compression can subsequently be applied to the binary encoded objects to increase the compression. This data will only be used by the more advanced devices, which shall have such a capability to de-compress this data. An SPI decoder shall support a maximum window size of 32 kBytes for GZIP.

25

6.4.5 CAInfo

This parameter is used if conditional access on the MOT level is applied to the MOT data. The CAInfo parameter is used as specified in the MOT specification (ETSI EN 301 234 [2]).

If this parameter is present a non CA-capable device shall discard this MOT object.

6.4.6 ScopeStart

This parameter is used for Programme Information SPI objects only; it shall not be used for Service Information or Group Information objects. For Programme Information objects, this parameter shall be mandatory and is used to indicate the billed start date and time (in service local time) of the first programme covered by SPI data contained within this Programme Information object. This shall be encoded as defined in clause 4.7.4, with the following restriction that only short-form UTC with an optional LTO shall be used. The start time shall be rounded down to the nearest minute.

6.4.7 ScopeEnd

This parameter is used for Programme Information SPI objects only; it shall not be used for Service Information or Group Information objects. For Programme Information objects, this parameter is used to indicate the billed end date and time (in service local time) of the last programme covered by SPI data contained within this Programme Information object. This shall be encoded as defined in clause 4.7.4, with the following restriction that only short-form UTC with an optional LTO shall be used. The end time shall be rounded down to the nearest minute.

This parameter shall be mandatory for Programme Information (PI) objects that are **not** contiguous, i.e. where there is not another PI object that starts immediately after the end of the current one. In the case where a PI object exists in the carousel with a ScopeStart equal to the ScopeEnd of the current object then the ScopeEnd may be omitted for this current object.

6.4.8 ScopelD

If the object contains *Service Information* or *Group Information*, then this parameter indicates the *identifier* of the ensemble/channel for which the object contains data, coded as follows:

- When the delivery system is DAB, *ScopeID* is coded as a 24-bit number in the form: <ecc>.<eid>, where <ecc> is the 8-bit Extended Country Code (ECC) and <eid> is the 16-bit Ensemble Identifier (EId) of the ensemble.
- When the delivery system is DRM, *ScopeID* is coded as a 24-bit number in the form: <sid> , where <sid> is the 24-bit Service Identifier (SId) of one of the services in the DRM channel.

If the object contains *Programme Information*, then this parameter indicates the *bearerURI* of the service for which the object contains data, as specified in clause 4.7.6 (i.e. without the domain prefix).

6.5 Transportation of other objects

The MOT carousel may also contain other content. These objects shall be transported as detailed within the MOT specification (ETSI EN 301 234 [2]) and using the appropriate signalling as detailed within that specification.

These additional objects may only be transported in the same MOT carousel as the basic profile data on the condition that the MOT directory will not exceed the maximum size permitted for the "basic" profile data (see clause 6.2). If the MOT directory exceeds the maximum permitted size then these additional objects shall be transported in an additional carousel.

The SPI-specific parameters (ScopeStart, ScopeEnd and ScopeID) shall not be used for these objects.

7 Signalling

7.1 DAB

7.1.1 FIG 0/13 (application type) signalling

The use of the SPI application within a DAB data channel shall be indicated by the use of FIG0/13 with a UserApplicationType value of "EPG", see ETSI TS 101 756 [5].

The data is profiled into "Basic" and "Advanced" profile SPI objects, as described in clause 5.

The user application data field for the SPI user application is a sequence of 1-byte values, each being a ProfileID, indicating which profile(s) of the SPI service are carried there. If there is more than one ProfileID, then the list shall be sorted in ascending order with the lowest ProfileID first. The ProfileIDs are defined in table 13. Any remaining values for the ProfileID are reserved for future use and shall not be processed by devices.

If user application specific parameters other than the list of profiles are carried within the user application data field, then the data field shall commence with the list of ProfileIDs, followed by a single 0x00 after the end of the list of profiles and before the other user application specific parameters.

NOTE: The decoder can easily extract the list of profiles from the user application data field. The list of profiles either ends at the end of the user application data field (no other user application specific parameters) or at a delimiting 0x00 (other user application specific parameters follow after the 0x00), whichever comes first.

Profile ID	Description	
0x00	Reserved	
0x01	Basic profile	
0x02	Advanced profile	
0x03 0xFF	Reserved	

Table 13: Profile IDs

7.1.2 FIG0/9 and FIG 0/10 (Reference time) signalling

The provision of a correctly broadcast reference time within FIG 0/10 and local time offset in FIG 0/9 is a mandatory requirement of this User Application. For further details on these parameters, see ETSI EN 300 401 [3].

7.2 DRM

7.2.1 Data entity type 5 (data application) signalling

The use of the SPI application within a DRM channel shall be indicated by the use of data entity type 5, see ETSI ES 201 980 [6], with an application domain value of "DAB", see ETSI TS 101 968 [7], and with a UserApplicationType value of "EPG", see ETSI TS 101 756 [5].

The signalling of profile data is as described for DAB, see clause 7.1.1.

7.2.2 Data entity type 8 (reference time) signalling

The provision of a correctly broadcast reference time within SDC data entity type 8 is a mandatory requirement of this User Application, see ETSI ES 201 980 [6].

27

7.2.3 FAC data application signalling

The use of the SPI application within a DRM channel may be indicated by the use of the FAC Application identifier, see ETSI ES 201 980 [6], with an application identifier of "Electronic Programme Guide", see ETSI TS 101 968 [7].

Annex A (normative): Profiling tables

A.1 Elements and attributes that are transmitted in the "Basic" profile

A.1.0 General

The elements and attributes below are those that form the "Basic" profile.

Key:

O:	Optional.
R:	Required.
R1:	Required only if the parent is not empty.
R2:	Required only if the actual value is not the same as the default value.

A.1.1 Service Information (SI)

Table A.1: Basic profile service information (DAB)

Element	Attribute	Required?
serviceInformation		R
	version	0
serviceInformation.ensemble		R
	id	R
serviceInformation.ensemble.shortName		R
	xml:lang	R2
serviceInformation.ensemble.mediumName		R
	xml:lang	R2
serviceInformation.ensemble.mediaDescription		0
serviceInformation.ensemble.mediaDescription.multimedia		0
	type	0
	mimeValue	0
	xml:lang	R2
	url	R1
	width	0
	height	0
serviceInformation.ensemble.service		R
serviceInformation.ensemble.service.bearer		R
	id	R
serviceInformation.ensemble.service.shortName		R
	xml:lang	R2
serviceInformation.ensemble.service.mediumName		R
	xml:lang	R2
serviceInformation.ensemble.service.mediaDescription		0
serviceInformation.ensemble.service.mediaDescription.multimedia		0
	type	0
	mimeValue	0
	xml:lang	R2
	url	R1
	width	0
	height	0
serviceInformation.ensemble.service.radiodns		0
	fqdn	R1
	serviceIdentifier	R1

Element	Attribute	Required?
serviceInformation		R
	version	0
serviceInformation.service		R
serviceInformation.service.bearer		R
	id	R
serviceInformation.service.shortName		R
	xml:lang	R2
serviceInformation.service.mediumName		R
	xml:lang	R2
serviceInformation.service.mediaDescription		0
serviceInformation.service.mediaDescription.multimedia		0
	type	0
	mimeValue	0
	xml:lang	R2
	url	R1
	width	0
	height	0
serviceInformation.service.radiodns		0
	fqdn	R1
	serviceIdentifier	R1

Table A.2: Basic profile service information (DRM)

A.1.2 Programme Information (PI)

Table A.3: Basic profile programme information

Element	Attribute	Required?
epg		R
epg.schedule		R
	version	0
epg.schedule.scope		0
	startTime	R1
	stopTime	R1
epg.schedule.scope.serviceScope		0
	id	R1
epg.schedule.programme		R
	shortId	R
	recommendation	R2
	broadcast	R2
epg.schedule.programme.mediumName		R
	xml:lang	R2
epg.schedule.programme.longName		0
	xml:lang	R2
epg.schedule.programme.location		R
epg.schedule.programme.location.time		R
	time	R
	duration	R
epg.schedule.programme. location.bearer		R2
	id	R2
epg.schedule.programme.mediaDescription		0
epg.schedule.programme.mediaDescription.shortDescription		0
	xml:lang	R2
epg.schedule.programme.genre		0
	href	R1
	type	R2
epg.schedule.programme.memberof		0
	shortId	R1
	index	0

A.1.3 Group Information (GI)

Element	Attribute	Required?
epg		R
epg.programmeGroups		R
	version	0
epg.programmeGroups.programmeGroup		R
	shortId	R
	type	0
	numofItems	0
epg.programmeGroups.programmeGroup.mediumName		R
	xml:lang	R2
epg.programmeGroups.programmeGroup.longName		0
	xml:lang	R2
epg.programmeGroups.programmeGroup.genre		0
	href	R1
	type	R2
epg.programmeGroups.programmeGroup.memberof		0
	shortId	R1
	index	0

Table A.4: Basic profile group information

A.2 Elements and attributes that are transmitted in the "Advanced" profile

The "Advanced" profile consists of any valid elements and attributes from the SPI XML specification.

NOTE: A broadcaster, for their particular SPI service, may choose to move elements and attributes from the Basic profile to the Advanced profile to increase efficiency.

Annex B (informative): Profiling examples

B.1 Profiling/fragmenting example 1

Example, using two DAB ensembles, each with eight services (advanced information grouped by service and by ensemble):

Ensemble A	Ensemble B	
Service 1	Service 1	
Service 2	Service 2	
Service 3	Service 3	
Service 4	Service 4	
Service 5	Service 5	
Service 6	Service 6	
Service 7	Service 7	
Service 8	Service 8	

Table B.1: Profiling example	1
------------------------------	---

Ensemble "A" broadcasts an SPI service consisting of programme information for ALL services on BOTH ensembles.

Consequently, the number of objects generated is:

- 2 × Service Information objects (basic detail).
- $2 \times$ Service Information objects (advanced detail).
- $2 \times$ Group Information objects (basic detail).
- 56 × Programme Information objects for all services on mux A (basic detail).
- 8 × Programme Information objects for all services on mux A (advanced detail).
- 56 × Programme Information objects for all services on mux B (basic detail).
- 8 × Programme Information objects for all services on mux B (advanced detail).

A total of 134 objects.

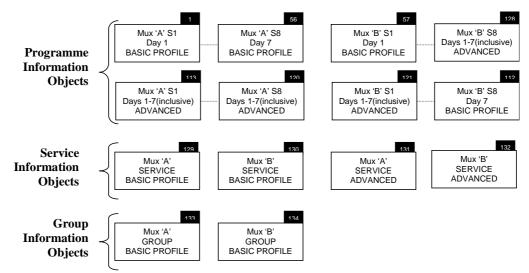


Figure B.1: Overview of objects

B.2 Profiling/fragmenting example 2

Example, using a single DAB ensemble, consisting of multiple SPI channels (advanced information grouped by service):

Service Provider	Service	SPI channel
Service Provider A	Service 1	SPI 1
Service Provider A	Service 2	SPI 1
Service Provider A	Service 3	SPI 1
Service Provider A	Service 4	SPI 1
Service Provider B	Service 5	SPI 2
Service Provider B	Service 6	SPI 2
Service Provider C	Service 7	SPI 3
Service Provider D	Service 8	SPI 4
Service Provider E	Service 9	SPI 5

Table B.2: Profiling example 2

Five service providers, A to E, have services on the same ensemble. They have a different number of services each; one has 4 services, one has 2 services and three have only a single service.

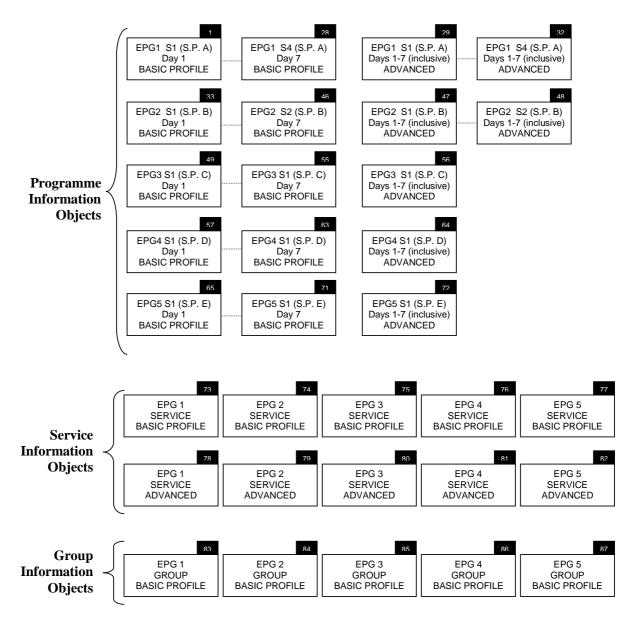
Service providers broadcast one SPI for all their services in packet mode. So there are five SPI services, one including four services, one including two services and three including one programme service. SPIs for multiple programme services are transmitted in packet mode, SPIs for single programme services are transmitted in PAD.

No SPI data from other ensembles is incorporated.

Consequently, the number of objects generated is:

- $5 \times$ Service Information objects (basic detail).
- $5 \times$ Service Information objects (advanced detail).
- $5 \times$ Group Information objects (basic detail).
- 28 × Programme Information objects for all services on SPI 1 (basic detail).
- $4 \times$ Programme Information objects for all services on SPI 1 (advanced detail).
- 14 × Programme Information objects for all services on SPI 2 (basic detail).
- $2 \times$ Programme Information objects for all services on SPI 2 (advanced detail).
- 7 × Programme Information objects for all services on SPI 3 (basic detail).
- $1 \times$ Programme Information object for all services on SPI 3 (advanced detail).
- 7 × Programme Information objects for all services on SPI 4 (basic detail).
- $1 \times$ Programme Information object for all services on SPI 4 (advanced detail).
- 7 × Programme Information objects for all services on SPI 5 (basic detail).
- 1 × Programme Information object for all services on SPI 5 (advanced detail).

A total of 87 objects.



33

Figure B.2: Overview of objects

Annex C (informative): Binary encoding example

These are the bytes for the encoded binary object:

Bytes	Description
02	<epg></epg>
52	length = 82 bytes
21	<schedule></schedule>
50	length = 80 bytes
24	<scope></scope>
16	length = 22
80	<starttime></starttime>
04	length = 4
33 BF C4 40	2003-12-18T17:00:00 (short form)
81	<stoptime></stoptime>
04	length = 4
33 BF C4 80	2003-12-18T18:00:00 (short form)
25	<servicescope></servicescope>
08	length = 8
80	id attribute
06	length = 6
40 E1 CE 15 C2 24	e1.ce15.c224.0
1C	<pre><pre>constant</pre></pre>
36	length = 54
81	shortId attribute
03	length = 3
FA E4 51	16442449
80	id attribute
1B	length=27
63 72 69 64 3A 2F 2F 62 62	crid://bbc.co.uk/4969758988
63 2E 63 6F 2E 75 6B 2F 34	
39 36 39 37 35 38 39 38 38	
11	<mediumname></mediumname>
04	length = 4
01	CDATA
02	length = 2
50 4D	PM
19	<location></location>
0C	length = 12
2C	<time></time>
0A	length = 10
80	time attribute
04	length = 4
33 BF C4 40	2003-12-18T17:00:00 (short form)
81	duration attribute
02	length = 2
0E 10	3600

Table C.1: Bi	nary encoded	example
---------------	--------------	---------

Annex D (normative): Element tags

NOTE: All element tags, apart from the top-level and other special elements, are within the range 0×10 to $0 \times 7E$. All attribute tags are within the range 0×80 to $0 \times FF$.

The tag 0x7F is reserved and will never have a value defined here. It may therefore be used in devices for internal use (e.g. to signify invalid elements).

Child element	Possible parent elements	Tag	Defined in clause
epg	Top-level	0x02	4.3.1
serviceInformation	Top-level	0x03	4.3.1
tokenTable	epg, serviceInformation	0x04	4.9
-	Not used	0x05	N/A
defaultLanguage	epg, serviceInformation	0x06	4.11
shortName	programmeGroup, ensemble, service, programme, programmeEvent	0x10	4.3
mediumName	programmeGroup, ensemble, service, programme, programmeEvent	0x11	4.3
longName	programmeGroup, ensemble, service, programme, programmeEvent	0x12	4.3
mediaDescription	programmeGroup, ensemble, service, programme, programmeEvent	0x13	4.3
genre	programmeGroup, service, programme, programmeEvent	0x14	4.3
-	Not used	0x15	N/A
keywords	programmeGroup, ensemble, service, programme, programmeEvent	0x16	4.3
memberOf	programmeGroup, programme, programmeEvent	0x17	4.3
link	programmeGroup, ensemble, service, programme, programmeEvent	0x18	4.3
location	programme, programmeEvent	0x19	4.3
shortDescription	mediaDescription	0x1A	4.3
longDescription	mediaDescription	0x1B	4.3
programme	schedule	0x1C	4.3
programmeGroups	epg	0x20	4.3
schedule	epg	0x21	4.3
-	Not used	0x22	N/A
programmeGroup	programmeGroups	0x23	4.3
scope	schedule	0x24	4.3
serviceScope	scope	0x25	4.3
ensemble	serviceInformation	0x26	4.3
-	Not used	0x27	N/A
service	ensemble, serviceInformation	0x28	4.3
bearer (see note 2)	service	0x29	4.3
-	Not used	0x2A	N/A
multimedia	mediaDescription	0x2B	4.3
time	location	0x2C	4.3
bearer	location, onDemand	0x2D	4.3
programmeEvent	programme	0x2E	4.3
relativeTime	location	0x2F	4.3
-	Not used	0x30	N/A
radiodns	service	0x31	4.3
geolocation	service, bearer	0x32	4.3
country	geolocation	0x33	4.3
point	geolocation	0x34	4.3
polygon	geolocation	0x34	4.3
onDemand	programme, programmeEvent	0x35 0x36	4.3
presentationTime	onDemand	0x30	4.3
acquisitionTime	onDemand	0x37 0x38	4.3
	elements are marked "Not used" for reasons of backwards corr		4.0

Table D.1: Element tags

Child element Possible parent elements		Tag	Defined in clause
NOTE 2: In earlier versions of ETSI TS 102 371 [i.1], this child element was called serviceID.		viceID.	

36

ETSI

Annex E (normative): Attribute tags

The encoding of attributes is defined in clause 4.4. Additional encoding rules clauses are referenced below.

Element	Attribute	Tag	Defined in clause
genre	href	0x80	4.12
-	type	0x81	4.6
keywords	xml:lang	0x80	4.8.1
link	uri	0x80	4.4.0
	mimeValue	0x81	4.7.3
	xml:lang	0x82	4.8.1
	description	0x83	4.4.0
	expiryTime	0x84	4.7.4
shortName	xml:lang	0x80	4.8.1
mediumName	xml:lang	0x80	4.8.1
longName	xml:lang	0x80	4.8.1
shortDescription	xml:lang	0x80	4.8.1
longDescription	xml:lang	0x80	4.8.1
multimedia	mimeValue	0x80	4.7.3
	xml:lang	0x81	4.8.1
	url	0x82	4.4.0
	type	0x83	4.6
	width	0x84	4.8.5
	height	0x85	4.8.5
bearer	id	0x80	4.7.6
	Not used	0x81	N/A
	url (see note 2)	0x82	4.4.0
geolocation	xml:id	0x80	4.4.0
	ref	0x81	4.4.0
NOTE 1: Deprecated attributes are marked "Not used" for reasons of backwards compatibility.			
	ne url tag is used in place of the id tag for bearers in the http: omain, see clause 4.7.6.		

Table E.1: Common attribute tags

Element	Attribute	Tag	Defined in clause
serviceInformation	version	0x80	4.8.3
(see note 1)	creationTime	0x81	4.7.4
		0x81	4.7.4
	originator		
	serviceProvider	0x83	4.4.0
	Not used	0x84	N/A
ensemble	id	0x80	4.17.1
	Not used	0x81	N/A
service	version	0x80	4.8.3
	Not used	0x81	N/A
	Not used	0x82	N/A
	Not used	0x83	N/A
	Not used	0x84	N/A
radiodns	fqdn	0x80	4.4.0
	serviceIdentifier	0x81	4.4.0
NOTE 1: This sche	1: This scheme does not encode any of the schema information		
(e.g. the "	(e.g. the "xmlns" attribute).		
-	kwards compatibility.		

Table E.2: SI attribute tags

epg (see note 1) programmeGroups	Not used	Tag	Defined in clause
	NUL USEU	0x80	N/A
	version	0x80	4.8.3
	creationTime	0x81	4.7.4
	originator	0x82	4.4.0
orogrammeGroup	id	0x80	4.7.1
regiannieereap	shortId	0x81	4.7.2
	version	0x82	4.8.3
	type	0x83	4.6
	numOfItems	0x84	4.8.4
schedule	version	0x80	4.8.3
Sonoulle	creationTime	0x81	4.7.4
	originator	0x82	4.4.0
20000	startTime	0x80	4.7.4
scope	stopTime	0x80 0x81	
	id		4.7.4
serviceScope		0x80	4.7.6
programme	id	0x80	4.7.1
	shortId	0x81	4.7.2
	version	0x82	4.8.3
	recommendation	0x83	4.6
	broadcast	0x84	4.6
	Not used	0x85	N/A
	xml:lang	0x86	4.8.1
	Not used	0x87	N/A
programmeEvent	id	0x80	4.7.1
	shortId	0x81	4.7.2
	version	0x82	4.8.3
	recommendation	0x83	4.6
	broadcast	0x84	4.6
	Not used	0x85	N/A
	xml:lang	0x86	4.8.1
	Not used	0x87	N/A
time	time	0x80	4.7.4
	duration	0x81	4.7.5
	actualTime	0x82	4.7.4
	actualDuration	0x83	4.7.5
relativeTime	time	0x80	4.7.5
	duration	0x81	4.7.5
	actualTime	0x82	4.7.5
	actualDuration	0x83	4.7.5
memberOf	id	0x80	4.7.1
	shortId	0x81	4.7.2
	index	0x82	4.8.2
presentationTime	start	0x80	4.7.4
	end	0x81	4.7.4
	duration	0x82	4.7.5
acquistionTime	start	0x80	4.7.4
	end	0x81	4.7.4
NOTE 1: This schem			ma information (e.g. th
"xmlns" attr NOTE 2: Deprecated		-	

Annex F (normative): Enumerated types

The default attribute value, if present, is shown in italics and always has the tag 0x01.

NOTE: If an attribute to be encoded has the default value then there is no need for it to be encoded.

Table F.1	: Enumerated	type values
-----------	--------------	-------------

Element	Attribute	Value	Tag
programmeGroup	type	series	0x02
		show	0x03
		programConcept	0x04
		magazine	0x05
		programCompilation	0x06
		otherCollection	0x07
		otherChoice	0x08
		topic	0x09
programme, programmeEvent	broadcast	on-air	0x01
		off-air	0x02
programme, programmeEvent	recommendation	no	0x01
		yes	0x02
multimedia	type	logo_unrestricted	0x02
		Not used	0x03
		logo_colour_square	0x04
		Not used	0x05
		logo_colour_rectangle	0x06
genre	type	main	0x01
		secondary	0x02
		other	0x03
NOTE: Deprecated enumeration compatibility.	values are marked "Not u	used" for reasons of backwa	rds

History

Document history		
V1.1.1	January 2005	Publication
V1.2.1	February 2006	Publication
V1.3.1	July 2008	Publication
V3.1.1	January 2015	Publication
V3.2.1	May 2016	Publication