ETSI TS 102 267 V11.0.0 (2012-12)



Smart Cards; Connection Oriented Service API for the Java Card™ platform (Release 11)



Reference

RTS/SCP-T006vb00

Keywords

API, protocol, smart card, testing, transport

ETSI

650 Route des Lucioles F-06921 Sophia Antipolis Cedex - FRANCE

Tel.: +33 4 92 94 42 00 Fax: +33 4 93 65 47 16

Siret N° 348 623 562 00017 - NAF 742 C Association à but non lucratif enregistrée à la Sous-Préfecture de Grasse (06) N° 7803/88

Important notice

Individual copies of the present document can be downloaded from: http://www.etsi.org

The present document may be made available in more than one electronic version or in print. In any case of existing or perceived difference in contents between such versions, the reference version is the Portable Document Format (PDF). In case of dispute, the reference shall be the printing on ETSI printers of the PDF version kept on a specific network drive within ETSI Secretariat.

Users of the present document should be aware that the document may be subject to revision or change of status.

Information on the current status of this and other ETSI documents is available at

http://portal.etsi.org/tb/status/status.asp

If you find errors in the present document, please send your comment to one of the following services: <u>http://portal.etsi.org/chaircor/ETSI_support.asp</u>

Copyright Notification

No part may be reproduced except as authorized by written permission. The copyright and the foregoing restriction extend to reproduction in all media.

© European Telecommunications Standards Institute 2012.
All rights reserved.

DECTTM, **PLUGTESTS**TM, **UMTS**TM and the ETSI logo are Trade Marks of ETSI registered for the benefit of its Members. **3GPP**TM and **LTE**TM are Trade Marks of ETSI registered for the benefit of its Members and of the 3GPP Organizational Partners.

GSM® and the GSM logo are Trade Marks registered and owned by the GSM Association.

Contents

| Intell | ectual Property Rights | | |
|---------------------|------------------------|---|----|
| Forev | vord | | 2 |
| 1 | | | |
| | • | | |
| 2 | | | |
| 2.1 | | es | |
| 2.2 | Informative reference | ces | |
| 3 | Definitions and abbre | eviations | |
| 3.1 | Definitions | | |
| 3.2 | Abbreviations | | |
| 4 | Overall description | | , |
| 4 4.1 | | ncept | |
| | | - | |
| 5 | | | |
| 5.1 | <u>e</u> | | |
| 5.1.1 | | onnection | |
| 5.1.2 | | ink | |
| 5.1.3 | | C Transport link | |
| 5.1.4 | | er UICC Transport Link | |
| 5.1.5 5.2 | | gh one BIP connection | |
| 5.2 5.3 | | gi one BIP connection | |
| 5.3.1 | | while sending data | |
| 5.3.2 | | nile reception of data is ongoing | |
| 5.3.3 | | of more than 1 connection simultaneously | |
| 5.3.4 | | fore applications returns from DataReceived | |
| 5.4 | | her proactive commands | |
| 5.5 | Secured communica | ation based on SCP81 | 12 |
| 5.5.1 | Sequence diagra | ım | 13 |
| Anne | ex A (normative): | Connection API | 14 |
| Anne | ex B (normative): | Connection API identifiers | 15 |
| Anne | ex C (normative): | Connection API package version management | 10 |
| Anne | ex C (informative): | Bibliography | 17 |
| Anne | ex D (informative): | Change history | 18 |
| Histo | r v | | 10 |

Intellectual Property Rights

IPRs essential or potentially essential to the present document may have been declared to ETSI. The information pertaining to these essential IPRs, if any, is publicly available for **ETSI members and non-members**, and can be found in ETSI SR 000 314: "Intellectual Property Rights (IPRs); Essential, or potentially Essential, IPRs notified to ETSI in respect of ETSI standards", which is available from the ETSI Secretariat. Latest updates are available on the ETSI Web server (http://ipr.etsi.org).

Pursuant to the ETSI IPR Policy, no investigation, including IPR searches, has been carried out by ETSI. No guarantee can be given as to the existence of other IPRs not referenced in ETSI SR 000 314 (or the updates on the ETSI Web server) which are, or may be, or may become, essential to the present document.

Foreword

This Technical Specification (TS) has been produced by ETSI Technical Committee Smart Card Platform (SCP).

The contents of the present document are subject to continuing work within TC SCP and may change following formal TC SCP approval. If TC SCP modifies the contents of the present document, it will then be republished by ETSI with an identifying change of release date and an increase in version number as follows:

Version x.y.z

where:

- x the first digit:
 - 0 early working draft;
 - 1 presented to TC SCP for information;
 - 2 presented to TC SCP for approval;
 - 3 or greater indicates TC SCP approved document under change control.
- y the second digit is incremented for all changes of substance, i.e. technical enhancements, corrections, updates, etc.
- z the third digit is incremented when editorial only changes have been incorporated in the document.

1 Scope

The present document defines an Application Programming Interface for the Java CardTM to use transport protocols (e.g. CAT_TP as defined in TS 102 127 [1]) for CAT applications.

This stage 2 document describes the interface functionalities, the interface working mechanisms and its information flow.

2 References

References are either specific (identified by date of publication and/or edition number or version number) or non-specific. For specific references, only the cited version applies. For non-specific references, the latest version of the reference document (including any amendments) applies.

Referenced documents which are not found to be publicly available in the expected location might be found at http://docbox.etsi.org/Reference.

NOTE: While any hyperlinks included in this clause were valid at the time of publication, ETSI cannot guarantee their long term validity.

2.1 Normative references

The following referenced documents are necessary for the application of the present document.

| [1] | ETSI TS 102 127: "S | Smart Cards; Trans | sport protocol for CAT | applications; Stage 1 | 2 (Release 6)". |
|-----|---------------------|--------------------|------------------------|-----------------------|-----------------|
| | | | | | |

[2] Sun Microsystems Java CardTM Specification: "Java CardTM 2.2.2 Virtual Machine

Specification".

NOTE: SUN Java Card Specifications can be downloaded at http://java.sun.com/products/javacard.

[3] ETSI TS 101 220: "Smart Cards; ETSI numbering system for telecommunication application

providers".

[4] ETSI TS 102 223: "Smart Cards; Card Application Toolkit (CAT)".

[5] "GlobalPlatform Card Specification Version 2.2, Amendment B" Version 1.1.

NOTE: See http://www.globalplatform.org/.

[6] ETSI TS 102 483: "Smart cards; UICC-Terminal interface; Internet Protocol connectivity between

UICC and terminal".

[7] ETSI TS 102 225: "Smart cards; Secured packet structure for UICC based applications".

2.2 Informative references

The following referenced documents are not necessary for the application of the present document but they assist the user with regard to a particular subject area.

[i.1] Void.

[i.2] Void.

[i.3] Void.

[i.4] Void.

3 Definitions and abbreviations

3.1 Definitions

For the purposes of the present document, the following terms and definitions apply:

BIPLink: interface to access the physical layer by means of the Bearer Independent Protocol according to TS 102 223 [4]

transport layer: instance within the card framework which implements the transport protocol, e.g. CAT_TP

3.2 Abbreviations

For the purposes of the present document, the following abbreviations apply:

ACK ACKnowledge

AID Application IDentifier

API Application Programming Interface
BIP Bearer Independent Protocol

NOTE: See TS 102 223 [4].

CAT Card Application Toolkit

NOTE: See TS 102 223 [4].

CAT_TP Card Application Toolkit Transport Protocol

NOTE: See TS 102 127[1].

FFS For Further Study

HTTP HyperText Transfer Protocol

IP Internet Protocol

JCRE Java CardTM Runtime Environment SCP81 Secure Channel Protocol '81'

NOTE: See "GlobalPlatform Card Specification Version 2.2, Amendment B" Version 1.1 [5]

SCWS Smart Card Web Server TCP Transmission Control Protocol

4 Overall description

The present document describes an API that provides applications a set of Connection Oriented Services. This API provides either direct access to the transport protocols supported by the terminal (by using the BIP) or access to transport protocol layers provided by the UICC, e.g. the CAT_TP protocol layer in the UICC or SCP81.

4.1 Connection API concept

The API is based on the concept of objects that encapsulate the features of connection service (e.g. opening a service, sending and receiving data, etc.).

The present document provides three variants of connection services to the application. These variants are based on the *Connection* interface which is an abstraction of the BIP channel which is used to exchange data.

One type of connection service is accessible through the *BIPLink* interface. It provides direct access to the transport protocol stack in the terminal. Another type of connection is accessible via the *UICCTransportLink* interface. It provides an interface to a transport protocol layer deployed on the UICC, e.g. CAT_TP. The transport protocol layer on

the UICC uses BIP to transport its PDU to the terminal. The last type of connection is accessible through the *SCP81Connection* interface. It provides an interface to a transport protocol layer based on SCP81 as defined in [5].

Implementations of *BIPLink* interface and *UICCTransportLink* interface are based on the *Observer* design pattern. I.e. the application is notified about state changes (e.g. data received, channel closed, etc.) by means of events sent to the *Observer* interface.

The support of each type of connection is optional. If a type of connection is not supported, the related method in the *ConnectionServer* class shall throw a *ConnectionException* with reason code *TRANSPORT_PROTOCOL_NOT_SUPPORTED*.

5 API architecture

For a reference documentation of all classes and interfaces of the Connection oriented Services API refer to annex A.

5.1 API usage

5.1.1 Establishing a Connection

To perform operations on a specific link it is required to establish a *Connection*; a *Connection* can be considered as a pure point to point connection on which a link can be established.

Depending on the nature of the link, the *Connection* may be shared among different links or can be used exclusively by one link. In case of sharing, all the *Connection* shall have the same parameters. Even if the links allow to share the same *Connection*, it is possible, at *Connection* instantiation time, to specify that a *Connection* cannot be shared among several links.

The *Connection* may require some specific Toolkit resources to be available to the application, e.g. in case of BIP connections, at least one BIP channel must be available to the application when the *Connection* is opened.

5.1.2 Opening a BIPLink

A *BIPLink* requires the usage of an underlying *Connection* to transport data according to the BIP protocol. The used *Connection* must be a BIP connection.

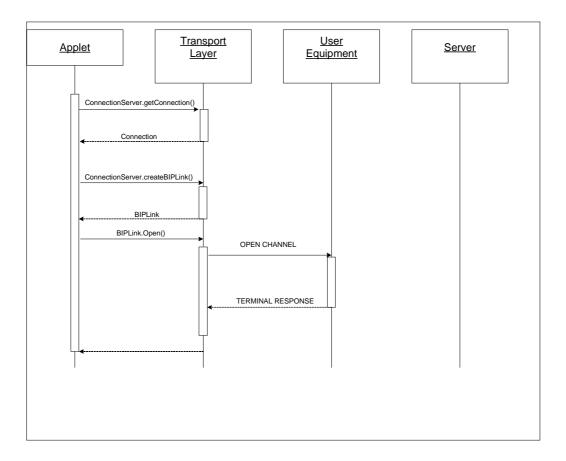


Figure 1: Opening a BIPLink

5.1.3 Creating an UICC Transport link

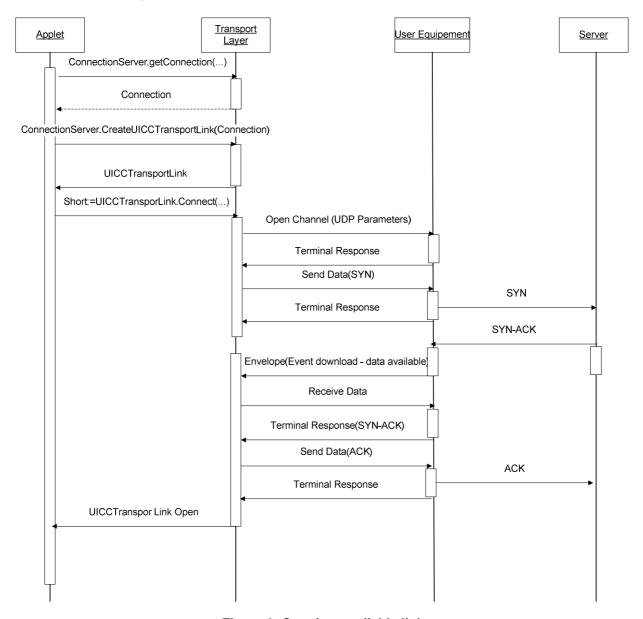


Figure 2: Creating a reliable link

The API is considered as a blocking API which means that no other applet is able to use the *uicc.toolkit.ProactiveHandler* while the call to the method *UICCTransportLink.connect()* is ongoing, i.e. the three way handshake is performed.

5.1.4 Sending data over UICC Transport Link

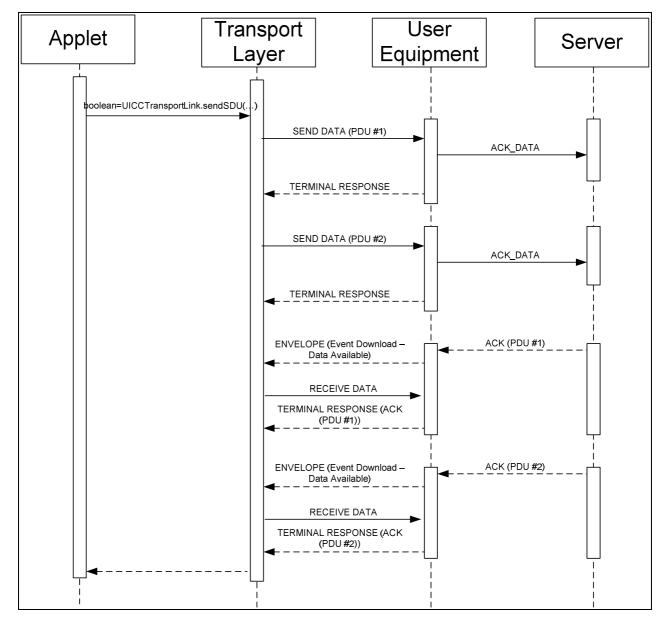


Figure 3: Sending data over Reliable Link

No other applet is able to use the *uicc.toolkit.ProactiveHandler* while the call to the method *UICCTransportLink.sendSDU*(..) is ongoing, i.e. that each PDU has been acknowledged.

After UICCTransportLink.sendSDU method returns, the uicc.toolkit.ProactiveHandler shall be available to the calling applet if it was available before the method invocation; however, handler content may be affected by the system during method execution.

5.1.5 Receiving data

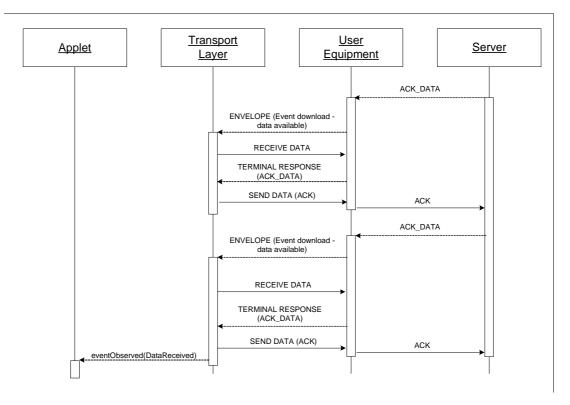


Figure 4: Receiving data

Upon reception of an ENVELOPE (Event Download - Data available), the *uicc.toolkit.ProactiveHandler* is locked by the Transport Layer to perform RECEIVE DATA proactive commands; once the terminal indicates that all the available data have been received, the *uicc.toolkit.ProactiveHandler* is released by the Transport Layer to let other applications to perform proactive commands.

This behaviour might be affected by other applications, as e.g. a SMS data download which causes a proactive session might result in a CAT_TP time-out.

5.2 Multiplexing through one BIP connection

If a Connection object has been created with the multiplexingAllowed property, it can be used by several reliable links.

The Connection status is shared by all ReliableLink objects using it.

Multiplexing is not allowed for *BIPLink* objects.

5.3 Behaviour in duplex communication

5.3.1 Receiving data while sending data

Expected behaviour when terminal sends Envelope (Event Download- data available), either on the same BIP channel where the sending of data is ongoing or for another BIP channel:

- The reliable link layer shall receive data and handle the transport protocol (e.g. send ACK). The reliable link layer shall not trigger any application on reception of a SDU before the SDU has not been acknowledged.
- The reliable link protocol implementation (e.g. CAT_TP protocol implementation) handles buffer space by adjusting window size for active CAT_TP connections.

5.3.2 Sending data while reception of data is ongoing

In line with the behaviour defined in the previous clause sending while receiving is possible and shall be supported.

5.3.3 Receiving data of more than 1 connection simultaneously

This shall be supported by the CAT_TP API implementation.

5.3.4 Sending data before applications returns from DataReceived

This case shall be allowed. Note that no conflict can occur because the application will not be triggered while a call to the blocking ReliableLink.send() method is ongoing.

5.4 Interference with other proactive commands

Proactive command (like e.g. Select Item) sent from any application may block the toolkit protocol and thus prevent the card from receiving PDUs. This may result in timeouts in the CAT-TP protocol. This behaviour is caused by limitations of the Toolkit protocol and cannot be avoided.

While sending data the CAT_TP layer shall lock the Proactive Handler to avoid that other applications interfere with the sending of CAT_TP data. This behaviour is required in order to be able to receive the ACK PDU from the server in order to avoid retransmissions.

5.5 Secured communication based on SCP81

It is possible for an application to open a connection based on SCP81 to a remote server. The security for data exchange is provided by TLS. The HTTP protocol is used on top of TLS to provide encapsulation of the data.

TCP/IP transport is provided by the Bearer Independent Protocol of TS 102 223 [4] or a direct IP connection as specified in TS 102 483 [6].

The processing rules for messages that are protected using SCP81 are specified in Amendment B of the Global Platform Card Specification v 2.2 [5] and in TS 102 225 [7]. Application data shall be sent in the body part of HTTP POST requests and HTTP POST responses. The specialized processing rules for transport of remote APDUs as detailed in Amendment B of the Global Platform Card Specification v 2.2 [5] clause 4.3.3, clauses 4.4, 4.5, 4.6, 4.7 and Annex A do NOT apply. The following rules apply:

- The Content-Type header field of the HTTP POST request is set by the card application.
- The Content-Type header field of the HTTP POST response is set by the remote server.
- The X-Admin-Script-Status and X-Admin-Targeted-Application headers are meaningless and may be missing.
- The first request of a session may contain a body if requested by the card application.

The communication is handled by the entity which implements the SCP81Connection interface.

TLS Security is handled by the associated (directly or indirectly) Security Domain of the card application which has initiated the SCP81Connection.

When all headers of an HTTP response have been received by the card, the registered *Observer* is notified with the *DataReceived* event irrespective of the presence of a body in the HTTP response. The application can read the HTTP response with invocation of the non-blocking method *DataReceived.copyReceivedData()*. The registered *Observer* is also notified when new data has been received belonging to the same HTTP POST response (e.g. transfer coding chunked is used).

It is possible to switch from the protocol described above to RAM/RFM over HTTP or to SCWS remote administration protocol as specified in TS 102 225 [7].

NOTE: This switch works only if the applications which handle RAM/RFM over HTTP or SCWS remote administration protocol are directly or indirectly associated with the same Security Domain which handles the SCP81 secure channel.

It is not possible to switch from RAM/RFM over HTTP or SCWS remote administration protocol to the one described above.

5.5.1 Sequence diagram

The following figure presents a sequence diagram describing the SCP81Connection interface usage.

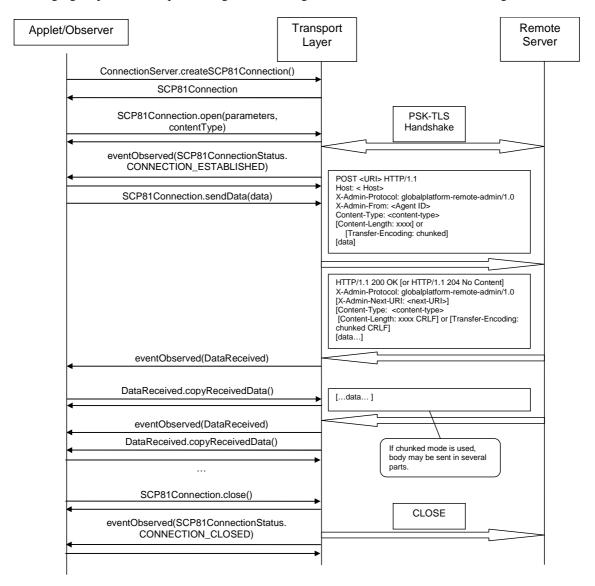


Figure 5: SCP81Connection sequence diagram

The remote server behaviour is out of the scope of the present document and is application dependant.

Annex A (normative): Connection API

The source files for the uicc.connection package ($102267_Annex_A_Java.zip$ and $102267_Annex_A_HTML.zip$) are contained in ts_102267v110000p0.zip which accompanies the present document.

Annex B (normative): Connection API identifiers

The export files for the uicc.connection package ($102267_Annex_B_Export_Files.zip$) are contained in $ts_102267v110000p0.zip$ which accompanies the present document.

NOTE: See the "Java CardTM 2.2.2 Virtual Machine Specification" [2].

Annex C (normative): Connection API package version management

Table C.1 describes the relationship between each TS 102 267 specification version and its Connection Oriented Service API packages AID and Major, Minor versions defined in the export files.

Table C.1

| TS 102 267 | uicc.connection package | | | | | |
|------------|--|-----------------|--|--|--|--|
| | AID | Major, Minor | | | | |
| | A0 00 00 00 09 00 05 FF FF FF FF 89 15 00 00 00 | 2.0 | | | | |

The package AID coding is defined in TS 101 220 [3]. The Connection Oriented Service API package AID is not modified by changes to Major or Minor Version.

The Major Version shall be incremented if a change to the specification introduces byte code incompatibility with the previous version.

The Minor Version shall be incremented if a change to the specification does not introduce byte code incompatibility with the previous version.

Annex C (informative): Bibliography

- Sun Microsystems Java CardTM Specification: "Java CardTM 2.2.2 Application Programming Interface".
- Sun Microsystems Java CardTM Specification: "Java CardTM 2.2.2 Runtime Environment (JCRE) Specification".
- ETSI TS 102 221: "Smart Cards; UICC-Terminal interface; Physical and logical characteristics".
- ETSI TS 102 241: "Smart Cards; UICC Application Programming Interface (UICC API) for Java CardTM".

Annex D (informative): Change history

This annex lists all changes made to the present document.

| | Change History | | | | | | | |
|---------|----------------|-------------|-----|----|-----|--|-------|--------|
| Date | Meeting | Tdoc | CR | Rv | Cat | Cat Changes Old | | New |
| 2010-03 | SCP#43 | SCP-090327 | 001 | - | | Correction of the AID of the Connectivity API. Correction of erroneous clause numbering. | 7.0.0 | 7.1.0 |
| 2011-12 | SCP-53 | SCP(11)0378 | 002 | - | | Definition of a new API to allow applications to use Secure messaging over HTTP(S) | | 11.0.0 |

History

| Document history | | | | | | |
|------------------|---------------|-------------|--|--|--|--|
| V11.0.0 | December 2012 | Publication | | | | |
| | | | | | | |
| | | | | | | |
| | | | | | | |
| | | | | | | |