
# TS 101 346 V6.3.0 (1999-03)

Technical Specification

Digital cellular telecommunications system (Phase 2+);
General Packet Radio Service (GPRS);
Serving GPRS Support Node (SGSN) - Visitors Location
Register (VLR);
Gs interface layer 3 specification
(GSM 09.18 version 6.3.0 Release 1997)



#### Reference

RTS/SMG-030918Q6R2 (cgo03103.PDF)

#### Keywords

Digital cellular telecommunications system, Global System for Mobile communications (GSM), GPRS, Packet Radio, Phase2+

#### **ETSI**

#### Postal address

F-06921 Sophia Antipolis Cedex - FRANCE

#### Office address

650 Route des Lucioles - Sophia Antipolis
Valbonne - FRANCE
Tel.: +33 4 92 94 42 00 Fax: +33 4 93 65 47 16
Siret N° 348 623 562 00017 - NAF 742 C
Association à but non lucratif enregistrée à la
Sous-Préfecture de Grasse (06) N° 7803/88

#### Internet

secretariat@etsi.fr
Individual copies of this ETSI deliverable
can be downloaded from
http://www.etsi.org
If you find errors in the present document, send your
comment to: editor@etsi.fr

#### **Copyright Notification**

No part may be reproduced except as authorized by written permission. The copyright and the foregoing restriction extend to reproduction in all media.

© European Telecommunications Standards Institute 1999. All rights reserved.

# Contents

Intell	llectual Property Rights	
Forev	word	
Intro	oduction	
1	Scope	8
2	References	8
2.1	Normative references	
2.2	Informative references	
3	Definitions, symbols and abbreviations	11
4	Description of the association between a VLR and an SGSN	11
4.1	Association at the VLR	
4.1.1		
4.2	Association at the SGSN	
4.2.1		
4.2.2		
5	Paging for non-GPRS services procedure	1/
5.1	General description	
5.2	Procedures in the VLR	
5.2.1		
5.2.2	· ·	
5.2.3		
5.2.4	8 8	
5.3	Procedures in the SGSN	
6	Location Update for non-GPRS services procedure	1.5
6.1		
6.2	General description	
6.2.1		
6.2.2	1	
6.2.3	1 1	
6.2.4	•	
6.3	Procedures in the VLR	
6.3.1		
6.3.2	1 1	
6.3.3	1	
6.3.4		
7	Non-GPRS alert procedure	19
7.1	General description	19
7.2	Procedures in the VLR	
7.2.1	Alert Initiation	19
7.2.2	Alert Response	20
7.2.3	Alert failure	20
7.2.4	Alert Indication	20
7.2.5	Abnormal cases	20
7.3	Procedures in the SGSN	20
7.3.1	Alert response	20
7.3.2	Alert failure	20
7.3.3	Alert indication.	20
8	Explicit IMSI detach from GPRS services procedure	20
8.1	General description	
8.2	Procedures in the SGSN	
8.2.1	Explicit GPRS detach initiation	21

Explicit GPRS detach Response	
Procedures in the VLR	21
Explicit IMSI detach from non-GPRS services procedure	22
*	
•	
Procedures in the VLR	23
Implicit IMSI detach from non-GPRS services procedure	23
1 Toccuties in the VER.	23
VLR failure procedure	23
General description	
*	
VLR Reset Initiation	24
*	
SGSN failure procedure	24
General description	24
Procedures in the SGSN	
Abnormal cases	
Procedures in the VLR	25
Procedures in the VLR	25
Procedures in the VLR	
Procedures in the VLR	
Procedures in the VLR  HLR failure  General description  Procedures in the SGSN	
Procedures in the VLR  HLR failure	
Procedures in the VLR  HLR failure  General description  Procedures in the SGSN  MS Information procedure  General description	
Procedures in the VLR.  HLR failure  General description  Procedures in the SGSN.  MS Information procedure  General description  Procedures in the VLR	
Procedures in the VLR  HLR failure  General description  Procedures in the SGSN  MS Information procedure  General description	
Procedures in the VLR.  HLR failure.  General description.  Procedures in the SGSN.  MS Information procedure.  General description.  Procedures in the VLR.  Procedures in the SGSN.	25
Procedures in the VLR.  HLR failure  General description  Procedures in the SGSN.  MS Information procedure  General description  Procedures in the VLR  Procedures in the SGSN  MM information procedure.	25
Procedures in the VLR.  HLR failure	25 25 25 26 26 26 27 27
Procedures in the VLR  HLR failure  General description  Procedures in the SGSN  MS Information procedure  General description  Procedures in the VLR  Procedures in the SGSN  MM information procedure  General description  Procedures in the VLR  Procedures in the VLR  General description  Procedures in the VLR	25 25 25 26 26 26 27 27
Procedures in the VLR.  HLR failure	25 25 25 26 26 26 27 27
Procedures in the VLR.  HLR failure  General description  Procedures in the SGSN.  MS Information procedure  General description  Procedures in the VLR  Procedures in the SGSN.  MM information procedure  General description  Procedures in the VLR  Procedures in the VLR  Procedures in the VLR  Procedures in the VLR  Procedures in the SGSN	25 25 25 26 26 26 27 27 27
Procedures in the VLR.  HLR failure	25 25 25 26 26 26 27 27 27
Procedures in the VLR.  HLR failure	25 25 25 26 26 26 27 27 27 27 27
Procedures in the VLR.  HLR failure	25 25 25 25 26 26 26 27 27 27 27 27
Procedures in the VLR  HLR failure  General description  Procedures in the SGSN  MS Information procedure  General description  Procedures in the VLR  Procedures in the SGSN  MM information procedure  General description  Procedures in the VLR  Procedures in the VLR  Error Handling and Future Compatibility  General  Message too short  Unknown or unforeseen message type	25 25 25 25 26 26 26 27 27 27 27 27 27 27 27 28
Procedures in the VLR.  HLR failure	25 25 25 25 26 26 26 27 27 27 27 27 27 27 27 27 27 27 27 27
Procedures in the VLR  HLR failure  General description  Procedures in the SGSN  MS Information procedure  General description  Procedures in the VLR  Procedures in the SGSN  MM information procedure  General description  Procedures in the VLR  Procedures in the VLR  Procedures in the VLR  Procedures in the VLR  Procedures in the SGSN  Error Handling and Future Compatibility  General  Message too short  Unknown or unforeseen message type  Missing mandatory information element  IEs unknown or unforeseen in the message	25 25 25 25 26 26 26 27 27 27 27 27 27 27 27 27 27 27 27 27
Procedures in the VLR  HLR failure  General description  Procedures in the SGSN  MS Information procedure  General description  Procedures in the VLR  Procedures in the VLR  Procedures in the SGSN  MM information procedure.  General description  Procedures in the VLR  Procedures in the VLR  Procedures in the VLR  Procedures in the VLR  Procedures in the SGSN  Error Handling and Future Compatibility  General.  Message too short  Unknown or unforeseen message type  Missing mandatory information element.  IEs unknown or unforeseen in the message.  Out of sequence IEs	25 25 25 26 26 26 27 27 27 27 27 27 27 28 28 28
Procedures in the VLR  HLR failure  General description  Procedures in the SGSN  MS Information procedure  General description  Procedures in the VLR  Procedures in the VLR  Procedures in the SGSN  MM information procedure.  General description  Procedures in the VLR  Procedures in the VLR  Procedures in the VLR  Procedures in the SGSN  Error Handling and Future Compatibility  General.  Message too short  Unknown or unforeseen message type  Missing mandatory information element.  IEs unknown or unforeseen in the message.  Out of sequence IEs  Repeated IEs	25 25 25 25 26 26 26 27 27 27 27 27 27 27 27 27 27 27 27 27
Procedures in the VLR.  HLR failure  General description Procedures in the SGSN  MS Information procedure.  General description Procedures in the VLR. Procedures in the SGSN  MM information procedure  General description Procedures in the SGSN  MM information procedure  General description Procedures in the VLR Procedures in the VLR Procedures in the SGSN  Error Handling and Future Compatibility  General.  Message too short  Unknown or unforeseen message type  Missing mandatory information element.  IEs unknown or unforeseen in the message.  Out of sequence IEs Repeated IEs Syntactically incorrect mandatory IE.	25 25 25 26 26 26 27 27 27 27 27 27 27 27 27 27 27 27 27
Procedures in the VLR	25 25 25 25 26 26 26 27 27 27 27 27 27 27 27 28 28 28 28 28
Procedures in the VLR	25 25 25 25 26 26 26 27 27 27 27 27 27 27 28 28 28 28 28 28
Procedures in the VLR	25 25 25 25 26 26 26 27 27 27 27 27 27 27 28 28 28 28 28 28
Procedures in the VLR  HLR failure  General description  Procedures in the SGSN  MS Information procedure  General description  Procedures in the VLR  Procedures in the VLR  Procedures in the SGSN  MM information procedure.  General description  Procedures in the VLR  Procedures in the VLR  Procedures in the VLR  Procedures in the VLR  Procedures in the SGSN  Error Handling and Future Compatibility  General.  Message too short  Unknown or unforeseen message type  Missing mandatory information element.  IEs unknown or unforeseen in the message.  Out of sequence IEs  Repeated IEs  Syntactically incorrect mandatory IE.  Syntactically incorrect optional IEs  Conditional IE errors  IEs with semantically incorrect contents.	25 25 25 25 26 26 26 26 27 27 27 27 27 27 27 27 27 27 27 27 27
Procedures in the VLR.  HLR failure	25 25 25 25 26 26 26 26 27 27 27 27 27 27 27 28 28 28 28 28 28 28 28 28 28 28
Procedures in the VLR  HLR failure  General description  Procedures in the SGSN  MS Information procedure  General description  Procedures in the VLR  Procedures in the VLR  Procedures in the SGSN  MM information procedure.  General description  Procedures in the VLR  Procedures in the VLR  Procedures in the VLR  Procedures in the VLR  Procedures in the SGSN  Error Handling and Future Compatibility  General.  Message too short  Unknown or unforeseen message type  Missing mandatory information element.  IEs unknown or unforeseen in the message.  Out of sequence IEs  Repeated IEs  Syntactically incorrect mandatory IE.  Syntactically incorrect optional IEs  Conditional IE errors  IEs with semantically incorrect contents.	25 25 25 25 26 26 26 26 27 27 27 27 27 27 28 28 28 28 28 28 28 28 28 28 28 28 28
	Abnormal cases Procedures in the VLR

17.1.2.1	Gs Cause	
17.1.3	BSSAP+-ALERT-REQUEST message	29
17.1.4	BSSAP+-GPRS-DETACH-ACK message	30
17.1.5	BSSAP+-GPRS-DETACH-INDICATION message	30
17.1.5.1	Cell global identity	30
17.1.6	BSSAP+-IMSI-DETACH-ACK message	30
17.1.7	BSSAP+-IMSI-DETACH-INDICATION message	31
17.1.7.1	Cell global identity	31
17.1.7.2	Location information age	
17.1.8	BSSAP+-LOCATION-UPDATE-ACCEPT message	
17.1.8.1	New TMSI, or IMSI	
17.1.9	BSSAP+-LOCATION-UPDATE-REJECT message	
17.1.10	BSSAP+-LOCATION-UPDATE-REQUEST message	
17.1.10.1	Old location area identifier	
17.1.10.2	New cell global identity	
17.1.11	BSSAP+-MM-INFORMATION-REQUEST	
17.1.11.1	MM information	
17.1.12	BSSAP+-MOBILE-STATUS message	
17.1.12.1	IMSI	
17.1.13	BSSAP+-MS-ACTIVITY-INDICATION message	
17.1.13.1	Cell global identity	
17.1.13.1	BSSAP+-MS-INFORMATION-REQUEST message	33
17.1.15	BSSAP+-MS-INFORMATION-RESPONSE message	
17.1.15	IMEI	
17.1.15.1	IMIESV	
17.1.15.2	Cell global identity	
17.1.15.3	Location information age	
17.1.15.4	Mobile station state	
17.1.15.5		
	BSSAP+-MS-UNREACHABLE message	
17.1.16.1	Gs Cause	
17.1.17	BSSAP+-PAGING-REJECT message	
17.1.18	BSSAP+-PAGING-REQUEST message	
17.1.18.1	TMSI	
17.1.18.2	Location area identifier	
17.1.18.3	Channel needed	
17.1.18.4	eMLPP priority	
17.1.19	BSSAP+-RESET-ACK message	
17.1.19.1	SGSN number	
17.1.19.2	VLR number	
17.1.20	BSSAP+-RESET-INDICATION message	
17.1.20.1	SGSN number	
17.1.20.2	VLR number	
17.1.21	BSSAP+-TMSI-REALLOCATION-COMPLETE message	
17.1.21.1	Cell global identity	37
18 Me	essage format and information element coding	38
18.1	Overview	
18.2	Message type	
18.3	Information Element Identifiers	
18.4	Information elements	
18.4.1		
	Cell global identity	
18.4.2	Channel needed	
18.4.3	eMLPP Priority	
18.4.4	Erroneous message	
18.4.5	GPRS location update type	
18.4.6	Gs cause	
18.4.7	IMEI	
18.4.8	IMEISV	
18.4.9	IMSI	
18.4.10	IMSI detach from GPRS service type	
18.4.11	IMSI detach from non-GPRS service type	44

18.4.12	Information requested	45
18.4.13	Location area identifier	45
18.4.14	Location information age	
18.4.15	MM information	
18.4.16	Mobile identity	46
18.4.17	Mobile station classmark 1	
18.4.18	Mobile station state	
18.4.19	PTMSI	47
18.4.20	Reject cause	
18.4.21	SGSN number	
18.4.22	TMSI	48
18.4.23	VLR number	48
19 L	ist of system variables	49
19.1	Timers	49
19.2	Retry counters	
Annex	A (informative): Document Change Request History	51
History		52

# Intellectual Property Rights

IPRs essential or potentially essential to the present document may have been declared to ETSI. The information pertaining to these essential IPRs, if any, is publicly available for **ETSI members and non-members**, and can be found in SR 000 314: "Intellectual Property Rights (IPRs); Essential, or potentially Essential, IPRs notified to ETSI in respect of ETSI standards", which is available **free of charge** from the ETSI Secretariat. Latest updates are available on the ETSI Web server (http://www.etsi.org/ipr).

Pursuant to the ETSI IPR Policy, no investigation, including IPR searches, has been carried out by ETSI. No guarantee can be given as to the existence of other IPRs not referenced in SR 000 314 (or the updates on the ETSI Web server) which are, or may be, or may become, essential to the present document.

### **Foreword**

This Technical Specification (TS) has been produced by the Special Mobile Group (SMG).

The present document specifies procedures used between the Serving GPRS Support Node (SGSN) and the Visitors Location Register (VLR) for co-ordination between GSM circuit switched services and GSM packet data services within the digital cellular telecommunications system (Phase 2+).

The contents of the present document are subject to continuing work within SMG and may change following formal SMG approval. Should SMG modify the contents of the present document it will then be republished by ETSI with an identifying change of release date and an increase in version number as follows:

Version 6.x.y

where:

- 6 GSM Phase 2+ Release 1997
- x the second digit is incremented for all changes of substance, i.e. technical enhancements, corrections, updates,
- y the third digit is incremented when editorial only changes have been incorporated in the specification.

## Introduction

The present document specifies or references the procedures to provide co-ordination between the GSM circuit switched services controlled at the Visitors Location Register (VLR) and the GSM packet switched services controlled at the Serving GPRS Support Node (SGSN). The procedures specified in the present document are intended to optimise the use of the resources when an MS supports both GSM circuit switched services and GSM packet switched services.

# 1 Scope

The present document specifies or references procedures used on the Serving GPRS Support Node (SGSN) to Visitors Location Register (VLR) interface for interoperability between GSM circuit switched services and GSM packet data services.

The present document specifies the layer 3 messages and procedures on the Gs interface to allow coordination between databases and to relay certain messages related to GSM circuit switched services over the GPRS subsystem.

The functional split between VLR and SGSN is defined in GSM 03.60. The required procedures between VLR and SGSN are defined in detail in the present document.

# 2 References

The following documents contain provisions which, through reference in this text, constitute provisions of the present document.

- References are either specific (identified by date of publication, edition number, version number, etc.) or non-specific.
- For a specific reference, subsequent revisions do not apply.
- For a non-specific reference, the latest version applies.
- A non-specific reference to an ETS shall also be taken to refer to later versions published as an EN with the same number.

### 2.1 Normative references

•••	Tromative references
[1]	GSM 01.04: "Digital cellular telecommunications system (Phase 2+); Abbreviations and acronyms".
[2]	GSM 02.06: "Digital cellular telecommunications system (Phase 2+); Types of Mobile Stations (MS)".
[3]	GSM 02.07: "Digital cellular telecommunications system (Phase 2+); Mobile Station (MS) features".
[4]	GSM 02.60: "Digital cellular telecommunications system (Phase 2+); General Packet Radio Service (GPRS); Service description; Stage 1".
[5]	GSM 03.03: "Digital cellular telecommunications system (Phase 2+); Numbering, addressing and identification".
[6]	GSM 03.07: "Digital cellular telecommunications system (Phase 2+); Restoration procedures".
[7]	GSM 03.22: "Digital cellular telecommunications system (Phase 2+); Functions related to Mobile Station (MS) in idle mode and group receive mode".

- [9] GSM 03.64: "Digital cellular telecommunications system (Phase 2+); Overall description of the General Packet Radio Service (GPRS) Radio interface; Stage 2".
- [10] GSM 04.07: "Digital cellular telecommunications system (Phase 2+); Mobile radio interface signalling layer 3; General aspects".

- [11] GSM 04.08: "Digital cellular telecommunications system (Phase 2+); Mobile radio interface layer 3 specification".
- [12] GSM 04.64: "Digital cellular telecommunications system (Phase 2+), General Packet Radio Service (GPRS); Logical Link Control (LLC)".
- [13] GSM 04.65: "Digital cellular telecommunications system (Phase 2+); General Packet Radio Service (GPRS); Subnetwork Dependent Convergence Protocol (SNDCP)".
- [14] GSM 08.08: "Digital cellular telecommunications system (Phase 2+); Mobile Switching Centre Base Station System (MSC BSS) interface: Layer 3 specification".
- [15] GSM 08.18: "Digital cellular telecommunications system (Phase 2+); General Packet Radio Service (GPRS); Serving GPRS Support Node (SGSN) Base Station System (BSS): BSS GPRS Protocol (BSSGP)".
- [16] GSM 08.60: "Digital cellular telecommunications system (Phase 2+); Inband control of remote transcoders and rate adaptors for Enhanced Full Rate (EFR) and full rate traffic channels."
- [17] GSM 09.02: "Digital cellular telecommunications system (Phase 2+); Mobile Application Part (MAP) specification".
- [18] GSM 09.08: "Digital cellular telecommunications system (Phase 2+); Application of Base Station System Application Part (BSSAP) on the E-interface".
- [19] GSM 09.10: "Digital cellular telecommunications system (Phase 2+); General Packet Radio Service (GPRS); Serving GPRS Support Node (SGSN) Visitors Location Register (VLR): Gs interface Layer 2 specification".
- [20] GSM 09.16: "Digital cellular telecommunications system (Phase 2+); General Packet Radio Service (GPRS); Serving GPRS Support Node (SGSN) Visitors Location Register (VLR): Gs interface Layer 2 specification".
- [21] CCITT Recommendation E.164: "Numbering plan for the ISDN era".

#### 2.2 Informative references

- [22] GSM 01.61: "Digital cellular telecommunications system (Phase 2+); GPRS ciphering algorithm requirements".
- [23] GSM 02.01: "Digital cellular telecommunications system (Phase 2+); Principles of telecommunication services supported by a GSM Public Land Mobile Network (PLMN)".
- [24] GSM 02.02: "Digital cellular telecommunications system (Phase 2+); Bearer Services (BS) supported by a GSM Public Land Mobile Network (PLMN)".
- [25] GSM 02.03: "Digital cellular telecommunications system (Phase 2+); Teleservices supported by a GSM Public Land Mobile Network (PLMN)".
- [26] GSM 02.08: "Digital cellular telecommunications system (Phase 2+); Quality of service".
- [27] GSM 02.09: "Digital cellular telecommunications system (Phase 2+); Security aspects".
- [28] GSM 02.11: "Digital cellular telecommunications system (Phase 2+); Service accessibility".
- [29] GSM 02.16: "Digital cellular telecommunications system (Phase 2+); International Mobile station Equipment Identities (IMEI)".
- [30] GSM 02.17: "Digital cellular telecommunications system (Phase 2+); Subscriber identity modules Functional characteristics".
- [31] GSM 02.30: "Digital cellular telecommunications system (Phase 2+); Man-Machine Interface (MMI) of the Mobile Station (MS)".

[32]	GSM 03.61: "Digital cellular telecommunications system (Phase 2+); General Packet Radio
	Service (GPRS); Point to Multipoint Multicast Service Description; Stage 2".

- [33] GSM 03.62: "Digital cellular telecommunications system (Phase 2+); General Packet Radio Service (GPRS); Point to Multipoint Group Call Service Description; Stage 2".
- [34] GSM 04.01: "Digital cellular telecommunications system (Phase 2+); Mobile Station Base Station System (MS BSS) interface General aspects and principles".
- [35] GSM 04.02: "Digital cellular telecommunications system (Phase 2+); GSM Public Land Mobile Network (PLMN) access reference configuration".
- [36] GSM 04.03: "Digital cellular telecommunications system (Phase 2+); Mobile Station Base Station System (MS BSS) interface Channel structures and access capabilities".
- [37] GSM 04.04: "Digital cellular telecommunications system (Phase 2+); layer 1 General requirements".
- [38] GSM 04.05: "Digital cellular telecommunications system (Phase 2+); Data Link (DL) layer General aspects".
- [39] GSM 04.06: "Digital cellular telecommunications system (Phase 2+); Mobile Station Base Station System (MS BSS) interface Data Link (DL) layer specification".
- [40] GSM 04.11: "Digital cellular telecommunications system (Phase 2+); Point-to-Point (PP) Short Message Service (SMS) support on mobile radio interface".
- [41] GSM 04.22: "Digital cellular telecommunications system (Phase 2+); Radio Link Protocol (RLP) for data and telematic services on the Mobile Station Base Station System (MS BSS) interface and the Base Station System Mobile-services Switching Centre (BSS MSC) interface".
- [42] GSM 07.60: "Digital cellular telecommunications system (Phase 2+), Mobile Station (MS) supporting GPRS".
- [43] GSM 08.06: "Digital cellular telecommunications system (Phase 2+); Signalling transport mechanism specification for the Base Station System Mobile Switching Centre (BSS MSC) interface".
- [44] GSM 08.14: "Digital cellular telecommunications system (Phase 2+); General Packet Radio Service (GPRS); Serving GPRS Support Node (SGSN) Base Station System (BSS): Gb interface layer 1".
- [45] GSM 08.16: "Digital cellular telecommunications system (Phase 2+); General Packet Radio Service (GPRS); Serving GPRS Support Node (SGSN) Base Station System (BSS): Network Service".
- [46] GSM 09.60: "Digital cellular telecommunications system (Phase 2+), General Packet Radio Service (GPRS); GPRS Tunnelling Protocol (GTP) across the Gn and Gp Interface".
- [47] GSM 09.61: "Digital cellular telecommunications system (Phase 2+), General requirements on interworking between the Public Land Mobile Network (PLMN) supporting General Packet Radio Service (GPRS) and Packet Data Networks (PDN)".
- [48] GSM 12.00 (ETS 300 612-1): "Digital cellular telecommunications system (Phase 2+); Objectives and structure of Network Management (NM)".
- [49] GSM 12.01 (ETS 300 612-2): "Digital cellular telecommunications system (Phase 2+); Common aspects of GSM Network Management (NM)".
- [50] GSM 12.02: "Digital cellular telecommunications system (Phase 2+); Subscriber, Mobile Equipment (ME) and services data administration".
- [51] GSM 12.03: "Digital cellular telecommunications system (Phase 2+); Security management".

[52]	GSM 12.13: "Digital cellular telecommunications system (Phase 2+); Maintenance of the Mobileservices Switching Centre (MSC)".
[53]	GSM 12.14: "Digital cellular telecommunications system (Phase 2+); Maintenance of location registers".
[54]	GSM 12.20: "Digital cellular telecommunications system (Phase 2+); Network Management (NM) procedures and messages".
[55]	GSM 12.22: "Digital cellular telecommunications system (Phase 2+); Interworking of GSM Network Management (NM) procedures and messages at the Base Station Controller (BSC)".
[56]	CCITT Recommendations I.130: "General modelling methods - Method for the characterisation of telecommunication services supported by an ISDN and network capabilities of an ISDN".
[57]	CCITT Recommendation Q.65: "Methodology - Stage 2 of the method for the characterization of services supported by an ISDN".
[58]	CCITT Recommendation Q.702: "Specifications of Signalling System No. 7 - Signalling data link".
[59]	CCITT Recommendation Q.703: "Signalling link".
[60]	CCITT Recommendation Q.704: "Signalling network functions and messages".
[61]	CCITT Recommendation Q.711 (3/93): "Functional description of the signalling connection control part".
[62]	CCITT Recommendation Q.712 (3/93): "Definition and function of SCCP messages".
[63]	CCITT Recommendation Q.713 (3/93): "SCCP formats and codes".
[64]	CCITT Recommendation Q.714 (3/93): "Signalling connection control part procedures".

# 3 Definitions, symbols and abbreviations

Unless listed below, the definitions, symbols and abbreviations are listed in GSM 01.04 or GSM 03.60.

# 4 Description of the association between a VLR and an SGSN

The Gs interface connects the databases in the MSC/VLR and the SGSN. The procedures described in this technical specification are used to co-ordinate the location information of MSs that are IMSI attached to both GPRS and non-GPRS services. The Gs interface is also used to convey some circuit switched related procedures via the SGSN.

The basis for the interworking between a VLR and an SGSN is the existence of an association between those entities per MS. An association consists of the SGSN storing the number of the VLR serving the MS for circuit switched services and the VLR storing the number of the SGSN serving the MS for packet switched services. The association is only applicable to MSs in class-A mode of operation and MSs in class-B mode of operation.

All the messages described in this TS use the SCCP class 0 connectionless service.

When the return option in SCCP is used and the sender receives an N\_NOTICE indication from SCCP, the sending entity shall report to the Operation and Maintenance system (see ITU-T Q.714).

The behaviour of the VLR and the SGSN entities related to the Gs interface are defined by the state of the association for an MS. Individual states per association, i.e. per MS in class-A mode of operation and MS in class-B mode of operation, are held at both the VLR and the SGSN.

### 4.1 Association at the VLR

The states associated to the Gs interface in the VLR are specified in this subclause. The state diagram at the VLR is shown in figure 4.1. The state diagram does not include the message error handling specified in clause 16.

#### 4.1.1 States at the VLR

#### **Gs-NULL**

There is no association with an SGSN for the MS and therefore the VLR considers that the MS is IMSI detached for GPRS services. In this state no BSSAP+-MS-INFORMATION-REQUEST or BSSAP+-MM-INFORMATION-REQUEST messages are sent to the SGSN. The VLR may initiate paging on the Gs interface if the 'Confirmed by Radio Contact' restoration indicator in the VLR is set to 'false' (see GSM 03.07). Any message from the SGSN is ignored apart from the BSSAP+-LOCATION-UPDATE-REQUEST message.

#### LA-UPDATE PRESENT

The VLR has received a BSSAP+-LOCATION-UPDATE-REQUEST message from the SGSN. In this state the VLR may be waiting for the outcome of the Update Location procedure from the HLR. The VLR shall send BSSAP+-PAGING-REQUEST messages to MSs in class-A and MSs in class-B mode of operation via only the Gs interface.

#### **Gs-ASSOCIATED**

The VLR considers that the MS is attached to both GPRS and non-GPRS services. In this state the VLR sends BSSAP+-PAGING-REQUEST messages to MSs in class-A mode of operation and and MSs in class-B mode of operation via only the Gs interface. The VLR can perform the MS Identification procedure and the MM information procedure.

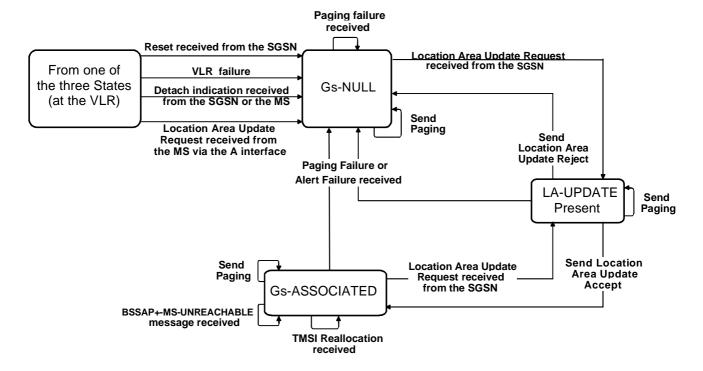


Figure 4.1/GSM 09.18: State diagram at the VLR

### 4.2 Association at the SGSN

The states and MM context variables associated to the Gs interface in the SGSN are specified in this subsection. The state diagram at the SGSN is shown in figure 4.2. The state diagram does not include the message error handling specified in section 16.

#### 4.2.1 MM context variables at the SGSN

#### VLR-Reliable: Boolean

Set to 'false' when the SGSN has received a reset indication from the VLR. The SGSN shall request to the MS, upon reception of the next routeing area update (either routeing area update only or combined routeing and location area update) procedure, to re-attach to non-GPRS services if the MS is still IMSI attached to non-GPRS services.

#### SGSN-Reset: Boolean

Set to 'true' when the SGSN restarts after a failure. The 'SGSN-Reset' variable is unique within an SGSN and it applies to all the MM context stored in the SGSN.

#### 4.2.2 States at the SGSN

#### **Gs-NULL**

There is no association with a VLR for the MS and therefore the SGSN considers that the MS is IMSI detached of non-GPRS services. In this state the SGSN accepts BSSAP+-PAGING-REQUEST messages to MSs only if the 'SGSN-Reset' restoration indicator in the SGSN is set to 'true'.

#### LA-UPDATE Requested

The SGSN has sent a BSSAP+-LOCATION-UPDATE-REQUEST message to the VLR. In this state the SGSN waits for the outcome of the Location Update for non-GPRS procedure at the VLR before sending the response to the MS. In this state the SGSN accepts BSSAP+-PAGING-REQUEST messages.

#### **Gs-ASSOCIATED**

The SGSN stores an association for that MS. In this state the SGSN performs the Location Update for non-GPRS services procedure towards the VLR for MSs in class-A and MSs in class-B mode of operation when the MS moves to a new LA.

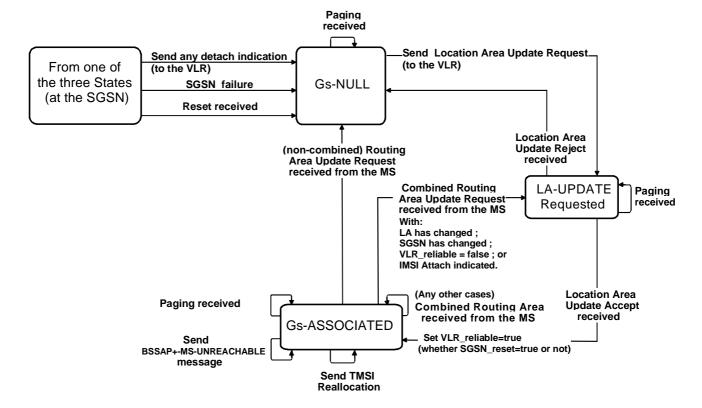


Figure 4.2/GSM 09.18: State diagram at the SGSN

# 5 Paging for non-GPRS services procedure

## 5.1 General description

This procedure is used by the VLR to send a BSSAP+-PAGING-REQUEST message to an MS via the GPRS service. This procedure applies to MSs that are simultaneously IMSI attached for GPRS services and non-GPRS services. The procedure can be performed simultaneously with any other procedure at the Gs interface.

### 5.2 Procedures in the VLR

The VLR shall handle the timers, queuing and retransmission for sending the BSSAP+-PAGING-REQUEST message on the Gs interface in the same way that it handles the sending of a PAGING message on the A interface.

### 5.2.1 Paging Initiation

When a VLR has to page a GPRS MS it shall check whether the MSC has an SCCP connection for that MS. If no SCCP connection exists the VLR checks the state of the association to an SGSN and the value of the restoration indicators for that MS. The VLR sends BSSAP+-PAGING-REQUEST messages to the SGSN if the state of the association for the MS is Gs-ASSOCIATED, LA-UPDATE-PRESENT or if the state of the association is Gs-NULL and the 'Confirmed by Radio Contact' restoration indicator is set to 'false'. The sending of the BSSAP+-PAGING-REQUEST message does not change the state of the association with the SGSN.

If the 'Confirmed by Radio Contact' restoration indicator is set to 'true', the VLR shall include the Location area identifier IE into the BSSAP+-PAGING-REQUEST message, otherwise (i.e. after a VLR failure) the Location area identifier IE shall not be included. When sending the BSSAP+-PAGING-REQUEST message, the VLR shall start timer T5.

If the state of the association is Gs-NULL and the restoration indicator 'Confirmed by Radio Contact' is set to 'false', the VLR shall also perform a search procedure as specified in GSM 03.18.

# 5.2.2 Paging Response

The VLR stops the paging procedure on expiry of timer T5 or on receipt of an SCCP connection establishment containing the Initial L3 message from the MS via the A interface.

# 5.2.3 Paging Failure

On receipt of a BSSAP+-PAGING-REJECT message before the timer T5 expires, the VLR stops timer T5, the association is moved to the Gs-NULL state and within this state the association is marked with the contents of the Gs Cause IE.

#### 5.2.4 MS unreachable

On receipt of a BSSAP+-MS-UNREACHABLE message before the timer T5 expires, the VLR stops timer T5 and the paging procedure for that paging request towards the SGSN is stopped. The state of the association at the VLR is not changed.

### 5.3 Procedures in the SGSN

The SGSN accepts BSSAP+-PAGING-REQUEST messages in any state of the association apart from Gs-NULL. Nevertheless the SGSN also accepts BSSAP+-PAGING-REQUEST messages in the Gs-NULL state if the 'SGSN-Reset' restoration indicator at the SGSN is set to 'true'. When an SGSN receives a BSSAP+-PAGING-REQUEST message from a VLR, the SGSN shall first check if the MS is known by the SGSN. The handling of the paging request depends on the state of the association and the MM context variables at the SGSN:

a) The MS is known and the restoration indicator 'SGSN-Reset' at the SGSN is set to 'false':

- If the MS is considered to be IMSI attached for GPRS and non-GPRS services (i.e. the association is not in the state Gs-NULL), the SGSN shall page the MS based on the location information stored in the SGSN.
- If the MS is marked as IMSI detached for GPRS services or IMSI (implicitly or explicitly) detached for non-GPRS services (i.e. the state of the association is Gs-NULL), the SGSN shall return a BSSAP+-PAGING-REJECT message to that VLR indicating in the Gs Cause IE the detach circumstance ('IMSI detached for GPRS services', 'IMSI detached for non-GPRS services').
- If the MS is marked as unreachable (i.e. the PPF flag is set to 'false') the SGSN shall return a BSSAP+-MS-UNREACHABLE message to that VLR indicating in the Gs Cause IE 'MS unreachable'. The state of the association does not change at the SGSN.
- b) The MS is known and the restoration indicator 'SGSN-Reset' at the SGSN is set to 'true':
  - If the BSSAP+-PAGING-REQUEST message includes the Location area identifier IE, the SGSN shall page the MS in all the routeing areas served by the SGSN that are included in the location area indicated in the Location area identifier IE.
  - If the BSSAP+-PAGING-REQUEST message does not include the Location area identifier IE, the SGSN may page in all the routeing areas served by the SGSN that are also served by the sending VLR.
- c) The MS is not known and the restoration indicator 'SGSN-Reset' at the SGSN is set to 'false':
  - The SGSN shall return a BSSAP+-PAGING-REJECT message to that VLR indicating in the Gs Cause IE 'IMSI unknown'.
- d) The MS is not known and the restoration indicator 'SGSN-Reset' at the SGSN is set to 'true':
  - If the VLR provides the Location area identifier IE, the SGSN shall page within the location area indicated by the VLR. Otherwise the SGSN may page in all the routeing areas served by the SGSN that are also served by the sending VLR.

If the SGSN accepts the paging request, the SGSN shall process the BSSAP+-PAGING-REQUEST message before sending the message on the Gb interface. The result of the processing on the BSSAP+-PAGING-REQUEST message is the PAGING CS message (see GSM 08.18) sent on the Gb interface.

The SGSN shall not retransmit the PAGING CS message.

If within the SGSN area there are cells that do not support GPRS services, the SGSN shall group these cell under a 'null RA'. The SGSN will perform the paging procedure described above within both the RA(s) derived from the location information and the 'null RA' (see GSM 04.08).

Note: the eMLPP priority information element relates to relative priorities within the paged MS and not to the priority in the sending of PAGING CS messages by the BSS.

# 6 Location Update for non-GPRS services procedure

# 6.1 General description

The location update for non-GPRS services procedure is a general procedure used by MSs in class-A mode of operation and MSs in class-B mode of operation. This procedure allows MSs and network to perform:

- Combined IMSI attach for GPRS and non-GPRS services.
- IMSI attach for non-GPRS services if the MS is already IMSI attached for GPRS services.
- IMSI attach for GPRS services indication to the VLR if the MS is already IMSI attached for non-GPRS services
- Normal Location Update procedure to the VLR if the MS is IMSI attached for both GPRS and non-GPRS services.
- Reallocation of TMSI to an MS.

The Location Update for non-GPRS services procedures in the Gs interface is always started as a consequence of a direct action by the MS. The combined routeing area update procedure is further specified in GSM 03.60 and 04.08.

The Location Update for non-GPRS services procedure is used by the SGSN to forward to the VLR those parts of the combined routeing area update or IMSI attach procedure which belong to the non-GPRS services. This means that non-GPRS related requests which are included in the combined request, are sent from the SGSN to the VLR. The procedure is also used by the SGSN to indicate to the VLR when an IMSI attach to GPRS services has been performed by an MS that was already IMSI attached to non-GPRS services. The SGSN may also forward a BSSAP+-TMSI-REALLOCATION-COMPLETE message from the MS to the VLR.

The VLR shall acknowledge the BSSAP+-LOCATION-UPDATE-REQUEST message. When the VLR processes the request it does not perform authentication because it relies on the SGSN's security functions.

When an MS is IMSI attached for GPRS and non-GPRS services, any implicit detach timer in the VLR shall be stopped. Instead the Paging Proceed Flag in the SGSN is used to determine the likely availability of the MS to the network. The SGSN does not report to the VLR upon reception of the periodic Routeing Area Update message. When the MS performs a detach only from the GPRS system the GPRS detach indication to the VLR shall cause the VLR's implicit detach timer to be restarted from its initial value.

If the SGSN performs an implicit detach for both GPRS and non-GPRS traffic, then the SGSN shall indicate to the VLR a BSSAP+-IMSI-DETACH-INDICATION message with cause 'Implicit SGSN initiated IMSI detach from non-GPRS service', as further described in section 'Implicit IMSI detach from non-GPRS service procedure' (the implicit IMSI detach message indicates that the MS is unavailable for both GPRS and non-GPRS services).

The IMSI attach for GPRS services to the VLR, when the MS is already IMSI attached for non-GPRS services, is requested by the MS sending a combined IMSI attach for GPRS and non-GPRS services message to the SGSN, as further specified in GSM 03.60 and 04.08.

### 6.2 Procedures in the SGSN

The Location Update for non-GPRS services is initiated with a routeing area update procedure or a IMSI/GPRS attach procedure. On receipt of a Routeing Area Update message, the SGSN shall handle the GPRS related request as specified in GSM 04.08. The Location Update for non-GPRS services procedure may be handled by the SGSN in parallel to the Update Location procedure to the HLR. The SGSN shall wait for the outcome of both location update procedures towards the VLR and the HLR before sending the response message to the MS (see GSM 04.08).

## 6.2.1 Location Update Initiation

If timer T6-1 is not running, the SGSN shall start the Location Update for non-GPRS service procedure when it receives from the MS:

- An Attach request indicating combined IMSI and GPRS attach;
- An Attach request indicating IMSI only attach;
- A Routeing Area Update request indicating that the Location Area has changed; or
- A Routeing Area Update request when the SGSN serving the MS has changed.

The number of the VLR is derived from the RAI where the MS is camping. The SGSN starts Timer T6-1. The BSSAP+-LOCATION-UPDATE-REQUEST message includes the old Location Area Identifier received from the MS. The SGSN shall also include the new Location Area Identifier where the MS is currently camping. The new LAI is derived from the RAI.

The BSSAP+-LOCATION-UPDATE-REQUEST message includes the type of location update performed by the MS in the GPRS location update type IE. If the MS has performed an attach request, the SGSN indicates 'IMSI attach', otherwise the SGSN indicates 'Normal location update'.

If timer T6-1 is running:

If the SGSN receives from the MS:

- An Attach request indicating combined IMSI and GPRS attach;
- An Attach request indicating IMSI only attach; or
- A Routeing Area Update request indicating that the Location Area has changed.

#### Then:

- If the new LAI is the same as in the outstanding request, the SGSN shall not process this new request and shall wait for the VLR's response to the ongoing procedure; or
- If the new LAI is different but is in the same VLR as the outstanding request:
  - any response from the VLR to the oustanding request is ignored;
  - Timer T6-1 shall stopped and reset; and
  - The SGSN shall start the Location Update for non-GPRS service procedure; or
- If the new LAI is different, and is in a different VLR to the outstanding request:
  - Any response from the previously addressed VLR to the oustanding request is ignored;
  - Timer T6-1 shall stopped and reset; and
  - the SGSN shall start the Location Update for non-GPRS service procedure.

When the SGSN receives from the MS a Routeing Area Update request and the SGSN serving the MS has changed, the SGSN shall stop and reset timer T6-1.

### 6.2.2 Location Update Response

If the SGSN receives a BSSAP+-LOCATION-UPDATE-ACCEPT message from the VLR, the SGSN shall:

stop timer T6-1 and

- Move the state of the association to Gs-ASSOCIATED;
- Set the the MM context variable 'VLR-Reliable' to 'true'; and
- Indicate to the MS the acceptance of the VLR to the Location Update procedure. The message to the MS includes the Routeing Area Identity, from which the MS is able to extract the location area identity for which the location update procedure succeeded (see GSM 04.08).

The SGSN shall wait for the outcome of the Location Update for non-GPRS service procedure towards the VLR before sending a response to location update procedure to the MS. Any Reject cause that needs to be reported to the MS is specified in GSM 04.08

If the VLR included the Mobile Identity IE in the BSSAP+-LOCATION-UPDATE-ACCEPT message, the SGSN shall forward the information received to the MS. This will cause the MS to perform a TMSI reallocation procedure. The SGSN shall send to the VLR the BSSAP+-TMSI-REALLOCATION-COMPLETE message when the SGSN receives the Routeing Area Complete message from the MS.

### 6.2.3 Location Update Failure

If the SGSN receives a BSSAP+-LOCATION-UPDATE-REJECT message from the VLR, the SGSN shall:

- Stop timer T6-1;
- Move the state of the association to Gs-NULL; and
- Indicate to the MS the rejection of the VLR of the Location Update procedure as specified in GSM 04.08. The Reject cause value sent by the VLR shall be forwarded to the MS.

#### 6.2.4 Abnormal cases

If timer T6-1 expires, the SGSN shall abort the Location Update for non-GPRS service procedure and indicate this to the MS with the Reject cause value 'Service option temporarily out of order'. The state of the association to the VLR shall be Gs-NULL.

If the SGSN receives a BSSAP+LOCATION-UPDATE-ACCEPT message and timer T6-1 is not running then:

- If timer T8 is running (see section 8), the message shall be ignored;
- If timer T9 is running (see section 9), the message shall be ignored; or
- If timers T8 and T9 are not running:
  - If the state of the association to the VLR is GS-ASSOCIATED, the message shall be ignored; or
  - If the state of the association to the VLR is different than GS-ASSOCIATED, the message shall be treated as a message incompatible with the protocol state of the SGSN (see section 16.3).

### 6.3 Procedures in the VLR

When a VLR receives a BSSAP+-LOCATION-UPDATE-REQUEST message it shall check whether the IMSI is known. If the IMSI is not known the VLR shall retrieve the MM context of the MS from the HLR.

### 6.3.1 Location Update Response

If the Location Update is accepted by the VLR and, if necessary by the HLR, the VLR shall:

- Move the association to the Gs-ASSOCIATED state;
- Set the restoration indicator 'Confirmed by Radio Contact' to 'true';
- Update the association by storing the SGSN number included in the BSSAP+-LOCATION-UPDATE-REQUEST message; and
- Send a BSSAP+-LOCATION-UPDATE-ACCEPT message to the sending SGSN. This message includes the Location Area Identification received in the new Location Area Identification IE in the previous BSSAP+-LOCATION-UPDATE-REQUEST message.

### 6.3.2 Location Update Failure

If the Location Update is rejected by the VLR it shall:

- Send a BSSAP+-LOCATION-UPDATE-REJECT message to the SGSN with the appropriate reject cause as indicated in GSM 04.08; and
- Move the association from any state to Gs-NULL.

### 6.3.3 TMSI reallocation procedure

If the VLR decides to reallocate the TMSI to the MS it shall include the new TMSI in the BSSAP+-LOCATION-UPDATE-ACCEPT message. If the VLR decides to deallocate the TMSI of the MS it shall include the IMSI of the MS in the BSSAP+-LOCATION-UPDATE-ACCEPT message. After sending the BSSAP+-LOCATION-UPDATE-ACCEPT message the VLR starts timer T6-2.

Upon receipt of the BSSAP+-TMSI-REALLOCATION-COMPLETE message, the VLR stops the timer T6-2 and either considers the new TMSI as valid or, if an IMSI was sent to the MS, considers the old TMSI as deleted.

If no BSSAP+-TMSI-REALLOCATION-COMPLETE message is received by the VLR before the timer T6-2 expires, the VLR aborts the TMSI reallocation procedure. The VLR may still perform the TMSI reallocation procedure via the A interface. The outcome of the TMSI reallocation procedure does not change the state of the association. The VLR uses the IMSI or the new TMSI for paging.

#### 6.3.4 Abnormal cases

#### i) MM signalling via A interface

If the VLR receives a Location Update request or an IMSI detach indication from the MS by the A interface when the state of the association in the VLR is not Gs-NULL, the VLR shall move the state of the association to Gs-NULL.

#### ii) Additional Location Update Request

If the state of the association in the VLR is in the LA-UPDATE PRESENT state and a BSSAP+-LOCATION-UPDATE-REQUEST message is received, then:

- If the message is from the same SGSN and indicates the same New Location Area as the outstanding location update request, then this additional BSSAP+-LOCATION-UPDATE-REQUEST message shall be ignored;
- If the message is from the same SGSN but indicates a different New Location Area to the outstanding location update request, then this additional BSSAP+-LOCATION-UPDATE-REQUEST message shall be treated and the VLR shall not send any response to the previous BSSAP+-LOCATION-UPDATE-REQUEST message; or
- If the message is from a different SGSN (indicating either the same or different New Location Area) to the outstanding location update request, then this additional BSSAP+-LOCATION-UPDATE-REQUEST message shall be treated and the VLR shall not send any response to the previous BSSAP+-LOCATION-UPDATE-REQUEST message.

#### iii) Detach signalling from SGSN

If the state of the association in the VLR is in the LA-UPDATE PRESENT state and either a BSSAP+-GPRS-DETACH-INDICATION or a BSSAP+-IMSI-DETACH-INDICATION message is received, then, the Location Update for non-GPRS services procedure shall be abandoned in the VLR (neither a BSSAP+LOCATION-UPDATE-ACCEPT nor a BSSAP+LOCATION-UPDATE-REJECT messages is sent) and the further actions described in sections 8 or 9 or 10 are followed.

# 7 Non-GPRS alert procedure

# 7.1 General description

This procedure is used by the VLR to request from an SGSN an indication when activity (either signalling or data transmission) from an MS is detected. This procedure can be invoked at any time by the VLR. The BSSAP+-ALERT-REQUEST message shall be acknowledged by the SGSN.

#### 7.2 Procedures in the VLR

#### 7.2.1 Alert Initiation

The VLR may start the Non-GPRS alert procedure at any time. When the VLR wants to request to an SGSN that further activity from an MS shall reported by the SGSN, the VLR shall send an BSSAP+-ALERT-REQUEST message to that SGSN. The VLR starts timer T7 when the BSSAP+-ALERT-REQUEST message is sent.

### 7.2.2 Alert Response

When a BSSAP+-ALERT-ACK message is received, the VLR shall stop the timer T7. The state of the association is not changed.

#### 7.2.3 Alert failure

If a BSSAP+-ALERT-REJECT message is received, the VLR shall stop the timer T7, move the state of the association to Gs-NULL and within this state the association is marked with the contents of the Gs Cause IE.

#### 7.2.4 Alert Indication

The VLR shall not change the state of the association upon reception of an BSSAP+-MS-ACTIVITY-INDICATION message.

#### 7.2.5 Abnormal cases

If no BSSAP+-ALERT-ACK message is received before the timer T7 expires, the VLR shall retransmit the BSSAP+-ALERT-REQUEST message a maximum of N7 times. If no BSSAP+-ALERT-ACK message is received after that, a report shall be made to the O&M system. The state of the association is not changed.

### 7.3 Procedures in the SGSN

### 7.3.1 Alert response

The SGSN may receive a BSSAP+-ALERT-REQUEST message at any state of the association. Upon receipt of an BSSAP+-ALERT-REQUEST message from the VLR and if the IMSI is known in the SGSN, the SGSN shall reply with a BSSAP+-ALERT-ACK message and set the NGAF.

#### 7.3.2 Alert failure

If a BSSAP+-ALERT-REQUEST message is received for an IMSI that is unknown at the SGSN, the SGSN shall return a BSSAP+-ALERT-REJECT message to the VLR indicating the Gs Cause IE value 'IMSI unknown'.

#### 7.3.3 Alert indication

The SGSN shall to report to the VLR upon detection of any activity (either signalling or data) from the MS if the NGAF is set. If the SGSN detects GPRS signalling that leads to a procedure towards the VLR, the SGSN shall follow this procedure and reset the NGAF. If the SGSN detects activity that does not lead to any procedure towards the VLR, the SGSN shall send an BSSAP+-MS-ACTIVITY-INDICATION message towards the VLR and reset the NGAF.

# 8 Explicit IMSI detach from GPRS services procedure

# 8.1 General description

This procedure is used by the SGSN to indicate to the VLR that the MS has been IMSI detached from GPRS service and therefore the association between the SGSN and the VLR has to be deactivated. This procedure only applies to MSs that are not in the Gs-NULL state at the SGSN. The procedures specified in this section apply to GPRS detach indication initiated by the MS or by the network as specified in GSM 03.60.

The procedure is also used by the SGSN to indicate to the VLR when a Location Update procedure has been rejected by the SGSN.

The Explicit IMSI detach from GPRS services procedure aborts any other ongoing procedure related to this MS on the Gs interface in the SGSN and in the VLR.

The VLR and the MS should be synchronised as to whether the PBCCH or the BCCH is used, for any of the subsequent paging. In order to achieve this, the SGSN shall attempt to inform the VLR about the detach event by using a retry scheme if the initial delivery of the BSSAP+-GPRS-DETACH-INDICATION message fails.

### 8.2 Procedures in the SGSN

### 8.2.1 Explicit GPRS detach initiation

The SGSN shall send a BSSAP+-GPRS-DETACH-INDICATION message to a VLR if:

- The SGSN receives a GPRS only detach from the MS;
- The SGSN performs network-initiated GPRS detach procedure; or
- The combined Routing and Location Area Update procedure is rejected at the SGSN.

If the SGSN receives a Detach Request from an MS and the state of the association to a VLR for that MS is not GsNULL, the SGSN shall check the detach type indicated in the message. If the MS is indicating GPRS detach the SGSN shall send a BSSAP+-GPRS-DETACH-INDICATION message to the VLR indicating 'MS initiated IMSI detach from GPRS service'.

If the SGSN decides to perform a network-initiated GPRS detach and the state of the association to a VLR for that MS is not Gs-NULL, the SGSN shall send a BSSAP+-GPRS-DETACH-INDICATION message to the VLR indicating 'SGSN initiated IMSI detach from GPRS service'.

If the combined Routing and Location Area Update procedure is rejected at the SGSN for a MS with an association state different from Gs-NULL, the SGSN shall send a BSSAP+-GPRS-DETACH-INDICATION to the VLR indicating 'GPRS services not allowed'. The SGSN then sends, for example, an Attach Reject message as specified in GSM 04.08.

After the sending of the BSSAP+-GPRS-DETACH-INDICATION message, the SGSN shall move the state of the association to Gs-NULL. The SGSN shall start timer T8 upon transmission of the BSSAP+-GPRS-DETACH-INDICATION message and if timer T6-1 is running, timer T6-1 shall be stopped and reset.

# 8.2.2 Explicit GPRS detach Response

The SGSN shall not wait for the reception of the BSSAP+-GPRS-DETACH-ACK message before sending (if needed) the confirmation of the detach to the MS.

#### 8.2.3 Abnormal cases

If no BSSAP+-GPRS-DETACH-ACK message is received by the SGSN to a previous BSSAP+-GPRS-DETACH-INDICATION message before timer T8 expires, the SGSN shall repeat the BSSAP+-GPRS-DETACH-INDICATION message a maximum of N8 times. If no BSSAP+-GPRS-DETACH-ACK message is received after that, a report shall be made to the O&M system. The state of the association during the acknowledgement procedure remains Gs-NULL.

#### 8.3 Procedures in the VLR

When a VLR receives a BSSAP+-GPRS-DETACH-INDICATION message, the VLR shall send a BSSAP+-GPRS-DETACH-ACK message to the sending SGSN. The state of the association for the MS shall be moved from any state to Gs-NULL. The VLR marks the association as 'IMSI detached for GPRS services' with the reason indicated in the IMSI detach from GPRS service type IE.

If the VLR's implicit detach timer is not running then, the VLR shall set and restart the implicit detach timer upon reception of a BSSAP+-GPRS-DETACH-INDICATION message. If the VLR's implicit detach timer is running (ie the state of the association was already Gs-NULL) then, the reception of a BSSAP+-GPRS-DETACH-INDICATION message shall not affect the VLR's implicit detach timer.

# 9 Explicit IMSI detach from non-GPRS services procedure

### 9.1 General description

This procedure is used by the SGSN to indicate to the VLR that the MS has performed IMSI detach from non-GPRS services and therefore the association between the SGSN and the VLR has to be deactivated. This procedure only applies to MSs that are not in the Gs-NULL state at the SGSN . The procedures specified in this section only apply to IMSI detach or combined IMSI and GPRS detach requests.

The explicit IMSI detach from non-GPRS services procedure aborts any other ongoing procedure related to this MS on the Gs interface in the SGSN and in the VLR.

The VLR and the MS should be synchronised as to whether the PBCCH or the BCCH is used, for any of the subsequent paging. In order to achieve this, the SGSN shall attempt to inform the VLR about the detach event by using a retry scheme if the initial delivery of the BSSAP+-IMSI-DETACH-INDICATION message fails.

### 9.2 Procedures in the SGSN

### 9.2.1 Explicit IMSI detach initiation

When an SGSN receives a Detach Request from an MS which is not in the Gs-NULL state, it shall check the detach type indicated. If the MS is indicating IMSI detach or combined IMSI and GPRS detach the SGSN shall send an BSSAP+-IMSI-DETACH-INDICATION message to the VLR indicating 'Explicit MS initiated IMSI detach from non-GPRS service' or 'Combined explicit MS initiated IMSI detach from GPRS and non-GPRS services'.

After the sending of the BSSAP+-IMSI-DETACH-INDICATION message to the VLR, the SGSN shall move the state of the association to Gs-NULL. The SGSN shall start timer T9 upon transmission of the BSSAP+-IMSI-DETACH-INDICATION message and if timer T6-1 is running, timer T6-1 shall be stopped and reset..

# 9.2.2 Explicit IMSI detach Response

If the detach type received from the MS indicated IMSI only detach or combined IMSI and GPRS detach not due to switch off, the SGSN shall wait for the reception of the BSSAP+-IMSI-DETACH-ACK message before sending the confirmation of the detach to the MS.

#### 9.2.3 Abnormal cases

i) with switch off

If the SGSN sent a BSSAP+-IMSI-DETACH-INDICATION message for a combined IMSI and GPRS detach due to switch off and timer T9 expires, the SGSN shall repeat the BSSAP+-IMSI-DETACH-INDICATION message a maximum of N9 times.

ii) with no switch off

If the SGSN sent a BSSAP+-IMSI-DETACH-INDICATION message for a IMSI only detach or a combined IMSI and GPRS detach not due to switch off and timer T9 expires, the SGSN shall repeat the BSSAP+-IMSI-DETACH-INDICATION message a maximum of N9 times. If no BSSAP+-IMSI-DETACH-ACK is received after that the SGSN shall send a detach message to the mobile indicating that the VLR has not responded to the Detach indication. The mobile may, after a determined period of time, try again the detach indication to the VLR.

### 9.3 Procedures in the VLR

When a VLR receives an BSSAP+-IMSI-DETACH-INDICATION message, the VLR shall send an BSSAP+-IMSI-DETACH-ACK message to the sending SGSN. The state of the association for the MS shall be moved from any state to Gs-NULL. If the BSSAP+-IMSI-DETACH-INDICATION message indicated 'Explicit MS initiated IMSI detach from non-GPRS service', the VLR marks the association as 'IMSI detached for non-GPRS services'. If the BSSAP+-IMSI-DETACH-INDICATION message indicated 'Combined explicit MS initiated IMSI detach from GPRS and non-GPRS services', the VLR marks the association as 'IMSI detached for GPRS and non-GPRS services'.

# 10 Implicit IMSI detach from non-GPRS services procedure

### 10.1 General description

This procedure is used by the SGSN to indicate when an internal SGSN timer mechanism has caused the SGSN to delete the GMM context of an MS or mark its GMM context as detached. This procedure only applies to MSs that are not in the Gs-NULL state at the SGSN.

The implicit IMSI detach from non-GPRS services procedure aborts any other ongoing procedure related to this MS on the Gs interface in the SGSN and in the VLR.

The VLR and the MS should be synchronised as to whether the PBCCH or the BCCH is used, for any of the subsequent paging. In order to achieve this, the SGSN shall attempt to inform the VLR about the detach event by using a retry scheme if the initial delivery of the BSSAP+-IMSI-DETACH-INDICATION message fails.

### 10.2 Procedures in the SGSN

When the implicit IMSI detach from non-GPRS services procedure is started for an MS by the above mentioned internal SGSN timer mechanism, the SGSN shall send a BSSAP+-IMSI-DETACH-INDICATION message to the VLR indicating 'Implicit SGSN initiated IMSI detach from non-GPRS service'.

After the sending of the BSSAP+-IMSI-DETACH-INDICATION message, the SGSN shall move the state of the association to Gs-NULL. The SGSN shall start timer T10 upon transmission of the BSSAP+-IMSI-DETACH-INDICATION message.

If no BSSAP+-IMSI-DETACH-ACK message is received by the SGSN to a previous BSSAP+-IMSI-DETACH-INDICATION message before timer T10 expires, the SGSN shall repeat the BSSAP+-IMSI-DETACH-INDICATION message a maximum of N10 times. The state of the association during the acknowledgement procedure remains GsNULL.

#### 10.3 Procedures in the VLR

When a VLR receives the BSSAP+-IMSI-DETACH-INDICATION message and the state of the association is not Gs-NULL, the state of the association for the MS shall be moved to Gs-NULL. The VLR marks the association as 'IMSI implicitly detached for GPRS and non-GPRS services'. The VLR shall also send a BSSAP+-IMSI-DETACH-ACK message to the sending SGSN.

# 11 VLR failure procedure

# 11.1 General description

This procedure is used by the VLR to inform to the associated SGSNs about the recovery from an internal failure that has affected the association with the SGSNs.

The VLR recovery procedure shall be handled in such a way that the signalling load on the VLR and SGSN does not create any overload problem.

### 11.2 Procedures in the VLR

#### 11.2.1 VLR Reset Initiation

In the event of a failure at the VLR which has resulted in the loss of SGSN association information on some MSs, the VLR shall move from any state to the Gs-NULL state for all the associations with SGSNs per MS. The VLR shall also set the 'Confirmed by Radio Contact' restoration indicator to 'false' (see GSM 03.07). The VLR shall not send any BSSAP+- MS-INFORMATION-REQUEST or BSSAP+-MM-INFORMATION-REQUEST messages to MSs with the SGSN association in the Gs-NULL state.

When the VLR restarts a BSSAP+-RESET-INDICATION message shall be sent to all the SGSNs connected to the VLR by the Gs interface. This message indicates to the SGSN that for the MSs with an association to that VLR, the associations are no longer reliable. The VLR shall also start timer T11.

### 11.2.2 VLR Reset Response

Upon receipt of a BSSAP+-RESET-ACK message, the VLR shall stop the timer T11.

#### 11.2.3 Abnormal cases

If the VLR does not receive a BSSAP+-RESET-ACK message from that SGSN before the T11 timer expires, the VLR shall retransmit the BSSAP+-RESET-INDICATION message. The retransmission is repeated a maximum of N11 times. If no BSSAP+-RESET-ACK is received after that a report shall be made to the O&M system.

#### 11.3 Procedures in the SGSN

Upon receipt of a BSSAP+-RESET-INDICATION message from the VLR, the SGSN is informed that all the associations with that VLR for all the MSs registered in the SGSN are no longer reliable because the VLR may have lost information about the state of the MSs and during the failure the VLR may have missed signalling messages. The SGSN shall set the 'VLR-Reliable' MM context variable to 'false' and shall move all the associations containing the restarted VLR to the Gs-NULL state. The detach procedures for deleting the association are still applicable (sections 'Explicit IMSI detach from GPRS services procedure', 'Explicit IMSI detach from non-GPRS services procedure' and 'Implicit IMSI detach from non-GPRS services procedure'). If the 'VLR-Reliable' MM context variable is set to 'false', upon reception of any Routeing Area Update or Combined Routeing and Location Area update request from the MS, the SGSN request the re-attach to non-GPRS services.

The SGSN sends a BSSAP+-RESET-ACK message to the VLR. This indicates to the VLR that all the associations for the MSs which have an association with that VLR will be moved to the Gs-NULL state.

# 12 SGSN failure procedure

# 12.1 General description

This procedure is used by the SGSN to inform to the associated VLRs about the recovery from an internal failure that has affected the association with the VLRs.

The SGSN recovery procedure shall be handled in such a way that the signalling load on the VLR and SGSN does not create any overload problem.

### 12.2 Procedures in the SGSN

#### 12.2.1 SGSN Reset Initiation

In the event of a failure at the SGSN which has resulted in the loss of VLR association information on some MSs, the SGSN shall move from any state to the Gs-NULL state for all the associations with VLRs per MS. The SGSN shall also set the 'SGSN-Reset' MM context variable to 'true' and start the timer T12-1. When the timer T12-1 expires the 'SGSN-Reset' MM context variable is set to 'false'. The value of the timer T12-1 shall be longer that the periodic routing area update timer at the SGSN.

A BSSAP+-RESET-INDICATION message shall be sent to all the VLRs connected to the SGSN by Gs interfaces. The BSSAP+-RESET-INDICATION message indicates to the VLR that all the associations with that particular SGSN for all the MSs registered in the VLR are no longer reliable. The normal procedures for updating the association are still applicable (sections 'Location Update for non-GPRS services procedure', 'Explicit IMSI detach from GPRS services procedure' and 'Implicit IMSI detach from non-GPRS services procedure'). The SGSN shall also start timer T12-2.

### 12.2.2 SGSN Reset Response

Upon receipt of a BSSAP+-RESET-ACK message, the SGSN shall stop the timer T12-2.

#### 12.2.3 Abnormal cases

If the SGSN does not receive a BSSAP+-RESET-ACK message from that VLR before the T12-2 timer expires, the SGSN shall retransmit the BSSAP+-RESET-INDICATION message. The retransmission is repeated a maximum of N12 times. If no BSSAP+-RESET-ACK is received after a report shall be to made the O&M system.

### 12.3 Procedures in the VLR

Upon receipt of a BSSAP+-RESET-INDICATION message from the SGSN, the VLR is informed that all the associations with that SGSN for all the MSs registered in the SGSN are no longer reliable because the SGSN may have lost information about the state of the MSs for that VLR and during the failure the SGSN may have missed signalling messages. The VLR shall set the 'Confirmed by Radio Contact' restoration indicator to 'false' in all the associations containing the restarted SGSN. If the 'Confirmed by Radio Contact' restoration indicator is 'false' the VLR may send paging messages on both the Gs and the A interface.

The VLR sends a BSSAP+-RESET-ACK message to the SGSN. This indicates to the SGSN that all the associations for the MSs which have an association with that SGSN will be moved to the Gs-NULL state.

# 13 HLR failure

This chapter decribes the SGSN behaviour towards the MSC/VLR as a consequence of an HLR reset.

# 13.1 General description

In the case of an HLR failure, the HLR informs the associated SGSNs about the recovery from an internal failure that has affected the association with the SGSNs according to the HLR reset procedure specified in 09.02.

This information is used in the SGSN to trigger the VLR to perform a location update towards the HLR in order to restore the HLR subscriber data,

### 13.2 Procedures in the SGSN

Upon receipt of a HLR reset indication from the HLR, the SGSN shall set the NGAF for all registered MSs in the SGSN for which a valid MSC/VLR-association exists.

Upon detection of any activity (either signalling or data) from the MS, the SGSN shall report to the VLR if the NGAF is set for this MS. If the SGSN detects GPRS signalling that leads to a procedure towards the VLR, the SGSN shall follow this procedure and reset the NGAF. If the SGSN detects activity that does not lead to any procedure towards the VLR, the SGSN shall send an BSSAP+-MS-ACTIVITY-INDICATION message towards the VLR and reset the NGAF. The activity indication may be delayed by the SGSN for a maximum operator-configuration depending time period to avoid high signalling load.

# 14 MS Information procedure

# 14.1 General description

The MS Information procedure is used by the VLR to request specific parameters about the MS. If the target MS for an MS Information procedure or a Provide Subscriber Info procedure (GSM 03.18, GSM 09.02) is GPRS attached (i.e. the state of the association to Gs-ASSOCIATED) the VLR may decide to perform the procedure via GPRS. The outcome of the MS Information procedure does not change the state of the association at the VLR or SGSN.

### 14.2 Procedures in the VLR

If the target MS for the MS information procedure is GPRS attached and the state of the association for the MS GS-ASSOCIATED, the VLR may initiate the MS information procedure by transferring a BSSAP+-MS-INFORMATION-REQUEST message to the SGSN. If the state of the association is LA-UPDATE PRESENT, the VLR shall wait until this state is exited. The VLR starts the timer T13. The BSSAP+-MS-INFORMATION-REQUEST message specifies the requested information parameters in the Information requested information element.

Upon receipt of a BSSAP+-MS-INFORMATION-RESPONSE the VLR shall stop timer T13. If no BSSAP+-MS-INFORMATION-RESPONSE for that MS is received before the expiry of timer T13 the VLR shall stop the Gs interface MS information procedure. The VLR may perform other actions to obtain the information about the MS (e.g. retry, or send a DTAP IDENTITY REQUEST message on the A interface).

#### 14.3 Procedures in the SGSN

The SGSN shall examine the type of information that is requested and if it is stored in its database shall use this information in its response to the VLR. The BSSAP+-MS-INFORMATION-RESPONSE message contains the information parameters as requested by the VLR. The Mobile location information indicates a request for Cell Global Identity and Location information age.

If the SGSN receives an Information requested information element containing a 'not supported' value, then the value part of the Mobile station state information element in the BSSAP+-MS-INFORMATION-RESPONSE message shall be set to 'Information requested not supported'.

If the information is not locally available and it is a request for mobile identity information, the SGSN forwards the IDENTITY REQUEST message to the MS indicated in the message unless the GPRS activities of the MS are suspended. Upon receipt of the IDENTITY RESPONSE message from the MS, the SGSN shall send a BSSAP+-MS-INFORMATION-RESPONSE message. The BSSAP+-MS-INFORMATION-RESPONSE message contains the information parameters as requested by the VLR. If the GPRS activities of the MS are suspended the SGSN shall return a BSSAP+-MS-INFORMATION-RESPONSE message indicating in the MS state IE 'SUSPENDED' If the requested information is not available or obtainable at the SGSN, the SGSN shall return a BSSAP+-MS-INFORMATION-RESPONSE message to the VLR without the requested information. The SGSN should include the MS status IE in all BSSAP+-MS-INFORMATION-RESPONSE messages.

If the IMSI is not known at the SGSN, the SGSN shall return a BSSAP+-MS-INFORMATION-RESPONSE message indicating in the MS state IE 'IMSI unknown'.

# 15 MM information procedure

### 15.1 General description

The MM information procedure may be performed by the VLR via GPRS if the target MS for the MM information procedure is IMSI attached to both GPRS and non-GPRS services (i.e. the state of the association is GS-ASSOCIATED). The outcome of the MM Information procedure does not change the state of the association at the VLR or SGSN.

### 15.2 Procedures in the VLR

If the target MS for the MM information procedure is GPRS attached class A or B MS, the state of the association is GS-ASSOCIATED, the VLR may initiate the MM information procedure by transferring a BSSAP+-MM-INFORMATION-REQUEST message to the SGSN.

### 15.3 Procedures in the SGSN

If the state of the association at the SGSN is not Gs-NULL, the SGSN shall forward the MM-INFORMATION message to the MS indicated.

# 16 Error Handling and Future Compatibility

### 16.1 General

This clause specifies procedures for the handling of unknown, unforeseen, and erroneous protocol data by the receiving entity. These procedures are called "error handling procedures", but in addition to providing recovery mechanisms for error situations they define a compatibility mechanism for future extensions of the protocol.

In this clause the following terminology is used:

- an IE is defined to be syntactically incorrect in a message if it contains at least one value defined as "reserved", or if its value part violates coding rules. However, it is not a syntactical error that an IE specifies in its Length Indicator a greater length than defined in the relevant clause; and
- a message is defined to have semantically incorrect contents if it contains information which, possibly dependant
  on the state of the receiver, is in contradiction to the resources of the receiver and/or to the procedural part of
  GSM 09.18.

When a receiving entity detects the need to send a BSSAP+-MOBILE-STATUS message (see errors detailed below), the entity shall copy the IMSI IE value (if included) of the incorrect message to the IMSI IE on the BSSAP+-MOBILE-STATUS message. The message in error is also included in the BSSAP+-MOBILE-STATUS message. Both the receiving and the sending entity shall abandon the procedure related to the incorrect message and return to the state from where the procedure related to the incorrect message was started.

Both the receiving and the sending entity shall inform the O&M entity upon sending or receiving a BSSAP+-MOBILE-STATUS message.

The next subclauses in this clause shall be applied in order of precedence.

# 16.2 Message too short

When a message is received that is too short to contain a complete message type information element, that message shall be ignored.

# 16.3 Unknown or unforeseen message type

If a message is received with a message type not defined or not implemented by the receiver it shall ignore the message. A BSSAP+-MOBILE-STATUS message with the Gs Cause Value set to "message unknown" and the Erroneous message IE containing the received message shall be returned.

If a message is received that is not compatible with the protocol state, a BSSAP+-MOBILE-STATUS message with the Gs Cause Value set to "message not compatible with the protocol state" and the erroneous message shall be returned.

If a message is received that is not defined to be received by that entity (i.e. the message is sent in the wrong direction) it shall be treated as unknown message and the message shall be ignored. A BSSAP+-MOBILE-STATUS message with the Gs Cause Value set to "message unknown" and the Erroneous message IE containing the received message shall be returned.

# 16.4 Missing mandatory information element

When on receipt of a message, and a "missing mandatory IE" error is diagnosed, the receiver shall ignore the message and return a BSSAP+-MOBILE-STATUS message with the Gs Cause Value set to "missing mandatory information element" and shall return the Erroneous message information element containing the received message.

# 16.5 IEs unknown or unforeseen in the message

All IEs unknown or unforeseen in a message shall be ignored.

# 16.6 Out of sequence IEs

All IEs that are out of sequence shall be ignored.

# 16.7 Repeated IEs

If an information element with format T, TV, or TLV is repeated in a message in which repetition of the information element is not specified, only the contents of the information element appearing first shall be handled and all subsequent repetitions of the information element shall be ignored. When repetition of information elements is specified, only the contents of specified repeated information elements shall be handled. If the limit on repetition of information elements is exceeded, the contents of information elements appearing first up to the limit of repetitions shall be handled and all subsequent repetitions of the information element shall be ignored.

# 16.8 Syntactically incorrect mandatory IE.

On receipt of a message which contains a syntactically incorrect mandatory IE, the receiver shall ignore the message and return a BSSAP+-MOBILE-STATUS message with the Gs Cause Value set to "invalid mandatory information" and shall return the Erroneous message information element containing the received message.

# 16.9 Syntactically incorrect optional IEs

All optional IEs that are syntactically incorrect in a message shall be treated as not present in the message.

#### 16.10 Conditional IE errors

When a VLR or SGSN receives a message and diagnoses a "missing conditional IE" error or an "unexpected conditional IE" error or when it receives a message containing at least one syntactically incorrect conditional IE which is required to be present in the message, a VLR or SGSN shall ignore the message and return a BSSAP+-MOBILE-STATUS message with the Gs Cause Value set to "conditional IE error" and shall return the Erroneous message information element containing the received message.

When a VLR or SGSN receives a message containing a syntactically incorrect conditional IE which is not required to be present in the message, nor required to be absent in the message, then a VLR or SGSN shall ignore that IE.

## 16.11 IEs with semantically incorrect contents

When an IE with semantically incorrect contents is received, the foreseen reactions of the procedural part of GSM 09.18 are performed.

If however no such reactions are specified, the receiving entity shall ignore that IE and treat the rest of the message. If, because this IE was ignored, the rest of the message can no longer be handled then the receiving entity shall return a BSSAP+-MOBILE-STATUS message with the Gs Cause Value set to "semantically incorrect message" and shall return the Erroneous message information element containing the received message.

# 17 Message functional definitions and contents

This section defines the structure of the messages that are sent between the SGSN and the VLR.

# 17.1 Message Contents

### 17.1.1 BSSAP+-ALERT-ACK message

This message is sent by the SGSN to the VLR to acknowledge a previous BSSAP+-ALERT-REQUEST message.

Table 17.1.1/GSM 09.18: BSSAP+-ALERT-ACK message content

Information Element	Type/Reference	Presence	Format	Length
Message type	Message type 18.2	M	V	1
IMSI	IMSI 18.4.9	M	TLV	6-10

# 17.1.2 BSSAP+-ALERT-REJECT message

This message is sent from the SGSN to the VLR to indicate that the SGSN could not identify the IMSI indicated in the BSSAP+-ALERT-Request message.

Table 17.1.2/GSM 09.18: BSSAP+-ALERT-REJECT message content

Information Element	Type/Reference	Presence	Format	Length
Message type	Message type	M	V	1
	18.2			
IMSI	IMSI	M	TLV	6-10
	18.4.9			
Gs Cause	Gs Cause	M	TLV	3
	18.4.6			

#### 17.1.2.1 Gs Cause

The value part which is typically sent for this information element in this message is 'IMSI unknown'.

# 17.1.3 BSSAP+-ALERT-REQUEST message

This message is sent by the VLR to the SGSN to request an indication when next activity from the MS is detected.

Table 17.1.3/GSM 09.18: BSSAP+-ALERT-REQUEST message content

Information Element	Type/Reference	Presence	Format	Length
Message type	Message type 18.2	M	V	1
IMSI	IMSI 18.4.9	M	TLV	6-10

### 17.1.4 BSSAP+-GPRS-DETACH-ACK message

This message is sent by the VLR to the SGSN to acknowledge a previous BSSAP+-GPRS-DETACH-Indication message. The type of detach acknowledged is indicated in the GPRS detach type IE.

Table 17.1.4/GSM 09.18: BSSAP+-GPRS-DETACH-ACK message content

Information Element	Type/Reference	Presence	Format	Length
Message type	Message type 18.2	M	V	1
IMSI	IMSI 18.4.9	M	TLV	6-10

## 17.1.5 BSSAP+-GPRS-DETACH-INDICATION message

This message is sent by the SGSN to the VLR to indicate a GPRS detach performed from the MS or the SGSN. The type of detach is indicated in the GPRS detach type IE.

Table 17.1.5/GSM 09.18: BSSAP+-GPRS-DETACH-INDICATION message content

Information Element	Type/Reference	Presence	Format	Length
Message type	Message type	M	V	1
	18.2			
IMSI	IMSI	M	TLV	6-10
	18.4.9			
SGSN number	SGSN number	M	TLV	5-11
	18.4.21			
IMSI detach from GPRS service type	IMSI detach from GPRS service type	M	TLV	3
	18.4.16			
Cell global identity	Cell global identity	О	TLV	10
-	18.4.1			

#### 17.1.5.1 Cell global identity

The SGSN shall include the Cell global identity where the mobile was in the last radio contact.

# 17.1.6 BSSAP+-IMSI-DETACH-ACK message

This message is sent by the VLR to the SGSN to acknowledge a previous BSSAP+-IMSI-DETACH-Indication message. The type of detach acknowledged is indicated in the IMSI detach type IE.

Table 17.1.6/GSM 09.18: BSSAP+-IMSI-DETACH-ACK message content

Information Element	Type/Reference	Presence	Format	Length
Message type	Message type 18.2	M	V	1
IMSI	IMSI 18.4.9	M	TLV	6-10

### 17.1.7 BSSAP+-IMSI-DETACH-INDICATION message

This message is sent by the SGSN to the VLR to indicate an IMSI detach performed from the MS. The type of detach is indicated in the IMSI detach type IE.

Table 17.1.7/GSM 09.18: BSSAP+-IMSI-DETACH-INDICATION message content

Information Element	Type/Reference	Presence	Format	Length
Message type	Message type	M	V	1
	18.2			
IMSI	IMSI	M	TLV	6-10
	18.4.9			
SGSN number	SGSN number	M	TLV	5-11
	18.4.21			
Detach type	IMSI detach from non-GPRS service	M	TLV	3
	type 18.4.11			
Cell global identity	Cell global identity	О	TLV	10
	18.4.1			
Location information age	Location information age	О	TLV	4
_	18.4.14			

#### 17.1.7.1 Cell global identity

The SGSN shall include the Cell global identity where the mobile was in the last radio contact.

#### 17.1.7.2 Location information age

If the detach is due to implicit detach and the Cell global identity is available, then the SGSN should include the Location information age.

### 17.1.8 BSSAP+-LOCATION-UPDATE-ACCEPT message

This message is sent by the VLR to the SGSN to indicate that update or IMSI attach in the VLR has been completed.

Table 17.1.8/GSM 09.18: BSSAP+-LOCATION-UPDATE-ACCEPT message content

Information Element	Type/Reference	Presence	Format	Length
Message type	Message type 18.2	M	V	1
IMSI	IMSI 18.4.9	M	TLV	6-10
Location area identifier	Location area identifier 18.4.13	M	TLV	7
New TMSI, or IMSI	Mobile identity 18.4.16	0	TLV	6-10

#### 17.1.8.1 New TMSI, or IMSI

This information element represents the identity to be used for (and then by) the MS.

If this information element is an IMSI, then the mobile station is not allocated any TMSI (and deletes any TMSI accordingly). If this information element is a TMSI, then the mobile station will use this TMSI as the new temporary identity (the MS deletes its old TMSI and stores the new TMSI). If neither a TMSI nor an IMSI are included in this information element, the old TMSI, if any available, will be kept.

### 17.1.9 BSSAP+-LOCATION-UPDATE-REJECT message

This message is sent by the VLR to the SGSN to indicate that location update or IMSI attach has failed.

Table 17.1.9/GSM 09.18: BSSAP+-LOCATION-UPDATE-REJECT message content

Information Element	Type/Reference	Presence	Format	Length
Message type	Message type 18.2	M	V	1
IMSI	IMSI 18.4.9	M	TLV	6-10
Reject cause	Reject cause 18.4.20	M	TLV	3

### 17.1.10 BSSAP+-LOCATION-UPDATE-REQUEST message

This message is sent by the SGSN to the VLR either to request update of its location file (normal update) or to request IMSI attach.

Table 17.1.10/GSM 09.18: BSSAP+-LOCATION-UPDATE-REQUEST message content

<b>Information Element</b>	Type/Reference	Presence	Format	Length
Message type	Message type	M	V	1
	18.2			
IMSI	IMSI	M	TLV	6-10
	18.4.9			
SGSN number	SGSN number	M	TLV	5-11
	18.4.21			
Update type	GPRS location update type	M	TLV	3
	18.4.5			
New Cell global identity	Cell global identity	M	TLV	10
	18.4.1			
Mobile station classmark	Moblie station classmark 1	M	TLV	3
	18.4.17			
Old location area identifier	Location area identifier	0	TLV	7
	18.4.13			

#### 17.1.10.1 Old location area identifier

This information element should be included. It is derived from the old routing area identification received in the ROUTING AREA UPDATING REQUEST message defined in GSM 04.08.

#### 17.1.10.2 New cell global identity

The cell global identity which shall be included is the one where the MS is in the current radio contact.

#### 17.1.11 BSSAP+-MM-INFORMATION-REQUEST

This message is sent by the VLR to the SGSN to provide the MS with subscriber specific information.

Table 17.1.11/GSM 09.18: BSSAP+-MM-INFORMATION-REQUEST message content

Information Element	Type/Reference	Presence	Format	Length
Message type	Message type 18.2	M	V	1
IMSI	IMSI 18.4.9	M	TLV	6-10
MM information	MM information 18.4.15	О	TLV	3-n

#### 17.1.11.1 MM information

This information element should be included in this message.

### 17.1.12 BSSAP+-MOBILE-STATUS message

This message is sent by both the SGSN or the VLR to indicate an error.

Table 17.1.12/GSM 09.18: BSSAP+-MOBILE-STATUS message content

Information Element	Type/Reference	Presence	Format	Length
Message type	Message type 18.2	M	V	1
IMSI	IMSI 18.4.9	О	TLV	6-10
Gs Cause	Gs Cause 18.4.6	M	TLV	3
Erroneous message	Erroneous message 18.4.4	M	TLV	3-n

#### 17.1.12.1 IMSI

If the MS is identified by the IMSI, then this information element shall be included.

### 17.1.13 BSSAP+-MS-ACTIVITY-INDICATION message

This message is sent by the SGSN to the VLR to indicate that activity from an MS has been detected.

Table 17.1.13/GSM 09.18: BSSAP+-MS-ACTIVITY-INDICATION message content

Information Element	Type/Reference	Presence	Format	Length
Message type	Message type	M	V	1
	18.2			
IMSI	IMSI	M	TLV	6-10
	18.4.9			
Cell global identity	Cell global identity	О	TLV	10
	18.4.1			

#### 17.1.13.1 Cell global identity

The SGSN shall include the cell global identity where the MS was in the last radio contact.

# 17.1.14 BSSAP+-MS-INFORMATION-REQUEST message

This message is sent from the VLR to the SGSN to request information associated with the indicated IMSI. The type of information requested is specified in the Information requested IE.

Table 17.1.14/GSM 09.18: BSSAP+-MS-INFORMATION-REQUEST message content

Information Element	Type/Reference	Presence	Format	Length
Message type	Message type 18.2	M	V	1
IMSI	IMSI 18.4.9	M	TLV	6-10
Information requested	Information requested 18.4.12	M	TLV	3

### 17.1.15 BSSAP+-MS-INFORMATION-RESPONSE message

This message is sent from the SGSN to the VLR as a response to a previous BSSAP+- MS-INFORMATION - REQUEST message. (At least one of the requested identities shall be sent).

Table 17.1.15/GSM 09.18: BSSAP+-MS-INFORMATION-RESPONSE message content

Information Element	Type/Reference	Presence	Format	Length
Message type	Message type	M	V	1
	18.2			
IMSI	IMSI	M	TLV	6-10
	18.4.9			
PTMSI	PTMSI	0	TLV	6
	18.4.19			
IMEI	IMEI	0	TLV	10
	18.4.7			
IMEISV	IMEISV	0	TLV	10
	18.4.8			
Cell global identity	Cell global identity	0	TLV	10
	18.4.1			
Location information age	Location information age	0	TLV	4
	18.4.14			
Mobile station state	Mobile station state	0	TLV	3
	18.4.18			

#### 17.1.15.1 IMEI

This information element should be included if it was requested in the BSSAP+-MS-INFORMATION-REQUEST message and if this information is obtainable.

#### 17.1.15.2 IMIESV

This information element should be included if it was requested in the BSSAP+-MS-INFORMATION-REQUEST message and if this information is obtainable.

#### 17.1.15.3 Cell global identity

Cell global identity where the MS was in the last radio contact.

This information element should be included if it was requested in the BSSAP+-MS-INFORMATION-REQUEST message and if this information is obtainable.

#### 17.1.15.4 Location information age

Time in minutes since the MS last established a radio transaction.

This information element should be included if it was requested in the BSSAP+-MS-INFORMATION-REQUEST message and if this information is obtainable.

#### 17.1.15.5 Mobile station state

This information element should be included in this message, irrespective of the information requested.

### 17.1.16 BSSAP+-MS-UNREACHABLE message

This message is sent from the SGSN to the VLR to indicate that, for example, paging could not be performed because the MS is marked as unreachable at the SGSN.

Table 17.1.16/GSM 09.18: BSSAP+-MS-UNREACHABLE message content

Information Element	Type/Reference	Presence	Format	Length
Message type	Message type 18.2	M	V	1
IMSI	IMSI 18.4.9	M	TLV	6-10
Gs Cause	Gs Cause 18.4.6	M	TLV	3

#### 17.1.16.1 Gs Cause

The value part which is typically sent for this information element in this message is 'MS unreachable'.

## 17.1.17 BSSAP+-PAGING-REJECT message

This message is sent from the SGSN to the VLR to indicate that the delivery of a previous BSSAP+-PAGING-REQUEST message has failed.

Table 17.1.17/GSM 09.18: BSSAP+-PAGING-REJECT message content

Information Element	Type/Reference	Presence	Format	Length
Message type	Message type	M	V	1
	18.2			
IMSI	IMSI	M	TLV	6-10
	18.4.9			
Gs Cause	Gs Cause	M	TLV	3
	18.4.6			

# 17.1.18 BSSAP+-PAGING-REQUEST message

This message is sent from the VLR to the SGSN and contains sufficient information to allow the paging message to be transmitted by the correct cells at the correct time.

Table 17.1.18/GSM 09.18: BSSAP+-PAGING\_REQUEST message content

Information Element	Type/Reference	Presence	Format	Length
Message type	Message type 18.2	M	V	1
IMSI	IMSI 18.4.9	M	TLV	6-10
VLR number	VLR number 18.4.23	M	TLV	5-11
TMSI	TMSI 18.4.22	О	TLV	6
Location area identifier	Location area identifier 18.4.13	О	TLV	7
Channel needed	Channel needed 18.4.2	О	TLV	3
eMLPP Priority	eMLPP Priority 18.4.3	О	TLV	3

#### 17.1.18.1 TMSI

This element is omitted in the exceptional case where the IMSI is used instead of the TMSI as a paging address at the radio interface.

#### 17.1.18.2 Location area identifier

If the location area identifier is not included, then the SGSN shall page the MS in all the cells served by the VLR and the SGSN, unless the SGSN has reliable information about the location of the MS.

#### 17.1.18.3 Channel needed

If the Channel needed Information Element is not present, then the default value is assumed to be "any channel".

#### 17.1.18.4 eMLPP priority

This information element may be included when the subscriber has a subscription for eMLPP.

# 17.1.19 BSSAP+-RESET-ACK message

This message is sent from the SGSN or the VLR to acknowledge a previous BSSAP+-RESET-INDICATION message. This message indicates that all the associations to the VLR or the SGSN have been be marked as invalid.

The sending entity (either SGSN or VLR) includes its identity in the BSSAP+-RESET-ACK message.

Table 16.16/GSM 09.18: BSSAP+-RESET-ACK message content

Information Element	Type/Reference	Presence	Format	Length
Message type	Message type 18.2	M	V	1
SGSN number	SGSN number 18.4.21	С	TLV	5-11
VLR number	VLR number 18.4.23	С	TLV	5-11

#### 17.1.19.1 SGSN number

If the SGSN is the sending entity, then it shall indicate its address by including its SGSN number Information Element. Otherwise (i.e. if the VLR is the sending entity), then the SGSN number Information Element shall not be included.

#### 17.1.19.2 VLR number

If the VLR is the sending entity, then it shall indicate its address by including its VLR number Information Element. Otherwise (i.e. if the SGSN is the sending entity), then the VLR number Information Element shall not be included.

## 17.1.20 BSSAP+-RESET-INDICATION message

This message is sent from the VLR to the SGSN to indicate that a failure in the VLR has occurred and all the associations to the VLR shall be marked as invalid.

This message is also sent from the SGSN to the VLR to indicate that a failure in the SGSN has occurred and all the associations to the SGSN shall be marked as invalid.

The sending entity (either SGSN or VLR) includes its identity in the BSSAP+-RESET-INDICATION message.

Table 17.1.20/GSM 09.18: BSSAP+-RESET-INDICATION message content

Information Element	Type/Reference	Presence	Format	Length
Message type	Message type 18.2	M	V	1
SGSN number	SGSN number 18.4.21	С	TLV	5-11
VLR number	VLR number 18.4.23	С	TLV	5-11

#### 17.1.20.1 SGSN number

If the SGSN is the sending entity, then it shall indicate its address by including its SGSN number Information Element. Otherwise (i.e. if the VLR is the sending entity), then the SGSN number Information Element shall not be included.

#### 17.1.20.2 VLR number

If the VLR is the sending entity, then it shall indicate its address by including its VLR number Information Element. Otherwise (i.e. if the SGSN is the sending entity), then the VLR number Information Element shall not be included.

## 17.1.21 BSSAP+-TMSI-REALLOCATION-COMPLETE message

This message is sent by the SGSN to the VLR to indicate that TMSI reallocation or deletion on the MS has been successfully completed.

Table 17.1.21/GSM 09.18: BSSAP+-TMSI-REALLOCATION-COMPLETE message content

Information Element	Type/Reference	Presence	Format	Length
Message type	Message type	M	V	1
	18.2			
IMSI	IMSI	M	TLV	6-10
	18.4.9			
Cell global identity	Cell global identity	О	TLV	10
	18.4.1			

#### 17.1.21.1 Cell global identity

The SGSN shall include the cell global identity where the Mobile Station was in the last radio contact.

# 18 Message format and information element coding

This clause specifies the coding of the Information Elements used in by the BSSAP+ protocol. The spare bits in the coding of an IE shall be set to zero by the sender and shall be ignored by the receiver.

All unassigned codes (whether omitted or explicitely *Unassigned* in the text) shall be treated as unknown (see clause 'Error Handling and Future Compatibility').

## 18.1 Overview

## 18.2 Message type

Message type uniquely identifies the message being sent. It is a single octet element, mandatory in all messages.

Table 18.2/GSM 09.18: Message type information element

87654321	Message type	Reference
00000000	Unassigned: treated as an unknown Message type.	18&16
00000001	BSSAP+-PAGING-REQUEST	17.1.18
00000010	BSSAP+-PAGING-REJECT	17.1.17
00000011		
to	Unassigned: treated as an unknown Message type.	18&16
00001000		
00001001	BSSAP+-LOCATION-UPDATE-REQUEST	17.1.10
00001010	BSSAP+-LOCATION-UPDATE-ACCEPT	17.1.8
00001011	BSSAP+-LOCATION-UPDATE-REJECT	17.1.9
00001100	BSSAP+-TMSI-REALLOCATION-COMPLETE	17.1.21
00001101	BSSAP+-ALERT-REQUEST	17.1.3
00001110	BSSAP+-ALERT-ACK	17.1.1
00001111	BSSAP+-ALERT-REJECT	17.1.2
00010000	BSSAP+-MS-ACTIVITY-INDICATION	17.1.13
00010001	BSSAP+-GPRS-DETACH-INDICATION	17.1.5
00010010	BSSAP+-GPRS-DETACH-ACK	17.1.4
00010011	BSSAP+-IMSI-DETACH-INDICATION	17.1.7
00010100	BSSAP+-IMSI-DETACH-ACK	17.1.6
00010101	BSSAP+-RESET-INDICATION	17.1.20
00010110	BSSAP+-RESET-ACK	17.1.19
00010111	BSSAP+-MS-INFORMATION-REQUEST	17.1.14
00011000	BSSAP+-MS-INFORMATION-RESPONSE	17.1.15
00011001	Unassigned: treated as an unknown Message type.	18&16
00011010	BSSAP+-MM-INFORMATION-REQUEST	17.1.11
00011101	BSSAP+-MOBILE-STATUS	17.1.12
00011110	Unassigned: treated as an unknown Message type.	18&16
00011111	BSSAP+-MS-UNREACHABLE	17.1.16

## 18.3 Information Element Identifiers

The next list shows the coding of the Information Element Identifiers used in the present document.

Table 18.3/GSM 09.18: Information Element Identifier coding

87654321	Information element	Reference
00000001	IMSI	18.4.9
00000010	VLR number	18.4.23
00000011	TMSI	18.4.22
00000100	Location area identifier	18.4.13
00000101	Channel Needed	18.4.2
00000110	eMLPP Priority	18.4.3
00000111	Unassigned: treated as an unknown IEI.	18&16
00001000	Gs cause	18.4.6
00001001	SGSN number	18.4.21
00001010	GPRS location update type	18.4.5
00001011	Unassigned: treated as an unknown IEI.	18&16
00001100	Unassigned: treated as an unknown IEI.	18&16
00001101	Mobile station classmark 1	18.4.17
00001110	Mobile identity	18.4.16
00001111	Reject cause	18.4.20
00010000	IMSI detach from GPRS service type	18.4.10
00010001	IMSI detach from non-GPRS service type	18.4.11
00010010	Information requested	18.4.12
00010011	PTMSI	18.4.19
00010100	IMEI	18.4.7
00010101	IMEISV	18.4.8
00010110	Unassigned: treated as an unknown IEI.	18&16
00010111	MM information	18.4.15
00011000	Cell Global Identity	18.4.1
00011001	Location information age	18.4.14
00011010	Mobile station state	18.4.18
00011011	Erroneous message	18.4.4
0 0 0 1 1 1 0 0 to 1 1 1 1 1 1 1 1	Unassigned: treated as an unknown IEI.	18&16

## 18.4 Information elements

## 18.4.1 Cell global identity

This information element uniquely identifies one cell.

8 6 5 4 3 2 1 Octet 1 **IEI** Octet 2 Length indicator Octet 3 The rest of the information element is coded as the the value part of the cell global id IE defined in GSM 08.18 (not including GSM to Octet 10 08.18 IEI and GSM 08.18 length indicator).

Figure 18.4.1/GSM 09.18: Cell global identity IE

#### 18.4.2 Channel needed

The purpose of the *Channel Needed* information element is to indicate which type of channel is needed for the transaction linked to the paging procedure.

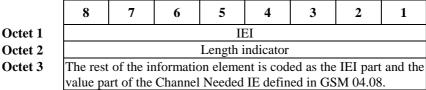


Figure 18.4.2/GSM 09.18: Channel needed IE

## 18.4.3 eMLPP Priority

This element indicates the eMLPP-Priority.

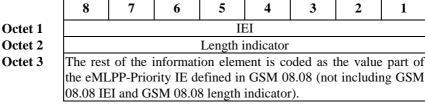


Figure 18.4.3/GSM 09.18: eMLPP Priority IE

## 18.4.4 Erroneous message

The Erroneous message IE is a TLV IE that encapsulates the message in error.

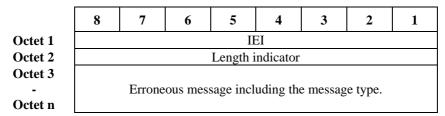


Figure 18.4.4/GSM 09.18: Erroneous message IE

## 18.4.5 GPRS location update type

The purpose of the GPRS location update type information element is to indicate to the VLR whether an IMSI attach or a normal location update has been performed by the MS.

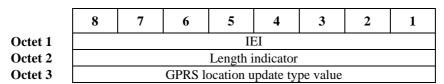


Figure 18.4.5/GSM 09.18: GPRS location update type IE

Table 18.4.5/GSM 09.18: GPRS location update type IE value part

```
GPRS location update type value (octet 3)

Bits
8 7 6 5 4 3 2 1
0 0 0 0 0 0 0 1 Shall not be sent in this version of the protocol. If received, shall be treated as '00000010'.
0 0 0 0 0 0 1 1 MSI attach
0 0 0 0 0 0 1 1 Shall not be sent in this version of the protocol. If received, to shall be treated as 00000010'.

to
1 1 1 1 1 1 1 1
```

### 18.4.6 Gs cause

The purpose of the value part of the Gs Cause information element is to indicate an error to the receiving entity. This could be a protocol data error or to indicate to the VLR the reason why a paging procedure could not be performed.

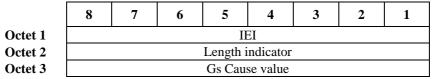


Figure 18.4.6/GSM 09.18: Gs Cause IE

Table 18.4.6/GSM 09.18: Gs Cause IE value part

```
Gs Cause value (octet 3)
  Bits
87654321
0\,0\,0\,0\,0\,0\,0\,0
               Normal, unspecified in this version of the protocol.
0000001
               IMSI detached for GPRS services
00000010
               IMSI detached for GPRS and non-GPRS services
00000011
               IMSI unknown
00000100
               IMSI detached for non-GPRS services
00000101
               IMSI implicitly detached for non-GPRS services
00000110
               MS unreachable
               Message not compatible with the protocol state
00000111
00001000
               Missing mandatory information element
00001001
               Invalid mandatory information
00001010
               Conditional IE error
00001011
               Semantically incorrect message
0\ 0\ 0\ 0\ 1\ 1\ 0\ 0
               Message unknown
00001101
               Address error
00001000
               Normal, unspecified in this version of the protocol
  to
11111111
```

NOTE: 'Normal, unspecified' has the same meaning than in GSM 04.08, informative Annex H (GSM specific cause values for call control). It is used to report a normal event, and should not be interpreted as syntactically incorrect nor unknown if received.

#### 18.4.7 IMEI

The IMEI is coded as a sequence of BCD digits, compressed two into each octet. The IMEI consists of 15 digits (see GSM 03.03).

	8	7	6	5	4	3	2	1		
oct	et 1				II	ΞI				
oct	et 2				length i	ndicator				
oct	et 3		TAC digit 2 TAC digit 1							
oct	et 4		TAC digit 4 TAC digit 3							
oct	et 5		TAC	digit 6			TAC	digit 5		
oct	et 6		FAC o	digit 2			FAC	digit 1		
oct	et 7		SNR o	digit 2			SNR	digit 1		
oct	et 8		SNR o	digit 4			SNR	digit 3		
oct	et 9		SNR o	digit 6		SNR digit 5				
octe	t 10	1	1	1	1	0	0	0	0	

Figure 18.4.7/GSM 09.18: IMEI IE

## 18.4.8 IMEISV

The IMEISV is coded as a sequence of BCD digits, compressed two into each octet. The IMEISV consists of 16 digits (see GSM 03.03).

	8	7	6	5	4	3	2	1		
oct	octet 1 IEI									
oct	et 2	length indicator								
oct	et 3	TAC digit 2 TAC digit 1								
oct	et 4	TAC digit 4 TAC digit 3								
oct	et 5	TAC digit 6 TAC digit 5								
oct	et 6		FAC di	git 2			FAC d	igit 1		
oct	et 7		SNR di	git 2			SNR d	igit 1		
oct	et 8		SNR di	git 4			SNR d	igit 3		
oct	et 9	SNR digit 6 SNR digit 5								
octe	et 10		SVN di	git 2			SVN d	igit 1		

Figure 18.4.8/GSM 09.18: IMEISV IE

## 18.4.9 IMSI

The IMSI is coded as a sequence of BCD digits, compressed two into each octet. This is a variable length element, and includes a length indicator. The IMSI is defined in GSM 03.03. It shall not exceed 15 digits (see GSM 03.03).

	8	7	6	5	4	3	2	1				
Oct	et 1		IEI									
Oct	et 2		Length indicator									
Oct	et 3		IMSI di	git 1	*	* parity	0	0	1			
Oct	et 4		IMSI di	git 3		IMSI digit 2						
Octe	t 4+x	]	MSI dig	it i+1			IMSI o	ligit i				

Figure 18.4.9/GSM 09.18: IMSI IE

Where x = (i-2)/2 and i is always even

- \* The value of the parity bit (bit 4 in octect 3) indicates:
  - 0 Even number of IMSI digits
  - 1 Odd number of IMSI digits

If the number of IMSI digits is even then bits 5 to 8 of the last octet shall be filled with an end mark coded as 1111.

## 18.4.10 IMSI detach from GPRS service type

The purpose of the IMSI detach from GPRS service type information element is to indicate to the VLR the type of IMSI detach from GPRS service performed by the MS or the SGSN.

	8	7	6	5	4	3	2	1			
Octet 1		IEI									
Octet 2		Length indicator									
Octet 3		IMS	detach f	from GP	RS servi	ce type	value				

Figure 18.4.10/GSM 09.18: IMSI detach from GPRS service type IE

Table 18.4.10/GSM 09.18: IMSI detach from GPRS service type IE value part

```
IMSI detach from GPRS service type value (octet 3)
Bits
8 7 6 5 4 3 2 1
0 0 0 0 0 0 0 0 Interpreted as reserved in this version of the protocol
0 0 0 0 0 0 0 1 Network initiated IMSI detach from GPRS service
0 0 0 0 0 0 1 0 MS initiated IMSI detach from GPRS service
0 0 0 0 0 0 1 1 GPRS services not allowed
0 0 0 0 0 1 0 0
to Interpreted as reserved in this version of the protocol
1 1 1 1 1 1 1 1
```

## 18.4.11 IMSI detach from non-GPRS service type

The purpose of the IMSI detach from non-GPRS service type information element is to indicate to the VLR if the type of IMSI detach from non-GPRS service was explicitly performed by the MS or implicitly performed by the SGSN.

8	7	6	5	4	3	2	1			
IEI										
			Length i	ndicator						
IMSI detach from non-GPRS service type value										
	8	8 7		Length i	Length indicator	Length indicator	Length indicator			

Figure 18.4.11/GSM 09.18: IMSI detach from non-GPRS service type IE

Table 18.4.11/GSM 09.18: IMSI detach from non-GPRS service type IE value part

```
IMSI detach from non-GPRS service type value (octet 3)

Bits

8 7 6 5 4 3 2 1

0 0 0 0 0 0 0 0

Interpreted as reserved in this version of the protocol

Explicit MS initiated IMSI detach from non-GPRS service

Combined explicit MS initiated IMSI detach from GPRS and non-GPRS services

O 0 0 0 0 0 1 1

Implicit SGSN initiated IMSI detach from non-GPRS service

Interpreted as reserved in this version of the protocol

Interpreted as reserved in this version of the protocol
```

## 18.4.12 Information requested

The Information requested IE is a TLV IE that indicates to the SGSN the type of information requested by the VLR. The coding of the V field is as follows.

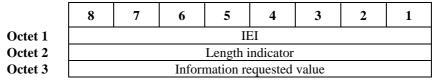


Figure 18.4.12/GSM 09.18: Information requested IE

Table 18.4.12/GSM 09.18: Information requested IE value part

```
Information requested value (octet 3)
   Bits
87654321
0\,0\,0\,0\,0\,0\,0\,0
                Interpreted as Not supported in this version of the protocol.
0000001
                PTMSI
00000010
                IMEI
0\,0\,0\,0\,0\,0\,1\,1
                IMEISV
0\,0\,0\,0\,0\,1\,0\,0
                PTMSI and IMEI
00000101
                PTMSI and IMEISV
00000110
                IMEI and IMEISV
00000111
                PTMSI, IMEI, and IMEISV
0\,0\,0\,0\,1\,0\,0\,0
                Mobile location information
00001001
                Interpreted as Not supported in this version of the protocol.
11111111
```

NOTE: The behaviour of the receiver in the case of a *Not supported* value is described in Sub-clause 14.3, *Procedures in the SGSN*.

#### 18.4.13 Location area identifier

This element uniquely identifies one Location Area.

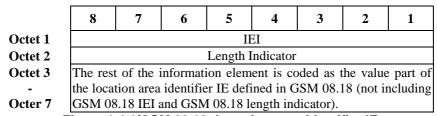


Figure 1.4.1/GSM 09.18: Location area identifier IE

## 18.4.14 Location information age

The Location information age IE is a TLV IE that indicates the elapsed time in minutes since the last network contact of the mobile station.

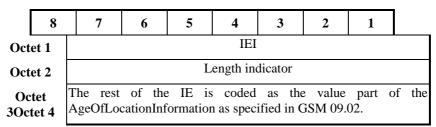


Figure 1.4.1/GSM 09.18: Location information age IE

## 18.4.15 MM information

The MM information IE is a TLV IE that encapsulates the user information that the SGSN forwards to the MS.

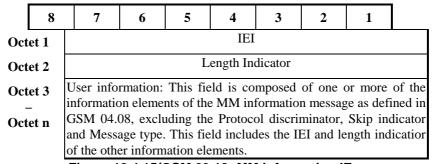


Figure 18.4.15/GSM 09.18: MM information IE

## 18.4.16 Mobile identity

The purpose of the Mobile identity information element is to provide either:

- The International Mobile Subscriber Identity (IMSI);
- The Temporary Mobile Subscriber Identity (TMSI);
- The International Mobile Equipment Identity (IMEI); or
- The International Mobile Equipment Identity together with the Software Version number (IMEISV).

	8	7	6	5	4	3	2	1
Octet 1			•	II	ΞI			•
Octet 2				Length 1	ndicator	i		
Octet 3	The rest	of the	informati	ion elem	ent is co	oded as t	the value	part of
-	the mob	ile ident	ity IE de	efined in	GSM 0	4.08 (not	t includii	ng GSM
Octet n	04.08 IE	EI and G	SM 04.0	8 length	indicato	r).		

Figure 18.4.16/GSM 09.18: Mobile identity IE

#### 18.4.17 Mobile station classmark 1

The purpose of the *Mobile Station Classmark 1* information element is to provide the network with information concerning aspects of high priority of the mobile station equipment.

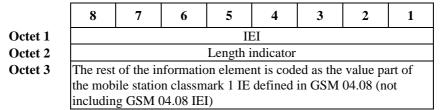


Figure 18.4.17/GSM 09.18: Mobile station classmark 1 IE

#### 18.4.18 Mobile station state

The Mobile station state IE is a TLV IE that indicates to the VLR the GMM and GSM states of the MS in the SGSN. The coding of the V field is as follows.

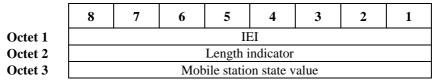


Figure 18.4.18/GSM 09.18: Mobile station state IE

Table 18.4.18/GSM 09.18: Mobile station state IE value part

```
Mobile station state value (octet 3)
  Bits
87654321
0\ 0\ 0\ 0\ 0\ 0\ 0
              IDLE
0000001
              STANDBY, 0 PDP contexts active
00000010
              STANDBY, 1 or more PDP contexts active
              SUSPENDED, 0 PDP contexts active
0000011
00000100
              SUSPENDED, 1 or more PDP contexts active
00000101
              READY, 0 or more PDP contexts active
00000110
              READY, 1 or more PDP contexts active
00000111
              IMSI unknown
00001000
              Information requested not supported
00001001
              Shall not be sent in this version of the protocol.
     to
              If received, shall be treated as '00001000'.
1111111
```

### 18.4.19 PTMSI

The PTMSI consists of 4 octets. It can be coded using a full hexadecimal representation (see GSM 03.03).

	8	7	6	5	4	3	2	1			
oct	et 1	IEI									
oct	et 2		length indicator								
oct	et 3		PTMSI octet 1								
oct	et 4			]	PTMSI o	ctet 2					
oct	et 5		PTMSI octet 3								
oct	et 6		PTMSI octet 4								

Figure 18.4.19/GSM 09.18: PTMSI IE

## 18.4.20 Reject cause

The purpose of the *Reject Cause* information element is to indicate the reason why a request from the mobile station is rejected by the network.

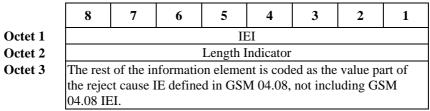


Figure 18.4.20/GSM 09.18: Reject cause IE

### 18.4.21 SGSN number

The SGSN number is coded as a sequence of TBCD digits (as specified in GSM 09.02), compressed two into each octet. The Number is in international E.164 format as indicated by Octet 3 which coding is specified in GSM 09.02. This is a variable length information element, and includes a length indicator. The value part of the SGSN number information element (not including IEI, Length indicator and Octet 3) shall not exceed 15 digits.

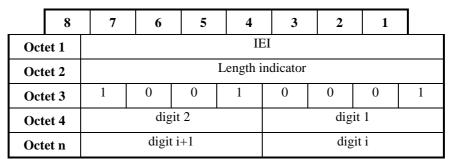


Figure 18.4.21/GSM 09.18: SGSN number IE

### 18.4.22 TMSI

The TMSI consists of 4 octets. It can be coded using a full hexadecimal representation (see GSM 03.03).

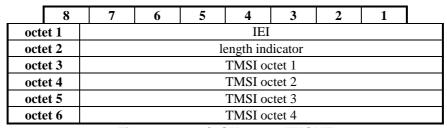


Figure 18.4.22/GSM 09.18: TMSI IE

### 18.4.23 VLR number

The VLR number is coded as a sequence of TBCD digits (as specified in GSM 09.02), compressed two into each octet. The Number is in international E.164 format as indicated by Octet 3 which coding is specified in GSM 09.02. This is a variable length information element, and includes a length indicator. The value part of the VLR number information element (not including IEI, length indicator and Octet 3), shall not exceed 15 digits.

Table 18.4.23/GSM 09.18: VLR number IE

	8	7	6	5	4	3	2	1				
Oct	et 1		IEI									
Oct	et 2		Length indicator									
Oct	et 3	1	0	0	1	0	0	0	1			
Oct	et 4		digi	it 2		digit 1						
Oct	et n		digit	i+1			dig	it i				

# 19 List of system variables

## 19.1 Timers

This subclause lists the management timers specified for the operation of the BSSAP+ protocol. All the implementation shall support the range of values specified below. The specific value of the timers shall be under the control of the operator.

Table 19.1/GSM 09.18: Management Timers

Timer	Default	Timer	Granula-	Notes	Relation to other timers
name	value	range	rity		
T5	-	2-20 secs	100 ms	Guards the Paging procedure at the VLR.	Value is correlated to DRX parameter Split PG CYCLE (max possible = 16 sec) Default should be set acc. to max split cycle supported by the SGSN (operator choice)
T6-1	-	10-90 secs	1 sec	Guards the Location Update procedure.	It should be higher than 2 times the maximum transmission time in the Gs interface, plus the supervision timer of the Update Location procedure [GSM 09.02]
T6-2	40 secs	5-60 secs	1 sec	Guards the TMSI reallocation procedure.	It should be higher than 2 times the maximum transmission time in the Gs interface, plus 4 times T3350 [GSM 04.08]
T7	4 secs	1-30 secs	1 sec	Guards the Non-GPRS alert procedure.	None.
T8	4 secs	1-30 secs	1 sec	Guards the Explicit IMSI detach from GPRS services procedure.	None.
Т9	4 secs	1-30 secs	1 sec	Guards the Explicit IMSI detach from non-GPRS services procedure.	None.
T10	4 secs	1-30 secs	1 sec	Guards the Implicit IMSI detach from non-GPRS services procedure.	None.
T11	4 secs	1-120 secs	1 sec	Guards the VLR reset procedure.	None.
T12-1	-	8 - 60x384 +6 secs	1min	Reset' variable.	It should be longer than the longest Periodic RAU timer running on the SGSN, plus the transmission delay on the radio interface.
T12-2	4 secs	1-120 secs	1 sec		None.
T13	-	4-36 secs	1 sec	Guards the MS Information procedure.	It should be higher than 2 times the maximum transmission time in the Gs interface, plus 4 times T3370 [GSM 04.08].

NOTE: The Default value is the recommended value.

## 19.2 Retry counters

This subclause lists the management retry counters specified for the operation of the BSSAP+ protocol. The values indicated are recommended values.

Table 19.2/GSM 09.18: Management Retry counters

Retry mnemonic	Retry value	Notes
N7	2	Recommended value
N8	2	Recommended value
N9	2	Recommended value
N10	2	Recommended value
N11	2	Recommended value
N12	2	Recommended value

# Annex A (informative): Document Change Request History

	Document history							
6.0.0	17/3/1998	Approved at SMG#25						
6.1.0	1/7/1998	Incorporation of CRs approved at SMG#26:						
	17/10/98	A004r1, A002, A003, A001r1						
6.2.0	Incorporation of CRs approved at SMG#27							
		A005 rev 0 Completion of the re-naming of BSSAP+-IDENTITY-REQUEST						
		A006 rev 1 Text clarifications, and 'MS class' term changed into 'MS in						
6.2.0	00/02/00	A007 rev 0 BSSAP+-MS-UNREACHABLE Message type						
		Incorporation of CRs approved at SMG#28						
		A009 Clarification of the codings of Message type IE and IE identifiers.						
		A010 rev1 Updates and clarifications of the VLR and SGSN State Diagrams.						
		A011 rev1 Correction of the IE IMSI.						
		A012 Various corrections.						
		A013 rev1 Location Update for non-GPRS services: clash of procedures.						
		A014 rev1 Location Update for non-GPRS services: Paging Proceed Flag and standby timer.						
		A015 rev2 Implicit detach from non-GPRS						
		A016 rev2 Explicit IMSI detach from non-GPRS.						
		A017 Explicit IMSI detach from GPRS.						
		A018 Non-GPRS Alert procedure						
		A019 rev2 Cell Id IE in the BSSAP+-LOCATION-UPDATE-REQUEST message						
		A021 rev1 Removing inconsistencies in description of information elements						
		A022 rev1 Various editorial improvements, incorporation of Crs, and other modifications.						
		A023 rev1 HLR restart						
		A024 rev2 Specification of 09.18 Timer values						

# History

Document history					
V6.1.0	July 1998	Publication			
V6.2.0	October 1998	Publication			
V6.3.0	March 1999	Publication			

ISBN 2-7437-2939-2 Dépôt légal : Mars 1999