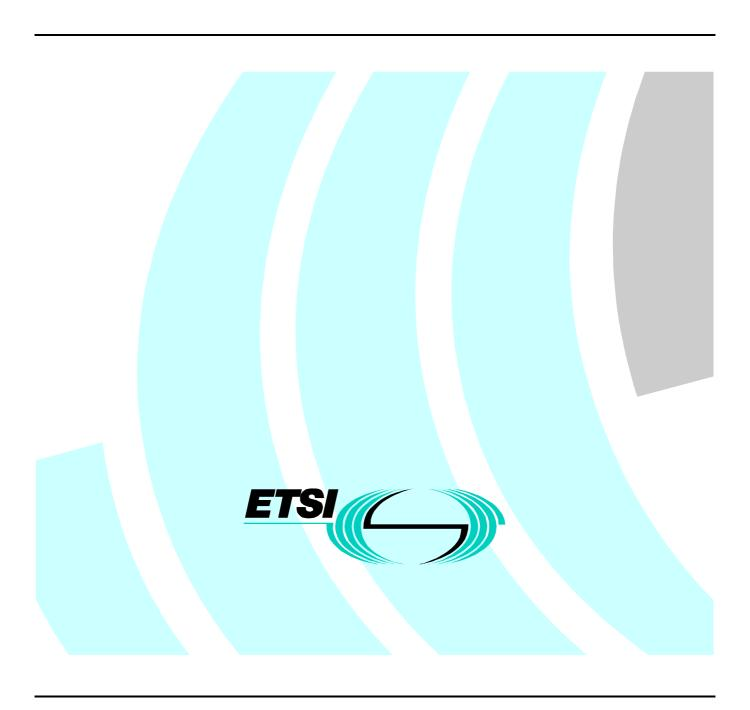
ETSITS 100 394-4-11 V1.1.1 (2000-10)

Technical Specification

Terrestrial Trunked Radio (TETRA);
Conformance testing specification;
Part 4: Protocol testing specification for
Direct Mode Operation (DMO);
Sub-part 11: Test Suite Structure and Test Purposes

(TSS&TP) for Mobile Station Repeater type 2



Reference

DTS/TETRA-02009-4-11

Keywords

DMO, protocol, radio, testing, TETRA, TSS&TP, TTCN

ETSI

650 Route des Lucioles F-06921 Sophia Antipolis Cedex - FRANCE

Tel.: +33 4 92 94 42 00 Fax: +33 4 93 65 47 16

Siret N° 348 623 562 00017 - NAF 742 C Association à but non lucratif enregistrée à la Sous-Préfecture de Grasse (06) N° 7803/88

Important notice

Individual copies of the present document can be downloaded from: <u>http://www.etsi.org</u>

The present document may be made available in more than one electronic version or in print. In any case of existing or perceived difference in contents between such versions, the reference version is the Portable Document Format (PDF). In case of dispute, the reference shall be the printing on ETSI printers of the PDF version kept on a specific network drive within ETSI Secretariat.

Users of the present document should be aware that the document may be subject to revision or change of status. Information on the current status of this and other ETSI documents is available at http://www.etsi.org/tb/status/

If you find errors in the present document, send your comment to: editor@etsi.fr

Copyright Notification

No part may be reproduced except as authorized by written permission. The copyright and the foregoing restriction extend to reproduction in all media.

© European Telecommunications Standards Institute 2000.
All rights reserved.

Contents

Intelle	ectual Property Rights	5
Forev	vord	5
1	Scope	6
2	References	6
3	Definitions and abbreviations	7
3.1	TETRA definitions	
3.2	ISO/IEC 9646 abbreviations.	
3.3	TETRA abbreviations	
4	Test Suite Structure (TSS)	o
4 4.1	DMCC layer test groups	
4.1	MAC layer test groups	
4.3	Test group description	
5	Introduction to Test Purposes (TPs)	
5.1	Test purpose definition conventions	
5.1.1 5.1.2	TPs descriptions	
3.1.2 5.1.2.1	Preamble descriptions	
5.1.2.2		
5.1.2.3		
5.1.2.4		
5.1.2.5		
5.1.3	Postamble descriptions	18
5.1.3.1	Postamble TX_occupation_to_idle: From Call Active TX Occupation state to Idle	18
5.1.3.2		
5.1.3.3	_ 1 1	
5.1.3.4		
5.2	Test purpose naming conventions	
5.3	Selection expressions	
6	DMO MS-REP2 test purposes	
6.1	DMCC Circuit Mode (CM) tests	
6.1.1	MS-REP2 CM capability tests	
6.1.2	MS-REP2 CM valid behaviour tests	
6.1.2.1		
6.1.2.2		
6.1.2.3 6.1.2.4	•	
6.1.2.5	<u>*</u>	
6.1.2.6		
6.1.3	MS-REP2 CM timer tests	
6.1.3.1	DT303 Response to DM-SETUP PRES timer	30
6.1.3.2	2 DT311 Call transaction timer	30
6.2	DMCC Short data service (SDS)	
6.2.1	MS-REP2 SDS Capability tests	
6.2.2	MS-REP2 SDS Valid behaviour tests	
6.2.2.1	· · · · · · · · · · · · · · · · · · ·	
6.2.2.2	·	
6.2.2.3 6.2.2.4	*	
6.2.2.2 6.2.2.5	<u> </u>	
6.2.2.c		
6.2.2.0 6.2.3	MS-REP2 SDS Timer tests	
6.2.3.1		
6.3	DMO MS-REP2 layer 2: MAC layer	

History			46
Annex A	(informative):	Bibliography	45
6.3.3	MS-REP2 MAC	timer tests	44
6.3.2.2	Signalling m	essages procedures	40
6.3.2.1		usage procedures	
6.3.2	MS-REP2 MAC	valid behaviour tests	38
6.3.1	MS-REP2 MAC	capability tests	38

Intellectual Property Rights

IPRs essential or potentially essential to the present document may have been declared to ETSI. The information pertaining to these essential IPRs, if any, is publicly available for **ETSI members and non-members**, and can be found in ETSI SR 000 314: "Intellectual Property Rights (IPRs); Essential, or potentially Essential, IPRs notified to ETSI in respect of ETSI standards", which is available from the ETSI Secretariat. Latest updates are available on the ETSI Web server (http://www.etsi.org/ipr).

Pursuant to the ETSI IPR Policy, no investigation, including IPR searches, has been carried out by ETSI. No guarantee can be given as to the existence of other IPRs not referenced in ETSI SR 000 314 (or the updates on the ETSI Web server) which are, or may be, or may become, essential to the present document.

Foreword

This Technical Specification (TS) has been produced by ETSI Project Terrestrial Trunked Radio (TETRA).

The present document is part 4 of a multi-part deliverable covering Terrestrial Trunked Radio (TETRA); Conformance testing specification, as identified below:

Part 1: "Radio";

Part 2: "Protocol testing specification for Voice plus Data (V+D)";

Part 3: "Protocol testing specification for Packet Data Optimized (PDO)";

Part 4: "Protocol testing specification for Direct Mode Operation (DMO)";

Part 5: "Security".

1 Scope

The present document contains the Test Suite Structure (TSS) and Test Purposes (TPs) to test the TETRA Direct Mode Operation (DMO) protocols. The present document is divided into several parts, each one dealing with a stack of protocols which includes layer 3 and layer 2 protocols. This present part 4, sub-part 11 deals with TSS&TP for a Direct Mode MS operating with a type 2 Repeater (MS-REP2) Air Interface protocol, while part 4, sub-part 1 deals with TSS&TP for DM MS to MS protocol and part 4, sub-part 12 deals with type 2 Repeater (DM-REP2) Air Interface protocol.

Testing of security features is outside the scope of the present document.

The objective of this test specification is to provide a basis for approval tests for TETRA equipment giving a high probability of air interface inter-operability between different manufacturer's TETRA equipment.

The ISO/IEC standard for the methodology of conformance testing, ISO/IEC 9646-1 [2] and ISO/IEC 9646-2 [3], as well as the ETSI methodology for conformance testing, ETS 300 406 [4], are used as the basis for the test methodology.

2 References

The following documents contain provisions which, through reference in this text, constitute provisions of the present document.

- References are either specific (identified by date of publication, edition number, version number, etc.) or non-specific.
- For a specific reference, subsequent revisions do not apply.
- For a non-specific reference, the latest version applies.
- [1] ETSI EN 300 396-4: "Terrestrial Trunked Radio (TETRA); Technical requirements for Direct Mode Operation (DMO); Part 4: Type 1 repeater air interface".
- [2] ISO/IEC 9646-1: "Information technology Open Systems Interconnection Conformance testing methodology and framework Part 1: General concepts".
- [3] ISO/IEC 9646-2: "Information technology Open Systems Interconnection Conformance testing methodology and framework Part 2: Abstract test suite specification".
- [4] ETSI ETS 300 406: "Methods for Testing and Specification (MTS); Protocol and profile conformance testing specifications; Standardization methodology".
- [5] ETSI EN 300 396-7: "Terrestrial Trunked Radio (TETRA); Technical requirements for Direct Mode Operation (DMO); Part 7: Type 2 repeater air interface".
- [6] ETSI EN 300 396-8-4: "Terrestrial Trunked Radio (TETRA); Technical requirements for Direct Mode Operation (DMO); Part 8: Protocol Implementation Conformance Statement (PICS) proforma specification; Sub-part 4: Type 2 repeater Air Interface (AI)".

3 Definitions and abbreviations

3.1 TETRA definitions

For the purposes of the present document, the terms and definitions given in EN 300 396-7 [5] apply.

3.2 ISO/IEC 9646 abbreviations

For the purposes of the present document, the following ISO/IEC 9646-1 [2] abbreviations apply:

ICS Implementation Conformance Statement

IUT Implementation Under Test

IXIT Implementation eXtra Information for Testing

PDU Protocol Data Unit

PICS Protocol Implementation Conformance Statement
PIXIT Protocol Implementation eXtra Information for Testing

TP Test Purpose
TSS Test Suite Structure

3.3 TETRA abbreviations

For the purposes of the present document, the following TETRA abbreviations apply:

CM Circuit Mode

DMCC Direct Mode Call Control
DMO Direct Mode of Operation
FCS Frame Check Sequence
MAC Medium Access Control
MNI Mobile Network Identity

MS Mobile Station RX Receiver

SDS Short Data Services
SDU Service Data Unit
TX Transmitter

4 Test Suite Structure (TSS)

4.1 DMCC layer test groups

The first level separates the DMCC layer (or layer 3) in different protocols (Circuit mode, Short Data Service). Next level splits protocol testing into functional test groups according to the type of testing: Capability test (CA), Valid Behaviour (BV) and Timer tests (TI). Further level classifies the possible operations in each protocol condition or state.

The following list defines the DMCC layer test group names and identifiers used for those:

- MS-REP2 Direct Mode Call Control (DMO_MSREP2_DMCC)
 - Circuit mode (CM)
 - Capability tests (CA)
 - Valid Behaviour tests (BV)
 - from Idle state(ID)
 - from Idle state, channel busy (IB)
 - from TX occupation State (TXO)
 - from RX occupation State (RO)
 - from TX Reservation (TR)
 - from RX Reservation State (RR)
 - Timer Tests (TI)
 - Short Data Service (SDS)
 - Capability tests (CA)
 - Valid Behaviour tests (BV)
 - from Idle state(ID)
 - from Idle state, channel busy (IB)
 - from RX occupation State (RO)
 - from TX Reservation (TR)
 - from RX Reservation State (RR)
 - Timer Tests (TI)

4.2 MAC layer test groups

The first level of the MAC test groups separates the MAC test suite in functional test groups: CA, BV and TI. The second level of the test subgroups is a division of protocol requirements into functional entities.

The following list defines the MAC layer test group names and identifiers:

- MS-REP2 MAC layer (DMO_MSREP2_MAC)
 - Capability tests (CA)
 - Valid behaviour tests (BV)
 - Channel usage (CU)
 - Signalling messages (SM)
 - Traffic mode (TM)
 - Timer tests (TI)

4.3 Test group description

Capability (CA) tests provide limited testing that the observable capabilities of the IUT are in accordance with the conformance requirements and the additional capabilities claimed in the PICS/PIXIT.

The Valid Behaviour (BV) group tests an IUT in response to valid behaviour of the test system. "Valid" means that a test event is syntactically and contextually correct. All test cases in the valid behaviour group are intended to verify as thoroughly as possible the various functions of the protocol.

Different timers are defined to supervise the various state transitions. The Timer (TI) test group is intended to verify that the IUT is reacting properly to an expiry of one of the timers or to a counter mismatch.

5 Introduction to Test Purposes (TPs)

The test purposes for DMCC layer and MAC layer are defined in clause 6 of the present document. Each layer leads to a different test suite.

5.1 Test purpose definition conventions

5.1.1 TPs descriptions

Each TP is described using text presented in a table.

The table contains the following information:

Table 1

TP-Name		Reference: reference to the clause number of specification	
The TP name is a union	que identifier, specified	EN 300 396-7 [5] stating this conformance requirement.	
according to the TP na		For example: EN 300 396-7 [5], 6.2.5.1	
defined in the clause b	pelow. (it is also the		
name of the correspor	nding test case)		
Purpose	purpose of the test itself,	indicating for example the test performed against a requirement	
	of the protocol, described		
	Example: test of change	over initiated from RX reservation state	
Test description			
Pass criteria	visible action to be observed at PCO to declare that the IUT passes the test and conforms		
	to the specifications		
Selection	expression based on EN 300 396-8-4 [6] PICS statements, used to select or deselect the		
	corresponding test case	according to the options of the implementation	
Preamble	"None" or name of the preamble procedure bringing the IUT from idle state to the state		
required to run the test.			
	For example: idle_to_RX_reservation		
Postamble	"None" or name of the postamble to bring the IUT back to idle state,		
	for example: RX_occupa	tion_to_idle	

The preambles and postambles are described using MSCs and are shown in the following clauses.

5.1.2 Preamble descriptions

Preambles are used to bring the IUT from the idle state to the state where the test takes place. As the protocol has different options, as for instance the use of presence check or the absence of presence check, there are several ways to reach a given state. The preamble has to be chosen according to the IUT capabilities and the implemented options.

5.1.2.1 Preamble idle_to_TX_occupation: From Idle state to Call Active TX Occupation

With presence check.

/*
PREAMBLE:
Bring the IUT from state IDLE to state TX_OCCUPATION when set-up with presence check supported */

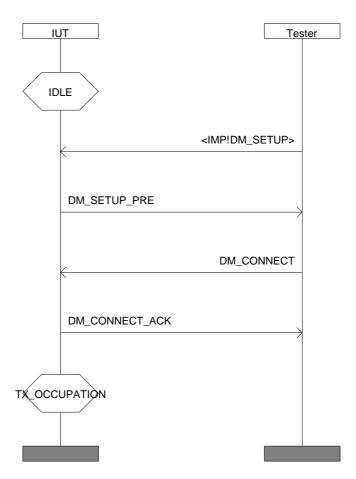


Figure 1

Without presence check.

/*
PREAMBLE:
Bring the IUT from state IDLE to state TX_OCCUPATION when set-up without presence check supported */

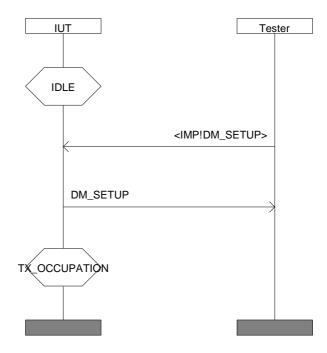


Figure 2

5.1.2.2 Preamble idle_to_TX_reservation: From Idle state to Call Active TX Reservation

With presence check.

/*
PREAMBLE:
Bring the IUT from state IDLE to state TX_RESERVATION when set-up with presence check is supported */

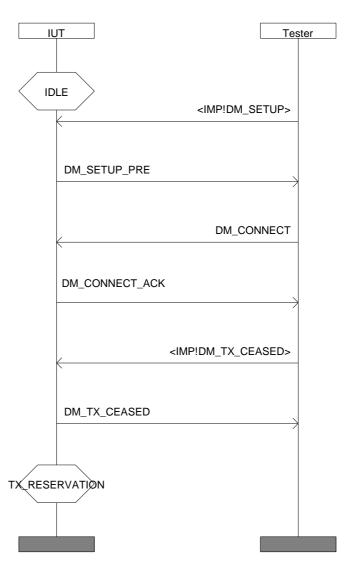


Figure 3

Without presence check.

/*
PREAMBLE:
Bring the IUT from state IDLE to state TX_RESERVATION when set-up without presence check supported
*/

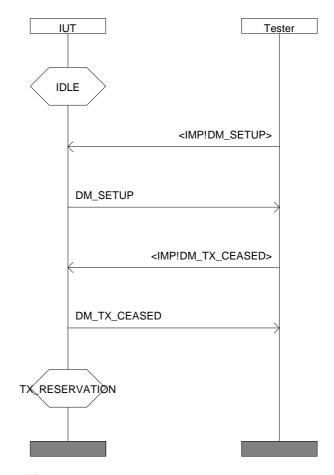


Figure 4

5.1.2.3 Preamble idle_to_RX_occupation: From Idle state to Call Active RX Occupation

With presence check.

/*
PREAMBLE:
Bring the IUT from state IDLE to state RX_OCCUPATION when set-up with presence check supported */

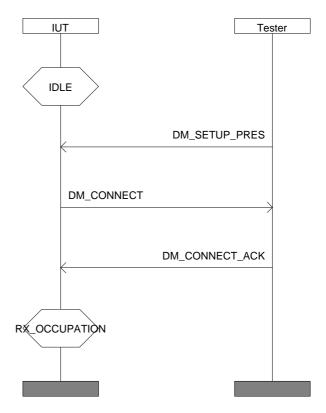


Figure 5

Without presence check.

/*
PREAMBLE:
Bring the IUT from state IDLE to state RX_OCCUPATION when set-up without presence check is supported */

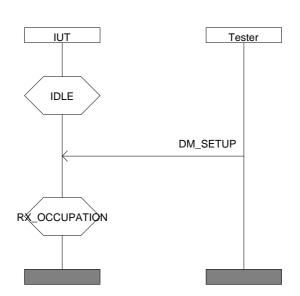


Figure 6

5.1.2.4 Preamble idle_to_RX_reservation

With presence check.

/*
PREAMBLE:
Bring the IUT from state IDLE to state RX_RESERVATION when set-up with presence check is supported
*/

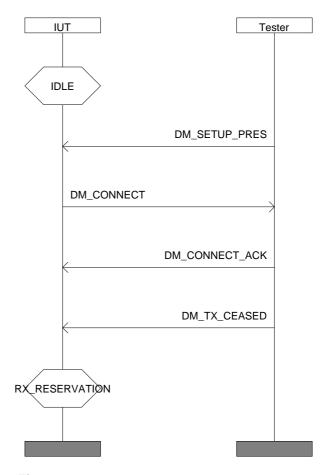
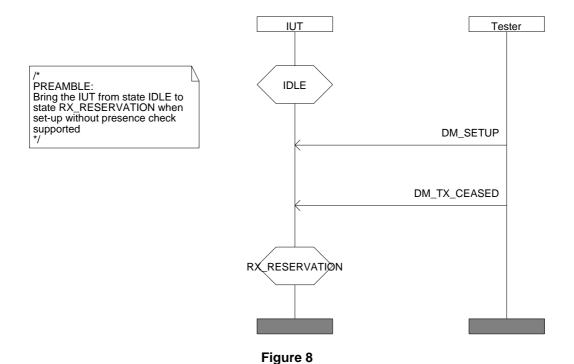


Figure 7

Without presence check.



5.1.2.5 Preamble idle_channel_occupation

Without presence check.

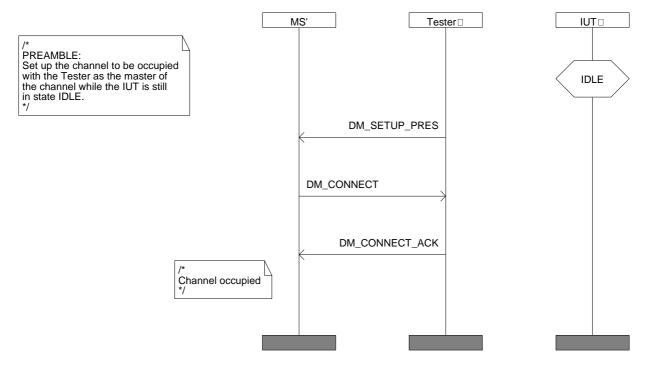
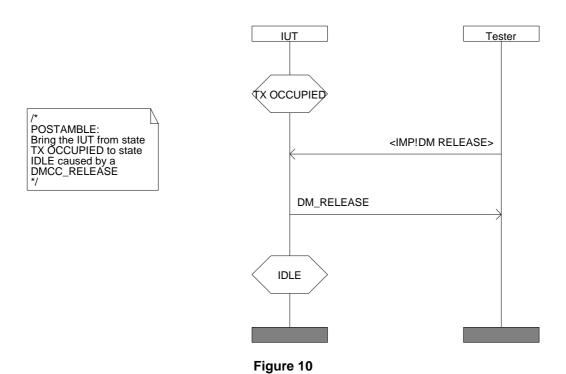


Figure 9

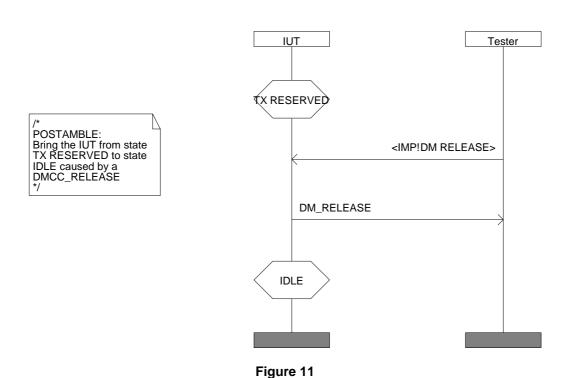
5.1.3 Postamble descriptions

Postambles are used to bring the IUT from the state ending the test, to the idle state.

5.1.3.1 Postamble TX_occupation_to_idle: From Call Active TX Occupation state to Idle



5.1.3.2 Postamble TX_reservation_to_idle: From Call Active TX Reserved state to Idle



5.1.3.3 Postamble RX_occupation_to_idle: From Call Active RX Occupation state to Idle

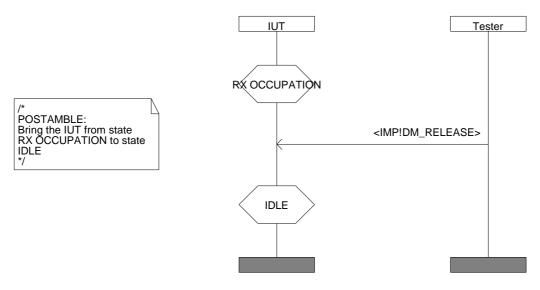


Figure 12

5.1.3.4 Postamble RX_reservation_to_idle: From Call Active RX Reserved state to Idle

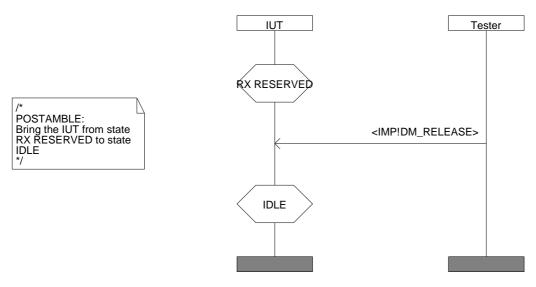


Figure 13

5.2 Test purpose naming conventions

The identifier of the test purpose is built according to table 2.

Table 2: Test purpose naming convention

DMO/ <ts>/<fm>/<ss>/<tt>/<tsg>/<nn></nn></tsg></tt></ss></fm></ts>		
<ts> = test suite type</ts>	MSREP2	MS-Repeater type 2
<fm> = functional module or subentity (layer 3 only)</fm>	DMCC MAC	Direct Mode Call Control (layer 3) Upper MAC (layer 2)
<ss> = test group</ss>	letters such as: CM SDS	abbreviation of the group name (optional) Circuit Mode (layer 3) Short Data Service (layer 3)
tt = Type of testing	CA BV BI TI	Capability Tests Valid Behaviour Tests Invalid Behaviour Tests Timer expiry and counter mismatch tests
<tsg> = test subgroup</tsg>	two letters	subgroup name (optional)
<nn> = sequential number</nn>	01-99	Test Purpose Number

5.3 Selection expressions

A test case, based on a test purpose described here, can be selected or deselected from the test suite, according to the evaluation of selection expressions which reflect the capabilities supported or not by the implementation under test.

It appears that some selection expressions are quite complex, mainly the ones used for the MAC layer test suite, as they are based on a rather long combination of PICS statements.

To ease the readability of the test purposes, these complex selection expressions are replaced by generic names which are defined here, and which represent by definition the selection expression themselves.

Table 3 defines the generic names together with the conditions associated with each one.

Table 3

Selection expression identifier	Selection expression using references to (EN 300 396-8-4 [6])	Static capabilities associated with this selection
Initiate_CM_call	A.4/1	Initiate group CM call
	OR	or
	A.5/1	Initiate individual CM call without presence check
	OR	or
	A.5/2	Initiate individual CM call with presence check
Initiate_SDS_call	A.9/1	Send group unacknowledged SDS
	OR	or
	A.10/1	Send individual unacknowledged SDS
	OR	or
	A.10/2	Send acknowledged SDS
	OR	or
	A.10/3	Sending acknowledged SDS with data in ACK
Initiate_CM_or_SDS_call	A.4/1	Initiate group CM call
	OR	or
	A.5/1	Initiate individual CM call without presence check
	OR	or
	A.5/2	Initiate individual CM call with presence check
	OR	or
	A.9/1	Send group unacknowledged SDS
	OR	or
	A.10/1	Send individual unacknowledged SDS
	OR	or
	A.10/2	Send acknowledged SDS
	OR	or
	A.10/3	Send acknowledged SDS with data in ACK
Receive_Ackd_CM_or_SDS	A.3/6	Accept CM call setup with presence check,
_call	OR	
	A.12/2	Receive acknowledged SDS,
	OR	
	A.12/3	Receive acknowledged SDS with data in ACK

6 DMO MS-REP2 test purposes

6.1 DMCC Circuit Mode (CM) tests

Test group objective: To test the behaviour of the DMCC CM entity of the IUT.

Condition: IUT implements the CM.

6.1.1 MS-REP2 CM capability tests

To test the basic capabilities of the CM module of the IUT, when operating in group address mode (without presence check) or in individual address mode (with or without presence check).

Handling of a single call.

DMO_MSREP2_DMCC_CM_CA_01		Reference: EN 300 396-4 [1], 6.2.1.1, 6.2.4.1	
Purpose	Setup and terminate a g	roup call without presence check	
Test description	The tester sends an imp	licit send to the IUT to cause a call setup	
Pass criteria 1	The IUT sends DM-SET	UP to the tester	
Test description	ription The tester sends an implicit send to the IUT to terminate the call		
Pass criteria 2	The IUT sends DM-TX CEASED to the tester		
Selection	A.4/1 Setup procedure, group call address		
EN 300 396-8-4 [6]			
Preamble	None		
Postamble	TX_reservation_to_idle		

MSC035

DMO_MSREP2_DMCC_CM_CA_02		Reference: EN 300 396-4 [1], 6.2.2.1, 6.2.4.1	
Purpose	Setup and terminate	an individual call with presence check	
Test description	implicit send to the IUT to cause a call setup. The IUT sends the tester. The tester sends DM-CONNECT to the IUT		
Pass criteria 1	The IUT sends DM-CONNECT ACK to the tester		
Test description	The tester sends an	implicit send to the IUT to terminate the call	
Pass criteria 2	The IUT sends DM-TX CEASED to the tester		
Selection	A.5/2 Setup individual call with presence check		
EN 300 396-8-4 [6]			
Preamble	None		
Postamble TX_reservation_to_ic		lle	

MSC037

DMO_MSREP2_0	DMCC_CM_CA_03	Reference: EN 300 396-4 [1], 6.2.1.1, 6.2.4.1		
Purpose	Establish and termina	ate an individual call, when operating without presence check		
Test description	The tester sends an i	mplicit send to the IUT to cause a call setup		
Pass criteria 1	The IUT sends DM-S	The IUT sends DM-SETUP to the tester		
Test description	The tester sends an i	The tester sends an implicit send to the IUT to terminate the call		
Pass criteria 2	Pass criteria 2 The IUT sends DM-TX CEASED to the tester			
Selection	A.5/1 Setup indi	A.5/1 Setup individual call without presence check		
EN 300 396-8-4 [6]				
Preamble	None	None		
Postamble	TX_reservation_to_idle			

Handling of a second simultaneous call.

DMO_MSREP2_0	DMCC_CM_CA_04	Reference: EN 300 396-7 [5], 6		
Purpose	Setup a second group of	all without presence check		
Test description	The tester sends an imp	The tester sends an implicit send to the IUT to cause a call setup. The IUT sends		
	DM-SETUP to the teste	r. The tester sends a second implicit send to the IUT to cause		
	a second call setup	a second call setup		
Pass criteria	Check that the IUT send	Check that the IUT sends a second DM-SETUP to the tester		
Selection	A.4/1 Setup procedure, group call address			
EN 300 396-8-4 [6]	3-4 [6]			
Preamble	None			
Postamble	TX_reservation_to_idle on each call			

DMO_MSREP2_DMCC_CM_CA_05		Reference: EN 300 396-7 [5], 6		
Purpose Setup a second individual call with presence check				
Test description	The tester sends an implicit send to the IUT to cause a call setup. The IUT sends DM-SETUP PRES to the tester. The tester sends a second implicit send to the IUT to cause a second call setup			
Pass criteria	Check that the IUT s	Check that the IUT sends a second DM-SETUP PRES to the tester		
Selection EN 300 396-8-4 [6]	A.5/2 Setup individual call with presence check			
Preamble	None			
Postamble	TX_reservation_to_idle on each call			

DMO_MSREP2_DMCC_CM_CA_06		Reference: EN 300 396-7 [5], 6	
Purpose	Purpose Establish a second individual call, when operating without presence check		
Test description	The tester sends an implicit send to the IUT to cause a call setup. The IUT sends DM-SETUP to the tester. The tester sends a second implicit send to the IUT to cause a second call setup		
Pass criteria	Check that the IUT sends a second DM-SETUP to the tester		
Selection EN 300 396-8-4 [6]	A.5/1 Setup individual call without presence check		
Preamble	None		
Postamble	TX_reservation_to_idle on each call		

6.1.2 MS-REP2 CM valid behaviour tests

6.1.2.1 The IUT is in idle state, DMO channel is free

DMO_MSREP2_DMC	C_CM_BV_ID_01	Reference: EN 300 396-4 [1], 6.2.2.1	
Purpose Establish an outgoing		g call with presence check initiated from idle state and DMO	
	channel free		
Test description	The tester sends an implicit send to the IUT to cause a call setup. Then the IUT sends DM-SETUP PRES received by the tester, which sends back DM-CONNECT		
Pass criteria	The IUT sends DM-CONNECT ACK PDU to the tester		
Selection	A.5/2 Setup individual call with presence check		
EN 300 396-8-4 [6]			
Preamble	None		
Postamble	nble TX_occupation_to_idle		

DMO_MSREP2_DMC	C_CM_BV_ID_02	Reference: EN 300 396-4 [1], 6.2.1.2
Purpose	Receive an incoming	call without presence check
Test description	The tester sends DM	-SETUP PDU to the IUT
Pass criteria	DM-TX CEASED whi reservation period, w REQUEST to initiate NOTE: This call s	aches "call_active_RX_occupation" state, the tester sends ch brings the IUT to "call_active_RX_reservation". During the hen the IUT attempts a call setup, it shall issue a DM-TX a changeover, and this is the pass criteria etup is controlled by the tester using an implicit send containing a ETUP_request".
Selection	A.2/1 Circuit mo	de call
EN 300 396-8-4 [6]		
Preamble	None	
Postamble	Tester issues a DM-F	REJECT followed by RX_Reservation_to_idle

MSC010

DMO_MSREP2_DM0	CC_CM_BV_ID_03	Reference: EN 300 396-4 [1], 6.2.2.2
Purpose	Receive an incoming	call with presence check
Test description	The tester sends DM	I-SETUP PRES to the IUT which sends back DM-CONNECT.
	The tester responds	with DM-CONNECT ACK
Pass criteria	DM-CONNECT ACK "call_active_RX_resected setup, it shall isset pass criteria NOTE: This call setup.	aches state "call_active_RX_occupation" when receiving it, the tester sends DM-TX CEASED which brings the IUT to ervation". During the reservation period, when the IUT attempts a ue a DM-TX REQUEST to initiate a changeover, and this is the setup is controlled by the tester using an implicit send containing a SETUP_request".
Selection	A.3/6 Accept ca	Il setup with presence check
EN 300 396-8-4 [6]		
Preamble	None	
Postamble	Tester issues a DM-	REJECT followed by RX_Reservation_to_idle

MSC009

DMO_MSREP2_DMC	CC_CM_BV_ID_04	Reference: EN 300 396-4 [1], 6.2.2.1	
Purpose	Release a call setup	attempt when receiving a disconnect	
Test description		The tester sends an implicit send to the IUT to cause a call setup. Then the IUT sends DM-SETUP PRES to the tester. The tester sends DM-DISCONNECT to the IUT to reject the call	
Pass criteria	The IUT sends DM-F	RELEASE to the tester and returns to idle	
Selection EN 300 396-8-4 [6]	A.5/2 Setup ind	ividual call with presence check	
Preamble	None		
Postamble	None		

MSC003

DMO_MSREP2_DM	ICC_CM_BV_ID_05	Reference: EN 300 396-4 [1], 6.2.2.1
Purpose	Release a call setup the DMCC	attempt when the offered Quality of Service is not acceptable to
Test description		implicit send to the IUT to cause a call setup. Then the IUT sends the tester. The tester sends DM-CONNECT to the IUT with an
Pass criteria	The QOS being not a returns to idle	acceptable, the IUT sends DM-RELEASE to the tester and
Selection EN 300 396-8-4 [6]	A.5/2 Setup indi	vidual call with presence check
Preamble	None	
Postamble	None	

DMO_MSREP2_DMC	C_CM_BV_ID_06	Reference: EN 300 396-4 [1], 6.2.1.1, 6.2.4.1, 8.5.7.2.1
Purpose	Pre-emption flags in	DM-SETUP and DM-TX-CEASED PDU
Test description	The tester sends an	implicit send to cause a call setup
Pass criteria 1	Verify that IUT send	s the DM-SETUP PDU with the pre-emption flag set to 1
Test description	The tester sends an	implicit send to cause the IUT to terminate the call
Pass criteria 2	Verify that the IUT sends the DM-TX CEASED PDU with the request and changeover	
	flags set to 1	
Selection	A.5/2 Setup ind	ividual call with presence check or
EN 300 396-8-4 [6]	OR	
	A.5/1 Setup ind	ividual call without presence check
Preamble	None	
Postamble	None	

6.1.2.2 IUT is in idle state, DMO channel is busy

DMO_MSREP2_DMC	C_CM_BV_IB_01	Reference: EN 300 396-4 [1], 6.2.6
Purpose	1	on, to establish a new CM call, from an MS not involved in the
	current call	
Test description		implicit send to the IUT to cause a call setup. As the channel is
		sends a DM-PREEMPT to the tester, which responds by
	sending a DM-PREE	MPT_ACCEPT
Pass criteria	The IUT sends DM-S	SETUP or DM-SETUP PRES to the tester according to the IUT
	capability	
Selection	A3/13 Initiating a	new call by pre-emption
EN 300 396-8-4 [6]		
Preamble	Idle_channel_occupa	
Postamble	None (after waiting ti	me over T303 and N303 times)

6.1.2.3 IUT is in TX occupation state

DMO_MSREP2_DM	CC_CM_BV_TXO_01	Reference: EN 300 396-4 [1], 6.2.4.1
Purpose	Initiate the release of a c	call
Test description	The tester issues an imp	licit send containing a "DMCC_RELEASE_request" to the
Pass criteria	The IUT sends DM-REL channel being free	EASE to the tester and returns to idle, state observable by the
Selection EN 300 396-8-4 [6]	Initiate_CM_call	
Preamble	Idle_to_TX_occupation	
Postamble	None	

DMO_MSREP2_DM	CC_CM_BV_TXO_02	Reference: EN 300 396-4 [1], 6.2.4.1
Purpose	Initiate end of transmissi	on (TX-ceased)
Test description	The tester issues an imp	licit send containing a "DMCC_TX_CEASED_request" to the
Pass criteria	The IUT sends TX CEAS	SED to the tester and moves to state TX reservation
Selection	Initiate_CM_Call	
EN 300 396-8-4 [6]		
Preamble	Idle_to_TX_occupation	
Postamble	TX_reservation_to_idle	

DMO_MSREP2_DM	CC_CM_BV_TXO_03	Reference: EN 300 396-4 [1], 6.2.4.1
Purpose	Receive pre-emption for a	n ongoing individual call
Test description	The tester sends a DM-PR	REEMPT to the IUT, containing the address of master
Pass criteria	During the reservation per DM-TX REQUEST to initia	RE_ACCEPT and moves to "call_active_RX_reservation". iod, when the IUT attempts a call setup, it shall issue a te a changeover, and this is the pass criteria s controlled by the tester using an implicit send containing a P_request".
Selection EN 300 396-8-4 [6]	Initiate_CM_Call	
Preamble	Idle_to_TX_occupation	
Postamble	RX_Reservation_to_idle	

MSC034

DMO_MSREP2_DMC	C_CM_BV_TXO_04	Reference: EN 300 396-4 [1], 6.2.4.1
Purpose	Receive pre-emption for	a new individual call
Test description	The tester sends a DM-F pre-empter	PREEMPT to the IUT, containing the address of a new
Pass criteria		-PRE_ACCEPT to the pre-empter, followed by a ve and moves to idle (observable by the channel being free)
Selection	Initiate_CM_Call	
EN 300 396-8-4 [6]		
Preamble	Idle_to_TX_occupation	
Postamble	None	

MSC038

DMO_MSREP2_DM	CC_CM_BV_TXO_05	Reference: EN 300 396-4 [1], 6.2.4.1	
Purpose	Receive and reject pre-e	Receive and reject pre-emption for a new individual call	
Test description	The tester sends a DM-F	The tester sends a DM-PREEMPT to the IUT, containing an unacceptable priority	
Pass criteria	The IUT sends back DM	-REJECT to the pre-empter	
Selection	Initiate_CM_Call		
EN 300 396-8-4 [6]			
Preamble	Idle_to_TX_occupation		
Postamble	TX_occupation_to_idle		

6.1.2.4 IUT is in RX occupation state

Test the capability to initiate release of a call MSC028: not observable, dropped.

Test the capability to receive release of a call MSC03: not observable, dropped.

DMO_MSREP2_DN	ICC_CM_BV_RO_01	Reference: EN 300 396-4 [1], 6.2.4.2
Purpose	Receive normal end of to	ansmission (TX Cease)
Test description	The tester sends DM-TX	CEASED to the IUT
Pass criteria		'call active RX Reservation". During the reservation period, call setup, it shall issue a DM-TX REQUEST to initiate a he pass criteria
Selection EN 300 396-8-4 [6]	A.2/1 Circuit mode	call
Preamble	Idle_to_RX_occupation	
Postamble	RX_Reservation_to_idle	

DMO_MSREP2_DMC	C_CM_BV_RO_02	Reference: EN 300 396-4 [1], 6.2.4.2
Purpose	Initiate pre-emption to	establish a call (either ongoing or new call)
Test description	The tester issues an implicit send containing a "DMCC_SETUP_request" to the IUT. The IUT sends DM-PREEMPT (address = master) to the tester, which accepts it by answering DM-PRE_ACCEPT	
Pass criteria	The IUT sends DM-SE capability	TUP or DM-SETUP PRES to the tester according to the IUT
Selection EN 300 396-8-4 [6]	A.3/12 Initiate pre-e	emption in ongoing call
Preamble	Idle_to_RX_occupation	1
Postamble	PDU and waits for the	Il with presence check, the tester sends a DM-DISCONNECT DM-RELEASE PDU. In order to clear the call without presence [X_occupation_to_idle is used]

MSC029 MSC026

DMO_MSREP2_DN	ICC_CM_BV_RO_03	Reference: EN 300 396-4 [1], 6.2.4.2	
Purpose	Handle the reject of a p	re-emption	
Test description	The IUT sends DM-PRI	The tester issues an implicit send containing a "DMCC_SETUP_request" to the IUT. The IUT sends DM-PREEMPT (address = master) to the tester, which does not accept it and answers DM-REJECT	
Pass criteria	To check it, the tester s "call_active_RX_reserv call setup, it shall issue pass criteria NOTE: This call setu	call_active_RX_occupation" when receiving DM-REJECT. ends DM-TX CEASED which brings the IUT to ation". During the reservation period, when the IUT attempts a a DM-TX REQUEST to initiate a changeover, and this is the up is controlled by the tester using an implicit send containing a TUP_request".	
Selection EN 300 396-8-4 [6]	A.3/12 Initiate pre-e	mption in ongoing call	
Preamble	Idle_to_RX_occupation		
Postamble	Tester issues a DM-RE	JECT followed by RX_Occupation_to_idle	

MSC027

DMO_MSREP2_DMC	C_CM_BV_RO_04	Reference: EN 300 396-4 [1], 6.2.4.2	
Purpose	Reception of the ongoing call setup		
Test description	The tester sends a DM	The tester sends a DM-SETUP PRES PDU related to the ongoing call	
Pass criteria	Verify that the IUT sends the DM-CONNECT PDU		
Selection	A.3/6 Accept call s	set-up with presence check	
EN 300 396-8-4 [6]	·		
Preamble	Idle_to_RX_occupation		
Postamble	Tester sends the DM-CONNECT ACK PDU and then the postamble		
	TX_occupation_to_idle is used to clear the call		

6.1.2.5 IUT is in TX reservation state

DMO_MSREP2_DI	MCC_CM_BV_TR_01	Reference: EN 300 396-4 [1], 6.2.5.1
Purpose	Initiate release of a cal	
Test description	The tester issues an in IUT	aplicit send containing a "DMCC_RELEASE_request" to the
Pass criteria	The IUT sends DM-RE	LEASE to the tester
Selection EN 300 396-8-4 [6]	Initiate_CM_Call	
Preamble	Idle_to_TX_reservation	1
Postamble	None	

DMO_MSREP2_DN	ICC_CM_BV_TR_02	Reference: EN 300 396-4 [1], 6.2.5.1
Purpose	Receive and accept pre-er	mption for a new call
Test description	The tester sends DM-PRE	EMPT to the IUT for a new call
Pass criteria	The IUT sends DM-PRE_A	ACCEPT to the tester
Selection	Initiate_CM_Call	
EN 300 396-8-4 [6]		
Preamble	Idle_to_TX_reservation	
Postamble	None	

MSC015

DMO_MSREP2_DMCC_CM_BV_TR_03		Reference: EN 300 396-4 [1], 6.2.5.1	
Purpose	Receive and accept pro	Receive and accept pre-emption for continuation of ongoing call	
Test description	The tester sends DM-F	The tester sends DM-PREEMPT to the IUT for a call continuation	
Pass criteria	The IUT sends DM-PR	E_ACCEPT to the tester	
Selection	Initiate_CM_Call		
EN 300 396-8-4 [6]			
Preamble	Idle_to_TX_reservation	1	
Postamble	RX_reservation_to_idle	9	

MSC016

DMO_MSREP2_DM	CC_CM_BV_TR_04	Reference: EN 300 396-4 [1], 6.2.5.1
Purpose	Receive and accept changeover	
Test description	The tester sends DM-TX REQUEST to the IUT indicating call continuation	
Pass criteria	The IUT sends DM-TX A	CCEPT to the tester
Selection	A.3/14 Call changeov	ver
EN 300 396-8-4 [6]	_	
Preamble	Idle_to_TX_reservation	
Postamble	RX_Reservation_to_idle	

MSC012

DMO_MSREP2_DMC	C_CM_BV_TR_05	Reference: EN 300 396-4 [1], 6.2.5.1
Purpose	Establish CM call	
Test description	The tester issues an in	nplicit send containing a "DMCC_SETUP_request" to the IUT
Pass criteria	The IUT sends DM-SE	TUP or DM-SETUP PRES to the tester according to the IUT
	capability	
Selection	A.3/3 Initiate call s	setup with or without presence check
EN 300 396-8-4 [6]	OR	
	A.3/4	
Preamble	Idle_to_TX_reservation	1
Postamble		Il with presence check, the tester sends a DM-DISCONNECT
	PDU and waits for the DM-RELEASE PDU. In order to clear the call without presence	
	check, the postamble	ΓX_occupation_to_idle is used

MSC013

DMO_MSREP2_DMC	C_CM_BV_TR_06	Reference: EN 300 396-4 [1], 6.2.5.1
	Receive incoming CM	call
Test description	The tester sends DM-SETUP PRES to the IUT	
Pass criteria	The IUT sends DM-CONNECT PDU to the tester, as the setup request was accepted by the IUT	
Selection EN 300 396-8-4 [6]	A.3/6 Accept call s	setup with presence check
Preamble	Idle_to_TX_reservation	
Postamble	The tester sends the D postamble RX_occupa	M-CONNECT ACK PDU and the call is cleared using the tion_To_Idle

DMO_MSREP2_DM	CC_CM_BV_TR_07	Reference: EN 300 396-4 [1], 6.2.5.1	
Purpose	Receive and reject pre-e	Receive and reject pre-emption for a new call	
Test description	The tester sends DM-PR indicating new call	REEMPT containing an unacceptable priority level to the IUT	
Pass criteria	The IUT sends DM-REJ	ECT PDU to the tester and remains in the same state	
Selection EN 300 396-8-4 [6]	Initiate_CM_Call		
Preamble	Idle_to_TX_reservation		
Postamble	TX_reservation_to_idle		

DMO_MSREP2_DM	CC_CM_BV_TR_08	Reference: EN 300 396-4 [1], 6.2.5.1
Purpose	Receive and reject chan	geover
Test description	The tester sends DM-TX IUT indicating call contin	REQUEST including an unacceptable priority level to the uation
Pass criteria	The IUT sends DM-REJI	ECT PDU to the tester
Selection EN 300 396-8-4 [6]	A.3/15 Accept call Chan	geover
Preamble	Idle_to_TX_reservation	
Postamble	TX_Reservation_to_idle	

6.1.2.6 IUT is in RX reservation state

Test the capability to initiate release of a group call MSCA05: not visible.

Test the capability to receive release, MSC046, not visible.

DMO_MSREP2_D	MCC_CM_BV_RR_01	Reference: EN 300 396-4 [1], 6.2.5.2	
Purpose	Receive incoming CM ca	Receive incoming CM call	
Test description	The tester sends DM-SE	The tester sends DM-SETUP PRES to the IUT	
Pass criteria	The IUT sends DM-CON the IUT	INECT to the tester, as the setup request was accepted by	
Selection EN 300 396-8-4 [6]	A.3/6 Accept call se	etup with presence check	
Preamble	Idle_to_RX_reservation		
Postamble	RX_occupation_to_idle	RX_occupation_to_idle	

MSC045

DMO_MSREP2_DM	CC_CM_BV_RR_02	Reference: EN 300 396-4 [1], 6.2.6
Purpose	Initiate pre-emption to es	stablish new CM call
Test description	The tester issues an imp	licit send containing a "DMCC_SETUP_request" to the IUT
Pass criteria	The IUT sends DM-PREEMPT to the tester, which is accepted by the tester (DM-PRE ACCEPT sent back by the tester). Then the IUT sends DM-SETUP or DM-SETUP PRES to the tester according to the IUT capability	
Selection EN 300 396-8-4 [6]	A.3/13 Initiate a new	call by pre-emption
Preamble	Idle_to_RX_reservation	
Postamble	PDU and waits for the D	with presence check, the tester sends a DM-DISCONNECT M-RELEASE PDU. In order to clear the call without presence (_occupation_to_idle is used

MSCAx5

DMO_MSREP2_DMC	CC_CM_BV_RR_03	Reference: EN 300 396-4 [1], 6.2.5.2	
Purpose	Initiate changeover to	establish ongoing CM call	
Test description	The tester issues an im	nplicit send containing a "DMCC_SETUP_request" to the IUT	
Pass criteria Selection EN 300 396-8-4 [6]	(DM-TX ACCEPT sent DM-SETUP PRES to the sent of the se	The IUT sends DM-TX REQUEST to the tester, which is accepted by the tester (DM-TX ACCEPT sent back by the tester). Then the IUT sends back DM-SETUP or DM-SETUP PRES to the tester according to the IUT capability A.3/14 Initiate Call changeover	
Preamble	Idle_to_RX_reservation	n	
Postamble	PDU and waits for the	Il with presence check, the tester sends a DM-DISCONNECT DM-RELEASE PDU. In order to clear the call without presence [X_occupation_to_idle is used]	

MSC043 or MSCAx4

DMO_MSREP2_DM	CC_CM_BV_RR_04	Reference: EN 300 396-4 [1], 6.2.5.2
Purpose	Handle the reject of a ch	angeover request
Test description	The tester issues an imp The IUT sends DM-TX F (DM-REJECT sent back	Dicit send containing a "DMCC_SETUP_request" to the IUT. REQUEST to the tester, which is rejected by the tester by the tester)
Pass criteria	The IUT remains in the same state "call active RX reservation". To test it, the tester issues again an implicit send containing a "DMCC_SETUP_request" to the IUT. The IUT sends DM-TX REQUEST to the tester	
Selection EN 300 396-8-4 [6]	A.3/14 Initiate Call ch	nangeover
Preamble	Idle_to_RX_reservation	
Postamble	The tester sends DM-DI	SCONNECT to return the IUT to idle

MSC047

6.1.3 MS-REP2 CM timer tests

6.1.3.1 DT303 Response to DM-SETUP PRES timer

DMO_MSREP2_DMCC_CM_TI_01		Reference: EN 300 396-4 [1], 6.2.2.1	
Purpose	Time out DT303 for r	Time out DT303 for response to DM SET UP PRES	
Test description	The tester sends an implicit send (DMCC_SETUP_request) to the IUT to cause a call setup. Then the IUT sends DM-SETUP PRES to the tester, The tester does not answer within DT303 time		
Pass criteria (M)	After DT303 time out, the IUT sends the DM-RELEASE PDU or the DM-SETUP PRES PDU again to the tester until DN303 or DN304 attempts are made		
Selection EN 300 396-8-4 [6]	A.3/4 Initiate cal	Il setup with presence check	
Preamble	None		
Postamble	The tester sends bac	ck DM-DISCONNECT to reject the call	

6.1.3.2 DT311 Call transaction timer

DMO_MSREP2_D	MCC_CM_TI_02	Reference: EN 300 396-4 [1], 6.2.4.1	
Purpose	Initiate end of transm	Initiate end of transmission after time out of DT311 call transaction timer	
Test description		After time out on DT311, the IUT sends DM-TX CEASED PDU and enters state Call Active TX Reservation	
Pass criteria	The DM-TX CEASED	The DM-TX CEASED PDU is received by the tester	
Selection EN 300 396-8-4 [6]	Initiate_CM_call		
Preamble	Idle_to_TX_occupati	on	
Postamble	TX_reservation_to_id	dle	

6.2 DMCC Short data service (SDS)

Test group objective: To test the behaviour of the DMCC SDS entity of the IUT.

Condition: IUT implements Short Data Service and for some TPs, together with CM calls.

6.2.1 MS-REP2 SDS Capability tests

To test the basic capabilities of the SDS module of the IUT, when operating in unacknowledged service.

DMO_MSREP2_DM	CC_SDS_CA_01	Reference: EN 300 396-4 [1], 6.3.1.1.1	
Purpose	Establish a SDS with	unacknowledged service	
Test description		The tester issues an implicit send containing a "DMCC_SDS_UNITDATA request" to the IUT which selects the appropriate data types according to the IUT capabilities	
Pass criteria (M)	The IUT sends DM-S	The IUT sends DM-SDS_UDATA to the tester, up to DN314 or DN317 times	
Selection EN 300 396-8-4 [6]	A.9/1 Send unac OR A.10/1	cknowledged SDS, group or individual address	
Preamble	None		
Postamble	None		

MSC079

Handling of a second simultaneous call

DMO_MSREP2_DM0	CC_SDS_CA_02	Reference: EN 300 396-4 [1], 6.3.1.1.1
Purpose	Establish a SDS call,	while a first call is established
Test description	The tester sends an implicit send to the IUT to cause a call setup. The IUT sends DM-SETUP to the tester, meaning the call is established in one channel. Then the tester issues an implicit send containing a "DMCC_SDS_UNITDATA request" or a "DMCC_SDS_DATA request" to the IUT which selects the appropriate data types according to the IUT capabilities	
Pass criteria	The IUT sends DM-SDS_UDATA or DM-SDS_DATA to the tester, up to DN314 or	
(M)	DN317 times, meaning a SDS call is established on second channel	
Selection	Initiate CM_call AND	Initiate-SDS-Call
EN 300 396-8-4 [6]		
Preamble	None	
Postamble	None	

6.2.2 MS-REP2 SDS Valid behaviour tests

6.2.2.1 IUT is in idle state, channel is free

DMO_MSREP2_DMC	CC_SDS_BV_ID_01	Reference: EN 300 396-4 [1], 6.3.1.1.2	
Purpose	Establish an SDS with	n acknowledged service	
Test description	IUT which selects the	The tester issues an implicit send containing a "DMCC_SDS_DATA request" to the IUT which selects the appropriate data types according to the IUT capabilities. When the tester receives DM-SDS DATA, it sends back DM-SDS ACK to the IUT	
Pass criteria	The IUT comes back	The IUT comes back to idle, and no new DM-SDS DATA is sent by the IUT within a given time (greater than DT316) meaning the SDS call was successful	
Selection EN 300 396-8-4 [6]		owledged SDS with or without data in ACK	
Preamble	None		
Postamble	None		

DMO_MSREP2_DMC	C_SDS_BV_ID_02	Reference: EN 300 396-4 [1], 6.3.1.1.2
Purpose	Handle the reject of an	SDS with acknowledged service
Test description	IUT which selects the a	aplicit send containing a "DMCC_SDS_DATA request" to the appropriate data types according to the IUT capabilities. es DM-SDS DATA, it sends back DM-REJECT to the IUT
Pass criteria	The IUT comes back to idle, and no new DM-SDS DATA is sent by the IUT within a given time (greater than DT316) meaning the SDS call was properly aborted	
Selection EN 300 396-8-4 [6]	A.10/2 Send acknown OR A.10/3	wledged SDS without or with data in ACK
Preamble	None	
Postamble	None	

DMO_MSREP2_DMC	C_SDS_BV_ID_03	Reference: EN 300 396-4 [1], 6.3.2.2
Purpose	Receive an incoming S	DS with acknowledged service
Test description	The tester sends DM-S capabilities, to the IUT	SDS DATA containing the appropriate data for the IUT
Pass criteria	The IUT sends back to the tester DM-SDS ACK containing data or not, according to the IUT capabilities	
Selection	A.12/2 Receive acknow	vledged SDS without or with data in ACK
EN 300 396-8-4 [6]	OR	•
	A.12/3	
Preamble	None	
Postamble	None	

DMO_MSREP2_DMCC_SDS_BV_ID_04		Reference: EN 300 396-4 [1], 6.3.2.2	
Purpose		Receive an incoming SDS with acknowledged service and with FCS	
Test description	The tester sends the DM-SDS DATA PDU containing the appropriate data depending		
	on the IUT capabilities and including FCS		
Pass criteria	Verify that the IUT sends the DM-SDS ACK PDU containing or not data		
Selection	A.12/2 Receive acknow	vledged SDS without or with data in ACK	
EN 300 396-8-4 [6]	OR A.12/3		
Preamble	None		
Postamble	None		

DMO_MSREP2_DMC	C_SDS_BV_ID_05	Reference: EN 300 396-4 [1], 6.3.1.1.2
Purpose	Establish an SDS with	acknowledged service using the FCS
Test description		nplicit send to cause the IUT to initiate a SDS. When the tester DATA PDU with FCS, it sends back the DM-SDS ACK PDU
Pass criteria	Verify that the SDS call was successful, i.e. the IUT does not send any DM-SDS DATA PDU again	
Selection EN 300 396-8-4 [6]	A.10/2 Send ackno OR A.10/3	wledged SDS without or with data in ACK
Preamble	None	
Postamble	None	

6.2.2.2 IUT is in idle state, channel is busy

DMO_MSREP2_DMC	C_SDS_BV_IB_01	Reference: EN 300 396-4 [1], 6.3.1.2
Purpose	Initiate pre-emption the	n establish a new SDS with acknowledged service
Test description	The tester issues an implicit send containing a "DMCC_SDS_DATA request" to the IUT which selects the appropriate data types according to the IUT capabilities. As the channel is busy, the IUT sends a DM-PREEMPT to the tester which accepts it by answering DM-PRE_ACCEPT	
Pass criteria	The IUT sends DM-SDS DATA to the tester when Pre-emption is accepted.	
Selection EN 300 396-8-4 [6]	A.13/2 Send short data after pre-emption of a CM call (new call) AND and sends acknowledged SDS (A.10/2 OR A.10/3)	
Preamble	Idle_channel_occupation	
Postamble	None	

MSC076

DMO_MSREP2_DMC	C_SDS_BV_IB_02	Reference: EN 300 396-4 [1], 6.3.1.2	
Purpose		Initiate pre-emption the establish a new SDS with unacknowledged service	
Test description	The tester in the CALI	ACTIVE TX OCCUPATION state with an other MS. The tester	
		d to cause the IUT to initiate a SDS transfer. As the channel is	
		ne DM-PREEMPT PDU to the tester which accepts it by	
	answering the DM-PRE ACCEPT PDU		
Pass criteria	Verify that the IUT sends the DM-SDS UDATA PDU		
Selection	A.13/2 Send short	data after pre-emption of a CM call (new call)	
EN 300 396-8-4 [6]	AND and ser	nds unacknowledged SDS	
	(A.9/1 OR A.10/1)		
Preamble	Idle_channel_occupat	ion	
Postamble	None		

DMO_MSREP2_DN	MCC_SDS_BV_IB_03	Reference: EN 300 396-4 [1], 6.3.1.2	
Purpose	Handle the reject of pre	e-emption for acknowledged SDS	
Test description	IUT which selects the a As the channel is busy,	The tester issues an implicit send containing a "DMCC_SDS_DATA request" to the IUT which selects the appropriate data types according to the IUT capabilities. As the channel is busy, the IUT sends a DM-PREEMPT to the tester which does not accept it and answers DM-REJECT	
Pass criteria		The IUT comes back to idle, and no new DM-SDS DATA is sent by the IUT within a given time (greater than DT316) meaning the SDS call was properly aborted	
Selection EN 300 396-8-4 [6]		data after pre-emption of a CM call (new call) ds acknowledged SDS	
Preamble	Idle_channel_occupation	on	
Postamble	None		

MSC075

DMO_MSREP2_DMC	C_SDS_BV_IB_04	Reference: EN 300 396-4 [1], 6.3.1.2
Purpose	Handle the rejection of	f pre-emption for SDS with unacknowledged service
Test description	issues an implicit send	L ACTIVE TX OCCUPATION state with an other MS. The tester d to cause the IUT to initiate a SDS transfer. As the channel is the DM-PREEMPT PDU to the tester which rejects by answering
Pass criteria		es not send the DM-SDS UDATA PDU within a time greater than the SDS call was properly aborted
Selection EN 300 396-8-4 [6]		data after pre-emption of a CM call (new call) nds unacknowledged SDS
Preamble	Idle_channel_occupat	iion
Postamble	None	

6.2.2.3 IUT is in state TX occupation

No TP are possible from this state because though it is an optional feature, the wording of the specifications, using many times the word "may" does not oblige all implementations to behave as described here.

6.2.2.4 IUT is in RX occupation state

DMO_MSREP2_DMC	C_SDS_BV_RO_01	Reference: EN 300 396-4 [1], 6.3.1.4	
Purpose	Initiate pre-empt then es	Initiate pre-empt then establish ongoing SDS	
Test description	The tester issues an implicit send containing a "DMCC_SDS_DATA request" to the IUT which selects the appropriate data types according to the IUT capabilities. As the channel is busy, the IUT sends a DM-PREEMPT to the tester which accepts it by answering DM-PRE_ACCEPT		
Pass criteria	The IUT sends DM-SDS	DATA to the tester when Pre-emption is accepted	
Selection EN 300 396-8-4 [6]		ata after pre-emption of a CM call (ongoing ends acknowledged SDS	
Preamble	Idle_to_RX_occupation		
Postamble	None		

MSCAx1

DMO_MSREP2_DMC	C_SDS_BV_RO_02	Reference: EN 300 396-4 [1], 6.3.1.4	
Purpose	Initiate pre-emption to es	stablish ongoing unacknowledged SDS	
Test description	The tester in the CALL A	CTIVE TX OCCUPATION state with an other MS.	
		licit send to cause the IUT to initiate a SDS transfer.	
	As the channel is busy, t	he IUT sends the DM-PREEMPT PDU to the tester which	
	accepts it by answering the DM-PRE ACCEPT PDU		
Pass criteria	Verify that the IUT sends the DM-SDS UDATA PDU		
Selection	A.13/4 Send short da	ata after pre-emption of a CM call (ongoing	
EN 300 396-8-4 [6]	AND call) and s	ends unacknowledged SDS	
	(A.9/1 OR A.10/1)		
Preamble	Idle_to_RX_occupation		
Postamble	None		

DMO_MSREP2_DMC	C_SDS_BV_RO_03	Reference: EN 300 396-4 [1], 6.3.1.4
Purpose	Initiate pre-empt then es	tablish new SDS
Test description	The tester issues an implicit send containing a "DMCC_SDS_DATA request" to the IUT which selects the appropriate data types according to the IUT capabilities. As the channel is busy, the IUT sends a DM-PREEMPT to the tester which accepts it by answering DM-PRE_ACCEPT	
Pass criteria	The IUT sends DM-SDS DATA to the tester when Pre-emption is accepted	
Selection EN 300 396-8-4 [6]		ata after pre-emption of a CM call (new call) acknowledged SDS
Preamble	Idle_to_RX_occupation	
Postamble	None	

DMO_MSREP2_DMC	CC_SDS_BV_RO_04	Reference: EN 300 396-4 [1], 6.3.1.4		
Purpose	Initiate pre-emption to es	stablish new unacknowledged SDS		
Test description	The tester in the CALL A	ACTIVE TX OCCUPATION state with an other MS.		
		olicit send to cause the IUT to initiate a SDS transfer.		
	As the channel is busy,	the IUT sends the DM-PREEMPT PDU to the tester which		
	accepts it by answering	accepts it by answering the DM-PRE ACCEPT PDU		
Pass criteria	Verify that the IUT sends the DM-SDS UDATA PDU			
Selection	A.13/2 Send short da	ata after pre-emption of a CM call (new call)		
EN 300 396-8-4 [6]	AND and sends	s unacknowledged SDS		
	(A.10/1 OR A.9/1)			
Preamble	Idle_to_RX_occupation			
Postamble	None			

DMO_MSREP2_DMC	CC_SDS_BV_RO_05	Reference: EN 300 396-4 [1], 6.3.1.4
Purpose	Handle the rejection of p	re-emption to establish ongoing acknowledged SDS
Test description	The tester in the CALL ACTIVE TX OCCUPATION state with an other MS. The tester issues an implicit send to cause the IUT to initiate a SDS transfer. As the channel is busy, the IUT sends the DM-PREEMPT PDU to the tester which rejects it by answering the DM-PRE REJECT PDU	
Pass criteria	Verify that the IUT does not send the DM-SDS DATA PDU	
Selection EN 300 396-8-4 [6]		ata after pre-emption of a CM call (ongoing sends acknowledged SDS
Preamble	Idle_to_RX_occupation	
Postamble	RX_occupation_to_idle	

DMO_MSREP2_DMC	CC_SDS_BV_RO_06	Reference: EN 300 396-4 [1], 6.3.1.4
Purpose	Handle the rejection of p	re-emption to establish ongoing unacknowledged SDS
Test description	The tester in the CALL ACTIVE TX OCCUPATION state with an other MS. The tester issues an implicit send to cause the IUT to initiate a SDS transfer. As the channel is busy, the IUT sends the DM-PREEMPT PDU to the tester which rejects it by answering the DM-PRE REJECT PDU	
Pass criteria	Verify that the IUT does not send the DM-SDS UDATA PDU	
Selection EN 300 396-8-4 [6]	A.13/2 Send short data after pre-emption of a CM call (ongoing call) AND and sends unacknowledged SDS (A.9/1 OR A.10/1)	
Preamble	Idle_to_RX_occupation	
Postamble	RX_occupation_to_idle	

DMO_MSREP2_DMC	C_SDS_BV_RO_08	Reference: EN 300 396-4 [1], 6.3.1.4		
Purpose	Handle the rejection of p	re-emption to establish new acknowledged SDS		
Test description	The tester in the CALL A	CTIVE TX OCCUPATION state with an other MS		
		licit send to cause the IUT to initiate a SDS transfer.		
		As the channel is busy, the IUT sends the DM-PREEMPT PDU to the tester which		
	rejects it by answering the DM-PRE REJECT PDU			
Pass criteria	Verify that the IUT does not send the DM-SDS DATA PDU			
Selection	A.13/4 Send short da	ata after pre-emption of a CM call (new call)		
EN 300 396-8-4 [6]	AND and sends	acknowledged SDS		
	(A.10/2 OR A.10/3)			
Preamble	Idle_to_RX_occupation			
Postamble	RX_occupation_to_idle			

DMO_MSREP2_DM	CC_SDS_BV_RO_09	Reference: EN 300 396-4 [1], 6.3.1.4		
Purpose	Handle the rejection of p	re-emption to establish new unacknowledged SDS		
Test description	The tester in the CALL A	ACTIVE TX OCCUPATION state with an other MS.		
	The tester issues an imp	licit send to cause the IUT to initiate a SDS transfer.		
		the IUT sends the DM-PREEMPT PDU to the tester which		
	rejects it by answering th	rejects it by answering the DM-PRE REJECT PDU		
Pass criteria	Verify that the IUT does	Verify that the IUT does not send the DM-SDS UDATA PDU		
Selection	A.13/2 Send short da	ata after pre-emption of a CM call (new		
EN 300 396-8-4 [6]	AND call) and s	ends unacknowledged SDS		
	(A.9/1 OR A.10/1)			
Preamble	Idle_to_RX_occupation			
Postamble	RX_occupation_to_idle			

6.2.2.5 IUT is in TX reservation state

DMO_MSREP2_DM	ICC_SDS_BV_TR_01	Reference: EN 300 396-4 [1], 6.3.1.4	
Purpose	Initiate SDS from TX_rese	Initiate SDS from TX_reservation state	
Test description	IUT which selects the app	cit send containing a "DMCC_SDS_DATA request" to the copriate data types according to the IUT capabilities. it is a transaction within a circuit mode call	
Pass criteria	The IUT sends DM-SDS D	ATA to the tester	
Selection EN 300 396-8-4 [6]	A.13/6 Send SDS as m AND acknowledg (A.10/2 OR A.10/3)	naster of a CM call and IUT supports ed SDS	
Preamble	Idle_to_TX_reservation		
Postamble	The tester issues a DM-RI	EJECT, followed by TX_Reservation_to_idle	

DMO_MSREP2_DMO	CC_SDS_BV_TR_02	Reference: EN 300 396-4 [1], 6.3.1.4	
Purpose	Initiate unacknowledged	Initiate unacknowledged SDS from TX reservation state	
Test description	The tester issues an imp	licit send to cause the IUT to transfer unacknowledged short	
Pass criteria	Verify that the IUT sends the DM-SDS UDATA PDU		
Selection EN 300 396-8-4 [6]		master of a CM call and IUT supports ledge SDS	
Preamble	Idle_to_TX_reservation		
Postamble	The tester issues a DM-I	REJECT, followed by TX_Reservation_to_idle	

DMO_MSREP2_DM	CC_SDS_BV_TR_03	Reference: EN 300 396-4 [1], 6.2.5.1	
Purpose	Receive incoming acknowledge	Receive incoming acknowledged SDS	
Test description	The tester sends DM-SD	The tester sends DM-SDS DATA to the IUT	
Pass criteria	The IUT sends DM-SDS	ACK to the tester, meaning the request was accepted by the	
Selection EN 300 396-8-4 [6]	A.12/2 Receive acknowle OR A.12/3	edged SDS without or with data in ACK	
Preamble	Idle_to_TX_reservation		
Postamble	None		

6.2.2.6 IUT is in RX reservation state

DMO_MSREP2_DM	CC_SDS_BV_RR_01	Reference: EN 300 396-4 [1], 6.2.5.2	
Purpose	Receive incoming acknowledge	wledged SDS	
Test description	The tester sends DM-SD	The tester sends DM-SDS DATA to the IUT	
Pass criteria	The IUT sends DM-SDS	ACK to the tester, meaning the request was accepted by the	
Selection EN 300 396-8-4 [6]	A.12/2 Receive ackn OR A.12/3	owledged SDS without or with data in ACK	
Preamble	Idle_to_RX_reservation		
Postamble	None		

MSCAx3

DMO_MSREP2_DM0	CC_SDS_BV_RR_02	Reference: EN 300 396-4 [1], 6.2.5.2	
Purpose	Receive incoming ackno	Receive incoming acknowledged SDS within the CM call	
Test description	The tester sends the DM transaction within the CM	I-SDS DATA PDU to the IUT. The SDS are sent as a	
Pass criteria	Verify that the IUT sends RX reservation state	Verify that the IUT sends back the DM-SDS ACK PDU. Verify that the IUT stay in the RX reservation state	
Selection	A.12/2 Receive ackn	owledged SDS without or with data in ACK	
EN 300 396-8-4 [6]	OR A.12/3	·	
Preamble	Idle_to_RX_reservation		
Postamble	RX_Reservation_to_idle		

DMO_MSREP2_DM	CC_SDS_BV_RR_03	Reference: EN 300 396-4 [1], 6.3.1.4	
Purpose	Initiate changeover then	establish ongoing SDS	
Test description	The tester issues an implicit send containing a "DMCC_SDS_DATA request" to the		
		IUT which selects the appropriate data types according to the IUT capabilities.	
	•	he IUT sends a DM-TX REQUEST to the tester which	
	accepts it by answering		
Pass criteria	The IUT sends DM-SDS	DATA to the tester when changeover is accepted	
Selection	A.13/5 Send acknow	ledged SDS after changeover	
EN 300 396-8-4 [6]	AND		
	(A.10/2 OR A.10/3)		
Preamble	Idle_to_RX_reservation		
Postamble	Tester sends the DM-SDS ACK PDU and TX_Reservation_to_idle		
DMO_MSREP2_DM	CC_SDS_BV_RR_04	Reference: EN 300 396-4 [1], 6.3.1.4	
DMO_MSREP2_DM0 Purpose	Initiate changeover then	establish ongoing unacknowledged SDS	
	Initiate changeover then The tester issues an imp	establish ongoing unacknowledged SDS licit send containing a "DMCC_SDS_UDATA request" to the	
Purpose	Initiate changeover then The tester issues an imp	establish ongoing unacknowledged SDS	
Purpose	Initiate changeover then The tester issues an imp IUT which selects the ap	establish ongoing unacknowledged SDS licit send containing a "DMCC_SDS_UDATA request" to the	
Purpose	Initiate changeover then The tester issues an imp IUT which selects the ap	establish ongoing unacknowledged SDS licit send containing a "DMCC_SDS_UDATA request" to the propriate data types according to the IUT capabilities. he IUT sends a DM-TX REQUEST to the tester which	
Purpose	Initiate changeover then The tester issues an imp IUT which selects the ap As the channel is busy, t accepts it by answering	establish ongoing unacknowledged SDS licit send containing a "DMCC_SDS_UDATA request" to the propriate data types according to the IUT capabilities. he IUT sends a DM-TX REQUEST to the tester which	
Purpose Test description	Initiate changeover then The tester issues an imp IUT which selects the ap As the channel is busy, t accepts it by answering The IUT sends DM-SDS	establish ongoing unacknowledged SDS licit send containing a "DMCC_SDS_UDATA request" to the propriate data types according to the IUT capabilities. he IUT sends a DM-TX REQUEST to the tester which DM-TX ACCEPT	
Purpose Test description Pass criteria	Initiate changeover then The tester issues an imp IUT which selects the ap As the channel is busy, t accepts it by answering The IUT sends DM-SDS	establish ongoing unacknowledged SDS licit send containing a "DMCC_SDS_UDATA request" to the propriate data types according to the IUT capabilities. he IUT sends a DM-TX REQUEST to the tester which DM-TX ACCEPT UDATA to the tester when changeover is accepted	
Purpose Test description Pass criteria Selection	Initiate changeover then The tester issues an imp IUT which selects the ap As the channel is busy, t accepts it by answering The IUT sends DM-SDS A.13/5 Send unacknown	establish ongoing unacknowledged SDS licit send containing a "DMCC_SDS_UDATA request" to the propriate data types according to the IUT capabilities. he IUT sends a DM-TX REQUEST to the tester which DM-TX ACCEPT UDATA to the tester when changeover is accepted	
Purpose Test description Pass criteria Selection	Initiate changeover then The tester issues an imp IUT which selects the ap As the channel is busy, t accepts it by answering The IUT sends DM-SDS A.13/5 Send unacknown AND	establish ongoing unacknowledged SDS licit send containing a "DMCC_SDS_UDATA request" to the propriate data types according to the IUT capabilities. he IUT sends a DM-TX REQUEST to the tester which DM-TX ACCEPT UDATA to the tester when changeover is accepted	

6.2.3 MS-REP2 SDS Timer tests

6.2.3.1 DT316 Response to DM-SDS DATA timer

DMO_MSREP2_DM	CC_SDS_TI_01	Reference: EN 300 396-4 [1], 6.3.1.1.2
Purpose	Time out on DT316 timer and retry an SDS DATA with acknowledged service	
Test description		implicit send containing a "DMCC_SDS_DATA request" to the
		e appropriate data types according to the IUT capabilities.
	When the tester rece	eives DM-SDS DATA, it waits and DOES NOT send back
	DM-SDS ACK to the	IUT within DT316
Pass criteria	The IUT sends a nev	v DM-SDS DATA within a given time (greater than DT316) and
	for a number of times	s less than DN316 or DN317 attempt number, meaning the time
(M)	out for SDS response was successful	
	When DN316 or DN3	317 expires, the IUT sends a DMCC-SDS-REPORT
Selection	A.10/2 Send ackr	nowledged SDS without or with data in ACK
EN 300 396-8-4 [6]	OR	
	A.10/3	
Preamble	None	
Postamble	The tester sends bac	ck DM-SDS ACK to the IUT

6.3 DMO MS-REP2 layer 2: MAC layer

6.3.1 MS-REP2 MAC capability tests

Test group objective: To test DM-MAC basic capability: fill bit mechanism.

DMO_MSREP	2_MAC_CA_01	Reference: EN 300 396-4 [1], 8.5.5	
Purpose	Fill bit addition mech	Fill bit addition mechanism in sending mode	
Test description		implicit send to cause the IUT to initiate a CM or SDS call. AC-SYNC containing DM-SETUP or DM-SETUP PRES or M-SDS UDATA SDU	
Pass criteria	Check that DMAC-S' addition mechanism	YNC PDU sent by the IUT is correct, meaning that the IUT fill bit works properly	
Selection EN 300 396-8-4 [6]	Initiate_CM_or_SDS	_call	
Preamble	None		
Postamble	In the case of CM ca 1) terminate to estab 2) then TX_occupation	lish the call if CM call with presence check	

DMO_MSREP2_	MAC_CA_02	Reference: EN 300 396-4 [1], 8.5.5
Purpose	Fill bit deletion mech	anism in sending mode
Test description	The tester initiates a containing DM-SETU	CM call by transmitting to the IUT a DMAC-SYNC PDU IP PRES SDU
Pass criteria		ends back the DMAC-SYNC PDU containing the DM-CONNECT he IUT fill bit deletion mechanism works properly
Selection EN 300 396-8-4 [6]	A.2/6 IUT suppo	orts the receipt of call setup with presence check
Preamble	None	
Postamble	RX_occupation_to_id	dle

6.3.2 MS-REP2 MAC valid behaviour tests

6.3.2.1 DM channel usage procedures

Test group objective: To test DM channel usage procedures of the DM-MAC entity.

DMO_MSREP2_MA	AC_BV_CU_01	Reference: EN 300 396-4 [1], 8.4.5.1
Purpose	Initiation of CM or SDS call in DSB	
Test description	The tester issues an implicit send to cause the IUT to initiate a CM or SDS call, according to IUT capabilities	
Pass criteria (M)	Verify that the IUT sends the DM-SETUP or DM-SETUP PRES or DM-SDS DATA or DM-SDS UDATA SDU in all four timeslots in each signalling frame, except in the timeslot 4 of the final signalling frame	
Selection	Initiate_CM_or_SDS	_call
EN 300 396-8-4 [6]		
Preamble	None	
Postamble	In the case of CM ca 1) terminate to estab 2) then TX_occupation	lish the call if CM call with presence check

DMO_MSREP2_M	AC_BV_CU_02	Reference: EN 300 396-4 [1], 8.5.1, 8.4.5.1.7	
Purpose	Transmission of the I	Transmission of the DM-OCCUPIED SDU when the channel is busy	
Test description	The tester sends an presence check	implicit send to cause the IUT to initiate a CM call with or without	
Pass criteria	Verify that once the channel is occupied, the IUT generates the DM-OCCUPIED SDU in time slot 3 of frames 6, 12 and 18		
Selection	Initiate_CM_call		
EN 300 396-8-4 [6]			
Preamble	Idle_to_TX_occupati	on	
Postamble	TX_occupation_to_id	dle	

DMO_MSREP2_I	MAC_BV_CU_03	Reference: EN 300 396-4 [1], 8.4.6.1	
Purpose	Generation and trans	smission of layer 2 DM-RESERVED SDU	
Test description	The IUT MAC starts	The IUT MAC starts transmitting the DM-RESERVED SDUs	
Pass criteria		YNC containing DM-RESERVED SDUs are sent in timeslots 1 2, and 18 using the same priority level as for the DM-TX CEASED	
Selection	Initiate_CM_call		
EN 300 396-8-4 [6]			
Preamble	Idle_to_TX_occupati	on	
Postamble	TX occupation to idle		

DMO_MSREP2_M	AC_BV_CU_04	Reference: EN 300 396-4 [1], 8.4.6.1
Purpose	The sending of the D expired	M-RESERVED SDU stopped when the reservation period
Test description	The tester issues an	implicit send to cause the IUT to send the DM-TX CEASED SDU
Pass criteria		CTIVE TX RESERVATION STATE, the IUT sends the containing the DM-RESERVED until the "reservation time
Selection	Initiate_CM_call	
EN 300 396-8-4 [6]		
Preamble	Idle_to_TX_occupati	on
Postamble	None	

DMO_MSREP2_	MAC_BV_CU_05	Reference: EN 300 396-4 [1], 8.4.6.2
Purpose	Transmission of DM-	SDS OCCUPIED SDU when transmitting SDS data
Test description		implicit to cause the IUT to initiate a SDS call. the DMAC-SYNC PDU containing the DM-SDS DATA or U
Pass criteria		ion of the SDS data, the IUT issues DMAC-SYNC containing DSDU. It is transmitted in DSB in time slot 3 of frames 6 and 12 and 3 of frame 18
Selection EN 300 396-8-4 [6]	A.6/1 Short Data	a Service send data
Preamble	None	
Postamble	None	

DMO_MSREP2_MA	AC_BV_CU_06	Reference: EN 300 396-4 [1], 8.4.7.1, 8.4.7.2, 8.5.6.1
Purpose	Specified number of	re-transmission is fulfilled with respect to the frame count down
	element	
Test description		implicit send to cause the IUT to initiate a CM or SDS call.
		ng a DMAC-SYNC PDU containing DM-SETUP or DM-SETUP
		ATA or DM-SDS UDATA SDU, repeated in the number of frames
	indicated by the fram	e count down element
	value provided in the	ated transmissions in consecutive frames corresponds to the frame count down element, and the PDU is not repeated after bunt down element value 0 (absence observed during a period of
Selection	Initiate_CM_or_SDS	_call
EN 300 396-8-4 [6]		
Preamble	None	
Postamble	None	

DMO_MSREP2_M	AC_BV_CU_07	Reference: EN 300 396-4 [1], 8.4.7.5, 8.5.4	
Purpose	Fragmentation		
Test description	DM-SDS DATA or DI	The tester issues an implicit send such that the IUT initiates a SDS by transmitting DM-SDS DATA or DM-SDS UDATA PDU with data type 2, 3 or 4 in order to receive a fragmented message	
Pass criteria		agmentation flag set to value 1, followed by n times nding with DMAC-END	
Selection EN 300 396-8-4 [6]			
Preamble	None		
Postamble	None		

DMO_MSREP2_MAG	C_BV_CU_08 (M)	Reference: EN 300 396-4 [1], 8.4.7.12
Purpose	Channel A usage, no	ormal mode
Test description	The IUT sends a DM	implicit send such that the IUT initiates a CM or SDS call. AC-SYNC containing a DM-SETUP or DM-SETUP PRES or M-SDS UDATA PDU according to the IUT capabilities
Pass criteria	The A/B channel usa normal mode	ge in DMAC-SYNC is set to value 00, meaning A channel usage,
Selection EN 300 396-8-4 [6]	Initiate_CM_or_SDS	_call
Preamble	None	
Postamble	None	

6.3.2.2 Signalling messages procedures

Test group objective: To test the signalling procedures of the DM-MAC entity.

DMO_MSREP2_	MAC_BV_SM_01	Reference: EN 300 396-4 [1], 8.5.2.1.1
Purpose	Addressing in synchr	onization burst for initiation of a group addressed call
Test description	The IUT sends a DM	implicit send to cause the IUT to initiate a CM or SDS call. AC-SYNC PDU containing a DM-SETUP or DM-SETUP PRES DM-SDS UDATA SDU
Pass criteria		NI destination elements in the DMAC-SYNC header and verify ddress type is set to 0
Selection EN 300 396-8-4 [6]		dressing in synchronization burst and one of the conditions expressed in _call Initiate_CM_or_SDS_call
Preamble	None	
Postamble	None	

DMO_MSREP2_MAC	_BV_SM_01b (M)	Reference: EN 300 396-4 [1], 8.5.2.1.1
Purpose	Addressing in synchr	onization burst. Repeater address
Test description	The IUT sends a DM	implicit send to cause the IUT to initiate a CM or SDS call. AC-SYNC PDU containing a DM-SETUP or DM-SETUP PRES DM-SDS UDATA SDU
Pass criteria		AC-SYNC PDU, the communication type element is set to 01, peater address is in SCH/H
Selection EN 300 396-8-4 [6]	A.38/1 Add AND Initiate_CM_or_SDS	dressing in synchronization burst and one of the conditions expressed in _call Initiate_CM_or_SDS_call
Preamble	None	
Postamble	None	

DMO_MSREP2_MAC	_BV_SM_01C (M)	Reference: EN 300 396-4 [1], 8.5.2.1.1
Purpose	Addressing in synchr	onization burst. Master/slave link flag
Test description	The IUT sends a DM	implicit send to cause the IUT to initiate a CM or SDS call. AC-SYNC PDU containing a DM-SETUP or DM-SETUP PRES DM-SDS UDATA SDU
Pass criteria	Verify that, in the DM master is transmitting	IAC-SYNC PDU, the master/slave link flag is set to 1, as the
Selection EN 300 396-8-4 [6]		dressing in synchronization burst and one of the conditions expressed in _call Initiate_CM_or_SDS_call
Preamble	None	
Postamble	None	

DMO_MSREP2_MA	AC_BV_SM_02	Reference: EN 300 396-4 [1], 8.5.2.1.1	
Purpose	Synchronization burs	st for a random access message	
Test description		implicit send to cause the IUT to initiate pre-emption.	
	As the channel is bus	sy, the IUT sends a DM-PREEMPT request (address = master)	
	to the tester	to the tester	
Pass criteria	Check that the DM-P	REEMPT request is sent using DMAC-SYNC PDU	
Selection	A.2/10 Initiate pre	e-emption in ongoing call	
EN 300 396-8-4 [6]			
Preamble	Idle_to_RX_occupati	on	
Postamble	Tester issues a DM-F	REJECT followed by RX_occupation_to_idle	

DMO_MSREP2_MA	C_BV_SM_03	Reference: EN 300 396-4 [1], 8.5.2.1.1
Purpose	Addressing in synchr	onization burst for a random access message
Test description	The tester issues an	implicit to cause the IUT to initiate a CM call.
	The IUT sends DM-F	PREEMPT (address = master) to the tester
Pass criteria	The destination addr	ess of the DMAC-SYNC containing DM-PREEMPT sent by the
	IUT is the current ma	ster DM-MS layer 2 address
Selection	A.38/1 Addres	ssing in synchronization burst and Initiate
EN 300 396-8-4 [6]	pre-emption in or	going call
	AND and	d one of the conditions expressed in:
	A.2/12 Initiate	_CM_call
	AND	
	Initiate_CM_call	
Preamble	Idle_to_RX_occupati	on
Postamble	Tester issues a DM-F	REJECT followed by RX_occupation_to_idle

DMO_MSREP2_MA	C_BV_SM_04	Reference: EN 300 396-4 [1], 8.5.2.1.1
Purpose	Addressing in synch	ronization burst in the DM-OCCUPIED PDU
Test description	The IUT sends the DPRES SDU. Once the	implicit send to cause the IUT to initiate a CM call. DMAC-SYNC PDU containing the DM-SETUP or DM-SETUP ne call is established (the channel is busy), the IUT sends the containing the DM-OCCUPIED SDU
Pass criteria	The MNI and source	address elements in a DMAC-SYNC containing DM-OCCUPIED s the ones used in the DM-SETUP
Selection EN 300 396-8-4 [6]		ssing in synchronization burst d one of the conditions expressed in: Initiate_CM_call
Preamble	None	
Postamble	TX_occupation_to_id	dle

DMO_MSREP2_MAC	_BV_SM_05 (M)	Reference: EN 300 396-4 [1], 8.4.7.5, 8.5.4.1
Purpose	Fragmentation Pl	DUs are sent in consecutive frames
Test description	The tester issues	an implicit send to cause the IUT to initiate a SDS call with
	fragmentation	
Pass criteria	Verify that the DN	MAC-FRAG PDUs and DMAC-END PDU are sent in consecutive slot
	1 of frames 1 to 1	7
Selection	A.38/5 AND	Fragmentation and
EN 300 396-8-4 [6]	(A.13/2 OR	User defined data 4 or 2 or 3 and
1	A.13/3 OR	
	A.13/4)	
	AND	
	(A.9/2 OR A.9/3)	Send acknowledged SDS with or without data in ACK
Preamble	None	
Postamble	None	

DMO_MSREP2_MA	AC_BV_SM_06	Reference: EN 300 396-4 [1], 8.4.7.5, 8.5.4.1
Purpose	For acknowledged da	ata message sent using fragmentation, if the acknowledge is sent
	to the IUT then no re	-transmission takes place
Test description	The tester issues an implicit send to cause the IUT to initiate a SDS call with	
	fragmentation. The IUT sends the DMAC-SYNC, DMAC FRAG and DMAC END	
	PDUs	
Pass criteria	Verify that after receipt of the acknowledge SDU, the IUT does not re-transmit the	
	SDS data	
Selection	A.38/5 AND Fra	agmentation and
EN 300 396-8-4 [6]	(A.13/2 OR	User defined data 4 or 2 or 3 and
	A.13/3 OR	
	A.13/4)	
	AND	
	(A.9/2 OR A.9/3) Se	nd acknowledged SDS with or without data in ACK
Preamble	None	
Postamble	None	

DMO_MSREP2_MA	AC_BV_SM_07	Reference: EN 300 396-4 [1], 8.5.4.2
Purpose	Reconstruction procedure for acknowledged SDS data messages	
Test description	The tester sends a fragmented SDS data type 2 3 or 4 message	
Pass criteria	Check that the IUT sends back a DMAC-SYNC containing SDS-DATA ACK,	
	indicating that the message was received without error	
Selection	A.38/6 AND	Reconstruction and
EN 300 396-8-4 [6]	A.13/2 AND	User defined data 2 and
	A.13/3 AND	User defined data 3 and
	A.13/4 AND	User defined data 4 and
	(A.11/2 OR	Receive acknowledged SDS with or
	A.11/3)	without data in ACK
Preamble	None	
Postamble	None	

DMO_MSREP2_MA	AC_BV_SM_08	Reference: EN 300 396-4 [1], 8.5.7.3.6
Purpose	Abandoning random access attempt. (DN213)	
Test description	The IUT sends DM-F	implicit send to cause the IUT to initiate pre-emption. PREEMPT request (address = master) to the tester. answer the request by DM-PRE ACCEPT
Pass criteria	The IUT stops sending DMAC-SYNC containing DM-PREEMPT after DN213 times for a non emergency message and 2*DN213 for an emergency message	
Selection EN 300 396-8-4 [6]	A.2/12 Initiate pre	e-emption in ongoing call
Preamble	Idle_to_RX_occupation	
Postamble	None	

DMO_MSREP2_M	AC_BV_SM_09	Reference: EN 300 396-4 [1], 8.5.7.2.1
Purpose	Pre-emption flag in the DM-OCCUPIED SDU	
Test description	In TX occupation state containing the DM-O	te, the IUT generates and sends the DMAC-SYNC PDU CCUPIED SDU
Pass criteria	Verify that when gen request flag to 1	erating the DM-OCCUPIED SDU, the IUT set the pre-emption
Selection EN 300 396-8-4 [6]	Initiate_CM_call	
Preamble	Idle_to_TX_occupati	on
Postamble	TX_occupation_to_id	dle

DMO_MSREP2_MA	AC_BV_SM_10	Reference: EN 300 396-4 [1], 8.5.7.2.1
Purpose	Request and change over flags in the DM-RESERVED SDU	
Test description	In TX reservation sta containing the DM-R	te, the IUT generates and sends the DMAC-SYNC PDU ESERVED SDU
Pass criteria	Verify that when gen and the changeover	erating the DM-RESERVED SDU, the IUT set the requests flag flag to 1
Selection	Initiate_CM_call	
EN 300 396-8-4 [6]		
Preamble	Idle_to_TX_Reserva	tion
Postamble	TX_Reservation_to_	idle

DMO_MSREP2_	MAC_BV_SM_11	Reference: EN 300 396-4 [1], clause 8.5.7.3.6	
Purpose	Cease random acces	Cease random access attempt for timing request after receipt of a rejection	
Test description	The IUT sends the D	The tester issues an implicit send to cause the IUT to initiate a timing change request. The IUT sends the DMAC-SYNC PDU containing the DM-TIMING REQUEST SDU, to the tester that answers the DMAC-SYNC PDU containing the DM-TIMING ACK SDU with a reject	
Pass criteria	Verify that the IUT ac	except this rejection and does not send the timing change request	
Selection EN 300 396-8-4 [6]	IUT accepts CM call		
Preamble	Idle_to_RX_Occupat	ion	
Postamble	RX_Occupation_to_i	dle	

6.3.3 MS-REP2 MAC timer tests

DMO_MSREP2_M	AC_TI_01 (M)	Reference: EN 300 396-4 [1], 8.5.7.2.3
Purpose	Response to a pre-e	mption request within time DT211
Test description	The tester sends a D The IUT sends back	M-PREEMPT to the IUT, containing the address of the master. DM-PRE ACCEPT
Pass criteria		IAC sends back DMAC-SYNC containing DM-PRE ACCEPT nus 3 frames, and that it repeats the same DM-PRE ACCEPT rames specified
Selection EN 300 396-8-4 [6]	A.2/11 Accep	t call pre-emption
Preamble	Idle_to_TX_occupati	on
Postamble	RX_Reservation_to_	idle

Annex A (informative): Bibliography

ETSI ETS 300 396-1: "Terrestrial Trunked Radio (TETRA); Technical requirements for Direct Mode Operation (DMO); Part 1: General network design".

History

Document history		
	October 2000	According to EPT#12 decision, TS 100 394-4-11 was created when EN 300 394-4-11 was sent to Vote
V1.1.1	October 2000	Publication