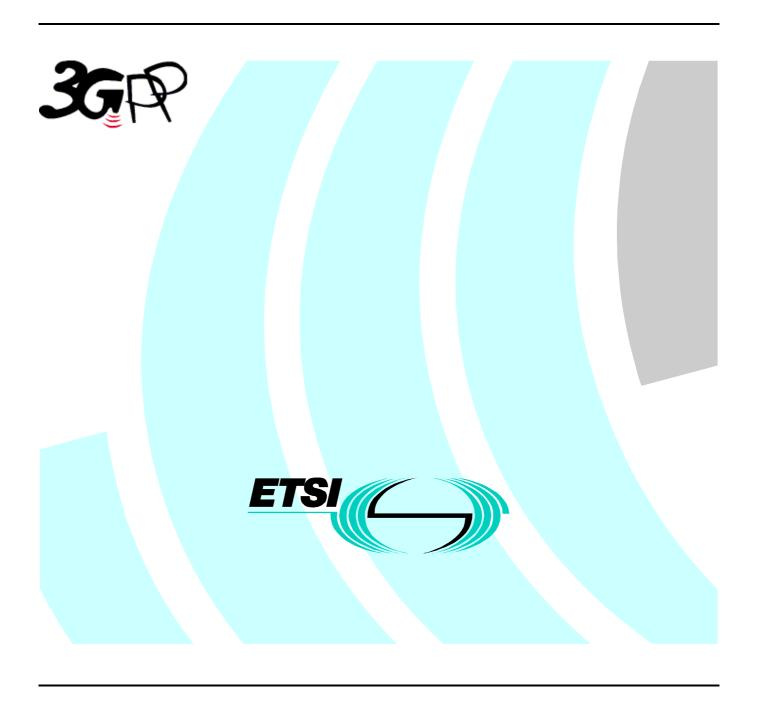
## ETSI TR 121 904 V3.4.0 (2001-09)

Technical Report

Universal Mobile Telecommunications System (UMTS); User Equipment (UE) capability requirements (3GPP TR 21.904 version 3.4.0 Release 1999)



# Reference RTR/TSGT-0221904UR4 Keywords UMTS

#### **ETSI**

650 Route des Lucioles F-06921 Sophia Antipolis Cedex - FRANCE

Tel.: +33 4 92 94 42 00 Fax: +33 4 93 65 47 16

Siret N° 348 623 562 00017 - NAF 742 C Association à but non lucratif enregistrée à la Sous-Préfecture de Grasse (06) N° 7803/88

#### Important notice

Individual copies of the present document can be downloaded from: <u>http://www.etsi.org</u>

The present document may be made available in more than one electronic version or in print. In any case of existing or perceived difference in contents between such versions, the reference version is the Portable Document Format (PDF). In case of dispute, the reference shall be the printing on ETSI printers of the PDF version kept on a specific network drive within ETSI Secretariat.

Users of the present document should be aware that the document may be subject to revision or change of status.

Information on the current status of this and other ETSI documents is available at

<a href="http://portal.etsi.org/tb/status/status.asp">http://portal.etsi.org/tb/status/status.asp</a></a>

If you find errors in the present document, send your comment to: editor@etsi.fr

#### **Copyright Notification**

No part may be reproduced except as authorized by written permission. The copyright and the foregoing restriction extend to reproduction in all media.

© European Telecommunications Standards Institute 2001. All rights reserved.

## Intellectual Property Rights

IPRs essential or potentially essential to the present document may have been declared to ETSI. The information pertaining to these essential IPRs, if any, is publicly available for **ETSI members and non-members**, and can be found in ETSI SR 000 314: "Intellectual Property Rights (IPRs); Essential, or potentially Essential, IPRs notified to ETSI in respect of ETSI standards", which is available from the ETSI Secretariat. Latest updates are available on the ETSI Web server (http://www.etsi.org/legal/home.htm).

Pursuant to the ETSI IPR Policy, no investigation, including IPR searches, has been carried out by ETSI. No guarantee can be given as to the existence of other IPRs not referenced in ETSI SR 000 314 (or the updates on the ETSI Web server) which are, or may be, or may become, essential to the present document.

#### **Foreword**

This Technical Report (TR) has been produced by ETSI 3rd Generation Partnership Project (3GPP).

The present document may refer to technical specifications or reports using their 3GPP identities, UMTS identities or GSM identities. These should be interpreted as being references to the corresponding ETSI deliverables.

The cross reference between GSM, UMTS, 3GPP and ETSI identities can be found under www.etsi.org/key.

## Contents

Intelle	ectual Property Rights	2
Forew	ord	2
Forew	ord	5
Introd	uction	5
1	Scope	6
2	References	6
3	Definitions and abbreviations	8
3.1 3.2	Definitions	
4	Baseline Definition	
4.1	Switched off	
4.2	Power-on status check.	
4.3	Status OK to register	
4.4 4.5	Search for networks	
4.6	Select radio access mode/technology	
4.7	Radio access mode/technology selected	
4.8	Camping on a cell	
4.9	Ready to Transmit	
4.10	Contact network	
4.11	Await network response	
4.12	Perform registration	
4.13 4.14	Ready for service	
5	UE Implementation Types	
6	UE Service Definition	11
6.1	Ready for service	12
6.2	Select appropriate service Radio Access Mode/Technology	
6.3	Appropriate Radio Service Access Mode/Technology selected	
6.4	Service initiation attempt	
6.5	Receive service	
6.6	Terminate service	13
7	UE Service Capabilities	13
7.1	3GPP Standardised UE Service Capabilities	
7.1.1	Support of 3GPP standardised UE Service Capabilities	
7.1.1.1		
7.1.1.1 7.1.1.1		
7.1.1.1		
7.1.1.1	· · · · · · · · · · · · · · · · · · ·	
7.1.1.2		
7.1.1.3	Supplementary Service	15
7.1.1.4		
7.1.1.4		
7.1.1.4	TI	
7.1.1.4		
7.1.1.5 7.1.1.5		
7.1.1.5		
7.2	Other UE Service Capabilities	
7.2.1	Multimedia Services	

7.2.2	Fax Service	17
Anne	ex A: Baseline Implementation Capabilities	18
A.1	Baseline implementation capabilities to facilitate conformance testing	18
A.2	RF Baseline Implementation Capabilities	19
A.3	Physical Layer baseline implementation capabilities	20
A.4	Layer 2/3 baseline implementation capabilities (access stratum)	22
A.5	Layer 3 baseline implementation capabilities (non-access stratum)	24
A.6	Security baseline implementation capabilities	26
A.7	USIM baseline implementation capabilities	27
Anne	ex B: Speech Service Implementation Capabilities	28
B.1	Physical layer implementation capabilities to support the default speech service	29
B.2	Layer 2/3 Implementation Capabilities to support the default speech service	32
B.3	Layer 3 (non-access stratum) implementation capabilities to support the default speech service	33
Anne	ex C: SMS Service Implementation Capabilities	34
C.1	Physical layer implementation capabilities to support the SMS service	
C.2	Layer 2/3 Implementation Capabilities to support SMS Service	36
C.3	SMS-PP Layer 3 (non access stratum)	37
Anne	ex D: CBS Service Implementation Capabilities	38
D.1	Physical layer implementation capabilities to support the CBS service	38
D.2	Layer 2/3 Implementation Capabilities to support CBS Service	38
Anne	ex E: Bearer Services Service Implementation Capabilities	39
E.1	Service implementation capabilities to facilitate conformance testing of Bearer Services capabilities	39
E.2	Physical layer implementation capabilities to support Bearer service	40
E.3	Layer 2/3 Implementation Capabilities to support Bearer Services	41
E.4	Layer 3 (non access stratum)	43
Anne	ex F: Supplementary Services Service Implementation Capabilities	44
F.1	Supplementary Service Layer 3 (non access stratum)	44
Anne	ex G: USAT Service Implementation Capabilities	45
G.1	USIM implementation to support USAT	
Anne	ex H: LCS Service Implementation Capabilities	46
H.1	Physical layer implementation capabilities to support LCS	
H.2	Layer 2/3 access stratum implementation capabilities to support LCS	
H.3	Layer 3 non-access stratum implementation capabilities to support LCS	
Anne	ex I: Change history	47
	ory	48

#### **Foreword**

This Technical Report (TR) has been produced by the 3<sup>rd</sup> Generation Partnership Project (3GPP).

No further changes to the contents of this TR are currently planned. Nevertheless, it is still possible that the contents of the present document may require changes in the future. Should the TSG modify the contents of the present document, it will be re-released with an identifying change of release date and an increase in version number as follows:

Version x.y.z

where:

- x the first digit:
  - 1 presented to TSG for information;
  - 2 presented to TSG for approval;
  - 3 or greater indicates TSG approved document under change control.
- y the second digit is incremented for all changes of substance, i.e. technical enhancements, corrections, updates, etc.
- z the third digit is incremented when editorial only changes have been incorporated in the document.

### Introduction

The 3GPP System consists of UEs and Network Infrastructure. The System is designed to support a wide variety of services and UE types. Due to this diversity of applications there are many options within the 3GPP specifications. The present document identifies the implementation requirements for the sub-set of options (referred to as **baseline capabilities**) that are required in 3GPP UEs to allow world-wide roaming of UEs within all 3GPP networks. The present document also identifies the implementation requirements for specific UE Service Capabilities, in order to help ensure end to end interworking for UEs claiming to support compatible services.

## 1 Scope

The present document's scope is the Release 99 of the 3GPP specifications to which it refers. This document is not currently planned to be kept updated beyond December 2000.

The present document defines a baseline set of capability requirements that enable all UEs to "register" with all applicable 3GPP networks (depending on the availability of a appropriate subscription). It describes all the functions that a UE has to perform in order to "exist" within a 3GPP network. These functions are used to derive requirements for all aspects of UE baseline capability. The present document also identifies different UE Service Capabilities and the functions that a UE must perform in order to access a service. The actual capabilities that a UE must posses to meet these requirements are identified in the report and in some instances listed in the Annexes to the present document, as well as being described in the referenced implementation specifications.

The present document introduces the concept of "service-less UE" which can exist in the network but provides no user service. Although this is not a marketable UE type it describes from the standardisation viewpoint a baseline set of capabilities to which specific service-related UE capabilities can then be added.

The present document should not be used as the sole basis for UE design, only as an informative indication of capabilities required to support a given functionality, and as a pointer to the location of text describing said functionality, in the core specifications.

UE capability requirements may include some regulatory requirements (mandatory requirements). However, it is not intended to identify them as such in this report. Some of the requirements identified in this document as essential, may therefore also be "mandatory" according to the definition of that term appearing herein.

## 2 References

The following documents contain provisions which, through reference in this text, constitute provisions of the present document.

- References are either specific (identified by date of publication, edition number, version number, etc.) or non-specific.
- For a specific reference, subsequent revisions do not apply.
- For a non-specific reference, the version as of the date in the relevant Annex applies. Since this TR is not planned to be kept updated beyond December 2000, validity of non-specific references beyond this date should be verified by the reader.

[1]	3GPP TS 25.304: "UE Procedures in idle mode and procedures for cell reselection in connected mode ".
[2]	3GPP TS 25.303: "UE Functions and Inter-Layer Procedures in Connected Mode".
[3]	3GPP TS 22.101: "Service Principles".
[4]	3GPP TS 22.100: "UMTS Phase 1 Release 99".
[5]	3GPP TS 22.105: "Service Aspects, Services and Service Capabilities".
[6]	3GPP TS 22.121: "Service Aspects, Virtual Home Environment".

- [7] 3GPP TS 22.129: "Handover between UMTS and GSM or other Radio systems".
- [8] 3GPP TS 02.04: "Digital cellular telecommunications system (Phase2+); General on supplementary services".
- [9] 3GPP TS 02.81: "Digital cellular telecommunication system (Phase 2+); Line identification supplementary services Stage 1".

[10]	3GPP TS 02.82: "Digital cellular telecommunication system (Phase 2+); Call Forwarding (CF) supplementary services - Stage 1".
[11]	3GPP TS 02.83: "Digital cellular telecommunication system (Phase 2+); Call Waiting (CW) and Call Hold (HOLD) supplementary services - Stage 1".
[12]	3GPP TS 02.84: "Digital cellular telecommunication system (Phase 2+); MultiParty (MPTY) supplementary services - Stage 1".
[13]	3GPP TS 02.85: "Digital cellular telecommunication system (Phase 2+); Closed User Group (CUG) supplementary services - Stage 1".
[14]	3GPP TS 02.86: "Digital cellular telecommunication system (Phase 2+); Advice of Charge (AoC) supplementary services - Stage 1".
[15]	3GPP TS 02.88: "Digital cellular telecommunication system (Phase 2+); Call Barring (CB) supplementary services - Stage 1".
[16]	3GPP TS 02.91: "Digital cellular telecommunication system (Phase 2+); Explicit Call Transfer (ECT)".
[17]	3GPP TS 24.008: "Layer 3 specification".
[18]	3GPP TR 21.910: "Multi-mode UE issues - Categories, principles and procedures (Release 1999)".
[19]	3GPP TS 26.071: "Mandatory Speech Codec speech processing functions AMR Speech Codec; General Description".
[20]	3GPP TS 26.073: "ANSI-C code for the Adaptive Multi Rate speech codec".
[21]	3GPP TS 26.074: "Mandatory Speech Codec speech processing functions; AMR Speech Codec Test Sequences".
[22]	3GPP TS 26.090: "Mandatory Speech Codec speech processing functions AMR speech codec; Transcoding functions".
[23]	3GPP TS 26.091: "Mandatory Speech Codec speech processing functions AMR speech codec; Error concealment of lost frames".
[24]	3GPP TS 26.093: "Mandatory Speech Codec speech processing functions AMR Speech Codec; Source Controlled Rate operation".
[25]	3GPP TS 26.094: "Mandatory Speech Codec speech processing functions AMR Speech Codec; Voice Activity Detector (VAD)".
[26]	3GPP TS 26.110: "Codec for Circuit Switched Multimedia Telephony Service:General Description".
[27]	3GPP TS 26.111: "Modifications to H.324".
[28]	3GPP TS 26.112: "Call Set Up Requirements".
[29]	3GPP TR 26.911: "Terminal Implementor's Guide".
[30]	3GPP TR 25.926: "UE Radio Access Capabilities".
[31]	3GPP TS 23.146: "Technical realisation of facsimile group 3 non-transparent".
[32]	3GPP TS 27.002: "Terminal Adaptation Functions (TAF) for services using asynchronous bearer capabilities".
[33]	3GPP TS 27.001: "General on Terminal Adaptation Functions (TAF) for Mobile Stations (MS)".
[34]	3GPP TS 22.071: "Locations Service (LCS); Service description, Stage 1".
[35]	3GPP TS 25.305: "Stage 2 Functional Specification of Location Services in UTRAN".

[36]	3GPP TS 23.040: "Technical realisation of Short Message Service (SMS)".
[37]	3GPP TS 24.011: "Short Message Service Support on Mobile Radio Interface".
[38]	3GPP TS 23.041: "Technical realisation of Cell Broadcast Service (CBS)".
[39]	3GPP TS 22.042: "Network and Identity Timezone (NITZ); Service description, Stage 1".
[40]	3GPP TS 22.090: "Unstructured Supplementary Service Data (USSD) – Stage 1".
[41]	3GPP TS 24.080: "Mobile Radio Interface Layer 3 supplementary services specification; Formats and Coding".
[42]	3GPP TS 31.101: "UICC – Terminal Interface; Logical and Physical Characteristics".
[43]	3GPP TS 31.111: "USIM Application Toolkit (USAT)".
[44]	3GPP TS 23.057: "Mobile Station Application Execution Environment (MExE); Functional Description; Stage 2".

### 3 Definitions and abbreviations

#### 3.1 Definitions

For the purposes of the present document, the following terms and definitions apply.

**Baseline capabilities:** capabilities that are required for a service-less UE to operate within a network. The baseline capabilities for a UE include the capabilities to search for, synchronise with and register (with authentication) to a network. The negotiation of the UE and the network capabilities, as well as the maintenance and termination of the registration are also part of the required baseline capabilities

**Baseline Implementation Capabilities (BIC):** set of Implementation capabilities, in each technical domain, required to enable a UE to support the required Baseline capabilities

**Essential UE Requirement (Conditional):** Requirement which has to be implemented under certain Service conditions. e.g. AMR codec in UE which supports speech service

**Essential UE Requirement (Unconditional)**: Requirement which has to be implemented in any 3G UE in order to exist in and communicate with 3G network. e.g. Chiprate of 3.84Mcps

**Implementation capability:** a capability that relates to a particular technical domain. Examples: a spreading factor of 128 (in the domain of the physical layer); the A5 algorithm; a 64 bit key length (in the domain of security); a power output of 21 dBm (in the domain of transmitter performance); support of AMR Codec (in the domain of the Codec); support of PIN (in the domain of the USIM)

**Mandatory UE Requirement**: Regulatory requirement which is applicable to 3G UEs. It is determined by each country/region and beyond the scope of 3GPP specification. e.g. Spurious emission in UK

**Optional UE Requirement**: Any other requirements than 3 requirements listed above. It is totally up to individual manufacturer to decide whether it should be implemented or not. e.g. Network Initiated MM connection establishment

**Service Implementation Capabilities (SIC):** set of Implementation capabilities, in each technical domain, required to enable a UE to support a set of UE Service Capabilities

service relationship: the association between two or more entities engaged in the provision of services

service-less UE: a UE that has only the Baseline capabilities

**UE Service Capabilities (USC):** capabilities that can be used either singly or in combination to deliver services to the user. The characteristic of UE Service Capabilities is that their logical function can be defined in a way that is independent of the implementation of the UMTS system (although all UE Service Capabilities are of course constrained

by the implementation of UMTS). Examples: a data bearer of 144 kbps; a high quality speech teleservice; an IP teleservice; a capability to forward a speech call

### 3.2 Abbreviations

For the purposes of the present document, the following abbreviations apply:

BIC Baseline Implementation Capability
SIC Service Implementation Capability

USC UE Service Capability

### 4 Baseline Definition

The requirements for the baseline implementation capabilities can be defined by the functions required of a UE to power on and attempt registration with a network. Note that successful completion of the registration procedure depends on the subscription and UE Service Capabilities of the UE and user, and is therefore outside the scope of the baseline requirements. The basic Essential MS requirements are further explained in clauses 13 of 22.101 Service Principles [3]. The corresponding baseline implementation capabilities are referenced in Annex A. The registration attempt and maintenance is illustrated in the state diagram of figure 1.

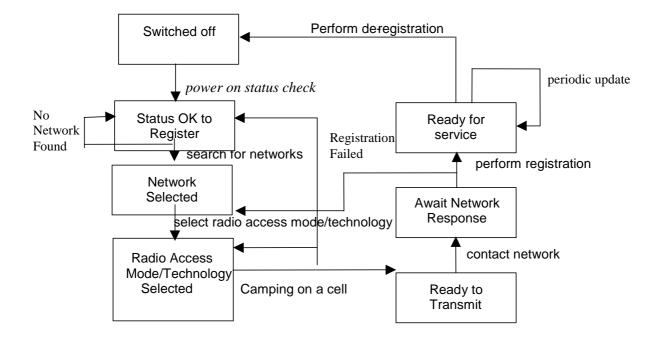


Figure 1: states required for baseline capability

The actions and states given in figure 1 are defined below.

### 4.1 Switched off

The state "switched off" describes the UE when no 3GPP system functions are operational.

#### 4.2 Power-on status check

The action "power-on status check" describes starting the 3GPP functions within the UE and checking that the UE meets the 3GPP system requirements needed to start the registration procedure (e.g. an appropriate subscription). If no subscription is available, the UE may still select an access node and enter an limited service state in which only emergency calls can be attempted.

## 4.3 Status OK to register

The state "status OK to register" describes the UE when all checks have been performed and the UE is ready to start 3GPP reception.

### 4.4 Search for networks

The action "search for networks" describes the UE's attempt to detect and decode the information for all networks in its immediate environment. The UE will initially search for the network to which it was last connected, and then its home network, before undertaking any further search. The result of any subsequent search should produce a list of available networks from which one can be selected on which to attempt registration. If no suitable networks can be found, the UE can revert to its "OK to register" state.

#### 4.5 Network selected

The state "network selected" describes the UE when a 3GPP network has been selected for a registration attempt. The particular network to be selected may be chosen either manually or automatically.

### 4.6 Select radio access mode/technology

The action "select radio access mode" describes the UE's selection of an available radio access mode e.g. UTRA FDD/TDD mode or GSM/GPRS. The decision may be made manually or automatically.

## 4.7 Radio access mode/technology selected

The state "radio access mode" describes the UE when it has selected a radio access mode to use in attempt to contact the network.

## 4.8 Camping on a cell

The action "camping on a cell" describes the UE's selection of one cell in which to attempt registration. This action is further described in 25.304 [1], and enables the UE to receive system information. More detailed descriptions of the procedures for selecting PLMN (including radio access mode selection), and cell selection/re-selection, are also given in 25.304[1].

## 4.9 Ready to Transmit

The state "ready to transmit" describes the condition in which the UE meets all the conditions required to start transmitting at the 3GPP frequencies.

#### 4.10 Contact network

The action "contact network" describes the UE's act of transmitting a first signal to the network to indicate its desire to register.

## 4.11 Await network response

The state "await network response" describes the condition in which the UE is waiting for the network to respond to its first contact signal.

## 4.12 Perform registration

The action "perform registration" describes the MM and GMM procedures for authentication, capability negotiation and location/routing area updating. A list of required MM and GMM procedures are given in Annex A section 5. Those procedures are further defined in 24.008 [17]. Note that in order to "perform registration" the UE briefly enters a connected state as defined in 25.303 [2]. If registration fails the UE can return to either the Status OK to register, Network selected, or Radio Access Mode/Technology selected state, depending on the reason for registration failure.

## 4.13 Ready for service

The state "Ready for service" describes the condition in which the UE has successfully completed the registration procedures. If registration is unsuccessful the mobile can revert to the "radio access mode selected" state and try searching for another available network. At this point the UE is ready to initiate or receive data for a specific service. Note that in order to maintain the "ready for service" state, the UE will have to periodically update the location/routing area information, as described in 24.008 [17].

## 4.14 Perform De-registration

The action "perform de-registration" describes the procedures for de-registering the UE prior to power-off. After de-registration the UE returns to the power-off state.

## 5 UE Implementation Types

Although the baseline capability requirements define what is needed for service-less UEs there are a few basic service-less UE types which can be used to meet these requirements. Examples of these are as follows:

- UTRA FDD and/or TDD mode
- GSM mode

Further information on UE implementation types can be found in 21.910 [18].

## 6 UE Service Definition

The requirements for the Service Implementation Capabilities can be defined by the functions required of a UE to request and access a service from the network, as well as enter into and maintain a connected state for the purposes of receiving that, or other service(s). Note that it is not always necessary to enter into a connected state in order to receive a service. In order to simplify the service definition, only two UE states for service access are shown in figure 2. More details of the UE Service Capabilities are given in section 7. UE Functions and Inter-Layer Procedures in Connected Mode are clearly defined in 25.303 [2].

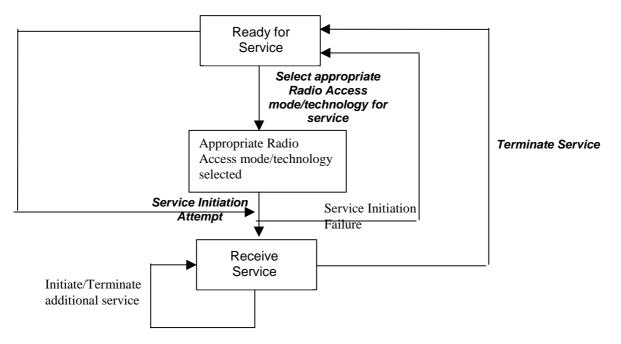


Figure 2: states required for service capability

The actions and states given in figure 2 are defined below.

### 6.1 Ready for service

The "Ready for service" state is described in subclause 4.13 above.

## 6.2 Select appropriate service Radio Access Mode/Technology

The UE may change its Radio Access Mode/Technology prior to a service initiation attempt, depending on the service to be accessed.

## 6.3 Appropriate Radio Service Access Mode/Technology selected

The state "Appropriate Radio Service Access Mode/Technology selected" describes the UE when it has changed its Radio Access Mode/Technology for the purposes of attempting to initiate a specific service.

## 6.4 Service initiation attempt

The action "Service initiation attempt" describes the act of attempting to a access a service. The action is initiated in the UE, either in response to a page from the network, or as a result of higher layer activity in the UE. If it is not possible to access the required service (e.g. due to failure of the radio link, absence of an appropriate subscription) then the UE will return to the "Ready for service" state.

#### 6.5 Receive service

The state "Receive Service" describes the UE when a service relationship has been established with the network, and the UE is in the process of accessing the requested service. It is also possible that the UE will request/terminate additional services whilst in the "Receive service" state. The many service possibilities/combinations that exist for this state are discussed in section 7 below. The corresponding Service Implementation Capabilities are referenced in the Annexes. This state encompasses any handovers that might take place within the network and with other 3G networks & 2G networks, depending on the UE's modes of operation.

#### 6.6 Terminate service

The action "Terminate service" describes the act of the ending all current service relationships and re-entering the "ready for service" state. The action can be initiated by either the UE, or the Network. Note that if more than one service is being accessed simultaneously, a service can be terminated without ending the service relationship.

## 7 UE Service Capabilities

UE Service Capabilities are required in addition to Baseline Capabilities in order that the UE can support a given service. In the 3GPP documentation unless otherwise stated, none of the identified UE Service Capabilities are Unconditionally Essential for the UE and the support of one service in a UE does not imply a requirement to support any other service (unless otherwise stated).

Details of negotiable implementation capabilities for the radio access domain are contained in [30]. However, the intention of that document is to identify the capabilities parameters that have to be notified by the UE to the UTRAN, rather than to explicitly identify the implementation capabilities required to support a given service.

## 7.1 3GPP Standardised UE Service Capabilities

The 3GPP release '99 requirements for the UE Service Capabilities listed below are listed in TS 22.100 UMTS Phase 1 Release 99 [4]. UMTS R99 will standardise the technical means by which a UE may implement the following UE Service Capabilities. The UE Service Capabilities can be divided into five main categories as follows:

#### 1. Tele-services (defined in [5])

- Speech.
- Emergency Call (essential for all UE supporting the default speech service).
- Short Message Service.
- Cell Broadcast Service CBS.

#### 2. Bearer Services

- Circuit-switched data
- Packet-switched data
- Defined by their attributes as described in [5].
  - Information transfer attributes (e.g. Information transfer rate, Information Transfer Characteristics, etc.).
  - Information quality attributes (e.g. Bit Error Ratio, Maximum transfer delay, Delay variation, etc.).

#### 3. Supplementary services

- Defined in GSM R'99<sup>1</sup>. Examples:
  - Call Forwarding as defined in [10].
  - Advice of Charge as defined in [14].
  - Explicit Call transfer as defined in [16].

Note that Supplementary Services are used to complement and personalise the usage of basic telecommunication services (bearer services and teleservices). The capabilities standardised in UMTS shall enable provision of all the supplementary services specified in 3GPP TS 02.04 [8] and the 02.8x/02.9xseries [9] –[16].

#### 4. Service capabilities (described in [6])

- Mobile station Execution Environment (MExE).
- Location Services (LCS).
- SIM Application Toolkit (SAT).

#### 5. GSM system features (defined in [5])

- Network Identity and Time Zone (NITZ).
- Unstructured Supplementary Service Data (USSD).

### 7.1.1 Support of 3GPP standardised UE Service Capabilities

#### 7.1.1.1 Teleservices

#### 7.1.1.1.1 Default Speech Service

The default speech service that is provided using the Adaptive MultiRate (AMR) codec, is unusual for UMTS in that it is a standardised service, rather than a service which can be supported by standardised capabilities, i.e. the implementation of the service itself is specified. The AMR codec for implementation in UMTS UE equipment is defined in [19] to [25]. Support of the AMR in the UE has implications for the UE physical layer and layers 2/3 (Access Stratum). Annex B contains the Service Implementation Capabilities required for UEs supporting the default speech service.

#### 7.1.1.1.2 Emergency Speech Call

It is essential that all speech capable UE support Emergency Call procedures. Emergency Speech Call is defined in [3].

#### 7.1.1.1.3 Short Message Service

The Short Message Service provides a means to transfer short messages between a UE and an SME via an SC. The SMS is defined in [36]. The use of radio resources for the transfer of short messages between the UE and the MSC or the SGSN is described in [37].

Details of the UE service implementation capabilities to support SMS, can be found in Annex C.

#### 7.1.1.1.4 Cell Broadcast Service

The CBS service permits a number of unacknowledged general CBS messages to be broadcast to all receivers within a particular region. The Cell Broadcast Service is defined in [38].

Details of the UE service implementation capabilities to support CBS, can be found in Annex D.

#### 7.1.1.2 Bearer services

Bearer services are described in [5] as providing the capability for information transfer between access points, involving only low layer functions. 3GPP has identified a requirement to support real time and non-real time applications in release '99 of the UMTS specification. An example of a real time application is given as a real time data stream or conversational service, having a guaranteed bit rate, end to end delay and delay variation. A non – real time transfer of information, such as file transfer, should permit differentiation as regards the QoS between different users. In addition 3GPP has agreed the requirement to support Multi-Media applications requiring the ability to support several information flows to/from users, with each information flows having a different traffic types e.g. real/non-real time.

The quality of the information is described in terms of:

- Maximum transfer delay.
- Delay variation.
- Bit error ratio.
- Data rate.

Since the maximum transfer delay and transfer delay is mainly a function of the network and not the UE it is not proposed to consider those issues further in this document other than in their impact on the required connection mode. The Bit Error Rate (BER) and Data rate are however, parameters that are dependent on the UEs capabilities, so they will be considered hereafter. The required end user Quality of Service (QoS) is specified in subclause 5.4 and 5.5 of [5] where services are further divided into those that are error tolerant (e.g. conversational speech) and those that are error intolerant (e.g. www browsing).

Details of the UE service implementation capabilities to support bearer services, can be found in Annex E.

#### 7.1.1.3 Supplementary Service

The standardised Supplementary Services are defined in GSM R'99, and are specified in [8], and [9] to [16]. Details of the UE service implementation capabilities to support Supplementary Services, can be found in Annex F.

#### 7.1.1.4 Service Capabilities

#### 7.1.1.4.1 MExE

The MExE standard uses a client/server approach to services creation provision and delivery to handsets. It is one of the 3 toolkits (the other two are CAMEL and SAT) specified in 3GPP to create virtually all new services for 3GPP.

A MExE handset may download services in the form of applications and content from servers. The services may then be configured, personalised and run on the MExE handset by the user, and do not necessarily rely on any intrinsic service support from the network. A MExE handset may support a diverse range of services, providing a dynamic and evolutionary set of facilities to users. The support of this unlimited range of new services, will convert a mobile handset from being a device which simply makes and receives calls and messages, into a commodity which may become the wireless equivalent of a portable hi-fi, games console, PDA and more, all combined into one device.

The Stage 2 functional description of MExE can be found in [44]. A MExE supporting UE does not require any MExE specific implementation capabilities in the other technical domains specified in the Annexes of this document.

#### 7.1.1.4.2 USIM Application Toolkit

The USIM Application Toolkit (USAT) is a set of commands and procedures for use during the network operation phase of UMTS, in addition to those defined in [42]. The interface between the Universal ICC (UICC) and the Mobile Equipment (ME), including the USAT specific ME procedures, is defined in [43].

Brief details of the UE service implementation capabilities to support USAT, can be found in Annex G.

#### 7.1.1.4.3 LCS

It has been agreed that 3GPP standards will support location service features, to allow new and innovative location based services to be developed. As such it is a requirement that the current location of the user's terminal can be identified and reported in a standard format (e.g. geographical co-ordinates), so that such information can be made available to the user, UE, network operator, service provider, value added service providers and for network internal operations.

A Stage 1 description for LCS can be found in [34]. A Stage Two description for LCS in the UTRAN can be found in [35]. These documents define the LCS service requirements and architecture, functional entities and operations to support location methods, from the UTRAN viewpoint.

Some details of the UE service implementation capabilities to support LCS, can be found in Annex H.

#### 7.1.1.4 GSM System Features

#### 7.1.1.5.1 Network Identities Time Zone (NITZ)

The feature Network Identities and Timezone (NITZ) is defined in [39]. NITZ enables a serving PLMN to transfer its current identity, universal time, DST and LTZ to UE, so that the UE can store and use this information if required. Support of NITZ is optional in both UE and Network. There are no specific UE implementation capabilities required to support the service other than those necessary for the baseline functionality.

#### 7.1.1.5.2 USSD

Two modes of USSD (MMI-mode and application mode) are described in [40]. Information relating to the formats and coding of supplementary services for layer 3 can be found in [41].

## 7.2 Other UE Service Capabilities

The nature of the UMTS standard is such that it facilitates the implementation of UE Service Capabilities such as Fax, Video telephony, Audio and Video Streaming, that are not themselves specified within the UMTS standard. Such UE Service Capabilities are instead realised using standards that have been defined outside of 3GPP, and the defined Bearer Services in subclause 7.1. The intention is that the UMTS standard shall not limit the implementation of such non-standardised USCs. However, it is important to ensure that non-standardised services can be delivered to UEs with an appropriate Quality of Service. Example mappings of services to UE Service Capabilities are therefore required, in order to try to identify the USC requirements to support the more commonly envisaged services. Further details of QoS requirements for envisaged services can be found in [5].

#### 7.2.1 Multimedia Services

For release '99, 3G-324M (modified from ITU H.324) has been agreed as the default standard for UEs supporting Multimedia capabilities. Details of the Service Implementation Capabilities in the codec domain for the support of that standard are contained in [25] to [27] inclusive. A terminal implementor's guide has also been produced in [28]. The core capabilities identified in the above documents are listed below.

- Support of H.223 with Annex A and B multiplex, and H.245 version 3 or later versions for system control protocol is essential. Support of H.223 with Annex C and D is optional.
- Support of the AMR audio codec is essential for 3G-324M terminals offering audio communication. Support for G.723.1 is optional, but recommended.
- Support of the H.263 video codec is essential for 3G-324M terminals offering video communication. Support of H.263 with Annexes and for MPEG-4 simple profile, is optional. 3G-324M terminals can also support H.261.
- Support of bit rates of at least 32 kbit/s at the mux to wireless network interface, is essential.

#### 7.2.2 Fax Service

The support of Fax in UMTS for release '99, is defined in [4], [31], [32] and [33]. The basic requirements of the terminal supporting alternate speech/facsimile group 3 service and automatic facsimile group 3 service, are as follows:

- Establishment of a connection with the following connection element attributes: non transparent, full duplex, asynchronous, 14,4 kbps or 9,6 kbps fixed network user rate, 28,8 kbps wanted air user rate.
- TAF Terminal Adaptation functions are required for conversion of electrical, mechanical, functional and procedural characteristics of the V series to those required by the PLMN. They are classified in:
  - General TAFs: performing synchronisation of traffic channel, terminal compatibility decision, interfacing with V. 24, (V.25bis V.25 ter).
  - TAFs for asynchronous bearers capabilities and non-transparent services: including L2R (RLP), flow control and buffering functions.
  - Specific TAFs for facsimile: for adaptation to T.30, T.4, interface V 24, (V.25bis V.25 ter).
- Asynchronous bearer capabilities.
- Procedures for Mobile Originated call, Mobile Terminated call, generate MODIFY message (if Speech/facsimile service).

# Annex A: Baseline Implementation Capabilities

The references in this annex are to 3GPP documents agreed for release '99 in June 2000. The referenced section numbers may change with future versions.

# A.1 Baseline implementation capabilities to facilitate conformance testing

UE baseline implementation capabilities:

- The special conformance testing functions and the logical test interface as specified in TS 34.109.
- Up-link reference measurement channel 12.2 kbps (FDD), TS 25.101 clause A.2.1.
- Down-link reference measurement channel 12.2 kbps (FDD), TS 25.101 clause A.3.1.
- Up-link reference measurement channel 12.2. kbps (TDD), TS 25.102 clause A.2.1.
- Down-link reference measurement channel 12.2 kbps (TDD), TS 25.102 clause A.2.2.

## A.2 RF Baseline Implementation Capabilities

Table 1: Void

Table 2: RF baseline implementation capabilities for FDD mode E: Essential Unconditional, C: Essential Conditional, O: Optional

Capability FDD	Specification	Subclause	UE	General Comments
Chiprate 3.84 Mcps	25.101	5.1	E	
Frequency bands	25.101	5.2		
(a) 1920-1980, 2110-2170 MHz			С	Except Region 2
(b) 1850-1910, 1930-1990 MHz			С	Used in Region 2
Combinations of (a), (b) allowed			0	
Other spectrum			0	FFS, to allow for regional
				variations
TX-RX Freq. Sep:	25.101	5.3		
Fixed Separation - 190 MHz			С	For band (a)
<ul> <li>Variable separation –</li> </ul>			0	For band (a)
Range - 134.8-245.2 MHz				
- 80 MHz			С	For band (b)
Variable			0	FFS, to allow for regional
				variations.
Channel arrangement	25.101	5.4	E	
UE maximum output power	25.101	6.2.1, 4.2	С	Defined for each UE Power
				Class.
				For UE Power Class 3 or 4.
				UE Power Classes 1,2 are ffs
Output RF spectrum	25.101	6.6	E	Please see NOTE 1
Emissions				

NOTE 1: Other RF Requirements in 25.101 may also apply as Essential or Essential -Conditional baseline implementation capabilities or Optional implementation capabilities. Refer to 25.101 Clauses 4-8 for more details.

Table 3: RF baseline implementation capabilities for TDD mode

Capability TDD	Specification	Subclause	UE	General Comments
Chiprate 3.84 Mcps	25.102	5.1	E	
Frequency bands (a) 1900-1920, 2010-2025 MHz (b) 1850-1910, 1930-1990 MHz (c) 1910-1930 MHz Combinations of a, b, c allowed Other spectrum	25.102	5.2	00000	Except Region 2 For Region 2 For Region 2 FFS, to allow for regional variations.
Channel arrangement.	25.102	5.4	E	
UE maximum output power	25.102	6.2.1	С	Defined for each UE Power Class. For UE Power Class 2 or 3. UE Power Classes 1,4 are ffs
Output RF spectrum Emissions	25.102	6.6	Е	Please see NOTE 2

NOTE 2: Other RF Requirements in 25.102 may also apply as Essential or Essential-Conditional baseline implementation capabilities or Optional implementation capabilities. Refer to 25.102 Clauses 4-8 for more details.

## A.3 Physical Layer baseline implementation capabilities

Table 4: FDD mode Physical Layer Baseline implementation capabilities

Baseline Implementation Capability <sup>2</sup>	Specification	Subclause(s)	Comments
Physical Layer UE procedures and measurement	ents:		
Support for network and access node selection	25.214	4.1, 4.2	Cell search and synchronisation
Measurements for Cell selection and reselection	25.215	5.1.1, 5.1.2, 5.1.4, 5.1.6, 5.1.9, 5.1.10	The Measurement in 5.1.2 is essential on the condition that the UE is dual mode FDD-TDD  CPICH RSCP measurement
Support for network contact and registration	25.214	6.1	Random access procedure
Power control	25.214	5.1.1, 5.2.3	Open Loop PC for PRACH
	25.215	5.1	RSCP, SIR measurement
Channel Coding & Multiplexing	25.212	4.1, 4.2	Support of Convolutional coding at rates ½ and 1/3 is Essential for all terminals. Support of no coding and Turbo coding is Optional.
Spreading and Scrambling Code Generation	25.213 25.926	4.1, 4.2.2, 4.3.1, 4.3.2, 4.3.3	Code allocation for PRACH Long scrambling code Scrambling code for PRACH message PRACH preamble codes For the uplink, a baseline
			capable UE is required to support a spreading factor of 256.
Code de-spreading and de-scrambling	25.213	5.1 5.2	
	25.926	5	
Modulation	25.213	4.4	
De-modulation	25.213	5.3	
Support for downlink Transmit Diversity	25.211	5.3.1, 5.3.3	Open Loop mode Tx diversity is essential to support baseline capability
Transport channels necessary for the above:			
Broadcast channel (BCH)	25.211	4.1.2.1	
Paging channel (PCH)	25.211	4.1.2.3	PCH is required to transport notification of a change in system information carried on BCCH.
Random access channel (RACH)	25.211	4.1.2.4	
Forward access channel (FACH)	25.211	4.1.2.2	
Transport Format Combination Indicator (TFCI)	25.212	4.3.2, 4.3.3, 4.3.5.1	
Physical channels necessary for above:			
Timing relation	25.211	7.1, 7.2, 7.3	
Common Pilot Channel (CPICH)	25.211	5.3.3.1	Primary CPICH
Primary Common Control Physical Channel (P-CCPCH)	25.211	5.3.3.2	
Secondary Common Control Physical Channel (S-CCPCH)	25.211	5.3.3.3	

<sup>&</sup>lt;sup>2</sup> All the baseline implementation capabilities for the FDD mode physical layer should be considered as essential for the terminal.

Physical Random Access Channel (PRACH)	25.211	5.2.2.1	
Synchronisation Channel (SCH)	25.211	5.3.3.4	
Acquisition Indicator Channel (AICH)	25.211	5.3.3.6	

Table 5: TDD mode Physical Layer Baseline Implementation Capabilities

Baseline Implementation Capability <sup>3</sup>	Specification	Subclause(s)	Comments				
Physical Layer UE procedures and measurements:							
Support for network and access node selection	25.224	4.4.1					
Cell selection and reselection	25.225	5.1.1, 5.1.4, 5.1.10					
Support for network contact and registration	25.224	4.7					
Power control	25.224	4.2.2.2					
Channel Coding	25.222	4.1, 4.2	Convolutional coding is essential to support the baseline functionality.				
Spreading and Scrambling Code Generation	25.223	6, 7					
Code de-spreading and de-scrambling	25.223	6, 7					
Modulation	25.223	5					
Support for downlink Transmit Diversity	25.221	5.4					
Transport channels necessary for the above:							
Synchronisation channel (SCH)	25.221	5.3.4	SCH exists for TDD mode only				
Broadcast channel (BCH)	25.221	4.2.1, 6					
Paging channel (PCH)	25.221	4.2.3, 6	PCH is required to transport notification of a change in system information carried on BCCH.				
Random access channel (RACH)	25.221	4.2.4, 6					
Forward access channel (FACH)	25.221	4.2.2, 6					
Physical channels necessary for above:							
Common Control Physical Channel (CCPCH)	25.221	5.3.2, 6					
Physical Random Access Channel (PRACH)	25.221	5.3.3, 6					
Physical Synchronisation Channel (PSCH)	25.221	5.4, 6					

**ETSI** 

 $<sup>^{3}</sup>$  All the baseline implementation capabilities for the TDD mode physical layer should be considered as essential for the terminal.

# A.4 Layer 2/3 baseline implementation capabilities (access stratum)

Table 6: Baseline implementation capabilities for Layer 2/3 (access stratum)

Baseline Implementation Capability <sup>4</sup>	Specification	Subclause(s)	Comments				
UE procedures:	•						
The procedures below require support of the RLC protocol described in 25.322, with the exception of RLC header compression.							
Support for PLMN selection Support for location registration	25.304	5.1, 5.4, 10.4, 10.5, 10.6, 10.7					
Cell selection and reselection	25.304	5.2, 10.8					
System information reception	25.304 25.331	6.1, 10.1, 10.2 8.1.1, 10.2.52, 10.2.53, 10.3.8.1,	The following messages are required: - System information message - BCCH modification info in the Paging type 1 message - System Information Change Indication message				
Paging	25.303 25.304 25.331	6.5, 6.6 8, 10.3 8.1.2, 10.2.18, 10.2.19	The following messages are required: - Paging type 2 message - Paging type 1 message				
Idle mode measurements procedure	25.304	7					
RRC connection establishment	25.303 25.331	6.1.1 8.1.3, 10.2.40, 10.2.43, 10.2.44, 10.2.45	The following messages are required: RRC connection request message RRC connection set up message RRC connection set-up complete message RRC connection reject message				
RRC Status	25.331	10.2.46	The following message is required: - RRC status message				
RRC connection release	25.303 25.331	6.1.3 8.1.4, 10.2.41, 10.2.42	The following messages are required: RRC connection release message RRC connection release complete message				
Support for higher layer messages on signalling connection	25.303	6.1.2	· ·				
Initial Direct transfer	25.331	8.1.8 10.2.12	The following message is required: - Initial Direct transfer message				
Downlink Direct transfer	25.331	8.1.9 10.2.8	The following messages are required: - Downlink Direct transfer message				
Uplink Direct transfer	25.331	8.1.10 10.2.62	The following message - Uplink Direct transfer message				
Cell update	25.303 25.331	6.4.2 10.2.4, 10.2.5, 10.2.34 10.2.35	The following messages are required: - Cell update message - Cell update confirm message - RNTI reallocation message - RNTI reallocation complete message				
UE capability	25.303 25.331	6.7.1 8.1.6 10.2.59 10.2.60 10.2.61	The following messages are required:  - UE capability enquiry message  - UE capability information message  - UE capability information confirm message				
Security mode control	25.331	8.1.12 10.2.47 10.2.48	The following messages are required: - Security mode command message - Security mode complete message				

f 4 All the baseline implementation capabilities for L2/3 should be considered as essential for the terminal.

RNTI reallocation	25.331	8.3.3 10.2.34 10.2.35	The following messages are required: - RNTI reallocation message - RNTI reallocation complete
Measurement control	25.331	8.4.1 8.4.2 10.2.15 10.2.16 10.2.17	message  The following messages are required:  - Measurement control message  - Measurement control failure message  - Measurement report message
Logical channels necessary for the above	e procedures:	•	1
Synchronisation control channel (SCCH)	25.301	5.3	SCCH exists for TDD mode only
Broadcast control channel (BCCH)	25.301	5.3	BCCH is mapped to BCH. No MAC header is required.
Paging control channel (PCCH)	25.301	5.3	PCCH is needed for notification of the change in system information on BCCH. It may also be needed by the CN MM protocol for reasons other than UE terminated services.  There is no Mac header for PCCH.
Common control channel (CCCH)	25.301 25.321	5.3 9.2.1.4	MAC-PDU for mapping CCCH to RACH/FACH
Dedicated control channel (DCCH)	25.301 25.321	5.3 9.2.1.1	MAC-PDU for mapping DCCH to RACH/FACH
Transport channels necessary for the ab			
Synchronisation channel (SCH)	25.301	5.2	SCH exists for TDD mode only
Broadcast channel (BCH)	25.301	5.2	
Paging channel (PCH)	25.301	5.2	
Random access channel (RACH)	25.301 25.321	5.2 11.2	RACH transmission procedure
Forward access channel (FACH)	25.301	5.2	

# A.5 Layer 3 baseline implementation capabilities (non-access stratum)

Table 7: UE Baseline Implementation Capabilities for NAS E: Essential Unconditional, C: Essential Conditional, O: Optional

	Baseline Implementation	n Capabilities	pabilities Ref. Doc		Kind of UEs		Comments	
				e(s)	CS- only	PS- only	CS+ PS	
	MM common procedures	TMSI reallocation procedure	24.008	4.3.1	E	-	Е	
		Authentication procedure	24.008	4.3.2	Ε	-	Е	
		Identification procedure	24.008	4.3.3	Е	-	Е	
		IMSI detach procedure	24.008	4.3.4	Е	-	Е	
		Abort procedure	24.008	4.3.5	Е	-	Е	
		MM information procedure	24.008	4.3.6	0	-	0	
	MM specific procedure	Location updating procedure	24.008	4.4.1	Е	-	Е	
		Periodic updating	24.008	4.4.2	Е	-	Е	
		IMSI attach procedure	24.008	4.4.3	Е	-	Е	
		Generic Location Updating procedure	24.008	4.4.4	E	-	Е	
onal)								
nent (Opti	MM connection management procedure	MM connection establishment initiated the	24.008	4.5.1.1	E	-	E	
' managen		mobile station  MM connection establishment for emergency calls	24.008	4.5.1.5	С	-	С	Essential If speech calls supported.
UMTS CS mobility management (Optional)		MM connection establishment initiated by the network	24.008	4.5.1.3	0	-	0	'Paging response' is Essential
<u>M</u>		MM connection release	24.008	4.5.3	E	-	E	
	GMM common procedures	procedure	24.008	4.7.6	-	Е	E	
		Authentication and ciphering procedure	24.008	4.7.7	-	E	Е	
		Identification procedure	24.008	4.7.8	-	Е	Е	
		Paging procedure	24.008	4.7.9	-	Е	Е	
(lat		Receiving a GMM Status message	24.008	4.7.10	-	Е	E	
UMTS PS mobility management (Optional)		GMM Information procedure	24.008	4.7.12	-	0	0	
nent		Service request procedure	24.008	4.7.13	-	Е	Е	
Jen	GMM specific procedure			1				
manaç	Civilvi apeeine procedure	Intersystem change between GSM and UMTS	24.008	4.7.1.7	-	С	С	
<u>4</u>		GPRS attach procedure	24.008	4.7.3.1	-	Е	Е	
mobili		Combined GPRS attach procedure	24.008	4.7.3.2	-	-	С	Essential If class-A or B.
S PS		MS initiated GPRS detach procedure	24.008	4.7.4.1	1	Е	Е	
UMT		MS initiated Combined GPRS detach procedure	24.008	4.7.4.1.3	-	-	С	Essential If class-A or B.

Baseline Implementation Capabilities		Ref. Doc	Subclaus	Kind of UEs			Comments
			e(s)	CS- only	PS- only	CS+ PS	
	Network initiated GPRS detach procedure	24.008	4.7.4.2	-	Е	Е	
	Normal and periodic routing area updating Procedure	24.008	4.7.5.1	-	E	E	
	Combined routing area updating Procedure	24.008	4.7.5.2	-	-	С	Essential If class-A or B.

## A.6 Security baseline implementation capabilities

Table 8: UE Baseline Implementation Capabilities in the security domain

Security feature			Essential/optional capabilities	Subclause In TS 33.102
User Identity Cor	nfidentiality			5.1.1
	Identification by temporal confidential transport	t of other USIM information.	<essential unconditional=""></essential>	6.1
	Identification by a permanent identity Note: This	Use of IMUI and other USIM information in cleartext	<essential unconditional=""></essential>	6.2
	functionality is implemented in the USIM and is transparent to the UE.			
Entity Authentica	tion	1		5.1.2
	Authentication and key agreement	The authentication and key agreement protocol	<essential unconditional=""></essential>	6.3
		Authentication and key agreement algorithms.  Note: Algorithms are	<pre><optional> Note: The algorithms are determined by the HE.</optional></pre>	
		implemented on the USIM.	dotoffilliod by the FIE.	
Confidentiality		Imponiono on the convi.		5.1.3
Cormachianty	Access Link Data co	nfidentiality	<essential unconditional=""></essential>	6.6
	Encryption indication		<essential unconditional=""></essential>	5.5
	, ,,,			
Data integrity				5.1.4
o ,	Access link data inte	grity	<essential unconditional=""></essential>	6.5
Mobile Equipmer	nt Identification		<essential unconditional=""> Note: Includes capability of having IMEI and capability of reporting it to the network.</essential>	5.1.5
User-to-USIM Au			<essential unconditional=""></essential>	5.3.1
USIM-Terminal L	ink		<optional></optional>	5.3.2
Secure messagir	ng between the USIM a	and the network	<pre><optional> Note: Security features are HE and application specific</optional></pre>	5.4.1, 8.1
Interoperatio	n between 3GPP and	GSM systems	<essential conditional=""> UEs that support GSM SIM or GSM SIM application on the UICC shall include functions the allow conversion of security parameters from GSM to UMT to access a 3G system. <essential conditional=""> 3G/GSM dual system terminals shall use the GSM security parameters derived through a conversion function in the USII application with files required for GSM access when they access to GSM system. If this is not available, a GSM SIM application on the UICC or 2G chip card shall be used.</essential></essential>	sat S M or

## A.7 USIM baseline implementation capabilities

Table 9: Baseline Implementation Capabilities in the USIM domain

Baseline Implementation Capability	Specification	Clause(s)	Essential/Optional
			Comments
Physical Characteristics	T		
Support for the card sizes; "ID-1 UICC" and/or "Plug-in UICC"	31.101	4.1, 4.2	<essential unconditional=""></essential>
Provisions of Contacts	31.101	4.4	<essential unconditional=""></essential>
Electrical specifications of the UICC - Te	rminal interface		
Support for electrical specifications; 3V and 1.8V	31.101	5	<essential unconditional=""></essential>
Initial communication establishment pro-	cedures		
Initial communication establishment procedures	31.101	6	<essential unconditional=""></essential>
Protocols	1	•	
Transmission protocols T=0 and T=1	31.101	7	<essential unconditional=""> T=0 and T=1 are essential for the Terminal. T=0 is essential for the UICC. <optional> T=1 is optional for the UICC.</optional></essential>
Structure of commands and responses	31.101.	10	<essential unconditional=""></essential>
Generic commands	31.101	11.1	<essential unconditional=""></essential>
Transmission oriented commands	31.101	12	<essential unconditional=""></essential>
Application independent protocol	31.101	14	<essential unconditional=""></essential>
Application independent procedures	L		
Procedures from USIM initialisation to network registration	31.102	5.1, 5.2	<essential unconditional=""> Capabilities to access the related files with network registration (ex. Files which contain IMSI, RACH access control parameters, forbidden PLMNs and location area information)</essential>
Subscription related procedures	31.102	5.3	<essential conditional=""></essential>
Security features			
Authentication and Key agreement procedure	31.102	6.1	<essential unconditional=""></essential>
USIM commands	31.102	7	<essential unconditional=""> Except Subclause 7.1.1.2 <essential conditional=""> Subclause 7.1.1.2 GSM security context Capabilities to access 2G network</essential></essential>

## Annex B: Speech Service Implementation Capabilities

This annex identifies Service Implementation Capabilities that are required to support the default speech service. The references in this annex are to 3GPP documents agreed for release '99 in June 2000. The referenced section numbers may change with future versions.

# B.1 Physical layer implementation capabilities to support the default speech service

Table 10: FDD mode Physical Layer Service implementation capabilities for support of AMR speech service

Service Implementation Capability	Specification	Subclause(s)	Comments
Physical Layer UE procedur	es and measuremer	nts:	
Support of Handover	25.215 25.212	5.1, 6.1 4.4	Support of soft handover is Essential for all speech capable UE. Support of Inter-Frequency handover is Essential for all speech capable UE. Terminals shall support measurements commensurate with their mode/system capabilities, to facilitate inter-frequency, inter-mode & inter-system handover.
Power control	25.214	5.1.2, 5.2.1	Support of inner loop power control is Essential for all speech capable UE.
Error detection	25.215 25.212	5.1.7 4.2.1	Support of 0, 8, 12 and 16 bits CRC per transport block is essential for all UE. Support of 24 bits CRC per transport block is optional.
Channel Coding	25.212	4.2.3	Support of convolutional coding with rates ½ and 1/3 is Essential for all UE. Support of no coding and turbo coding is Optional.
Multiplexing	25.212 25.926	4.2.4 – 4.2.14 5.1	Uplink. In single service case, with only AMR and a dedicated signalling channel, it is Essential for all terminals to support at minimum 4 transport channels in uplink, of which 1-3 is reserved for AMR and 1 for dedicated signalling. Support of TTI=20 ms for all AMR transport channels except dedicated signalling channel is Essential for all terminals.  Downlink In single service case, with only AMR and a dedicated signalling channel, it is Essential for all terminals to support at minimum 4 transport channels in downlink, of which 1-3 is reserved for AMR and 1 for dedicated signalling. Support of TTI=20 ms for all AMR transport channels except dedicated signalling channel is Essential for all terminals.

Service Implementation Capability	Specification	Subclause(s)	Comments
Transport format detection	25.212	4.3	In downlink, the support of transport format detection with TFCI is essential for
	25.926	5.1	all terminals both with fixed and flexible TrCH positions.
	26.071	5.0	In downlink, when SF=128 and fixed TrCH positions is used in the single service case, with only AMR and dedicated signalling channel, the support of blind transport format detection is essential for all terminals.  In the single service case, with only AMR at one rate and dedicated signalling
			channel, it is essential for all terminals to support at minimum 2*(1+1+1)= 6 transport format combinations during the connection in uplink and downlink, of which 1 is reserved for 1 out of 8 AMR modes, 1 for SID frame, 1 for DTX and the multiplication of 2 is due to dedicated signalling channel having two possible rates (e.g. on/off).
Spreading and Scrambling Code Generation	25.213	4.2.1, 4.3	For the single service case, with only AMR and dedicated signalling channel, it is essential for all terminals to support SF=256, SF=128 and SF=64 in uplink.
Code de-spreading and de- scrambling	25.213	5.1, 5.2	It is essential for all terminals to support SF=128 and SF=256 in downlink
Support for downlink Transmit Diversity	25.211 25.214	5.3.1, 5.3.2 7	Support of open loop and closed loop transmit diversity is Essential for all terminals.
Support for Site Selection Diversity Transmission	25.214	5.2.1.4	Support of SSDT is Essential for all terminals.
Transport channels require			
Dedicated channel (DCH)	25.211	4.1.1, 6	
Physical channels required			
Dedicated Physical Data Channel (DPDCH)	25.211	5.2.1, 5.3.2, 6	
Dedicated Physical Control Channel (DPCCH)	25.211	5.2.1, 5.3.2, 6	

Table 11: TDD mode Physical Layer Service implementation capabilities for support of the AMR speech service

Service Implementation Capability	Specification	Sub/Clause(s)	Comments
Physical Layer UE procedures and	measurements:		
Handover	25.225	5.1	Support of Intra and Inter Frequency hard handover is essential for all terminals.  Terminals shall support measurements commensurate with their mode/system capabilities, to facilitate inter-frequency, inter-mode & inter-system handover.
Dynamic Channel Allocation	25.225	5.1	Terminals shall support measurement of SIR in different timeslots.
Power control	25.224 25.225	4.2 5	Support of inner loop control for DL power. Support of open loop control for UL power.
Error detection	25.222	4.2.1	Support of 0, 8, 12 and 16 bits CRC per transport block is essential for all terminals
Channel Coding	25.222	4.2.3	Support of convolutional coding with rates ½ and 1/3 is essential for all terminals.
Multiplexing	25.222 25.926	4.2.4 – 4.2.13 5.1	Uplink. In single service case, with only AMR and dedicated signalling channel, it is essential for all terminals to support at minimum 4
			transport channels in uplink, of which 1-3 is reserved for AMR and 1 for dedicated signalling.
			Downlink. In single service case, with only AMR and dedicated signalling channel, it is essential for all terminals to support at minimum 4 transport channels in downlink, of which 1-3 is reserved for AMR and 1 for dedicated signalling.
			<note: assumes="" be="" control="" direction="" downlink="" fast="" in="" is="" mode="" only.="" required="" signalled="" that="" the="" this="" to=""></note:>
Transport format detection	25.222	4.2.13	The support of transport format detection with a TFCI length of 0, 4, 8, 16 and 32 bits
	25.926	5.1	is essential for all terminals.  Support of 1024 transport format combinations is essential for all terminals
Spreading and Scrambling Code Generation	25.223	6	Terminals shall support spreading factors 8 and 16 for uplink transmission. Simultaneous transmission of up to two codes shall be supported.
Code de-spreading and de- scrambling	25.223	6	Terminals shall support simultaneous reception of up to 2 codes using spreading factor 16 for speech.
Support for Downlink Transmit	25.221	5.4	Support channel estimation on different
diversity	25.224	4.8	midambles
Timing Advance	25.224	4.3	Support of TA adjustment according to higher layer signalling
Discontinuous transmission	25.224	4.5	Each mobile must be capable to switch of transmission in those physical channels which are not needed to transmit the instantaneous TFC.
Transport channels necessary fo	r the above:		
DCH	25.221	4.1.1.1, 6	
Physical channels necessary for	above:	•	•
Dedicated Physical Channel (DPCH)	25.221	5.2, 6	

# B.2 Layer 2/3 Implementation Capabilities to support the default speech service

Table 12: Speech Service Implementation Capability for Layer 2/3 (access stratum)

Service Implementation Capability	Specification	Subclause(s)	Comments
UE procedures:			
RRC connection re-establishment	25.331	8.1.5 10.2.37 10.2.38 10.2.39	The following messages are required: RRC connection re-establishment message RRC connection re-establishment complete message RRC connection re-establishment request message
Radio bearer establishment	25.303 25.331	6.2.1.1 8.2.1 10.2.31 10.2.32 10.2.33	The following messages are required: - Radio Bearer Setup message - Radio Bearer Setup Complete message - Radio Bearer Setup Failure message
Radio bearer reconfiguration	25.303 25.331	6.2.1.3 8.2.2 10.2.25 10.2.26 10.2.27	The following messages are required: - Radio Bearer Reconfiguration message - Radio Bearer Reconfiguration complete message - Radio Bearer Reconfiguration Failure message
Radio bearer release	25.303 25.331	6.2.1.2 8.2.3 10.2.28 10.2.29 10.2.30	The following messages are required: - Radio Bearer Release message - Radio Bearer Release Complete message - Radio Bearer Release Failure message
Transport channel reconfiguration	25.303 25.331	6.2.2 8.2.4 10.2.54 10.2.55 10.2.56	The following messages are required: - Transport channel reconfiguration message - Transport channel reconfiguration complete message - Transport channel reconfiguration failure message
Transport format combination control	25.303 25.331	6.2.4 8.2.5 10.2.57 10.2.58	The following messages are required:  - Transport format combination control message  - Transport format combination control failure message
Physical channel reconfiguration	25.303 25.331	6.2.3 8.2.6 10.2.20 10.2.21 10.2.22	The following messages are required: - Physical channel reconfiguration message - Physical channel reconfiguration complete message - Physical channel reconfiguration failure message
Active set update in soft handover	25.303 25.331	6.4.1 6.4.4 6.4.5 6.4.6 8.3.4 10.2.1 10.2.2 10.2.3	The following messages are required: - Active Set Update message - Active Set Update Complete message - Active Set Update Failure message

Service Implementation Capability	Specification	Subclause(s)	Comments				
UE procedures:							
Inter-system handover	25.303	6.4.9 6.4.10	The following messages are required: - Inter-system handover command message				
	25.331	8.3.6 8.3.7 8.3.8 8.3.9	Inter-system handover failure     message  Note: support of Inter-system handover				
		9.4 9.5 9.6 10.2.13	is required for multi-mode terminals only.				
Hard handover	25.303	10.2.14 6.4.7					
	25.331	8.3.5					
Downlink outer loop control	25.331	8.2.9 10.2.9	The following message is required: - Downlink Outer Loop Control message				
Logical channels required in addition to those required for the baseline functionality, for the above procedures:							
Dedicated traffic channel (DTCH)	25.301	5.3					
Transport channels required in addition to	those required for	the baseline fun	ctionality, for the above procedures				
Dedicated channel (DCH)	25.301	5.2					

# B.3 Layer 3 (non-access stratum) implementation capabilities to support the default speech service

Table 12: UE Speech Service Implementation Capability for Layer 3 Non-Access Stratum E: Essential Unconditional, C: Essential Conditional, O: Optional

	Serv	Service Implementation Capabilities			rvice Implementation Capabilities Ref. Doc Subclaus e(s)			Tele-service for Terminals	Comments
						Speech (w/ E. call)			
		Mobile originating	call Establishment	24.008	5.2.1	С	Essential for speech service		
	Mobile terminating call Establishment		call Establishment	24.008	5.2.2	С	Essential for speech service		
		Call clearing	Exception conditions	24.008	5.4.2	С	Essential for speech service		
			Clearing initiated by the mobile station	24.008	5.4.3	С	Essential for speech service		
	a)		Clearing initiated by the network	24.008	5.4.4	С	Essential for speech service		
	In-band tones and announcement	announcements	24.008	5.5.1	С	Essential for speech service			
ation	In-band tones and announcements  Status procedure  Call re-establishment, mobile station side  Progress			24.008	5.5.3	С	Essential for speech service		
ecifica			24.008	5.5.4	С	Essential for speech service			
n	S Call			24.008	5.5.6	С	Essential for speech service		
Layer	UMTS	DTMF protocol co (send DTMF to PL		24.008	5.5.7	С	Essential for speech service		

## Annex C: SMS Service Implementation Capabilities

This annex identifies Service Implementation Capabilities that are required to support SMS. The references in this annex are to 3GPP documents agreed for release '99 in June 2000. The referenced section numbers may change with future versions.

# C.1 Physical layer implementation capabilities to support the SMS service

Table 13: FDD mode Physical Layer Service implementation capabilities for support of SMS service

Service Implementation Capability	Specification	Subclause(s)	Comments
Physical Layer UE procedures	s and measurement	S:	•
Support of Handover	25.215	5.1, 6.1	Support of handover may be required depending on how SMS is implemented.
	25.212	4.4	
Power control	25.214 25.215	5.1.2, 5.2.1 5.1.7	Support of inner loop power control may be required depending on how SMS is implemented.
	25.215	3.1.7	implemented.
Error detection	25.212	4.2.1	Support of 0, 8, 12, and 16 bits CRC per transport block is essential for all terminals.
Channel Coding	25.212	4.2.3	
Multiplexing	25.212	4.2.4 – 4.2.14	In SMS service case, it is Essential for all terminals to support at minimum 1 transport channels in uplink, of which is reserved dedicated signalling.  In SMS service case, it is Essential for all
			terminals to support at minimum 1 transport channels in downlink, of which is reserved for dedicated signalling.
Transport format detection	25.212	4.3	In downlink, the support of transport format detection with TFCI is essential for all terminals both with fixed and flexible TrCH positions.
Spreading and Scrambling Code Generation	25.213	4.2.1, 4.3	
Code de-spreading and de- scrambling	25.213	5.1, 5.2	
Support for downlink Transmit Diversity	25.211 25.214	5.3.1, 5.3.2 7	Support of closed loop transmit diversity may be required depending on implementation.
Support for Site Selection Diversity Transmission	25.214	5.2.1.4	Support of SSDT may be required depending on implementation.
			functionality, for the above procedures:
Downlink Shared Channel (DSCH)	25.211	4.1.2.6, 6	Conditional on Implementation
Common Packet Channel (CPCH)	25.211	4.1.2.5, 6	Conditional on Implementation
Dedicated Channel (DCH)	25.211	4.1.1.1, 6	Conditional on Implementation
· ·			unctionality, for the above procedures:
Physical Common Packet Channel (PCPCH)	25.211	5.2.2.2.6	Conditional on Implementation
Physical Downlink Shared Channel (PDSCH)	25.211	5.3.3.5.6	Conditional on implementation
Dedicated Physical Data Channel (DPDCH)	25.211	5.2.1, 5.3.2, 6	Conditional on implementation
Dedicated Physical Control Channel (DPCCH)	25.211	5.2.1, 5.3.2, 6	Conditional on implementation

# C.2 Layer 2/3 Implementation Capabilities to support SMS Service

Table14: SMS Service Implementation Capabilities Layer 2/3 (access stratum)

SMS Service Implementation Capabilities	Specification	Subclause(s)	Comments
UE procedures:		<u> </u>	
RRC connection re-establishment	25.331	8.1.5 10.2.37 10.2.38 10.2.39	The following messages are required: RRC connection re-establishment message RRC connection re-establishment complete message RRC connection re-establishment request message
Active set update in soft handover	25.303	6.4.1 6.4.4 6.4.5 6.4.6	If handover is supported, the following are required: - Active Set Update message - Active Set Update Complete message
	25.331	8.3.4 10.2.1 10.2.2 10.2.3	- Active Set Update Failure message
Inter-system handover	25.303	6.4.9 6.4.10	If handover is supported, the following are required: - Inter-system handover command
	25.331	8.3.6 8.3.7 8.3.8 8.3.9	message - Inter-system handover failure message
		9.4 9.5 9.6 10.2.13 10.2.14	Note: support of Inter-system handover is required for multi-mode terminals only.
Hard handover	25.303 25.331	6.4.7 8.3.5	Dependent on whether handover is supported.
Downlink outer loop control	25.331	8.2.9 10.2.9	Supported of the Downlink Outer Loop Control message may be required depending on how SMS is implemented.
Logical channels required in addition to the	ose required for th	e baseline functi	
Dedicated Traffic Channel (DTCH)	25.301	5.3	DTCH is conditional on implementation.
Transport channels required in addition to	those required for	the baseline fun	ctionality, for the above procedures
Dedicated Channel (DCH)	25.301	5.2	DCH is conditional on implementation.

### C.3 SMS-PP Layer 3 (non access stratum)

Table 15: UE Service Implementation Capability for SMS-PP Layer3 (non access stratum) E: Essential unconditional, C: essential Conditional, O: Optional, N/A: Not Applicable

	Servi	ice Implementation Capabilities		Service Implementation Capabilities Ref. Doc Subclaus e(s)		Service for UE SMS-PP		Comments
						cs	PS	
		Connection est	ablishment procedures	24.011	5.3.1	С	N/A	
		RP Data Unit	RPDU transfer for CS	24.011	5.3.2.1	С	N/A	
specification (procedures)	CM-procedure	(RPDU) transfer procedures	RPDU transfer for GPRS	24.011	5.3.2.2	N/A	С	
roce	roce	Connection release procedures		24.011	5.3.3	С	N/A	
d) u	CM-I	Procedures for abnormal cases		24.011	5.3.4	С	С	
catio	sage edure	TP Data Unit(T	PDU) Relay Procedure	24.011	6.3.1	С	С	
pecif		Notification rela	ay procedures	24.011	6.3.3	С	С	
Layer 3 s	hort Messely Proce	Procedures for	abnormal cases	24.011	6.3.4	С	С	

## Annex D: CBS Service Implementation Capabilities

This annex identifies Service Implementation Capabilities that are required to support CBS. The references in this annex are to 3GPP documents agreed for release '99 in June 2000. The referenced section numbers may change with future versions.

### D.1 Physical layer implementation capabilities to support the CBS service

Table 16: FDD mode Physical Layer Service implementation capabilities for support of CBS service

Service Implementation Capability	Specification	Subclause(s)	Comments				
Physical Layer UE procedure	Physical Layer UE procedures and measurements:						
Error detection	25.212	4.2.1	Support of 0, 8, 12 and 16 bits CRC per transport block is essential for all terminals.				
Channel Coding	25.212	4.2.3.					
Multiplexing	25.212	4.2.4 - 4.2.14					

### D.2 Layer 2/3 Implementation Capabilities to support CBS Service

Table 17: CBS Service Implementation Capability for Layer 2/3 (access stratum)

Service Implementation Capability	Specification	Subclause(s)	Comments		
UE procedures:	•				
BMC message reception	25.324	9.4 10.2 10.3	The following messages are required: - BMC CBC Message - BMC Schedule Message		
Logical channels required in addition to those required for the baseline functionality, for the above procedures:					
Common traffic channel (CTCH)	25.301	5.3			

#### Annex E: Bearer Services Service Implementation Capabilities

This annex identifies Service Implementation Capabilities that are required to support Bearer Services. The references in this annex are to 3GPP documents agreed for release '99 in June 2000. The referenced section numbers may change with future versions.

### E.1 Service implementation capabilities to facilitate conformance testing of Bearer Services capabilities

NOTE: Support of the following reference measurement channels is essential depending on the Bearer Services supported by a given terminal.

Terminal service implementation capabilities:

- Down-link reference measurement channel 64 kbps (FDD), TS 25.101 clause A.3.2.
- Down-link reference measurement channel 144 kbps (FDD), TS 25.101 clause A.3.3.
- Down-link reference measurement channel 384 kbps, 20ms TTI (FDD), TS 25.101 clause A.3.4.
- Down-link reference measurement channel 384 kbps (FDD), TS 25.101 clause A.3.5
- Down-link reference measurement channel 64 kbps (TDD), TS 25.102 clause A.2.3.
- Down-link reference measurement channel 144 kbps (TDD), TS 25.102 clause A.2.4.
- Down-link reference measurement channel 384 kbps (TDD), TS 25.102 clause A.2.5.

## E.2 Physical layer implementation capabilities to support Bearer service

Table 18: FDD mode Physical Layer Service implementation capabilities for support of Bearer service

Service Implementation Capability	Specification	Subclause(s)	Comments
Physical Layer UE procedure	es and measuremer	nts:	1
Handover	25.215 25.212	5.1, 6.1 4.4	Support of soft handover is Essential for all UE. Support of Inter-Frequency handover is Essential for all UE. Terminals shall support measurements commensurate with their mode/system capabilities, to facilitate inter-frequency, inter-mode & inter-system handover.
Power control	25.214	5.1.2, 5.2.1	Support of inner loop power control is Essential for all UE.
	25.215	5.1.7	
Error detection	25.212	4.2.1	Support of 0, 8, 12 and 16 bits CRC per transport block is essential for all terminals.
Channel coding & Multiplexing	25.212	4.2.3, 4.2.4-4.2.14	Support of Convolutional coding at rates ½ and 1/3 is Essential. Support of no
0 1 10 11	25.926	4.5.1, 4.5.2, 5.1	coding and Turbo coding is Optional
Spreading and Scrambling Code Generation	25.213	4.2.1, 4.3	
Code de-spreading and de- scrambling	25.213	5.1, 5.2	
Support for downlink Transmit Diversity	25.211 25.214	5.3.1, 5.3.2 7	Support of open loop and closed loop transmit diversity is Essential for all terminals.
Support for Site Selection Diversity Transmission	25.214	5.2.1.4	Support of SSDT is Essential for all terminals.
	ed in addition to th	ose required for the base	eline functionality, for the above procedures:
Downlink Shared Channel (DSCH)	25.211	4.1.2.6, 6	Conditional on Implementation
Common Packet Channel (CPCH)	25.211	4.1.2.5, 6	Conditional on Implementation
Dedicated channel (DCH)	25.211	4.1.1.1, 6	Conditional on Implementation
Physical channels required	I in addition to tho		ine functionality, for the above procedures:
Physical Common Packet Channel (PCPCH)	25.211	5.2.2.2.6	Conditional on Implementation
Physical Downlink Shared Channel (PDSCH)	25.211	5.3.3.5.6	Conditional on implementation
Dedicated Physical Data Channel (DPDCH)	25.211	5.2.1 5.3.2, 6	Conditional on Implementation
Dedicated Physical Control Channel (DPCCH)	25.211	5.2.1 5.3.2, 6	Conditional on Implementation

## E.3 Layer 2/3 Implementation Capabilities to support Bearer Services

Table 19: Bearer Services Service Implementation Capabilities Layer 2/3 (access stratum)

Bearer Services Service Implementation Capabilities	Specification	Subclause(s)	Comments
UE procedures:	•	•	
RRC connection re-establishment	25.331	8.1.5 10.2.37 10.2.38 10.2.39	The following messages are required: RRC connection re-establishment message RRC connection re-establishment complete message RRC connection re-establishment request message
Radio bearer establishment	25.303 25.331	6.2.1.1 8.2.1 10.2.31 10.2.32 10.2.33	The following messages are required: - Radio Bearer Setup message - Radio Bearer Setup Complete message - Radio Bearer Setup Failure message
Radio bearer reconfiguration	25.303 25.331	6.2.1.3 8.2.2 10.2.25 10.2.26 10.2.27	The following messages are required: - Radio Bearer Reconfiguration message - Radio Bearer Reconfiguration complete message - Radio Bearer Reconfiguration Failure message
Radio bearer release	25.303 25.331	6.2.1.2 8.2.3 10.2.28 10.2.29 10.2.30	The following messages are required: - Radio Bearer Release message - Radio Bearer Release Complete message - Radio Bearer Release Failure message
Transport channel reconfiguration	25.303 25.331	6.2.2 8.2.4 10.2.54 10.2.55 10.2.56	The following messages are required:  - Transport channel reconfiguration message  - Transport channel reconfiguration complete message  - Transport channel reconfiguration failure message
Transport format combination control	25.303 25.331	6.2.4 8.2.5 10.2.57 10.2.58	The following messages are required:  - Transport format combination control message  - Transport format combination control failure message
Physical channel reconfiguration	25.303 25.331	6.2.3 8.2.6 10.2.20 10.2.21 10.2.22	The following messages are required: - Physical channel reconfiguration message - Physical channel reconfiguration complete message - Physical channel reconfiguration failure message
URA update	25.303 25.331	6.4.3 8.3.2 10.2.64 10.2.65	The following messages are required:  - URA update message  - URA update confirm message

Bearer Services Service Implementation Capabilities	Specification	Subclause(s)	Comments
UE procedures:			
Active set update in soft handover	25.303	6.4.1 6.4.4 6.4.5 6.4.6	The following messages are required: - Active Set Update message - Active Set Update Complete message - Active Set Update Failure message
	25.331	8.3.4 10.2.1 10.2.2 10.2.3	
Inter-system handover	25.303	6.4.9 6.4.10	The following messages are required: - Inter-system handover command message
	25.331	8.3.6 8.3.7 8.3.8 8.3.9 9.4 9.5 9.6 10.2.13 10.2.14	Inter-system handover failure message is required.  Note: support of Inter-system handover is required for multi-mode terminals only.
Hard handover	25.303 25.331	6.4.7 8.3.5	
Downlink outer loop control	25.331	8.2.9 10.2.9	The following message is required: - Downlink Outer Loop Control message
PDCP – PDU transfer	25.323	5.4	PDCP-PDU is Essential for UE which have packet switched data service
Logical channels required in addition to the	ose required for th	ne baseline functi	
Common Traffic Channel (CTCH)	25.301	5.3	Conditional on Implementation
Dedicated traffic channel (DTCH)	25.301	5.3	Conditional on Implementation
Transport channels required in addition to	those required for	r the baseline fun	
Downlink Shared Channel (DSCH)	25.301	5.2	Conditional on Implementation
Common Packet Channel (CPCH)	25.301	5.2	Conditional on Implementation
Dedicated channel(DCH)	25.301	5.2	Conditional on Implementation

### E.4 Layer 3 (non access stratum)

Table 20: UE Service Implementation Capability for Layer3 (non access stratum)
E: Essential unconditional, C: essential Conditional, O: Optional

	Service Implementation Capabilities		Service Implementation Capabilities		rice Implementation Capabilities Ref. Doc Subclaus e(s)		Bearer service for Terminals		Comments
						Circuit SW	Packet SW		
		1				data	data		
			ng call Establishment	24.008	5.2.1	С	-		
		Mobile terminati	ing call Establishment	24.008	5.2.2	С	-		
		Network initiate	d MO call (CCBS)	24.008	5.2.3	0	-		
		Call clearing	Exception conditions	24.008	5.4.2	С	-		
	ō	_	Clearing initiated by	24.008	5.4.3	С	-		
	Control		the mobile station						
			Clearing initiated by	24.008	5.4.4	С	-		
	<u>m</u>		the network						
	SC	In-band tones and announcements		24.008	5.5.1	С	-		
	UMTS	Status procedure		24.008	5.5.3	С	-		
⊆	15	DTMF protocol control procedure		24.008	5.5.7	0	-		
specification		PDP context ac	tivation	24.008	6.1.3.1	-	С		
<u> </u>	<u>_</u>	Secondary PDF	context activation	24.008	6.1.3.2		0		
Ö.	sio	procedure  PDP context modification procedure							
sb(	es			24.008	6.1.3.3	-	С		
က်	7S S ager	PDP context de	activation procedure	24.008	6.1.3.4	-	С		
Layer	MTS	Receiving a SM STATUS message by a SM entity		24.008	6.1.3.6	-	С		

#### Annex F: Supplementary Services Service Implementation Capabilities

This annex identifies Service Implementation Capabilities that are required to support Supplementary Services. The references in this annex are to 3GPP documents agreed for release '99 in June 2000. The referenced section numbers may change with future versions.

#### F.1 Supplementary Service Layer 3 (non access stratum)

Table 21: UE Service Implementation Capability for Supplementary Service Layer3 (non access stratum)

E: Essential unconditional, C: essential Conditional, O: Optional

	Serv	Service Implementation Capabilities		Ref. Doc	Subclaus	SS for UE	Comments
			·		e(s)	Call Forward, Advise of Change, USSD, Explicit Call transfer, and others	
		Mobile originating call Establishment		24.008	5.2.1	С	CC is related upon each
		Mobile terminating call Establishment		24.008	5.2.2	С	SS operations.
		Network initiated MO call (CCBS)		24.008	5.2.3	C*	*: Conditional, If CCBS
		Call clearing	Exception conditions	24.008	5.4.2	С	is supported.
	ntrol		Clearing initiated by the mobile station	24.008	5.4.3	С	
	UMTS Call Control		Clearing initiated by the network	24.008	5.4.4	С	
	Ö	In-band tones an	d announcements	24.008	5.5.1	С	7
	ΙSΕ	Status procedure	)	24.008	5.5.3	С	1
	Σ	DTMF protocol c		24.008	5.5.7	С	1
		Generic Procedure for the control of SS (CALL RELATED)		24.010	2.2.4	0	SA defines support items. See each specific procedure depending on supporting services. The
					2.2.6.1	0	
					2.2.7.1	0	
					2.2.8.1	0	
			re for the control of	24.010	2.2.5	С	procedures are defined
		SS (CALL INDEPEN		2.2.6.2	С	in the TS24.072, 24.08x- series, 24.09x-series CC is Related upon each SS operation.	
				2.2.7.2	С		
				2.2.8.2	С		
		SS Support proc	edure	24.010	3	С	
cation	y Service	Password management		24.010	4	C (depending on supporting services)	
Layer 3 specification	Supplementary Service	Supplementary s compatibility	ervice cross phase	24.010	5	C (depending on supporting services)	

# Annex G: USAT Service Implementation Capabilities

This annex identifies Service Implementation Capabilities that are required to support Supplementary Services. The references in this annex are to 3GPP documents agreed for release '99 in June 2000. The referenced section numbers may change with future versions.

#### G.1 USIM implementation to support USAT

Table 22: USIM Implementation Capabilities to support USAT

Service Implementation Capability	Specification	Sub/Subclaus es	Essential/Optional Comments
USIM Application Toolkit			
USAT commands	31.101	11.2	<essential conditional=""></essential>
Support for USAT feature	31.111	5	<essential conditional=""></essential>
Proactive/Envelope commands	31.111	6, 7	<essential conditional=""></essential>

#### Annex H:

#### LCS Service Implementation Capabilities

This annex identifies Service Implementation Capabilities that are required to support the LCS Service Capability. The references in this annex are to 3GPP documents agreed for release '99 in June 2000. The referenced section numbers may change with future versions.

### H.1 Physical layer implementation capabilities to support LCS

Table 23: FDD mode physical layer implementation capabilities to support LCS

Measurements and Procedures	Specification	Subclause	Comment
Idle Periods for IDPL location method	25.214	8	General IPDL procedure
	25.215	5.1.10	SFN-SFN Observed Time Difference
UE GPS Timing of Cell Frames for LCS	25.215	5.1.13	

# H.2 Layer 2/3 access stratum implementation capabilities to support LCS

Table 24: FDD mode layer 2/3 non-access stratum implementation capabilities to support LCS

Measurements and Procedures	Specification	Subclause	Comment
SFN-SFN Observed time	25.302	9.2.15	Essential only for support of
difference			ODTOA based mechanisms

# H.3 Layer 3 non-access stratum implementation capabilities to support LCS

Table 25: FDD mode layer 3 non-access stratum implementation capabilities to support LCS

Measurements and Procedures	Specification	Subclause	Status	Comment
Mobile station Classmark 2	24.008	10.5.1.6	С	Essential if LCS is supported

### Annex I: Change history

Change history							
Date	TSG #	TSG Doc.	CR	Rev	Subject/Comment		New
17/03/00	T#7	TP-000026			New	2.0.0	3.0.0
28/03/00					Editorial modification by MCC 3.0.0		3.0.1
21/06/00	T#8	TP-000073	001		Addition of reference measurement channel 3.0.1		3.1.0
21/06/00	T#8	TP-000073	002		Correction of terminology 3.0.		3.1.0
21/06/00	T#8	TP-000073	003		Deletion of PCPCH/AICH timing relation		3.1.0
21/06/00	T#8	TP-000073	004		Reflection of changes in core specification 24.008 to v3.3.1	3.0.1	3.1.0
21/06/00	T#8	TP-000073	005		Reflection of document structure changes in core specifications and correction of editorial mistakes	3.0.1	3.1.0
22/10/00	T#9	TP-000143	006		Reflection of document structure changes in core specifications and correction of editorial mistakes in the annexes		3.2.0
22/10/00	T#9	TP-000143	007		Reflection of document structure changes in core specifications and correction of editorial mistakes in the main text		3.2.0
03/01/01	T#10	TP-000194	800		Reflection of the decision stop work on the TR after December 2000, and miscellaneous editorial corrections		3.3.0
21/09/01	T#13	TP-010212	009		Corrections to References List, AMR Specifications 3.3.0 3.4.0		3.4.0

### History

Document history				
V3.0.1	March 2000	Publication		
V3.1.0	July 2000	Publication		
V3.2.0	October 2000	Publication		
V3.3.0	December 2000	Publication		
V3.4.0	September 2001	Publication		