

EUROPEAN TELECOMMUNICATION STANDARD

Source: ETSI TC-RES

ICS: 33.060.20 33.060.50

Key words: ERMES, paging, radio

DRAFT pr ETS 300 133-1

April 1996

Second Edition

Reference: RE/RES-04007-1

Radio Equipment and Systems (RES); European Radio MEssage System (ERMES); Part 1: General aspects

ETSI

European Telecommunications Standards Institute

ETSI Secretariat

Postal address: F-06921 Sophia Antipolis CEDEX - FRANCE **Office address:** 650 Route des Lucioles - Sophia Antipolis - Valbonne - FRANCE **X.400:** c=fr, a=atlas, p=etsi, s=secretariat - **Internet:** secretariat@etsi.fr

Tel.: +33 92 94 42 00 - Fax: +33 93 65 47 16

Copyright Notification: No part may be reproduced except as authorized by written permission. The copyright and the foregoing restriction extend to reproduction in all media.

© European Telecommunications Standards Institute 1996. All rights reserved.

*

Page 2 Draft prETS 300 133-1: April 1996

Whilst every care has been taken in the preparation and publication of this document, errors in content, typographical or otherwise, may occur. If you have comments concerning its accuracy, please write to "ETSI Editing and Committee Support Dept." at the address shown on the title page.

Contents

| Forev | vord | | | 5 | |
|-------|-----------------------------------|--------------|--|----|--|
| 1 | Scope | | | 7 | |
| 2 | Normativ | e references | 5 | 7 | |
| 3 | Definitior | is and abbre | viations | 7 | |
| | 3.1 | Introduction | ۱ | 7 | |
| | 3.2 | Index | | 8 | |
| | 3.3 | Vocabulary | | 9 | |
| | | 3.3.1 | Administrative terms | | |
| | | 3.3.2 | Identity related terms | | |
| | | 3.3.3 | Services, facilities and receiver features | | |
| | | 3.3.4 | Network related terms | | |
| | | 3.3.5 | Access related terms | | |
| | | 3.3.6 | Area concepts | | |
| | | 3.3.7 | Terms related to the radio subsystem | 13 | |
| | | 3.3.8 | Miscellaneous | | |
| | 3.4 | | ns and acronyms | | |
| 4 | Structure | of the ETS. | | | |
| | 4.1 | | eral aspects | | |
| | 4.2 | | vice aspects | | |
| | 4.3 | | vork aspects | | |
| | 4.4 | | nterface specification | | |
| | 4.5 | | eiver conformance specification | | |
| | 4.6 | | e station conformance specification | | |
| | 4.7 | | ration and maintenance aspects | | |
| 5 | General description of the system | | | | |
| | 5.1 | Introduction | | | |
| | 5.2 | | ectives | | |
| | | 5.2.1 | Service related objectives | | |
| | | 5.2.2 | Performance related objectives | | |
| | 5.3 | Services | | | |
| | 5.4 | | hitecture, entities and functions | | |
| | ••• | 5.4.1 | The receiver | | |
| | | 5.4.2 | The base station | | |
| | | 5.4.3 | The paging area controller | | |
| | | 5.4.4 | The paging network controller | | |
| | | 5.4.5 | The operation and maintenance centre | | |
| | | 5.4.6 | System architecture, interworking and interfaces | | |
| | 5.5 | | ubsystem | | |
| Anne | x A (inforn | native): El | RMES references list | 22 | |
| | | , | | | |
| | ., | | | 20 | |

Blank page

Foreword

This draft second edition European Telecommunication Standard (ETS) is being prepared by the Radio Equipment and Systems (RES) Technical Committee of the European Telecommunications Standards Institute (ETSI), and is now submitted for the Public Enquiry phase of the ETSI standards approval procedure.

This ETS consists of 7 parts as follows:

Part 1: "General aspects";

- Part 2: "Service aspects";
- Part 3: "Network aspects";
- Part 4: "Air interface specification";
- Part 5: "Receiver conformance specification";
- Part 6: "Base station specification";
- Part 7: "Operation and maintenance aspects".

This part, ETS 300 133-1, gives a general description of the European Radio Message System (ERMES). This part also includes a vocabulary of terms and a list of abbreviations and acronyms.

ETSI Interim Intellectual Property Rights (IPR) Policy

The attention of ETSI has been drawn to the IPRs listed below which are, or may become, Essential to this ETS. The IPR owner has undertaken to grant irrevocable licences on fair, reasonable and nondiscriminatory terms and conditions under these IPRs pursuant to the ETSI Interim IPR Policy. Further details pertaining to these IPRs can be obtained directly from the IPR owner.

The information presently submitted is accurate to the best of ETSI's knowledge. Pursuant to the ETSI Interim IPR Policy, no investigation, including IPR searches, has been carried out by ETSI. No guarantee can thus be given as to the existence of other IPRs, which are, or may become, Essential to this ETS.

IPRs:

| EP Patent No. 0090851: | Decoder for Transmitted Message Activation Codes; |
|-------------------------|--|
| EP App. No. 89909668,9: | Multiple Frequency Message System; |
| EP App. No. 89913131,2: | Power Conservation Method and Apparatus for a Portion of Information Signal; |
| EP App. No. 92901376,1: | Multiple Format Signalling Protocol for a Selective Call Receiver; |
| EP App. No. 90915018,7: | Nationwide Paging with Local Modes of Operation; |
| EP App. No. 91904526,0 | Multiple Frequency Scanning. |
| IPR owner: | |

MOTOROLA Ltd, 110 Bath Road, Slough, GB-BERKSHIRE SL1 3SZ

Page 6 Draft prETS 300 133-1: April 1996

| Proposed transposition dates | | |
|--|---------------------------------|--|
| Date of latest announcement of this ETS (doa): | 3 months after ETSI publication | |
| Date of latest publication of new National Standard or endorsement of this ETS (dop/e): | 6 months after doa | |
| Date of withdrawal of any conflicting National Standard (dow): | 6 months after doa | |

1 Scope

This part of the seven part European Telecommunication Standard ETS 300 133, describes the general aspects of the European Radio Message System (ERMES). It comprises an abstract of each part of the ETS along with a general description of:

- the objectives of the system;
- the services and facilities;
- a description of the elements and their functions.

A complete vocabulary for all parts of ETS 300 133 is given, together with a list of abbreviations and acronyms.

Normative references which are quoted in each part of ETS 300 133 are gathered together and listed in annex A (informative) of this part.

2 Normative references

This ETS incorporates by dated and undated reference, provisions from other publications. These normative references are cited at the appropriate places in the text and the publications are listed hereafter. For dated references, subsequent amendments to or revisions of any of these publications apply to this ETS only when incorporated in it by amendment or revision. For undated references the latest edition of the publication referred to applies.

- [1] prETS 300 133-2 (1996): "Radio Equipment and Systems (RES); European Radio Message System (ERMES); Part 2: Service aspects".
- [2] prETS 300 133-3 (1996): "Radio Equipment and Systems (RES); European Radio Message System (ERMES); Part 3: Network aspects".
- [3] prETS 300 133-4 (1996): "Radio Equipment and Systems (RES); European Radio Message System (ERMES); Part 4: Air interface specification".
- [4] prETS 300 133-5 (1996): "Radio Equipment and Systems (RES); European Radio Message System (ERMES); Part 5: Receiver conformance specification".
- [5] prETS 300 133-6 (1996): "Radio Equipment and Systems (RES); European Radio Message System (ERMES); Part 6: Base station conformance specification".
- [6] prETS 300 133-7 (1996): "Radio Equipment and Systems (RES); European Radio Message System (ERMES); Part 7: Operations and maintenance aspects".

3 Definitions and abbreviations

3.1 Introduction

The terms, definitions and abbreviations used throughout the ERMES ETS are given in this clause. A definition or a reference to a definition given in this clause is valid in all parts of the ETS even if no definition is given within a particular part.

An explanation of all the abbreviations and acronyms used in this ETS is given in alphabetical order in subclause 3.4.

The definitions are presented in eight groups. Within each group the definitions are given in a conceptual order rather than alphabetical order. Each defined term is allocated a number. To assist the reader in finding the definition of a term, an index of terms together with their associated numbers is given in subclause 3.2.

Page 8 Draft prETS 300 133-1: April 1996

| 3.2 | Index | |
|------------|-----------------------------------|----------------------|
| 505 | Access method | |
| 503 | Access mode | |
| 501 | Access network | |
| 506 | Access service | |
| 504 | Access terminal | |
| 502 | Access type | |
| 309 | Additional receiver | feature |
| 210 | Address code | |
| 702 | Alert signal | |
| 703 | Alert signal indicate | or |
| 214 | Authentication cod | |
| 604 | Base station area | |
| 307 | Basic receiver feat | ure |
| 202 | Basic RIC | |
| 427 | Basic kernel | |
| 301 | Basic service | |
| 709 | Batch number | |
| 710 | Batch type | |
| 409 | Call acceptance | |
| 102 | Calling party | |
| 707 | Codeblock | |
| 706 | Code-word | |
| 205 | Country code | |
| 311 711 | Divert AdC | |
| 402 | End of Message (E ERMES system | |
| 435 | External interface | |
| 705 | External receiver | |
| 104 | Fixed subscriber | |
| 430 | Fixed subscriber re | ecords database |
| 424 | Fragmentation | |
| 416 | Frequency divided | network |
| 605 | Geographical area | |
| 211 | Group address coo | de |
| 431 | Group database | |
| 314 | Group call | |
| 405 | Home network | |
| 106 | Home operator | |
| 412 418 | Home PNC (PNC- I1 Interface | п) |
| 419 | I2 Interface | |
| 420 | I3 Interface | |
| 421 | l4 Interface | |
| 422 | I5 Interface | |
| 423 | l6 Interface | |
| 209 | Initial address | |
| 411 | Input PNC (PNC-I) | |
| 434 | Internal interface | |
| 213 | Legitimisation code | e |
| 208 | Local address | |
| 712 | Long message | |
| 802 | Message bank | |
| 801 | Message delivery t | lime |
| 305 | Message number | |
| 103 | Mobile subscriber | AdC rooprdo dotabasa |
| 428 | | AdC records database |
| 429 601 | Nobile Subscriber | RIC message database |
| 105 | Network operator | |
| 407 | Network operator | |
| 425 | Network time slot | |

3.3 Vocabulary

3.3.1 Administrative terms

- **101 user:** A person or machine initiating an access to the operator network or receiving a message through the operator network. User includes mobile subscribers, fixed subscribers and non-registered customers.
- **102** calling party: A user entering paging tasks into the network.
- **103 mobile subscriber:** A user who is registered in an operator network and receives paging messages or uses his subscriber features.
- **104 fixed subscriber:** A calling party who is registered in a paging network and has an account for sending messages and use of subscriber features.
- **105 network operator:** The administration/company which is responsible for the technical and commercial operation of the operator network.
- **106** home operator: The network operator to which a specific user has subscribed.

Page 10 Draft prETS 300 133-1: April 1996

- **subscriber registration:** The registration of a subscriber as a user of a particular operator network, together with information on subscribed services, supplementary services and other associated information needed for traffic handling.
- **108 traffic registration:** A register of data concerning calls; needed for charging purposes and statistics.
- **109 toll ticketing:** A register of all data concerning a call (calling party, date and time, call duration, mobile subscriber identity, supplementary services).

3.3.2 Identity related terms

- **Radio Identity Code (RIC):** The number used by the system on the radio path to identify the receiver(s) for which the page is intended. RIC has a total length of 35 bits and consists of four parts: the zone code (3 bits) the country code (7 bits), the operator code (3 bits) and the local address (22 bits).
- **basic RIC:** The prime identity of a paging receiver allocated by the network operator when service is initiated. It can not be changed without safeguards against unauthorised changes.
- **operator identity:** The number used by the system on the radio path to identify the home operator of a receiver. It has a total length of 13 bits and consists of three parts, the zone code, the country code and the operator code.
- **zone code:** Binary representation of the zone number defined in ETS 300 133-4 [3], annex A. The zone code consists of 3 bits.
- **country code:** Binary representation of the country number defined in ETS 300 133-4 [3], annex A. The country code consists of 7 bits.
- **operator code:** The number used by the system to identify an operator within a country. It consists of 3 bits.
- paging area code: The number used by the system to identify the paging area.
- **local address:** The number used by a network to identify the receivers subscribed to it. It consists of 22 bits. The four least significant bits of the local address denote the batch type of the receiver.
- 209 initial address: The 18 most significant bits of the local address.
- 210 Address Code (AdC): Identifies the RIC and the alert signal indicator.
- 211 group address code: The address code with which a group is called.
- **service number:** The number used to gain access to a Paging Network Controller (PNC) in the two-stage selection procedure.
- **legitimisation code:** A code stated by a calling party to prove that he is authorised to carry out a particular restricted operation (an operation which is not allowed to all calling parties).
- **authentication code:** A code used by a mobile or a fixed subscriber to allow the PNC to prove that the identity stated by this subscriber is true.

3.3.3 Services, facilities and receiver features

- **basic service:** A basic service is one of the four paging categories; tone-only paging, numeric paging, alphanumeric or transparent data paging.
- **supplementary service:** A supplementary service modifies or supplements a basic service. The offered supplementary services may be used by the subscribers/users at their discretion.

- **paging call:** The complete process of delivering a paging message from the initiation by the calling party to the reception by the mobile subscriber.
- paging message: The tone-only, numeric, alphanumeric or transparent data information sent to a paging receiver.
- message number: The number allocated sequentially in the series 1 to 31 to each paging message.
- **receiver feature:** A piece of equipment or a function which directly relates to the operation of the receiver. On this basis three categories of features can be distinguished: basic, supplementary and additional features.
- basic receiver feature: A feature directly related to the operation of a basic service.
- supplementary receiver feature: A feature directly related to the operation of a supplementary service.
- additional receiver feature: A feature which is neither a basic nor a supplementary feature.
- **310 standard text:** A predefined text message associated with an identification number. The texts are defined by the network operator or may be defined by fixed subscribers.
- **311 divert AdC:** The AdC to which a mobile subscriber has diverted his paging messages.
- service identification code: A two digit code used for the identification of a supplementary service or a subscriber feature.
- **subscriber feature:** Service or supplementary service available to a subscriber according to his subscription. The feature may be activated on a registration basis or on demand. In this last case, it is activated by the subscriber, after authentication.
- group call: A call intended for two or more mobile subscribers.

3.3.4 Network related terms

- operator network: All infrastructure which is the responsibility of the network operator.
- 402 ERMES system: The totality of the operator networks.
- 403 telecommunication network: The telecommunication part of the operator network.
- **telecommunications management network:** The operation and maintenance part of the operator network.
- 405 home network: The operator network with which a mobile subscriber has signed a subscription.
- visited network: The operator network to which the paging messages are routed when they are sent outside the home network.
- **network status:** An estimated value of the probability that the ERMES system will proceed successfully with the paging call. It is estimated on a per call basis and depends on the availability of all the elements of the system dealing with this call attempt and on message delivery time.
- **three state status:** The criteria for the call acceptance. If the network status is above a threshold C the call is accepted. If it is below a threshold UC the call is rejected. Between these two thresholds the calling party receives information that the transmission cannot be guaranteed with the full quality of service and a confirmation of the call attempt is demanded from the calling party.

Page 12 Draft prETS 300 133-1: April 1996

- **409 call acceptance:** The response to the calling party provided by the PNC-H. This response indicates whether or not the call can be accepted.
- **410 Paging Network Controller (PNC):** The central call processing unit associated with each operator's telecommunication network. It administers subscriber registrations and performs paging tasks.
- 411 Input PNC (PNC-I): PNC that is accessed by a calling party.
- **412 Home PNC (PNC-H):** The PNC holding the subscriber registration database for a particular mobile subscriber and to which all calls for this mobile subscriber are referred for processing.
- **413 PNC-H (FS):** The PNC holding the subscriber registration database for a particular fixed subscriber and to which all calls of this fixed subscriber are referred for processing.
- **414 Transmitting PNC (PNC-T):** The PNC responsible for routing a particular paging message to the appropriate paging areas which are under its control.
- **415 Paging Area Controller (PAC):** The functional entity controlling the base stations within one paging area.
- **416 frequency divided network:** A network that uses different frequency channels in adjacent paging areas.
- **417 time divided network:** A network that uses the same frequency channel during different sub-sequences (periods of a time cycle) in adjacent paging areas.
- **418 I1 interface:** The radio interface between the base stations and the paging receivers.
- 419 12 interface: An interface between the Paging Area Controller and the Base Station.
- 420 I3 interface: The interface between the PNC and the PAC.
- 421 I4 interface: The interface between two PNCs.
- **422 I5 interface:** An interface between the access network selected by the user and the operator network.
- **423 I6 interface:** An interface between the telecommunications terminal and the user.
- **424 fragmentation:** A service offered at Open System Interconnection (OSI) layer 4 which allows the splitting of an application packet into several smaller packets.
- **425 network time slot:** A particular configuration of an operator's network during a time slot which consists of only one Paging Area (PA) comprising every BS of the network.
- 426 protocol stack: A set of protocols defined to build up the I4 interface.
- **427** basic kernel: The minimum of functionalities required for each I4 protocol layer.
- **428 mobile subscriber AdC records database:** The database giving the required information on mobile subscribers for the processing of paging calls.
- **429 mobile subscriber RIC message database:** The database dealing with message numbering and storing.
- **430 fixed subscriber records database:** The database giving details of the features available to a particular fixed subscriber.
- **431** group database: The database giving information on the members of a mobile subscriber group.

- 432 Closed User Group (CUG) database: The database giving information on the members of a CUG.
- **roaming test message:** A paging message sent automatically by the PNC-H to the roaming area when the roaming is activated.
- internal interface: An interface that is completely contained within an operator network.
- external interface: An interface that is not completely contained within an operator network.

3.3.5 Access related terms

- 501 access network: The telecommunications network to which the access terminal is connected.
- access type: Corresponds to the one-stage or two-stage selection.
- access mode: The communication procedure between the calling party and the PNC. It may be interactive or non interactive.
- access terminal: The terminal with which the user accesses the telecommunication network. It may be, for example, a telephone set, a telex, a videotex terminal, a PC with modem.
- access method: A combination of access terminal, access network, access mode and access type.
- access service: A set of access methods provided to a user to access a service and/or a supplementary service in the ERMES network.
- 507 one-stage selection: Access type with two phases, input AdC and input message.
- **two-stage selection:** Access type with three phases, input service number, input AdC and input message.

3.3.6 Area concepts

- 601 network area: The area served by a single operator network.
- 602 system area: The total of all network areas.
- paging area: The area controlled by a PAC. It is the minimum area to which a mobile subscriber is permitted to subscribe in order to receive his paging messages.
- base station area: The radio coverage area of a single base station.
- geographical area: One or several paging areas in an operator network. Defined by agreements between network operators for inter network roaming or by a single operator for roaming within his own network. It is used for roaming and choice of destination supplementary services.
- service area: The paging area(s) to which the mobile subscriber has subscribed and in which a paging message will normally be transmitted.
- **roaming area:** The geographical area(s) where the mobile subscriber asks for his messages to be transmitted when he uses the roaming service.

3.3.7 Terms related to the radio subsystem

- paging signal: The signal sent on the radio path to a paging receiver.
- alert signal: The signal generated by the receiver as an indication of a received paging signal.

Page 14 Draft prETS 300 133-1: April 1996

- **703** alert signal indicator: The information bits contained in the I1 message header that determines which alert signal should be generated at the receiver. It is related to the address code input by the calling party.
- **704 symbol:** Two bits of information which are the basic unit of information on the air interface. It corresponds to one of the four modulation levels.
- 705 external receiver: A receiver operating in a network which is not its home network.
- 706 code-word: The ETS information unit of 30 bits length (used on the air interface).
- **707** codeblock: The unit of nine interleaved code-words used in the message partition of the air interface.
- **708 Base Station (BS):** Comprises one or more transmitters together with the associated control and timing equipment.
- **709 batch number:** The 4-bit number corresponding to a particular batch type. Batch type A corresponds to batch number 0000. Batch type P corresponds to batch number 1111.
- 710 batch type: The letter (A to P) which identifies one of the 16 batches within a subsequence.
- **711 End Of Message (EOM) character:** A specific character used to indicate the end of an alphanumeric message. It corresponds to DC1 as defined in clause B.2 of ETS 300 133-2 [1], annex B.
- **712 long message:** A message that has been split into two or more parts (sub-messages) for transmission.
- **713 sub-message:** Part of a long message. All sub-messages of any one long message carry the same message number.

3.3.8 Miscellaneous

- **801 message delivery time:** The time corresponding to the maximum value allowed between the valid input acknowledgement and the transmission of the message on the radio path. The maximum delay time depends on the level of priority.
- 802 message bank: The store of ETS text messages held in a PNC.

3.4 Abbreviations and acronyms

For the purposes of this ETS the following abbreviations and acronyms apply:

| AC | Authentication Code |
|----------|---|
| ACK/NACK | Positive/Negative Acknowledgement |
| ACSE | Association Control Service Element |
| AdC | Address Code |
| ADF | Address Field |
| AH | Application Header |
| AIF | Additional Information Field |
| AII | Additional Information Indicator |
| AIR | Additional Information Number |
| AIT | Additional Information Type |
| ALERT | Alert signal indicator for different types of alert |
| APT | Address Partition Terminator |
| ASN.1 | Abstract Syntax Notation one |
| ASR | Alarm State Request |
| BAI | Border Area Indicator |
| BAL | Batch Length |
| BC | Batch Counter |
| BC | Batch Counter |
| BS | Base Station |
| | |

| RS OS | The part of the DC dealing with the ORM process |
|-------|---|
| BS-OS | The part of the BS dealing with the O&M process |
| BSA | BS Address |
| BVR | Basic Version Receiver |
| CCITT | Comité Consultatif International Télégraphe et Téléphone |
| CHAN | Channel number |
| CSPDN | Circuit Switched Public Data Network |
| СТА | Common Temporary Address |
| CTAP | Common Temporary Address Pointer |
| CUG | Closed User Group |
| DAdC | Divert AdC |
| DCE | Data Circuit Equipment |
| DCF | Data Communication Function |
| DCN | Data Communication Network |
| DD | Deferred Delivery |
| DL | Distribution List |
| DNIC | Data Network Identification Code |
| DTE | |
| | Data Terminal Equipment |
| DTMF | Dual Tone Multi-Frequency |
| EB | External Bit |
| ECC | Error Correction Code |
| ECN | ERMES Code Number |
| ENL | Number of LSBs to be compared when operating outside home network |
| EOM | End of Message |
| ERMES | European Radio Message System |
| ETI | External Traffic Indicator |
| FRN | Fragmentation Reference Number |
| FS | Fixed Subscriber |
| FSI | Frequency Subset Indicator |
| FSN | Frequency Subset Number |
| GA | Geographical Area |
| GAdC | Group AdC |
| GSM | Groupe Spécial Mobile |
| HDLC | High level Data Link Control |
| | |
| HNL | Number of LSBs to be compared when operating within home network |
| 12 | Interface PAC-BS |
| 14 | Interface PNC-PNC |
| IA | Initial Address |
| IAB | Initial Address Buffer |
| IACP | Initial Address Confirmation Pointer |
| IASP | Initial Address Service Pointer |
| IDD | International Direct Dialling |
| IMI | Integral Message Indicator |
| IOMC | Interface OMC-NMC or OMC-OMC |
| IPM | Interpersonal Messaging |
| ISDN | Integrated Services Digital Network |
| ISO | International Standard Organisation |
| LAPB | Link Access Protocol Balanced |
| LCN | Local Communication Network |
| LID | List Identification (text list identification) |
| LSB | Least Significant Bit |
| MD | Mediation Device |
| | |
| ME | Maintenance Entity |
| MEF | Message Field |
| MEL | Message Length |
| MF | Mediation Function |
| MHS | Message Handling System |
| MMI | Man Machine Interface |
| MS | Mobile Subscriber |
| MSB | Most Significant Bit |
| NE | Network Elements |
| NEF | Network Element Function |
| NIA | Number of Initial Address |
| NM | Network Management |
| | |

Page 16 Draft prETS 300 133-1: April 1996

| NOP | Number of Packet |
|-------------|--|
| O&M | Operation and Maintenance |
| OMC | Operation and Maintenance Centre |
| OPID | Operator Identity (of the home operator) |
| ORI | Operation or Result Identification |
| OS | Operation System |
| | |
| OSF | Operation System Function |
| OSI | Open System Interconnection |
| PA | Paging Area |
| PAA | PAC Address |
| PAC | Paging Area Controller |
| PAC-OS | The part of the PAC dealing with the O&M process |
| PC | Personal Computer |
| PDU | Protocol Data Unit |
| PN | Packet Number |
| PNC | Paging Network Controller |
| | |
| PNC-H | Home Paging Network Controller |
| PNC-H (DIV) | Divert AdC's Home PNC |
| PNC-H (FS) | Fixed Subscriber's Home PNC |
| PNC-I | Input Paging Network Controller |
| PNC-T | Transmitting Paging Network Controller |
| PR | Preamble |
| PSPDN | Packet Switched Public Data Network |
| PSTN | Public Switched Telephone Network |
| QOS | Quality of Service |
| RA | • |
| | Roaming Area |
| RF | Radio Frequency |
| RIC | Radio Identity Code |
| ROSE | Remote Operation Service Element |
| RSVD | Reserved bits for future definition |
| RTD | Reference Time Device |
| RTSE | Reliable Transfer Service Element |
| SA | Service Area |
| SDL | Specification and Description Language |
| SDU | Service Data Unit |
| SEF | Support Entity Function |
| SF | Subscriber Feature |
| SI | |
| | Subscriber Identification |
| SIC | Service Identification Code |
| SM | Subsequence Mask |
| SN | Service Number |
| SRA | Status Request Acknowledge |
| SS | Supplementary Service |
| SSI | Supplementary System Information |
| SSIF | Supplementary System Information Field |
| SSIT | Supplementary System Information Type |
| SSN | Subsequence Number |
| SYD | System Data |
| SYN | Synchronisation |
| TD | Transparent Data |
| | • |
| TEM | Transverse Electro Magnetic |
| TMN | Telecommunications Management Network |
| TN | Telecommunication Network |
| TNO | Text Number (number of selected text) |
| TPL | Transaction Packet Length |
| TRN | Transaction Reference Number |
| ТХ | Transmitter |
| UA | User Agent |
| UMI | Urgent Message Indicator |
| UTC | Universal Time Co-ordinated |
| UUI | User to User Information |
| VIF | Variable Information Field |
| V 11 | |

4 Structure of the ETS

This ERMES ETS consists of the following seven parts:

4.1 Part 1: General aspects

A general description of the system and a vocabulary of terms are given in this part.

4.2 Part 2: Service aspects

Part 2 specifies the services and facilities of the ERMES system, defines quality of service aspects and describes the receiver features.

4.3 Part 3: Network aspects

Part 3 describes the architecture of the system, the numbering, addressing and identification of the subscribers and the call processing. It specifies the methods that can be used to access the system, the internal interfaces between the various parts of the system as well as the interface between the PNCs. Finally the specifications of the PNC and the PAC are given.

4.4 Part 4: Air interface specification

All aspects of the radio subsystem are specified in Part 4 including the transmission protocol and its operation, modulation characteristics, channel coding, quasi-synchronous operation and receiver battery saving techniques.

4.5 Part 5: Receiver conformance specification

Part 5 specifies the performance requirements of the receivers together with the measurement methods for conformance testing.

4.6 Part 6: Base station conformance specification

The general structure and the functions of the BS are specified in Part 6 together with the technical characteristics of the transmitters.

4.7 Part 7: Operation and maintenance aspects

Part 7 specifies the network management and the operation and maintenance function of the system.

5 General description of the system

5.1 Introduction

This clause gives a general description of the ERMES system. It contains a definition and a summarised description of each functional element comprising the system, its function and associated performance objectives. The services and facilities that the system can offer to its users are also listed, as well as the general aspects of the radio subsystem and the operation and maintenance aspects of the system.

5.2 General objectives

5.2.1 Service related objectives

The service related objectives of the system are:

- to give the users all the basic services that the existing paging systems offer, as well as the transparent data service;
- to support a wide range of supplementary services and facilities which may be offered by the various operators according to their policy;

Page 18 Draft prETS 300 133-1: April 1996

- to support individual calls, group calls and radiodistribution services;
- to enable the mobile subscribers to use their receivers for international roaming.

5.2.2 Performance related objectives

The performance related objectives of the system are:

- to permit a high level of spectrum efficiency at a reasonable cost and be sufficiently flexible to allow each country to allocate spectrum for the service, according to its needs;
- to optimize the size and the power consumption of the receiver;
- to provide for the greatest possible compatibility with Integrated Services Digital Network (ISDN) and future standardised message handling services.

5.3 Services

Four basic services are supported by the ERMES system:

- tone only;
- numeric;
- alphanumeric;
- transparent data.

A wide range of supplementary services are also supported and can be summarised as follows:

- acknowledgements;
- services related to the destination of the call;
- services related to protection against loss of messages;
- three levels of priority;
- community of interest services;
- charging services;
- services related to the restriction of calls;
- bureau services etc.

Various methods to achieve a satisfactory level of security are also provided.

A wide range of receiver features is specified in this ETS. Some of them are optional and some essential. The essential features for each paging category define the basic version receiver which shall be fully compatible with all the operator networks.

The services, the facilities and the receiver features are described in ETS 300 133-2 [1].

5.4 System architecture, entities and functions

For the system to support the services and facilities described in the previous subclause, a series of functions are required. The description of the network functions, procedures, and the interworking between the different operator networks can be found in ETS 300 133-3 [2]. Functions are grouped into functional entities. A complete network is formed by a number of functional entities which are described in the following subclauses. The interconnection between these entities is described in subclause 5.4.6.

5.4.1 The receiver

The receiver is the physical equipment which enables a Mobile Subscriber (MS) to receive paging messages.

There are various types of receivers, according to the different paging services they are designed to provide:

- tone-only receivers which can receive tone-only messages;
- numeric receivers which can receive numeric messages in addition to tone-only messages;
- alphanumeric receivers which can receive alphanumeric messages in addition to tone-only and numeric messages;
- transparent data receivers which can receive transparent data messages. These receivers may also receive tone-only, numeric and alphanumeric messages.

All receivers shall conform with the radio interface described in ETS 300 133-4 [3]. The receiver conformance specification is given in ETS 300 133-5 [4].

5.4.2 The base station

The Base Station (BS) is the physical equipment which gives radio coverage to a specific geographical area called the base station area. The BS contains the equipment needed to receive paging messages and other necessary information from the paging area controller, to encode the messages and transmit them to the receivers through the air interface. The BS is also connected to the operation and maintenance centre via the Mediation Device (MD).

The conformance specification for the BS equipment is given in ETS 300 133-6 [5].

5.4.3 The paging area controller

The Paging Area Controller (PAC) is an intermediate entity between the Paging Network Controller (PNC) and the BS. It is connected to and controls several BSs, the BS areas of which together constitute a paging area.

The PAC function is split into two parts:

- the first part, the PAC, deals with the traffic control process. It receives paging messages from the PNC, organises the message queueing, puts them into batches and manages the priority of the messages. Finally it delivers the messages to the base stations under its control;
- the second part, the PAC-OS, deals with the operation and maintenance functions assigned to the PAC. It also acts as an MD for the BSs controlled by the PAC. The PAC specification is given in ETS 300 133-3 [2], clause 14.

5.4.4 The paging network controller

The PNC is the central call processing unit associated with each operator's network. The PNC is linked with all other ERMES operator networks through the I4 interface. The PNC is connected also with the access networks through the I5 and I6 interfaces from which it receives paging messages and delivers them to the PACs it controls.

The PNC is also connected through the PNC-OS with the operations and maintenance centre. The PNC can perform one or more of the three following roles:

- PNC-I (input) when it is accessed by a calling party;
- PNC-H (home) when holding the subscriber registration database for a particular subscriber and accepting for processing all calls referred to this subscriber;

Page 20 Draft prETS 300 133-1: April 1996

- PNC-T (transmit) when routing a particular paging message to the appropriate paging areas which are under its control.

The PNC specification is given in ETS 300 133-3 [2], clause 13.

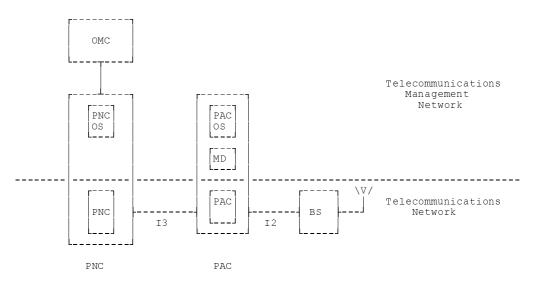
5.4.5 The operation and maintenance centre

The Operation and Maintenance Centre (OMC) is the functional entity through which the network operator can monitor and control the system. It is described in ETS 300 133-7 [6].

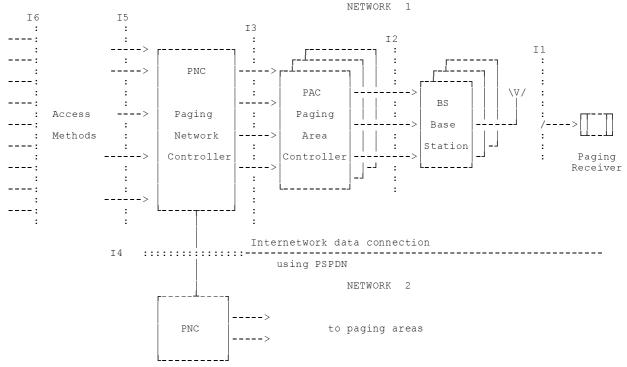
5.4.6 System architecture, interworking and interfaces

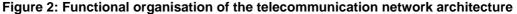
The operator network obtained with the functional entities described above is shown in figure 1. This network comprises two major components, the telecommunication network and the operation and maintenance network. The interconnection between the functional entities is also shown in figure 1. The internal interfaces (I3 and I2) that interconnect the functional entities are described in ETS 300 133-3 [2], clauses 11 and 12.

Figure 2 shows the functional organisation of the telecommunication network architecture. In this figure all telecommunication network interfaces (internal and external) are shown. The external interfaces needed to access the network and to interconnect it with other operator networks to satisfy the roaming requirements are specified in ETS 300 133-3 [2], clauses 8, 9 and 10. The I1 interface is specified in ETS 300 133-4 [3].









5.5 The radio subsystem

The operator network transmits the paging messages to the receivers through the radio subsystem. The messages are queued in the PAC. The BS adds the synchronisation and system identification information and arranges the paging data in a predefined format that can be recognised by the receivers. The address and message parts of the data are forward error correction coded with a shortened cyclic (30,18) code. The message part of the data is further error protected by code-word interleaving to a depth of 9 code-words. 4-PAM/FM modulation format is used on the radio air interface.

The radio subsystem can support frequency divided, time divided or time and frequency divided modes of operation. These implementations operate on 1 to 16 common channels in the frequency band 169,412 5 to 169,812 5 MHz, with channel spacing of 25 kHz. The centre frequency of the first channel is 169,425 MHz. The air interface specification is given in ETS 300 133-4 [3].

Page 22 Draft prETS 300 133-1: April 1996

Annex A (informative): ERMES references list

The references used throughout the ERMES ETS are given in this annex. Each part of this ETS includes a normative reference section which lists all the normative references pertinent to that part of the ETS.

ITU-T Recommendation E.163: "Numbering plan for the international telephone service".

ITU-T Recommendation E.212 (1988): "Identification plan for land mobile stations", annex A.

ITU-T Recommendation F.69: "The international telex service - Service and operational provisions of telex destination codes and telex network identification codes".

ITU-T Recommendation F.300: "Videotex service".

ITU-T Recommendation F.410: "Message handling services: The public message transfer service".

ITU-T Recommendation F.420: "Message handling services: The public interpersonal messaging service".

ITU-T Recommendation G.106: "Terms and definitions related to quality of service, availability and reliability".

ITU-T Recommendation M.20: "Maintenance philosophy for telecommunications networks".

ITU-T Recommendation M.21: "Maintenance philosophy for telecommunication services".

ITU-T Recommendation M.30 (1990): "Principles for a telecommunications management network".

ITU-T Recommendation M.36: "Principles for the maintenance of ISDNs".

ITU-T Recommendation M.60: "Maintenance terminology and definitions".

ITU-T Recommendation Q.795: "Operations Maintenance and Administration Part (OMAP)".

ITU-T Recommendation S.1: "International Telegraph Alphabet No. 2".

ITU-T Recommendation S.2: "Coding scheme using International Telegraph Alphabet No. 2 (ITA 2) to allow the transmission of capital and small letters".

ITU-T Recommendation X.21: "Interface between data terminal equipment (DTE) and data circuit-terminating equipment (DCE) for synchronous operation on public data networks".

ITU-T Recommendation X.25: "Interface between data terminal equipment (DTE) and data circuitterminating equipment (DCE) for terminals operating in the packet mode and connected to public data networks by dedicated circuit".

ITU-T Recommendation X.121: "International numbering plan for public data networks".

ITU-T Recommendation X.135: "Speed of service (delay and throughput) performance values for public data networks when providing international packet-switched services".

ITU-T Recommendation X.208: "Specification of abstract syntax notation one (ASN 1)".

ITU-T Recommendation X.209: "Specification of basic encoding rules for abstract syntax notation one (ASN 1)".

ITU-T Recommendation X.213: "Information technology - network service definition for open systems interconnection".

ITU-T Recommendation X.214: "Information technology - Open Systems Interconnection -Transport service definition".

ITU-T Recommendation X.215: "Information technology - Open Systems Interconnection - Session service definition".

ITU-T Recommendation X.216: "Information technology - Open Systems Interconnection - Presentation service definition".

ITU-T Recommendation X.217: "Information technology - Open Systems Interconnection - Service definition for the association control service element".

ITU-T Recommendation X.219: "Remote operations: model, notation and service definition".

ITU-T Recommendation X.223: "Use of X.25 to provide the OSI connection-mode network service for ITU-T applications".

ITU-T Recommendation X.224: "Protocol for providing the OSI connection-mode transport service".

ITU-T Recommendation X.225: "Information technology - Open Systems Interconnection - connection-oriented session protocol: Protocol specification".

ITU-T Recommendation X.226: "Information technology - Open Systems Interconnection - connection-oriented presentation protocol: Protocol specification".

ITU-T Recommendation X.227: "Information technology - Open Systems Interconnection - Connection-oriented protocol for the association control service element: Protocol specification".

ITU-T Recommendation X.229: "Remote operations: Protocol specification".

ITU-T Recommendation X.400: "Message handling services: Message handling system and service overview".

ITU-T Recommendation Z.100: "Specification and description language (SDL)".

CEPT Recommendation T/R 25-07, Annex 1: "Frequency coordination for the European radio message system (ERMES)".

CEPT Recommendation T/SF 31: "Services and facilities aspects of an Integrated Services Digital Network (ISDN)".

CEPT Recommendation T/SF 31-07: "Operational requirements of ISDN supplementary services".

ETS 300 133-1: "Radio Equipment and Systems (RES); European Radio Message System (ERMES); Part 1: General aspects".

ETS 300 133-2: "Radio Equipment and Systems (RES); European Radio Message System (ERMES); Part 2: Service aspects".

ETS 300 133-3: "Radio Equipment and Systems (RES); European Radio Message System (ERMES); Part 3: Network aspects".

ETS 300 133-4: "Radio Equipment and Systems (RES); European Radio Message System (ERMES); Part 4: Air interface specification".

ETS 300 133-5: "Radio Equipment and Systems (RES); European Radio Message System (ERMES); Part 5: Receiver conformance specification".

ETS 300 133-6: "Radio Equipment and Systems (RES); European Radio Message System (ERMES); Part 6: Base station conformance specification".

ETS 300 133-7: "Radio Equipment and Systems (RES); European Radio Message System (ERMES); Part 7: Operation and maintenance aspects".

Page 24 Draft prETS 300 133-1: April 1996

I-ETS 300 113: "Radio Equipment and Systems (RES); Land mobile service; Technical characteristics and test conditions for non-speech and combined analogue speech/non-speech equipment with an internal or external antenna connector, intended for the transmission of data".

ISO 1073 parts 1 & 2: "Alphanumeric character sets for optical recognition".

ISO 7776: "Information processing systems - Data communications - High-level data link control procedures - Description of the X.25 LAPB-compatible DTE data link procedures".

History

| Document history | | | |
|------------------|----------------|---------|--------------------------|
| July 1992 | First Edition | | |
| April 1996 | Public Enquiry | PE 105: | 1996-04-08 to 1996-08-30 |
| | | | |
| | | | |
| | | | |