ETSI GS MEC 015 V2.1.1 (2020-06)



Multi-Access Edge Computing (MEC); Traffic Management APIs

Disclaimer

The present document has been produced and approved by the Multi-access Edge Computing (MEC) ETSI Industry Specification Group (ISG) and represents the views of those members who participated in this ISG. It does not necessarily represent the views of the entire ETSI membership.

Reference

RGS/MEC-0015v211TrafMngtAPIs

2

Keywords API, management, MEC, QoS, traffic

ETSI

650 Route des Lucioles F-06921 Sophia Antipolis Cedex - FRANCE

Tel.: +33 4 92 94 42 00 Fax: +33 4 93 65 47 16

Siret N° 348 623 562 00017 - NAF 742 C Association à but non lucratif enregistrée à la Sous-Préfecture de Grasse (06) N° 7803/88

Important notice

The present document can be downloaded from: <u>http://www.etsi.org/standards-search</u>

The present document may be made available in electronic versions and/or in print. The content of any electronic and/or print versions of the present document shall not be modified without the prior written authorization of ETSI. In case of any existing or perceived difference in contents between such versions and/or in print, the prevailing version of an ETSI deliverable is the one made publicly available in PDF format at www.etsi.org/deliver.

Users of the present document should be aware that the document may be subject to revision or change of status. Information on the current status of this and other ETSI documents is available at <u>https://portal.etsi.org/TB/ETSIDeliverableStatus.aspx</u>

If you find errors in the present document, please send your comment to one of the following services: https://portal.etsi.org/People/CommiteeSupportStaff.aspx

Copyright Notification

No part may be reproduced or utilized in any form or by any means, electronic or mechanical, including photocopying and microfilm except as authorized by written permission of ETSI. The content of the PDF version shall not be modified without the written authorization of ETSI.

The copyright and the foregoing restriction extend to reproduction in all media.

© ETSI 2020. All rights reserved.

DECT[™], PLUGTESTS[™], UMTS[™] and the ETSI logo are trademarks of ETSI registered for the benefit of its Members.
 3GPP[™] and LTE[™] are trademarks of ETSI registered for the benefit of its Members and of the 3GPP Organizational Partners.
 oneM2M[™] logo is a trademark of ETSI registered for the benefit of its Members and of the oneM2M Partners.
 GSM[®] and the GSM logo are trademarks registered and owned by the GSM Association.

Contents

Intelle	ectual Property Rights	5
Forew	ord	5
Moda	l verbs terminology	5
1	Scope	6
2 2.1 2.2	References	6
3 3.1 3.2 3.3	Definition of terms, symbols and abbreviations Terms Symbols Abbreviations	7 7 7
4	Void	8
5	Overview	8
6 6.1 6.2 6.2.1	Description of the service (informative) Introduction Sequence diagrams	8 9
6.2.2 6.2.3	Register to Bandwidth Management Service Unregister from Bandwidth Management Service	
6.2.3 6.2.4 6.2.5	Update requested bandwidth requirements on BWM Service	10
6.2.6	Get MTS service Info from the MTS Service	11
6.2.7 6.2.8	Register to the MTS service Unregister from the MTS service	
6.2.9	Update requested requirements on the MTS service	
6.2.10	Get configured MTS session from the MTS service	13
7	Data Model	
7.1	Introduction	
7.2 7.2.1	Resource data types Introduction	
7.2.2	Type: BwInfo	
7.2.3	Type: BwInfoDeltas	
7.2.4	Type: MtsCapabilityInfo	
7.2.5	Type: MtsSessionInfo	17
8	BWM API definition	
8.1	Introduction	
8.2	Global definitions and resource structure	
8.3 8.3.1	Resource: individual bandwidthAllocation Description	
8.3.1	Resource definition	
8.3.3	Resource Methods	
8.3.3.1	GET	19
8.3.3.2		
8.3.3.3		
8.3.3.4		
8.3.3.5 8.4	DELETE Resource: a list of bandwidthAllocations	
o.4 8.4.1	Description	
8.4.2	Resource definition	
8.4.3	Resource Methods	
8.4.3.1		
8.4.3.2	PUT	23

8.4.3.3	РАТСН	
8.4.3.4	POST	
8.4.3.5	DELETE	
9	MTS API definition	24
9.1	Introduction	
9.2	Global definitions and resource structure	
9.3	Resource: MTS information	
9.3.1	Description	
9.3.2	Resource definition	
9.3.3	Resource Methods	
9.3.3.1	GET	
9.4	Resource: individual MTS session	
9.4.1	Description	
9.4.2	Resource definition	
9.4.3	Resource Methods	
9.4.3.1	GET	
9.4.3.2	PUT	
9.4.3.3	DELETE	
9.5	Resource: a list of MTS sessions	
9.5.1	Description	
9.5.2	Resource definition	
9.5.3	Resource Methods	
9.5.3.1	GET	
9.5.3.2	POST	
Annex	x A (informative): Complementary material for API utilization	32
Histor	у	

Intellectual Property Rights

Essential patents

IPRs essential or potentially essential to normative deliverables may have been declared to ETSI. The information pertaining to these essential IPRs, if any, is publicly available for **ETSI members and non-members**, and can be found in ETSI SR 000 314: "Intellectual Property Rights (IPRs); Essential, or potentially Essential, IPRs notified to ETSI in respect of ETSI standards", which is available from the ETSI Secretariat. Latest updates are available on the ETSI Web server (https://ipr.etsi.org/).

Pursuant to the ETSI IPR Policy, no investigation, including IPR searches, has been carried out by ETSI. No guarantee can be given as to the existence of other IPRs not referenced in ETSI SR 000 314 (or the updates on the ETSI Web server) which are, or may be, or may become, essential to the present document.

Trademarks

The present document may include trademarks and/or tradenames which are asserted and/or registered by their owners. ETSI claims no ownership of these except for any which are indicated as being the property of ETSI, and conveys no right to use or reproduce any trademark and/or tradename. Mention of those trademarks in the present document does not constitute an endorsement by ETSI of products, services or organizations associated with those trademarks.

Foreword

This Group Specification (GS) has been produced by ETSI Industry Specification Group (ISG) Multi-access Edge Computing (MEC).

Modal verbs terminology

In the present document "shall", "shall not", "should", "should not", "may", "need not", "will", "will not", "can" and "cannot" are to be interpreted as described in clause 3.2 of the ETSI Drafting Rules (Verbal forms for the expression of provisions).

"must" and "must not" are NOT allowed in ETSI deliverables except when used in direct citation.

1 Scope

The present document focuses on the Traffic Management multi-access edge service. It describes the related application policy information including authorization and access control, information flows, required information and service aggregation patterns. The present document specifies the necessary API with the data model and data format.

2 References

2.1 Normative references

References are either specific (identified by date of publication and/or edition number or version number) or non-specific. For specific references, only the cited version applies. For non-specific references, the latest version of the referenced document (including any amendments) applies.

Referenced documents which are not found to be publicly available in the expected location might be found at <u>https://docbox.etsi.org/Reference</u>.

NOTE: While any hyperlinks included in this clause were valid at the time of publication, ETSI cannot guarantee their long term validity.

The following referenced documents are necessary for the application of the present document.

[1]	ETSI GS MEC 001: "Multi-access Edge Computing (MEC); Terminology".
[2]	IETF RFC 2818: "HTTP Over TLS".
NOTE:	Available at https://tools.ietf.org/html/rfc2818.
[3]	IETF RFC 5246: "The Transport Layer Security (TLS) Protocol Version 1.2".
NOTE:	Available at <u>https://tools.ietf.org/html/rfc5246</u> .
[4]	IETF RFC 6749: "The OAuth 2.0 Authorization Framework".
NOTE:	Available at <u>https://tools.ietf.org/html/rfc6749</u> .
[5]	IETF RFC 6750: "The OAuth 2.0 Authorization Framework: Bearer Token Usage".
NOTE:	Available at <u>https://tools.ietf.org/html/rfc6750</u> .
[6]	ETSI GS MEC 009: "Multi-access Edge Computing (MEC); General principles for MEC Service APIs".
[7]	IETF RFC 7396: "JSON Merge Patch".
NOTE:	Available at https://tools.ietf.org/html/rfc7396.
[8]	IEEE 802.11 TM : "802.11-2016 - IEEE Standard for Information technology-Telecommunications and information exchange between systems Local and metropolitan area networks-Specific requirements - Part 11: Wireless LAN Medium Access Control (MAC) and Physical Layer (PHY) Specifications".

2.2 Informative references

References are either specific (identified by date of publication and/or edition number or version number) or non-specific. For specific references, only the cited version applies. For non-specific references, the latest version of the referenced document (including any amendments) applies.

NOTE: While any hyperlinks included in this clause were valid at the time of publication, ETSI cannot guarantee their long term validity.

The following referenced documents are not necessary for the application of the present document but they assist the user with regard to a particular subject area.

- [i.1] ETSI GS MEC 002: "Mobile Edge Computing (MEC); Technical Requirements".
- [i.2] OpenAPITM Specification.
- NOTE 1: Available at https://github.com/OAI/OpenAPI-Specification.
- NOTE 2: OpenAPI Specification and OpenAPI Initiative and their respective logos, are trademarks of the Linux Foundation.

3 Definition of terms, symbols and abbreviations

3.1 Terms

For the purposes of the present document, the terms given in ETSI GS MEC 001 [1] apply.

3.2 Symbols

Void.

3.3 Abbreviations

For the purposes of the present document, the abbreviations given in ETSI GS MEC 001 [1] and the following apply:

API	Application Programming Interface
BW	BandWidth
BWM	BandWidth Management
BWMS	BandWidth Management Service
CDN	Content Delivery Network
DSCP	Differentiated Services Code Point
HTTP	Hypertext Transfer Protocol
HTTPS	Hypertext Transfer Protocol Secure
IETF	Internet Engineering Task Force
JSON	Javascript Object Notation
MEC	Multi-access Edge Computing
MTS	Multi-access Traffic Steering
NR	New Radio
OAI	Open API Initiative
RAN	Radio Access Network
REST	REpresentational State Transfer
RFC	REquest For Comments
RTT	Round Trip Time
TLS	Transport Layer Security
ТМ	Traffic Management
TMS	Traffic Management Service
URI	Uniform Resource Indicator
UTC	Coordinated Universal Time
UTRA	Universal Terrestrial Radio Access
WLAN	Wireless Local Area Network

4 Void

5 Overview

The present document specifies the Traffic Management (TM) APIs to support the requirements defined for Multi-Access Edge Computing in ETSI GS MEC 002 [i.1]. There are two TM services: BandWidth Management (BWM) service and Multi-access Traffic Steering (MTS) service. Clause 6 introduces how TM services can be used by the multi-access edge applications and by the multi-access edge platform. It describes the information flows used for TM services.

The information that can be exchanged over the TM APIs is described in clause 7 which provides detailed description on all information elements that are used for TM services.

Clause 8 and 9 describe the actual TM APIs (BWM API and MTS API) providing detailed information how information elements are mapped into a RESTful API design.

Figure 5-1 illustrates the mission of the TM services, which may optionally run as part of the platform or as an application. Different applications, whether managing a single instance or several sessions (for example CDN), may request specific Bandwidth Management (BWM) or/and Multi-access Traffic Steering (MTS) requirements for the whole application instance or different requirements per session. The TM services can aggregate all the requests and act in a manner that will help optimize the BW usage and improve Quality of user Experience for applications.

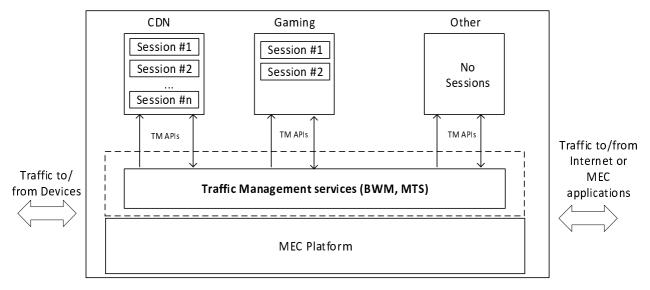


Figure 5-1: Traffic Management services description

6 Description of the service (informative)

6.1 Introduction

Different MEC applications running in parallel on the same MEC host may require specific static/dynamic up/down bandwidth resources, including bandwidth size and bandwidth priority. In some cases different sessions running in parallel on the same application may each have specific bandwidth requirements. In addition, sessions driven by applications running from closer to end user (shorter RTT) may receive unfair advantage over session driven by application running from distant locations (outside the RAN). To resolve potential resource conflicts between such competing applications, the following optional traffic management services may be used:

- BandWidth Management (BWM) service; and
- Multi-access Traffic Steering (MTS) service.

The BWM service is for allocating/adjusting bandwidth resources, including bandwidth size and bandwidth priority, for MEC applications, and allows MEC applications to provide bandwidth requirements.

The MTS service is for seamlessly steering/splitting/duplicating application data traffic across multiple access network connections. The MTS allows:

- 1) MEC applications to get informed of various MTS capabilities and multi-access network connection info.
- 2) MEC applications to provide requirements, e.g. delay, throughput, loss, for influencing traffic management operations.

The specific session or MEC application will be identified using a set of filters within the resource request.

6.2 Sequence diagrams

6.2.1 General

The following clauses describe how multi-access edge applications can use TMS to update/receive Bandwidth Management (BWM) or/and Multi-access Traffic Steering (MTS) information to/from the MEC platform. The sequence diagrams that are relevant for TMS are presented.

The TM APIs enable the MEC applications to register or unregister for specific bandwidth allocation or/and multiaccess traffic steering requirement. The "Registration" flow is used to create a bandwidthAllocation as shown in clause 6.2.2 or a mtsSession as shown in clause 6.2.7. It is operated on per-allocation/session basis, and can be used multiple times by the application to create multiple bandwidthAllocations or mtsSessions. The "Unregistration" flow is used to delete a bandwidthAllocation as shown in clause 6.2.3 or a mtsSession as shown in clause 6.2.8.

The present document of TM APIs contains the HTTP protocol bindings for traffic management functionality using the REST architectural style.

6.2.2 Register to Bandwidth Management Service

Figure 6.2.2-1 shows a scenario where a MEC Application instance registers to BWMS.

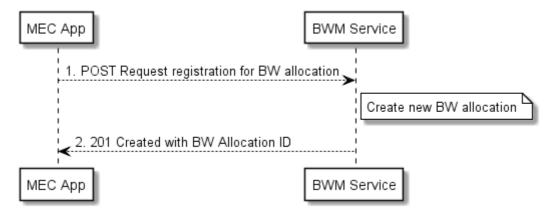


Figure 6.2.2-1: Flow of MEC Application registration to BWMS

MEC Application instance registration to BWMS, as illustrated in figure 6.2.2-1, consists of the following steps:

- 1) MEC application instance sends a request to register to the BWMS with the requested bandwidth requirements (bandwidth size/priority).
- 2) BWMS responds with a registration and initialization approval.

6.2.3 Unregister from Bandwidth Management Service

Figure 6.2.3-1 shows a scenario where a MEC Application Instance unregisters from BWMS.

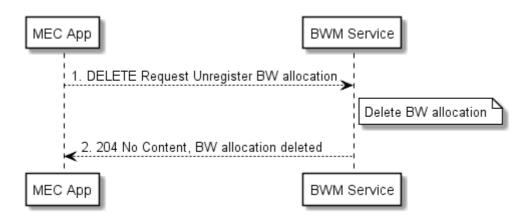


Figure 6.2.3-1: Flow of MEC Application unregistering BW allocation from BWMS

MEC Application Instance unregistering from BWMS, as illustrated in figure 6.2.3-1, consists of the following steps:

- 1) MEC Application instance sends an unregister request to BWMS.
- 2) BWMS responds with an unregistration approval.

6.2.4 Update requested bandwidth requirements on BWM Service

Figure 6.2.4-1 shows a scenario where a MEC Application instance updates its requested bandwidth requirements on the BWMS.

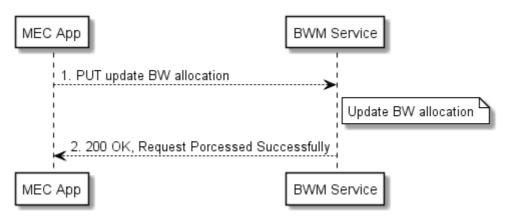


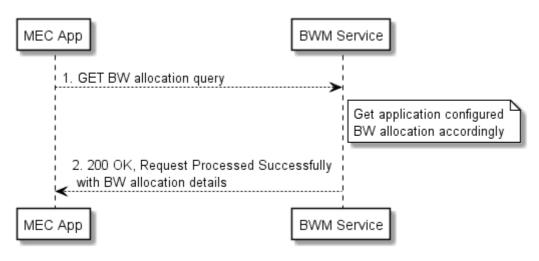
Figure 6.2.4-1: Flow of MEC application updating its requested bandwidth requirements on BWMS

MEC application instance updating its requested bandwidth requirements on BWMS, as illustrated in figure 6.2.4-1, consists of the following steps:

- 1) MEC Application instance sends a request to update a specific bandwidth allocation on the BWMS.
- 2) BWMS responds with an update approval.

6.2.5 Get configured bandwidth allocation from BWM Service

Figure 6.2.5-1 shows a scenario where a MEC Application instance gets its configured bandwidth allocation from the BWMS.



11

Figure 6.2.5-1: Flow of MEC Application getting its configured bandwidth allocation from BWMS

MEC Application instance gets its configured bandwidth from BWMS, as illustrated in figure 6.2.5-1, consists of the following steps:

- 1) MEC Application instance sends a request to get its configured bandwidth allocation on the BWMS.
- 2) BWMS responds with the BW allocation details.

6.2.6 Get MTS service Info from the MTS Service

Figure 6.2.6-1 shows a scenario where a MEC Application instance gets the available MTS service information from the MTS service.

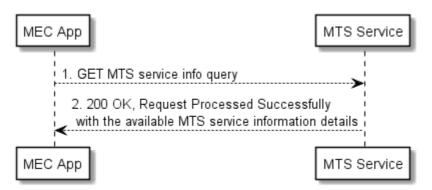


Figure 6.2.6-1: Flow of MEC Application getting the MTS service info

MEC Application instance gets the available MTS service info from the MTS service, as illustrated in figure 6.2.6-1, consists of the following steps:

- 1) MEC Application instance sends a request to get the available MTS service information.
- 2) The MTS service responds with the available MTS service information details.

6.2.7 Register to the MTS service

Figure 6.2.7-1 shows a scenario where a MEC Application instance registers to the MTS service.

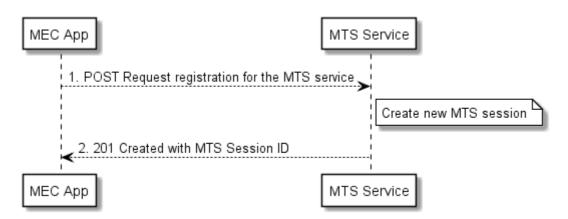


Figure 6.2.7-1: Flow of MEC Application registration to the MTS service

MEC Application instance registration to the MTS service, as illustrated in figure 6.2.7-1, consists of the following steps:

- 1) MEC Application instance sends a request to register to the MTS service with the requested requirements.
- 2) The MTS service responds with a registration and initialization approval.

6.2.8 Unregister from the MTS service

Figure 6.2.8-1 shows a scenario where a MEC Application instance unregisters from the MTS service.

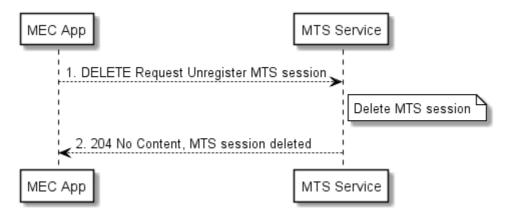


Figure 6.2.8-1: Flow of MEC Application unregistering MTS session from the MTS service

MEC Application instance unregistering from the MTS service, as illustrated in figure 6.2.8-1, consists of the following steps:

- 1) MEC Application instance sends an unregister request to the MTS service.
- 2) MTS responds with an unregistration approval.

6.2.9 Update requested requirements on the MTS service

Figure 6.2.9-1 shows a scenario where a MEC Application instance updates its requested requirements on the MTS service.

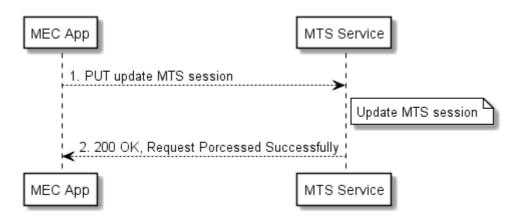


Figure 6.2.9-1: Flow of MEC application updating its requested requirements on the MTS service

MEC Application instance updating its requested requirements on the MTS service, as illustrated in figure 6.2.9-1, consists of the following steps:

- 1) MEC Application instance sends a request to update a specific MTS session on the MTS service.
- 2) The MTS service responds with an update approval.

6.2.10 Get configured MTS session from the MTS service

Figure 6.2.10-1 shows a scenario where a MEC Application instance gets its configured MTS session from the MTS service.

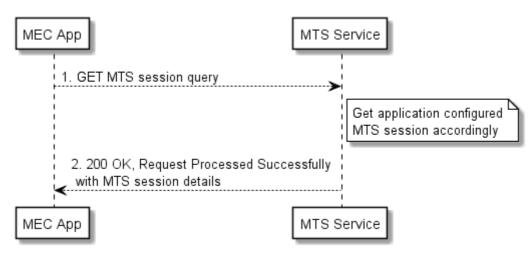


Figure 6.2.10-1: Flow of MEC Application getting its configured MTS session info from the MTS service

MEC Application instance gets its configured MTS session information from the MTS service, as illustrated in figure 6.2.10-1, consists of the following steps:

- 1) MEC Application instance sends a request to get its configured MTS session information on the MTS service.
- 2) The MTS service responds with the MTS session details.

7 Data Model

7.1 Introduction

The following clauses provide the description of the Data Model.

7.2 Resource data types

7.2.1 Introduction

This clause defines data structures to be used in resource representations.

7.2.2 Type: BwInfo

Element	Туре	Cardinality	Description
timeStamp	Structure (inlined)	01	Time stamp to indicate when the corresponding
			information elements are sent
>seconds	Uint32	1	The seconds part of the Time. Time is defined as
			Unix-time since January 1, 1970, 00:00:00 UTC
>nanoSeconds	Uint32	1	The nanoseconds part of the Time. Time is defined as
			Unix-time since January 1, 1970, 00:00:00 UTC
appInsId	String	1	Application instance identifier
requestType	Enum (inlined)	1	Numeric value (0 - 255) corresponding to specific type of
			consumer as following:
			0 = APPLICATION_SPECIFIC_BW_ALLOCATION
			1 = SESSION_SPECIFIC_BW_ALLOCATION
sessionFilter	Structure (inlined)	0N	Session filtering criteria, applicable when requestType is
			set as SESSION_SPECIFIC_BW_ALLOCATION. Any
			filtering criteria shall define a single session only. In case
			multiple sessions match sessionFilter the request shall
			be rejected
>sourcelp	String	01	Source address identity of session (including range)
>sourcePort	String	0N	Source port identity of session
>dstAddress	String	01	Destination address identity of session (including range)
>dstPort	String	0N	Destination port identity of session
>protocol	String	01	Protocol number
fixedBWPriority	Enum	01	Indicates the allocation priority when dealing with several
			applications or sessions in parallel. Values are not
			defined in the present document
fixedAllocation	String	1	Size of requested fixed BW allocation in [bps]
allocationDirection	String	1	The direction of the requested BW allocation:
	_		00 = Downlink (towards the UE)
			01 = Uplink (towards the application/session)
			10 = Symmetrical

Table 7.2.2-1: Elements of BwInfo

7.2.3 Type: BwInfoDeltas

Conform to JSON merge patch format and processing rules specified IETF RFC 7396 [7], this type represents the attributes whose value are allowed to be updated with HTTP PATCH method in content format JSON. It shall follow the indications provided in table 7.2.3-1.

Indicates the allocation priority when dealing with several

applications or sessions in parallel. Values are not

Size of requested fixed BW allocation in [bps]

The direction of the requested BW allocation:

01 = Uplink (towards the application/session)

defined in the present document

00 = Downlink (towards the UE)

10 = Symmetrical

Attribute name	Data type	Cardinality	Description			
appInsId	String	1	Application instance identifier			
requestType	Enum (inlined)	1	Numeric value (0 - 255) corresponding to specific type of consumer as following: 0 = APPLICATION_SPECIFIC_BW_ALLOCATION 1 = SESSION_SPECIFIC_BW_ALLOCATION			
sessionFilter	Structure (inlined)	0N	Session filtering criteria, applicable when requestType is set as SESSION_SPECIFIC_BW_ALLOCATION. Any filtering criteria shall define a single session only. In case multiple sessions match sessionFilter the request shall be rejected			
>sourcelp	String	01	Source address identity of session (including range)			
>sourcePort	String	0N	Source port identity of session			
>dstAddress	String	01	Destination address identity of session (including range)			
>dstPort	String	0N	Destination port identity of session			
>protocol	String	01	Protocol number			

0..1

0..1

0..1

fixedBWPriority

fixedAllocation

allocationDirection

Enum (inlined)

String

String

Table 7.2.3-1: Elements of BwInfoDeltas

7.2.4 Type: MtsCapabilityInfo

Attribute name	Data type	Cardinality	Description
timeStamp	Structure (inlined)	01	Time stamp to indicate when the corresponding
	11:	4	information elements are sent
>seconds	Uint32	1	Time in seconds in Unix-time since January 1, 1970, 00:00:00 UTC
>nanoSeconds	Uint32	1	Time in nanoseconds in Unix-time since January 1, 1970, 00:00:00 UTC
mtsAccessInfo	Structure (inlined)	1N	The information on access network connection as defined below
>accessId	Uint32	1	Unique identifier for the access network connection
>accessType	Uint32	1	Numeric value (0-255) corresponding to specific type of access network as following: 0 = Unknown 1 = Any IEEE802.11-based WLAN technology 2 = Any 3GPP-based Cellular technology 3 = Any Fixed Access 11 = IEEE802.11 a/b/g WLAN 12 = IEEE 802.11 a/b/g/n WLAN 13 = IEEE 802.11 a/b/g/n/ac WLAN 14 = IEEE 802.11 a/b/g/n/ac/ax WLAN (Wi-Fi 6) 15 = IEEE 802.11 b/g/n WLAN 31 = 3GPP GERAN/UTRA (2G/3G) 32 = 3GPP E-UTRA (4G/LTE) 33 = 3GPP NR (5G)
>metered Uint32 1 Numeric value (0-255) corresp		Numeric value (0-255) corresponding to the following: 0: the connection is not metered (see note) 1: the connection is metered	
mtsMode	Uint32	1N	Numeric value corresponding to a specific MTS operation supported by the TMS 0 = low cost, i.e. using the unmetered access network connection whenever it is available 1 = low latency, i.e. using the access network connection with lower latency 2 = high throughput, i.e. using the access network connection with higher throughput, or/and multiple access network connection simultaneously if supported 3 = redundancy, i.e. sending duplicated (redundancy) packets over multiple access network connections for high-reliability and low-latency applications 4 = QoS, i.e. performing MTS based on the specific QoS requirements from the app
			tion that has a maximum data usage in a specific period, hay get billed extra charges if they go over the allotted

Table 7.2.4-1: Attributes of the MtsCapabilityInfo

7.2.5 Type: MtsSessionInfo

Element	Туре	Cardinalit y	Description		
timeStamp	Structure (inlined)	01	Time stamp to indicate when the corresponding information elements are sent		
>seconds	Uint32	1	The seconds part of the Time. Time is defined as Unix-time since January 1, 1970, 00:00:00 UTC		
>nanoSeconds	Uint32	1	The nanoseconds part of the Time. Time is defined as Unix-time since January 1, 1970, 00:00:00 UTC		
appInsId	String	1	Application instance identifier		
requestType	Enum (inlined)	1	Numeric value (0 - 255) corresponding to specific type of consumer as following: 0 = APPLICATION_SPECIFIC_MTS_SESSION 1 = FLOW_SPECIFIC_MTS_SESSION		
flowFilter	Structure (inlined)	1N	Traffic flow filtering criteria, applicable only if when requestType is set as FLOW_SPECIFIC_MTS_SESSION. Any filtering criteria shall define a single session only. In case multiple sessions match flowFilter the request shall be rejected. If the flowFilter field is included, at least one of its subfields shall be included. Any flowFilter subfield that is not included shall be ignored in traffic flow filtering		
>sourcelp	String	01	Source address identity of session (including range)		
>sourcePort	Uint32	0N	Source port identity of session		
>dstlp	String	01	Destination address identity of session (including range)		
>dstPort	Uint32	0N	Destination port identity of session		
>protocol	Uint32	01	Protocol number		
>dscp	Uint32	01	DSCP in the IPv4 header or Traffic Class in the IPv6 header		
>flowlabel	Uint32	01	Flow Label in the IPv6 header, applicable only if the flow is IPv6		
qosD	Structure	1	QoS requirement description of the MTS session, applicable only if mtsMode = 4 (QoS). If the qosD field is included, at least one of its subfields shall be included. Any qosD subfield that is not included shall be ignored in Multi-access Traffic Steering (MTS)		
>minTpt	Unit32	01	minimal throughput in [kbps]		
>maxLatency	Unit32	01	tolerable (one-way) delay in [10 nanoseconds]		
>maxLoss	Unit32	01	tolerable packet loss rate in [1/10 ^x]		
>maxJitter	Unit32	01	tolerable jitter in [10 nanoseconds]		
>priority	Unit32	01	numeric value (0 - 255) corresponding to the traffic priority 0: low; 1: medium; 2: high; 3: critical		
mtsMode	Uint32	1	Numeric value (0 - 255) corresponding to a specific MTS mode of the MTS session: 0 = low cost, i.e. using the unmetered access network connection whenever it is available 1 = low latency, i.e. using the access network connection with lower latency 2 = high throughput, i.e. using the access network connection with higher throughput, or multiple access network connection simultaneously 3 = redundancy, i.e. sending duplicated (redundancy) packets over multiple access network connections for high-reliability and low-latency applications 4 = QoS, i.e. performing MTS based on the QoS requirement (qosD)		
trafficDirection	String	1	The direction of the requested MTS session: 00 = Downlink (towards the UE) 01 = Uplink (towards the application/session) 10 = Symmetrical (see note)		
are use and po used fo	ed for source addre rt, respectively. Fo	ess and port, re r the uplink dire	cal flow, "sourcelp" and "sourcePort" in the "flowFilter" structure spectively; "dstlp" and "dstPort" are used for destination address ection of a symmetrical flow, "sourcelp" and "sourcePort" are espectively; "dstlp" and "dstPort" are used for source address and		

Table 7.2.5-1: Elements of MtsSessionInfo

8 BWM API definition

8.1 Introduction

This clause defines the resources and operations of the Bandwidth Management API (BWM API).

8.2 Global definitions and resource structure

All resource URIs of this API shall have the following root:

{apiRoot}/bwm/v1/

The "apiRoot" is discovered using the service registry. The API shall support HTTP over TLS (also known as HTTPS [2]) (see IETF RFC 2818 [2]). TLS version 1.2 as defined by IETF RFC 5246 [3] shall be supported. HTTP is not recommended. All resource URIs in the clauses below are defined relative to the above root URI.

18

The content format of JSON shall be supported.

The JSON format is signalled by the content type "application/json".

This API shall require the use of the OAuth 2.0 client credentials grant type according to IETF RFC 6749 [4] with bearer tokens according to IETF RFC 6750 [5]. See clause 6.16 of ETSI GS MEC 009 [6] for more information. How the token endpoint and client credentials are provisioned into the mobile edge applications is out of scope of the present document.

This API supports additional application-related error information to be provided in the HTTP response when an error occurs. See clause 6.15 of ETSI GS MEC 009 [6] for more information.

Figure 8.2-1 illustrates the resource URI structure of this API.

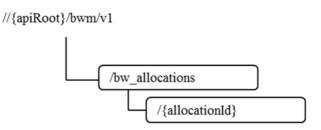


Figure 8.2-1: Resource URI structure of the BWM API

Table 8.2-1 provides an overview of the resources defined by the present document, and the applicable HTTP methods.

Table 8.2-1: HTTP methods overview

Resource name	Resource URI	HTTP method	Meaning
A list of	/bw_allocations	GET	Retrieve information about a list of
bandwithAllocation			bandwidthAllocation resources
		POST	Create a bandwidthAllocation resource
Individual bandwithAllocation	/bw_allocations/{alloca tionId}	GET	Retrieve information about a specific bandwidthAllocation
		PUT	Update the information about a specific bandwidthAllocation
		PATCH	Modify the information about a specific existing bandwidthAllocation by sending updates on the data structure
		DELETE	Remove a specific bandwidthAllocation

8.3 Resource: individual bandwidthAllocation

8.3.1 Description

This resource is used to represent a bandwidth allocation instance, which follows the resource data type of "BwInfo" as specified in clause 7.2.2.

8.3.2 Resource definition

Resource URI: {apiRoot}/bwm/v1/bw_allocations/{allocationId}

Resource URI Variables for this resource are defined in table 8.3.2-1.

Table 8.3.2-1: Resource URI Variables for resource "individual bandwidthAllocation"

Name	Definition	
apiRoot See clause 8.2		
allocationId Represents a bandwidth allocation instance		

8.3.3 Resource Methods

8.3.3.1 GET

This method retrieves information about a bandwidthAllocation resource. This method is typically used in "Get configured bandwidth allocation from Bandwidth Management Service" procedure as described in clause 6.2.5.

This method shall comply with the URI query parameters, request and response data structures, and response codes, as specified in tables 8.3.3.1-1 and 8.3.3.1-2.

Table 8.3.3.1-1: URI query parameters supported by the GET method on this resource

Name	Data type	Cardinality	Remarks
n/a			

Table 8.3.3.1-2: Data structures supported by the GET request/response on this resource

Request	Data type	Cardinality	Remarks			
body	n/a					
	Data type	Cardinality	Response codes	Remarks		
	ProblemDetails 01 400	200 OK	It is used to indicate nonspecific success. The response body contains a representation of the resource.			
		400 Bad Request	It is used to indicate that incorrect parameters were passed to the request.			
Response				In the returned ProblemDetails structure, the "detail" attribute should convey more information about the error.		
body	ProblemDetails	01	404 Not Found	It is used when a client provided a URI that cannot be mapped to a valid resource URI.		
	ProblemDetails 1 403 Forbidden		In the returned ProblemDetails structure, the "detail" attribute should convey more information about the error.			
		403 Forbidden	The operation is not allowed given the current status of the resource. More information shall be provided in the "detail" attribute of the "ProblemDetails" structure.			

This method updates the information about a bandwidthAllocation resource. As specified in ETSI GS MEC 009 [6], the PUT HTTP method has "replace" semantics.

PUT method is typically used in "Update requested bandwidth requirements on Bandwidth Management Service" procedure as described in clause 6.2.4.

PUT HTTP method shall comply with the URI query parameters, request and response data structures, and response codes, as specified in tables 8.3.3.2-1 and 8.3.3.2-2.

Table 8.3.3.2-1: URI quer	parameters supported b	y the PUT method on this resource

Name	Data type	Cardinality	Remarks
n/a			

Table 8.3.3.2-2: Data structures supported by the PUT request/response on this resource

Request	Data type	Cardinality		Remarks
body	BwInfo	1	BwInfo with update request.	ed information is included as entity body of the
	Data type	Cardinality	Response codes	Remarks
	BwInfo	1	200 OK	Upon success, a response body containing data type describing the updated BwInfo is returned.
	ProblemDetails	01	400 Bad Request	It is used to indicate that incorrect parameters were passed to the request.
				In the returned ProblemDetails structure, the "detail" attribute should convey more information about the error.
	ProblemDetails	01	404 Not Found	It is used when a client provided a URI that cannot be mapped to a valid resource URI.
Response body				In the returned ProblemDetails structure, the "detail" attribute should convey more information about the error.
	ProblemDetails	1	403 Forbidden	The operation is not allowed given the current status of the resource. More information shall be provided in the "detail" attribute of the "ProblemDetails" structure.
	ProblemDetails	01	412 Precondition Failed	It is used when a condition has failed during conditional requests, e.g. when using ETags to avoid write conflicts.
				In the returned ProblemDetails structure, the "detail" attribute should convey more information about the error.

8.3.3.3 PATCH

This method updates the information about a bandwidthAllocation resource. As specified in ETSI GS MEC 009 [6], the PATCH HTTP method updates a resource on top of the existing resource state by just including the changes ("deltas") in the request body.

PATCH method is used in "Update requested bandwidth requirements on Bandwidth Management Service" procedure.

PATCH HTTP method shall comply with the URI query parameters, request and response data structures, and response codes, as specified in tables 8.3.3.3-1 and 8.3.3.3-2.

Table 8.3.3.3-1: URI query parameters supported by the PATCH method on this resource

Name	Data type	Cardinality	Remarks
n/a			

Table 8.3.3.3-2: Data structures supported by the PATCH request/response on this resource

Request	Data type	Cardinality		Remarks	
body	BwInfoDeltas	1	Description of the changes to instruct the server how to modify the		
			resource repr		
	Data type	Cardinality	Response	Remarks	
			Codes		
	BwInfo	1	200 OK	Upon success, a response body containing data type describing the updated BwInfo is returned.	
	ProblemDetails	01	400 Bad	It is used to indicate that incorrect parameters were	
			Request	passed to the request.	
				In the returned ProblemDetails structure, the "detail" attribute should convey more information about the	
				error.	
	ProblemDetails	01	404 Not	It is used when a client provided a URI that cannot	
			Found	be mapped to a valid resource URI.	
Response				In the returned ProblemDetails structure, the "detail"	
body				attribute should convey more information about the error.	
	ProblemDetails	1	403	The operation is not allowed given the current	
			Forbidden	status of the resource, or the client is not authorized to perform it.	
				More information shall be provided in the "details" attribute of the "ProblemDetails" structure.	
	ProblemDetails	01	412	It is used when a condition has failed during	
		•	Precondition	conditional requests, e.g. when using ETags to	
			Failed	avoid write conflicts.	
				In the returned ProblemDetails structure, the "detail"	
				attribute should convey more information about the error.	

8.3.3.4 POST

Not supported.

8.3.3.5 DELETE

DELETE method is typically used in "Unregister from Bandwidth Management Service" procedure as described in clause 6.2.3.

DELETE HTTP method shall comply with the URI query parameters, request and response data structures, and response codes, as specified in tables 8.3.3.5-1 and 8.3.3.5-2.

Table 8.3.3.5-1: URI query parameters supported by the DELETE method on this resource

Name	Data type	Cardinality	Remarks
n/a			

Request	Data type	Cardinality		Remarks
body	n/a			
	Data type	Cardinality	Response codes	Remarks
	n/a		204 No Content	
	ProblemDetails	01	404 Not Found	It is used when a client provided a URI that cannot be mapped to a valid resource URI.
Response body				In the returned ProblemDetails structure, the "detail" attribute should convey more information about the error.
	ProblemDetails	1	403 Forbidden	The operation is not allowed given the current status of the resource.
				More information shall be provided in the "detail" attribute of the "ProblemDetails" structure.

Table 8.3.3.5-2: Data structures supported by the DELETE request/response on this resource

22

8.4 Resource: a list of bandwidthAllocations

8.4.1 Description

This resource is used to represent a list of mobile edge bandwidth allocations.

8.4.2 Resource definition

Resource URI: {apiRoot}/bwm/v1/bw_allocations

Resource URI Variables for this resource are defined in table 8.4.2-1.

Table 8.4.2-1: Resource URI Variables for resource a list of bandwithAllocations

Name	Definition
apiRoot	See clause 8.2

8.4.3 Resource Methods

8.4.3.1 GET

This method retrieves information about a list of bandwidthAllocation resources. This method is typically used in "Get configured bandwidth allocation from Bandwidth Management Service" procedure as described in clause 6.2.5.

This method shall comply with the URI query parameters, request and response data structures, and response codes, as specified in tables 8.4.3.1-1 and 8.4.3.1-2. When no URI query parameter is present, all the relevant bandwidthAllocations resources to the requestor will be returned.

Table 8.4.3.1-1: URI query parameters supported by the GET method on this resource

Name	Data type	Cardinality	Remarks
app_instance_id	String	0N	A MEC application instance may use multiple app_instance_ids as an input parameter to query the bandwidth allocation of a list of MEC application instances. See note.
app_name	String	0N	A MEC application instance may use multiple app_names as an input parameter to query the bandwidth allocation of a list of MEC application instances. See note.
session_id	String	0N A MEC application instance may use session_id as an inpup parameter to query the bandwidth allocation of a list of sessions. See note.	
NOTE: Either "	app_instance_id" or '	'app_name" or	"session_Id" or none of them shall be present.

Table 8.4.3.1-2: Data structures supported by the GET request/response on this resource

Request	Data type	Cardinality		Remarks
body	n/a			
	Data type	Cardinality	Response codes	Remarks
	BwInfo	0N	200 OK	Upon success, a response body containing an array of the bandwidthAllocations is returned.
	ProblemDetails	01	400 Bad Request	It is used to indicate that incorrect parameters were passed to the request.
Response				In the returned ProblemDetails structure, the "detail" attribute should convey more information about the error.
body	ProblemDetails	01	404 Not Found	It is used when a client provided a URI that cannot be mapped to a valid resource URI.
				In the returned ProblemDetails structure, the "detail" attribute should convey more information about the error.
	ProblemDetails	1	403 Forbidden	The operation is not allowed given the current status of the resource.
				More information shall be provided in the "detail" attribute of the "ProblemDetails" structure.

8.4.3.2 PUT

Not supported.

8.4.3.3 PATCH

Not supported.

8.4.3.4 POST

This method is used to create a bandwidthAllocation resource. This method is typically used in "Register to Bandwidth Management Service" procedure as described in clause 6.2.1.

POST HTTP method shall comply with the URI query parameters, request and response data structures, and response codes, as specified in tables 8.4.3.4-1 and 8.4.3.4-2.

Table 8.4.3.4-1: URI query parameters supported by the POST method on this resource

Name	Data type	Cardinality	Remarks
n/a			

Request	Data type	Cardinality		Remarks
body	BwInfo	1	Entity body in the re	equest contains BwInfo to be created.
	Data type	Cardinality	Response codes	Remarks
	BwInfo	1	201 Created	Upon success, the HTTP response shall include a "Location" HTTP header that contains the resource URI of the created resource.
	ProblemDetails	01	400 Bad Request	It is used to indicate that incorrect parameters were passed to the request.
Response				In the returned ProblemDetails structure, the "detail" attribute should convey more information about the error.
body	ProblemDetails	01	404 Not Found	It is used when a client provided a URI that cannot be mapped to a valid resource URI.
				In the returned ProblemDetails structure, the "detail" attribute should convey more information about the error.
	ProblemDetails	1	403 Forbidden	The operation is not allowed given the current status of the resource.
				More information shall be provided in the "detail" attribute of the "ProblemDetails" structure.

Table 8.4.3.4-2: Data structures supported by the POST request/response on this resource

8.4.3.5 DELETE

Not supported.

9 MTS API definition

9.1 Introduction

This clause defines the resources and operations of the Multi-access Traffic Steering API (MTS API).

9.2 Global definitions and resource structure

All resource URIs of this API shall have the following root:

{apiRoot}/mts/v1/

The "apiRoot" is discovered using the service registry. The API shall support HTTP over TLS (also known as HTTPS [2]) (see IETF RFC 2818 [2]). TLS version 1.2 as defined by IETF RFC 5246 [3] shall be supported. HTTP is not recommended. All resource URIs in the clauses below are defined relative to the above root URI.

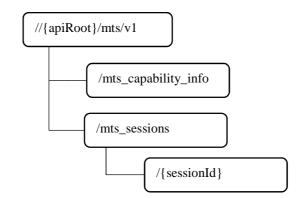
The content format of JSON shall be supported.

The JSON format is signalled by the content type "application/json".

This API shall require the use of the OAuth 2.0 client credentials grant type according to IETF RFC 6749 [4] with bearer tokens according to IETF RFC 6750 [5]. See clause 6.16 of ETSI GS MEC 009 [6] for more information. How the token endpoint and client credentials are provisioned into the MEC applications is out of scope of the present document.

This API supports additional application-related error information to be provided in the HTTP response when an error occurs. See clause 6.15 of ETSI GS MEC 009 [6] for more information.

Figure 9.2-1 illustrates the resource URI structure of this API.



25

Figure 9.2-1: Resource URI structure of the MTS API

Table 9.2-1 provides an overview of the resources defined by the present document, and the applicable HTTP methods.

Table 9.2-1: HTTP methods overview

Resource name	Resource URI	HTTP method	Meaning
MTS capability information	/mts_capability_info	GET	Retrieve the MTS capability information
Individual MTS session	/mts_sessions/{sessionId}	GET	Retrieve information about specific MTS session
		PUT	Update the information about specific MTS session
		DELETE	Remove specific MTS session
A list of MTS sessions	/mts_sessions	GET	Retrieve information about a list of MTS sessions
		POST	Create a MTS session

9.3 Resource: MTS information

9.3.1 Description

This resource is used to represent a MTS service instance, which follows the resource data type of "MtsCapabilityInfo" as specified in clause 7.2.4.

9.3.2 Resource definition

Resource URL: {apiRoot}/mts/v1/mts_info

This resource shall support the resource URI variables defined in table 9.3.2-1.

Table 9.3.2-1: Resource URL Variables for resource "MTS information "

Name	Definition
apiRoot	See clause 9.2

9.3.3 Resource Methods

9.3.3.1 GET

The GET method is used to query information about the MTS information. This method is typically used in the "Get MTS service Info from the MTS Service" procedure as described in clause 6.2.6.

This method shall support the URI query parameters, request and response data structures, and response codes, as specified in tables 9.3.3.1-1 and 9.3.3.1-2.

Table 9.3.3.1-1: URI query parameters supported by the GET method on this resource

Name	Data type	Cardinality	Remarks
n/a			

Table 9.3.3.1-2: Data structures supported by the GET request/response on this resource

Request body Data type Cardinalit y		Remarks		
bouy	n/a			
	Data type	Cardinalit y	Response Codes	Remarks
	MtsCapabilityInfo	1	200 OK	Upon success, a response body containing the MTS capability information is returned.
Respons e body	ProblemDetails	01	400 Bad Request	It is used to indicate that incorrect parameters were passed in the request. This error condition can also occur if the target area for the request is considered too large. In the returned ProblemDetails structure, the "detail" attribute should convey more information
	ProblemDetails	1	403 Forbidden	about the error. The operation is not allowed given the current status of the resource.
				More information shall be provided in the "detail" attribute of the "ProblemDetails" structure.
	ProblemDetails	01	404 Not Found	It is used when a client provided a URI that cannot be mapped to a valid resource URI.
				In the returned ProblemDetails structure, the "detail" attribute should convey more information about the error.

9.4 Resource: individual MTS session

9.4.1 Description

This resource is used to represent a MTS instance, which follows the resource data type of "MtsSessionInfo" as specified in clause 7.2.5.

9.4.2 Resource definition

Resource URL: {apiRoot}/mts/v1/mts_sessions/{sessionId}

This resource shall support the resource URI variables defined in table 9.4.2-1.

Table 9.4.2-1: Resource URL Variables for resource "individual MTS session"

Name	Definition
apiRoot	See clause 9.2
sessionId	Represents a MTS session instance

9.4.3 Resource Methods

9.4.3.1 GET

This method retrieves information about an individual MTS session. This method is typically used in the "Get configured MTS Session Info from the MTS Service" procedure as described in clause 6.2.10.

This method shall comply with the URL query parameters, request and response data structures, and response codes, as specified in tables 9.4.3.1-1 and 9.4.3.1-2.

Table 9.4.3.1-1: URL query parameters supported by the GET method on this resource

Name	Data type	Cardinality	Remarks
n/a			

Table 9.4.3.1-2: Data structures supported by the GET request/response on this resource

Request	Data type	Cardinality		Remarks
body	n/a			
	Data type	Cardinality	Response codes	Remarks
	MtsSessionInfo	1	200 OK	It is used to indicate nonspecific success. The response body contains a representation of the resource.
	ProblemDetails	01	400 Bad Request	It is used to indicate that incorrect parameters were passed to the request.
Response body				In the returned ProblemDetails structure, the "detail" attribute should convey more information about the error.
body	ProblemDetails	01	404 Not Found	It is used when a client provided a URI that cannot be mapped to a valid resource URI.
				In the returned ProblemDetails structure, the "detail" attribute should convey more information about the error.
	ProblemDetails	1	403 Forbidden	The operation is not allowed given the current status of the resource. More information shall be provided in the "detail" attribute of the "ProblemDetails" structure.

9.4.3.2 PUT

This method updates the information about an individual MTS session. As specified in ETSI GS MEC 009 [6], the PUT HTTP method has "replace" semantics.

PUT method is typically used in the "Update requested requirements on the MTS Service" procedure as described in clause 6.2.9.

PUT HTTP method shall comply with the URL query parameters, request and response data structures, and response codes, as specified in tables 9.4.3.2-1 and 9.4.3.2-2.

Table 9.4.3.2-1: URL query parameters supported by the PUT method on this resource

Name	Data type	Cardinality	Remarks
n/a			

Request	Data type	Cardinality		Remarks	
body	MtsSessionInfo	1	MtsSessionInfo with updated information is included as entity body of the request.		
	Data type	Cardinality	Response codes	Remarks	
	MtsSessionInfo	1	200 OK	Upon success, a response body containing data type describing the updated MtsSessionInfo is returned.	
	ProblemDetails	01	400 Bad Request	It is used to indicate that incorrect parameters were passed to the request.	
				In the returned ProblemDetails structure, the "detail" attribute should convey more information about the error.	
Response	ProblemDetails	01	404 Not Found	It is used when a client provided a URI that cannot be mapped to a valid resource URI.	
body				In the returned ProblemDetails structure, the "detail" attribute should convey more information about the error.	
	ProblemDetails	1	403 Forbidden	The operation is not allowed given the current status of the resource. More information shall be provided in the "detail" attribute of the "ProblemDetails" structure.	
	ProblemDetails	01	412 Precondition Failed	It is used when a condition has failed during conditional requests, e.g. when using ETags to avoid write conflicts.	
				In the returned ProblemDetails structure, the "detail" attribute should convey more information about the error.	

Table 9.4.3.2-2: Data structures supported by the PUT request/response on this resource

9.4.3.3 DELETE

DELETE method is typically used in "Unregister from the MTS Service" procedure as described in clause 6.2.8.

DELETE HTTP method shall comply with the URL query parameters, request and response data structures, and response codes, as specified in tables 9.4.3.3-1 and 9.4.3.3-2.

Table 9.4.3.3-1: URI query parameters supported by the DELETE method on this resource
Table 5.4.0.0 T. ON query parameters supported by the DEEETE method on this resource

Name	Data type	Cardinality	Remarks
n/a			

Table 9.4.3.3-2: Data structures supported by the DELETE request/response on this resource

Request	Data type	Cardinality		Remarks
body	n/a			
	Data type	Cardinality	Response codes	Remarks
	n/a		204 No Content	
	ProblemDetails	01	404 Not Found	It is used when a client provided a URI that cannot be mapped to a valid resource URI.
Response body				In the returned ProblemDetails structure, the "detail" attribute should convey more information about the error.
	ProblemDetails	1	403 Forbidden	The operation is not allowed given the current status of the resource.
				More information shall be provided in the "detail" attribute of the "ProblemDetails" structure.

9.5 Resource: a list of MTS sessions

9.5.1 Description

This resource is used to represent a list of MTS sessions.

9.5.2 Resource definition

Resource URL: {apiRoot}/mts/v1/mts_sessions

This resource shall support the resource URI variables defined in table 9.5.2-1.

Table 9.5.2-1: Resource URL Variables for resource "a list of MTS sessions"

Name	Definition		
apiRoot	See clause 9.2		

9.5.3 Resource Methods

9.5.3.1 GET

This method retrieves information about a list of MTS sessions. This method is typically used in the "Get configured MTS Session Info from the MTS Service" procedure as described in clause 6.2.10.

This method shall comply with the URL query parameters, request and response data structures, and response codes, as specified in tables 9.5.3.1-1 and 9.5.3.1-2.

Name	Data type	Cardinality	Remarks
app_instance_id	String	0N	A MEC application instance may use multiple app_instance_ids as an input parameter to query the MTS session of a list of MEC application instances. See note.
app_name	String	0N	A MEC application instance may use multiple app_names as an input parameter to query the MTS session of a list of MEC application instances. See note.
session_id	String	0N	A MEC application instance may use session_id as an input parameter to query the information of a list of MTS sessions. See note.
NOTE: Either "a	app_instance_id" or "	app_name" or	"session_Id" or none of them shall be present.

Table 9.5.3.1-1: URL query parameters supported by the GET method on this resource

Table 9.5.3.1-2: Data structures supported by the GET request/response on this resource

Request	Data type	Cardinality	Remarks		
body n/a					
	Data type	Cardinality	Response codes	Remarks	
	MtsSessionInfo	0N	200 OK	Upon success, a response body containing an array of the MTS sessions is returned.	
	ProblemDetails	01	400 Bad Request	It is used to indicate that incorrect parameters were passed to the request.	
Response				In the returned ProblemDetails structure, the "detail" attribute should convey more information about the error.	
body	ProblemDetails	01	404 Not Found	It is used when a client provided a URI that cannot be mapped to a valid resource URI.	
				In the returned ProblemDetails structure, the "detail" attribute should convey more information about the error.	
	ProblemDetails	1	403 Forbidden	The operation is not allowed given the current status of the resource.	
				More information shall be provided in the "detail" attribute of the "ProblemDetails" structure.	

9.5.3.2 POST

This method is used to create a MTS session. This method is typically used in "Register application to the MTS Service" procedure as described in clause 6.2.7.

POST HTTP method shall comply with the URL query parameters, request and response data structures, and response codes, as specified in tables 9.5.3.2-1 and 9.5.3.2-2.

Table 9.5.3.2-1: URL query parameters supported by the POST method on this resource

Name	Data type	Cardinality	Remarks
n/a			

Request	Data type	Cardinality		Remarks	
body	MtsSessionInfo	1	Entity body in the request contains MtsSessionInfo to be created.		
	Data type	Cardinality	Response codes	Remarks	
	MtsSessionInfo	1	201 Created	Upon success, the HTTP response shall include a "Location" HTTP header that contains the resource URI of the created resource.	
	ProblemDetails	01	400 Bad Request	It is used to indicate that incorrect parameters were passed to the request.	
Response				In the returned ProblemDetails structure, the "detail" attribute should convey more information about the error.	
body	ProblemDetails	01	404 Not Found	It is used when a client provided a URI that cannot be mapped to a valid resource URI.	
				In the returned ProblemDetails structure, the "detail" attribute should convey more information about the error.	
	ProblemDetails	1	403 Forbidden	The operation is not allowed given the current status	

of the resource.

More information shall be provided in the "detail" attribute of the "ProblemDetails" structure.

Table 9.5.3.2-2: Data structures supported by the POST request/response on this resource

Annex A (informative): Complementary material for API utilization

To complement the definitions for each method and resource defined in the interface clauses of the present document, ETSI MEC ISG is providing for the Bandwidth Management API a supplementary description file compliant to the OpenAPI Specification [i.2].

32

In case of discrepancies between the supplementary description file and the related data structure definitions in the present document, the data structure definitions take precedence.

The supplementary description file, relating to the present document, is located at <u>https://forge.etsi.org/rep/mec/gs015-bandwith-mgmt-api</u>.

History

Document history				
V1.1.1	October 2017	Publication		
V2.1.1	June 2020	Publication		