## ETSI GS NFV-SOL 002 V2.6.1 (2019-04)



# Network Functions Virtualisation (NFV) Release 2; Protocols and Data Models; RESTful protocols specification for the Ve-Vnfm Reference Point

Disclaimer
------------

The present document has been produced and approved by the Network Functions Virtualisation (NFV) ETSI Industry Specification Group (ISG) and represents the views of those members who participated in this ISG.

It does not necessarily represent the views of the entire ETSI membership.

## Reference RGS/NFV-SOL002ed261 Keywords API, NFV, protocol

#### **ETSI**

650 Route des Lucioles F-06921 Sophia Antipolis Cedex - FRANCE

Tel.: +33 4 92 94 42 00 Fax: +33 4 93 65 47 16

Siret N° 348 623 562 00017 - NAF 742 C Association à but non lucratif enregistrée à la Sous-Préfecture de Grasse (06) N° 7803/88

#### Important notice

The present document can be downloaded from: <u>http://www.etsi.org/standards-search</u>

The present document may be made available in electronic versions and/or in print. The content of any electronic and/or print versions of the present document shall not be modified without the prior written authorization of ETSI. In case of any existing or perceived difference in contents between such versions and/or in print, the prevailing version of an ETSI deliverable is the one made publicly available in PDF format at <a href="https://www.etsi.org/deliver">www.etsi.org/deliver</a>.

Users of the present document should be aware that the document may be subject to revision or change of status.

Information on the current status of this and other ETSI documents is available at <a href="https://portal.etsi.org/TB/ETSIDeliverableStatus.aspx">https://portal.etsi.org/TB/ETSIDeliverableStatus.aspx</a>

If you find errors in the present document, please send your comment to one of the following services: https://portal.etsi.org/People/CommiteeSupportStaff.aspx

#### **Copyright Notification**

No part may be reproduced or utilized in any form or by any means, electronic or mechanical, including photocopying and microfilm except as authorized by written permission of ETSI.

The content of the PDF version shall not be modified without the written authorization of ETSI.

The copyright and the foregoing restriction extend to reproduction in all media.

© ETSI 2019. All rights reserved.

**DECT**<sup>™</sup>, **PLUGTESTS**<sup>™</sup>, **UMTS**<sup>™</sup> and the ETSI logo are trademarks of ETSI registered for the benefit of its Members. **3GPP**<sup>™</sup> and **LTE**<sup>™</sup> are trademarks of ETSI registered for the benefit of its Members and of the 3GPP Organizational Partners.

oneM2M<sup>™</sup> logo is a trademark of ETSI registered for the benefit of its Members and of the oneM2M Partners.

**GSM**® and the GSM logo are trademarks registered and owned by the GSM Association.

## Contents

Intelle	ectual Property Rights	14
Forev	word	14
Moda	al verbs terminology	14
1	Scope	15
2	References	15
2.1	Normative references	
2.2	Informative references	
3	Definition of terms, symbols and abbreviations	16
3.1	Terms	
3.2	Symbols	
3.3	Abbreviations	
4	General aspects	17
<del>4</del> 4.1	*	
4.1	Overview Void	
4.3	Void	
4.4	Common data types	
<del>4.4</del> .1	Structured data types	
4.4.1.1	V 1	
4.4.1.2		
4.4.1.3		
4.4.1.3		
4.4.1.4		
4.4.1. <del>.</del>		
4.4.1.6		
4.4.2	Simple data types and enumerations	
4.4.2.1	1 71	
4.4.2.2		
4.4.2.3	1 71	
4.5	Void	
4.6	Void	
4.7	Void	
5	VNF Lifecycle Management interface	20
5.1	Description	20
5.1a	API version	
5.1a 5.2	Resource structure and methods	
5.3	Sequence diagrams (informative)	
5.3.1	Flow of the creation of a VNF instance resource	
5.3.2	Flow of the deletion of a VNF instance resource	
5.3.3	Flow of VNF lifecycle management operations triggered by task resources	
5.3.4	Flow of automatic invocation of VNF scaling and VNF healing	
5.3.5	Flow of the Query VNF operation	
5.3.6	Flow of the Modify VNF Information operation	
5.3.7	Flow of the Get Operation Status operation	
5.3.8	Flow of managing subscriptions	
5.3.9	Flow of sending notifications	
5.3.10	Flow of retrying a VNF lifecycle management operation	36
5.3.11		
5.3.12		
5.3.13		
5.4	Resources	41
5.4.1	Introduction	41
5.4.1a	Resource: API versions	41
5.4.2	Resource: VNF instances	42
5.4.2.1	1 Description	42

5.4.2.2	Resource definition	42
5.4.2.3	Resource methods	42
5.4.2.3.1	POST	42
5.4.2.3.2	GET	42
5.4.2.3.3	PUT	43
5.4.2.3.4	PATCH	43
5.4.2.3.5	DELETE	43
5.4.3	Resource: Individual VNF instance	44
5.4.3.1	Description	44
5.4.3.2	Resource definition	
5.4.3.3	Resource methods	44
5.4.3.3.1	POST	44
5.4.3.3.2	GET	44
5.4.3.3.3	PUT	45
5.4.3.3.4	PATCH	45
5.4.3.3.5	DELETE	45
5.4.4	Resource: Instantiate VNF task	46
5.4.4.1	Description	46
5.4.4.2	Resource definition	46
5.4.4.3	Resource methods	46
5.4.4.3.1	POST	46
5.4.4.3.2	GET	47
5.4.4.3.3	PUT	47
5.4.4.3.4	PATCH	47
5.4.4.3.5	DELETE	47
5.4.5	Resource: Scale VNF task	47
5.4.5.1	Description	47
5.4.5.2	Resource definition	48
5.4.5.3	Resource methods	48
5.4.5.3.1	POST	48
5.4.5.3.2	GET	49
5.4.5.3.3	PUT	49
5.4.5.3.4	PATCH	49
5.4.5.3.5	DELETE	49
5.4.6	Resource: Scale VNF to Level task	50
5.4.6.1	Description	50
5.4.6.2	Resource definition	50
5.4.6.3	Resource methods	50
5.4.6.3.1	POST	50
5.4.6.3.2	GET	51
5.4.6.3.3	PUT	51
5.4.6.3.4	PATCH	51
5.4.6.3.5	DELETE	51
5.4.7	Resource: Change VNF Flavour task	52
5.4.7.1	Description	52
5.4.7.2	Resource definition	52
5.4.7.3	Resource methods	
5.4.7.3.1	POST	52
5.4.7.3.2	GET	53
5.4.7.3.3	PUT	53
5.4.7.3.4	PATCH	53
5.4.7.3.5	DELETE	
5.4.8	Resource: Terminate VNF task	
5.4.8.1	Description	
5.4.8.2	Resource definition	
5.4.8.3	Resource methods	
5.4.8.3.1	POST	
5.4.8.3.2	GET	
5.4.8.3.3	PUT	
5.4.8.3.4	PATCH	
5.4.8.3.5	DELETE	55
5.4.9	Resource: Heal VNF task	55

5 4 O 1	Description.	
5.4.9.1	Description	
5.4.9.2	Resource definition	
5.4.9.3	Resource methods	
5.4.9.3.1	POST	
5.4.9.3.2	GET	
5.4.9.3.3	PUT	
5.4.9.3.4	PATCH	
5.4.9.3.5	DELETE	
5.4.10	Resource: Operate VNF task	
5.4.10.1	Description	
5.4.10.2	Resource definition	
5.4.10.3	Resource methods	58
5.4.10.3.1	POST	58
5.4.10.3.2	GET	59
5.4.10.3.3	PUT	59
5.4.10.3.4	PATCH	59
5.4.10.3.5	DELETE	59
5.4.11	Resource: Change external VNF connectivity task	
5.4.11.1	Description	
5.4.11.2	Resource definition	
5.4.11.3	Resource methods	
5.4.11.3.1	POST	
5.4.11.3.2	GET	
5.4.11.3.3	PUT	
5.4.11.3.4	PATCH	
5.4.11.3.5	DELETE	
5.4.12	Resource: VNF LCM operation occurrences	
5.4.12.1	Description	
5.4.12.1	Resource definition	
5.4.12.2	Resource methods	
5.4.12.3.1	POST	
5.4.12.3.1	GET	
5.4.12.3.2	PUT	
5.4.12.3.3 5.4.12.3.4	PATCH	
5.4.12.3.4		
5.4.12.3.3	DELETE	
	Resource: Individual VNF LCM operation occurrence	
5.4.13.1	Description	
5.4.13.2	Resource definition	
5.4.13.3	Resource methods	
5.4.13.3.1	POST	
5.4.13.3.2	GET	
5.4.13.3.3	PUT	
5.4.13.3.4	PATCH	
5.4.13.3.5	DELETE	
5.4.14	Resource: Retry operation task	
5.4.14.1	Description	
5.4.14.2	Resource definition	
5.4.14.3	Resource methods	
5.4.14.3.1	POST	
5.4.14.3.2	GET	66
5.4.14.3.3	PUT	66
5.4.14.3.4	PATCH	66
5.4.14.3.5	DELETE	66
5.4.15	Resource: Rollback operation task	67
5.4.15.1	Description	
5.4.15.2	Resource definition	
5.4.15.3	Resource methods	
5.4.15.3.1	POST	
5.4.15.3.2	GET	
5.4.15.3.3	PUT	
5.4.15.3.4	PATCH	
5.4.15.3.5	DELETE	

5.4.16	Resource: Fail operation task	69
5.4.16.1	Description	69
5.4.16.2	Resource definition	69
5.4.16.3	Resource methods	69
5.4.16.3.1	POST	69
5.4.16.3.2	GET	70
5.4.16.3.3	PUT	70
5.4.16.3.4	PATCH	70
5.4.16.3.5	DELETE	70
5.4.17	Resource: Cancel operation task	71
5.4.17.1	Description	
5.4.17.2	Resource definition	
5.4.17.3	Resource methods	
5.4.17.3.1	POST	
5.4.17.3.2		
5.4.17.3.3	-	
5.4.17.3.4		
5.4.17.3.5		
5.4.18	Resource: Subscriptions.	
5.4.18.1	Description	
5.4.18.2	Resource definition	
5.4.18.3	Resource methods	
5.4.18.3.1	POST	
5.4.18.3.2		
5.4.18.3.3		
5.4.18.3.4		
5.4.18.3.5		
5.4.18.3.3 5.4.19		
5.4.19 5.4.19.1	Resource: Individual subscription	
5.4.19.1	Description	
5.4.19.2	Resource definition	
	Resource methods	
5.4.19.3.1	POST	
5.4.19.3.2	-	
5.4.19.3.3		
5.4.19.3.4		
5.4.19.3.5		
5.4.20	Resource: Notification endpoint	
5.4.20.1	Description	
5.4.20.2	Resource definition	
5.4.20.3	Resource methods	
5.4.20.3.1	POST	
5.4.20.3.2		
5.4.20.3.3		
5.4.20.3.4		
5.4.20.3.5		
	Data model	
5.5.1	Introduction	
5.5.2	Resource and notification data types	
5.5.2.1	Introduction	
5.5.2.2	Type: VnfInstance	79
5.5.2.3	Type: CreateVnfRequest	82
5.5.2.4	Type: InstantiateVnfRequest	82
5.5.2.5	Type: ScaleVnfRequest	83
5.5.2.6	Type: ScaleVnfToLevelRequest	83
5.5.2.7	Type: ChangeVnfFlavourRequest	
5.5.2.8	Type: TerminateVnfRequest	
5.5.2.9	Type: HealVnfRequest	
5.5.2.10	Type: OperateVnfRequest	
5.5.2.11	Type: ChangeExtVnfConnectivityRequest	
5.5.2.12	Type: VnfInfoModificationRequest	
5.5.2.12a	Type: VnfInfoModifications	
5.5.2.13	Type: VnfLcmOpOcc	
	√r - r	

5.5.2.1	4 Type: CancelMode	89
5.5.2.1	• •	
5.5.2.1		
5.5.2.1		
5.5.2.1		
5.5.2.1	**	
5.5.3	Referenced structured data types	
5.5.3.1	Introduction	
5.5.3.2	Type: ExtVirtualLinkData	
5.5.3.3	Type: ExtVirtualLinkInfo	
5.5.3.4	Type: ExtManagedVirtualLinkData	
5.5.3.5	Type: ExtManagedVirtualLinkInfo	
5.5.3.6	Type: VnfExtCpData	
5.5.3.6		
5.5.3.6		
5.5.3.6		
5.5.3.7	Type: ScaleInfo	
5.5.3.8	Type: VnfcResourceInfo	
5.5.3.9	Type: VnfVirtualLinkResourceInfo	
	**	
5.5.3.1	Jr	
5.5.3.1	J I	
5.5.3.1	71	
5.5.3.1	71	
5.5.3.1	7 F	
5.5.3.1		
5.5.3.1		
5.5.3.1		
5.5.3.1	<b>√1</b> 1	
5.5.3.1	$\mathcal{E}$	
5.5.3.1		
5.5.3.1	J I	
5.5.3.2	J F · · · · · · · · · · · · · · · · · ·	
5.5.3.2	71	
5.5.3.2	J F · · · · · · · · · · · · · · · · · ·	
5.5.3.2	71	
5.5.3.2	7 F	
5.5.3.2	71	
5.5.4	Referenced simple data types and enumerations	
5.5.4.1	Introduction	
5.5.4.2	Simple data types	
5.5.4.3	Enumeration: VnfOperationalStateType	
5.5.4.4	VOID	
5.5.4.5	Enumeration: LcmOperationType	
5.5.4.6	Enumeration: LcmOperationStateType	
5.5.4.7	Enumeration: CancelModeType	
5.6	Handling of errors during VNF lifecycle management operations	
5.6.1	Basic concepts (informative)	
5.6.1.1	Motivation	
5.6.1.2	Failure resolution strategies: Retry and Rollback	
5.6.1.3	Error handling at VNFM and EM	
5.6.2	States and state transitions of a VNF lifecycle management operation occurrence	
5.6.2.1	General	
5.6.2.2	States of a VNF lifecycle management operation occurrence	109
5.6.2.3	Error handling operations that change the state of a VNF lifecycle management operation	
	occurrence	112
5.6.3	Detailed flows	
5.6.3.1	Immediate failure	
5.6.3.2	Failure in "STARTING" state	
5.6.3.3	Failure during actual LCM operation execution	114
5.6.3.4	LCM operation cancellation	116
6	VNE Daufaumanaa Managamant intaufaaa	117
6	VNF Performance Management interface	110

6.1	Description	116
6.1a	API version	116
6.2	Resource structure and methods	117
6.3	Sequence diagrams (informative)	
6.3.1	Flow of creating a PM job	
6.3.2	Flow of querying/reading PM jobs	
6.3.3	Flow of deleting a PM job	
6.3.4	Flow of obtaining performance reports	
6.3.5	Flow of creating a threshold	
6.3.6	Flow of querying/reading thresholds	
6.3.7	Flow of deleting thresholds	
6.3.8	Flow of managing subscriptions	
6.3.9	Flow of sending notifications	
6.4	Resources	
6.4.1	Introduction	
6.4.1a	Resource: API versions.	
6.4.2	Resource: PM jobs	
6.4.2.1	Description	
6.4.2.1	Resource definition	
6.4.2.3		
	Resource methods	
6.4.2.3.1	POST	
6.4.2.3.2	GET	
6.4.2.3.3	PUT	
6.4.2.3.4	PATCH	
6.4.2.3.5	DELETE	
6.4.3	Resource: Individual PM job	
6.4.3.1	Description	
6.4.3.2	Resource definition	
6.4.3.3	Resource methods	
6.4.3.3.1	POST	
6.4.3.3.2	GET	
6.4.3.3.3	PUT	
6.4.3.3.4	PATCH	
6.4.3.3.5	DELETE	
6.4.4	Resource: Individual performance report	
6.4.4.1	Description	
6.4.4.2	Resource definition	
6.4.4.3	Resource methods	
6.4.4.3.1	POST	130
6.4.4.3.2	GET	130
6.4.4.3.3	PUT	131
6.4.4.3.4	PATCH	131
6.4.4.3.5	DELETE	131
6.4.5	Resource: Thresholds	131
6.4.5.1	Description	131
6.4.5.2	Resource definition	131
6.4.5.3	Resource methods	131
6.4.5.3.1	POST	131
6.4.5.3.2	GET	132
6.4.5.3.3	PUT	133
6.4.5.3.4	PATCH	133
6.4.5.3.5	DELETE	133
6.4.6	Resource: Individual threshold	133
6.4.6.1	Description	
6.4.6.2	Resource definition	
6.4.6.3	Resource methods	
6.4.6.3.1	POST	
6.4.6.3.2	GET	
6.4.6.3.3	PUT	
6.4.6.3.4	PATCH	
6.4.6.3.5	DELETE	
6.4.7	Resource: Subscriptions.	
U. 1./	resource. Subscriptions	

6.4.7.1	Description	
6.4.7.2	Resource definition	135
6.4.7.3	Resource methods	135
6.4.7.3.1	POST	135
6.4.7.3.2		136
6.4.7.3.3		137
6.4.7.3.4	PATCH	137
6.4.7.3.5	DELETE	138
6.4.8	Resource: Individual subscription	138
6.4.8.1	Description	138
6.4.8.2	Resource definition	138
6.4.8.3	Resource methods	138
6.4.8.3.1	POST	138
6.4.8.3.2	GET	138
6.4.8.3.3	PUT	139
6.4.8.3.4	PATCH	139
6.4.8.3.5	DELETE	139
6.4.9	Resource: Notification endpoint	
6.4.9.1	Description	
6.4.9.2	Resource definition	
6.4.9.3	Resource methods	
6.4.9.3.1		
6.4.9.3.2		
6.4.9.3.3		
6.4.9.3.4		
6.4.9.3.5		
6.5	Data Model	
6.5.1	Introduction	
6.5.2	Resource and notification data types	
6.5.2.1	Introduction	
6.5.2.2	Type: PmSubscriptionRequest	
6.5.2.3	Type: PmSubscription	
6.5.2.4	Type: ThresholdCrossedNotification	
6.5.2.5	Type: PerformanceInformationAvailableNotification	
6.5.2.6	Type: CreatePmJobRequest	
6.5.2.7	Type: PmJob	
6.5.2.8	Type: CreateThresholdRequest	
6.5.2.9	Type: Threshold	
6.5.2.10	Type: PerformanceReport	
6.5.3	Referenced structured data types	
6.5.3.1	Introduction	
6.5.3.2	Type: PmNotificationsFilter	
6.5.3.3	Type: PmJobCriteria	
6.5.3.4	*1	
6.5.4 6.5.4	Type: ThresholdCriteria	
6.5.4.1	Introduction	
6.5.4.2		
	Simple data types	
6.5.4.3	Enumeration: CrossingDirectionType	140
7 V	NF Fault Management interface	149
7.1	Description	
7.1a	API version	
7.2	Resource structure and methods	
7.3	Sequence diagrams (informative)	
7.3.1	Flow of the Get Alarm List operation	
7.3.2	Escalate perceived severity task flow	
7.3.3	Flow of acknowledging alarm	
7.3.4	Flow of managing subscriptions	
7.3.5	Flow of sending notifications.	
7.4	Resources	
7.4.1	Introduction	
7.4.1a	Resource: API versions	

7.4.2	Resource: Alarms	155
7.4.2.1	Description	155
7.4.2.2	Resource definition	155
7.4.2.3	Resource methods	155
7.4.2.3.1	POST	155
7.4.2.3.2	GET	155
7.4.2.3.3	PUT	156
7.4.2.3.4	PATCH	157
7.4.2.3.5	DELETE	
7.4.3	Resource: Individual alarm	
7.4.3.1	Description	
7.4.3.2	Resource definition	
7.4.3.3	Resource methods	
7.4.3.3.1	POST	
7.4.3.3.2	GET	
7.4.3.3.3	PUT	
7.4.3.3.4	PATCH	
7.4.3.3.5	DELETE	
7.4.3.3.3	Resource: Escalate Perceived Severity task	
7.4.4.1		
7.4.4.1	Description	
7.4.4.2	Resource definition	
	Resource Methods	
7.4.4.3.1	POST	
7.4.4.3.2	GET	
7.4.4.3.3	PUT	
7.4.4.3.4	PATCH	
7.4.4.3.5	DELETE	
7.4.5	Resource: Subscriptions	
7.4.5.1	Description	
7.4.5.2	Resource definition	161
7.4.5.3	Resource methods	161
7.4.5.3.1	POST	161
7.4.5.3.2	GET	162
7.4.5.3.3	PUT	163
7.4.5.3.4	PATCH	163
7.4.5.3.5	DELETE	163
7.4.6	Resource: Individual subscription.	
7.4.6.1	Description	
7.4.6.2	Resource definition	
7.4.6.3	Resource methods	
7.4.6.3.1	POST	
7.4.6.3.2	GET	
7.4.6.3.3	PUT	
7.4.6.3.4	PATCH	
7.4.6.3.5	DELETE	
7.4.7	Resource: Notification endpoint	
7.4.7.1	Description	
7.4.7.1	Resource definition	
7.4.7.2	Resource methods	
7.4.7.3	POST	
7.4.7.3.1		
7.4.7.3.2	GET	
	PUT	
7.4.7.3.4	PATCH	
7.4.7.3.5	DELETE	
7.5	Data Model	
7.5.1	Introduction	
7.5.2	Resource and notification data types	
7.5.2.1	Introduction	
7.5.2.2	Type: FmSubscriptionRequest	
7.5.2.3	Type: FmSubscription	
7.5.2.4	Type: Alarm	
7.5.2.5	Type: AlarmNotification	169

7.5.2.6	Type: AlarmClearedNotification	
7.5.2.7	Type: PerceivedSeverityRequest	169
7.5.2.8	Type: AlarmListRebuiltNotification	170
7.5.2.9	Type: AlarmModifications	170
7.5.3	Referenced structured data types	170
7.5.3.1	Introduction	
7.5.3.2	Type: FmNotificationsFilter	170
7.5.3.3	Type: FaultyResourceInfo	171
7.5.4	Referenced simple data types and enumerations	171
7.5.4.1	Introduction	171
7.5.4.2	Simple data types	171
7.5.4.3	Enumeration: PerceivedSeverityType	171
7.5.4.4	Enumeration: EventType	172
7.5.4.5	Enumeration: FaultyResourceType	172
0 1/1	NF Indicator interface	172
8 VI 8.1		
8.1a	Description	
	API version	
8.2	Resource structure and methods	
8.3	Sequence diagrams (informative)	
8.3.1	Flow of querying VNF indicators	
8.3.2	Flow of reading a VNF indicator	
8.3.3	Flow of managing subscriptions	
8.3.4	Flow of sending notifications	
8.4	Resources	
8.4.1	Introduction	
8.4.1a 8.4.2	Resource: API versions	
	Resource: VNF indicators	
8.4.2.1	Description	
8.4.2.2	Resource definition	
8.4.2.3	Resource methods	
8.4.2.3.1	POST	
8.4.2.3.2	GET	
8.4.2.3.3	PUT	
8.4.2.3.4	PATCH	
8.4.2.3.5	DELETE	
8.4.3	Resource: VNF indicators related to a VNF instance	
8.4.3.1	Description	
8.4.3.2	Resource definition	
8.4.3.3	Resource methods	
8.4.3.3.1	POST	
8.4.3.3.2	GET	
8.4.3.3.3	PUT	
8.4.3.3.4	PATCH	
8.4.3.3.5	DELETE	
8.4.4	Resource: Individual VNF indicator	
8.4.4.1	Description	
8.4.4.2	Resource definition	
8.4.4.3	Resource methods	
8.4.4.3.1	POST	
8.4.4.3.2	GET	
8.4.4.3.3	PUT	
8.4.4.3.4	PATCH	
8.4.4.3.5	DELETE	
8.4.5	Resource: Subscriptions	
8.4.5.1	Description	
8.4.5.2	Resource definition	
8.4.5.3	Resource methods	
8.4.5.3.1	POST	
8.4.5.3.2	GET	
8.4.5.3.3	PUT	
84534	PATCH	187

8.4.5.3.5	DELETE	187
8.4.6	Resource: Individual subscription	187
8.4.6.1	Description	187
8.4.6.2	Resource definition	187
8.4.6.3	Resource methods	187
8.4.6.3.1	POST	187
8.4.6.3.2	GET	187
8.4.6.3.3	PUT	
8.4.6.3.4	PATCH	
8.4.6.3.5	DELETE	
8.4.7	Resource: Notification endpoint	
8.4.7.1	Description	
8.4.7.2	Resource definition	
8.4.7.3	Resource methods	
8.4.7.3.1	POST	
8.4.7.3.2	GET	
8.4.7.3.3	PUT	
8.4.7.3.4	PATCH	
8.4.7.3.5	DELETE	
8.5	Data model	
8.5.1	Introduction	
8.5.2	Resource and notification data types	
	7.1	
8.5.2.1 8.5.2.2	Introduction	
	Type: VnfIndicator	
8.5.2.3	Type: VnfIndicatorSubscriptionRequest	
8.5.2.4	Type: VnfIndicatorSubscription	
8.5.2.5	Type: VnfIndicatorValueChangeNotification	
8.5.3	Referenced structured data types	
8.5.3.1	Introduction	
8.5.3.2	Type: VnfIndicatorNotificationsFilter	
8.5.4	Referenced simple data types and enumerations	192
	* **	
9 <b>V</b> ]	NF Configuration interface	193
9 <b>V</b> ] 9.1	NF Configuration interface  Description	193
9 <b>V</b> ] 9.1 9.1a	NF Configuration interface	193 193 193
9 V 9.1 9.1a 9.2	NF Configuration interface  Description	193 193 193
9 VI 9.1 9.1a 9.2 9.3	NF Configuration interface  Description	193 193 193 194
9 VI 9.1 9.1a 9.2 9.3 9.3.1	NF Configuration interface  Description	193193193193194194
9 V) 9.1 9.1a 9.2 9.3 9.3.1	NF Configuration interface  Description	193193193193194194
9 VI 9.1 9.1a 9.2 9.3 9.3.1 9.4 9.4.1	NF Configuration interface  Description	193193193193194194194194
9 VI 9.1 9.1a 9.2 9.3 9.3.1 9.4 9.4.1	NF Configuration interface  Description	193193193194194194194194
9 VI 9.1 9.1a 9.2 9.3 9.3.1 9.4 9.4.1 9.4.1a 9.4.2	NF Configuration interface  Description	193193193194194194194194
9 VI 9.1 9.1a 9.2 9.3 9.3.1 9.4 9.4.1 9.4.1a 9.4.2 9.4.2.1	NF Configuration interface.  Description	193193193194194194194194195
9 VI 9.1 9.1a 9.2 9.3 9.3.1 9.4 9.4.1a 9.4.2 9.4.2.1 9.4.2.1	NF Configuration interface  Description  API version  Resource structure and methods  Sequence diagrams (informative)  Flow of setting the VNF configuration  Resources  Introduction  Resource: API versions  Resource: Configuration  Description  Resource definition	193193193194194194194195195
9 VI 9.1 9.2 9.3 9.3.1 9.4 9.4.1 9.4.2 9.4.2.1 9.4.2.2 9.4.2.3	NF Configuration interface  Description  API version  Resource structure and methods  Sequence diagrams (informative)  Flow of setting the VNF configuration  Resources  Introduction  Resource: API versions  Resource: Configuration  Description  Resource definition  Resource methods	193193193193194194194195195195
9 VI 9.1 9.1a 9.2 9.3 9.3.1 9.4.1 9.4.1a 9.4.2.1 9.4.2.2 9.4.2.3 9.4.2.3	NF Configuration interface  Description  API version.  Resource structure and methods.  Sequence diagrams (informative)  Flow of setting the VNF configuration.  Resources  Introduction  Resource: API versions  Resource: Configuration  Description  Resource definition  Resource methods  POST	193193193194194194194195195195
9 VI 9.1 9.1a 9.2 9.3 9.3.1 9.4.1 9.4.1a 9.4.2.1 9.4.2.2 9.4.2.3 9.4.2.3.1 9.4.2.3.1	NF Configuration interface  Description	193193193194194194194195195195195
9 VI 9.1 9.1a 9.2 9.3 9.3.1 9.4 9.4.1a 9.4.2.1 9.4.2.2 9.4.2.3 9.4.2.3.1 9.4.2.3.2 9.4.2.3.3	NF Configuration interface.  Description API version.  Resource structure and methods Sequence diagrams (informative) Flow of setting the VNF configuration  Resources  Introduction. Resource: API versions. Resource: Configuration  Description Resource definition Resource methods POST GET PUT	193193193194194194194195195195195
9 VI 9.1 9.1a 9.2 9.3 9.3.1 9.4 9.4.1a 9.4.2 9.4.2.1 9.4.2.2 9.4.2.3 9.4.2.3.1 9.4.2.3.2 9.4.2.3.3	NF Configuration interface  Description	193193193194194194195195195195195
9 VI 9.1 9.1a 9.2 9.3 9.3.1 9.4.1 9.4.1a 9.4.2.1 9.4.2.3 9.4.2.3.1 9.4.2.3.2 9.4.2.3.3 9.4.2.3.4 9.4.2.3.5	NF Configuration interface  Description  API version  Resource structure and methods  Sequence diagrams (informative)  Flow of setting the VNF configuration  Resources  Introduction  Resource: API versions  Resource: Configuration  Description  Resource definition  Resource methods  POST  GET  PUT  PATCH  DELETE	193193193194194194195195195195195195
9 VI 9.1 9.1a 9.2 9.3 9.3.1 9.4 9.4.1a 9.4.2 9.4.2.3 9.4.2.3 9.4.2.3.1 9.4.2.3.2 9.4.2.3.3 9.4.2.3.3 9.4.2.3.5 9.4.2.3.5	NF Configuration interface  Description API version Resource structure and methods Sequence diagrams (informative) Flow of setting the VNF configuration Resources Introduction Resource: API versions Resource: Configuration Description Resource definition Resource methods POST GET PUT PATCH DELETE Data model	193193193194194194195195195195195195195
9 VI 9.1 9.1a 9.2 9.3 9.3.1 9.4 9.4.1a 9.4.2.1 9.4.2.3 9.4.2.3.3 9.4.2.3.3 9.4.2.3.4 9.4.2.3.5 9.5 9.5	NF Configuration interface Description API version Resource structure and methods Sequence diagrams (informative) Flow of setting the VNF configuration Resources Introduction. Resource: API versions. Resource: Configuration Description Resource definition Resource methods POST GET PUT PATCH DELETE  Data model Introduction.	
9 VI 9.1 9.1a 9.2 9.3 9.3.1 9.4 9.4.1a 9.4.2.1 9.4.2.3 9.4.2.3.1 9.4.2.3.2 9.4.2.3.3 9.4.2.3.4 9.4.2.3.5 9.5.5 9.5.1	NF Configuration interface.  Description API version.  Resource structure and methods.  Sequence diagrams (informative). Flow of setting the VNF configuration.  Resources.  Introduction  Resource: API versions.  Resource: Configuration.  Description  Resource definition.  Resource methods.  POST  GET  PUT  PATCH  DELETE.  Data model.  Introduction.  Resource and notification data types.	
9 VI 9.1 9.1a 9.2 9.3 9.3.1 9.4.1a 9.4.2.1 9.4.2.2 9.4.2.3 9.4.2.3.1 9.4.2.3.2 9.4.2.3.3 9.4.2.3.4 9.4.2.3.5 9.5.1 9.5.2 9.5.2.1	NF Configuration interface.  Description  API version.  Resource structure and methods.  Sequence diagrams (informative).  Flow of setting the VNF configuration.  Resources.  Introduction.  Resource: API versions.  Resource: Configuration.  Description.  Resource definition.  Resource methods.  POST  GET  PUT  PATCH  DELETE  Data model  Introduction.  Resource and notification data types  Introduction.	
9 VI 9.1 9.1a 9.2 9.3 9.3.1 9.4.1 9.4.1a 9.4.2.1 9.4.2.3 9.4.2.3.1 9.4.2.3.2 9.4.2.3.3 9.4.2.3.4 9.4.2.3.5 9.5.1 9.5.2 9.5.2.1 9.5.2.2	NF Configuration interface  Description  API version  Resource structure and methods  Sequence diagrams (informative)  Flow of setting the VNF configuration  Resources  Introduction  Resource: API versions  Resource: Configuration  Description  Resource definition  Resource methods  POST  GET  PUT  PATCH  DELETE  Data model  Introduction  Resource and notification data types  Introduction  Type: VnfConfigModifications	
9 VI 9.1 9.1a 9.2 9.3 9.3.1 9.4.1 9.4.1a 9.4.2.1 9.4.2.3 9.4.2.3.1 9.4.2.3.2 9.4.2.3.3 9.4.2.3.4 9.4.2.3.5 9.5.1 9.5.2 9.5.2.1 9.5.2.2 9.5.3	NF Configuration interface  Description	193193193194194194194195195195195196196196196196
9 VI 9.1 9.1a 9.2 9.3 9.3.1 9.4 9.4.1a 9.4.2.1 9.4.2.3 9.4.2.3.1 9.4.2.3.2 9.4.2.3.3 9.4.2.3.5 9.5.1 9.5.2 9.5.2.1 9.5.2.2 9.5.3.1	NF Configuration interface  Description API version Resource structure and methods.  Sequence diagrams (informative) Flow of setting the VNF configuration Resources Introduction Resource: API versions Resource: Configuration Description Resource definition Resource methods POST GET PUT PATCH DELETE Data model Introduction Resource and notification data types Introduction Resource and notifications Referenced structured data types Introduction	193193193194194194194195195195195196196196196196
9 VI 9.1 9.1a 9.2 9.3 9.3.1 9.4.1 9.4.1a 9.4.2.1 9.4.2.3 9.4.2.3.1 9.4.2.3.2 9.4.2.3.3 9.4.2.3.5 9.5.2 9.5.2.1 9.5.2.2 9.5.3.1 9.5.3.2	NF Configuration interface  Description API version Resource structure and methods Sequence diagrams (informative) Flow of setting the VNF configuration Resources Introduction Resource: API versions Resource: Configuration Description Resource definition Resource methods POST GET PUT PATCH DELETE  Data model Introduction. Resource and notification data types Introduction Type: VnfConfigModifications Referenced structured data types Introduction. Type: VnfConfigModifications Referenced structured data types Introduction. Type: VnfConfigmation.	193193193194194194195195195195195196196196196197197
9 VI 9.1 9.1a 9.2 9.3 9.3.1 9.4.1 9.4.1a 9.4.2.3 9.4.2.3.1 9.4.2.3.2 9.4.2.3.3 9.4.2.3.4 9.4.2.3.5 9.5.2 9.5.2.1 9.5.2.2 9.5.3.1 9.5.3.2 9.5.3.3	NF Configuration interface  Description API version  Resource structure and methods  Sequence diagrams (informative) Flow of setting the VNF configuration  Resources	193193193194194194194195195195195196196196196197197198
9 VI 9.1 9.1a 9.2 9.3 9.3.1 9.4 9.4.1a 9.4.2.3 9.4.2.3 9.4.2.3.1 9.4.2.3.2 9.4.2.3.3 9.4.2.3.4 9.4.2.3.5 9.5.5.1 9.5.2 9.5.2.1 9.5.2.2 9.5.3.3 9.5.3.3 9.5.3.4	NF Configuration interface.  Description. API version.  Resource structure and methods. Sequence diagrams (informative). Flow of setting the VNF configuration.  Resources.  Introduction. Resource: API versions. Resource: Configuration.  Description. Resource definition. Resource methods. POST. GET. PUT. PATCH. DELETE.  Data model. Introduction. Resource and notification data types Introduction. Type: VnfConfigModifications. Referenced structured data types. Introduction. Type: VnfConfiguration. Type: VnfConfiguration. Type: VnfConfiguration. Type: VnfConfiguration. Type: VnfConfiguration. Type: VnfConfigurationData. Type: VnfConfigurationData.	
9 VI 9.1 9.1a 9.2 9.3 9.3.1 9.4.1 9.4.1a 9.4.2.3 9.4.2.3.1 9.4.2.3.2 9.4.2.3.3 9.4.2.3.4 9.4.2.3.5 9.5.2 9.5.2.1 9.5.2.2 9.5.3.1 9.5.3.2 9.5.3.3	NF Configuration interface  Description API version  Resource structure and methods  Sequence diagrams (informative) Flow of setting the VNF configuration  Resources	

9.5.4	Referenced sim	ple data types and enumerations	199
Anne	ex A (informative):	Mapping operations to protocol elements	200
A.1	Overview		200
A.2	VNF Lifecycle Mana	gement interface	200
A.3	VNF Performance M	lanagement interface	201
A.4	VNF Fault Managem	nent interface	201
A.5	VNF Indicator interf	ace	202
A.6	VNF Configuration i	nterface	202
Anne	ex B (informative):	Explanations	203
B.1	Introduction		203
B.2	Scaling of a VNF ins	tance	203
B.3 B.3.1 B.3.2 B.3.3	Introduction Example of a VNF	with two different types of external connection points	205
Anne	ex C (informative):	Complementary material for API utilization	207
Anne	ex D (informative):	Differences between SOL 002 and SOL 003	208
D.1	Overview		208
D.2 D.2.1 D.2.2 D.2.3 D.2.4 D.2.5	Basic principles VNF Lifecycle Mar VNF Performance I VNF Fault Manage	both SOL 002 and SOL 003	
D.3 D.3.1 D.3.2	Interfaces only pres	one of SOL 002 and SOL 003ent in SOL 003ent in SOL 003	210
Anne	ex E (informative):	Authors & contributors	211
Anne	ex F (informative):	Change History	212
Histo	ry		217

## Intellectual Property Rights

#### **Essential patents**

IPRs essential or potentially essential to normative deliverables may have been declared to ETSI. The information pertaining to these essential IPRs, if any, is publicly available for **ETSI members and non-members**, and can be found in ETSI SR 000 314: "Intellectual Property Rights (IPRs); Essential, or potentially Essential, IPRs notified to ETSI in respect of ETSI standards", which is available from the ETSI Secretariat. Latest updates are available on the ETSI Web server (https://ipr.etsi.org/).

Pursuant to the ETSI IPR Policy, no investigation, including IPR searches, has been carried out by ETSI. No guarantee can be given as to the existence of other IPRs not referenced in ETSI SR 000 314 (or the updates on the ETSI Web server) which are, or may be, or may become, essential to the present document.

#### **Trademarks**

The present document may include trademarks and/or tradenames which are asserted and/or registered by their owners. ETSI claims no ownership of these except for any which are indicated as being the property of ETSI, and conveys no right to use or reproduce any trademark and/or tradename. Mention of those trademarks in the present document does not constitute an endorsement by ETSI of products, services or organizations associated with those trademarks.

#### **Foreword**

This Group Specification (GS) has been produced by ETSI Industry Specification Group (ISG) Network Functions Virtualisation (NFV).

## Modal verbs terminology

In the present document "shall", "shall not", "should", "should not", "may", "need not", "will", "will not", "can" and "cannot" are to be interpreted as described in clause 3.2 of the <u>ETSI Drafting Rules</u> (Verbal forms for the expression of provisions).

"must" and "must not" are NOT allowed in ETSI deliverables except when used in direct citation.

#### 1 Scope

The present document specifies a set of RESTful protocols and data models fulfilling the requirements specified in ETSI GS NFV-IFA 008 [1] for the interfaces used over the Ve-Vnfm reference point.

#### 2 References

#### 2.1 Normative references

References are either specific (identified by date of publication and/or edition number or version number) or non-specific. For specific references, only the cited version applies. For non-specific references, the latest version of the referenced document (including any amendments) applies.

Referenced documents which are not found to be publicly available in the expected location might be found at <a href="http://docbox.etsi.org/Reference">http://docbox.etsi.org/Reference</a>.

NOTE: While any hyperlinks included in this clause were valid at the time of publication, ETSI cannot guarantee their long term validity.

The following referenced documents are necessary for the application of the present document.

- [1] ETSI GS NFV-IFA 008: "Network Functions Virtualisation (NFV) Release 3; Management and Orchestration; Ve-Vnfm reference point Interface and Information Model Specification".
- [2] IETF RFC 5646: "Tags for Identifying Languages".
- [3] IETF RFC 7396: "JSON Merge Patch".

NOTE: Available at https://tools.ietf.org/html/rfc7396.

- [4] Recommendation ITU-T X.733: "Information technology Open Systems Interconnection Systems Management: Alarm reporting function".
- [5] ETSI GS NFV-IFA 027: "Network Functions Virtualisation (NFV) Release 2; Management and Orchestration; Performance Measurements Specification".
- [6] ETSI GS NFV-SOL 013: "Network Functions Virtualisation (NFV) Release 2; Protocols and Data Models; Specification of common aspects for RESTful NFV MANO APIs".

#### 2.2 Informative references

References are either specific (identified by date of publication and/or edition number or version number) or non-specific. For specific references, only the cited version applies. For non-specific references, the latest version of the referenced document (including any amendments) applies.

NOTE: While any hyperlinks included in this clause were valid at the time of publication, ETSI cannot guarantee their long term validity.

The following referenced documents are not necessary for the application of the present document but they assist the user with regard to a particular subject area.

- [i.1] ETSI GS NFV 003: "Network Functions Virtualisation (NFV); Terminology for Main Concepts in NFV".
- [i.2] ETSI GS NFV-SOL 003: "Network Functions Virtualisation (NFV) Release 2; Protocols and Data Models; RESTful protocols specification for the Or-Vnfm Reference Point".
- [i.3] ETSI GS NFV-SOL 001: "Network Functions Virtualisation (NFV) Release 2; Protocols and Data Models; NFV descriptors based on TOSCA specification".

[i.4] OpenAPI Specification.

NOTE: Available at <a href="https://github.com/OAI/OpenAPI-Specification.">https://github.com/OAI/OpenAPI-Specification.</a>

[i.5] ETSI GS NFV-SOL 002 (V2.3.1): "Network Functions Virtualisation (NFV) Release 2; Protocols

and Data Models; RESTful protocols specification for the Ve-Vnfm Reference Point".

[i.6] ETSI GS NFV-SOL 002 (V2.4.1): "Network Functions Virtualisation (NFV) Release 2; Protocols

and Data Models; RESTful protocols specification for the Ve-Vnfm Reference Point".

[i.7] ETSI GS NFV-SOL 002 (V2.5.1): "Network Functions Virtualisation (NFV) Release 2; Protocols

and Data Models; RESTful protocols specification for the Ve-Vnfm Reference Point".

## 3 Definition of terms, symbols and abbreviations

#### 3.1 Terms

For the purposes of the present document, the terms given in ETSI GS NFV 003 [i.1] and the following apply:

**LCM workflow:** set of operations, including resource management operations towards the VIM, that are executed by the VNFM to perform a lifecycle management operation

NOTE: Examples for LCM workflows are VNFM-internal procedures associated with an LCM operation, and

LCM scripts contained in the VNF package.

#### 3.2 Symbols

Void.

#### 3.3 Abbreviations

For the purposes of the present document, the following abbreviations apply:

API Application Programming Interface

CP Connection Point CPD CP Descriptor

DHCP Dynamic Host Configuration Protocol

EM Element Manager

ETSI European Telecommunications Standards Institute

FM Fault Management
GS Group Specification
GUI Graphical User Interface
HTML Hypertext Markup Language
HTTP Hypertext Transfer Protocol

HTTPS HTTP Secure

IETF Internet Engineering Task Force IFA Interfaces and Architecture

IP Internet Protocol

ITU-T International Telecommunications Union - Telecommunication

JSON JavaScript Object Notation LCCN Life Cycle Change Notification

LCM Lifecycle Management MAC Media Access Control

MANO MANagement and Orchestration NFV Network Functions Virtualisation

NFVO NFV Orchestrator NS Network Service

PM Performance Management

REST Representational State Transfer

RFC Request for Comments

TOSCA Topology and Orchestration Specification for Cloud Applications

URI Uniform Resource Identifier

VDU Virtualisation Deployment Unit

VIM Virtualised Infrastructure Manager

VL Virtual Link VLD VL Descriptor

VNF Virtualised Network Function

VNFC VNF Component VNFD VNF Descriptor

VNFLCM Virtualised Network Function Lifecycle Management

VNFM VNF Manager

### 4 General aspects

#### 4.1 Overview

The present document defines the protocol and data model for the following interfaces used over the Ve-Vnfm reference point, in the form of RESTful Application Programming Interfaces (APIs) specifications:

- VNF Lifecycle Management interface (as produced by the VNFM towards the EM/VNF)
- VNF Performance Management interface (as produced by the VNFM towards the EM)
- VNF Fault Management interface (as produced by the VNFM towards the EM)
- VNF Indicator interface (as produced by the EM/VNF towards the VNFM)
- VNF Configuration interface (as produced by the VNF towards the VNFM)

The design of the protocol and data model for the above interfaces is based on the information model and requirements defined in ETSI GS NFV-IFA 008 [1]. In clause 4, general aspects are specified that apply to multiple APIs on the Ve-Vnfm reference point. In addition, the provisions in clauses 4.5, 6.8 and 9 of ETSI GS NFV-SOL 013 [6] define common aspects of RESTful NFV MANO APIs, and shall apply for all APIs denined in the present document.

In the subsequent clauses, the protocol and data models for the individual interfaces are specified. Per interface, the resource structure with associated HTTP methods is defined and applicable flows are provided. Further, the resources and the data model are specified in detail.

Annex A provides the mapping of the combination of resources and methods defined in the present document to the operations defined in ETSI GS NFV-IFA 008 [1]. Annex B contains explanations of key concepts.

Even though the different interfaces defined in the present document are related, implementations shall not assume a particular order of messages that arrive via different interfaces.

- 4.2 Void
- 4.3 Void

#### 4.4 Common data types

#### 4.4.1 Structured data types

#### 4.4.1.1 Introduction

This clause defines data structures that are referenced from data structures in multiple interfaces. In addition, the structured data types defined in clause 7.1 of ETSI GS NFV-SOL 013 [6] shall apply.

- 4.4.1.2 Void
- 4.4.1.3 Void
- 4.4.1.3a Void
- 4.4.1.4 Void

#### 4.4.1.5 Type: VnfInstanceSubscriptionFilter

This type represents subscription filter criteria to match VNF instances. It shall comply with the provisions defined in table 4.4.1.5-1.

Table 4.4.1.5-1: Definition of the VnfInstanceSubscriptionFilter data type

Attribute name	Data type	Cardinality	Description	
vnfdlds	Identifier	0N	If present, match VNF instances that were created based on a VNFD identified by one of the vnfdld values listed in this attribute. See note 1.	
vnfProductsFromProviders	Structure (inlined)	0N	If present, match VNF instances that belong to VNF products from certain providers. See note 1.	
>vnfProvider	String	1	Name of the VNF provider to match.	
>vnfProducts	Structure (inlined)	0N	If present, match VNF instances that belong to VNF products with certain product names, from one particular provider.	
>>vnfProductName	String	1	Name of the VNF product to match.	
>>versions	Structure (inlined)	0N	If present, match VNF instances that belong to VNF products with certain versions and a certain product name, from one particular provider.	
>>>vnfSoftwareVersion	Version	1	Software version to match.	
>>>vnfdVersions	Version	0N	If present, match VNF instances that belong to VNF products with certain VNFD versions, a certain software version and a certain product name, from one particular provider.	
vnflnstancelds	Identifier	0N	If present, match VNF instances with an instance identifier listed in this attribute. See note 2.	
vnfInstanceNames	String	0N	If present, match VNF instances with a VNF Instance Name listed in this attribute. See note 2.	

NOTE 1: The attributes "vnfdlds" and "vnfProductsFromProviders" are alternatives to reference to VNF instances that are based on certain VNFDs in a filter. They should not be used both in the same filter instance, but one alternative should be chosen.

NOTE 2: The attributes "vnfInstanceIds" and "vnfInstanceNames" are alternatives to reference to particular VNF instances in a filter. They should not be used both in the same filter instance, but one alternative should be chosen.

#### 4.4.1.6 Type: ApiVersionInformation

This type represents API version information. It shall comply with the provisions defined in table 4.4.1.6-1.

Table 4.4.1.6-1: ApiVersionInformation data type

Data type	Cardinality	Description		
String	1	Specifies the URI prefix for the API, in the following form {apiRoot}/{apiName}/{apiMajorVersion}/		
Structure (inlined)	1N	Version(s) supported for the API signaled by the uriPrefix attribute.		
String	1	Identifies a supported version. The value of the version attribute shall be a version identifier as specified in clause 4.6.1.		
Boolean	01	If such information is available, this attribute indicates whether use of the version signaled by the version attribute is deprecated (true) or not (false).		
		See note.		
DateTime	01	The date and time after which the API version will no longer be supported.		
		This attribute may be included if the value of the isDeprecated attribute is set to true and shall be absent otherwise.		
	String  Structure (inlined)  String  Boolean	String 1 Structure (inlined) 1N String 1 Boolean 01		

#### 4.4.2 Simple data types and enumerations

#### 4.4.2.1 Introduction

This clause defines simple data types and enumerations that can be referenced from data structures defined in multiple interfaces.

#### 4.4.2.2 Simple data types

Table 4.4.2.2-1 defines simple data types for reference from data type definitions in the present document. In addition, the simple data types defined in clause 7.2.2 of ETSI GS NFV-SOL 013 [6] shall apply.

Table 4.4.2.2-1: Simple data types

Type name	Description
IdentifierInVnfd	An identifier that is unique within a VNF descriptor. Representation: string of variable length.
IdentifierInVim	An identifier maintained by the VIM or other resource provider. It is expected to be unique within the VIM instance. Representation: string of variable length.
IdentifierInVnf	An identifier that is unique for the respective type within a VNF instance, but that need not be globally unique. Representation: string of variable length.
IdentifierLocal	An identifier that is unique within a limited local scope other than above listed identifiers, such as within a complex data structure or within a request-response pair. Representation: string of variable length.

#### 4.4.2.3 Enumerations

The enumerations defined in clause 7.2.3 of ETSI GS NFV-SOL 013 [6] shall apply to be available for referencing from data type definitions in the presend document.

- 4.5 Void
- 4.6 Void
- 4.7 Void

## 5 VNF Lifecycle Management interface

#### 5.1 Description

This interface allows the VNF/EM to invoke VNF lifecycle management operations of VNF instances towards the VNFM, and to subscribe to notifications regarding VNF lifecycle changes provided by the VNFM.

The operations defined for VNF through this interface are:

- Query VNF
- Scale VNF
- Scale VNF to Level
- Heal VNF
- Get Operation Status
- Subscribe
- Query Subscription Information
- Terminate Subscription
- Notify

The operations defined for EM through this interface are:

- Create VNF Identifier
- Query VNF
- Modify VNF Information
- Delete VNF Identifier
- Instantiate VNF
- Scale VNF
- Scale VNF to Level
- Change VNF Flavour
- Terminate VNF
- Heal VNF
- Operate VNF
- Change external VNF connectivity
- Get Operation Status

- Subscribe
- Query Subscription Information
- Terminate Subscription
- Notify

This interface also enables to invoke error handling procedures (Retry, Rollback, Cancel, Fail) on the actual VNF lifecycle management operation occurrences, and API version retrieval.

#### 5.1a API version

For the VNF lifecycle management interface as specified in the present document, the MAJOR version field shall be 1 and the MINOR version field shall be 2, and the PATCH version field shall be 0 (see clause 9.1 of ETSI GS NFV-SOL 013 [6] for a definition of the version fields). Consequently, the {apiMajorVersion} URI variable shall be set to "v1".

NOTE: The MINOR version 0 corresponds to the version of the API specified in version 2.3.1 of the present document [i.5], the MINOR version 1 corresponds to the version of the API specified in version 2.4.1 of the present document [i.6], and the MINOR version 2 corresponds to the version of the API specified in the version 2.5.1 of the present document [i.7].

#### 5.2 Resource structure and methods

All resource URIs of the API shall use the base URI specification defined in clause 4.1 of ETSI GS NFV-SOL 013 [6]. The string "vnflcm" shall be used to represent {apiName}. All resource URIs in the clauses below are defined relative to the above base URI.

Figure 5.2-1 shows the overall resource URI structure defined for the VNF lifecycle management interface.

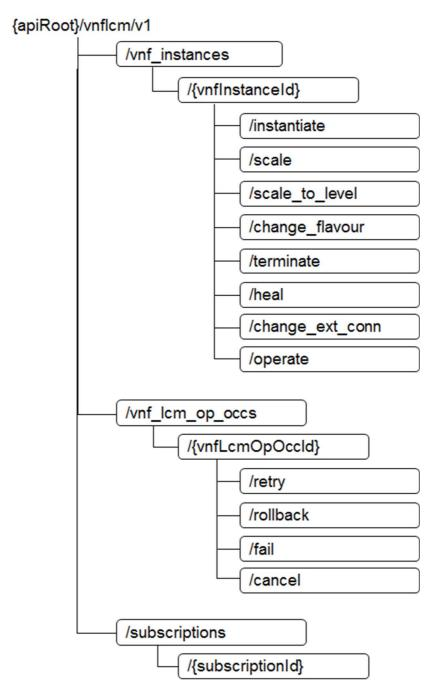


Figure 5.2-1: Resource URI structure of the VNF Lifecycle Management Interface

Table 5.2-1 lists the individual resources defined, and the applicable HTTP methods.

The VNFM shall support responding to requests for all HTTP methods on the resources in table 5.2-1 that are marked as "M" (mandatory) in the "Cat" column. The VNFM shall also support the "API versions" resources as specified in clause 9.3.2 of ETSI GS NFV-SOL 013 [6].

Table 5.2-1: Resources and methods overview of the VNF Lifecycle Management interface

Resource name	Resource URI	HTTP Method	CAT	Meaning	
VNF instances	/vnf_instances	GET	М	Query multiple VNF instances	
		POST	М	Create a new "Individual VNF instance" resource	
Individual VNF instance	/vnf_instances/{vnfInstanceId}	GET	М	Read an "Individual VNF instance" resource	
		PATCH	М	Modify VNF instance information	
		DELETE	М	Delete and "Individual VNF instance" resource	
Instantiate VNF task	/vnf_instances/{vnfInstanceId} /instantiate	POST	М	Instantiate a VNF	
Scale VNF task	/vnf_instances/{vnfInstanceId} /scale	POST	М	Scale a VNF instance incrementally	
Scale VNF to Level task	/vnf_instances/{vnfInstanceId} /scale_to_level	POST	М	Scale a VNF instance to a target level	
Change VNF flavour task	/vnf_instances/{vnflnstanceId} /change_flavour	POST	М	Change the deployment flavour of a VNF instance	
Terminate VNF task	/vnf_instances/{vnflnstanceld} /terminate	POST	М	Terminate a VNF instance	
Heal VNF task	/vnf_instances/{vnfInstanceId} /heal	POST	М	Heal a VNF instance	
Operate VNF task	/vnf_instances/{vnfInstanceId} /operate	POST	М	Operate a VNF instance	
Change external VNF connectivity task	/vnf_instances/{vnfInstanceId} /change_ext_conn	POST	М	Change the external connectivity of a VNF instance	
VNF LCM operation occurrences	/vnf_lcm_op_occs	GET	М	Query information about multiple VNF lifecycle management operation occurrences	
Individual VNF LCM operation occurrence	/vnf_lcm_op_occs/{vnfLcmOp OccId}	GET	М	Read information about an "Individual VNF lifecycle management operation occurrence" resource	
Retry operation task	/vnf_lcm_op_occs/{vnfLcmOp Occld}/retry	POST	М	Retry a VNF lifecycle management operation occurrence	
Rollback operation task	/vnf_lcm_op_occs/{vnfLcmOp Occld}/rollback	POST	М	Rollback a VNF lifecycle management operation occurrence	
Fail operation task	/vnf_lcm_op_occs/{vnfLcmOp Occld}/fail	POST	М	Mark a VNF lifecycle management operation occurrence as failed	
Cancel operation task	/vnf_lcm_op_occs/{vnfLcmOp OccId}/cancel	POST	М	Cancel a VNF lifecycle management operation occurrence	
Subscriptions	/subscriptions	POST	М	Subscribe to VNF lifecycle change notifications	
		GET	M	Query multiple subscriptions	
Individual subscription	/subscriptions/{subscriptionId}	GET	М	Read an "Individual subscription" resource	
		DELETE	М	Terminate a subscription	
Notification endpoint	(client-provided)	POST	(*)	Notify about VNF lifecycle change. (*) See note.	
		GET	(*)	Test the notification endpoint. (*) see note.	
				ne "Notification endpoint" resource e POST method on the "Subscriptions"	

The VNFM shall support invoking the HTTP methods defined for the "Notification endpoint" resource exposed by the EM or VNF. If the EM or VNF supports invoking the POST method on the "Subscriptions" resource towards the VNFM, it shall also support responding to the HTTP requests defined for the "Notification endpoint" resource.

## 5.3 Sequence diagrams (informative)

#### 5.3.1 Flow of the creation of a VNF instance resource

This clause describes the procedure for the creation of an "Individual VNF instance" resource.

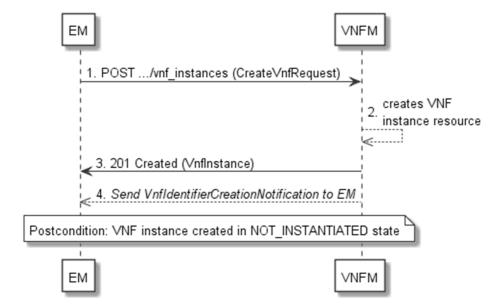


Figure 5.3.1-1: Flow of the creation of a VNF instance resource

NOTE: Due to possible race conditions, the 201 response and the VnfIdentifierCreationNotification can arrive in any order at the EM.

The procedure consists of the following steps as illustrated in figure 5.3.1-1:

- 1. The EM sends a POST request to the "VNF Instances" resource including in the payload body a data structure of type "CreateVnfRequest".
- 2. The VNFM creates a new "Individual VNF instance" resource in NOT\_INSTANTIATED state, and the associated VNF instance identifier.
- 3. The VNFM returns a 201 Created response containing a representation of the "Individual VNF instance" resource just created by the VNFM, and provides the URI of the newly-created resource in the "Location" HTTP header.
- 4. The VNFM sends a VNF Identifier Creation Notification (see clause 5.3.9) to the EM to indicate the creation of the "Individual VNF instance" resource and the associated VNF instance identifier.

**Postcondition:** Upon successful completion, a new "Individual VNF instance" resource has been created in "NOT\_INSTANTIATED" state.

#### 5.3.2 Flow of the deletion of a VNF instance resource

This clause describes the procedure for the deletion of an "Individual VNF instance" resource.

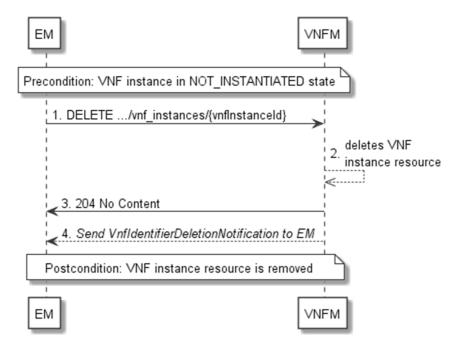


Figure 5.3.2-1: Flow of the deletion of a VNF instance resource

NOTE: Due to possible race conditions, the 204 response and the VnfIdentifierDeletionNotification can arrive in any order at the EM.

**Precondition:** The resource representing the VNF instance to be deleted needs to be in NOT\_INSTANTIATED state.

The procedure consists of the following steps as illustrated in figure 5.3.2-1:

- 1. EM sends a DELETE request to the "Individual VNF Instance" resource.
- 2. The VNFM deletes the "Individual VNF instance" resource and the associated VNF instance identifier.
- 3. The VNFM returns a "204 No Content" response with an empty payload body.
- 4. The VNFM sends to the EM a VnfIdentifierDeletionNotification to indicate the deletion of the "Individual VNF instance" resource and the associated VNF instance identifier.

**Postcondition:** The resource representing the VNF instance has been removed from the list of VNF instance resources.

**Error handling:** If the "Individual VNF instance" resource is not in NOT\_INSTANTIATED state, the VNFM rejects the deletion request.

## 5.3.3 Flow of VNF lifecycle management operations triggered by task resources

This clause describes the general sequence for VNF Lifecycle Management operations that operate on VNF instance resource and are triggered by task resources. The flows for these operations are very similar. The differences between the individual operations are covered in the table at the end of this clause.

This flow is applicable to the following operations:

- Instantiate VNF
- Scale VNF
- Scale VNF to Level
- Change VNF flavour
- Operate VNF

- Heal VNF
- Change external VNF connectivity
- Terminate VNF

Figure 5.3.3-1 illustrates the general lifecycle management flow. Placeholders in this flow allow for differentiating between the operations and are marked with double angular brackets "<<...>>".

NOTE 1: The consumer can be either EM or VNF depending on the operations.

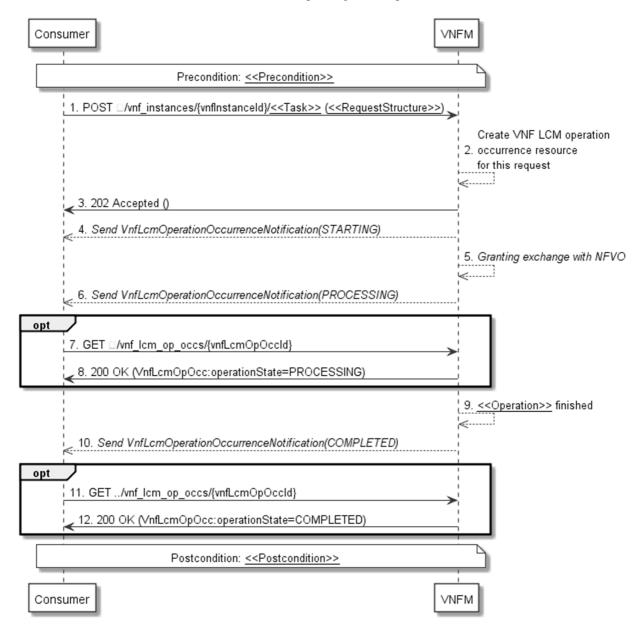


Figure 5.3.3-1: General flow of VNF lifecycle management operations triggered by task resources

NOTE 2: Due to possible race conditions, the 202 response and the "STARTING" VnfLcmOperationOccurrenceNotification can arrive in any order at the Consumer (EM/VNF).

**Precondition:** The precondition depends on the actual operation and is described by the template parameter << Precondition>> in the tables below.

A VNF lifecycle operation, as illustrated in figure 5.3.3-1, consists of the following steps:

- 1. The Consumer sends a POST request to the <<Task>> resource that represents the lifecycle operation to be executed on the VNF instance, and includes in the payload body a data structure of type <<RequestStructure>>. The name <<Task>> of the task resource and the <<RequestStructure>> depend on the operation and are described in the tables below.
- 2. The VNFM creates a new "Individual VNF LCM operation occurrence" resource for the request.
- 3. The VNFM returns a "202 Accepted" response with an empty payload body and a "Location:" HTTP header that points to the new "Individual VNF LCM operation occurrence" resource, i.e. it includes the URI of that resource which is ".../vnf\_lcm\_op\_occs/{vnfLcmOpOccId}". See note 2.
- 4. The VNFM sends to the Consumer a lifecycle management operation occurrence notification (see clause 5.3.9) to indicate the start of the lifecycle management operation occurrence with the "STARTING" state. See note 2.
- 5. VNFM and NFVO exchange granting information.
- 6. The VNFM sends to the Consumer a VNF lifecycle management operation occurrence notification (see clause 5.3.9) to indicate that the VNF LCM operation occurrence enters the "PROCESSING" state.
- 7. If desired, the Consumer can poll the "Individual VNF LCM operation occurrence" resource to obtain information about the ongoing operation by sending a GET request to the resource that represents the VNF LCM operation occurrence.
- 8. In the response to that request, the VNFM returns to the Consumer information of the operation, such as the operation status, by providing in the payload body a data structure of type "VnfLcmOpOcc".
- 9. The VNFM has finished the operation << Operation>>.
- 10. The VNFM sends a VNF lifecycle management operation occurrence notification (see clause 5.3.9) to indicate the completion of the lifecycle management operation occurrence with the success state "COMPLETED".
- If desired, the Consumer can send a new GET request to the "Individual VNF LCM operation occurrence" resource.
- 12. In the response to that request, the VNFM returns to the Consumer information about the result of the operation, by providing in the payload body a data structure of type "VnfLcmOpOcc".

**Postcondition:** The postcondition depends on the actual operation and is described by the template parameter << Postcondition>> in table 5.3.3-1.

**Error handling:** If the VNF lifecycle management operation fails, error information is provided in the notification message that reports the erroneous completion of the procedure, and is also available in the resource that represents the actual VNF lifecycle management operation occurrence related to this VNF lifecycle management operation. Table 5.3.3-1 defines how the flow described above is parameterized for the different VNF lifecycle management operations.

Table 5.3.3-1: Parameterization of the flow for different VNF lifecycle management operations

Operation	Precondition	Task	RequestStructure	Postcondition
Instantiate VNF	VNF instance created and in NOT_INSTANTIATED state	instantiate	InstantiateVnfRequest	VNF instance in INSTANTIATED state
Scale VNF	VNF instance in INSTANTIATED state	scale	ScaleVnfRequest	VNF instance still in INSTANTIATED state and VNF has been scaled
Scale VNF to Level	VNF instance in INSTANTIATED state	scale_to_level	ScaleVnfToLevel Request	VNF instance still in INSTANTIATED state and VNF has been scaled
Change VNF flavor	VNF instance in INSTANTIATED state	change_flavour	ChangeVnfFlavour Request	VNF instance still in INSTANTIATED state and VNF deployment flavour changed
Operate VNF	VNF instance in INSTANTIATED state	operate	OperateVnfRequest	VNF instance still in INSTANTIATED state and VNF operational state changed
Heal VNF	VNF instance in INSTANTIATED state	heal	HealVnfRequest	VNF instance still in INSTANTIATED state
Change external VNF connectivity	VNF instance in INSTANTIATED state	change_ext_con n	ChangeExtVnfConnectiv ityRequest	VNF instance still in INSTANTIATED state and external connectivity of the VNF is changed
Terminate VNF	VNF instance in INSTANTIATED state	terminate	TerminateVnfRequest	VNF instance in NOT_INSTANTIATED state

#### 5.3.4 Flow of automatic invocation of VNF scaling and VNF healing

This clause describes the sequence for the automatic invocation of "Scale VNF", "Scale VNF to Level" and "Heal VNF" operations by the VNFM, also known as "auto-scale" and "auto-heal". The criteria based on which the VNFM decides when to invoke an automatic scaling or automatic healing are outside the scope of the present document and can include certain changes in monitoring parameters that are monitored by the VNFM by PM jobs or thresholds, changes in VNF indicator values that are polled by the VNFM or that are reported to the VNFM via

"VnfIndicatorValueChangeNotification" messages. Auto-scaling and auto-healing can be enabled and disabled by the EM by modifying the appropriate "isAutoscaleEnabled" and "isAutohealEnabled" configurable properties of the VNF using the sequence flow according to clause 5.3.6.

This flow is applicable to the automatic invocation of the following operations:

- Scale VNF
- Scale VNF to Level
- Heal VNF

Figure 5.3.4-1 illustrates the flow.

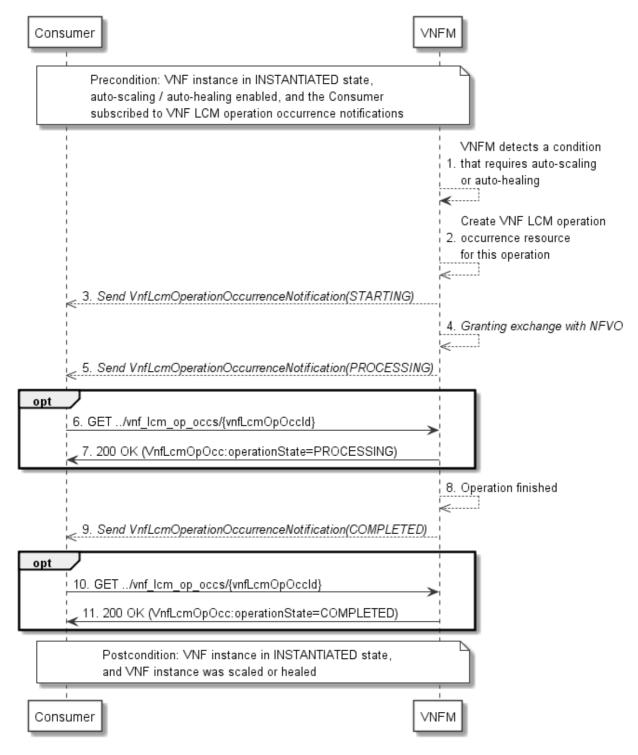


Figure 5.3.4-1: Flow of auto-scaling and auto-healing

**Precondition:** The VNF instance is in INSTANTIATED state, auto-scaling/auto-healing is enabled, and the Consumer is subscribed to VNF LCM operation occurrence notifications.

The automatic invocation of a VNF scaling or VNF healing operation, as illustrated in figure 5.3.4-1, consists of the following steps:

- 1. The VNFM detects a condition that triggers auto-scaling (Scale VNF or Scale VNF To Level) or auto-healing (Heal VNF) of the VNF, and selects the appropriate parameters for the operation.
- 2. The VNFM creates an "Individual VNF LCM operation occurrence" resource for the operation.

- 3. The VNFM sends to the Consumer a VNF lifecycle management operation occurrence notification (see clause 5.3.9) to indicate the start of the lifecycle management operation occurrence.
- 4. The VNFM and the NFVO exchange granting information.
- 5. The VNFM sends to the Consumer a VNF lifecycle management operation occurrence notification (see clause 5.3.9) to indicate that the VNF LCM operation occurrence enters the "PROCESSING" state.
- 6. If desired, the Consumer can poll the "Individual VNF lifecycle management operation occurrence" resource to obtain information about the ongoing operation by sending a GET request to the resource that represents the VNF lifecycle management operation occurrence.
- 7. In the response to that request, the VNFM returns to the Consumer information of the operation, such as the operation status, by providing in the payload body a data structure of type "VnfLcmOpOcc".
- 8. The VNFM has finished the operation.
- 9. The VNFM sends a VNF lifecycle management operation occurrence notification (see clause 5.3.9) to indicate the completion of the lifecycle management operation occurrence.
- 10. If desired, the Consumer can send a new GET request to the "Individual VNF lifecycle management operation occurrence" resource.
- 11. In the response to that request, the VNFM returns to the Consumer information about the result of the operation, by providing in the payload body a data structure of type "VnfLcmOpOcc".

**Postcondition:** The VNF instance in INSTANTIATED state, and the VNF instance has been scaled or healed as appropriate.

**Error handling:** If the VNF lifecycle management operation fails, error information is provided in the notification message that reports the erroneous completion of the procedure, and is also available in the resource that represents the actual VNF lifecycle management operation occurrence related to this VNF lifecycle management operation.

#### 5.3.5 Flow of the Query VNF operation

This clause describes a sequence for querying/reading information about a VNF instance.

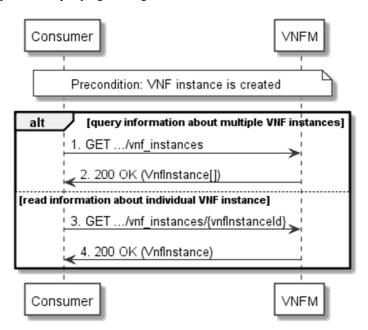


Figure 5.3.5-1: Flow of VNF instance query/read

**Precondition:** The resource representing the VNF instance has been created.

VNF instance query, as illustrated in figure 5.3.5-1, consists of the following steps:

- 1. If the Consumer intends to query all VNF instances, it sends a GET request to the "VNF instances" resource.
- 2. The VNFM returns a "200 OK" response to the Consumer, and includes zero or more data structures of type "VnfInstance" in the payload body.
- 3. If the Consumer intends to read information about a particular VNF instance, it sends a GET request to the "Individual VNF instance" resource, addressed by the appropriate VNF instance identifier in its resource URI.
- 4. The VNFM returns a "200 OK" response to the Consumer, and includes one data structure of type "VnfInstance" in the payload body.

**Error handling:** In case of failure, appropriate error information is provided in the response.

#### 5.3.6 Flow of the Modify VNF Information operation

This clause describes a sequence for updating information about a VNF instance.

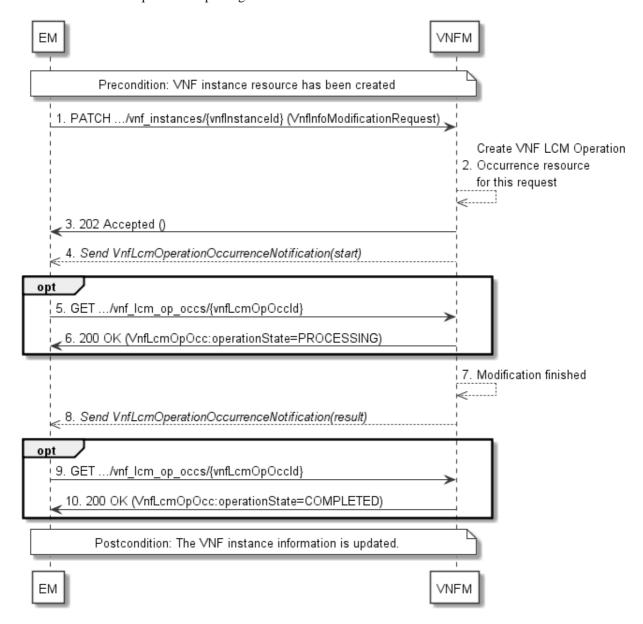


Figure 5.3.6-1: Flow of the modification of VNF instance information

NOTE: Due to possible race conditions, the 202 response and the VnfLcmOperationOccurrenceNotification can arrive in any order at the EM.

**Precondition:** The resource representing the VNF instance has been created.

Updating the VNF instance information, as illustrated in figure 5.3.6-1, consists of the following steps:

- 1. The EM sends a PATCH request to the "Individual VNF instance" resource of the VNF instance that is to be operated and includes in the payload body a data structure of type "VnfInfoModificationRequest".
- 2. The VNFM creates an Individual "VNF LCM operation occurrence" resource for the request.
- 3. The VNFM returns a "202 Accepted" response with an empty payload body and a "Location" HTTP header that points to the new "Individual VNF LCM operation occurrence" resource, i.e. it includes the URI of that resource which is ".../vnf\_lcm\_op\_occs/{vnfLcmOpOccId}\".
- 4. The VNFM sends to the EM a lifecycle management operation occurrence notification (see clause 5.3.9) to indicate the start of the operation.
- 5. If desired, the EM can poll the "Individual VNF LCM operation occurrence" resource to obtain information about the ongoing operation by sending a GET request to the resource that represents the VNF lifecycle management operation occurrence.
- 6. In the response to that request, the VNFM returns to the EM information of the operation, such as the operation status, by providing in the payload body a data structure of type "VnfLcmOpOcc".
- 7. The VNFM has finished the modification operation.
- 8. The VNFM sends a lifecycle management operation occurrence notification (see clause 5.3.9) to indicate the completion of the operation, and the performed changes.
- 9. If desired, the EM can send a new GET request to the "Individual VNF LCM operation occurrence" resource.
- 10. In the response to that request, the VNFM returns to the EM information about the result of the operation, by providing in the payload body a data structure of type "VnfLcmOpOcc".

**Postcondition:** Upon successful completion, information of the VNF instance is updated.

**Error handling:** If the updating of VNF instance information fails, error information is provided in the notification message that reports the erroneous completion of the procedure, and is also available in the resource that represents the actual VNF lifecycle management operation occurrence related to this VNF LCM operation.

#### 5.3.7 Flow of the Get Operation Status operation

This clause describes a sequence for obtaining the status of a VNF lifecycle management operation occurrence.

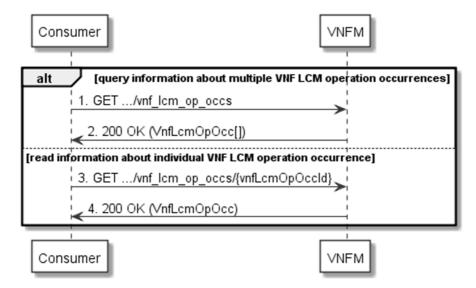


Figure 5.3.7-1: Flow of Get VNF lifecycle operation status

Obtaining the VNF lifecycle operation status, as illustrated in figure 5.3.7-1, consists of the following steps:

- 1) If the Consumer intends to query all VNF lifecycle management operation occurrences, it sends a GET request to the "VNF LCM operation occurrences" resource.
- 2) The VNFM returns a "200 OK" response to the Consumer, and includes zero or more data structures of type "VnfLcmOpOcc" in the payload body.
- 3) If the Consumer intends to read information about a particular VNF LCM operation occurrence, it sends a GET request to the "Individual VNF LCM operation occurrence" resource, addressed by the appropriate VNF LCM operation occurrence identifier in its resource URI.
- 4) The VNFM returns a "200 OK" response to the Consumer, and includes one data structure of type "VnfLcmOpOcc" in the payload body.

**Error handling:** In case of failure, appropriate error information is provided in the response.

#### 5.3.8 Flow of managing subscriptions

This clause describes the procedure for creating, querying/reading and terminating subscriptions to notifications related to VNF lifecycle management.

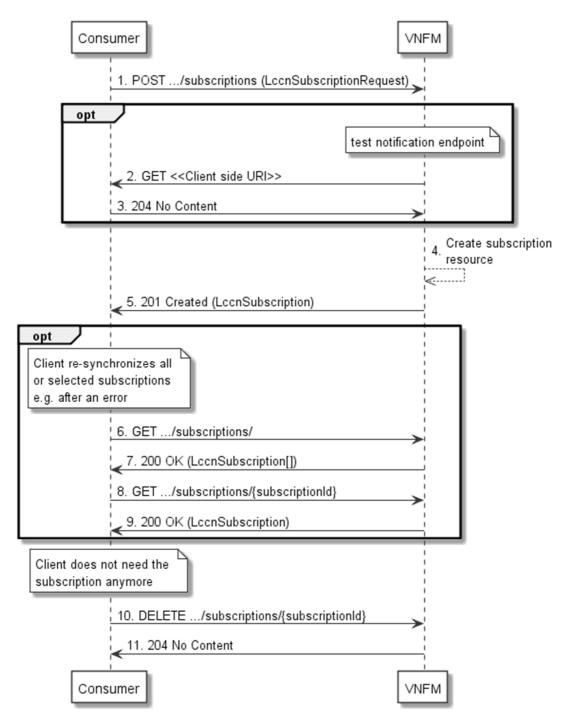


Figure 5.3.8-1: Flow of managing subscriptions

The procedure consists of the following steps as illustrated in figure 5.3.8-1.

- 1) The Consumer sends a POST request to the "Subscriptions" resource including in the payload body a data structure of type "LccnSubscriptionRequest". That data structure contains filtering criteria and a client side URI to which the VNFM will subsequently send notifications about events that match the filter.
- 2) Optionally, to test the notification endpoint that has been registered by the Consumer as part of the subscription, the VNFM sends a GET request to the notification endpoint URI.
- 3) In that case, the Consumer returns a "204 No Content" response to indicate success.
- 4) The VNFM creates a new subscription to notifications related to VNF lifecycle changes, and an "Individual subscription" resource that represents this subscription.

- 5) The VNFM returns a 201 Created response containing a data structure of type "LccnSubscription" representing the "Individual subscription" resource just created by the VNFM, and provides the URI of the newly-created resource in the "Location" HTTP header.
- 6) If desired, e.g. to recover from an error situation, the Consumer may query information about its subscriptions by sending a GET request to the resource representing the subscriptions.
- 7) In that case, the VNFM returns a "200 OK" response that contains zero or more representations of all existing subscriptions that were created by the Consumer.
- 8) If desired, e.g. to recover from an error situation, the Consumer may read information about a particular subscription by sending a GET request to the resource representing that individual subscription.
- 9) In that case, the VNFM returns a "200 OK" response that contains a representation of that individual subscription.
- 10) If the Consumer does not need the subscription anymore, it terminates the subscription by sending a DELETE request to the resource that represents the individual subscription to remove.
- 11) The Consumer acknowledges the successful termination of the subscription by returning a "204 No Content" response.

Error handling: The VNFM rejects a subscription if the subscription information is not valid: endpoint cannot be reached, subscription information is malformed, etc.

#### 5.3.9 Flow of sending notifications

This clause describes the procedure for sending notifications.

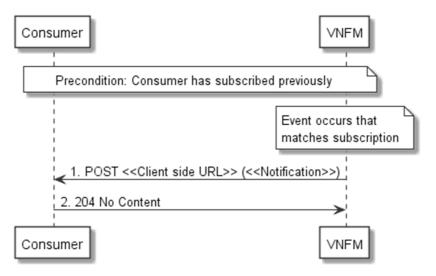


Figure 5.3.9-1: Flow of sending notifications

The procedure consists of the following steps as illustrated in figure 5.3.9-1.

**Precondition:** The Consumer has subscribed previously to notifications related to VNF lifecycle management:

- 1) If an event occurs that matches the filtering criteria which are part of the subscription, the VNFM generates a notification that includes information about the event, and sends it in the body of a POST request to the URI which the Consumer has registered as part of the subscription request. The variable <<Notification>> in the flow is a placeholder for the different types of notifications that can be sent by this API (see clauses 7.5.2.5, 7.5.2.6 and 7.5.2.8).
- 2) The Consumer acknowledges the successful delivery of the notification by returning a "204 No Content" response.

**Error handling:** If the VNFM does not receive the "204 No Content" response from the Consumer, it can retry sending the notification.

#### 5.3.10 Flow of retrying a VNF lifecycle management operation

This clause describes a sequence for retrying a VNF lifecycle management operation occurrence that is represented by an "Individual VNF LCM operation occurrence" resource. Retry is used if an operation is in FAILED\_TEMP state, and there is reason to believe that the operation will eventually succeed when retried, for instance because obstacle that led to an error during the execution of the LCM operation have been removed by an automated procedure, or by manual intervention. The "retry" operation is also called "idempotent retry" because it is possible to invoke retry multiple times, without side effects.

A comprehensive description of the handling of VNF lifecycle management errors is provided in clause 5.6.

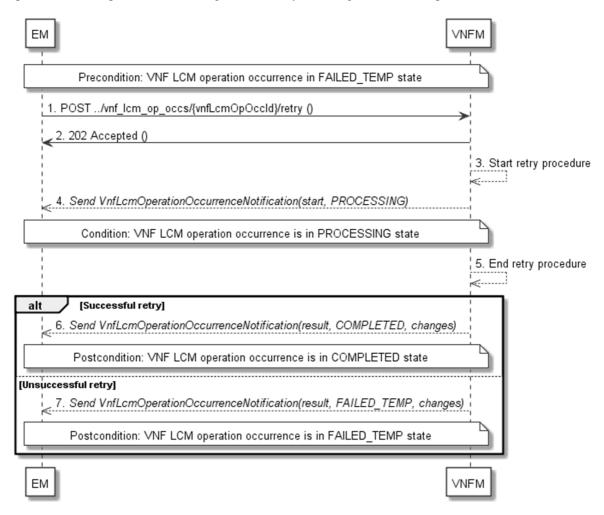


Figure 5.3.10-1: Flow of retrying a VNF lifecycle management operation

NOTE: Due to possible race conditions, the 202 response and the "PROCESSING" VnfLcmOperationOccurrenceNotification can arrive in any order at the EM.

**Precondition:** The VNF lifecycle management operation occurrence is in FAILED\_TEMP state.

Retrying a VNF lifecycle operation, as illustrated in figure 5.3.10-1, consists of the following steps:

- 1) The EM sends a POST request with an empty body to the "Retry operation task" resource of the VNF LCM operation occurrence that is to be retried.
- 2) The VNFM returns a "202 Accepted" response.
- 3) The VNFM starts the retry procedure.
- 4) The VNFM sends a VNF lifecycle management operation occurrence notification of type "start" to indicate that the VNF LCM operation occurrence enters the "PROCESSING" state.

- 5) The VNFM finishes the retry procedure.
- 6) On successful retry, the VNFM sends a VNF lifecycle management operation occurrence notification (see clause 5.3.9) to indicate successful completion of the operation, and inform the EM about the virtualised resources changes.
- 7) On unsuccessful retry, the VNFM sends a VNF lifecycle management operation occurrence notification (see clause 5.3.9) to indicate an intermediate error (retry failed) of the operation, and to inform the EM about the virtualised resources changes.

**Postcondition:** The VNF lifecycle management operation occurrence is in one of the following states: FAILED\_TEMP, COMPLETED. COMPLETED is a terminal state (see clause 5.6.2.2).

**Error handling:** The operation is rejected in case the "Individual VNF LCM operation occurrence" resource is in any other state than FAILED\_TEMP, or in case Retry is not supported by for the particular VNF LCM operation for the particular VNF.

# 5.3.11 Flow of rolling back a VNF lifecycle management operation

This clause describes a sequence for rolling back a VNF lifecycle management operation occurrence that is represented by an "Individual VNF LCM operation occurrence" resource. Rollback can be used for example if an operation is in FAILED\_TEMP state, and there is no reason to believe that retrying the operation will eventually succeed.

A comprehensive description of the handling of VNF lifecycle management errors is provided in clause 5.6.

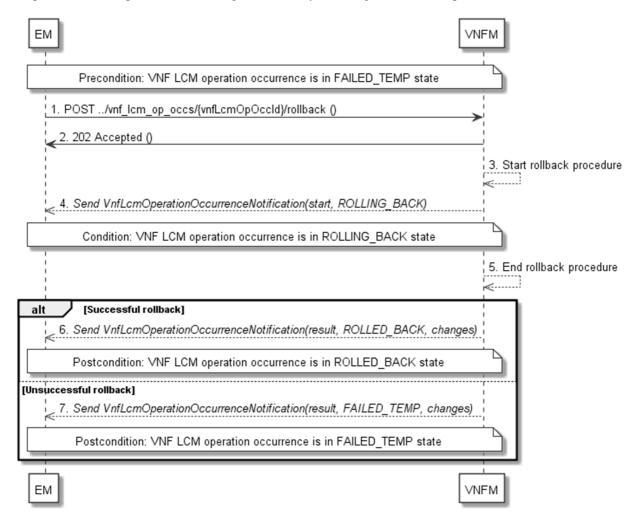


Figure 5.3.11-1: Flow of rolling back a VNF lifecycle management operation

NOTE: Due to possible race conditions, the 202 response and the "ROLLING\_BACK" VnfLcmOperationOccurrenceNotification can arrive in any order at the EM. **Precondition:** The VNF lifecycle management operation occurrence is in FAILED TEMP state.

Initiating the rollback of a VNF lifecycle management operation, as illustrated in figure 5.3.11-1, consists of the following steps:

- 1) The EM sends a POST request with an empty body to the "Rollback operation task" resource of the VNF LCM operation occurrence that is to be rolled back.
- 2) The VNFM returns a "202 Accepted" response.
- 3) The VNFM starts the rollback procedure.
- 4) The VNFM sends a VNF lifecycle management operation occurrence notification of type "start" to indicate that the VNF LCM operation occurrence enters the "ROLLING\_BACK" state.
- 5) The VNFM finishes the rollback procedure.
- 6) On successful rollback, the VNFM sends a VNF lifecycle management operation occurrence notification (see clause 5.3.9) to indicate successful completion of the operation, and inform the EM about the virtualised resources changes.
- 7) On unsuccessful retry, the VNFM sends a VNF lifecycle management operation occurrence notification (see clause 5.3.9) to indicate an intermediate error (rollback failed) of the operation, and to inform the EM about the virtualised resources changes.

**Postcondition:** The VNF lifecycle management operation occurrence is in one of the following states: FAILED\_TEMP, ROLLED\_BACK. ROLLED\_BACK is a terminal state (see clause 5.6.2.2).

**Error handling:** The operation is rejected in case the VNF lifecycle management operation occurrence is in any other state than FAILED\_TEMP, or in case Rollback is not supported for the particular VNF LCM operation for the particular VNF.

# 5.3.12 Flow of failing a VNF lifecycle management operation

This clause describes a sequence for declaring as "failed" a VNF lifecycle management operation occurrence that is represented by an "Individual VNF LCM operation occurrence" resource. If there is neither an assumption that the operation can eventually succeed after further retries, nor that the operation can be successfully rolled back, the operation can be declared as "failed". This will unblock the invocation of other LCM operations, such as HealVnf, or non-graceful VNF termination, on the affected VNF instance.

A comprehensive description of the handling of VNF lifecycle management errors is provided in clause 5.6.

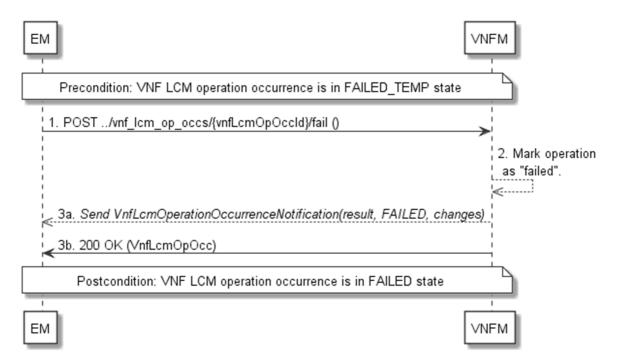


Figure 5.3.12-1: Flow of declaring a VNF lifecycle management operation as failed

NOTE: Due to possible race conditions, the 200 response and the "FAILED" VnfLcmOperationOccurrenceNotification can arrive in any order at the EM.

**Precondition:** The VNF lifecycle management operation occurrence is in FAILED\_TEMP state.

Declaring a VNF lifecycle management operation as failed, as illustrated in figure 5.3.12-1, consists of the following steps:

- 1) The EM sends a POST request with an empty body to the "Fail operation task" resource of the VNF LCM operation occurrence that is to be marked as failed.
- 2) The VNFM marks the operation as failed.
- 3) The VNFM sends a VNF lifecycle management operation occurrence notification (see clause 5.3.9) to indicate the final failure of the operation, and to inform the EM about the virtualised resources changes.
- 4) Furthermore, it returns a "200 OK" response, and includes in the body a VnfLcmOpOcc structure. The order in which the response and the notification arrive at the EM is not defined.

**Postcondition:** The VNF lifecycle management operation occurrence is FAILED state. This is a terminal state (see clause 5.6.2.2).

**Error handling:** The operation is rejected in case the VNF lifecycle management operation occurrence is in any other state than FAILED\_TEMP.

# 5.3.13 Flow of cancelling a VNF lifecycle management operation

This clause describes a sequence for cancelling an ongoing VNF LCM operation occurrence, or a rollback of a VNF LCM operation occurrence. The possibility and timing of cancellation is dependent on the implementation of the underlying lifecycle management operation.

A comprehensive description of the handling of VNF lifecycle management errors is provided in clause 5.6.

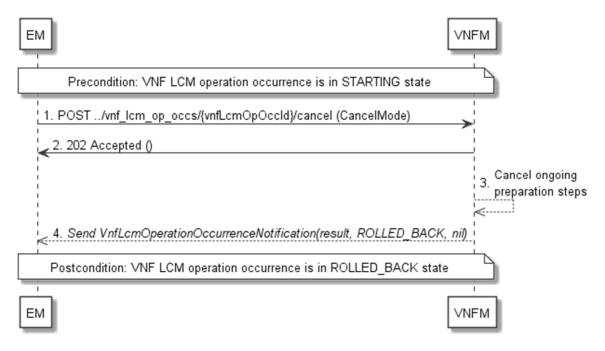


Figure 5.3.13-1: Flow of cancelling a VNF lifecycle management operation in "STARTING" state

NOTE 1: Due to possible race conditions, the 202 response and the "ROLLED\_BACK" VnfLcmOperationOccurrenceNotification can arrive in any order at the EM.

**Precondition:** The VNF lifecycle management operation occurrence is in STARTING state.

Cancelling a VNF lifecycle operation when it is in STARTING state, as illustrated in figure 5.3.13-1, consists of the following steps:

- 1) The EM sends a POST request with a "CancelMode" structure in the body to the "Cancel operation task" resource of the VNF LCM operation occurrence that is to be cancelled.
- 2) The VNFM returns a "202 Accepted" response.
- 3) The VNFM cancels the ongoing preparation operations.
- 4) The VNFM sends a VNF lifecycle management operation occurrence notification (see clause 5.3.9) to indicate an intermediate error (cancelled) of the operation, and to inform the EM that there were no virtualised resources changes.

Postcondition: The VNF lifecycle management operation occurrence is in ROLLED\_BACK state.

**Error handling:** The operation is rejected in case the VNF lifecycle operation occurrence is in any other state than STARTING.

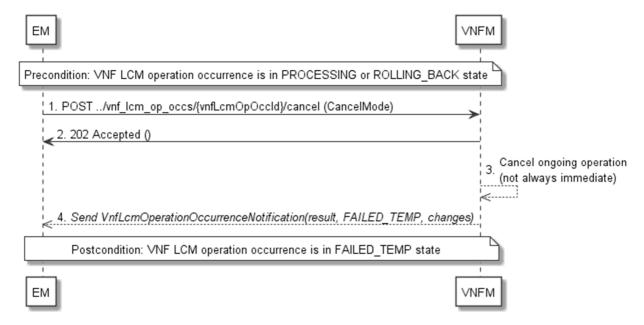


Figure 5.3.13-2: Flow of cancelling a VNF lifecycle management operation in "PROCESSING" or "ROLLING BACK" state

NOTE 2: Due to possible race conditions, the 202 response and the "FAILED\_TEMP" VnfLcmOperationOccurrenceNotification can arrive in any order at the EM.

Precondition: The VNF lifecycle management operation occurrence is in PROCESSING or ROLLING\_BACK state.

Cancelling a VNF lifecycle operation when it is in "PROCESSING" or "ROLLING\_BACK" state, as illustrated in figure 5.3.13-2, consists of the following steps:

- The EM sends a POST request with a "CancelMode" structure in the body to the "Cancel operation task" resource of the VNF LCM operation occurrence that is to be cancelled.
- 2) The VNFM returns a "202 Accepted" response.
- 3) The VNFM cancels the ongoing LCM operation. This can take some time.
- 4) The VNFM sends a VNF lifecycle management operation occurrence notification (see clause 5.3.9) to indicate an intermediate error (cancelled) of the operation, and to inform the EM about the virtualised resources changes.

**Postcondition:** The VNF lifecycle management operation occurrence is FAILED\_TEMP state.

**Error handling:** The operation is rejected in case the VNF lifecycle management operation occurrence is in any other state than PROCESSING or ROLLING\_BACK, or in case Cancel is not supported for the particular VNF LCM operation for the particular VNF.

### 5.4 Resources

# 5.4.1 Introduction

This clause defines all the resources and methods provided by the VNF lifecycle management interface.

### 5.4.1a Resource: API versions

The "API versions" resources as defined in clause 9.3.3 of ETSI GS NFV-SOL 013 [6] are part of the VNF lifecycle management interface.

# 5.4.2 Resource: VNF instances

### 5.4.2.1 Description

This resource represents VNF instances. The client can use this resource to create "Individual VNF instance" resources, and to query VNF instances.

# 5.4.2.2 Resource definition

The resource URI is:

### {apiRoot}/vnflcm/v1/vnf\_instances

This resource shall support the resource URI variables defined in table 5.4.2.2-1.

Table 5.4.2.2-1: Resource URI variables for this resource

Name	Definition			
apiRoot	See clause 4.1 of ETSI GS NFV-SOL 013 [6]			

### 5.4.2.3 Resource methods

### 5.4.2.3.1 POST

The POST method creates a new VNF instance resource.

This method shall follow the provisions specified in tables 5.4.2.3.1-1 and 5.4.2.3.1-2 for URI query parameters, request and response data structures, and response codes.

Table 5.4.2.3.1-1: URI query parameters supported by the POST method on this resource

Name	Cardinality	Description
none supported		

Table 5.4.2.3.1-2: Details of the POST request/response on this resource

Request	Data type	Cardinality		Description	
body	CreateVnfRequest	1	The VNF creation parameters, as defined in clause 5.5.		
	Data type	Cardinality	Response Codes	Description	
Response body	VnfInstance	1		Shall be returned when a new "Individual VNF instance" resource and the associated VNF instance identifier has been created successfully.  The response body shall contain a representation of the created VNF instance, as defined in clause 5.5.2.2.  The HTTP response shall include a "Location" HTTP header that contains the resource URI of the created VNF instance.	
	ProblemDetails	See clause 6.4 of [6]		In addition to the response codes defined above, any common error response code as defined in clause 6.4 of ETSI GS NFV-SOL 013 [6] may be returned.	

### 5.4.2.3.2 GET

The GET method queries information about multiple VNF instances.

This method shall follow the provisions specified in tables 5.4.2.3.2-1 and 5.4.2.3.2-2 for URI query parameters, request and response data structures, and response codes.

Table 5.4.2.3.2-1: URI query parameters supported by the GET method on this resource

Name	Cardinality	Description				
filter	01	Attribute-based filtering expression according to clause 5.2 of ETSI GS NFV-SOL 013 [6]. The VNFM shall support receiving this parameter as part of the URI query string. The EM may supply this parameter. All attribute names that appear in the VnfInstance and in data types referenced from it shall be supported by the VNFM in the filter expression.				
all_fields	01	clude all complex attributes in the response. See clause 5.3 of ETSI B NFV-SOL 013 [6] for details. The VNFM shall support this parameter.				
fields	01	omplex attributes to be included into the response. See clause 5.3 of ETSI S NFV-SOL 013 [6] for details. The VNFM should support this parameter.				
exclude_fields	01	complex attributes to be excluded from the response. See clause 5.3 of ETSI is NFV-SOL 013 [6] for details. The VNFM should support this parameter.				
exclude_default	01	Indicates to exclude the following complex attributes from the response. See clause 5.3 of ETSI GS NFV-SOL 013 [6] for details. The VNFM shall support this parameter.  The following attributes shall be excluded from the VnfInstance structure in the response body if this parameter is provided, or none of the parameters "all_fields," "fields", "exclude_fields", "exclude_default" are provided:  - vnfConfigurableProperties - instantiatedVnfInfo - metadata - extensions				

Table 5.4.2.3.2-2: Details of the GET request/response on this resource

Request	Data type	Cardinality	Description	
body	n/a			
	Data type	Cardinality	Response Codes	Description
	Vnflnstance	0N	200 OK	Information about zero or more VNF instances has been queried successfully.  The response body shall contain in an array the representations of zero or more VNF instances, as defined in clause 5.5.2.2.
Response body	ProblemDetails	1	400 Bad Request	Error: Invalid attribute-based filtering expression. The response body shall contain a ProblemDetails structure, in which the "detail" attribute should convey more information about the error.
	ProblemDetails	1	400 Bad Request	Error: Invalid attribute selector. The response body shall contain a ProblemDetails structure, in which the "detail" attribute should convey more information about the error.
	ProblemDetails	See clause 6.4 of [6]	4xx/5xx	In addition to the response codes defined above, any common error response code as defined in clause 6.4 of ETSI GS NFV-SOL 013 [6] may be returned.

5.4.2.3.3 PUT

Not supported.

5.4.2.3.4 PATCH

Not supported.

5.4.2.3.5 DELETE

# 5.4.3 Resource: Individual VNF instance

# 5.4.3.1 Description

This resource represents an individual VNF instance. The client can use this resource to modify and delete the underlying VNF instance, and to read information about the VNF instance.

# 5.4.3.2 Resource definition

The resource URI is:

### {apiRoot}/vnflcm/v1/vnf\_instances/{vnfInstanceId}

The base resource URI variables for this resource are defined in table 5.4.3.2-1.

Table 5.4.3.2-1: Resource URI variables for this resource

Name	Definition		
apiRoot	See clause 4.1 of ETSI GS NFV-SOL 013 [6].		
vnflnstanceld	Identifier of the VNF instance. See note.		
NOTE: This identifier can be retrieved from the resource referenced by the "Location" HTTP header in the respons to a POST request creating a new "Individual VNF instance" resource. It can also be retrieved from the "id" attribute in the payload body of that response.			

### 5.4.3.3 Resource methods

### 5.4.3.3.1 POST

Not supported.

# 5.4.3.3.2 GET

The GET method retrieves information about a VNF instance by reading an "Individual VNF instance" resource.

This method shall follow the provisions specified in tables 5.4.3.3.2-1 and 5.4.3.3.2-2 for URI query parameters, request and response data structures, and response codes.

Table 5.4.3.3.2-1: URI query parameters supported by the GET method on this resource

Name	Cardinality	Description
none supported		

Table 5.4.3.3.2-2: Details of the GET request/response on this resource

Request	Data type	Cardinality	Description	
body	n/a			
	Data type	Cardinality	Response codes	Description
Response body	VnfInstance	1	200 OK	Information about an individual VNF instance has been read successfully. The response body shall contain a representation of the VNF instance, as defined in clause 5.5.2.2.
	ProblemDetails	See clause 6.4 of [6]	4xx/5xx	In addition to the response codes defined above, any common error response code as defined in clause 6.4 of ETSI GS NFV-SOL 013 [6] may be returned.

### 5.4.3.3.3 PUT

Not supported.

### 5.4.3.3.4 PATCH

This method modifies an "Individual VNF instance" resource.

Changes to the VNF configurable properties are applied to the configuration in the VNF instance, and are reflected in the representation of this resource. Other changes are applied to the VNF instance information managed by the VNFM, and are reflected in the representation of this resource.

This method shall follow the provisions specified in tables 5.4.3.3.4-1 and 5.4.3.3.4-2 for URI query parameters, request and response data structures, and response codes.

Table 5.4.3.3.4-1: URI query parameters supported by the PATCH method on this resource

Name	Cardinality	Description
none supported		

Table 5.4.3.3.4-2: Details of the PATCH request/response on this resource

	Data type	Cardinality		Description
Request body	VnfInfoModificationRequest	1	The Content-T	the VNF modification, as defined in clause 5.5.2.12. ype header shall be set to "application/merge-cording to IETF RFC 7396 [3].
	Data type	Cardinality	Response Codes	Description
Response body	n/a		202 Accepted	The request was accepted for processing, but the processing has not been completed. On success, the HTTP response shall include a "Location" HTTP header that contains the URI of the newly-created an "Individual VNF LCM operation occurrence" resource corresponding to the operation. The response body shall be empty.
	ProblemDetails	1	409 Conflict	Error: The operation cannot be executed currently, due to a conflict with the state of the "Individual VNF instance" resource.  Typically, this is due to the fact that another LCM operation is ongoing.  The response body shall contain a ProblemDetails structure, in which the "detail" attribute should convey more information about the error.
	ProblemDetails	01	412 Precondition failed	Error: A precondition given in an HTTP request header is not fulfilled. Typically, this is due to an ETag mismatch, indicating that the resource was modified by another entity. The response body should contain a ProblemDetails structure, in which the "detail" attribute should convey more information about the error.
	ProblemDetails	See clause 6.4 of [6]	4xx/5xx	In addition to the response codes defined above, any common error response code as defined in clause 6.4 of ETSI GS NFV-SOL 013 [6] may be returned.

# 5.4.3.3.5 DELETE

This method deletes an "Individual VNF instance" resource.

This method shall follow the provisions specified in tables 5.4.3.3.5-1 and 5.4.3.3.5-2 for URI query parameters, request and response data structures, and response codes.

Table 5.4.3.3.5-1: URI query parameters supported by the DELETE method on this resource

Name	Cardinality	Description
none supported		

Table 5.4.3.3.5-2: Details of the DELETE request/response on this resource

Request	Data type	Cardinality		Description
body	n/a			
	Data type	Cardinality	Response Codes	Description
	n/a		204 No Content	The "Individual VNF instance" resource and the associated VNF identifier were deleted successfully. The response body shall be empty.
Response body	ProblemDetails	1	409 Conflict	Error: The operation cannot be executed currently, due to a conflict with the state of the resource. Typically, this is due to the fact that the "Individual VNF instance" resource is in INSTANTIATED state. The response body shall contain a ProblemDetails structure, in which the "detail" attribute shall convey more information about the error.
	ProblemDetails	See clause 6.4 of [6]	4xx/5xx	In addition to the response codes defined above, any common error response code as defined in clause 6.4 of ETSI GS NFV-SOL 013 [6] may be returned.

# 5.4.4 Resource: Instantiate VNF task

# 5.4.4.1 Description

This task resource represents the "Instantiate VNF" operation. The client can use this resource to instantiate a VNF instance.

### 5.4.4.2 Resource definition

The resource URI is:

# $\{apiRoot\}/vnflcm/v1/vnf\_instances/\{vnfInstanceId\}/instantiate$

This resource shall support the resource URI variables defined in table 5.4.4.2-1.

Table 5.4.4.2-1: Resource URI variables for this resource

Name	Definition	
apiRoot	See clause 4.1 of ETSI GS NFV-SOL 013 [6].	
vnflnstanceld	The identifier of the VNF instance to be instantiated. See note.	
NOTE: This identifie	r can be retrieved from the resource referenced by the "Location" HTTP header in the response	
to a POST request creating a new "Individual VNF instance" resource. It can also be retrieved from th		
attribute in the payload body of that response.		

# 5.4.4.3 Resource methods

### 5.4.4.3.1 POST

The POST method instantiates a VNF instance.

This method shall follow the provisions specified in tables 5.4.4.3.1-1 and 5.4.4.3.1-2 for URI query parameters, request and response data structures, and response codes.

Table 5.4.4.3.1-1: URI query parameters supported by the POST method on this resource

Name	Cardinality	Description
none supported		

Table 5.4.4.3.1-2: Details of the POST request/response on this resource

Request	Data type	Cardinality		Description		
body	InstantiateVnfRequest	1	Parameters	Parameters for the VNF instantiation, as defined in clause 5.5.2.4		
	Data type	Cardinality	Response Codes	Description		
Baananaa	n/a		202 Accepted	The request has been accepted for processing, but the processing has not been completed. The response body shall be empty. The HTTP response shall include a "Location" HTTP header that contains the URI of the newly-created "VNF LCM operation occurrence" resource corresponding to the operation.		
Response body	ProblemDetails	1	409 Conflict	Error: The operation cannot be executed currently, due to a conflict with the state of the resource.  Typically, this is due to the fact that the "Individual VNF instance" resource is in INSTANTIATED state.  The response body shall contain a ProblemDetails structure, in which the "detail" attribute shall convey more information about the error.		
	ProblemDetails	See clause 6.4 of [6]	4xx/5xx	In addition to the response codes defined above, any common error response code as defined in clause 6.4 of ETSI GS NFV-SOL 013 [6] may be returned.		

5.4.4.3.2 GET

Not supported.

5.4.4.3.3 PUT

Not supported.

5.4.4.3.4 PATCH

Not supported.

5.4.4.3.5 DELETE

Not supported.

# 5.4.5 Resource: Scale VNF task

### 5.4.5.1 Description

This task resource represents the "Scale VNF" operation. The client can use this resource to request scaling a VNF instance.

It depends on the VNF capabilities, and is declared in the VNFD, whether this operation is supported for a particular VNF.

See clause B.2 for an explanation of VNF scaling.

### 5.4.5.2 Resource definition

The resource URI is:

### $\{apiRoot\}/vnflcm/v1/vnf\_instances/\{vnfInstanceId\}/scale$

This resource shall support the resource URI variables defined in table 5.4.5.2-1.

Table 5.4.5.2-1: Resource URI variables for this resource

Name	Definition
apiRoot	See clause 4.1 of ETSI GS NFV-SOL 013 [6].
vnflnstanceld	Identifier of the VNF instance to be scaled. See note.
NOTE: This identifie	r can be retrieved from the resource referenced by the "Location" HTTP header in the response
to a POST re	equest creating a new "Individual VNF instance" resource. It can also be retrieved from the "id"
attribute in th	e payload body of that response.

### 5.4.5.3 Resource methods

### 5.4.5.3.1 POST

The POST method requests to scale a VNF instance resource incrementally.

This method shall follow the provisions specified in tables 5.4.5.3.1-1 and 5.4.5.3.1-2 for URI query parameters, request and response data structures, and response codes.

Table 5.4.5.3.1-1: URI query parameters supported by the POST method on this resource

Name	Cardinality	Description
none supported		

Table 5.4.5.3.1-2: Details of the POST request/response on this resource

Degwood	Data type	Cardinality		Description	
Request body	ScaleVnfRequest	1	Parameters for the scale VNF operation, as defined in clause 5.5.2.5.		
body					
	Data type	Cardinality	Response Codes	Description	
	n/a		202 Accepted	The request has been accepted for processing, but the processing has not been completed. The response body shall be empty. The HTTP response shall include a "Location" HTTP header that contains the URI of the newly-created "Individual VNF LCM operation occurrence" resource corresponding to the operation.	
Response body	ProblemDetails	01	404 Not Found	Error: The API producer did not find a current representation for the target resource or is not willing to disclose that one exists.  The general cause for this error and its handling is specified in clause 6.4 of ETSI GS NFV-SOL 013 [6], including rules for the presence of the response body.  Specifically in case of this task resource, the response code 404 shall also be returned if the task is not supported for the VNF instance represented by the parent resource, which means that the task resource consequently does not exist.  In this case, the response body shall be present, and shall contain a ProblemDetails structure, in which the "detail" attribute shall convey more information about the error.	
	ProblemDetails	1	409 Conflict	Error: The operation cannot be executed currently, due to a conflict with the state of the resource. Typically, this is due to the fact that the "Individual VNF instance" resource is in NOT_INSTANTIATED state, or that another lifecycle management operation is ongoing.  The response body shall contain a ProblemDetails structure, in which the "detail" attribute shall convey more information about the error.	
	ProblemDetails	See clause 6.4 of [6]	4xx/5xx	In addition to the response codes defined above, any common error response code as defined in clause 6.4 of ETSI GS NFV-SOL 013 [6] may be returned.	

5.4.5.3.2 GET

Not supported.

5.4.5.3.3 PUT

Not supported.

5.4.5.3.4 PATCH

Not supported.

5.4.5.3.5 DELETE

# 5.4.6 Resource: Scale VNF to Level task

### 5.4.6.1 Description

This task resource represents the "Scale VNF to Level" operation. The client can use this resource to request scaling of a VNF instance to a target level.

It depends on the VNF capabilities, and is declared in the VNFD, whether this operation is supported for a particular VNF.

See clause B.2 for an explanation of VNF scaling.

#### 5.4.6.2 Resource definition

The resource URI is:

### $\{apiRoot\}/vnflcm/v1/vnf\_instances/\{vnfInstanceId\}/scale\_to\_level$

This resource shall support the resource URI variables defined in table 5.4.6.2-1.

Table 5.4.6.2-1: Resource URI variables for this resource

Name	Definition
apiRoot	See clause 4.1 of ETSI GS NFV-SOL 013 [6].
vnflnstanceld	Identifier of the VNF instance to be scaled to a target level. See note.
NOTE: This identified	r can be retrieved from the resource referenced by the "Location" HTTP header in the response
to a POST request creating a new "Individual VNF instance" resource. It can also be retrieved from the	
attribute in th	e payload body of that response.

### 5.4.6.3 Resource methods

### 5.4.6.3.1 POST

The POST method requests to scale a VNF instance resource to a target level.

This method shall follow the provisions specified in tables 5.4.6.3.1-1 and 5.4.6.3.1-2 for URI query parameters, request and response data structures, and response codes.

Table 5.4.6.3.1-1: URI query parameters supported by the POST method on this resource

Name	Cardinality	Description
none supported		

Table 5.4.6.3.1-2: Details of the POST request/response on this resource

Request	Data type	Cardinality		Description
body	ScaleVnfToLevelRequest	1	Parameters for the scale VNF to Level operation, as defin clause 5.5.2.6.	
	Data type	Cardinality	Response Codes	Description
	n/a		202 Accepted	The request has been accepted for processing, but the processing has not been completed. The response body shall be empty. The HTTP response shall include a "Location" HTTP header that contains the URI of the newly-created "Individual VNF LCM operation occurrence" resource corresponding to the operation.
Response body	ProblemDetails	01	404 Not Found	Error: The API producer did not find a current representation for the target resource or is not willing to disclose that one exists.  The general cause for this error and its handling is specified in clause 6.4 of ETSI GS NFV-SOL 013 [6], including rules for the presence of the response body.  Specifically in case of this task resource, the response code 404 shall also be returned if the task is not supported for the VNF instance represented by the parent resource, which means that the task resource, consequently does not exist.  In this case, the response body shall be present, and shall contain a ProblemDetails structure, in which the "detail" attribute shall convey more information about the error.
	ProblemDetails	1	409 Conflict	Error: The operation cannot be executed currently, due to a conflict with the state of the resource. Typically, this is due to the fact that the VNF instance resource is in NOT_INSTANTIATED state, or that another lifecycle management operation is ongoing. The response body shall contain a ProblemDetails structure, in which the "detail" attribute shall convey more information about the error.
	ProblemDetails	See clause 6.4 of [6]	4xx/5xx	In addition to the response codes defined above, any common error response code as defined in clause 6.4 of ETSI GS NFV-SOL 013 [6], and any other valid HTTP error response as defined in clause 4.3.5.5, may be returned.

5.4.6.3.2 GET

Not supported.

5.4.6.3.3 PUT

Not supported.

5.4.6.3.4 PATCH

Not supported.

5.4.6.3.5 DELETE

# 5.4.7 Resource: Change VNF Flavour task

### 5.4.7.1 Description

This task resource represents the "Change VNF Flavour" operation. The client can use this resource to change the deployment flavour for a VNF instance.

It depends on the VNF capabilities, and is declared in the VNFD, whether this operation is supported for a particular VNF. This operation may be service-disruptive.

### 5.4.7.2 Resource definition

The resource URI is:

### $\{apiRoot\}/vnflcm/v1/vnf\_instances/\{vnfInstanceId\}/change\_flavour$

This resource shall support the resource URI variables defined in table 5.4.7.2-1.

Table 5.4.7.2-1: Resource URI variables for this resource

Name		Definition			
apiRoot		See clause 4.1 of ETSI GS NFV-SOL 013 [6].			
IVITIOSIANCEIO		The identifier of the VNF instance of which the deployment flavour is requested to be changed. See note.			
		r can be retrieved from the resource referenced by the "Location" HTTP header in the response equest creating a new "Individual VNF instance" resource. It can also be retrieved from the "id" e payload body of that response.			

### 5.4.7.3 Resource methods

### 5.4.7.3.1 POST

The POST method changes the deployment flavour of a VNF instance.

This method shall follow the provisions specified in tables 5.4.7.3.1-1 and 5.4.7.3.1-2 for URI query parameters, request and response data structures, and response codes.

Table 5.4.7.3.1-1: URI query parameters supported by the POST method on this resource

Name	Cardinality	Description
none supported		

Table 5.4.7.3.1-2: Details of the POST request/response on this resource

Request	Data type	Cardinality		Description
body	ChangeVnfFlavourRequest	1	Parameters for the Change VNF Flavour operation, as do in clause 5.5.2.7.	
	Data type	Cardinality	Response Codes	Description
	n/a		202 Accepted	The request has been accepted for processing, but the processing has not been completed. The response body shall be empty. The HTTP response shall include a "Location" HTTP header that contains the URI of the newly-created "Individual VNF LCM operation occurrence" resource corresponding to the operation.
Response body	ProblemDetails	01	404 Not Found	Error: The API producer did not find a current representation for the target resource or is not willing to disclose that one exists.  The general cause for this error and its handling is specified in clause 6.4 of ETSI GS NFV-SOL 013 [6], including rules for the presence of the response body.  Specifically in case of this task resource, the response code 404 shall also be returned if the task is not supported for the VNF instance represented by the parent resource, which means that the task resource consequently does not exist.  In this case, the response body shall be present, and shall contain a ProblemDetails structure, in which the "detail" attribute shall convey more information about the error.
	ProblemDetails	1	409 Conflict	Error: The operation cannot be executed currently, due to a conflict with the state of the resource. Typically, this is due to the fact that the "Individual VNF instance" resource is in NOT_INSTANTIATED state, or that another lifecycle management operation is ongoing. The response body shall contain a ProblemDetails structure, in which the "detail" attribute shall convey more information about the error.
	ProblemDetails	See clause 6.4 of [6]	4xx/5xx	In addition to the response codes defined above, any common error response code as defined in clause 6.4 of ETSI GS NFV-SOL 013 [6] may be returned.

5.4.7.3.2 GET

Not supported.

5.4.7.3.3 PUT

Not supported.

5.4.7.3.4 PATCH

Not supported.

5.4.7.3.5 DELETE

# 5.4.8 Resource: Terminate VNF task

# 5.4.8.1 Description

This task resource represents the "Terminate VNF" operation. The client can use this resource to terminate a VNF instance.

# 5.4.8.2 Resource definition

The resource URI is:

### $\{apiRoot\}/vnflcm/v1/vnf\_instances/\{vnfInstanceId\}/terminate$

This resource shall support the resource URI variables defined in table 5.4.8.2-1.

Table 5.4.8.2-1: Resource URI variables for this resource

Name	Definition
apiRoot	See clause 4.1 of ETSI GS NFV-SOL 013 [6].
vnflnstanceld	The identifier of the VNF instance to be terminated. See note.
to a POST re	r can be retrieved from the resource referenced by the "Location" HTTP header in the response equest creating a new "Individual VNF instance resource. It can also be retrieved from the "id" e payload body of that response.

# 5.4.8.3 Resource methods

### 5.4.8.3.1 POST

The POST method terminates a VNF instance.

This method shall follow the provisions specified in tables 5.4.8.3.1-1 and 5.4.8.3.1-2 for URI query parameters, request and response data structures, and response codes.

Table 5.4.8.3.1-1: URI query parameters supported by the POST method on this resource

Name	Cardinality	Description
none supported		

Table 5.4.8.3.1-2: Details of the POST request/response on this resource

Request	Data type	Cardinality		Description		
body	TerminateVnfRequest	1	Parameters	for the VNF termination, as defined in clause 5.5.2.8.		
	Data type	Cardinality	Response Codes	Description		
	n/a		202 Accepted	The request has been accepted for processing. The response body shall be empty. The HTTP response shall include a "Location" HTTP header that contains the URI of the newly-created "VNF LCM operation occurrence" resource corresponding to the operation.		
Response body	ProblemDetails	1	409 Conflict	Error: The operation cannot be executed currently, due to a conflict with the state of the resource. Typically, this is due to the fact that the "Individual VNF instance" resource is in NOT_INSTANTIATED state, or that another lifecycle management operation is ongoing.  The response body shall contain a ProblemDetails structure, in which the "detail" attribute shall convey more information about the error.		
	ProblemDetails	See clause 6.4 of [6]	4xx/5xx	In addition to the response codes defined above, any common error response code as defined in clause 6.4 of ETSI GS NFV-SOL 013 [6] may be returned.		

5.4.8.3.2 GET

Not supported.

5.4.8.3.3 PUT

Not supported.

5.4.8.3.4 PATCH

Not supported.

5.4.8.3.5 DELETE

Not supported.

# 5.4.9 Resource: Heal VNF task

# 5.4.9.1 Description

This task resource represents the "Heal VNF" operation. The client can use this resource to request healing a VNF instance.

It depends on the VNF capabilities, and is declared in the VNFD, whether this operation is supported for a particular VNF.

### 5.4.9.2 Resource definition

The resource URI is:

# {apiRoot}/vnflcm/v1/vnf\_instances/{vnfInstanceId}/heal

This resource shall support the resource URI variables defined in table 5.4.9.2-1.

Table 5.4.9.2-1: Resource URI variables for this resource

Name	Definition
apiRoot	See clause 4.1 of ETSI GS NFV-SOL 013 [6].
vnflnstanceld	Identifier of the VNF instance to be healed. See note.
to a POST re	r can be retrieved from the resource referenced by the "Location" HTTP header in the response equest creating a new "Individual VNF instance" resource. It can also be retrieved from the "id" be payload body of that response.

# 5.4.9.3 Resource methods

# 5.4.9.3.1 POST

The POST method requests to heal a VNF instance.

This method shall follow the provisions specified in tables 5.4.9.3.1-1 and 5.4.9.3.1-2 for URI query parameters, request and response data structures, and response codes.

Table 5.4.9.3.1-1: URI query parameters supported by the POST method on this resource

Name	Cardinality	Description
none supported		

Table 5.4.9.3.1-2: Details of the POST request/response on this resource

Dogwood	Data type	Cardinality		Description
Request body	HealVnfRequest	1	Parameters clause 5.5.2	for the Heal VNF operation, as defined in .9.
	Data type	Cardinality	Response Codes	Description
	n/a		202 Accepted	The request has been accepted for processing, but the processing has not been completed. The response body shall be empty. The HTTP response shall include a "Location" HTTP header that contains the URI of the newly-created "Individual VNF LCM operation occurrence" resource corresponding to the operation.
Response body	ProblemDetails	01	404 Not Found	Error: The API producer did not find a current representation for the target resource or is not willing to disclose that one exists.  The general cause for this error and its handling is specified in clause 6.4 of ETSI GS NFV-SOL 013 [6], including rules for the presence of the response body.  Specifically in case of this task resource, the response code 404 shall also be that the task is not supported for the VNF instance represented by the parent resource, which means that the task resource consequently does not exist.  In this case, the response body shall be present, and shall contain a ProblemDetails structure, in which the "detail" attribute shall convey more information about the error.
	ProblemDetails	1	409 Conflict	Error: The operation cannot be executed currently, due to a conflict with the state of the resource. Typically, this is due to the fact that the "Individual VNF instance" resource is in NOT_INSTANTIATED state, or that another lifecycle management operation is ongoing.  The response body shall contain a ProblemDetails structure, in which the "detail" attribute shall convey more information about the error.
	ProblemDetails	See clause 6.4 of [6]	4xx/5xx	In addition to the response codes defined above, any common error response code as defined in clause 6.4 of ETSI GS NFV-SOL 013 [6] may be returned.

5.4.9.3.2 GET

Not supported.

5.4.9.3.3 PUT

Not supported.

5.4.9.3.4 PATCH

Not supported.

5.4.9.3.5 DELETE

# 5.4.10 Resource: Operate VNF task

# 5.4.10.1 Description

This task resource represents the "Operate VNF" operation. The client can use this resource to operate a VNF instance.

It depends on the VNF capabilities, and is declared in the VNFD, whether this operation is supported for a particular VNF.

The "Operate VNF" operation enables requesting to change the operational state of a VNF instance, including starting and stopping the VNF instance.

NOTE 1: These operations are complementary to instantiating and terminating a VNF.

NOTE 2: In the present document, only starting and stopping the VNF instances are supported. Extension of this operation to support other VNF state changes is left for future specification.

A VNF instance can be in the following states:

- STARTED: the VNF instance is up and running.
- STOPPED: the VNF instance has been shut down. A VNF instance is stopped if all its VNFC instances are also stopped.

In the state STOPPED, the virtualisation containers, where the VNFC instances of the VNF run, are shut down but not deleted. In addition, if the workflow requires a graceful stop, as part of this process the VNFM (producer of the interface) will interact with VNF/EM to gracefully stop the VNF application. Once a VNF is instantiated, i.e. all instantiation steps have been completed, the VNF instance is in the state STARTED.

### 5.4.10.2 Resource definition

The resource URI is:

#### {apiRoot}/vnflcm/v1/vnf instances/{vnfInstanceId}/operate

This resource shall support the resource URI variables defined in table 5.4.10.2-1.

Table 5.4.10.2-1: Resource URI variables for this resource

Name	Definition
apiRoot	See clause 4.1 of ETSI GS NFV-SOL 013 [6].
vnflnstanceld	Identifier of the VNF instance to be operated. See note.
to a POST re	r can be retrieved from the resource referenced by the "Location" HTTP header in the response equest creating a new "Individual VNF instance" resource. It can also be retrieved from the "id" e payload body of that response.

### 5.4.10.3 Resource methods

### 5.4.10.3.1 POST

The POST method changes the operational state of a VNF instance.

This method shall follow the provisions specified in tables 5.4.10.3.1-1 and 5.4.10.3.1-2 for URI query parameters, request and response data structures, and response codes.

Table 5.4.10.3.1-1: URI query parameters supported by the POST method on this resource

Name	Cardinality	Description
none supported		

Table 5.4.10.3.1-2: Details of the POST request/response on this resource

Request	Data type	Cardinalit y		Description
body	OperateVnfRequest	1	Parameters clause 5.5.2	for the Operate VNF operation, as defined in .10.
	Data type	Cardinalit y	Response Codes	Description
	n/a		202 Accepted	The request has been accepted for processing, but the processing has not been completed. The response body shall be empty. The HTTP response shall include a "Location" HTTP header that contains the URI of the newly-created "VNF LCM operation occurrence" resource corresponding to the operation.
Response body	ProblemDetails	01	404 Not Found	Error: The API producer did not find a current representation for the target resource or is not willing to disclose that one exists.  The general cause for this error and its handling is specified in clause 6.4 of ETSI GS NFV-SOL 013 [6], including rules for the presence of the response body.  Specifically in case of this task resource, the response code 404 shall also be returned if the task is not supported for the VNF instance represented by the parent resource, which means that the task resource consequently does not exist.  In this case, the response body shall be present, and shall contain a ProblemDetails structure, in which the "detail" attribute shall convey more information about the error.
	ProblemDetails	1	409 Conflict	Error: The operation cannot be executed currently, due to a conflict with the state of the resource. Typically, this is due to the fact that the VNF instance resource is in NOT_INSTANTIATED state, or that another lifecycle management operation is ongoing. The response body shall contain a ProblemDetails structure, in which the "detail" attribute shall convey more information about the error.
	ProblemDetails	See clause 6.4 of [6]	4xx/5xx	In addition to the response codes defined above, any common error response code as defined in clause 6.4 of ETSI GS NFV-SOL 013 [6] may be returned.

5.4.10.3.2 GET

Not supported.

5.4.10.3.3 PUT

Not supported.

5.4.10.3.4 PATCH

Not supported.

5.4.10.3.5 DELETE

# 5.4.11 Resource: Change external VNF connectivity task

# 5.4.11.1 Description

This task resource represents the "Change external VNF connectivity" operation. The client can use this resource to change the external connectivity of a VNF instance. The types of changes that this operation supports are:

- Disconnect the external CPs that are connected to a particular external VL, and connect them to a different external VL.
- Change the connectivity parameters of the existing external CPs, including changing addresses.

NOTE: Depending on the capabilities of the underlying VIM resources, certain changes (e.g. modifying the IP address assignment) might not be supported without deleting the resource and creating another one with the modified configuration.

VNFs shall support this operation. This operation may be service-disruptive.

#### 5.4.11.2 Resource definition

The resource URI is:

#### {apiRoot}/vnflcm/v1/vnf\_instances/{vnfInstanceId}/change\_ext\_conn

This resource shall support the resource URI variables defined in table 5.4.11.2-1.

Table 5.4.11.2-1: Resource URI variables for this resource

Name	Definition			
apiRoot	See clause 4.1 of ETSI GS NFV-SOL 013 [6].			
vnflnstanceld	Identifier of the VNF instance of which the external connectivity is requested to be changed.			
	See note.			
NOTE: This identifier	identifier can be retrieved from the resource referenced by the "Location" HTTP header in the response			
to a POST re	to a POST request creating a new "Individual VNF instance" resource. It can also be retrieved from the "id"			
attribute in th	attribute in the payload body of that response.			

### 5.4.11.3 Resource methods

### 5.4.11.3.1 POST

The POST method changes the external connectivity of a VNF instance.

This method shall follow the provisions specified in tables 5.4.11.3.1-1 and 5.4.11.3.1-2 for URI query parameters, request and response data structures, and response codes.

Table 5.4.11.3.1-1: URI query parameters supported by the POST method on this resource

Name	Cardinality	Description
none supported		

Table 5.4.11.3.1-2: Details of the POST request/response on this resource

Poguest	Data type	Cardinality		Description
Request body	ChangeExtVnfConnectiv ityRequest	1	Parameters for the Change external VNF connectivity operation as defined in clause 5.5.2.11.	
	Data type	Cardinality	Response Codes	Description
Response body	n/a		202 Accepted	The request has been accepted for processing, but the processing has not been completed. The response body shall be empty. The HTTP response shall include a "Location" HTTP header that contains the URI of the newlycreated "VNF LCM operation occurrence" resource corresponding to the instantiation operation.
	ProblemDetails	1	409 Conflict	Error: The operation cannot be executed currently, due to a conflict with the state of the resource. Typically, this is due to the fact that another lifecycle management operation is ongoing. The response body shall contain a ProblemDetails structure, in which the "detail" attribute shall convey more information about the error.
	ProblemDetails	See clause 6.4 of [6]	4xx/5xx	In addition to the response codes defined above, any common error response code as defined in clause 6.4 of ETSI GS NFV-SOL 013 [6] may be returned.

5.4.11.3.2 GET

Not supported.

5.4.11.3.3 PUT

Not supported.

5.4.11.3.4 PATCH

Not supported.

5.4.11.3.5 DELETE

Not supported.

# 5.4.12 Resource: VNF LCM operation occurrences

# 5.4.12.1 Description

This resource represents VNF lifecycle management operation occurrences. The client can use this resource to query status information about multiple VNF lifecycle management operation occurrences.

### 5.4.12.2 Resource definition

The resource URI is:

# $\{apiRoot\}/vnflcm/v1/vnf\_lcm\_op\_occs$

The base resource URI variables for this resource are defined in table 5.4.12.2-1.

Table 5.4.12.2-1: Resource URI variables for this resource

Name	Definition
apiRoot	See clause 4.1 of ETSI GS NFV-SOL 013 [6]

# 5.4.12.3 Resource methods

5.4.12.3.1 POST

Not supported.

5.4.12.3.2 GET

The client can use this method to query status information about multiple VNF lifecycle management operation occurrences.

This method shall follow the provisions specified in tables 5.4.12.3.2-1 and 5.4.12.3.2-2 for URI query parameters, request and response data structures, and response codes.

Table 5.4.12.3.2-1: URI query parameters supported by the GET method on this resource

Name	Cardinality	Description
filter	01	Attribute-based filtering expression according to clause 5.2 of ETSI GS NFV-SOL 013 [6].  The VNFM shall support receiving this parameter as part of the URI query string. The
		EM/VNF may supply this parameter. All attribute names that appear in the VnfLcmOpOcc and in data types referenced from it shall be supported by the VNFM in the filter expression.
all_fields	01	Include all complex attributes in the response. See clause 5.3 of ETSI GS NFV-SOL 013 [6] for details. The VNFM shall support this parameter.
fields	01	Complex attributes to be included into the response. See clause 5.3 of ETSI GS NFV-SOL 013 [6] for details. The VNFM should support this parameter.
exclude_fields	01	Complex attributes to be excluded from the response. See clause 5.3 of ETSI GS NFV-SOL 013 [6] for details. The VNFM should support this parameter.
exclude_default	01	Indicates to exclude the following complex attributes from the response. See clause 5.3 of ETSI GS NFV-SOL 013 [6] for details. The VNFM shall support this parameter.  The following attributes shall be excluded from the VnfLcmOpOcc structure in the response body if this parameter is provided, or none of the parameters "all_fields", "fields", "exclude_fields", "exclude_default" are provided:  - operationParams - error - resourceChanges - changedInfo - changedExtConnectivity
nextpage_opaque _marker	01	Marker to obtain the next page of a paged response. Shall be supported by the VNFM if the VNFM supports alternative 2 (paging) according to clause 5.4.2.1 of ETSI GS NFV-SOL 013 [6] for this resource.

Table 5.4.12.3.2-2: Details of the GET request/response on this resource

Request	Data type	Cardinality		Description
body	n/a			
	Data type	Cardinality	Respons e Codes	Description
	VnfLcmOpOcc	0N	200 OK	Status information for zero or more VNF lifecycle management operation occurrences has been queried successfully.  The response body shall contain in an array the status information about zero or more VNF lifecycle operation occurrences, as defined in clause 5.5.2.13. If the VNFM supports alternative 2 (paging) according to clause 5.4.2.1 of ETSI GS NFV-SOL 013 [6] for this resource, inclusion of the Link HTTP header in this response shall follow the provisions in clause 5.4.2.3 of ETSI GS NFV-SOL 013 [6].
Response body	ProblemDetails	1	400 Bad Request	Error: Invalid attribute-based filtering expression. The response body shall contain a ProblemDetails structure, in which the "detail" attribute should convey more information about the error.
	ProblemDetails	1	400 Bad Request	Error: Invalid attribute selector. The response body shall contain a ProblemDetails structure, in which the "detail" attribute should convey more information about the error.
	ProblemDetails	1	400 Bad Request	Error: Response too big.  If the VNFM supports alternative 1 (error) according to clause 5.4.2.1 of ETSI GS NFV-SOL 013 [6] for this resource, this error response shall follow the provisions in clause 5.4.2.2 of ETSI GS NFV-SOL 013 [6].
	ProblemDetails	See clause 6.4 of [6]	4xx/5xx	In addition to the response codes defined above, any common error response code as defined in clause 6.4 of ETSI GS NFV-SOL 013 [6] may be returned.

5.4.12.3.3 PUT

Not supported.

5.4.12.3.4 PATCH

Not supported.

5.4.12.3.5 DELETE

Not supported.

# 5.4.13 Resource: Individual VNF LCM operation occurrence

# 5.4.13.1 Description

This resource represents a VNF lifecycle management operation occurrence. The client can use this resource to read status information about an individual VNF lifecycle management operation occurrence. Further, the client can use task resources which are children of this resource to request cancellation of an operation in progress, and to request the handling of operation errors via retrying the operation, rolling back the operation, or permanently failing the operation.

### 5.4.13.2 Resource definition

The resource URI is:

### {apiRoot}/vnflcm/v1/vnf\_lcm\_op\_occs/{vnfLcmOpOccId}

The base resource URI variables for this resource are defined in table 5.4.13.2-1.

Table 5.4.13.2-1: Resource URI variables for this resource

Name	Definition
apiRoot	See clause 4.1 of ETSI GS NFV-SOL 013 [6].
vnfLcmOpOccId	Identifier of a VNF lifecycle management operation occurrence. See note.
to a PATCH	r can be retrieved from the resource referenced by the "Location" HTTP header in the response or POST request triggering a VNF LCM operation. It can also be retrieved from the local attribute in the VnfLcmOperationOccurrenceNotification.

### 5.4.13.3 Resource methods

### 5.4.13.3.1 POST

Not supported.

### 5.4.13.3.2 GET

The client can use this method to retrieve status information about a VNF lifecycle management operation occurrence by reading an "Individual VNF LCM operation occurrence" resource.

This method shall follow the provisions specified in tables 5.4.13.3.2-1 and 5.4.13.3.2-2 for URI query parameters, request and response data structures, and response codes.

Table 5.4.13.3.2-1: URI query parameters supported by the GET method on this resource

Name	Cardinality	Description
none supported		

Table 5.4.13.3.2-2: Details of the GET request/response on this resource

Request	Data type	Cardinality		Description		
body	n/a					
	Data type	Cardinality	Response Codes	Description		
Response body	VnfLcmOpOcc	1		Information about a VNF LCM operation occurrence has been read successfully.  The response body shall contain status information about a VNF lifecycle management operation occurrence (see clause 5.5.2.13).		
	ProblemDetails	See clause 6.4 of [6]		In addition to the response codes defined above, any common error response code as defined in clause 6.4 of ETSI GS NFV-SOL 013 [6] may be returned.		

### 5.4.13.3.3 PUT

5.4.13.3.4 PATCH

Not supported.

5.4.13.3.5 DELETE

Not supported.

# 5.4.14 Resource: Retry operation task

# 5.4.14.1 Description

This task resource represents the "Retry operation" operation. The client can use this resource to initiate retrying a VNF lifecycle operation.

### 5.4.14.2 Resource definition

The resource URI is:

### {apiRoot}/vnflcm/v1/vnf\_lcm\_op\_occs/{vnfLcmOpOccId}/retry

This resource shall support the resource URI variables defined in table 5.4.14.2-1.

Table 5.4.14.2-1: Resource URI variables for this resource

Name	Definition
apiRoot	See clause 4.1 of ETSI GS NFV-SOL 013 [6].
vnfLcmOpOccId	Identifier of a VNF lifecycle management operation occurrence to be retried. See note.
to a PATCH	r can be retrieved from the resource referenced by the "Location" HTTP header in the response or POST request triggering a VNF LCM operation. It can also be retrieved from the occld" attribute in the VnfLcmOperationOccurrenceNotification.

### 5.4.14.3 Resource methods

# 5.4.14.3.1 POST

The POST method initiates retrying a VNF lifecycle operation if that operation has experienced a temporary failure, i.e. the related "Individual VNF LCM operation occurrence" resource is in "FAILED\_TEMP" state.

This method shall follow the provisions specified in tables 5.4.14.3.1-1 and 5.4.14.3.1-2 for URI query parameters, request and response data structures, and response codes.

Table 5.4.14.3.1-1: URI query parameters supported by the POST method on this resource

Name	Cardinality	Description
none supported		

Table 5.4.14.3.1-2: Details of the POST request/response on this resource

Request	Data type	Cardinality		Description		
body	n/a		The POST	The POST request to this resource has an empty payload body.		
	Data type	Cardinality	Response Codes	Description		
	n/a		202 Accepted	The request has been accepted for processing, but processing has not been completed. The response shall have an empty payload body.		
Response body	ProblemDetails	01	404 Not Found	Error: The API producer did not find a current representation for the target resource or is not willing to disclose that one exists.  The general cause for this error and its handling is specified in clause 6.4 of ETSI GS NFV-SOL 013 [6], including rules for the presence of the response body. Specifically in case of this task resource, the response code 404 shall also be returned if the task is not supported for the VNF LCM operation occurrence represented by the parent resource, which means that the task resource consequently does not exist. In this case, the response body shall be present, and shall contain a ProblemDetails structure, in which the "detail" attribute shall convey more information about the error.		
	ProblemDetails	1	409 Conflict	Error: The operation cannot be executed currently, due to a conflict with the state of the VNF LCM operation occurrence resource.  Typically, this is due to the fact that the VNF LCM operation occurrence is not in FAILED_TEMP state or another error handling action is starting such as rollback or fail.  The response body shall contain a ProblemDetails structure, in which the "detail" attribute shall convey more information about the error.		
	ProblemDetails	See clause 6.4 of [6]	4xx/5xx	In addition to the response codes defined above, any common error response code as defined in clause 6.4 of ETSI GS NFV-SOL 013 [6] may be returned.		

5.4.14.3.2 GET

Not supported.

5.4.14.3.3 PUT

Not supported.

5.4.14.3.4 PATCH

Not supported.

5.4.14.3.5 DELETE

# 5.4.15 Resource: Rollback operation task

# 5.4.15.1 Description

This task resource represents the "Rollback operation" operation. The client can use this resource to initiate rolling back a VNF lifecycle operation.

# 5.4.15.2 Resource definition

The resource URI is:

### {apiRoot}/vnflcm/v1/vnf\_lcm\_op\_occs/{vnfLcmOpOccId}/rollback

This resource shall support the resource URI variables defined in table 5.4.15.2-1.

Table 5.4.15.2-1: Resource URI variables for this resource

Name	Definition
apiRoot	See clause 4.1 of ETSI GS NFV-SOL 013 [6].
vnfLcmOpOccld	Identifier of a VNF lifecycle management operation occurrence to be rolled back. See note.
to a PATCH	r can be retrieved from the resource referenced by the "Location" HTTP header in the response or POST request triggering a VNF LCM operation. It can also be retrieved from the ccld" attribute in the VnfLcmOperationOccurrenceNotification.

### 5.4.15.3 Resource methods

### 5.4.15.3.1 POST

The POST method initiates rolling back a VNF lifecycle operation if that operation has experienced a temporary failure, i.e. the related "Individual VNF LCM operation occurrence" resource is in "FAILED\_TEMP" state.

This method shall follow the provisions specified in tables 5.4.15.3.1-1 and 5.4.15.3.1-2 for URI query parameters, request and response data structures, and response codes.

Table 5.4.15.3.1-1: URI query parameters supported by the POST method on this resource

Name	Cardinality	Description
none supported		

Table 5.4.15.3.1-2: Details of the POST request/response on this resource

Request	Data type	Cardinality		Description		
body	n/a		The POST request to this resource has an empty payload body.			
	Data type	Cardinality	Response Codes	Description		
Response body	n/a		202 Accepted	The request has been accepted for processing, but processing has not been completed. The response shall have an empty payload body.		
	ProblemDetails	01	404 Not Found	Error: The API producer did not find a current representation for the target resource or is not willing to disclose that one exists.  The general cause for this error and its handling is specified in clause 6.4 of ETSI GS NFV-SOL 013 [6], including rules for the presence of the response body. Specifically in case of this task resource, the response code 404 shall also be returned if the task is not supported for the VNF LCM operation occurrence represented by the parent resource, which means that the task resource consequently does not exist. In this case, the response body shall be present, and shall contain a ProblemDetails structure, in which the "detail" attribute shall convey more information about the error.		
	ProblemDetails	1	409 Conflict	Error: The operation cannot be executed currently, due to a conflict with the state of the VNF LCM operation occurrence resource.  Typically, this is due to the fact that the VNF LCM operation occurrence is not in FAILED_TEMP state or another error handling action is starting such as retry or fail.  The response body shall contain a ProblemDetails structure, in which the "detail" attribute shall convey more information about the error.		
	ProblemDetails	See clause 6.4 of [6]	4xx/5xx	In addition to the response codes defined above, any common error response code as defined in clause 6.4 of ETSI GS NFV-SOL 013 [6] may be returned.		

5.4.15.3.2 GET

Not supported.

5.4.15.3.3 PUT

Not supported.

5.4.15.3.4 PATCH

Not supported.

5.4.15.3.5 DELETE

# 5.4.16 Resource: Fail operation task

# 5.4.16.1 Description

This task resource represents the "Fail operation" operation. The client can use this resource to mark a VNF lifecycle management operation occurrence as "finally failed", i.e. change the state of the related VNF LCM operation occurrence resource to "FAILED", if it is not assumed that a subsequent retry or rollback will succeed. Once the operation is marked as "finally failed", it cannot be retried or rolled back anymore.

### 5.4.16.2 Resource definition

The resource URI is:

### {apiRoot}/vnflcm/v1/vnf\_lcm\_op\_occs/{vnfLcmOpOccId}/fail

This resource shall support the resource URI variables defined in table 5.4.16.2-1.

Table 5.4.16.2-1: Resource URI variables for this resource

Name		Definition		
apiRoot		See clause 4.1 of ETSI GS NFV-SOL 013 [6].		
vnfLcmOpOccId		Identifier of a VNF lifecycle management operation occurrence to be marked as "failed". See note.		
NOTE: This identifier can be retrieved from the resource referenced by the "Location" HTTP header in the respons to a PATCH or POST request triggering a VNF LCM operation. It can also be retrieved from the "vnfLcmOpOccId" attribute in the VnfLcmOperationOccurrenceNotification.				

### 5.4.16.3 Resource methods

#### 5.4.16.3.1 POST

The POST method marks a VNF lifecycle management operation occurrence as "finally failed" if that operation occurrence is in "FAILED\_TEMP" state.

This method shall follow the provisions specified in tables 5.4.16.3.1-1 and 5.4.16.3.1-2 for URI query parameters, request and response data structures, and response codes.

Table 5.4.16.3.1-1: URI query parameters supported by the POST method on this resource

Name	Cardinality	Description
none supported		

Table 5.4.16.3.1-2: Details of the POST request/response on this resource

Request	Data type	Cardinality		Description	
body	n/a		The POST request to this resource has an empty payload body.		
n/Respons e body	Data type	Cardinality	Response Codes	Description	
	VnfLcmOpOcc		200 OK	The state of the VNF lifecycle management operation occurrence has been changed successfully.  The response body shall include a representation of the "Individual VNF lifecycle operation occurrence" resource.	
	ProblemDetails	01	404 Not Found	Error: The API producer did not find a current representation for the target resource or is not willing to disclose that one exists.  The general cause for this error and its handling is specified in clause 6.4 of ETSI GS NFV-SOL 013 [6], including rules for the presence of the response body. Specifically in case of this task resource, the response code 404 shall also be returned if the task is not supported for the VNF LCM operation occurrence represented by the parent resource, which means that the task resource consequently does not exist. In this case, the response body shall be present, and shall contain a ProblemDetails structure, in which the "detail" attribute shall convey more information about the error.	
	ProblemDetails	1	409 Conflict	Error: The operation cannot be executed currently, due to a conflict with the state of the VNF LCM operation occurrence resource.  Typically, this is due to the fact that the VNF LCM operation occurrence is not in FAILED_TEMP state or another error handling action is starting such as retry or rollback.  The response body shall contain a ProblemDetails structure, in which the "detail" attribute shall convey more information about the error.	
	ProblemDetails	See clause 6.4 of [6]	4xx/5xx	In addition to the response codes defined above, any common error response code as defined in clause 6.4 of ETSI GS NFV-SOL 013 [6] may be returned.	

5.4.16.3.2 GET

Not supported.

5.4.16.3.3 PUT

Not supported.

5.4.16.3.4 PATCH

Not supported.

5.4.16.3.5 DELETE

# 5.4.17 Resource: Cancel operation task

# 5.4.17.1 Description

This task resource represents the "Cancel operation" operation. The client can use this resource to cancel an ongoing VNF lifecycle operation.

# 5.4.17.2 Resource definition

The resource URI is:

### {apiRoot}/vnflcm/v1/vnf\_lcm\_op\_occs/{vnfLcmOpOccId}/cancel

This resource shall support the resource URI variables defined in table 5.4.17.2-1.

Table 5.4.17.2-1: Resource URI variables for this resource

Name	Definition			
apiRoot	See clause 4.1 of ETSI GS NFV-SOL 013 [6].			
vnfLcmOpOccld	Identifier of a VNF lifecycle management operation occurrence to be cancelled. See note.			
NOTE: This identifier can be retrieved from the resource referenced by the "Location" HTTP header in the respont to a PATCH or POST request triggering a VNF LCM operation. It can also be retrieved from the "vnfLcmOpOccId" attribute in the VnfLcmOperationOccurrenceNotification.				

### 5.4.17.3 Resource methods

### 5.4.17.3.1 POST

The POST method initiates cancelling an ongoing VNF lifecycle operation while it is being executed or rolled back, i.e. the related "Individual VNF LCM operation occurrence" resource is either in "PROCESSING" or "ROLLING\_BACK" state

This method shall follow the provisions specified in tables 5.4.17.3.1-1 and 5.4.17.3.1-2 for URI query parameters, request and response data structures, and response codes.

Table 5.4.17.3.1-1: URI query parameters supported by the POST method on this resource

Name	Cardinality	Description
none supported		

Table 5.4.17.3.1-2: Details of the POST request/response on this resource

	Data type	Cardinality		Description
Request body	CancelMode	1	The POST request to this resource shall include a CancelMode structure in the payload body to choose between "graceful" and "forceful" cancellation.	
Response	Data type	Cardinality	Response Codes	Description
	n/a		202 Accepted	The request has been accepted for processing, but processing has not been completed. The response shall have an empty payload body.
	ProblemDetails	01	404 Not Found	Error: The API producer did not find a current representation for the target resource or is not willing to disclose that one exists.  The general cause for this error and its handling is specified in clause 6.4 of ETSI GS NFV-SOL 013 [6], including rules for the presence of the response body. Specifically in case of this task resource, the response code 404 shall also be returned if the task is not supported for the VNF LCM operation occurrence represented by the parent resource, which means that the task resource consequently does not exist. In this case, the response body shall be present, and shall contain a ProblemDetails structure, in which the "detail" attribute shall convey more information about the error.
	ProblemDetails	1	409 Conflict	Error: The operation cannot be executed currently, due to a conflict with the state of the VNF LCM operation occurrence resource.  Typically, this is due to the fact that the operation occurrence is not in STARTING, PROCESSING or ROLLING_BACK state.  The response body shall contain a ProblemDetails structure, in which the "detail" attribute shall convey more information about the error.
	ProblemDetails	See clause 6.4 of [6]	4xx/5xx	In addition to the response codes defined above, any common error response code as defined in clause 6.4 of ETSI GS NFV-SOL 013 [6] may be returned.

5.4.17.3.2 GET

Not supported.

5.4.17.3.3 PUT

Not supported.

5.4.17.3.4 PATCH

Not supported.

5.4.17.3.5 DELETE

# 5.4.18 Resource: Subscriptions

#### 5.4.18.1 Description

This resource represents subscriptions. The client can use this resource to subscribe to notifications related to VNF lifecycle management, and to query its subscriptions.

#### 5.4.18.2 Resource definition

The resource URI is:

#### {apiRoot}/vnflcm/v1/subscriptions

This resource shall support the resource URI variables defined in table 5.4.18.2-1.

Table 5.4.18.2-1: Resource URI variables for this resource

Name	Definition
apiRoot	See clause 4.1 of ETSI GS NFV-SOL 013 [6]

#### 5.4.18.3 Resource methods

#### 5.4.18.3.1 POST

The POST method creates a new subscription.

This method shall follow the provisions specified in tables 5.4.18.3.1-1 and 5.4.18.3.1-2 for URI query parameters, request and response data structures, and response codes.

Creation of two "Individual subscription" resources with the same callbackURI and the same filter can result in performance degradation and will provide duplicates of notifications to the EM or VNF, and might make sense only in very rare use cases. Consequently, the VNFM may either allow creating an "Individual subscription" resource if another "Individual subscription" resource with the same filter and callbackUri already exists (in which case it shall return the "201 Created" response code), or may decide to not create a duplicate "Individual subscription" resource (in which case it shall return a "303 See Other" response code referencing the existing "Individual subscription" resource with the same filter and callbackUri).

Table 5.4.18.3.1-1: URI query parameters supported by the POST method on this resource

Name	Cardinality	Description
none supported		

Table 5.4.18.3.1-2: Details of the POST request/response on this resource

Poguest	Data type	Cardinality		Description
Request body	LccnSubscriptionRequest	1	Details of the subscription to be created, as defined in clause 5.5.2.15.	
	Data type	Cardinality	Response Codes	Description
	LccnSubscription	1	201 Created	The subscription has been created successfully. The response body shall contain a representation of the created "Individual subscription" resource. The HTTP response shall include a "Location:" HTTP header that points to the created "Individual subscription" resource.
Response body	n/a		303 See Other	A subscription with the same callbackURI and the same filter already exists and the policy of the VNFM is to not create redundant subscriptions. The HTTP response shall include a "Location" HTTP header that contains the resource URI of the existing subscription resource. The response body shall be empty.
	ProblemDetails	See clause 6.4 of [6]	4xx/5xx	In addition to the response codes defined above, any common error response code as defined in clause 6.4 of ETSI GS NFV-SOL 013 [6] may be returned.

#### 5.4.18.3.2 GET

The GET method queries the list of active subscriptions of the functional block that invokes the method. It can be used e.g. for resynchronization after error situations.

This method shall follow the provisions specified in tables 5.4.18.3.2-1 and 5.4.18.3.2-2 for URI query parameters, request and response data structures, and response codes.

Table 5.4.18.3.2-1: URI query parameters supported by the GET method on this resource

Name	Cardinality	Description
filter (		Attribute-based filtering expression according to clause 5.2 of ETSI GS NFV-SOL 013 [6]. The VNFM shall support receiving this parameter as part of the URI query string. The EM may supply this parameter. All attribute names that appear in the LccnSubscription and in data types referenced from it shall be supported by the VNFM in the filter expression.

Table 5.4.18.3.2-2: Details of the GET request/response on this resource

Request	Data type	Cardinality		Description		
body	n/a					
	Data type	Cardinality	Response Codes	Description		
Response	LccnSubscription	0N		The list of subscriptions has been queried successfully. The response body shall contain in an array the representations of all active subscriptions of the functional block that invokes the method, i.e. zero or more representations of lifecycle change notification subscriptions as defined in clause 5.5.2.16.		
body	ProblemDetails	1	Request	Error: Invalid attribute-based filtering expression. The response body shall contain a ProblemDetails structure, in which the "detail" attribute should convey more information about the error.		
	ProblemDetails	See clause 6.4 of [6]		In addition to the response codes defined above, any common error response code as defined in clause 6.4 of ETSI GS NFV-SOL 013 [6] may be returned.		

5.4.18.3.3 PUT

Not supported.

5.4.18.3.4 PATCH

Not supported.

5.4.18.3.5 DELETE

Not supported.

# 5.4.19 Resource: Individual subscription

#### 5.4.19.1 Description

This resource represents an individual subscription. The client can use this resource to read and to terminate a subscription to notifications related to VNF lifecycle management.

#### 5.4.19.2 Resource definition

The resource URI is:

#### {apiRoot}/vnflcm/v1/subscriptions/{subscriptionId}

This resource shall support the resource URI variables defined in table 5.4.19.2-1.

Table 5.4.19.2-1: Resource URI variables for this resource

Name	Definition	
apiRoot	See clause 4.1 of ETSI GS NFV-SOL 013 [6].	
subscriptionId	Identifier of this subscription. See note.	
NOTE: This identifier can be retrieved from the resource referenced by the "Location" HTTP header in the response to a POST request creating a new "Individual subscription" resource, It can also be retrieved from the "id" attribute in the payload body of that response.		

#### 5.4.19.3 Resource methods

5.4.19.3.1 POST

Not supported.

5.4.19.3.2 GET

The GET method retrieves information about a subscription by reading an "Individual subscription" resource.

This method shall follow the provisions specified in tables 5.4.19.3.2-1 and 5.4.19.3.2-2 for URI query parameters, request and response data structures, and response codes.

Table 5.4.19.3.2-1: URI query parameters supported by the GET method on this resource

Name	Cardinality	Description
none supported		

Table 5.4.19.3.2-2: Details of the GET request/response on this resource

Request	Data type	Cardinality		Description		
body	n/a					
	Data type	Cardinality	Response Codes	Description		
Response body	LccnSubscription	1	200 OK	The operation has completed successfully. The response body shall contain a representation of the "Individual subscription" resource.		
	ProblemDetails	See clause 6.4 of [6]		In addition to the response codes defined above, any common error response code as defined in clause 6.4 of ETSI GS NFV-SOL 013 [6] may be returned.		

5.4.19.3.3 PUT

Not supported.

5.4.19.3.4 PATCH

Not supported.

5.4.19.3.5 DELETE

The DELETE method terminates an individual subscription.

This method shall follow the provisions specified in tables 5.4.19.3.5-1 and 5.4.19.3.3-2 for URI query parameters, request and response data structures, and response codes.

Table 5.4.19.3.5-1: URI query parameters supported by the DELETE method on this resource

Name	Cardinality	Description
none supported		

Table 5.4.19.3.5-2: Details of the DELETE request/response on this resource

Request	Data type	Cardinality		Description		
body	n/a					
	Data type	Cardinality	Response Codes	Description		
Response body	n/a		204 No Content	The "Individual subscription" resource has been deleted successfully. The response body shall be empty.		
	ProblemDetails	See clause 6.4 of [6]	4xx/5xx	In addition to the response codes defined above, any common error response code as defined in clause 6.4 of ETSI GS NFV-SOL 013 [6] may be returned.		

# 5.4.20 Resource: Notification endpoint

# 5.4.20.1 Description

This resource represents a notification endpoint. The API producer can use this resource to send notifications related to VNF lifecycle changes to a subscribed API consumer, which has provided the URI of this resource during the subscription process.

#### 5.4.20.2 Resource definition

The resource URI is provided by the client when creating the subscription.

This resource shall support the resource URI variables defined in table 5.4.20.2-1.

Table 5.4.20.2-1: Resource URI variables for this resource

Name	Definition
none supported	

#### 5.4.20.3 Resource methods

#### 5.4.20.3.1 POST

The POST method delivers a notification from the server to the client.

This method shall follow the provisions specified in tables 5.4.20.3.1-1 and 5.4.20.3.1-2 for URI query parameters, request and response data structures, and response codes.

Table 5.4.20.3.1-1: URI query parameters supported by the POST method on this resource

Name	Cardinality	Description
none supported		

Each notification request body shall include exactly one of the alternatives defined in table 5.4.20.3.1-2.

Table 5.4.20.3.1-2: Details of the POST request/response on this resource

	Data type	Cardinality		Description		
Poguast	VnfLcmOperationOccurr enceNotification	1		A notification about lifecycle changes triggered by a VNF LCM operation occurrence.		
Request body	VnfIdentifierCreationNotification	1	A notification about the creation of a VNF identifier and the "Individual VNF instance" resource.			
	VnfIdentifierDeletionNotification	1	A notification about the deletion of a VNF identifier and the relate "Individual VNF instance" resource.			
	Data type	Cardinality	Response Codes	Description		
Response	Content		The notification has been delivered successfully.			
body		See clause 6.4 of [6]		In addition to the response codes defined above, any common error response code as defined in clause 6.4 of ETSI GS NFV-SOL 013 [6] may be returned.		

#### 5.4.20.3.2 GET

The GET method allows the server to test the notification endpoint that is provided by the client, e.g. during subscription.

This method shall follow the provisions specified in tables 5.4.20.3.2-1 and 5.4.20.3.2-2 for URI query parameters, request and response data structures, and response codes.

Table 5.4.20.3.2-1: URI query parameters supported by the GET method on this resource

Name	Cardinality	Description
none supported		

Table 5.4.20.3.2-2: Details of the GET request/response on this resource

Request	Data type	Cardinality		Description		
body	n/a					
	Data type	Cardinality	Response Codes	Description		
Response body	n/a		204 No Content	The notification endpoint has been tested successfully. The response body shall be empty.		
-	ProblemDetails	See clause 6.4 of [6]		In addition to the response codes defined above, any common error response code as defined in clause 6.4 of ETSI GS NFV-SOL 013 [6] may be returned.		

5.4.20.3.3 PUT

Not supported.

5.4.20.3.4 PATCH

Not supported.

5.4.20.3.5 DELETE

Not supported.

# 5.5 Data model

# 5.5.1 Introduction

This clause defines the request and response data structures of the VNF Lifecycle management interface. If a request or response contains attributes not defined in the present document, a receiving functional block that does not understand these attributes shall not treat their presence as an error, and may choose to ignore them.

# 5.5.2 Resource and notification data types

#### 5.5.2.1 Introduction

This clause defines the data structures to be used in resource representations and notifications.

#### 5.5.2.2 Type: VnfInstance

This type represents a VNF instance. It shall comply with the provisions defined in table 5.5.2.2-1.

NOTE: Clause B.3.2 provides examples illustrating the relationship among the different run-time information elements (CP, VL and link ports) used to represent the connectivity of a VNF.

Table 5.5.2.2-1: Definition of the VnfInstance data type

Attribute name	Data type	Cardinality	Description
id	Identifier	1	Identifier of the VNF instance.
vnfInstanceName	String	01	Name of the VNF instance. This attribute can be modified with the PATCH method.
vnfInstanceDescription	String	01	Human-readable description of the VNF instance. This attribute can be modified with the PATCH method.
vnfdld	Identifier	1	Identifier of the VNFD on which the VNF instance is based. This attribute can be modified with the PATCH method. See note 1.
vnfProvider	String	1	Provider of the VNF and the VNFD. The value is copied from the VNFD.
vnfProductName	String	1	Name to identify the VNF Product. The value is copied from the VNFD.
vnfSoftwareVersion	Version	1	Software version of the VNF. The value is copied from the VNFD.
vnfdVersion	Version	1	Identifies the version of the VNFD. The value is copied from the VNFD.
vnfConfigurableProperties	KeyValuePairs	01	Additional VNF-specific attributes that provide the current values of the configurable properties of the VNF instance.
			These attributes represent values that are stored persistently in the VnfInstance structure and that correspond to configuration parameters of the VNF instance.
			Modifying these attributes affects the configuration of the VNF instance either directly (if the VNF instance is in INSTANTIATED state at the time of the modification) or as part of the subsequent VNF instantiation operation (if the VNF instance is in NOT_INSTANTIATED state at the time of the modification).

Attribute name	Data type	Cardinality	Description
	7,1		·
			Configurable properties referred in these attributes shall be declared in the VNFD. The declaration of configurable properties in the VNFD can optionally contain the specification of initial values.  See note 2 and note 3.
			These configurable properties include the following standard attributes, which are declared in the VNFD if auto-scaling and/or auto-healing are supported by the VNF:
			<ul> <li>isAutoscaleEnabled: If present, the VNF supports auto-scaling. If set to true, auto-scaling is currently enabled. If set to false, auto-scaling is currently disabled.</li> <li>isAutohealEnabled: If present, the VNF supports auto-healing. If set to true, auto-healing is currently enabled. If set to false, auto-healing is currently disabled.</li> <li>These attributes can be modified with the PATCH</li> </ul>
			method.
instantiationState	Enum (inlined)	1	The instantiation state of the VNF. Permitted values:
			<ul> <li>NOT_INSTANTIATED: The VNF instance is terminated or not instantiated.</li> <li>INSTANTIATED: The VNF instance is instantiated.</li> </ul>
instantiatedVnfInfo	Structure (inlined)	01	Information specific to an instantiated VNF instance. This attribute shall be present if the instantiateState attribute value is INSTANTIATED.
>flavourld	IdentifierInVnfd	1	Identifier of the VNF deployment flavour applied to this VNF instance.
>vnfState	VnfOperationalStateTy pe	1	State of the VNF instance.
>scaleStatus	ScaleInfo	0N	Scale status of the VNF, one entry per aspect. Represents for every scaling aspect how "big" the VNF has been scaled w.r.t. that aspect. This attribute shall be present if the VNF supports scaling. See clause B.2 for an explanation of VNF scaling.
>extCpInfo	Structure (inlined)	1N	Information about the external CPs exposed by the VNF instance.
>extVirtualLinkInfo	ExtVirtualLinkInfo	0N	Information about the external VLs the VNF instance is connected to.
>extManagedVirtualLinkInf o	ExtManagedVirtualLin kInfo	0N	Information about the externally managed internal VLs of the VNF instance.
>monitoringParameters	MonitoringParameter	0N	Active monitoring parameters.
>localizationLanguage	String	01	Information about localization language of the VNF (includes e.g. strings in the VNFD).  The localization languages supported by a VNF can be declared in the VNFD, and localization language selection can take place at instantiation time.  The value shall comply with the format defined in IETF RFC 5646 [2].
>vnfcResourceInfo	VnfcResourceInfo	0N	Information about the virtualised compute and storage resources used by the VNFCs of the VNF instance.
>vnfVirtualLinkResourceInf o	VnfVirtualLinkResourc eInfo	0N	Information about the virtualised network resources used by the VLs of the VNF instance.
>virtualStorageResourceInf o	VirtualStorageResourc eInfo	0N	Information about the virtualised storage resources used as storage for the VNF instance.
>vnfcInfo	VnfcInfo	0N	Information about the VNFC instances.
metadata	KeyValuePairs	01	Additional VNF-specific attributes that provide metadata describing the VNF instance.

Attribute name	Data type	Cardinality	Description
extensions	MeyValuePairs	O1	These attributes represent values that are stored persistently in the VnfInstance structure for consumption by functional blocks that invoke the VNF lifecycle management interface. They are not consumed by the VNFM, or the lifecycle management scripts.  Modifying the values of these attributes has no effect on the VNF instance, it only affects the information represented in the VnfInstance structure.  Metadata that VNF provider foresees shall be declared in the VNFD. The VNFM shall accept requests to write metadata that are not declared in the VNFD (see note 2).  These attributes can be initialized with default values from VNFD and/or with values passed in the CreateVnfRequest structure (see clause 5.5.2.3).  This attribute can be modified with the PATCH method.  Additional VNF specific attributes that affect the lifecycle management of this VNF instance by the
links	Structure (inlined)	1	VNFM, or the lifecycle management scripts. These attributes represent values that are stored persistently in the VnfInstance structure for consumption by the VNFM, or by the lifecycle management scripts during the execution of VNF lifecycle management operations.  Modifying the values of these attributes has no direct effect on the VNF instance; however, the modified attribute values can be considered during subsequent VNF lifecycle management operations, which means that the modified values can indirectly affect the configuration of the VNF instance.  All extensions that are allowed for the VNF shall be declared in the VNFD (see note 2). This attribute can be be initialized with default values from VNFD and/or with values passed in the InstantiateVnfRequest structure (see clause 5.5.2.4).  A value initialised with default calues from the VNFD can be updated with values passed in the InstantiateVnfRequest structure.  Further, these attributes can be modified with the PATCH method.
_links	Structure (inlined)	1	Links to resources related to this resource
>self	Link	1	URI of this resource
>indicators	Link	01	Indicators related to this VNF instance, if applicable
>instantiate	Link	01	Link to the "Instantiate VNF task" resource, if the related operation is possible based on the current status of this VNF instance resource (i.e. VNF instance in NOT_INSTANTIATED state).
>terminate	Link	01	Link to the "Terminate VNF task" resource, if the related operation is possible based on the current status of this VNF instance resource (i.e. VNF instance is in INSTANTIATED state).
>scale	Link	01	Link to the "Scale VNF task" resource, if the related operation is supported for this VNF instance, and is possible based on the current status of this VNF instance resource (i.e. VNF instance is in INSTANTIATED state).

Attribute name	Data type	Cardinality	Description
>scaleToLevel	Link	01	Link to the "Scale VNF_to_level task" resource, if the related operation is supported for this VNF instance, and is possible based on the current status of this VNF instance resource (i.e. VNF instance is in INSTANTIATED state).
>changeFlavour	Link	01	Link to the "Change VNF_flavour task" resource, if the related operation is supported for this VNF instance, and is possible based on the current status of this VNF instance resource (i.e. VNF instance is in INSTANTIATED state).
>heal	Link	01	Link to the "Heal VNF task" resource, if the related operation is supported for this VNF instance, and is possible based on the current status of this VNF instance resource (i.e. VNF instance is in INSTANTIATED state).
>operate	Link	01	Link to the "Operate VNF task" resource, if the related operation is supported for this VNF instance, and is possible based on the current status of this VNF instance resource (i.e. VNF instance is in INSTANTIATED state).
>changeExtConn	Link	01	Link to the "Changeexternal VNF connectivity task" resource, if the related operation is possible based on the current status of this VNF instance resource (i.e. VNF instance is in INSTANTIATED state).

NOTE 1: Modifying the value of this attribute shall not be performed when conflicts exist between the previous and the newly referred VNF package, i.e. when the new VNFD is not changed with respect to the previous VNFD apart from referencing to other VNF software images. In order to avoid misalignment of the VnfInstance with the current VNF's on-boarded VNF package, the values of attributes in the VnfInstance that have corresponding attributes in the VNFD shall be kept in sync with the values in the VNFD.

NOTE 2: ETSI GS NFV-SOL 001 [i.3] specifies the structure and format of the VNFD based on TOSCA specifications.

NOTE 3: VNF configurable properties are sometimes also referred to as configuration parameters applicable to a VNF.

Some of these are set prior to instantiation and cannot be modified if the VNF is instantiated, some are set prior to instantiation (are part of initial configuration) and can be modified later, and others can be set only after instantiation. The applicability of certain configuration may depend on the VNF and the required operation of the VNF at a certain point in time.

# 5.5.2.3 Type: CreateVnfRequest

This type represents a request parameters for the "Create VNF identifier" operation. It shall comply with the provisions defined in table 5.5.2.3-1.

Table 5.5.2.3-1: Definition of the CreateVnfRequest data type

Attribute name	Data type	Cardinality	Description
vnfdld	Identifier	1	Identifier that identifies the VNFD which defines the VNF
			instance to be created.
vnflnstanceName	String	01	Human-readable name of the VNF instance to be
			created.
vnfInstanceDescription	String	01	Human-readable description of the VNF instance to be
			created.
metadata	KeyValuePairs	01	If present, this attribute provides values for the
			"metadata" attribute in "VnfInstance", as defined in clause 5.5.2.2. If a "metadata" entry in this
			CreateVnfRequest data structure has a corresponding
			default value declared in the VNFD, the value in the
			"metadata" entry in the CreateVnfRequest structure takes
			precedence.

#### 5.5.2.4 Type: InstantiateVnfRequest

This type represents request parameters for the "Instantiate VNF" operation It shall comply with the provisions defined in table 5.5.2.4-1.

Table 5.5.2.4-1: Definition of the InstantiateVnfRequest data type

Attribute name	Data type	Cardinality	Description		
flavourld	IdentifierInVnfd	1	Identifier of the VNF deployment flavour to be instantiated.		
instantiationLevelld	IdentifierInVnfd	01	Identifier of the instantiation level of the deployment flavour to be instantiated. If not present, the default instantiation level as declared in the VNFD is instantiated.		
extVirtualLinks	ExtVirtualLinkDat a	0N	Information about external VLs to connect the VNF to.		
extManagedVirtualLinks	ExtManagedVirtu alLinkData	0N	Information about internal VLs that are managed by other entities than the VNFM. See note.		
localizationLanguage	String	01	Localization language of the VNF to be instantiated. The value shall comply with the format defined in IETF RFC 5646 [2].		
extensions	KeyValuePairs	01	If present, this attribute provides values for the "extensions" attribute in "VnfInstance", as defined in clause 5.5.2.2. If an entry with the same key exists in the VnfInstance data structure, the VNFM shall replace its value with the value passed in the InstantiateVnfRequest data structure.		
additionalParams	KeyValuePairs	01	Additional input parameters for the instantiation process, specific to the VNF being instantiated as declared in the VNFD as part of "InstantiateVnfOpConfig".		
NOTE: The present document assumes that externally-managed internal VLs are managed by the NFVO and created towards the VIM.					

# 5.5.2.5 Type: ScaleVnfRequest

This type represents request parameters for the "Scale VNF" operation. It shall comply with the provisions defined in table 5.5.2.5-1. See clause B.2 for an explanation of VNF scaling.

Table 5.5.2.5-1: Definition of the ScaleVnfRequest data type

Attribute name	Data type	Cardinality	Description
type	Enum (inlined)	1	Indicates the type of the scale operation requested.
			Permitted values:
			SCALE_OUT: adding additional VNFC instances to the
			VNF to increase capacity
			SCALE_IN: removing VNFC instances from the VNF in
			order to release unused capacity.
aspectId	IdentifierInVnfd	1	Identifier of the scaling aspect.
numberOfSteps	Integer	01	Number of scaling steps to be executed as part of this
			Scale VNF operation. It shall be a positive number and
			the default value shall be 1.
additionalParams	KeyValuePairs	01	Additional parameters passed by the EM as input to the
			scaling process, specific to the VNF being scaled, as
			declared in the VNFD as part of "ScaleVnfOpConfig".

# 5.5.2.6 Type: ScaleVnfToLevelRequest

This type represents request parameters for the "Scale VNF to Level" operation. It shall comply with the provisions defined in table 5.5.2.6-1. See clause B.2 for an explanation of VNF scaling.

Table 5.5.2.6-1: Definition of the ScaleVnfToLevelRequest data type

Attribute name	Data type	Cardinality	Description
instantiationLevelld	IdentifierInVnfd	01	Identifier of the target instantiation level of the current deployment flavour to which the VNF is requested to be scaled.  See note.
scaleInfo	ScaleInfo	0N	For each scaling aspect of the current deployment flavour, indicates the target scale level to which the VNF is to be scaled.  See note.
additionalParams	KeyValuePairs	01	Additional parameters passed by the EM as input to the scaling process, specific to the VNF being scaled, as declared in the VNFD as part of "ScaleVnfToLevelOpConfig".
NOTE: Either the	instantiationLevelId attr	ibute or the scaleIr	nfo attribute shall be included.

# 5.5.2.7 Type: ChangeVnfFlavourRequest

This type represents request parameters for the "Change VNF flavour" operation. It shall comply with the provisions defined in table 5.5.2.7-1.

Table 5.5.2.7-1: Definition of the ChangeVnfFlavourRequest data type

Attribute name	Data type	Cardinality	Description			
newFlavourld	IdentifierInVnfd	1	Identifier of the VNF deployment flavour to be instantiated.			
instantiationLevelld	IdentifierInVnfd	01	Identifier of the instantiation level of the deployment flavour to be instantiated. If not present, the default instantiation level as declared in the VNFD is instantiated.			
extVirtualLinks	ExtVirtualLinkData	0N	Information about external VLs to connect the VNF to.			
extManagedVirtualLi nks	ExtManagedVirtualLink Data	0N	Information about internal VLs that are managed by other entities than the VNFM. See note.			
additionalParams	KeyValuePairs	01	Additional input parameters for the flavour change process, specific to the VNF being modified, as declared in the VNFD as part of "ChangeVnfFlavourOpConfig".			
•						

# 5.5.2.8 Type: TerminateVnfRequest

This type represents request parameters for the "Terminate VNF" operation. It shall comply with the provisions defined in table 5.5.2.8-1.

Table 5.5.2.8-1: Definition of the TerminateVnfRequest data type

Attribute name	Data type	Cardinality	Description
terminationType	Enum (inlined)	1	Indicates whether forceful or graceful termination is requested. See note. Permitted values: FORCEFUL: The VNFM will shut down the VNF and release the resources immediately after accepting the request.
additionalParams	KeyValuePairs	01	Additional parameters passed by the EM as input to the termination process, specific to the VNF being terminated, as declared in the VNFD as part of "TerminateVnfOpConfig".
NOTE: In case of forceful termination, the VNF instance is terminated immediately. If the VNF is still in service, this can adversely impact the network service, and therefore, the EM needs to determine if forceful termination is applicable in the particular situation.			

# 5.5.2.9 Type: HealVnfRequest

This type represents request parameters for the "Heal VNF" operation. It shall comply with the provisions defined in table 5.5.2.9-1.

Table 5.5.2.9-1: Definition of the HealVnfRequest data type

Attribute name	Data type	Cardinality	Description
vnfclnstanceld	Identifier	0N	List of VNFC instances requiring a healing action.
cause	String	01	Indicates the reason why a healing procedure is required.
additionalParams	KeyValuePairs	01	Additional parameters passed by the EM as input to the healing process, specific to the VNF being healed as
			declared in the VNFD as part of "HealVnfOpConfig".
healScript	String	01	Provides link to a script that should be executed as part of
			the healing action or a set of rules for healing procedure.

#### 5.5.2.10 Type: OperateVnfRequest

This type represents request parameters for the "Operate VNF" operation. It shall comply with the provisions defined in table 5.5.2.10-1.

Table 5.5.2.10-1: Definition of the OperateVnfRequest data type

Attribute name	Data type	Cardinality	Description
vnfcInstanceId	Identifier	0N	Identifier of VNFC instances. Cardinality can be "0" to denote that the request applies to the whole VNF and not a specific VNFC instance.
changeStateTo	VnfOperationalStateT ype	1	The desired operational state (i.e. started or stopped) to change the VNF/VNFC to.
stopType	Enum (inlined)	01	It signals whether forceful or graceful stop is requested. Ignored if changeStateTo=STARTED.  Permitted values: FORCEFUL: The VNFM will stop down the VNF or the affected VNFCs immediately after accepting the request.
additionalParams	KeyValuePairs	01	Additional parameters passed by the EM as input to the process, specific to the VNF of which the operation status is changed, as declared in the VNFD as part of "OperateVnfOpConfig".

# 5.5.2.11 Type: ChangeExtVnfConnectivityRequest

This type represents request parameters for the "Change external VNF connectivity" operation to modify the external connectivity of a VNF instance. It shall comply with the provisions defined in table 5.5.2.11-1.

Table 5.5.2.11-1: Definition of the ChangeExtVnfConnectivityRequest data type

Attribute name	Data type	Cardinality	Description
extVirtualLinks	ExtVirtualLinkData	1N	Information about external VLs to change (e.g. connect the VNF to).
additionalParams	KeyValuePairs	01	Additional parameters passed by the EM as input to the process, specific to the VNF of which the external connectivity is changed, as declared in the VNFD as part of "ChangeExtVnfConnectivityOpConfig".

The following behaviour applies for the changes that can be performed with this operation:

• To change the connection of external CP instances based on certain external CPDs from a "source" external VL to a different "target" external VL, the identifier of the "target" external VL shall be sent in the "extVirtualLinkId" attribute of the "extVirtualLinks" parameter, and the "extCps" attributes of that parameter shall refer via the "cpdId" attribute to the external CPDs of the corresponding external connection point instances that are to be reconnected to the target external VL.

NOTE: This means that all CP instances based on a given external CPD will be reconnected. See clause B.3.3 for an illustration.

• To change the connectivity parameters of the external CPs connected to a particular external VL, including changing addresses, the identifier of that external VL shall be sent in the "extVirtualLinkId" attribute of the "extVirtualLinks" parameter, and the "extCps" attribute of that parameter shall contain at least those entries with modified parameters.

# 5.5.2.12 Type: VnfInfoModificationRequest

This type represents attribute modifications for an "Individual VNF instance" resource, i.e. modifications to a resource representation based on the "VnfInstance" data type. The attributes of "VnfInstance" that can be modified according to the provisions in clause 5.5.2.2 are included in the "VnfInfoModificationRequest" data type.

The "VnfInfoModificationRequest" data type shall comply with the provisions defined in table 5.5.2.12-1.

Attribute name Cardinality Data type Description vnflnstanceName New value of the "vnflnstanceName" attribute in String 0..1 "VnfInstance", or "null" to remove the attribute. vnfInstanceDescription New value of the "vnflnstanceDescription" attribute in String 0..1 "VnfInstance", or "null" to remove the attribute. vnfdld Identifier New value of the "vnfdld" attribute in "Vnflnstance". The 0..1 value "null" is not permitted. vnfConfigurableProperties KeyValuePairs Modifications of the "vnfConfigurableProperties" attribute 0..1 in "VnfInstance". If present, these modifications shall be applied according to the rules of JSON Merge PATCH (see IETF RFC 7396 [3]). Modifications of the "metadata" attribute in "VnfInstance". KeyValuePairs metadata 0..1 If present, these modifications shall be applied according to the rules of JSON Merge PATCH (see IETF RFC 7396 [3]). Modifications of the "extensions" attribute in KeyValuePairs 0..1 extensions "VnfInstance". If present, these modifications shall be applied according to the rules of JSON Merge PATCH (see IETF RFC 7396 [3]). vnfcInfoModifications VnfcInfoModific Modifications of certain entries in the "vnfcInfo" attribute 0..N array in the "instantiatedVnfInfo" attribute of ations "VnfInstance" to be used as "newList" as defined below this table. vnfcInfoModificationsDeletel Identifier 0..N List of identifiers entries to be deleted from the 'vnfcInfoModifications" attribute array to be used as ds "deleteIdList" as defined below this table.

Table 5.5.2.12-1: Definition of the VnfInfoModificationRequest data type

The following provisions shall apply when modifying an attribute that is an array of objects of type "VnfcInfo" by supplying an array of objects of type "VnfcInfoModifications".

#### Assumptions:

- "oldList" is the "VnfcInfo" array to be modified, "newList" is the "VnfcInfoModifications" array that contains the changes and "deleteIdList" is the array that contains the identifiers of those "oldList" entried to be deleted:
  - 1) "oldEntry" is an entry in "oldList" and "newEntry" is an entry in "newList".

- A "newEntry" has a "corresponding entry" if there exists an "oldEntry" that has the same content of the "id" attribute as the "newEntry"; a "newEntry" has no corresponding entry if no such "oldEntry" exists.
- 3) In any array of "VnfcInfo" resp. "VnfcInfoModifications" structures, the content of "id" is unique (i.e. there shall be no two entries with the same content of "id").

#### **Provisions:**

1) If any "newEntry" in "newList" has no corresponding entry in "oldList", the "VnfInfoModifications" data structure shall be rejected as erroneous, providing information about the invalid id values.

NOTE: New entries in the "vnfcInfo" array can only be created by the VNFM.

- 2) For each "newEntry" in "newList" that has a corresponding "oldEntry" in "oldList", the value of "oldEntry" shall be replaced by the value of "newEntry".
- 3) For each entry in "deleteIdList", delete the entry in "oldList" that has the same content of the "id" attribute as the entry in "deleteIdList".

# 5.5.2.12a Type: VnfInfoModifications

This type represents attribute modifications that were performed on an "Individual VNF instance" resource. The attributes that can be included consist of those requested to be modified explicitly in the "VnfInfoModificationRequest" data structure, and additional attributes of the "VnfInstance" data structure that were modified implicitly e.g. when modifying the referenced VNF package.

The "VnfInfoModifications" data type shall comply with the provisions defined in table 5.5.2.12a-1.

Table 5.5.2.12a-1: Definition of the VnfInfoModifications data type

Attribute name	Data type	Cardinality	Description
vnflnstanceName	String	01	If present, this attribute signals modifications of the "vnfInstanceName" attribute in "VnfInstance" as defined in clause 5.5.2.12.
vnfInstanceDescription	String	01	If present, this attribute signals modifications of the "vnfInstanceDescription" attribute in "VnfInstance", as defined in clause 5.5.2.12.
vnfConfigurableProperties	KeyValuePairs	01	If present, this attribute signals modifications of the "vnfConfigurableProperties" attribute in "VnfInstance", as defined in clause 5.5.2.12.
metadata	KeyValuePairs	01	If present, this attribute signals modifications of the "metadata" attribute in "VnfInstance", as defined in clause 5.5.2.12.
extensions	KeyValuePairs	01	If present, this attribute signals modifications of the "extensions" attribute in "VnfInstance", as defined in clause 5.5.2.12.
vnfdld	Identifier	01	If present, this attribute signals modifications of the "vnfdld" attribute in "Vnflnstance", as defined in clause 5.5.2.12.
vnfProvider	String	01	If present, this attribute signals modifications of the "vnfProvider" attribute in "VnfInstance". See note.
vnfProductName	String	01	If present, this attribute signals modifications of the "vnfProductName" attribute in "VnfInstance". See note.
vnfSoftwareVersion	Version	01	If present, this attribute signals modifications of the "vnfSoftwareVersion" attribute in "VnfInstance". See note.
vnfdVersion	Version	01	If present, this attribute signals modifications of the "vnfdVersion" attribute in "VnfInstance". See note.

NOTE: If present, this attribute (which depends on the value of the "vnfdld" attribute) was modified implicitly following a request to modify the "vnfdld" attribute, by copying the value of this attribute from the VNFD in the VNF Package identified by the "vnfdld" attribute.

# 5.5.2.13 Type: VnfLcmOpOcc

This type represents a VNF lifecycle management operation occurrence. It shall comply with the provisions defined in table 5.5.2.13-1.

Table 5.5.2.13-1: Definition of the VnfLcmOpOcc data type

Attribute name	Data type	Cardinality	Description
id	Identifier	1	Identifier of this VNF lifecycle management operation occurrence.
operationState	LcmOperationStateType	1	The state of the LCM operation.
stateEnteredTime	DateTime	1	Date-time when the current state has been entered.
startTime	DateTime	1	Date-time of the start of the operation.
vnflnstanceld	Identifier	1	Identifier of the VNF instance to which the operation applies.
grantId	Identifier	01	Identifier of the grant related to this VNF LCM operation occurrence, if such grant exists.
operation	LcmOperationType	1	Type of the actual LCM operation represented by this VNF LCM operation occurrence.
isAutomaticInvocati on	Boolean	1	Set to true if this VNF LCM operation occurrence has been triggered by an automated procedure inside the VNFM (i.e. ScaleVnf/ScaleVnfToLevel triggered by auto-scale, or HealVnf triggered by auto-heal). Set to false otherwise.
operationParams	Object	01	Input parameters of the LCM operation. This attribute shall be formatted according to the request data type of the related LCM operation.  The following mapping between operationType and the data type of this attribute shall apply:  - INSTANTIATE: InstantiateVnfRequest  - SCALE: ScaleVnfRequest  - SCALE_TO_LEVEL: ScaleVnfToLevelRequest  - CHANGE_FLAVOUR:  ChangeVnfFlavourRequest  - OPERATE: OperateVnfRequest  - HEAL: HealVnfRequest  - CHANGE_EXT_CONN:  ChangeExtVnfConnectivityRequest  - TERMINATE: TerminateVnfRequest  - MODIFY_INFO: VnfInfoModificationRequest  This attribute shall be present if this data type is returned in a response to reading an individual resource, and may be present according to the chosen attribute selector parameter if this data type is returned in a response to a query of a container resource.
isCancelPending	Boolean	1	If the VNF LCM operation occurrence is in "STARTING", "PROCESSING" or "ROLLING_BACK" state and the operation is being cancelled, this attribute shall be set to true. Otherwise, it shall be set to false.
cancelMode	CancelModeType	01	The mode of an ongoing cancellation. Shall be present when isCancelPending=true, and shall be absent otherwise.
error	ProblemDetails	01	If "operationState" is "FAILED_TEMP" or "FAILED" or "operationState" is "PROCESSING" or "ROLLING_BACK" and previous value of "operationState" was "FAILED_TEMP", this attribute shall be present and contain error information unless it has been requested to be excluded via an attribute selector.
resourceChanges	Structure (inlined)	01	This attribute contains information about the cumulative changes to virtualised resources that were performed so far by the LCM operation since its start, if applicable.
>affectedVnfcs	AffectedVnfc	0N	Information about VNFC instances that were affected during the lifecycle operation. See note.
>affectedVirtualLin ks	AffectedVirtualLink	0N	Information about VL instances that were affected during the lifecycle operation. See note.

Attribute name	Data type	Cardinality	Description	
>affectedVirtualSto rages	AffectedVirtualStorage	0N	Information about virtualised storage instances that were affected during the lifecycle operation. See note.	
changedInfo	VnfInfoModifications	01	Information about the changed VNF instance information, including VNF configurable properties, if applicable. See note.	
changedExtConne ctivity	ExtVirtualLinkInfo	0N	Information about changed external connectivity, if applicable. See note.	
_links	Structure (inlined)	1	Links to resources related to this resource.	
>self	Link	1	URI of this resource.	
>vnflnstance	Link	1	Link to the VNF instance that the operation applies to.	
>grant	Link	01	Link to the grant for this operation, if one exists.	
>cancel	Link	01	Link to the task resource that represents the "cancel" operation for this VNF LCM operation occurrence, if cancelling is currently allowed.	
>retry	Link	01	Link to the task resource that represents the "retry" operation for this VNF LCM operation occurrence, if retrying is currently allowed.	
>rollback	Link	01	Link to the task resource that represents the "rollback" operation for this VNF LCM operation occurrence, if rolling back is currently allowed.	
>fail	Link	01	Link to the task resource that represents the "fail" operation for this VNF LCM operation occurrence, if declaring as failed is currently allowed.	
NOTE: This allows the consumer to obtain the information contained in the latest "result" notification if it has not				
received it due to an error or a wrongly configured subscription filter.				

received it due to an error or a wrongly configured subscription filter.

# 5.5.2.14 Type: CancelMode

This type represents a parameter to select the mode of cancelling an ongoing VNF LCM operation occurrence. It shall comply with the provisions defined in table 5.5.2.14-1.

Table 5.5.2.14-1: Definition of the CancelMode data type

Attribute name	Data type	Cardinality	Description
cancelMode	CancelModeType	1	Cancellation mode to apply.

#### 5.5.2.15 Type: LccnSubscriptionRequest

This type represents a subscription request related to notifications about VNF lifecycle changes. It shall comply with the provisions defined in table 5.5.2.15-1.

Table 5.5.2.15-1: Definition of the LccnSubscriptionRequest data type

Attribute name	Data type	Cardinality	Description
filter	LifecycleChangeNoti ficationsFilter	01	Filter settings for this subscription, to define the subset of all notifications this subscription relates to. A particular notification is sent to the subscriber if the filter matches, or if there is no filter.
callbackUri	Uri	1	The URI of the endpoint to send the notification to.
authentication	SubscriptionAuthenti cation	01	Authentication parameters to configure the use of Authorization when sending notifications corresponding to this subscription, as defined in clause 8.4 of ETSI GS NFV-SOL 013 [6].  This attribute shall only be present if the subscriber requires authorization of notifications.

# 5.5.2.16 Type: LccnSubscription

This type represents a subscription related to notifications about VNF lifecycle changes. It shall comply with the provisions defined in table 5.5.2.16-1.

Table 5.5.2.16-1: Definition of the LccnSubscription data type

Attribute name	Data type	Cardinality	Description
id	Identifier	1	Identifier of this subscription resource.
filter	LifecycleChangeNotific ationsFilter	01	Filter settings for this subscription, to define the subset of all notifications this subscription relates to. A particular notification is sent to the subscriber if the filter matches, or if there is no filter.
callbackUri	Uri	1	The URI of the endpoint to send the notification to.
_links	Structure (inlined)	1	Links to resources related to this resource.
>self	Link	1	URI of this resource.

#### 5.5.2.17 Type: VnfLcmOperationOccurrenceNotification

This type represents a VNF lifecycle management operation occurrence notification, which informs the receiver of changes in the VNF lifecycle caused by a VNF LCM operation occurrence. It shall comply with the provisions defined in table 5.5.2.17-1. The support of the notification is mandatory.

This notification shall be triggered by the VNFM produced when there is a change in the VNF lifecycle caused by VNF LCM operation occurrence including:

- Instantiation of the VNF
- Scaling of the VNF instance (including auto-scaling)
- Healing of the VNF instance (including auto-healing)
- Change of the state of the VNF instance (i.e. Operate VNF)
- Change of the deployment flavour of the VNF instance
- Change of the external connectivity of the VNF instance
- Termination of the VNF instance
- Modification of VNF instance information and/or VNF configurable properties through the "PATCH" method on the "Individual VNF instance" resource

If this is the initial notification about the start of a VNF LCM operation occurrence, it is assumed that the notification is sent by the VNFM before any action (including sending the grant request) is taken as part of the LCM operation. Due to possible race conditions, the "start" notification, the grant request and the LCM operation acknowledgment can arrive in any order at the consumer, and the consumer shall be able to handle such a situation.

If this is a notification about a final or intermediate result state of a VNF LCM operation occurrence, the notification shall be sent after all related actions of the LCM operation that led to this state have been executed.

The new state shall be set in the "Individual VNF LCM operation occurrence" resource before the notification about the state change is sent.

See clause 5.6.2.2 for further provisions regarding sending this notification in case of handling LCM operation errors.

Table 5.5.2.17-1: Definition of the VnfLcmOperationOccurrenceNotification data type

Attribute name	Data type	Cardinality	Description		
id	Identifier	1	Identifier of this notification. If a notification is sent		
			multiple times due to multiple subscriptions, the "id"		
			attribute of all these notifications shall have the same		
	<u> </u>		value.		
notificationType	String	1	Discriminator for the different notification types.		
			Shall be set to		
			"VnfLcmOperationOccurrenceNotification" for this		
and a seintia alal	I-I	4	notification type.		
subscriptionId	Identifier	1	Identifier of the subscription that this notification relates		
timeStamp	DateTime	1	to.		
notificationStatus	Enum (inlined)	1	Date-time of the generation of the notification.  Indicates whether this notification reports about the start		
nouncationstatus	Enam (militea)	'	of a lifecycle operation or the result of a lifecycle		
			operation.		
			Permitted values:		
			START: Informs about the start of the VNF LCM		
			operation occurrence.		
			RESULT: Informs about the final or intermediate result		
			of the VNF LCM operation occurrence.		
operationState	LcmOperationStateType	1	The state of the VNF LCM operation occurrence.		
vnflnstanceld	Identifier	1	The identifier of the VNF instance affected.		
operation	LcmOperationType	1	The lifecycle management operation.		
isAutomaticInvocatio	Boolean	1	Set to true if this VNF LCM operation occurrence has		
n	Doolean	'	been triggered by an automated procedure inside the		
11			VNFM (i.e. ScaleVnf/ScaleVnfToLevel triggered by auto-		
			scale, or HealVnf triggered by auto-heal).		
			Set to false otherwise.		
vnfLcmOpOccId	Identifier	1	The identifier of the VNF lifecycle management		
200 p 0 0 0 1 0			operation occurrence associated to the notification.		
affectedVnfcs	AffectedVnfc	0N	Information about VNFC instances that were affected		
			during the lifecycle operation. See note.		
affectedVirtualLinks	AffectedVirtualLink	0N	Information about VL instances that were affected during		
			the lifecycle operation. See note.		
affectedVirtualStorag	AffectedVirtualStorage	0N	Information about virtualised storage instances that were		
es			affected during the lifecycle operation. See note.		
changedInfo	VnfInfoModifications	01	Information about the changed VNF instance		
			information, including changed VNF configurable		
			properties.		
			Shall be present if the "notificationStatus" is set to		
			"RESULT" and the operation has performed any		
			changes to VNF instance information, including VNF		
			configurable properties. Shall be absent otherwise.		
changedExtConnecti	ExtVirtualLinkInfo	0N	Information about changed external connectivity, if this		
vity			notification represents the result of a lifecycle operation		
			occurrence. Shall be present if the "notificationStatus" is		
			set to "RESULT" and the "operation"has made any		
			change of the external connectivity of the VNF instance.		
	<u></u>		Shall be absent otherwise.		
error	ProblemDetails	01	Details of the latest error, if one has occurred during		
			executing the VNF LCM operation (see clause 4.3.5).		
			Shall be present if the "operationState" attribute is		
			"FAILED_TEMP" or "FAILED", and shall be absent		
linko	Loopt inke	1	otherwise.  Links to resources related to this notification.		
_links   LccnLinks   1   Links to resources related to this notification.  NOTE: Shall be present if the "notificationStatus" is set to "RESULT" and the operation has performed any resource					
	modification. Shall be absent otherwise. This attribute contains information about the cumulative changes to				
	virtualised resources that were performed so far by the VNF LCM operation occurrence and by any of the error				

handling procedures for that operation occurrence.

# 5.5.2.18 Type: VnfldentifierCreationNotification

This type represents a VNF identifier creation notification, which informs the receiver of the creation of a new "Individual" VNF instance resource and the associated VNF instance identifier. It shall comply with the provisions defined in table 5.5.2.18-1. The support of the notification is mandatory.

This notification shall be triggered by the VNFM when it has created an "Individual VNF instance" resource and the associated VNF instance identifier.

Table 5.5.2.18-1: Definition of the VnfldentifierCreationNotification data type

Attribute name	Data type	Cardinality	Description
id	Identifier	1	Identifier of this notification. If a notification is sent multiple times due to multiple subscriptions, the "id" attribute of all these notifications shall have the same value.
notificationType	String	1	Discriminator for the different notification types.  Shall be set to "VnfldentifierCreationNotification" for this notification type.
subscriptionId	Identifier	1	Identifier of the subscription that this notification relates to.
timeStamp	DateTime	1	Date-time of the generation of the notification.
vnflnstanceld	Identifier	1	The created VNF instance identifier.
_links	LccnLinks	1	Links to resources related to this notification.

#### 5.5.2.19 Type: VnfldentifierDeletionNotification

This type represents a VNF identifier deletion notification, which informs the receiver of the deletion of a new VNF instance resource and the associated VNF instance identifier. It shall comply with the provisions defined in table 5.5.2.19-1. The support of the notification is mandatory.

This notification shall be triggered by the VNFM when it has deleted an "Individual VNF instance" resource and the associated VNF instance identifier.

Table 5.5.2.19-1: Definition of the VnfldentifierDeletionNotification data type

Attribute name	Data type	Cardinality	Description
id	Identifier	1	Identifier of this notification. If a notification is sent multiple times due to multiple subscriptions, the "id" attribute of all these notifications shall have the same value.
notificationType	String	1	Discriminator for the different notification types.  Shall be set to "VnfldentifierDeletionNotification" for this notification type.
subscriptionId	Identifier	1	Identifier of the subscription that this notification relates to.
timeStamp	DateTime	1	Date-time of the generation of the notification.
vnflnstanceld	Identifier	1	The deleted VNF instance identifier.
_links	LccnLinks	1	Links to resources related to this notification.

# 5.5.3 Referenced structured data types

#### 5.5.3.1 Introduction

This clause defines data structures that can be referenced from data structures defined in the previous clauses, but can neither be resource representations nor bound to any subscribe/notify mechanism.

# 5.5.3.2 Type: ExtVirtualLinkData

This type represents an external VL. It shall comply with the provisions defined in table 5.5.3.2-1.

Table 5.5.3.2-1: Definition of the ExtVirtualLinkData data type

Attribute name	Data type	Cardinality	Description	
id	Identifier	1	The identifier of the external VL instance, if provided. The identifier is assigned by the NFV-MANO entity that manages this VL instance.	
vimConnectionId	Identifier	01	Identifier of the VIM connection to manage this resource. This attribute shall only be supported and present if VNF-related resource management in direct mode is applicable. See note.	
resourceProviderId	Identifier	01	Identifies the entity responsible for the management of this resource.  This attribute shall only be supported and present if VNF-related resource management in indirect mode is applicable. The identification scheme is outside the scope of the present document.	
resourceld	IdentifierInVim	1	The identifier of the resource in the scope of the VIM or the resource provider.	
extCps	VnfExtCpData	1N	External CPs of the VNF to be connected to this external VL.	
extLinkPorts	ExtLinkPortData	0N	Externally provided link ports to be used to connect external connection points to this external VL. If this attribute is not present, the VNFM shall create the link ports on the external VL.	
NOTE: The information about the VIM connection referenced by the VIM connection id is known to the VNFM.  Moreover, the identifier of the VIM connection provides scope to the resourceld.				

# 5.5.3.3 Type: ExtVirtualLinkInfo

This type represents information about an external VL. It shall comply with the provisions defined in table 5.5.3.3-1.

Table 5.5.3.3-1: Definition of the ExtVirtualLinkInfo data type

Attribute name	Data type	Cardinality	Description
id	Identifier		Identifier of the external VL and the related external VL
			information instance. The identifier is assigned by the
			NFV-MANO entity that manages this VL instance.
resourceHandle	ResourceHandle	1	Reference to the resource realizing this VL.
linkPorts	ExtLinkPortInfo	0N	Link ports of this VL.

# 5.5.3.4 Type: ExtManagedVirtualLinkData

This type represents an externally-managed internal VL. It shall comply with the provisions defined in table 5.5.3.4-1.

Table 5.5.3.4-1: Definition of the ExtManagedVirtualLinkData data type

Attribute name	Data type	Cardinality	Description
id	Identifier	1	The identifier of the externally-managed internal VL instance. The identifier is assigned by the NFV-MANO
			entity that manages this VL instance.
vnfVirtualLinkDescld	IdentifierInVnfd	1	The identifier of the VLD in the VNFD for this VL.
vimConnectionId	Identifier	01	Identifier of the VIM connection to manage this resource.
			This attribute shall only be supported and present if
			VNF-related resource management in direct mode is
			applicable. See note.
resourceProviderId	Identifier	01	Identifies the entity responsible for the management of
			this resource.
			This attribute shall only be supported and present if
			VNF-related resource management in indirect mode is
			applicable. The identification scheme is outside the
			scope of the present document.
resourceld	IdentifierInVim	1	The identifier of the resource in the scope of the VIM or
			the resource provider.
NOTE: The information about the VIM connection referenced by the VIM connection id is known to the VNFM.			
Moreover, the identifier of the VIM connection provides scope to the resourceld.			

#### 5.5.3.5 Type: ExtManagedVirtualLinkInfo

This type provides information about an externally-managed virtual link. It shall comply with the provisions defined in table 5.5.3.5-1.

Table 5.5.3.5-1: Definition of the ExtManagedVirtualLinkInfo data type

Attribute name	Data type	Cardinality	Description
id	Identifier	1	Identifier of the externally-managed internal VL and the related externally-managed VL information instance. The identifier is assigned by the NFV-MANO entity that manages this VL instance.
vnfVirtualLinkDescId	IdentifierInVnfd	1	Identifier of the VNF Virtual Link Descriptor (VLD) in the VNFD.
networkResource	ResourceHandle	1	Reference to the VirtualNetwork resource.
vnfLinkPorts	VnfLinkPortInfo	0N	Link ports of this VL.

#### 5.5.3.6 Type: VnfExtCpData

This type represents configuration information for external CPs created from a CPD. It shall comply with the provisions defined in table 5.5.3.6-1.

Table 5.5.3.6-1: Definition of the VnfExtCpData data type

Attribute name	Data type	Cardinality	Description
cpdld	IdentifierInVnfd	1	The identifier of the CPD in the VNFD.
cpConfig	VnfExtCpConfig		List of instance data that need to be configured on the CP instances created from the respective CPD.

#### 5.5.3.6a Type: VnfExtCpConfig

This type represents an externally provided link port or network address information per instance of an external connection point. In case a link port is provided, the VNFM shall use that link port when connecting the external CP to the external VL. In case a link port is not provided, the VNFM shall create a link port on the external VL, and use that link port to connect the external CP to the external VL.

This type shall comply with the provisions defined in table 5.5.3.6a-1.

Table 5.5.3.6a-1: Definition of the VnfExtCpConfig data type

Attribute name	Data type	Cardinality	Description	
cpInstanceId	IdentifierInVnf	01	Identifier of the external CP instance to which this set of configuration parameters is requested to be applied. Shall be present if this instance has already been created.	
linkPortId	Identifier	01	Identifier of a pre-configured link port to which the external CP will be associated. See note.	
cpProtocolData	CpProtocolData	0N	Parameters for configuring the network protocols on the link port that connects the CP to a VL. See note.	
NOTE: The following conditions apply to the attributes "linkPortId" and " cpProtocolData":				

- 1) The "linkPortId" and "cpProtocolData" attributes shall both be absent for the deletion of an existing external CP instance addressed by cplnstanceld.
- At least one of these attributes shall be present for a to-be-created external CP instance or an existing external CP instance.
- If the "linkPortId" attribute is absent, the VNFM shall create a link port.
- 4) If the "cpProtocolData" attribute is absent, the "linkPortId" attribute shall be provided referencing a precreated link port, and the VNFM can use means outside the scope of the present document to obtain the pre-configured address information for the connection point from the resource representing the link port.
- If both "cpProtocolData" and "linkportId" are provided, the API consumer shall ensure that the cpProtocolData can be used with the pre-created link port referenced by "linkPortId".

#### 5.5.3.6b Type: CpProtocolData

This type represents network protocol data. It shall comply with the provisions defined in table 5.5.3.6b-1.

Table 5.5.3.6b-1: Definition of the CpProtocolData data type

Attribute name	Data type	Cardinality	Description
layerProtocol	Enum (inlined)	1	Identifier of layer(s) and protocol(s).
			Permitted values: IP_OVER_ETHERNET
			See note.
ipOverEthernet	IpOverEthernetAddres sData	01	Network address data for IP over Ethernet to assign to the extCP instance. Shall be present if layerProtocol is equal to "IP_OVER_ETHERNET", and shall be absent otherwise.
	in a backwards-compatil		f layer and protocol in future versions of the urrent version of the present document, only IP

#### Type: IpOverEthernetAddressData 5.5.3.6c

This type represents network address data for IP over Ethernet. It shall comply with the provisions defined in table 5.5.3.6c-1.

Table 5.5.3.6c-1: Definition of the IpOverEthernetAddressData data type

Attribute name	Data type	Cardinality	Description
macAddress	MacAddress	01	MAC address. If this attribute is not present, it
			shall be chosen by the VIM. See note 1.
ipAddresses	Structure (inlined)	0N	List of IP addresses to assign to the CP
			instance. Each entry represents IP address data
			for fixed or dynamic IP address assignment per
			subnet.
			If this attribute is not present, no IP address
			shall be assigned. See note 1.
>type	Enum (inlined)	1	The type of the IP addresses.
			Permitted values: IPV4, IPV6.
>fixedAddresses	IpAddress	0N	Fixed addresses to assign (from the subnet
			defined by "subnetId" if provided). See note 2.
>numDynamicAddresses	Integer	01	Number of dynamic addresses to assign (from
			the subnet defined by "subnetId" if provided).
			See note 2.
>addressRange	Structure (inlined)	01	An IP address range to be used, e.g. in case of
			egress connections. In case this attribute is
			present, IP addresses from the range will be
			used. See note 2.
>>minAddress	IpAddress	1	Lowest IP address belonging to the range.
>>maxAddress	IpAddress	1	Highest IP address belonging to the range.
>subnetId	IdentifierInVim	01	Subnet defined by the identifier of the subnet
			resource in the VIM. In case this attribute is
			present, IP addresses from that subnet will be
			assigned; otherwise, IP addresses not bound to
			a subnet will be assigned.
NOTE 1: At least one of "n	nacAddress" or "ipAddre	esses" shall be pre	esent.

NOTE 2: Exactly one of "fixedAddresses", "numDynamicAddresses" or "ipAddressRange" shall be present.

#### Type: ScaleInfo 5.5.3.7

This type represents the scale level of a VNF instance related to a scaling aspect. It shall comply with the provisions defined in table 5.5.3.7-1.

Table 5.5.3.7-1: Definition of the ScaleInfo data type

Attribute name	Data type	Cardinality	Description
aspectId	IdentifierInVnfd	1	Identifier of the scaling aspect.
scaleLevel	Integer		Indicates the scale level. The minimum value shall be 0 and the maximum value shall be <= maxScaleLevel as
			described in the VNFD.

# 5.5.3.8 Type: VnfcResourceInfo

This type represents the information on virtualised compute and storage resources used by a VNFC in a VNF instance. It shall comply with the provisions defined in table 5.5.3.8-1.

Table 5.5.3.8-1: Definition of the VnfcResourceInfo data type

Attribute name	Data type	Cardinality	Description	
id	IdentifierInVnf	1	Identifier of this VnfcResourceInfo instance.	
vduld	IdentifierInVnfd	1	Reference to the applicable VDU in the VNFD.	
			See note.	
computeResource	ResourceHandle	1	Reference to the VirtualCompute resource.	
storageResourcelds	IdentifierInVnf	0N	References to the VirtualStorage resources.	
			The value refers to a VirtualStorageResourceInfo item in	
			the VnfInstance.	
reservationId	Identifier	01	The reservation identifier applicable to the resource. It	
			shall be present when an applicable reservation exists.	
vnfcCpInfo	Structure (inlined)	0N	CPs of the VNFC instance.	
>id	IdentifierInVnf	1	Identifier of this VNFC CP instance and the associated	
			array entry.	
>cpdld	IdentifierInVnfd	1	Identifier of the VDU CPD, cpdId, in the VNFD.	
			See note.	
>vnfExtCpId	IdentifierInVnf	01	When the VNFC CP is exposed as external CP of the	
			VNF, the identifier of this external VNF CP.	
>cpProtocolInfo	CpProtocolInfo	0N	Network protocol information for this CP.	
>vnfLinkPortId	IdentifierInVnf	01	Identifier of the "VnfLinkPortInfo" structure in the	
			"VnfVirtualLinkResourceInfo" structure. Shall be present	
			if the CP is associated to a link port.	
>metadata	KeyValuePairs	01	Metadata about this external CP.	
metadata	KeyValuePairs	01	Metadata about this resource.	
NOTE: ETSI GS NFV-SOL 001 [i.3] specifies the structure and format of the VNFD based on TOSCA specifications.				

# 5.5.3.9 Type: VnfVirtualLinkResourceInfo

This type represents the information that allows addressing a virtualised resource that is used by an internal VL instance in a VNF instance. It shall comply with the provisions defined in table 5.5.3.9-1.

Table 5.5.3.9-1: Definition of the VnfVirtualLinkResourceInfo data type

Attribute name	Data type	Cardinality	Description
id	IdentifierInVnf	1	Identifier of this VnfVirtualLinkResourceInfo instance.
vnfVirtualLinkDescld	IdentifierInVnfd	1	Identifier of the VNF Virtual Link Descriptor (VLD) in the VNFD.
networkResource	ResourceHandle	1	Reference to the VirtualNetwork resource.
reservationId	Identifier	01	The reservation identifier applicable to the resource. It shall be present when an applicable reservation exists.
vnfLinkPorts	VnfLinkPortInfo	0N	Links ports of this VL.  Shall be present when the linkPort is used for external connectivity by the VNF (refer to VnfLinkPortInfo).  May be present otherwise.
metadata	KeyValuePairs	01	Metadata about this resource.

# 5.5.3.10 Type: VirtualStorageResourceInfo

This type represents the information that allows addressing a virtualised resource that is used by a VNF instance. It shall comply with the provisions defined in table 5.5.3.10-1.

Table 5.5.3.10-1: Definition of the VirtualStorageResourceInfo data type

Attribute name	Data type	Cardinality	Description
id	IdentifierInVnf	1	Identifier of this VirtualStorageResourceInfo instance.
virtualStorageDescld	IdentifierInVnfd	1	Identifier of the VirtualStorageDesc in the VNFD.
storageResource	ResourceHandle	1	Reference to the VirtualStorage resource.
reservationId	Identifier	01	The reservation identifier applicable to the resource. It shall be present when an applicable reservation exists.
metadata	KeyValuePairs	01	Metadata about this resource.

# 5.5.3.11 Type: VnfLinkPortInfo

This type represents a link port of an internal VL of a VNF. It shall comply with the provisions defined in table 5.5.3.11-1.

Table 5.5.3.11-1: Definition of the VnfLinkPortInfo data type

Attribute name	Data type	Cardinality	Description
id	IdentifierInVnf	1	Identifier of this link port as provided by the entity that has created the link port.
resourceHandle	ResourceHandle	1	Reference to the virtualised network resource realizing this link port.
cpInstanceId	IdentifierInVnf	01	When the link port is used for external connectivity by the VNF, this attribute represents the identifier of the external CP associated with this link port. When the link port is used for internal connectivity in the VNF, this attribute represents the identifier of the VNFC CP to be connected to this link port. There shall be at most one link port associated with any external connection point instance or internal connection point (i.e. VNFC CP) instance. The value refers to an extCpInfo item in the VnfInstance or a "vnfcCpInfo" item of a "vnfcResourceInfo" item in the VnfInstance.
cpInstanceType	01	Enum (inlined)	Type of the CP instance that is identified by cpInstanceId.  Shall be present if "cpInstanceId" is present, and shall be absent otherwise.  Permitted values:  VNFC_CP: The link port is connected to a VNFC CP EXT_CP: The link port is associated to an external CP.

# 5.5.3.12 Type: ExtLinkPortInfo

This type represents information about a link port of an external VL, i.e. a port providing connectivity for the VNF to an NS VL. It shall comply with the provisions defined in table 5.5.3.12-1.

Table 5.5.3.12-1: Definition of the ExtLinkPortInfo data type

Attribute name	Data type	Cardinality	Description
id	Identifier	1	Identifier of this link port as provided by the entity that
			has created the link port.
resourceHandle	ResourceHandle	1	Reference to the virtualised resource realizing this link
			port.
cpInstanceId	IdentifierInVnf	01	Identifier of the external CP of the VNF connected to this
			link port.
			There shall be at most one link port associated with any
			external connection point instance.
			The value refers to an "extCpInfo" item in the
			VnfInstance.

# 5.5.3.12a Type: ExtLinkPortData

This type represents an externally provided link port to be used to connect an external connection point to an external VL. It shall comply with the provisions defined in table 5.5.3.12a-1.

Table 5.5.3.12a-1: Definition of the ExtLinkPortData data type

Attribute name	Data type	Cardinality	Description
id	Identifier	1	Identifier of this link port as provided by the entity that
			has created the link port.
resourceHandle	ResourceHandle	1	Reference to the virtualised resource realizing this link
			port.

#### 5.5.3.13 Type: ResourceHandle

This type represents the information that allows addressing a virtualised resource that is used by a VNF instance. Information about the resource is available from the VIM. The ResourceHandle type shall comply with the provisions defined in table 5.5.3.13-1.

Table 5.5.3.13-1: Definition of the ResourceHandle data type

Attribute name	Data type	Cardinality	Description
vimConnectionId	Identifier	01	Identifier of the VIM connection to manage the resource. This attribute shall only be supported and present if VNF-related resource management in direct mode is applicable.  See note 1.
resourceProviderId	Identifier	01	Identifier of the entity responsible for the management of the resource.  This attribute shall only be supported and present when VNF-related resource management in indirect mode is applicable. The identification scheme is outside the scope of the present document.
resourceld	IdentifierInVim	1	Identifier of the resource in the scope of the VIM or the resource provider.
vimLevelResourceTy pe	String	01	Type of the resource in the scope of the VIM or the resource provider. See note 2.

NOTE 1: The information about the VIM connection referenced by the VIM connection id is known to the VNFM.

Moreover, the identifier of the VIM connection provides scope to the resourceld.

NOTE 2: The value set of the "vimLevelResourceType" attribute is within the scope of the VIM or the resource provider and can be used as information that complements the ResourceHandle.

5.5.3.14 VOID

5.5.3.15 VOID

5.5.3.15a Type: CpProtocolInfo

This type describes the protocol layer(s) that a CP uses together with protocol-related information, like addresses. It shall comply with the provisions defined in table 5.5.3.15a-1.

Table 5.5.3.15a-1: Definition of the CpProtocolInfo data type

Attribute name	Data type	Cardinality	Description	
layerProtocol	Enum (inlined)	1	The identifier of layer(s) and protocol(s) associated to the network address information. Permitted values: IP_OVER_ETHERNET. See note.	
ipOverEthernet	IpOverEthernetAddressI nfo	01	IP addresses over Ethernet to assign to the extCP instance. Shall be present if layerProtocol is equal to "IP_OVER_ETHERNET", and shall be absent otherwise.	
NOTE: This attribute allows to signal the addition of further types of layer and protocol in future versions of the present document in a backwards-compatible way. In the current version of the present document, only IP over Ethernet is supported.				

# 5.5.3.16 Type: IpOverEthernetAddressInfo

This type represents information about a network address that has been assigned. It shall comply with the provisions defined in table 5.5.3.16-1.

Table 5.5.3.16-1: Definition of the IpOverEthernetAddressInfo data type

Attribute name	Data type	Cardinality	Description
macAddress	MacAddress	1	MAC address if assigned.
			See note 1.
ipAddresses	Structure (inlined)	0N	Addresses assigned to the extCP instance.
•			Each entry represents IP addresses assigned
			by fixed or dynamic IP address assignment per
			subnet.
			See note 1.
>type	Enum (inlined)	1	The type of the IP addresses.
			Permitted values: IPV4, IPV6.
>addresses	IpAddress	0N	Fixed addresses assigned (from the subnet
	-		defined by "subnetId" if provided). See note 2.
>isDynamic	Boolean	01	Indicates whether this set of addresses was
			assigned dynamically (true) or based on
			address information provided as input from the
			API consumer (false). Shall be present if
			"addresses" is present and shall be absent
			otherwise.
>addressRange	Structure (inlined)	01	An IP address range used, e.g. in case of
-			egress connections. See note 2.
>>minAddress	IpAddress	1	Lowest IP address belonging to the range
>>maxAddress	IpAddress	1	Highest IP address belonging to the range
>subnetId	IdentifierInVim	01	Subnet defined by the identifier of the subnet
			resource in the VIM.
			In case this attribute is present, IP addresses
			are bound to that subnet.
NOTE 1: At least one o	f "macAddress" or "ipAdd	resses" shall be pr	esent.
	f "addresses" or "address		

NOTE 2: Exactly one of "addresses" or "addressRange" shall be present.

# 5.5.3.17 Type: MonitoringParameter

This type represents a monitoring parameter that is tracked by the VNFM, e.g. for auto-scaling purposes. It shall comply with the provisions defined in table 5.5.3.17-1.

Valid monitoring parameters of a VNF are defined in the VNFD.

NOTE: ETSI GS NFV-SOL 001 [i.3] specifies the structure and format of the VNFD based on TOSCA specifications.

Table 5.5.3.17-1: Definition of the MonitoringParameter data type

Attribute name	Data type	Cardinality	Description
id	IdentifierInVnfd	1	Identifier of the monitoring parameter defined in the VNFD.
name	String	01	Human readable name of the monitoring parameter, as defined in the VNFD.
performanceMetric	String	1	Performance metric that is monitored. This attribute shall contain the related "Measurement Name" value as defined in clause 7.2 of ETSI GS NFV-IFA 027 [5].

# 5.5.3.18 Type: LifecycleChangeNotificationsFilter

This type represents a subscription filter related to notifications about VNF lifecycle changes. It shall comply with the provisions defined in table 5.5.3.18-1.

At a particular nesting level in the filter structure, the following applies: All attributes shall match in order for the filter to match (logical "and" between different filter attributes). If an attribute is an array, the attribute shall match if at least one of the values in the array matches (logical "or" between the values of one filter attribute).

Table 5.5.3.18-1: Definition of the LifecycleChangeNotificationsFilter data type

Attribute name	Data type	Cardinality	Description	
vnfInstanceSubscriptionF	VnfInstanceSubscriptionFi	01	Filter criteria to select VNF instances about which	
ilter	Iter		to notify.	
notificationTypes	Enum (inlined)	0N	Match particular notification types. Permitted values:	
			<ul> <li>VnfLcmOperationOccurrenceNotification</li> <li>VnfldentifierCreationNotification</li> </ul>	
			<ul> <li>VnfldentifierDeletionNotification</li> </ul>	
			See note.	
operationTypes	LcmOperationType	0N	Match particular VNF lifecycle operation types for the notification of type	
			VnfLcmOperationOccurrenceNotification.	
			May be present if the "notificationTypes" attribute contains the value	
			"VnfLcmOperationOccurrenceNotification", and	
			shall be absent otherwise.	
operationStates	LcmOperationStateType	0N	Match particular LCM operation state values as	
			reported in notifications of type VnfLcmOperationOccurrenceNotification.	
			May be present if the "notificationTypes" attribute	
			contains the value	
			"VnfLcmOperationOccurrenceNotification", and	
			shall be absent otherwise.	
NOTE: The permitted v	alues of the "notificationType	es" attribute are	spelled exactly as the names of the notification	
types to facilitate automated code generation systems.				

# 5.5.3.19 Type: AffectedVnfc

This type provides information about added, deleted, modified and temporary VNFCs. It shall comply with the provisions in table 5.5.3.19-1.

Table 5.5.3.19-1: Definition of the AffectedVnfc data type

Attribute name	Data type	Cardinality	Description
id	IdentifierInVnf	1	Identifier of the Vnfc instance, identifying the
			applicable "vnfcResourceInfo" entry in the
			"VnfInstance" data type (see clause 5.5.2.2).
vduld	IdentifierInVnfd	1	Identifier of the related VDU in the VNFD.
changeType	Enum (inlined)	1	Signals the type of change.
			Permitted values:
			ADDED
			REMOVED
			MODIFIED
			TEMPORARY
			For a temporary resource, an AffectedVnfc
			structure exists as long as the temporary
			resource exists.
computeResource	ResourceHandle	1	Reference to the VirtualCompute resource.
			Detailed information is (for new and modified
			resources) or has been (for removed resources)
			available from the VIM.
metadata	KeyValuePairs	01	Metadata about this resource.
			The content of this attribute shall be a copy of
			the content of the "metadata" attribute of the
			VnfcResourceInfo structure.
affectedVnfcCplds	IdentifierInVnf	0N	Identifiers of CP(s) of the VNFC instance that
			were affected by the change.
addedStorageResourceIds	IdentifierInVnf	0N	References to VirtualStorage resources that
			have been added.
			Each value refers to a
			VirtualStorageResourceInfo item in the
			VnfInstance that was added to the VNFC.
			It shall be provided if at least one storage
romovadCtorogoDogovrool	IdentifierInVnf	0N	resource was added to the VNFC.
removedStorageResourcel ds	identillerinvill	UIN	References to VirtualStorage resources that have been removed.
us			The value contains the identifier of a
			VirtualStorageResourceInfo item that has been
			removed from the VNFC, and might no longer
			exist in the VnfInstance.
			It shall be provided if at least one storage
			resource was removed from the VNFC.
			resource was removed from the vivio.

# 5.5.3.20 Type: AffectedVirtualLink

This type provides information about added, deleted, modified and temporary VLs. It shall comply with the provisions in table 5.5.3.20-1.

Table 5.5.3.20-1: Definition of the AffectedVirtualLink data type

Attribute name	Data type	Cardinality	Description
id	IdentifierInVnf	1	Identifier of the virtual link instance, identifying the applicable "vnfVirtualLinkResourceInfo" entry in the "VnfInstance" data type (see clause 5.5.2.2).
vnfVirtualLinkDescld	IdentifierInVnfd	1	Identifier of the related VLD in the VNFD.
changeType	Enum (inlined)	1	Signals the type of change.  Permitted values:  ADDED  REMOVED  MODIFIED  TEMPORARY  LINK_PORT_ADDED  LINK_PORT_REMOVED  For a temporary resource, an  AffectedVirtualLink structure exists as long as the temporary resource exists.
networkResource	ResourceHandle	1	Reference to the VirtualNetwork resource. Detailed information is (for new and modified resources) or has been (for removed resources) available from the VIM.
metadata	KeyValuePairs	01	Metadata about this resource. The content of this attribute shall be a copy of the content of the "metadata" attribute of the VnfVirtualLinkResourceInfo structure.

# 5.5.3.21 Type: AffectedVirtualStorage

This type provides information about added, deleted, modified and temporary virtual storage resources. It shall comply with the provisions in table 5.5.3.21-1.

Table 5.5.3.21-1: Definition of the AffectedVirtualStorage data type

Attribute name	Data type	Cardinality	Description
id	IdentifierInVnf	1	Identifier of the storage instance, identifying the
			applicable "virtualStorageResourceInfo" entry in
			the "VnfInstance" data type (see clause 5.5.2.2).
virtualStorageDescld	IdentifierInVnfd	1	Identifier of the related VirtualStorage descriptor
			in the VNFD.
changeType	Enum (inlined)	1	Signals the type of change.
			Permitted values:
			ADDED
			REMOVED
			MODIFIED
			TEMPORARY
			For a temporary resource, an
			AffectedVirtualStorage structure exists as long as
			the temporary resource exists.
storageResource	ResourceHandle	1	Reference to the VirtualStorage resource.
			Detailed information is (for new and modified
			resources) or has been (for removed resources)
			available from the VIM.
metadata	KeyValuePairs	01	Metadata about this resource.
			The content of this attribute shall be a copy of the
			content of the "metadata" attribute of the
			VirtualStorageResourceInfo structure.

# 5.5.3.22 Type: LccnLinks

This type represents the links to resources that a notification can contain. It shall comply with the provisions defined in table 5.5.3.22-1.

Table 5.5.3.22-1: Definition of the LccnLinks data type

Attribute name	Data type	Cardinality	Description
vnfInstance	Link	1	Link to the resource representing the VNF instance to which the notified change applies.
subscription	Link	1	Link to the related subscription.
vnfLcmOpOcc	Link	01	Link to the VNF lifecycle management operation occurrence that this notification is related to. Shall be present if there is a related lifecycle operation
			occurrence.

# 5.5.3.23 Type: VnfcInfo

This type represents the information about a VNFC instance that is part of a VNF instance. It shall comply with the provisions defined in table 5.5.3.23-1.

Table 5.5.3.23-1: Definition of the VnfcInfo data type

Attribute name	Data type	Cardinality	Description
id	IdentifierInVnf	1	Identifier of the VNFC instance.
vduld	IdentifierInVnfd	1	Reference to the applicable VDU information element in the VNFD.
vnfcState	Enum (inlined)	1	State of the VNFC instance.  Permitted values:  STARTED: The VNFC instance is up and running.  STOPPED: The VNFC instance has been shut down.
vnfcConfigurableProperties	KeyValuePairs	01	Current values of the configurable properties of the VNFC instance. Configurable properties referred in this attribute are declared in the VNFD. This attribute can be modified with the PATCH method.

#### 5.5.3.24 Type: VnfcInfoModifications

This type represents modifications of an entry in an array of "VnfcInfo" objects. It shall comply with the provisions defined in table 5.5.3.24-1.

Table 5.5.3.24-1: Definition of the VnfcInfoModifications data type

Attribute name	Data type	Cardinality	Description
id	IdentifierInVnf	1	Identifier of the VNFC instance of which the
			information is to be modified.
vnfcConfigurableProperties	KeyValuePairs	1	Changes of the configurable properties of the VNFC
-			instance.

# 5.5.3.25 Type: VnfExtCpInfo

This type represents information about an external CP of a VNF. It shall comply with the provisions defined in table 5.5.3.25-1.

Table 5.5.3.25-1: Definition of the VnfExtCpInfo data type

Attribute name	Data type	Cardinality	Description
id	IdentifierInVnf	1	Identifier of the external CP instance and the related information instance.
cpdld	IdentifierInVnfd	1	Identifier of the external CPD, VnfExtCpd, in the VNFD.
cpProtocolInfo	CpProtocolInfo	1N	Network protocol information for this CP.
extLinkPortId	Identifier	01	Identifier of the "extLinkPortInfo" structure inside the "extVirtualLinkInfo" structure. Shall be present if the CP is associated to a link port.
metadata	KeyValuePairs	01	Metadata about this external CP.
associatedVnfcCpId	Identifier	01	Identifier of the "vnfcCpInfo" structure in "VnfcResourceInfo" structure that represents the VNFC CP which is exposed by this external CP instance. Shall be present in case this CP instance maps to a VNFC CP. See note.
associatedVnfVirtual LinkId	Identifier	01	Identifier of the "VnfVirtualLinkResourceInfo" structure that represents the internal VL which is exposed by this external CP instance. Shall be present in case this CP instance maps to an internal VL. See note.
NOTE: The attribut	-	Id" and "associated	dVnfVirtualLinkId" are mutually exclusive. One and only one

#### Referenced simple data types and enumerations 5.5.4

#### 5.5.4.1 Introduction

This clause defines simple data types and enumerations that can be referenced from data structures defined in the previous clauses.

#### 5.5.4.2 Simple data types

No particular simple data types are defined for this interface, in addition to those defined in clause 4.4.

#### 5.5.4.3 Enumeration: VnfOperationalStateType

The enumeration VnfOperationalStateType shall comply with the provisions defined in table 5.5.4.3-1.

Table 5.5.4.3-1: Enumeration VnfOperationalStateType

Enumeration value	Description
STARTED	The VNF instance is up and running.
STOPPED	The VNF instance has been shut down.

#### 5.5.4.4 **VOID**

#### 5.5.4.5 Enumeration: LcmOperationType

The enumeration LcmOpType represents those lifecycle operations that trigger a VNF lifecycle management operation occurrence notification. It shall comply with the provisions defined in table 5.5.4.5-1.

Table 5.5.4.5-1: Enumeration LcmOperationType

Enumeration value	Description
INSTANTIATE	Represents the "Instantiate VNF" LCM operation.
SCALE	Represents the "Scale VNF" LCM operation.
SCALE_TO_LEVEL	Represents the "Scale VNF to Level" LCM operation.
CHANGE_FLAVOUR	Represents the "Change VNF Flavour" LCM operation.
TERMINATE	Represents the "Terminate VNF" LCM operation.
HEAL	Represents the "Heal VNF" LCM operation.
OPERATE	Represents the "Operate VNF" LCM operation.
CHANGE_EXT_CONN	Represents the "Change external VNF connectivity" LCM operation.
MODIFY_INFO	Represents the "Modify VNF Information" LCM operation.

#### 5.5.4.6 Enumeration: LcmOperationStateType

The enumeration LcmOperationStateType shall comply with the provisions defined in table 5.5.4.6-1. More information of the meaning of the states can be found in clause 5.6.2.2.

Table 5.5.4.6-1: Enumeration LcmOperationStateType

Enumeration value	Description
STARTING	The LCM operation is starting.
PROCESSING	The LCM operation is currently in execution.
COMPLETED	The LCM operation has been completed successfully.
FAILED_TEMP	The LCM operation has failed and execution has stopped, but the execution of the
	operation is not considered to be closed.
FAILED	The LCM operation has failed and it cannot be retried or rolled back, as it is
	determined that such action will not succeed.
ROLLING_BACK	The LCM operation is currently being rolled back.
ROLLED_BACK	The LCM operation has been successfully rolled back, i.e. The state of the VNF prior
	to the original operation invocation has been restored as closely as possible.

# 5.5.4.7 Enumeration: CancelModeType

The enumeration CancelModeType defines the valid modes of cancelling a VNF LCM operation occurrence. It shall comply with the provisions defined in table 5.5.4.7-1.

Table 5.5.4.7-1: Enumeration CancelModeType

Enumeration value	Description
GRACEFUL	If the VNF LCM operation occurrence is in "PROCESSING" or "ROLLING_BACK" state, the VNFM shall not start any new resource management operation and shall wait for the ongoing resource management operations in the underlying system, typically the VIM, to finish execution or to time out. After that, the VNFM shall put the operation occurrence into the FAILED_TEMP state.  If the VNF LCM operation occurrence is in "STARTING" state, the VNFM shall not start any resource management operation and shall wait for the granting request to finish execution or time out. After that, the VNFM shall put the operation occurrence into the ROLLED BACK state.
FORCEFUL	If the VNF LCM operation occurrence is in "PROCESSING" or "ROLLING_BACK" state, the VNFM shall not start any new resource management operation, shall cancel the ongoing resource management operations in the underlying system, typically the VIM, and shall wait for the cancellation to finish or to time out. After that, the VNFM shall put the operation occurrence into the FAILED_TEMP state. If the VNF LCM operation occurrence is in "STARTING" state, the VNFM shall not start any resource management operation and put the operation occurrence into the ROLLED_BACK state.

# 5.6 Handling of errors during VNF lifecycle management operations

# 5.6.1 Basic concepts (informative)

#### 5.6.1.1 Motivation

VNF lifecycle management operation occurrences can fail. Failure can be caused by multiple reasons, which generally fall into the following categories:

- Transient errors which do not require intervention from a human operator or a higher-layer management entity for resolution, e.g. momentary network outage.
- "Permanent" errors which require such intervention.

It is unreasonable to expect that all errors can be resolved automatically, therefore the possibility of intervention will usually be incorporated in the system design as acknowledged means of error resolution.

#### 5.6.1.2 Failure resolution strategies: Retry and Rollback

Most transient errors are handled best with a retry mechanism. Retry might happen automatically at the point of failure within the same LCM workflow (where it makes sense to limit the number of automatic retries). It is important to strive for designing retry operations that have no unintended side effects from the original invocation of the operation. This is called *idempotent retry*. Idempotent retry can also be used as an on-demand error resolution mechanism (see below) if the original operation failed because of a condition that has been resolved manually by the human operator or by a higher-level management entity, so idempotent retry is suitable for general error resolution in most cases.

However, even if a system is designed with idempotent retry capabilities, eventual success of the operation cannot be guaranteed. In this case, the resolution of the inconsistent state can be attempted by requesting to roll back the changes made by the operation. Therefore, rollback as an error handling strategy is also desired to be allowed in the system design.

In many cases, idempotent retry can resolve transient errors and lead to success eventually. Depending on the situation, rollback followed by a repetition of the operation could take longer than a successful retry, as rollback first removes allocated resources and then the repetition of the operation allocates them again, which costs time.

Therefore, it often makes sense to perform first idempotent retry, which is followed by rollback if the retry has failed. Idempotent retry is meaningful and useful for all operation types, but for some operations rollback is better suited and has a better chance of success. In general, rollback is well-suited for additive operations such as InstantiateVnf or scale out, while ill-suited for subtractive ones such as scale in or TerminateVnf, or for HealVnf.

Both rollback and idempotent retry can fail. In that case, the system can be left in an inconsistent state after a failed operation, which requires resolution by a higher level entity such as EM, NFVO or human operator.

### 5.6.1.3 Error handling at VNFM and EM

If the VNFM executes an LCM workflow and encounters a problem, the following options are possible:

- Stop on first error:
  - Once the VNFM encounters an error, the normal execution of the LCM workflow is interrupted, and an error handling procedure is triggered (automatic retry, automatic rollback, automatic fail, escalate). See the paragraphs below for description of error handling procedures.
  - It is assumed that all VNFs and all VNFMs support "stop on first error".

EXAMPLE 1: EM is attempting to instantiate a VNF with 100 VNFCs. The first 97 VNFCs are instantiated successfully, however, an error occurs when attempting to instantiate VNFC #98. The VNFM stops execution and chooses which of the error handling options it invokes (note that it even could try multiple options after each other).

#### • Best Effort:

- Each time the VNFM encounters an error, it is decided whether the execution of a part or all of the remaining steps of the LCM workflow is performed, or whether the execution is interrupted and an error handling procedure is triggered (automatic retry, automatic rollback, automatic fail, escalate). See the paragraphs below for description of error handling procedures.
- Support of "best effort" requires a suitable workflow design.
- It is therefore assumed that not all VNFs and not all VNFMs support "best effort".

EXAMPLE 2: Same example as above. After the error occurs attempting to instantiate VNFC #98, the VNFM continues by creating #99 and #100, and then chooses which error handling options it invokes.

The VNFM has the following error handling procedures to react to errors (see clause 5.6.1.2 for general elaboration regarding retry and rollback):

- Automatic Retry: The VNFM retries (once or more) to continue the execution of the workflow without
  involving an external entity. Automatic retry of failed parts of the workflow might even be built into the
  workflow itself. Retry can eventually succeed or fail. Successful retry leads to the LCM operation to be
  reported as successful. Failed retry is typically escalated.
- Automatic Rollback: The VNFM rolls back the VNF to the state prior to starting the LCM operation without
  involving an external entity. Rollback can eventually succeed or can fail, preventing the VNF from reaching
  that previous state. Successful rollback leads to the LCM operation to be reported as rolled back. Failed
  rollback is typically escalated.
- Escalate: After failed automatic retry/retries, automatic rollback is typically not the first option in most situations, but the error is preferably reported to the EM for further resolution. The same applies if no automatic error resolution was attempted by the VNFM, or if automated rollback has failed. This is done by sending a VNF LCM operation occurrence notification.
- Unresolvable Error: The VNFM determines that the operation has failed and definitely cannot be recovered
  (e.g. if no retry and no rollback is possible), and that escalating the error will have no chance to lead to a
  resolution either. In this case, the VNFM would report that the operation has terminally failed. After that, other
  means of resolution can be attempted, such as the invocation of HealVnf, or manual procedures using the GUI
  of the VNFM or VIM to release stranded resources.

The EM has the following error handling procedures to react to error reports from the VNFM:

- On-demand retry: After the VNFM has reported the error to the EM, the EM or the human operator takes steps to resolve the situation that has led to the occurrence of the error. Subsequently, the retry of the operation is triggered towards the VNFM by the EM via the VNF LCM interface.
- On-demand rollback: After the VNFM has reported the error to the EM, and after the EM or the human operator has decided to roll back the operation, the rollback of the operation is triggered towards the VNFM by the EM via the VNF LCM interface.
- Fail: After the VNFM has reported the error to the EM, and after the EM or the human operator has
  determined that neither on-demand retry nor on-demand rollback will fix the error, the LCM operation can be
  declared as terminally failed towards the VNFM via the VNF LCM interface. After that, other means of
  resolution can be attempted, such as the invocation of HealVnf, or manual procedures using the GUI of the
  VNFM or VIM to release stranded resources.

NOTE: Error handling by the EM can involve escalations to the OSS/BSS, or to the NFVO via the OSS/BSS.

# 5.6.2 States and state transitions of a VNF lifecycle management operation occurrence

#### 5.6.2.1 General

A VNF lifecycle management operation occurrence supports a number of states and error handling operations. The states and state transitions that shall be supported are shown in figure 5.6.2.1-1. Transitions labelled with underlined text represent error handling operations; other transitions represent conditions.

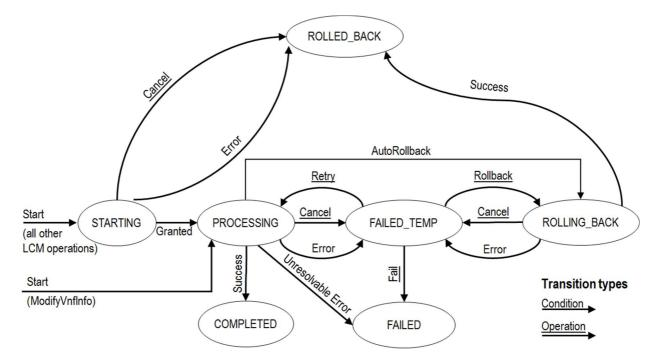


Figure 5.6.2.1-1: States of a VNF lifecycle management operation occurrence

## 5.6.2.2 States of a VNF lifecycle management operation occurrence

At each time, a VNF lifecycle management operation occurrence is in one of the following states. There are transitional states (states from which a different state can be reached) and terminal states (states from which no other state can be reached; i.e. the state of a VNF lifecycle management operation occurrence in a terminal state cannot change anymore).

**STARTING:** The operation is starting. This state represents the preparation phase of the operation, including invoking Grant Lifecycle Operation. This state has the following characteristics:

- This is the initial state for any LCM operation except Modify VnfInformation.
- This is a transient state.
- This state may block other LCM operations from being executed on the same VNF instance (up to VNF and VNFM implementation).
- In this state, the VNF lifecycle management operation occurrence does not perform any changes to the VNF instance or to resources.
- Once the VNF lifecycle operation has been granted, the VNF lifecycle management operation occurrence transits into the PROCESSING state.
- If the LCM operation is cancelled in the "STARTING" state, the VNF lifecycle management operation occurrence shall transit to the "ROLLED\_BACK" state. The EM/VNF shall be prepared to receive the notification about the cancellation of the operation before and after having provided the grant. This is necessary to address possible race conditions.

• If an error occurs before the VNFM receives the grant response, or the grant is rejected, as no changes to the underlying VNF or resources were done, the VNF lifecycle management operation occurrence shall transit into the "ROLLED\_BACK" state.

**COMPLETED:** The operation has completed successfully. This is a terminal state.

**FAILED\_TEMP:** The operation has failed and execution has stopped, but the execution of the operation is not considered to be closed. This state has the following characteristics:

- This is a transient state.
- The grant received for the operation is still valid, and the granted resource changes are still foreseen for the VNF.
- This state may block other LCM operations from being executed on the same VNF instance (enforced by the VNFM, and up to VNF and VNFM capabilities).
- Retry or rollback or fail may be invoked for the operation.
- If the VNF LCM operation is retried, the VNF lifecycle management operation occurrence shall transit into the "PROCESSING" state.
- If the VNF LCM operation is rolled back, the VNF lifecycle management operation occurrence shall transit into the "ROLLING BACK" state.
- If the VNF LCM operation is marked as "failed", the VNF lifecycle management operation occurrence shall transit into the "FAILED" state.
- Operation cancellation and failure to roll back should result in FAILED TEMP.

**FAILED:** The operation has failed and it cannot be retried or rolled back, as it is determined that such action will not succeed. This state has the following characteristics:

- This is a terminal state.
- Such an operation state is typically the result of a decision of a higher layer management entity (EM/VNF) or its human operator that an operation in FAILED TEMP state cannot be retried or rolled back ("Fail").
- Such an operation state can also be reached immediately in case of failure of an operation in "PROCESSING" state that can neither be retried nor rolled back ("Unresolvable Error").
- The result of the LCM operation (the actual resource changes) can show an inconsistent state of the VNF, and can reflect partial resource changes compared to the granted changes. Nevertheless, these resource changes, as known by the VNFM shall be synchronized between the VNFM and EM/VNF (by reporting them in the LCCN, and by allowing the EM/VNF to obtain them on request) in order for other VNF LCM operations (e.g. Heal, Terminate) to be guaranteed to work on resources that are known to the EM/VNF.

NOTE: In certain error cases during a procedure that requires interactions with the VIM, the information about VIM resources known by the VNFM might not be accurate.

• The fact that a LCM operation is in "FAILED" state shall not block other operations from execution on the VNF instance by the VNFM. However, the VNF instance may itself be in a state that disallows certain operations.

**ROLLED\_BACK:** The state of the VNF prior to the original operation invocation has been restored as closely as possible. This state has the following characteristics:

- This is a terminal state.
- This may involve recreating some resources that have been deleted by the operation, the recreated resources should be as similar as possible to the deleted ones. Differences between original resources and re-created ones may include a different resource identity, but also different dynamic attributes such as an IP address.

**PROCESSING:** The LCM operation is currently in execution. This state has the following characteristics:

- This is the initial state for the ModifyVnfInformation operation.
- This is a transient state.
- This state may block other LCM operations from being executed on the same VNF instance (up to VNF and VNFM implementation).
- The operations "Retry" and "Rollback" shall not be permitted to be invoked for an operation that is in this state.
- All failures of procedures executed by the VNFM as part of the LCM operation while in "PROCESSING" state should result by default in transiting to FAILED\_TEMP, with the following two alternative options:
  - If a failure occurs in the "PROCESSING" state from which the VNFM knows that the VNF instance can be brought into a consistent state by immediately rolling back the operation, the VNF lifecycle management operation occurrence may transit directly into the "ROLLING\_BACK" state ("AutoRollback"). For the "ModifyVnfInformation" operation, AutoRollback is the typical error handling method.
  - If a failure occurs in the "PROCESSING" state from which the VNFM knows that it can neither be fixed by retrying nor be rolled back, the VNF lifecycle management operation occurrence may transit directly into the "FAILED" state ("Unresolvable Error").
- If a "cancel" request was issued during the operation is in "PROCESSING" state, processing will be cancelled but this might not be immediate. This is represented by a flag in the data model that indicates there is a pending "cancel" request for this state. Upon successful cancellation, the VNF lifecycle management operation occurrence shall transit into the "FAILED\_TEMP" state.

**ROLLING\_BACK:** The LCM operation is currently being rolled back. This state has the following characteristics:

- This is a transient state.
- This state may block other LCM operations from being executed on the same VNF instance (up to VNF and VNFM implementation).
- The operations "Retry" and "Rollback" shall not be permitted to be invoked for an operation that is in this state.
- If a "Cancel" request was issued during the operation is in "ROLLING\_BACK" state, rolling back will be cancelled but this might not be immediate. This is represented by a flag in the data model that indicates there is a pending "Cancel" request for this state. Upon successful cancellation, the VNF lifecycle management operation occurrence shall transit into the "FAILED\_TEMP" state.
- If a failure occurs during rolling back, the operation should transition to the "FAILED TEMP" state.
- Upon successful rollback, the VNF lifecycle management operation occurrence shall transit into the "ROLLED\_BACK" state.

In addition, the following provisions apply to VNF lifecycle management operation occurrence notifications:

- The "start" notification (i.e. notificationStatus="START") shall be sent when the operation enters one of states "STARTING", "PROCESSING" and "ROLLING\_BACK" from another state, indicating the state entered.
- The "result" notification (i.e. notificationStatus="RESULT") shall be sent when the VNF LCM operation occurrence enters one of the error states "FAILED\_TEMP", "FAILED", "ROLLED\_BACK", indicating the state entered, the error cause and the changes to the VNF's resources since the operation was initially started.
- The "result" notification (i.e. notificationStatus="RESULT") shall be sent when the operation enters the success state "COMPLETED", indicating the state entered and the changes to the VNF's resources.

Such a notification scheme allows the EM/VNF to keep in sync with changes to the VNF's resources by an ongoing LCM operation. If the notification relates to a transient state, further changes can be expected. If the notification relates to a terminal state, no further changes to the VNF's resources will be performed by the related VNF lifecycle management operation occurrence, and the EM/VNF can use the information in the notification to synchronize its internal state with the result of the LCM operation. In case of loss of notifications, the EM/VNF can read the resource that represents the VNF lifecycle management operation occurrence to obtain the same information.

# 5.6.2.3 Error handling operations that change the state of a VNF lifecycle management operation occurrence

**Retry:** This operation retries a VNF lifecycle operation. It has the following characteristics:

- Execution of "Retry" for an actual LCM operation on a particular VNF may be supported, depending on characteristics of the VNF and the LCM operation.
- "Retry" shall operate within the bounds of the Grant for the LCM operation.
- The operation may be invoked via an interface, or the VNFM may invoke the operation per its own decision.

**Rollback:** This operation rolls back a VNF lifecycle operation. It has the following characteristics:

- Execution of "Rollback" for an actual LCM operation on a particular VNF may be supported, depending on characteristics of the VNF and the LCM operation.
- "Rollback" shall operate within the bounds of the Grant for the LCM operation, an additionally may execute the inverse of granted LCM operations (e.g. if a resource deletion was granted, rollback might re-create the deleted resource or a similar resource).
- The operation may be invoked via an interface, or the VNFM may invoke the operation per its own decision.

**Fail:** This operation transits the VNF lifecycle management operation occurrence into the terminal "FAILED" state. It has the following characteristics:

- Execution of "Fail" shall be supported for an LCM operation on a particular VNF if at least one of Retry, Rollback, Cancel is supported for this operation.
- The operation may be invoked via an interface, or the VNFM may invoke the operation per its own decision.

**Cancel:** This operation cancels an ongoing VNF lifecycle management operation, its Retry or Rollback. It has the following characteristics:

- Execution of Cancel for an actual LCM operation on a particular VNF may be supported, depending on characteristics of the VNF and the LCM operation.
- The "Cancel" operation need not have immediate effect, depending on the capabilities of the underlying systems, and the currently executed resource management operation.
- Two modes of cancellation are supported: graceful and forceful:
  - When executing the *graceful* "Cancel" operation, the VNFM will not initiate any new operation towards the underlying systems, will wait until the currently executed operations finish, fail or time out in the VNFM, and will then put the VNF lifecycle management operation occurrence into the "FAILED\_TEMP" state.
  - When executing the *forceful* "Cancel" operation, the VNFM will cancel all ongoing operations in the underlying systems for which cancellation is supported, will not initiate any new operation towards the underlying systems, will wait for the requested cancellations to finish, fail or time out in the VNFM, and will then put the VNF lifecycle management operation occurrence into the "FAILED\_TEMP" state.

NOTE: In both modes, the time-out is determined by means outside the scope of the present document.

- In "STARTING" state, there is no difference between the graceful and the forceful cancellation mode.

• Executing "Cancel" can lead to inconsistencies between the information that the VNFM has about the state of the resources of the VNF, and their actual state. The probability of such inconsistencies is bigger when using the *forceful* cancellation mode.

#### 5.6.3 Detailed flows

#### 5.6.3.1 Immediate failure

If the VNF LCM operation fails immediately, i.e. it returns an HTTP error, then the operation has not started, and no "Individual VNF LCM operation occurrence" resource has been created. Also, neither a "start" VNF lifecycle management operation occurrence notification nor a Grant request has been sent. The operation cannot be retried, but the same operation may be invoked again from the API. The VNF instance is not changed by a synchronous failure, so no special error handling is required.

Figure 5.6.3.1-1 illustrates the flow.

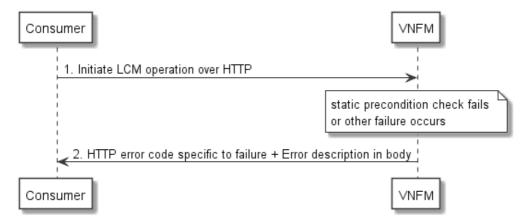


Figure 5.6.3.1-1: Immediate failure of a VNF LCM operation

#### 5.6.3.2 Failure in "STARTING" state

This error scenario assumes that the "Individual VNF LCM operation occurrence" resource has been created and the "start" VNF lifecycle management operation occurrence notification has been sent.

If the operation fails before the VNFM receives the Grant response, or the Grant is rejected, persistent change to the state of the VNF cannot have happened. Therefore, it is assumed that this operation enters the ROLLED\_BACK state immediately. Figure 5.6.3.2-1 illustrates the flow.




Figure 5.6.3.2-1: Failure of a VNF LCM operation before applying any change to the VNF instance

# 5.6.3.3 Failure during actual LCM operation execution

After a failed resource management operation, automatic retry can be invoked by the VNFM itself. These invocations are not visible outside of the VNFM, as the VNF LCM operation occurrence stays in "PROCESSING" state during these automatic retries. If these do not resolve the issue, intervention (typically by a human operator) is necessary. For that purpose, the LCM operation is set into a temporary failure state, and the EM is notified. The human operator performs a root cause analysis and eventually resolves the obstacle. Subsequently, and if supported, the operation can be retried, rolled-back or determined as permanently failed. Figure 5.6.3.3-1 illustrates the possible options.

NOTE 1: Excluding automated rollback which is seen as a rare option.

NOTE 2: Excluding "start" notifications (i.e. notificationStatus="START") for simplification purposes.

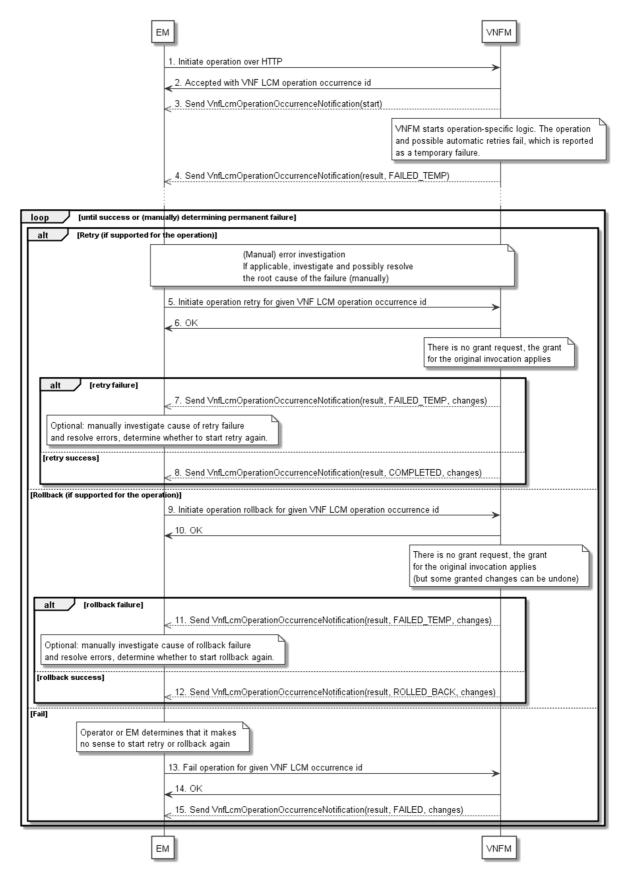


Figure 5.6.3.3-1: Handling failures during the actual execution of a VNF LCM operation

# 5.6.3.4 LCM operation cancellation

The cancellation of an LCM operation that is in PROCESSING or ROLLING\_BACK state is handled like any other error that leads to stopping the execution of the VNF LCM workflow before it can be successfully completed. The VNF LCM operation transits into the FAILED\_TEMP state which allows root cause analysis, possible fixing of the root cause, followed by retrying, rolling back, or finally failing of the operation.

The cancellation of an operation in STARTING state (i.e. until the Grant is received) transits the operation into the ROLLED\_BACK state, as no changes to the resources or VNF instance have been performed.

# 6 VNF Performance Management interface

# 6.1 Description

This interface allows providing performance management (measurement results collection and notifications) related to VNFs. Performance information on a given VNF/VNFC instance results from performance information of the virtualised resources that is collected from the VIM and mapped to this VNF/VNFC instance. Collection and reporting of performance information is controlled by a PM job that groups details of performance collection and reporting information. Further, this interface allows API version information retrieval.

When new performance information is available, the consumer is notified using the notification PerformanceInformationAvailableNotification.

The operations provided through this interface which will be consumed by the EM are:

- Create PM Job
- Query PM Job
- Delete PM Job
- Create Threshold
- Query Threshold
- Delete Threshold
- Subscribe
- Query Subscription Information
- Terminate Subscription
- Notify

The operations provided through this interface which will be consumed by the VNF are:

- Subscribe
- Query Subscription Information
- Terminate Subscription
- Notify

## 6.1a API version

For the VNF performance management interface as specified in the present document, the MAJOR version field shall be 1 and the MINOR version field shall be 2 (see clause 9.1 of ETSI GS NFV-SOL 013 [6] for a definition of the version fields). Consequently, the {apiMajorVersion} URI variable shall be set to "v1".

NOTE 1: The MINOR version 0 corresponds to the version of the API specified in version 2.3.1 of the present document [i.5], the MINOR version 1 corresponds to the version of the API specified in version 2.4.1 of the present document [i.6], and the MINOR version 2 corresponds to the version of the API specified in versions 2.5.1 [i.7] and V2.6.1 of the present document.

NOTE 2: In version 2.6.1 of the present document, there were no changes to the clauses defining the VNF performance management interface that are visible at interface level compared to version 2.5.1 [i.7]; hence, the MAJOR/MINOR/PATCH version fields are kept the same.

# 6.2 Resource structure and methods

All resource URIs of the API shall use the base URI specification defined in clause 4.1 of ETSI GS NFV-SOL 013 [6].

The string "vnfpm" shall be used to represent {apiName}. All resource URIs in the clauses below are defined relative to the above base URI.

Figure 6.2-1 shows the overall resource URI structure defined for the performance management API.

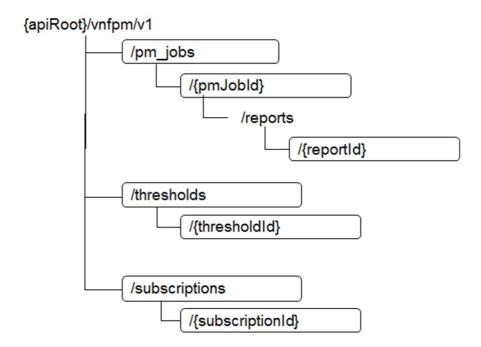


Figure 6.2-1: Resource URI structure of the VNF Performance Management interface

Table 6.2-1 lists the individual resources defined, and the applicable HTTP methods.

The VNFM shall support responding to requests for all HTTP methods on the resources in table 6.2-1 that are marked as "M" (mandatory) in the "Cat" column. The VNFM shall also support the "API versions" resources as specified in clause 9.3.2 of ETSI GS NFV-SOL 013 [6].

Table 6.2-1: Resources and methods overview of the VNF Performance Management interface

Resource name	Resource URI	HTTP Method	CAT	Meaning		
PM jobs	/pm_jobs	POST	M	Create a PM job		
		GET	M	Query PM jobs		
Individual PM job	/pm_jobs/{pmJobId}	GET	М	Read a single PM job		
		DELETE	М	Delete a PM job		
Individual performance report	/pm_jobs/{pmJobId}/reports/{reportId}	GET	М	Read an individual performance report		
Thresholds	/thresholds	POST	М	Create a threshold		
		GET	М	Query thresholds		
Individual threshold	/thresholds/{thresholdId}	GET	М	Query a single threshold		
		DELETE	М	Delete a threshold		
Subscriptions	/subscriptions	POST	М	Subscribe to PM notifications		
		GET	М	Query PM related subscriptions		
Individual subscription	/subscriptions/{subscriptionId}	GET	M	Query a single PM related		
				subscription		
		DELETE	M	Terminate a subscription		
Notification endpoint	(client-defined)	POST	(*)	Notify about PM related events.		
				(*) see note		
		GET	(*)	Test the notification endpoint.		
				(*) See note		
NOTE: The VNFM shall support invoking the HTTP methods defined for the "Notification endpoint" resource exposed by the EM or VNF. If the EM or VNF supports invoking the POST method on the "Subscription"						

resource towards the VNFM, it shall also support responding to the HTTP requests defined for the "Notification endpoint" resource.

#### 6.3 Sequence diagrams (informative)

#### Flow of creating a PM job 6.3.1

This clause describes a sequence for creating a performance management jobs.

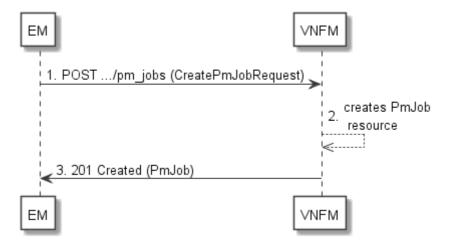


Figure 6.3.1-1: Flow of PM job creation

PM job creation, as illustrated in figure 6.3.1-1, consists of the following steps:

- If the EM intends to create a PM job, it sends a POST request to the "PM jobs" resource, including one data 1) structure of type "CreatePmJobRequest" in the payload body.
- 2) The VNFM creates a PM job instance.
- The VNFM returns a "201 Created" response to the EM, and includes in the payload body a representation of 3) the PM job just created.

**Error handling:** In case of failure, appropriate error information is provided in the response.

# 6.3.2 Flow of querying/reading PM jobs

This clause describes a sequence for querying/reading performance management jobs.

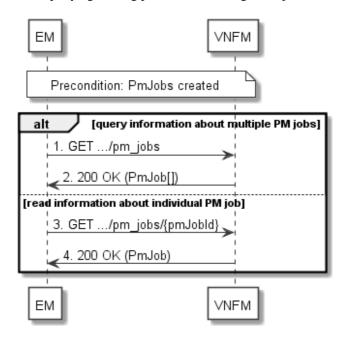


Figure 6.3.2-1: Flow of PM jobs query/read

PM jobs query/read, as illustrated in figure 6.3.2-1, consists of the following steps:

- 1) If the EM intends to query all PM jobs, it sends a GET request to the "PM jobs" resource.
- 2) The VNFM returns a "200 OK" response to the EM, and includes zero or more data structures of type "PmJob" in the payload body.
- 3) If the EM intends to read information about a particular PM job, it sends a GET request to the "Individual PM job" resource, addressed by the appropriate PM job identifier in its resource URI.
- 4) The VNFM returns a "200 OK" response to the EM, and includes one data structure of type "PmJob" in the payload body.

**Error handling:** In case of failure, appropriate error information is provided in the response.

# 6.3.3 Flow of deleting a PM job

This clause describes a sequence for deleting a performance management jobs.

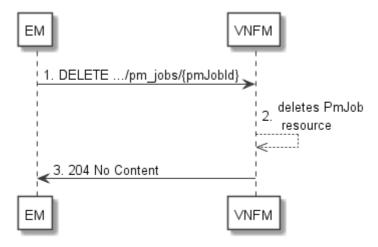


Figure 6.3.3-1: Flow of PM job deletion

PM job deletion, as illustrated in figure 6.3.3-1, consists of the following steps:

- 1) If the EM intends to delete a PM job, it sends a DELETE request to the "Individual PM job" resource addressed by the appropriate PM job identifier in its resource URI.
- 2) The VNFM returns a response with a "204 No Content" response code and an empty payload body to the EM.

**Error handling:** In case of failure, appropriate error information is provided in the response.

# 6.3.4 Flow of obtaining performance reports

This clause describes a sequence for obtaining performance reports.

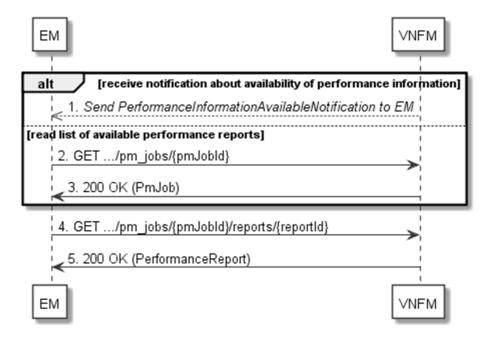


Figure 6.3.4-1: Flow of obtaining performance reports

Obtaining a performance report, as illustrated in figure 6.3.4-1, consists of the following steps:

- 1) The VNFM sends to the EM a PerformanceInformationAvailableNotification (see clause 6.3.9) that indicates the availability of a new performance report, including a link from which the report can be obtained.
- 2) Alternatively, the EM sends a GET request to the "Individual PM job" resource, to obtain a representation of the resource including information about performance reports that are available for this PM job, including their URIs.

- 3) In that case, the VNFM returns a "200 OK" response to the EM, and includes a data structure of type "PmJob" in the payload body.
- 4) The EM sends to the VNFM a GET request to the URI obtained either in step (1) or step (3), in order to read an "Individual performance report" resource.
- 5) The VNFM returns a "200 OK" response to the EM, and includes a data structure of type "PerformanceReport" in the payload body.

# 6.3.5 Flow of creating a threshold

This clause describes a sequence for creating a performance management threshold.

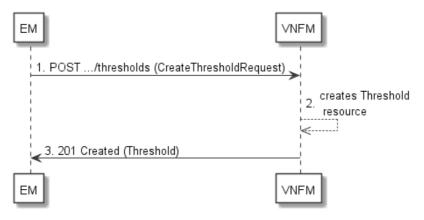


Figure 6.3.5-1: Flow of threshold creation

Threshold creation, as illustrated in figure 6.3.5-1, consists of the following steps:

- 1) If the EM intends to create a threshold, it sends a POST request to the "Thresholds" resource, including a data structure of type "CreateThresholdRequest" in the payload body.
- 2) The VNFM creates a threshold instance.
- 3) The VNFM returns a "201 Created" response to the EM, and includes in the payload body a representation of the threshold just created.

**Error handling:** In case of failure, appropriate error information is provided in the response.

# 6.3.6 Flow of querying/reading thresholds

This clause describes a sequence for querying/reading performance management thresholds.

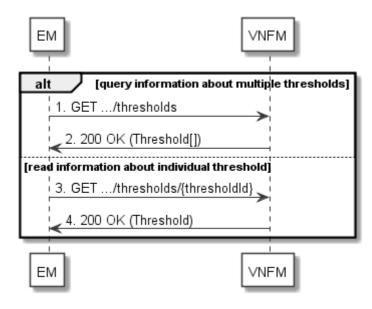


Figure 6.3.6-1: Flow of thresholds query/read

Threshold query/read, as illustrated in figure 6.3.6-1, consists of the following steps:

- 1) If the EM intends to query all thresholds, it sends a GET request to the "Thresholds" resource.
- 2) The VNFM returns a "200 OK" response to the EM, and includes zero or more data structures of type "Threshold" in the payload body.
- 3) If the EM intends to read information about a particular threshold, it sends a GET request to the "Individual threshold" resource, addressed by the appropriate threshold identifier in its resource URI.
- 4) The VNFM returns a "200 OK" response to the EM, and includes a data structure of type "Threshold" in the payload body.

**Error handling:** In case of failure, appropriate error information is provided in the response.

# 6.3.7 Flow of deleting thresholds

This clause describes a sequence for deleting performance management thresholds.

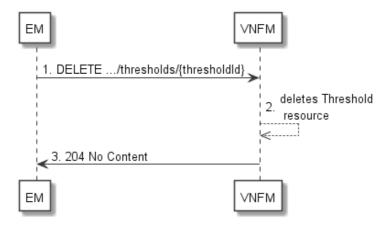


Figure 6.3.7-1: Flow of threshold deletion

Threshold deletion, as illustrated in figure 6.3.7-1, consists of the following steps:

- 1) If the EM intends to delete a particular threshold, it sends a DELETE request to the "Individual threshold" resource, addressed by the appropriate threshold identifier in its resource URI.
- 2) The VNFM returns a "204 No Content" response code to the EM. The response body shall be empty.

**Error handling:** In case of failure, appropriate error information is provided in the response.

# 6.3.8 Flow of managing subscriptions

This clause describes the procedure for creating, reading and terminating subscriptions to notifications related to VNF performance management between the EM and the VNFM.

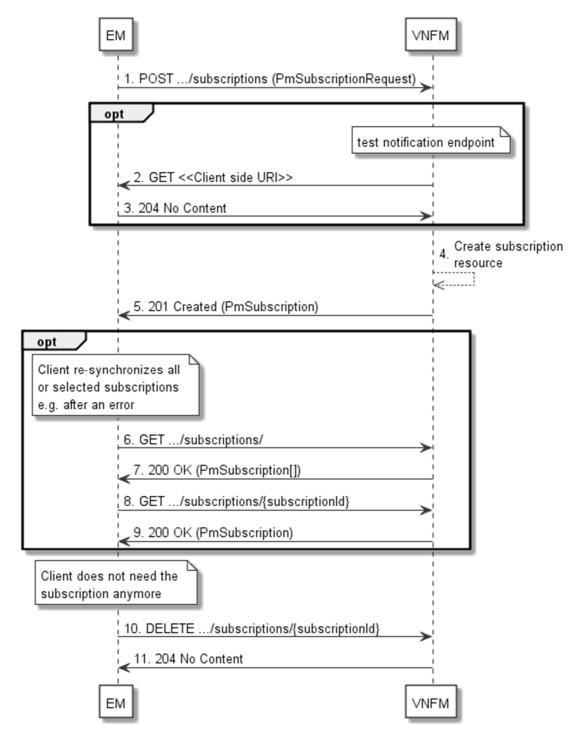


Figure 6.3.8-1: Flow of managing subscriptions

The procedure consists of the following steps as illustrated in figure 6.3.8-1:

1) The EM sends a POST request to the "Subscriptions" resource including in the payload body a data structure of type "PmSubscriptionRequest". This data structure contains filtering criteria and a client side URI to which the VNFM will subsequently send notifications about events that match the filter.

- 2) Optionally, to test the notification endpoint that was registered by the EM as part of the subscription, the VNFM sends a GET request to the notification endpoint URI.
- 3) In that case, the EM returns a "204 No Content" response to indicate success.
- 4) The VNFM creates a new subscription to notifications related to VNF performance management, and a resource that represents this subscription.
- 5) The VNFM returns a "201 Created" response containing a data structure of type "PmSubscription", representing the "Individual subscription" resource just created by the VNFM, and provides the URI of the newly-created resource in the "Location" HTTP header.
- 6) Optionally, for example when trying to recover from an error situation, the EM may query information about its subscriptions by sending a GET request to the "Subscriptions" resource.
- 7) In that case, the VNFM returns a "200 OK" response that contains the list of representations of all existing subscriptions that were created by the EM.
- 8) Optionally, for example when trying to recover from an error situation, the EM may read information about a particular subscription by sending a GET request to the resource representing that individual subscription.
- 9) In that case, the VNFM returns a "200 OK" response that contains a representation of that individual subscription.
- 10) When the EM does not need the subscription anymore, it terminates the subscription by sending a DELETE request to the resource that represents the individual subscription.
- 11) The VNFM acknowledges the successful termination of the subscription by returning a "204 No Content" response.

**Error handling:** The VNFM rejects a subscription if the subscription information is not valid: endpoint cannot be reached, subscription information is malformed, etc.

# 6.3.9 Flow of sending notifications

This clause describes the procedure for sending notifications related to VNF performance management between the EM and the VNFM.

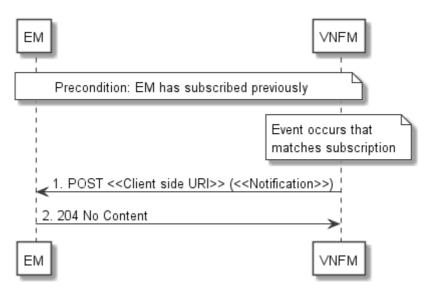


Figure 6.3.9-1: Flow of sending notifications

**Precondition:** The EM has subscribed previously for notifications related to VNF performance management.

The procedure consists of the following steps as illustrated in figure 6.3.9-1:

- 1) If an event occurs that matches the filtering criteria which are part of the subscription, the VNFM generates a notification that includes information about the event, and sends it in the body of a POST request to the URI which the EM has registered as part of the subscription request. The variable <<Notification>> in the flow is a placeholder for the different types of notifications that can be sent by this API.
- 2) The EM acknowledges the successful delivery of the notification by returning a "204 No Content" response.

**Error handling:** If the VNFM does not receive the "204 No Content" response from the EM, it can retry sending the notification.

# 6.4 Resources

#### 6.4.1 Introduction

This clause defines all the resources and methods provided by the performance management API.

# 6.4.1a Resource: API versions

The "API versions" resources as defined in clause 9.3.3 of ETSI GS NFV-SOL 013 [6] are part of the VNF performance management interface.

# 6.4.2 Resource: PM jobs

### 6.4.2.1 Description

This resource represents PM jobs. The client can use this resource to create and query PM jobs.

#### 6.4.2.2 Resource definition

The resource URI is:

#### {apiRoot}/vnfpm/v1/pm\_jobs

This resource shall support the resource URI variables defined in table 6.4.2.2-1.

Table 6.4.2.2-1: Resource URI variables for this resource

Name	Definition
apiRoot	See clause 4.1 of of ETSI GS NFV-SOL 013 [6]

#### 6.4.2.3 Resource methods

#### 6.4.2.3.1 POST

The POST method creates a PM job.

This method shall follow the provisions specified in tables 6.4.2.3.1-1 and 6.4.2.3.1-2 for URI query parameters, request and response data structures, and response codes.

As the result of successful executing this method, a new "Individual PM job" resource as defined in clause 6.4.3 shall have been created.

Table 6.4.2.3.1-1: URI query parameters supported by the POST method on this resource

Name	Cardinality	Description
none supported		

Table 6.4.2.3.1-2: Details of the POST request/response on this resource

Request	Data type	Cardinality		Description
body	CreatePmJobRequest	1	PM job crea	ation request
	Data type	Cardinality	Response Codes	Description
Response body	PmJob	1	201 Created	Shall bereturned when the PM job has been created successfully. The response body shall contain a representation of the created "Individual PM job" resource, as defined in clause 6.5.2.7. The HTTP response shall include a "Location" HTTP header that points to the created "Individual PM job" resource.
	ProblemDetails	See clause 6.4 of [6]	4xx/5xx	In addition to the response codes defined above, any common error response code as defined in clause 6.4 of ETSI GS NFV-SOL 013 [6] may be returned.

## 6.4.2.3.2 GET

The client can use this method to retrieve information about PM jobs.

This method shall follow the provisions specified in tables 6.4.2.3.2-1 and 6.4.2.3.2-2 for URI query parameters, request and response data structures, and response codes.

Table 6.4.2.3.2-1: URI query parameters supported by the GET method on this resource

Name	Cardinality	Description
filter	01	Attribute-based filtering expression according to clause 5.2 of ETSI GS NFV-SOL 013 [6]. The VNFM shall support receiving this parameter as part of the URI query string. The EM may supply this parameter. All attribute names that appear in the PmJob and in data types referenced from it shall be supported by the VNFM in attribute-based filtering expression.
all_fields	01	Include all complex attributes in the response. See clause 5.3 of ETSI GS NFV-SOL 013 [6] for details. The VNFM shall support this parameter.
fields	01	Complex attributes to be included into the response. See clause 5.3 of ETSI GS NFV-SOL 013 [6] for details. The VNFM should support this parameter.
exclude_fields	01	Complex attributes to be excluded from the response. See clause 5.3 of ETSI GS NFV-SOL 013 [6] for details. The VNFM should support this parameter.
exclude_default	01	Indicates to exclude the following complex attributes from the response. See clause 5.3 of ETSI GS NFV-SOL 013 [6] for details. The VNFM shall support this parameter.  The following attributes shall be excluded from the PmJob structure in the response body if this parameter is provided, or none of the parameters "all_fields", "fields", "exclude_fields", "exclude_default" are provided:  • reports
nextpage_opaqu e_marker	01	Marker to obtain the next page of a paged response. Shall be supported by the VNFM if the VNFM supports alternative 2 (paging) according to clause 5.4.2.1 of ETSI GS NFV-SOL 013 [6] for this resource.

Table 6.4.2.3.2-2: Details of the GET request/response on this resource

Request	Data type	Cardinality		Description
body	n/a			
	Data type	Cardinality	Response Codes	Description
Daganana	PmJob	0N	200 OK	Shall be returned when information about zero or more PM jobs has been queried successfully. The response body shall contain in an array the representations of zero or more PM jobs, as defined in clause 6.5.2.7. If the "filter" URI parameter or one of the "all_fields", "fields" (if supported), "exclude_fields" (if supported) or "exclude_default" URI parameters was supplied in the request, the data in the response body shall have been transformed according to the rules specified in clauses 5.2.2 and 5.3.2 of ETSI GS NFV-SOL 013 [6], respectively. If the VNFM supports alternative 2 (paging) according to clause 5.4.2.1 of ETSI GS NFV-SOL 013 [6] for this resource, inclusion of the Link HTTP header in this response shall follow the provisions in clause 5.4.2.3 of ETSI GS NFV-SOL 013 [6].
Response body	ProblemDetails	1	400 Bad Request	Shall be returned upon the following error: Invalid attribute-based filtering expression.  The response body shall contain a ProblemDetails structure, in which the "detail" attribute should convey more information about the error.
	ProblemDetails	1	400 Bad Request	Shall be returned upon the following error: Invalid attribute selector. In the returned ProblemDetails structure, the "detail" attribute should convey more information about the error.
	ProblemDetails	1	400 Bad Request	Shall be returned upon the following error: Response too big.  If the VNFM supports alternative 1 (error) according to clause 5.4.2.1 of ETSI GS NFV-SOL 013 [6] for this resource, this error response shall follow the provisions in clause 5.4.2.2 of ETSI GS NFV-SOL 013 [6].
	ProblemDetails	See clause 6.4 of [6]	4xx/5xx	In addition to the response codes defined above, any common error response code as defined in clause 6.4 of ETSI GS NFV-SOL 013 [6] may be returned.

6.4.2.3.3 PUT

Not supported.

6.4.2.3.4 PATCH

Not supported.

6.4.2.3.5 DELETE

Not supported.

# 6.4.3 Resource: Individual PM job

## 6.4.3.1 Description

This resource represents an individual PM job. The client can use this resource to delete and read the underlying PM job.

## 6.4.3.2 Resource definition

The resource URI is:

#### {apiRoot}/vnfpm/v1/pm\_jobs/{pmJobId}

This resource shall support the resource URI variables defined in table 6.4.3.2-1.

Table 6.4.3.2-1: Resource URI variables for this resource

N	lame	Definition
apiRoot		See clause 4.1 of ETSI GS NFV-SOL 013 [6].
pmJobId		Identifier of the PM job. See note.
NOTE:	This identifier can be retrieved from the resource referenced by the "Location" HTTP header in the response to a POST request creating a new "Individual PM job" resource. It can also be retrieved from the "id" attribut in the payload body of that response.	

#### 6.4.3.3 Resource methods

#### 6.4.3.3.1 POST

Not supported.

#### 6.4.3.3.2 GET

The client can use this method for reading an individual PM job.

This method shall follow the provisions specified in tables 6.4.3.3.2-1 and 6.4.3.3.2-2 for URI query parameters, request and response data structures, and response codes.

Table 6.4.3.3.2-1: URI query parameters supported by the GET method on this resource

Name	Cardinality	Description
none supported		

Table 6.4.3.3.2-2: Details of the GET request/response on this resource

Request	Data type	Cardinality		Description		
body	n/a					
	Data type	Cardinality	Response Codes	Description		
Response body	PmJob	1		Shall be returned upon the following information about an individual PM job has been read successfully. The response body shall contain a representation of the "Individual PM job" resource, as defined in clause 6.5.2.7.		
	ProblemDetails	See clause 6.4 of [6]		In addition to the response codes defined above, any common error response code as defined in clause 6.4 of ETSI GS NFV-SOL 013 [6] may be returned.		

6.4.3.3.3 PUT

Not supported.

6.4.3.3.4 PATCH

Not supported.

6.4.3.3.5 DELETE

This method terminates an individual PM job.

This method shall follow the provisions specified in tables 6.4.3.3.5-1 and 6.4.3.3.5-2 for URI query parameters, request and response data structures, and response codes.

As the result of successfully executing this method, the "Individual PM job" resource shall not exist any longer.

Table 6.4.3.3.5-1: URI query parameters supported by the DELETE method on this resource

Name	Cardinality	Description
none supported		

Table 6.4.3.3.5-2: Details of the DELETE request/response on this resource

Request	Data type	Cardinality		Description		
body	n/a					
	Data type	Cardinality	Response Codes	Description		
Response body	n/a		204 No Content	Shall be returned when the PM job has been deleted successfully. The response body shall be empty.		
	ProblemDetails	See clause 6.4 of [6]	4xx/5xx	In addition to the response codes defined above, any common error response code as defined in clause 6.4 of ETSI GS NFV-SOL 013 [6] may be returned.		

# 6.4.4 Resource: Individual performance report

## 6.4.4.1 Description

This resource represents an individual performance report that has been collected by a PM job. The client can use this resource to read the performance report. The URI of this report can be obtained from a

PerformanceInformationAvailableNotification (see clause 6.5.2.5) or from the representation of the "Individual PM job" resource.

It is determined by means outside the scope of the present document, such as configuration or policy, how long an individual performance report is available.

#### 6.4.4.2 Resource definition

The resource URI is:

#### {apiRoot}/vnfpm/v1/pm\_jobs/{pmJobId}/reports/{reportId}

This resource shall support the resource URI variables defined in table 6.4.4.2-1.

Table 6.4.4.2-1: Resource URI variables for this resource

Name	Definition
apiRoot	See clause 4.1 of ETSI GS NFV-SOL 013 [6].
pmJobld	Identifier of the PM job.
reportId	Identifier of the performance report.

#### 6.4.4.3 Resource methods

#### 6.4.4.3.1 POST

Not supported.

#### 6.4.4.3.2 GET

The client can use this method for reading an individual performance report.

This method shall follow the provisions specified in tables 6.4.4.3.2-1 and 6.4.4.3.2-2 for URI query parameters, request and response data structures, and response codes.

Table 6.4.4.3.2-1: URI query parameters supported by the GET method on this resource

Name	Cardinality	Description
none supported		

Table 6.4.4.3.2-2: Details of the GET request/response on this resource

Request	Request Data type Cardinality		Description	
body	n/a			
	Data type	Cardinality	Response Codes	Description
Response body	PerformanceReport	1		Shall be returned when information of an individual performance report has been read successfully.  The response body shall contain a representation of the "Individual performance report" resource, as defined in clause 6.5.2.10.
	ProblemDetails	See clause 6.4 of [6]	4xx/5xx	In addition to the response codes defined above, any common error response code as defined in clause 6.4 of ETSI GS NFV-SOL 013 [6] may be returned.

6.4.4.3.3 PUT

Not supported.

6.4.4.3.4 PATCH

Not supported.

6.4.4.3.5 DELETE

Not supported.

## 6.4.5 Resource: Thresholds

#### 6.4.5.1 Description

This resource represents thresholds. The client can use this resource to create and query thresholds.

#### 6.4.5.2 Resource definition

The resource URI is:

#### {apiRoot}/vnfpm/v1/thresholds

This resource shall support the resource URI variables defined in table 6.4.5.2-1.

Table 6.4.5.2-1: Resource URI variables for this resource

Name	Definition		
apiRoot	See clause 4.1 of ETSI GS NFV-SOL 013 [6]		

## 6.4.5.3 Resource methods

#### 6.4.5.3.1 POST

The POST method can be used by the client to create a threshold.

This method shall follow the provisions specified in tables 6.4.5.3.1-1 and 6.4.5.3.1-2 for URI query parameters, request and response data structures, and response codes.

As the result of successfully executing this method, a new "Individual threshold" resource as defined in clause 6.4.6 shall have been created.

Table 6.4.5.3.1-1: URI query parameters supported by the POST method on this resource

Name	Cardinality	Description
none supported		

Table 6.4.5.3.1-2: Details of the POST request/response on this resource

Doguest	Data type	Cardinality		Description
Request body	CreateThresholdRe quest	1	Request para	meters to create a new "Individual threshold" resource.
	Data type	Cardinality	Response Codes	Description
Response body	Threshold	1	201 Created	Shall be returned when a threshold has been created successfully.  The response body shall contain a representation of the created "Individual threshold resource, as defined in clause 6.5.2.9.  The HTTP response shall include a "Location" HTTP header that contains the resource URI of the created resource.
	ProblemDetails	See clause 6.4 of [6]	4xx/5xx	In addition to the response codes defined above, any common error response code as defined in clause 6.4 of ETSI GS NFV-SOL 013 [6] may be returned.

#### 6.4.5.3.2 GET

The client can use this method to query information about thresholds.

This method shall follow the provisions specified in tables 6.4.5.3.2-1 and 6.4.5.3.2-2 for URI query parameters, request and response data structures, and response codes.

Table 6.4.5.3.2-1: URI query parameters supported by the GET method on this resource

Name	Cardinality	Description
filter		Attribute-based filtering expression according to clause 5.2 of ETSI GS NFV-SOL 013 [6]. The VNFM shall support receiving this parameter as part of the URI query string. The EM may supply this parameter. All attribute names that appear in the Thresholds data type and in data types referenced from it shall be supported by the VNFM in the filter expression.
nextpage_opaqu e_marker	01	Marker to obtain the next page of a paged response. Shall be supported by the VNFM if the VNFM supports alternative 2 (paging) according to clause 5.4.2.1 of ETSI GS NFV-SOL 013 [6] for this resource.

NOTE: There are no attribute selectors defined for this resource as the threshold attributes with cardinality 0..1 or 0..N are not structurally complex in nature.

Table 6.4.5.3.2-2: Details of the GET request/response on this resource

Request	Data type	Cardinality		Description
body	n/a			
	Data type	Cardinality	Response Codes	Description
Response	Threshold	0N	200 OK	Information about zero or more thresholds was queried successfully.  If the "filter" URI parameter was supplied in the request, the data in the response body shall have been transformed according to the rules specified in clause 5.2.2 of ETSI GS NFV-SOL 013 [6].  The response body shall contain in an array the representations of zero or more thresholds, as defined in clause 6.5.2.9.  If the VNFM supports alternative 2 (paging) according to clause 5.4.2.1 of ETSI GS NFV-SOL 013 [6] for this resource, inclusion of the Link HTTP header in this response shall follow the provisions in clause 5.4.2.3 of ETSI GS NFV-SOL 013 [6].
body	ProblemDetails	1	400 Bad Request	Shall be returned upon the following error: Invalid attribute-based filtering expression.  The response body shall contain a ProblemDetails structure, in which the "detail" attribute should convey more information about the error.
	ProblemDetails	1	400 Bad Request	Shall be returned upon the following error: Response too big.  If the VNFM supports alternative 1 (error) according to clause 5.4.2.1 of ETSI GS NFV-SOL 013 [6] for this resource, this error response shall follow the provisions in clause 5.4.2.2 of ETSI GS NFV-SOL 013 [6].
	ProblemDetails	See clause 6.4 of [6]	4xx/5xx	In addition to the response codes defined above, any common error response code as defined in clause 6.4 of ETSI GS NFV-SOL 013 [6] may be returned.

6.4.5.3.3 PUT

Not supported.

6.4.5.3.4 PATCH

Not supported.

6.4.5.3.5 DELETE

Not supported.

6.4.6 Resource: Individual threshold

6.4.6.1 Description

This resource represents an individual threshold.

6.4.6.2 Resource definition

The resource URI is:

 $\{apiRoot\}/vnfpm/v1/thresholds/\{thresholdId\}$ 

This resource shall support the resource URI variables defined in table 6.4.6.2-1.

Table 6.4.6.2-1: Resource URI variables for this resource

Name	Definition
apiRoot	See clause 4.1 of ETSI GS NFV-SOL 013 [6].
thresholdId	Identifier of the threshold. See note.
NOTE: This identifier can be retrieved from the resource referenced by the "Location" HTTP header in the resource to a POST request creating a new "Individual threshold" resource. It can also be retrieved from the "identified attribute in the payload body of that response.	

6.4.6.3 Resource methods

6.4.6.3.1 POST

Not supported.

6.4.6.3.2 GET

The client can use this method for reading an individual threshold.

This method shall follow the provisions specified in tables 6.4.6.3.2-1 and 6.4.6.3.2-2 for URI query parameters, request and response data structures, and response codes.

Table 6.4.6.3.2-1: URI query parameters supported by the GET method on this resource

Name	Cardinality	Description
none supported		

Table 6.4.6.3.2-2: Details of the GET request/response on this resource

Request	Data type	Cardinality		Description
body	n/a			
	Data type	Cardinality	Response Codes	Description
Response body	Threshold	1	200 OK	Shall be returned when information about an individual threshold has been read successfully.  The response body shall contain a representation of the threshold, as defined in clause 6.5.2.9.
	ProblemDetails	See clause 6.4 of [6]	4xx/5xx	In addition to the response codes defined above, any common error response code as defined in clause 6.4 of ETSI GS NFV-SOL 013 [6] be returned.

6.4.6.3.3 PUT

Not supported.

6.4.6.3.4 PATCH

Not supported.

6.4.6.3.5 DELETE

This method allows to delete a threshold.

This method shall follow the provisions specified in tables 6.4.6.3.5-1 and 6.4.6.3.5-2 for URI query parameters, request and response data structures, and response codes.

As the result of successfully executing this method, the "Individual threshold" resource shall not exist any longer.

Table 6.4.6.3.5-1: URI query parameters supported by the DELETE method on this resource

	Name	Cardinality	Description
Ī	none supported		

Table 6.4.6.3.5-2: Details of the DELETE request/response on this resource

Request	Data type	Cardinality		Description	
body	n/a				
	Data type	Cardinality	Response Codes	Description	
Response body	n/a		204 No Content	Shall be returned when the threshold was deleted successfully. The response body shall be empty.	
	ProblemDetails	See clause 6.4 of [6]	4xx/5xx	In addition to the response codes defined above, any common error response code as defined in clause 6.4 of ETSI GS NFV-SOL 013 [6] may be returned.	

# 6.4.7 Resource: Subscriptions

## 6.4.7.1 Description

This resource represents subscriptions. The client can use this resource to subscribe to notifications related to VNF performance management and to query its subscriptions.

#### 6.4.7.2 Resource definition

The resource URI is:

#### {apiRoot}/vnfpm/v1/subscriptions

This resource shall support the resource URI variables defined in table 6.4.7.2-1.

Table 6.4.7.2-1: Resource URI variables for this resource

Name	Definition
apiRoot	See clause 4.1 of ETSI GS NFV-SOL 013 [6]

#### 6.4.7.3 Resource methods

#### 6.4.7.3.1 POST

The POST method creates a new subscription.

This method shall follow the provisions specified in tables 6.4.7.3.1-1 and 6.4.7.3.1-2 for URI query parameters, request and response data structures, and response codes.

As the result of successfully executing this method, a new "Individual subscription" resource as defined in clause 6.4.8 shall have been created. This method shall not trigger any notification.

Creation of two "Individual subscription" resources with the same callbackURI and the same filter can result in performance degradation and will provide duplicates of notifications to the EM or VNF, and might make sense only in very rare use cases. Consequently, the VNFM may either allow creating a new "Individual subscription" resource if another "Individual subscription" resource with the same filter and callbackUri already exists (in which case it shall return the "201 Created" response code), or may decide to not create a duplicate "Individual subscription" resource (in which case it shall return a "303 See Other" response code referencing the existing "Individual subscription" resource with the same filter and callbackUri).

Table 6.4.7.3.1-1: URI query parameters supported by the POST method on this resource

Name	Cardinality	Description
none supported		

Table 6.4.7.3.1-2: Details of the POST request/response on this resource

Request	Data type	Cardinality		Description		
body	PmSubscriptionRequest	1	Details of th	Details of the subscription to be created.		
	Data type	Cardinality	Response Codes	Description		
Response body	PmSubscription	1	201 Created	Shall be returned when the subscription was created successfully.  A representation of the created "Individual subscription" resource shall be returned in the response body, as defined in clause 6.5.2.3.  The HTTP response shall include a "Location" HTTP header that contains the resource URI of the created "Individual subscription" resource.		
	n/a		303 See Other	Shall be returned when a subscription with the same callbackURI and the same filter already exists and the policy of the VNFM is to not create redundant subscriptions.  The HTTP response shall include a "Location" HTTP header that contains the resource URI of the existing		
				"Individual subscription" resource.  The response body shall be empty.		
	ProblemDetails	See clause 6.4 of [6]	4xx/5xx	In addition to the response codes defined above, any common error response code as defined in clause 6.4 of ETSI GS NFV-SOL 013 [6] may be returned.		

#### 6.4.7.3.2 GET

The client can use this method to query the list of active subscriptions to Performance management notifications subscribed by the client.

This method shall follow the provisions specified in tables 6.4.7.3.2-1 and 6.4.7.3.2-2 for URI query parameters, request and response data structures, and response codes.

Table 6.4.7.3.2-1: URI query parameters supported by the GET method on this resource

Name	Cardinality	Description
filter	01	Attribute-based filtering expression according to clause 5.2 of ETSI GS NFV-SOL 013 [6].  The VNFM shall support receiving this parameter as part of the URI query string. The EM may supply this parameter. The VNF may supply its instance Id as an attribute filter.  All attribute names that appear in the PmSubscription and in data types referenced from it shall be supported by the VNFM in the filter expression.
nextpage_opaque_marke r	01	Marker to obtain the next page of a paged response. Shall be supported by the VNFM if the VNFM supports alternative 2 (paging) according to clause 5.4.2.1 of ETSI GS NFV-SOL 013 [6] for this resource.

Table 6.4.7.3.2-2: Details of the GET request/response on this resource

Request	Data type	Cardinality		Description
body	n/a			
	Data type	Cardinality	Response Codes	Description
Response body	PmSubscription	ON	200 OK	Shall be returned when the list of subscriptions was queried successfully.  The response body shall contain in an array the representations of all active subscriptions of the functional block that invokes the method, i.e. zero or more representations of PM subscriptions as defined in clause 6.5.2.3.  If the "filter" URI parameter was supplied in the request, the data in the response body shall have been transformed according to the rules specified in clause 5.2.2 of ETSI GS NFV-SOL 013 [6].  If the VNFM supports alternative 2 (paging) according to clause 5.4.2.1 of ETSI GS NFV-SOL 013 [6] for this resource, inclusion of the Link HTTP header in this response shall follow the provisions in clause 5.4.2.3 of ETSI GS NFV-SOL 013 [6].
	ProblemDetails	1	400 Bad Request	Shall be returned upon the following error: Invalid attribute-based filtering expression.  The response body shall contain a ProblemDetails structure, in which the "detail" attribute should convey more information about the error.
	ProblemDetails	1	400 Bad Request	Shall be returned upon the following error: Response too big.  If the VNFM supports alternative 1 (error) according to clause 5.4.2.1 of ETSI GS NFV-SOL 013 [6] for this resource, this error response shall follow the provisions in clause 5.4.2.2 of ETSI GS NFV-SOL 013 [6].
	ProblemDetails	See clause 6.4 of [6]	4xx/5xx	In addition to the response codes defined above, any common error response code as defined in clause 6.4 of ETSI GS NFV-SOL 013 [6] may be returned.

6.4.7.3.3 PUT

Not supported.

6.4.7.3.4 PATCH

Not supported.

#### 6.4.7.3.5 DELETE

Not supported.

# 6.4.8 Resource: Individual subscription

# 6.4.8.1 Description

This resource represents an individual subscription for notifications about performance management related events. The client can use this resource to read and to terminate a subscription to notifications related to VNF performance management.

#### 6.4.8.2 Resource definition

The resource URI is:

#### {apiRoot}/vnfpm/v1/subscriptions/{subscriptionId}

This resource shall support the resource URI variables defined in table 6.4.8.2-1.

Table 6.4.8.2-1: Resource URI variables for this resource

Name	Definition		
apiRoot See clause 4.1 of ETSI GS NFV-SOL 013 [6].			
subscriptionId Identifier of the subscription. See note.			
to a POST re	This identifier can be retrieved from the resource referenced by the "Location" HTTP header in the respo o a POST request creating a new "Individual subscription" resource. It can also be retrieved from the "idattribute in the payload body of that response.		

#### 6.4.8.3 Resource methods

## 6.4.8.3.1 POST

Not supported.

#### 6.4.8.3.2 GET

The client can use this method for reading an individual subscription about Performance management notifications subscribed by the client.

This method shall follow the provisions specified in tables 6.4.8.3.2-1 and 6.4.8.3.2-2 for URI query parameters, request and response data structures, and response codes.

Table 6.4.8.3.2-1: URI query parameters supported by the GET method on this resource

Name	Cardinality	Description
none supported		

Table 6.4.8.3.2-2: Details of the GET request/response on this resource

Request	Data type	Cardinality		Description		
body	n/a					
	Data type	Cardinality	Response Codes	Description		
Response body	PmSubscription	1	200 OK	Shall be returned when the subscription has been read successfully.  The response body shall contain a representation of the "Individual subscription" resource, as defined in clause 6.5.2.3.		
	ProblemDetails	See clause 6.4 of [6]	4xx/5xx	In addition to the response codes defined above, any common error response code as defined in clause 6.4 of ETSI GS NFV-SOL 013 [6] may be returned.		

6.4.8.3.3 PUT

Not supported.

6.4.8.3.4 PATCH

Not supported.

6.4.8.3.5 DELETE

This method terminates an individual subscription.

This method shall follow the provisions specified in tables 6.4.8.3.5-1 and 6.4.8.3.5-2 for URI query parameters, request and response data structures, and response codes.

As the result of successfully executing this method, the "Individual subscription" resource shall not exist any longer. This means that no notifications for that subscription shall be sent to the formerly-subscribed API consumer.

NOTE: Due to race conditions, some notifications might still be received by the formerly-subscribed API consumer for a certain time period after the deletion.

Table 6.4.8.3.5-1: URI query parameters supported by the DELETE method on this resource

Name	Cardinality	Description
none supported		

Table 6.4.8.3.5-2: Details of the DELETE request/response on this resource

Request	Data type	Cardinality		Description
body	n/a			
	Data type	Cardinality	Response Codes	Description
Response body	n/a		204 No Content	Shall be returned when the "Individual subscription" resource has been deleted successfully. The response body shall be empty.
	ProblemDetails	See clause 6.4 of [6]	4xx/5xx	In addition to the response codes defined above, any common error response code as defined in clause 6.4 of ETSI GS NFV-SOL 013 [6] may be returned.

# 6.4.9 Resource: Notification endpoint

## 6.4.9.1 Description

This resource represents a notification endpoint for VNF performance management.

The API producer can use this resource to send notifications related to performance management events to a subscribed API consumer, which has provided the URI of this resource during the subscription process.

#### 6.4.9.2 Resource definition

The resource URI is provided by the client when creating the subscription.

This resource shall support the resource URI variables defined in table 6.4.9.2-1.

Table 6.4.9.2-1: Resource URI variables for this resource

Name	Definition
n/a	

#### 6.4.9.3 Resource methods

#### 6.4.9.3.1 POST

The POST method delivers a notification regarding a performance management event from API producer to an API consumer. The API consumer shall have previously created an "Individual subscription" resource with a matching filter.

This method shall follow the provisions specified in tables 6.4.9.3.1-1 and 6.4.9.3.1-2 for URI query parameters, request and response data structures, and response codes.

Table 6.4.9.3.1-1: URI query parameters supported by the POST method on this resource

Name	Cardinality	Description
none supported		

Table 6.4.9.3.1-2: Details of the POST request/response on this resource

	Data type	Cardinality		Description	
Request body	PerformanceInformation AvailableNotification	1	Notification about performance information availability		
200,	ThresholdCrossedNotific ation	1	Notification about threshold crossing		
Data type Cardinality Response Codes		Description			
Response body	n/a			Shall be returned the notification has been delivered successfully.	
	ProblemDetails	See clause 6.4 of [6]		In addition to the response codes defined above, any common error response code as defined in clause 6.4 of ETSI GS NFV-SOL 013 [6] may be returned.	

#### 6.4.9.3.2 GET

The GET method allows the server to test the notification endpoint that is provided by the client, e.g. during subscription.

This method shall follow the provisions specified in tables 6.4.9.3.2-1 and 6.4.9.3.2-2 for URI query parameters, request and response data structures, and response codes.

Table 6.4.9.3.2-1: URI query parameters supported by the GET method on this resource

Name	Cardinality	Description
none supported		

Table 6.4.9.3.2-2: Details of the GET request/response on this resource

Request	Data type	Cardinality	Description		
body	n/a				
	Data type	Cardinality	Response Codes	Description	
Response body	n/a		204 No Content	Shall be returned to indicate that the notification endpoint has been tested successfully. The response body shall be empty.	
	ProblemDetails	See clause 6.4 of [6]		In addition to the response codes defined above, any common error response code as defined in clause 6.4 of ETSI GS NFV-SOL 013 [6] may be returned.	

6.4.9.3.3 PUT

Not supported.

6.4.9.3.4 PATCH

Not supported.

6.4.9.3.5 DELETE

Not supported.

## 6.5 Data Model

### 6.5.1 Introduction

This clause defines the request and response data structures of the VNF Performance Management interface. If a request or response contains attributes not defined in the present document, a receiving functional block that does not understand these attributes shall not treat their presence as an error, and may choose to ignore them.

# 6.5.2 Resource and notification data types

#### 6.5.2.1 Introduction

This clause defines the data structures to be used in resource representations and notifications.

## 6.5.2.2 Type: PmSubscriptionRequest

This type represents a subscription request. It shall comply with the provisions defined in table 6.5.2.2-1.

Table 6.5.2.2-1: Definition of the PmSubscriptionRequest data type

Attribute name	Data type	Cardinality	Description
filter	PmNotificationsFilter	01	Filter settings for this subscription, to define the subset of all notifications this subscription relates to. A particular notification is sent to the subscriber if the filter matches, or if there is no filter.
callbackUri	Uri	1	The URI of the endpoint to send the notification to.
authentication	SubscriptionAuthenti cation	01	Authentication parameters to configure the use of Authorization when sending notifications corresponding to this subscription, as defined in clause 8.3.4 of ETSI GS NFV-SOL 013 [6].  This attribute shall only be present if the subscriber requires authorization of notifications.

# 6.5.2.3 Type: PmSubscription

This type represents a subscription. It shall comply with the provisions defined in table 6.5.2.3-1.

Table 6.5.2.3-1: Definition of the PmSubscription data type

Attribute name	Data type	Cardinality	Description
id	Identifier	1	Identifier that identifies the subscription.
filter	PmNotificationsFilter	01	Filter settings for this subscription, to define the subset of all notifications this subscription relates to. A particular notification is sent to the subscriber if the filter matches, or if there is no filter.
callbackUri	Uri	1	The URI of the endpoint to send the notification to.
_links	Structure (inlined)	1	Links to resources related to this resource.
>self	Link	1	URI of this resource.

## 6.5.2.4 Type: ThresholdCrossedNotification

This type represents a notification that is sent when a threshold has been crossed. It shall comply with the provisions defined in table 6.5.2.4-1.

NOTE: The timing of sending this notification is determined by the capability of the producing entity to evaluate the threshold crossing condition.

The notification shall be triggered by the VNFM when a threshold has been crossed.

Table 6.5.2.4-1: Definition of the ThresholdCrossedNotification data type

Attribute name	Data type	Cardinality	Description
id	Identifier	1	Identifier of this notification. If a notification is
			sent multiple times due to multiple
			subscriptions, the "id" attribute of all these
			notifications shall have the same value.
notificationType	String	1	Discriminator for the different notification types.
2.			Shall be set to "ThresholdCrossedNotification"
			for this notification type.
subscriptionId	Identifier	1	Identifier of the subscription that this notification
·			relates to.
timeStamp	DateTime	1	Date and time of the generation of the
·			notification.
thresholdld	Identifier	1	Identifier of the threshold which has been
			crossed.
crossingDirection	CrossingDirectionType	1	An indication of whether the threshold was
	3 ,,,		crossed in upward or downward direction.
objectInstanceId	Identifier	1	Identifier of the measured object (i.e. a VNF
.,			instance).
subObjectInstanceId	IdentifierInVnf	01	Identifier of the sub-object of the measured
			object (i.e. a VNFC instance) to which the
			measurement applies. Shall be present if this is
			required in an external measurement
			specification.
			See note.
performanceMetric	String	1	Performance metric associated with the
	3		threshold.
			This attribute shall contain the related
			"Measurement Name" value as defined in
			clause 7.2 of ETSI GS NFV-IFA 027 [5].
performanceValue	(any type)	1	Value of the metric that resulted in threshold
	, , ,		crossing.
			The type of this attribute shall correspond to the
			related "Measurement Unit" as defined in
			clause 7.2 of ETSI GS NFV-IFA 027 [5].
_links	Structure (inlined)	1	Links to resources related to this notification.
>subscription	Link	1	Link to the related subscription.
>objectInstance	Link	01	Link to the resource representing the VNF
•			instance to which the notified change applies.
			Shall be present if the VNF instance information
			is accessible as a resource.
>threshold	Link	1	Link to the resource that represents the
			threshold that was crossed.
NOTE: The sub-object	allows to structure the meas	ured object, but is	s not to be confused with sub-counters which allow

to structure the measurement.

#### 6.5.2.5 Type: PerformanceInformationAvailableNotification

This notification informs the receiver that performance information is available. It shall comply with the provisions defined in table 6.5.2.5-1.

The notification shall be triggered by the VNFM when new performance information collected by a PM job is available.

The periodicity of triggering this notification is influenced by the "reportingPeriod" attribute in the "PmJobCriteria" data structure as defined in clause 6.5.3.3.

Table 6.5.2.5-1: Definition of the PerformanceInformationAvailableNotification data type

Attribute name	Data type	Cardinality	Description
id	Identifier	1	Identifier of this notification. If a notification is sent multiple times due to multiple subscriptions, the "id" attribute of all these notifications shall have the same value.
notificationType	String	1	Discriminator for the different notification types. Shall be set to "PerformanceInformationAvailableNotification" for this notification type.
subscriptionId	Identifier	1	Identifier of the subscription that this notification relates to.
timeStamp	DateTime	1	Date and time of the generation of the notification.
objectInstanceId	Identifier	1	Identifier of the measured object (i.e. a VNF instance).
subObjectInstanceIds	IdentifierInVnf	0N	Identifiers of the sub-objects of the measured object (i.e. VNFC instances) for which the measurements have been taken. Shall be present if the related PM job has been set up to measure only a subset of all VNFCs of the VNF instance, and shall be absent otherwise.
_links	Structure (inlined)	1	Links to resources related to this notification.
>subscription	Link	1	Link to the related subscription.
>objectInstance	Link	01	Link to the resource representing the VNF instance to which the notified change applies. Shall be present if the VNF instance information is accessible as a resource.
>pmJob	Link	1	Link to the resource that represents the PM job for which performance information is available.
>performanceReport	Link	1	Link from which the available performance information of data type "PerformanceReport" (see clause 6.5.2.10) can be obtained. This link should point to an "Individual performance report" resource as defined in clause 6.4.4.

# 6.5.2.6 Type: CreatePmJobRequest

This type represents a request to create a PM job. It shall comply with the provisions defined in table 6.5.2.6-1.

Table 6.5.2.6-1: Definition of the CreatePmJobRequest data type

Attribute name	Data type	Cardinality	Description
objectInstanceIds	Identifier	1N	Identifiers of the measured objects (i.e. VNF instances) for which performance information is requested to be collected.
subObjectInstanceIds	IdentifierInVnf	0N	Identifiers of the sub-objects of the measured object (i.e. VNFC instances) for which performance information is requested to be collected.  May be present if the measurement can be taken per VNFC as defined in an external measurement specification.  If this attribute is present, the cardinality of the "objectInstanceIds" attribute shall be 1.
criteria	PmJobCriteria	1	Criteria of the collection of performance information.

# 6.5.2.7 Type: PmJob

This type represents a PM job. It shall comply with the provisions defined in table 6.5.2.7-1.

Table 6.5.2.7-1: Definition of the PmJob data type

Attribute name	Data type	Cardinality	Description
id	Identifier	1	Identifier of this PM job.
objectInstanceIds	Identifier	1N	Identifiers of the measured objects (i.e. VNF
			instances) for which performance information is
			collected.
subObjectInstanceIds	IdentifierInVnf	0N	Identifiers of the sub-objects of the measured
			object (i.e. VNFC instances) for which
			performance information is requested to be collected.
			May be present if the measurement can be
			taken per VNFC as defined in an measurement
			specification.
			If this attribute is present, the cardinality of the
			"objectInstanceIds" attribute shall be 1.
criteria	PmJobCriteria	1	Criteria of the collection of performance
			information.
reports	Structure (inlined)	0N	Information about available reports collected by
			this PM job.
>href	Uri	1	The Uri where the report can be obtained.
>readyTime	DateTime	1	The time when the report was made available.
>expiryTime	DateTime	01	The time when the report will expire.
>fileSize	UnsigendInt	01	The size of the report file in bytes, if known.
_links	Structure (inlined)	1	Links for this resource.
>self	Link	1	URI of this resource.
>objects	Link	0N	Links to resources representing the VNF
			instances for which performance information is
			collected. Shall be present if the VNF instance
			information is accessible as a resource.

# 6.5.2.8 Type: CreateThresholdRequest

This type represents a request to create a threshold. It shall comply with the provisions defined in table 6.5.2.8-1.

Table 6.5.2.8-1: Definition of the CreateThresholdRequest data type

Attribute name	Data type	Cardinality	Description
objectInstanceId	Identifier	1	Identifier of the measured object (i.e. VNF instance)
			associated with this threshold.
subObjectInstanceIds	IdentifierInVnf		Identifiers of the sub-objects of the measured object (i.e. VNFC instances) associated with this threshold. May be present if the measurement can be taken per VNFC instance as defined in an external measurement specification.
criteria	ThresholdCriteria	1	Criteria that define this threshold.

# 6.5.2.9 Type: Threshold

This type represents a threshold. It shall comply with the provisions defined in table 6.5.2.9-1.

Table 6.5.2.9-1: Definition of the Threshold data type

Attribute name	Data type	Cardinality	Description
id	Identifier	1	Identifier of this threshold resource.
objectInstanceId	Identifier	1	Identifier of the measured object (i.e. VNF instance) associated with the threshold.
subObjectInstanceIds	IdentifierInVnf	0N	Identifiers of the sub-objects of the measured object (i.e. VNFC instances) associated with the threshold. May be present if the measurement can be taken per VNFC instance as defined in an external measurement specification.
criteria	ThresholdCriteria	1	Criteria that define this threshold.
_links	Structure (inlined)	1	Links for this resource.
>self	Link	1	URI of this resource.
>object	Link	01	Link to a resource representing the VNF instance for which performance information is collected. Shall be present if the VNF instance information is accessible as a resource.

### 6.5.2.10 Type: PerformanceReport

This type defines the format of a performance report provided by the VNFM to the EM as a result of collecting performance information as part of a PM job. The type shall comply with the provisions defined in table 6.5.2.10-1.

Table 6.5.2.10-1: Definition of the PerformanceReport data type

Attribute name	Data type	Cardinality	Description
entries	Structure (inlined)	1N	List of performance information entries. Each performance report entry is for a given metric of a given object (i.e. VNF instance), but can include multiple collected values.
>objectType	String	1	Defines the object type for which performance information is reported (i.e. VNF type). The string value shall be set to the vnfdld of the VNF instance to which the performance information relates.
>objectInstanceId	Identifier	1	Identifier of the measured object (i.e. VNF instance) for which the performance metric is reported.
>subObjectInstanceId	IdentifierInVnf	01	Identifier of the sub-object of the measured object (i.e. a VNFC instance) for which the performance metric is reported. Shall be present if this is required in the measurement specification. See note.
>performanceMetric	String	1	Name of the metric collected. This attribute shall contain the related "Measurement Name" value as defined in clause 7.2 of ETSI GS NFV-IFA 027 [5].
>performanceValue	Structure (inlined)	1N	List of performance values with associated timestamp.
>>timeStamp	DateTime	1	Timestamp indicating when the data has been collected.
>>value	(any type)	1	Value of the metric collected. The type of this attribute shall correspond to the related "Measurement Unit" as defined in clause 7.2 of ETSI GS NFV-IFA 027 [5].

NOTE: The sub-object allows to structure the measured object, but is not to be confused with sub-counters which allow to structure the measurement.

**EXAMPLE:** 

Measured object: VnfInstanceXYZ Sub-object: VnfcInstance1 Measurement: vCPU\_utilization

Sub-counters: vCPU utilization of each of the vCPUs of VnfcInstance1 (vCPU\_utilization.vCPU1, vCPU\_utilization.vCPU2, etc.).

# 6.5.3 Referenced structured data types

#### 6.5.3.1 Introduction

This clause defines data structures that can be referenced from data structures defined in the previous clauses, but can neither be resource representations nor bound to any subscribe/notify mechanism.

### 6.5.3.2 Type: PmNotificationsFilter

This type represents a filter that can be used to subscribe for notifications related to performance management events. It shall comply with the provisions defined in table 6.5.3.2-1.

At a particular nesting level in the filter structure, the following applies: All attributes shall match in order for the filter to match (logical "and" between different filter attributes). If an attribute is an array, the attribute shall match if at least one of the values in the array matches (logical "or" between the values of one filter attribute).

Table 6.5.3.2-1: Definition of the PmNotificationsFilter data type

Attribute name	Data type	Cardinality	Description
vnfInstanceSubscriptionFilt	VnfInstanceSubscriptionF	01	Filter criteria to select VNF instances about which
er	ilter		to notify.
notificationTypes	Enum (inlined)	0N	Match particular notification types.
			Permitted values:
			<ul> <li>ThresholdCrossedNotification</li> </ul>
			<ul> <li>PerformanceInformationAvailableNotific</li> </ul>
			ation
			See note.
NOTE: The permitted value	The permitted values of the "notificationTypes" attribute are spelled exactly as the names of the notification		
types to facilitate a	automated code generation systems.		

### 6.5.3.3 Type: PmJobCriteria

This type represents collection criteria for PM jobs. It shall comply with the provisions defined in table 6.5.3.3-1.

Table 6.5.3.3-1: Definition of the PmJobCriteria data type

Attribute name	Data type	Cardinality	Description
performanceMetric	String	0N	This defines the types of performance metrics for the specified object instances. Valid values are specified as "Measurement Name" values in clause 7.2 of ETSI GS NFV-IFA 027 [5]). At least one of the two attributes (performance metric or group) shall be present.
performanceMetricGroup	String	0N	Group of performance metrics.  A metric group is a pre-defined list of metrics, known to the producer that it can decompose to individual metrics. Valid values are specified as "Measurement Group" values in clause 7.2 of ETSI GS NFV-IFA 027 [5]).  At least one of the two attributes (performance metric or group) shall be present.
collectionPeriod	UnsignedInt	1	Specifies the periodicity at which the producer will collect performance information. The unit shall be seconds. See note 1 and note 2.
reportingPeriod	UnsignedInt	1	Specifies the periodicity at which the producer will report to the consumer. about performance information. The unit shall be seconds. See note 1 and note 2.
reportingBoundary	DateTime	01	Identifies a time boundary after which the reporting will stop. The boundary shall allow a single reporting as well as periodic reporting up to the boundary.

Att	ribute name	Data type	Cardinality	Description
NOTE 1:	OTE 1: At the end of each reportingPeriod, the producer will inform the consumer about availability of the performance			
	data collected for each completed collection period during this reportingPeriod. The reportingPeriod should be			
	equal to or a multiple of the collectionPeriod. In the latter case, the performance data for the collection periods			
	within one reporting period are reported together.			
NOTE 2:	In particular when	choosing short collection a	and reporting perio	ods, the number of PM jobs that can be
	supported depend	ls on the capability of the p	roducing entity.	

### 6.5.3.4 Type: ThresholdCriteria

This type represents criteria that define a threshold. It shall comply with the provisions defined in table 6.5.3.4-1.

Table 6.5.3.4-1: Definition of the ThresholdCriteria data type

Attribute name	Data type	Cardinality	Description
performanceMetric	String	1	Defines the performance metric associated with the threshold. Valid values are specified as "Measurement Group" values in clause 7.2 of ETSI GS NFV-IFA 027 [5]).
thresholdType	Enum (inlined)	1	Type of threshold. This attribute determines which other attributes are present in the data structure.  Permitted values:  - SIMPLE: Single-valued static threshold See note 1.
simpleThresholdDetails	Structure (inlined)	01	Details of a simple threshold. Shall be present if thresholdType="SIMPLE".
>thresholdValue	Number	1	The threshold value. Shall be represented as a floating point number.
>hysteresis	Number	1	The hysteresis of the threshold. Shall be represented as a non-negative floating point number. A notification with crossing direction "UP" will be generated if the measured value reaches or exceeds "thresholdValue" + "hysteresis". A notification with crossing direction "DOWN" will be generated if the measured value reaches or undercuts "thresholdValue" - "hysteresis". See note 2.

NOTE 1: In the present document, simple thresholds are defined. The definition of additional threshold types is left for future specification.

# 6.5.4 Referenced simple data types and enumerations

#### 6.5.4.1 Introduction

This clause defines simple data types and enumerations that can be referenced from data structures defined in the previous clauses.

### 6.5.4.2 Simple data types

No particular simple data types are defined for this interface, in addition to those defined in clause 4.4.

### 6.5.4.3 Enumeration: CrossingDirectionType

The enumeration CrossingDirectionType shall comply with the provisions defined in table 6.5.4.3-1.

NOTE 2: The hysteresis is defined to prevent storms of threshold crossing notifications. When processing a request to create a threshold, implementations should enforce a suitable minimum value for this attribute (e.g. override the value or reject the request).

Table 6.5.4.3-1: Enumeration CrossingDirectionType

Enumeration value	Description
UP	The threshold was crossed in upward direction.
DOWN	The threshold was crossed in downward direction.

# 7 VNF Fault Management interface

# 7.1 Description

This interface allows the EM/VNF to subscribe to notifications regarding VNF alarms provided by the VNFM, and API version information retrieval.

Virtualised resource alarms collected by the VNFM is filtered, correlated and modified by the VNFM and mapped to the corresponding VNF instance, resulting in alarms on that VNF instance which contain information on the VNFC(s) affected by the fault.

The operations provided through this interface are:

- Get Alarm List
- Acknowledge Alarm
- Subscribe
- Query Subscription Information
- Terminate Subscription
- Notify
- Escalate perceived severity

#### 7.1a API version

For the VNF fault management interface as specified in the present document, the MAJOR version field shall be 1 and the MINOR version field shall be 2 (see clause 9.1 of ETSI GS NFV-SOL 013 [6] for a definition of the version fields). Consequently, the {apiMajorVersion} URI variable shall be set to "v1".

- NOTE 1: The MINOR version 0 corresponds to the version of the API specified in version 2.3.1 of the present document [i.5], the MINOR version 1 corresponds to the version of the API specified in version 2.4.1 of the present document [i.6], and the MINOR version 2 corresponds to the version of the API specified in versions 2.5.1 [i.7] and 2.6.1 of the present document.
- NOTE 2: In version 2.6.1 of the present document, there were no changes to the clauses defining the VNF fault management interface that are visible at interface level compared to version 2.5.1 [i.7]; hence, the MAJOR/MINOR/PATCH version fields are kept the same.

### 7.2 Resource structure and methods

All resource URIs of the API shall use the base URI specification defined in clause 4.1 of ETSI GS NFV-SOL 013 [6]. The string "vnffm" shall be used to represent {apiName}. All resource URIs in the clauses below are defined relative to the above base URI.

Figure 7.2-1 shows the overall resource URI structure defined for the VNF fault management interface.

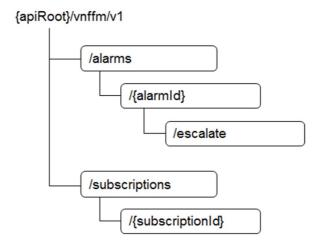


Figure 7.2-1: Resource URI structure of the VNF Fault Management interface

Table 7.2-1 lists the individual resources defined, and the applicable HTTP methods.

The VNFM shall support responding to requests for all HTTP methods on the resources in table 7.2-1 that are marked as "M" (mandatory) in the "Cat" column. The VNFM shall also support the "API versions" resources as specified in clause 9.3.2 of ETSI GS NFV-SOL 013 [6].

Table 7.2-1: Resources and methods overview of the VNF Fault Management interface

Resource name	Resource URI	HTTP Method	CAT	Meaning
Alarms	/alarms	GET	М	Query alarms related to VNF instances
Individual alarm	/alarms/{alarmId}	GET	М	Read individual alarm
		PATCH	М	Acknowledge individual alarm
Escalate perceived	/alarms/{alarmId}/escalate	POST	М	Escalate the consumer's view of
severity task				perceived severity
Subscriptions	/subscriptions	POST	M	Subscribe to VNF alarms
		GET	М	Query multiple subscriptions
Individual subscription	/subscriptions/{subscriptionId}	GET	М	Read an individual subscription
		DELETE	М	Terminate a subscription
Notification endpoint	(client-provided)	POST	(*)	Notify about VNF alarms. (*)
•				See note.
		GET	(*)	Test the notification endpoint. (*) See note.

NOTE: The VNFM shall support invoking the HTTP methods defined for the "Notification endpoint" resource exposed by the EM or VNF. If the EM or VNF supports invoking the POST method on the "Subscription" resource towards the VNFM, it shall also support responding to the HTTP requests defined for the "Notification endpoint" resource.

# 7.3 Sequence diagrams (informative)

# 7.3.1 Flow of the Get Alarm List operation

This clause describes a sequence flow for querying one or multiple alarms.

NOTE: The consumer can be either EM or VNF depending on the operations.

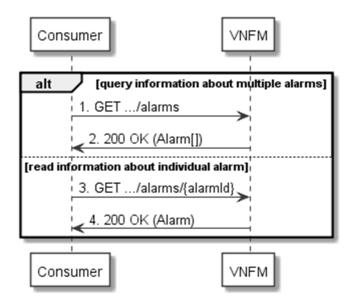


Figure 7.3.1-1: Flow of alarm query/read

Alarm query, as illustrated in figure 7.3.1-1, consists of the following steps:

- 1) If the Consumer intends to query all alarms, it sends a GET request to the "Alarms" resource.
- 2) The VNFM returns a "200 OK" response to the Consumer, and includes zero or more data structures of type "Alarm" in the payload body.
- 3) If the Consumer intends to read a particular alarm, it sends a GET request to the "Individual alarm" resource, addressed by the appropriate alarm identifier in its resource URI.
- 4) The VNFM returns a "200 OK" response to the Consumer, and includes a data structure of type "Alarm" in the payload body.

**Error handling:** In case of failure, appropriate error information is provided in the response.

# 7.3.2 Escalate perceived severity task flow

This clause describes the procedure to escalate the consumer's view of the perceived severity for an alarm to the VNFM.

NOTE 1: The consumer can be either the EM or VNF.

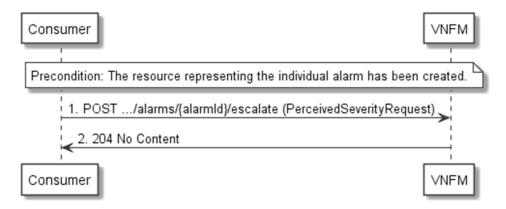


Figure 7.3.2-1: Escalate perceived severity task flow

**Precondition:** The resource representing the individual alarm has been created.

The escalate perceived severity task flow, as illustrated in figure 7.3.2-1, consists of the following steps:

- 1) The Consumer sends a POST request to the "Escalate Perceived Severity" task resource of an individual alarm, which is identified by the "alarmId" in the resource URI.
- 2) The VNFM returns a "204 No Content" response to the Consumer.

NOTE 2: If the value of the perceived severity is changed after this operation is finished, the VNFM will send an AlarmNotification to each subscribed Consumer.

**Error handling:** In case of failure, appropriate error information is provided in the response.

# 7.3.3 Flow of acknowledging alarm

This clause describes the procedure to acknowledge an individual alarm.

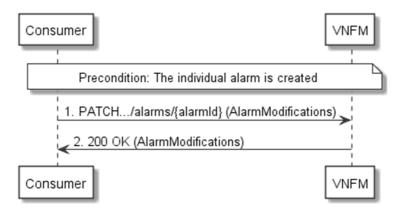


Figure 7.3.3-1: Flow of acknowledging alarm

**Precondition:** The resource representing the individual alarm has been created.

Acknowledge alarm, as illustrated in figure 7.3.3-1, consists of the following steps:

- 1) The Consumer sends a PATCH request to the individual alarm.
- 2) The VNFM returns a "200 OK" response to the Consumer, and includes a data structure of type "AlarmModifications" in the payload body.

Error handling: In case of failure, appropriate error information is provided in the response.

# 7.3.4 Flow of managing subscriptions

This clause describes the procedure for creating, reading and terminating subscriptions to notifications related to VNF fault management.

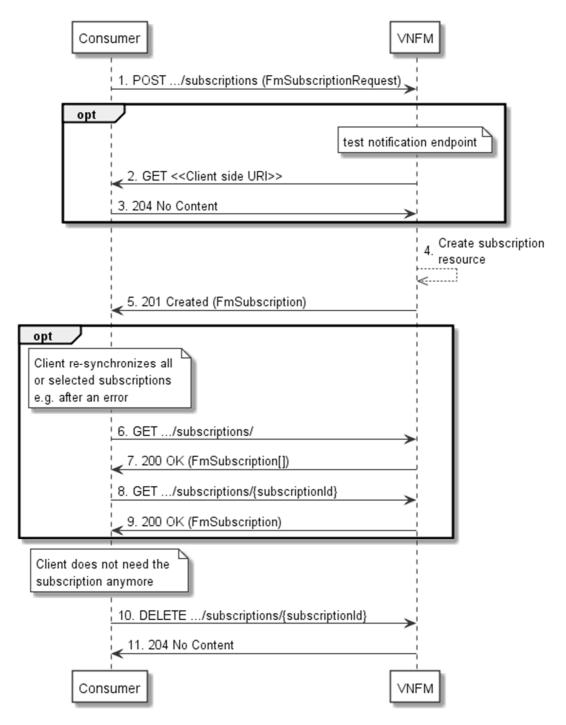


Figure 7.3.4-1: Flow of managing subscriptions

The procedure consists of the following steps as illustrated in figure 7.3.4-1:

- 1) The Consumer sends a POST request to the "Subscriptions" resource including in the payload body a data structure of type "FmSubscriptionRequest". This data structure contains filtering criteria and a client side URI to which the VNFM will subsequently send notifications about events that match the filter.
- 2) Optionally, to test the notification endpoint that has been registered by the Consumer as part of the subscription, the VNFM sends a GET request to the notification endpoint URI.
- 3) In that case, the Consumer returns a "204 No Content" response to indicate success.
- 4) The VNFM creates a new subscription for notifications related to VNF fault management, and a resource that represents this subscription.

- 5) The VNFM returns a "201 Created" response containing a data structure of type "FmSubscription", representing the "Individual subscription" resource just created by the VNFM, and provides the URI of the newly-created resource in the "Location" HTTP header.
- 6) Optionally, for example when trying to recover from an error situation, the Consumer may query information about its subscriptions by sending a GET request to the "Subscriptions" resource.
- 7) In that case, the VNFM returns a "200 OK" response that contains the list of representations of all existing subscriptions that were created by the Consumer.
- 8) Optionally, for example when trying to recover from an error situation, the Consumer may read information about a particular subscription by sending a GET request to the resource representing that individual subscription.
- 9) In that case, the VNFM returns a "200 OK" response that contains a representation of that individual subscription.
- 10) When the Consumer does not need the subscription anymore, it terminates the subscription by sending a DELETE request to the resource that represents the individual subscription.
- 11) The VNFM acknowledges the successful termination of the subscription by returning a "204 No Content" response.

**Error handling:** The VNFM rejects a subscription if the subscription information is not valid: endpoint cannot be reached, subscription information is malformed, etc.

# 7.3.5 Flow of sending notifications

This clause describes the procedure for sending notifications related to VNF fault management.

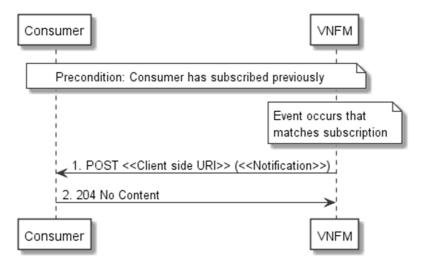


Figure 7.3.5-1: Flow of sending notifications

**Precondition:** The Consumer has subscribed previously for notifications related to VNF fault management.

The procedure consists of the following steps as illustrated in figure 7.3.5-1:

- 1) If an event occurs that matches the filtering criteria which are part of the subscription, the VNFM generates a notification that includes information about the event, and sends it in the body of a POST request to the URI which the Consumer has registered as part of the subscription request. The variable <<Notification>> in the flow is a placeholder for the different types of notifications that can be sent by this API (see clauses 7.5.2.5, 7.5.2.6 and 7.5.2.7).
- 2) The Consumer acknowledges the successful delivery of the notification by returning a "204 No Content" response.

**Error handling:** If the VNFM does not receive the "204 No Content" response from the Consumer, it can retry sending the notification.

# 7.4 Resources

### 7.4.1 Introduction

This clause defines all the resources and methods provided by the VNF fault management interface.

#### 7.4.1a Resource: API versions

The "API versions" resources as defined in clause 9.3.3 of ETSI GS NFV-SOL 013 [6] are part of the VNF fault management interface.

#### 7.4.2 Resource: Alarms

### 7.4.2.1 Description

This resource represents a list of alarms related to VNF instances.

#### 7.4.2.2 Resource definition

The resource URI is:

#### {apiRoot}/vnffm/v1/alarms

This resource shall support the resource URI variables defined in table 7.4.2.2-1.

Table 7.4.2.2-1: Resource URI variables for this resource

Name	Definition
apiRoot	See clause 4.1 of ETSI GS NFV-SOL 013 [6]

#### 7.4.2.3 Resource methods

#### 7.4.2.3.1 POST

Not supported.

### 7.4.2.3.2 GET

The client can use this method to retrieve information about the alarm list.

This method shall follow the provisions specified in tables 7.4.2.3.2-1 and 7.4.2.3.2-2 for URI query parameters, request and response data structures, and response codes.

Table 7.4.2.3.2-1: URI query parameters supported by the GET method on this resource

Name	Cardinality	Description
filter	01	Attribute-based filtering expression according to clause 5.2 of ETSI GS NFV-SOL 013 [6].  The VNFM shall support receiving this parameter as part of the URI query string. The EM may supply this parameter. The VNF may supply its instance Id as an attribute filter.  The following attribute names shall be supported in the filter expression: id, managedObjectId, vnfcInstanceIds, rootCauseFaultyResource.faultyResourceType, eventType, perceivedSeverity, probableCause. If the vnfcInstanceIds parameter is provided, exactly one value for the managedObjectId attribute shall be provided.
nextpage_opaq ue_marker	01	Marker to obtain the next page of a paged response. Shall be supported by the VNFM if the VNFM supports alternative 2 (paging) according to clause 5.4.2.1 of ETSI GS NFV-SOL 013 [6] for this resource.

NOTE: There are no attribute selectors defined for this resource as the Alarm attributes with cardinality 0..1 or 0..N are not structurally complex in nature.

Table 7.4.2.3.2-2: Details of the GET request/response on this resource

Request	Data type	Cardinality		Description
body	dy <sub>n/a</sub>			
	Data type	Cardinality	Response Codes	Description
Response	Alarm	0N	200 OK	Shall be returned when information about zero or more alarms was queried successfully. The response body shall contain in an array the representations of zero or more alarms as defined in clause 7.5.2.4. If the "filter" URI parameter was supplied in the request, the data in the response body shall have been transformed according to the rules specified in clause 5.2.2 of ETSI GS NFV-SOL 013 [6]. If the VNFM supports alternative 2 (paging) according to clause 5.4.2.1 of ETSI GS NFV-SOL 013 [6] for this resource, inclusion of the Link HTTP header in this response shall follow the provisions in clause 5.4.2.3 of ETSI GS NFV-SOL 013 [6].
body	ProblemDetails	1	400 Bad Request	Shall be returned upon the following error: Invalid attribute-based filtering expression.  The response body shall contain a ProblemDetails structure, in which the "detail" attribute should convey more information about the error.
	ProblemDetails	1	400 Bad Request	Shall be returned upon the following error: Response too big.
				If the VNFM supports alternative 1 (error) according to clause 5.4.2.1 of ETSI GS NFV-SOL 013 [6] for this resource, this error response shall follow the provisions in clause 5.4.2.2 of ETSI GS NFV-SOL 013 [6].
	ProblemDetails	See clause 6.4 of [6]	4xx/5xx	In addition to the response codes defined above, any common error response code as defined in clause 6.4 of ETSI GS NFV-SOL 013 [6] may be returned.

7.4.2.3.3 PUT

Not supported.

157

7.4.2.3.4 PATCH

Not supported.

7.4.2.3.5 DELETE

Not supported.

### 7.4.3 Resource: Individual alarm

### 7.4.3.1 Description

This resource represents an individual alarm.

#### 7.4.3.2 Resource definition

The resource URI is:

#### ${apiRoot}/vnffm/v1/alarms/{alarmId}$

This resource shall support the resource URI variables defined in table 7.4.3.2-1.

Table 7.4.3.2-1: Resource URI variables for this resource

Name		Definition
apiRoot		See clause 4.1 of ETSI GS NFV-SOL 013 [6].
alarmld		Identifier of the alarm. See note.
,	AlarmCleared	can be retrieved from the "id" attribute of the "alarm" attribute in the AlarmNotification or alNotification. It can also be retrieved from the "id" attribute of the applicable array element in the of the response to a GET request to the "Alarms" resource.

#### 7.4.3.3 Resource methods

#### 7.4.3.3.1 POST

Not supported.

#### 7.4.3.3.2 GET

The client can use this method to read an individual alarm.

This method shall follow the provisions specified in tables 7.4.3.3.2-1 and 7.4.3.3.2-2 for URI query parameters, request and response data structures, and response codes.

Table 7.4.3.3.2-1: URI query parameters supported by the GET method on this resource

Name	Cardinality	Description
none supported		

Table 7.4.3.3.2-2: Details of the GET request/response on this resource

Request	Data type	Cardinality		Description		
body	n/a					
	Data type	Cardinality	Response Codes	Description		
Response body	Alarm	1		Shall be returned when information about an individual alarm was read successfully. The response body shall contain a representation of the individual alarm.		
	ProblemDetails	See clause 6.4 of [6]		In addition to the response codes defined above, any common error response code as defined in clause 6.4 of ETSI GS NFV-SOL 013 [6] may be returned.		

7.4.3.3.3 PUT

Not supported.

7.4.3.3.4 PATCH

This method modifies an individual alarm resource.

This method shall follow the provisions specified in tables 7.4.3.3.4-1 and 7.4.3.3.4-2 for URI query parameters, request and response data structures, and response codes.

Table 7.4.3.3.4-1: URI query parameters supported by the PATCH method on this resource

Name	Cardinality	Description
none supported		

Table 7.4.3.3.4-2: Details of the PATCH request/response on this resource

	Data type	Cardinality		Description	
Request body	AlarmModifications	1	The parameter for the alarm modification, as defined in clause 7.5.2.9. The Content-Type header shall be set to "application/merge-patch+json" according to IETF RFC 7396 [3].		
	Data type	Cardinality	Response Codes	Description	
	AlarmModifications	1	200 OK	Shall be returned when the request was accepted and completed. The response body shall contain attribute modifications for an "Individual alarm" resource (see clause 7.5.2.4).	
Response body	ProblemDetails	01	409 Conflict	Shall be returned upon the following error: The operation cannot be executed currently, due to a conflict with the state of the "Individual alarm" resource. Typically, this is due to the fact that the alarm is already in the state that is requested to be set (such as trying to acknowledge an already-acknowledged alarm). The response body shall contain a ProblemDetails structure, in which the "detail" attribute shall convey more information about the error.	
	ProblemDetails	01	412 Preconditi on failed	Shall be returned upon the following error: A precondition given in an HTTP request header is not fulfilled.  Typically, this is due to an ETag mismatch, indicating that the resource was modified by another entity.  The response body should contain a ProblemDetails structure, in which the "detail" attribute should convey more information about the error.	
	ProblemDetails	See clause 6.4 of [6]	4xx/5xx	In addition to the response codes defined above, any common error response code as defined in clause 6.4 of ETSI GS NFV-SOL 013 [6] may be returned.	

#### 7.4.3.3.5 DELETE

Not supported.

# 7.4.4 Resource: Escalate Perceived Severity task

### 7.4.4.1 Description

This task resource represents the "Escalate Perceived Severity" operation. The client can use this resource to escalate the perceived severity of an alarm with the VNFM. This operation does not directly modify the value of perceived severity attribute in the alarm information element within the VNFM. VNFM implementation (e.g. controlled by operator configuration) will determine how it should act upon receipt of the requested change in perceived severity. Some requests from the EM/VNF may be respected and applied directly by the VNFM, while others may be ignored by the VNFM.

#### 7.4.4.2 Resource definition

The resource URI is:

#### {apiRoot}/vnflcm/v1/alarms/{alarmId}/escalate

This resource shall support the resource URI variables defined in table 7.4.4.2-1.

Table 7.4.4.2-1: Resource URI variables for this resource

Name	Definition			
apiRoot	See clause 4.1 of ETSI GS NFV-SOL 013 [6].			
alarmId	Identifier of the alarm.			

#### 7.4.4.3 Resource Methods

#### 7.4.4.3.1 POST

The POST method enables the consumer to escalate the perceived severity of an alarm that is represented by an individual alarm resource.

This method shall follow the provisions specified in tables 7.4.4.3.1-1 and 7.4.4.3.1-2 for URI query parameters, request and response data structures, and response codes.

As the result of successfully executing this method, a new "Individual subscription" resource as defined in clause 7.4.5 shall have been created. This method shall not trigger any notification.

Table 7.4.4.3.1-1: URI query parameters supported by the POST method on this resource

Name	Cardinality	Description
none supported		

Table 7.4.4.3.1-2: Details of the POST request/response on this resource

Request	Data type	Cardinality		Description
body	PerceivedSeverityReque st	1	The propos clause 7.5.2	ed "escalated perceived severity" value, as defined in 2.7.
	Data type	Cardinality	Response Codes	Description
Response body	n/a	1	Content	Shall be returned when the VNFM has received the proposed "escalated perceived severity" value successfully. The response body shall be empty.
		See clause 6.4 of [6]		Any common error response code as defined in clause 6.4 of ETSI GS NFV-SOL 013 [6] may be returned.

7.4.4.3.2 GET

Not supported.

7.4.4.3.3 PUT

Not supported.

7.4.4.3.4 PATCH

Not supported.

7.4.4.3.5 DELETE

Not supported.

# 7.4.5 Resource: Subscriptions

#### 7.4.5.1 Description

This resource represents subscriptions. The client can use this resource to subscribe to notifications related to VNF alarms and to query its subscriptions.

#### 7.4.5.2 Resource definition

The resource URI is:

#### {apiRoot}/vnffm/v1/subscriptions

This resource shall support the resource URI variables defined in table 7.4.5.2-1.

Table 7.4.5.2-1: Resource URI variables for this resource

Name	Definition
apiRoot	See clause 4.2

#### 7.4.5.3 Resource methods

#### 7.4.5.3.1 POST

The POST method creates a new subscription.

This method shall follow the provisions specified in tables 7.4.5.3.1-1 and 7.4.5.3.1-2 for URI query parameters, request and response data structures, and response codes.

Creation of two subscription resources with the same callbackURI and the same filter can result in performance degradation and will provide duplicates of notifications to the EM or VNF, and might make sense only in very rare use cases. Consequently, the VNFM may either allow creating a subscription resource if another subscription resource with the same filter and callbackUri already exists (in which case it shall return the "201 Created" response code), or may decide to not create a duplicate subscription resource (in which case it shall return a "303 See Other" response code referencing the existing subscription resource with the same filter and callbackUri).

Table 7.4.5.3.1-1: URI query parameters supported by the POST method on this resource

Name	Cardinality	Remarks
none supported		

Table 7.4.5.3.1-2: Details of the POST request/response on this resource

Doguest	Data type	Cardinality		Description		
Request body	FmSubscriptionRequest	1		Details of the subscription to be created, as defined in clause 7.5.2.2.		
	Data type	Cardinality	Response Codes	Description		
	FmSubscription	1	201 Created	The subscription was created successfully. The response body shall contain a representation of the created subscription resource. The HTTP response shall include a "Location:" HTTP header that points to the created subscription resource.		
Response body	n/a		303 See Other	A subscription with the same callbackURI and the same filter already exists and the policy of the VNFM is to not create redundant subscriptions.  The HTTP response shall include a "Location" HTTP header that contains the resource URI of the existing subscription resource.  The response body shall be empty.		
	ProblemDetails	See clause 6.4 of [6]	4xx/5xx	In addition to the response codes defined above, any common error response code as defined in clause 6.4 of ETSI GS NFV-SOL 013 [6] may be returned.		

### 7.4.5.3.2 GET

The client can use this method to retrieve the list of active subscriptions for VNF alarms subscribed by the client. It can be used e.g. for resynchronization after error situations.

This method shall follow the provisions specified in tables 7.4.5.3.2-1 and 7.4.5.3.2-2 for URI query parameters, request and response data structures, and response codes.

Table 7.4.5.3.2-1: URI query parameters supported by the GET method on this resource

Name	Cardinality	Remarks
filter	01	Attribute-based filtering expression according to clause 5.2 of ETSI GS NFV-SOL 013 [6]. The VNFM shall support receiving this parameter as part of the URI query string. The EM may supply this parameter. The VNF may supply its instance Id as an attribute filter. All attribute names that appear in the FmSubscription and in data types referenced from it shall be supported by the VNFM in the filter expression.
nextpage_opaque_mar ker	01	Marker to obtain the next page of a paged response. Shall be supported by the VNFM if the VNFM supports alternative 2 (paging) according to clause 5.4.2.1 of ETSI GS NFV-SOL 013 [6] for this resource.

Table 7.4.5.3.2-2: Details of the GET request/response on this resource

Request	Data type	Cardinality		Description
body	n/a			
	Data type	Cardinality	Response Codes	Description
	FmSubscription	0N	200 OK	The list of subscriptions has been queried successfully. The response body shall contain the representations of all active subscriptions of the functional block that invokes the method.  If the "filter" URI parameter was supplied in the request, the data in the response body shall have been transformed according to the rules specified in clause 5.2.2 of ETSI GS NFV-SOL 013 [6]. If the VNFM supports alternative 2 (paging) according to clause 5.4.2.1 of ETSI GS NFV-SOL 013 [6] for this resource, inclusion of the Link HTTP header in this response shall follow the provisions in clause 5.4.2.3 of ETSI GS NFV-SOL 013 [6].
Response body	ProblemDetails	1	400 Bad Request	Shall be returned upon the following error: Invalid attribute-based filtering expression. The response body shall contain a ProblemDetails structure, in which the "detail" attribute should convey more information about the error.
	ProblemDetails	1	400 Bad Request	Shall be returned upon the following error: Response too big.
				If the VNFM supports alternative 1 (error) according to clause 5.4.2.1 of ETSI GS NFV-SOL 013 [6] for this resource, this error response shall follow the provisions in clause 5.4.2.2 of ETSI GS NFV-SOL 013 [6].
	ProblemDetails	See clause 6.4 of [6]	4xx/5xx	In addition to the response codes defined above, any common error response code as defined in clause 6.4 of ETSI GS NFV-SOL 013 [6] may be returned.

7.4.5.3.3 PUT

Not supported.

7.4.5.3.4 PATCH

Not supported.

7.4.5.3.5 DELETE

Not supported.

# 7.4.6 Resource: Individual subscription

# 7.4.6.1 Description

This resource represents an individual subscription for VNF alarms. The client can use this resource to read and to terminate a subscription to notifications related to VNF fault management.

#### 7.4.6.2 Resource definition

The resource URI is:

{apiRoot}/vnffm/v1/subscriptions/{subscriptionId}

This resource shall support the resource URI variables defined in table 7.4.6.2-1.

Table 7.4.6.2-1: Resource URI variables for this resource

Name	Definition
apiRoot See clause 4.1 of ETSI GS NFV-SOL 013 [6].	
subscriptionId	Identifier of this subscription. See note.
NOTE: This identifier can be retrieved from the resource referenced by the "Location" HTTP header in the resp to a POST request creating a new "Individual subscription" resource. It can also be retrieved from the "i attribute in the payload body of that response.	

7.4.6.3 Resource methods

7.4.6.3.1 POST

Not supported.

7.4.6.3.2 GET

The client can use this method for reading an individual subscription for VNF alarms subscribed by the client.

This method shall follow the provisions specified in tables 7.4.6.3.2-1 and 7.4.6.3.2-2 for URI query parameters, request and response data structures, and response codes.

Table 7.4.6.3.2-1: URI query parameters supported by the GET method on this resource

Name	Cardinality	Description
none supported		

Table 7.4.6.3.2-2: Details of the GET request/response on this resource

Request	Data type	Cardinality		Description		
body	n/a					
	Data type	Cardinality	Response Codes	Description		
Response body	FmSubscription	1		Shall be returned when information about an individual subscription has been read successfully.  The response body shall contain a representation of the "Individual subscription" resource.		
	ProblemDetails	See clause 6.4 of [6]		In addition to the response codes defined above, any common error response code as defined in clause 6.4 of ETSI GS NFV-SOL 013 [6] may be returned.		

7.4.6.3.3 PUT

Not supported.

7.4.6.3.4 PATCH

Not supported.

7.4.6.3.5 DELETE

This method terminates an individual subscription.

This method shall follow the provisions specified in tables 7.4.6.3.5-1 and 7.4.6.3.5-2 for URI query parameters, request and response data structures, and response codes.

As the result of successfully executing this method, the "Individual subscription" resource shall not exist any longer. This means that no notifications for that subscription shall be sent to the formerly-subscribed API consumer.

NOTE: Due to race conditions, some notifications might still be received by the formerly-subscribed API consumer for a certain time period after the deletion.

Table 7.4.6.3.5-1: URI query parameters supported by the DELETE method on this resource

Name	Cardinality	Description
none supported		

Table 7.4.6.3.5-2: Details of the DELETE request/response on this resource

Request Data type Cardinality		Description		
body	n/a			
	Data type	Cardinality	Response Codes	Description
Response body	n/a		204 No Content	Shall be returned when the "Individual subscription" resource has been deleted successfully. The response body shall be empty.
	ProblemDetails	See clause 6.4 of [6]		In addition to the response codes defined above, any common error response code as defined in clause 6.4 of ETSI GS NFV-SOL 013 [6] may be returned.

# 7.4.7 Resource: Notification endpoint

#### 7.4.7.1 Description

This resource represents a notification endpoint for VNF alarms. The API producer can use this resource to send notifications related to VNF alarms or about a rebuilt alarm list to a subscribed API consumer, which has provided the URI of this resource during the subscription process.

#### 7.4.7.2 Resource definition

The resource URI is provided by the client when creating the subscription.

This resource shall support the resource URI variables defined in table 7.4.7.2-1.

Table 7.4.7.2-1: Resource URI variables for this resource

Name	Definition
n/a	

### 7.4.7.3 Resource methods

#### 7.4.7.3.1 POST

The POST method notifies a VNF alarm or that the alarm list has been rebuilt. The API consumer shall have previously created an "Individual subscription" resource with a matching filter.

This method shall follow the provisions specified in tables 7.4.7.3.1-1 and 7.4.7.3.1-2 for URI query parameters, request and response data structures, and response codes.

Table 7.4.7.3.1-1: URI query parameters supported by the POST method on this resource

Name	Cardinality	Description
none supported		

Each notification request body shall include exactly one of the alternatives defined in table 7.4.7.3.1-2.

Table 7.4.7.3.1-2: Details of the POST request/response on this resource

	Data type	Cardinality		Description	
Poguest	AlarmNotification	1	Information	of a VNF alarm.	
Request body	AlarmClearedNotification	1	Information	nformation of the clearance of a VNF alarm.	
	AlarmListRebuiltNotificati on	1	Information	that the alarm list has been rebuilt by the VNFM.	
	Data type	Cardinality	Response Codes	Description	
Response	n/a		204 No Content	Shall be returned when the notification has been delivered successfully. The response body shall be empty.	
body	ProblemDetails	See clause 6.4 of [6]		In addition to the response codes defined above, any common error response code as defined in clause 6.4 of ETSI GS NFV-SOL 013 [6] may be returned. The VNFM shall not retry sending the notification if a 4xx/5xx error code other than 401 is received.	

#### 7.4.7.3.2 GET

The GET method allows the server to test the notification endpoint that is provided by the client, e.g. during subscription.

This method shall follow the provisions specified in tables 7.4.7.3.2-1 and 7.4.7.3.2-2 for URI query parameters, request and response data structures, and response codes.

Table 7.4.7.3.2-1: URI query parameters supported by the GET method on this resource

Name	Cardinality	Description
none supported		

Table 7.4.7.3.2-2: Details of the GET request/response on this resource

Request Data type Cardinality		Description		
body	n/a			
	Data type	Cardinality	Response Codes	Description
Response body	n/a			Shall be returned to indicate the notification endpoint has been tested successfully. The response body shall be empty.
	ProblemDetails	See clause 6.4 of [6]		In addition to the response codes defined above, any common error response code as defined in clause 6.4 of ETSI GS NFV-SOL 013 [6] may be returned.

#### 7.4.7.3.3 PUT

Not supported.

7.4.7.3.4 PATCH

Not supported.

7.4.7.3.5 DELETE

Not supported.

### 7.5 Data Model

### 7.5.1 Introduction

This clause defines the request and response data structures of the VNF fault management interface. If a request or response contains attributes not defined in the present document, a receiving functional block that does not understand these attributes shall not treat their presence as an error, and may choose to ignore them.

# 7.5.2 Resource and notification data types

#### 7.5.2.1 Introduction

This clause defines the data structures to be used in the resource representations and notifications for the VNF fault management interface.

### 7.5.2.2 Type: FmSubscriptionRequest

This type represents a subscription request related to notifications about VNF faults. It shall comply with the provisions defined in table 7.5.2.2-1.

Table 7.5.2.2-1: Definition of the FmSubscriptionRequest data type

Attribute name	Data type	Cardinality	Description
filter	FmNotificationsFilter	01	Filter settings for this subscription, to define the subset of all notifications this subscription relates to. A particular notification is sent to the subscriber if the filter matches, or if there is no filter.
callbackUri	Uri	1	The URI of the endpoint to send the notification to.
authentication	SubscriptionAuthenti cation	01	Authentication parameters to configure the use of Authorization when sending notifications corresponding to this subscription, as defined in clause 8.3.4 of ETSI GS NFV-SOL 013 [6].  This attribute shall only be present if the subscriber requires authorization of notifications.

# 7.5.2.3 Type: FmSubscription

This type represents a subscription related to notifications about VNF faults. It shall comply with the provisions defined in table 7.5.2.3-1.

Table 7.5.2.3-1: Definition of the FmSubscription data type

Attribute name	Data type	Cardinality	Description
id	Identifier	1	Identifier of this "Individual subscription" resource.
filter	FmNotificationsFilter	01	Filter settings for this subscription, to define the subset of all notifications this subscription relates to. A particular notification is sent to the subscriber if the filter matches, or if there is no filter.
callbackUri	Uri	1	The URI of the endpoint to send the notification to.
_links	Structure (inlined)	1	Links for this resource.
>self	Link	1	URI of this resource.

# 7.5.2.4 Type: Alarm

The alarm data type encapsulates information about an alarm. It shall comply with the provisions defined in table 7.5.2.4-1.

Table 7.5.2.4-1: Definition of the Alarm data type

Attribute name	Data type	Cardinality	Description
id	Identifier	1	Identifier of this Alarm information element.
managedObjectId	Identifier	1	Identifier of the affected VNF instance.
vnfclnstancelds	IdentifierInVnf	1N	Identifiers of the affected VNFC instances.
rootCauseFaultyResource	FaultyResourceInfo	1	The virtualised resources that are causing the VNF fault.
alarmRaisedTime	DateTime	1	Time stamp indicating when the alarm is raised by the managed object.
alarmChangedTime	DateTime	01	Time stamp indicating when the alarm was last changed. It shall be present if the alarm has been updated.
alarmClearedTime	DateTime	01	Time stamp indicating when the alarm was cleared. It shall be present if the alarm has been cleared.
ackState	Enum (inlined)	1	Acknowledgement state of the alarm. Permitted values: UNACKNOWLEDGED ACKNOWLEDGED.
perceivedSeverity	PerceivedSeverityTy pe	1	Perceived severity of the managed object failure.
eventTime	DateTime	1	Time stamp indicating when the fault was observed.
eventType	EventType	1	Type of event.
faultType	String	01	Additional information to clarify the type of the fault.
probableCause	String	1	Information about the probable cause of the fault.
isRootCause	Boolean	1	Attribute indicating if this fault is the root for other correlated alarms. If TRUE, then the alarms listed in the attribute CorrelatedAlarmId are caused by this fault.
correlatedAlarmIds	Identifier	0N	List of identifiers of other alarms correlated to this fault.
faultDetails	String	0N	Provides additional information about the fault.
_links	Structure (inlined)	1	Links for this resource.
>self	Link	1	URI of this resource.
>objectInstance	Link	01	Link to the resource representing the VNF instance to which the notified alarm is correlated. Shall be present if the VNF instance information is accessible as a resource.

### 7.5.2.5 Type: AlarmNotification

This type represents an alarm notification about VNF faults. It shall comply with the provisions defined in table 7.5.2.5-1.

The notification shall be triggered by the VNFM when:

- An alarm has been created
- An alarm has been updated, e.g. if the severity of the alarm has changed

Table 7.5.2.5-1: Definition of the AlarmNotification data type

Attribute name	Data type	Cardinality	Description
id	Identifier	1	Identifier of this notification. If a notification is sent multiple times due to multiple subscriptions, the "id" attribute of all these notifications shall have the same value.
notificationType	String	1	Discriminator for the different notification types.  Shall be set to "AlarmNotification" for this notification type.
subscriptionId	Identifier	1	Identifier of the subscription that this notification relates to.
timeStamp	DateTime	1	Date-time of the generation of the notification.
alarm	Alarm	1	Information about an alarm including AlarmId, affected VNF identifier, and FaultDetails.
_links	Structure (inlined)	1	Links to resources related to this notification.
>subscription	Link	1	Link to the related subscription.

### 7.5.2.6 Type: AlarmClearedNotification

This type represents an alarm cleared notification about VNF faults. It shall comply with the provisions defined in table 7.5.2.6-1.

The notification shall be triggered by the VNFM when an alarm has been cleared.

Table 7.5.2.6-1: Definition of the AlarmClearedNotification data type

Attribute name	Data type	Cardinality	Description
id	Identifier	1	Identifier of this notification. If a notification is sent multiple times due to multiple subscriptions, the "id" attribute of all these notifications shall have the same value.
notificationType	String	1	Discriminator for the different notification types. Shall be set to "AlarmClearedNotification" for this notification type.
subscriptionId	Identifier	1	Identifier of the subscription that this notification relates to.
timeStamp	DateTime	1	Date-time of the generation of the notification.
alarmId	Identifier	1	Alarm identifier.
alarmClearedTime	DateTime	1	The time stamp indicating when the alarm was cleared.
_links	Structure (inlined)	1	Links to resources related to this notification.
>subscription	Link	1	Link to the related subscription.
>alarm	Link	1	Link to the resource that represents the related alarm.

# 7.5.2.7 Type: PerceivedSeverityRequest

This type represents the escalated value of the perceived severity for an alarm. It shall comply with the provisions defined in table 7.5.2.7-1.

Table 7.5.2.7-1: Definition of the PerceivedSeverityRequest data type

Attribute name	Data type	Cardinality	Description
proposedPerceivedS	PerceivedSeverityType	1	Indicates the proposed escalated perceived severity for
everity			an alarm.

### 7.5.2.8 Type: AlarmListRebuiltNotification

This type represents a notification that the alarm list has been rebuilt, e.g. if the VNFM detects its storage holding the alarm list is corrupted. It shall comply with the provisions defined in table 7.5.2.8-1.

The notification shall be triggered by the VNFM when the alarm list has been rebuilt.

Table 7.5.2.8-1: Definition of the AlarmListRebuiltNotification data type

Attribute name	Data type	Cardinality	Description
id	Identifier	1	Identifier of this notification. If a notification is sent multiple times due to multiple subscriptions, the "id" attribute of all these notifications shall have the same value.
notificationType	String	1	Discriminator for the different notification types.  Shall be set to "AlarmListRebuiltNotification" for this notification type.
subscriptionId	Identifier	1	Identifier of the subscription that this notification relates to.
timeStamp	DateTime	1	Date-time of the generation of the notification.
_links	Structure (inlined)	1	Links to resources related to this notification.
>subscription	Link	1	Link to the related subscription.
>alarms	Link	1	Link to the alarm list, i.e. the Alarms resource.

### 7.5.2.9 Type: AlarmModifications

This type represents attribute modifications for an "Individual alarm" resource, i.e. modifications to a resource representation based on the "Alarm" data type. The attributes of "Alarm" that can be modified according to the provisions in clause 7.5.2.4 are included in the "AlarmModifications" data type.

The "AlarmModifications" data type shall comply with the provisions defined in table 7.5.2.9-1.

Table 7.5.2.9-1: Definition of the AlarmModifications data type

Attribute name	Data type	Cardinality	Description
ackState	Enum (inlined)	1	New value of the "ackState" attribute in "Alarm".  Permitted values:  - ACKNOWLEDGED.

# 7.5.3 Referenced structured data types

#### 7.5.3.1 Introduction

This clause defines data structures that can be referenced from data structures defined in the previous clauses, but can neither be resource representations nor bound to any subscribe/notify mechanism.

### 7.5.3.2 Type: FmNotificationsFilter

This type represents a subscription filter related to notifications about VNF faults. It shall comply with the provisions defined in table 7.5.3.2-1.

At a particular nesting level in the filter structure, the following applies: All attributes shall match in order for the filter to match (logical "and" between different filter attributes). If an attribute is an array, the attribute shall match if at least one of the values in the array matches (logical "or" between the values of one filter attribute).

Table 7.5.3.2-1: Definition of the FmNotificationsFilter data type

Attribute name	Data type	Cardinality	Description	
vnfInstanceSubscriptionFilt	VnfInstanceSubscriptio	01	Filter criteria to select VNF instances about	
er	nFilter		which to notify.	
notificationTypes	Enum (inlined)	0N	Match particular notification types.	
			Permitted values:	
			AlarmNotification	
			AlarmClearedNotification	
			AlarmListRebuiltNotification	
			See note.	
faultyResourceTypes	FaultyResourceType	0N	Match VNF alarms with a faulty resource type	
			listed in this attribute.	
perceivedSeverities	PerceivedSeverityType	0N	Match VNF alarms with a perceived severity	
			listed in this attribute.	
eventTypes	EventType	0N	Match VNF alarms with an event type listed in	
			this attribute.	
probableCauses	String	0N	Match VNF alarms with a probable cause listed	
			in this attribute.	
NOTE: The permitted values of the "notificationTypes" attribute are spelled exactly as the names of the notification types to facilitate automated code generation systems				

types to facilitate automated code generation systems

#### 7.5.3.3 Type: FaultyResourceInfo

This type represents the faulty virtual resources that have a negative impact on a VNF. It shall comply with the provisions defined in table 7.5.3.3-1.

Table 7.5.3.3-1: Definition of the FaultyResourceInfo data type

Attribute name	Data type	Cardinality	Description
faultyResource	ResourceHandle	1	Information that identifies the faulty resource instance
			and its managing entity.
faultyResourceType	FaultyResourceType	1	Type of the faulty resource.

#### 7.5.4 Referenced simple data types and enumerations

#### 7.5.4.1 Introduction

This clause defines simple data types and enumerations that can be referenced from data structures defined in the previous clauses.

#### 7.5.4.2 Simple data types

No particular simple data types are defined for this interface, in addition to those defined in clause 4.4.

#### 7.5.4.3 Enumeration: PerceivedSeverityType

The enumeration PerceivedSeverityType shall comply with the provisions defined in table 7.5.4.3-1. It indicates the relative level of urgency for operator attention.

Table 7.5.4.3-1: Enumeration PerceivedSeverityType

Enumeration value	Description
CRITICAL	The Critical severity level indicates that a service affecting condition has occurred and an immediate corrective action is required. Such a severity can be reported, for example, when a managed object becomes totally out of service and its capability needs to be restored (Recommendation ITU-T X.733 [4]).
MAJOR	The Major severity level indicates that a service affecting condition has developed and an urgent corrective action is required. Such a severity can be reported, for example, when there is a severe degradation in the capability of the managed object and its full capability needs to be restored (Recommendation ITU-T X.733 [4]).
MINOR	The Minor severity level indicates the existence of a non-service affecting fault condition and that corrective action should be taken in order to prevent a more serious (for example, service affecting) fault. Such a severity can be reported, for example, when the detected alarm condition is not currently degrading the capacity of the managed object (Recommendation ITU-T X.733 [4]).
WARNING	The Warning severity level indicates the detection of a potential or impending service affecting fault, before any significant effects have been felt. Action should be taken to further diagnose (if necessary) and correct the problem in order to prevent it from becoming a more serious service affecting fault (Recommendation ITU-T X.733 [4]).
INDETERMINATE	The Indeterminate severity level indicates that the severity level cannot be determined (Recommendation ITU-T X.733 [4]).
CLEARED	The Cleared severity level indicates the clearing of one or more previously reported alarms. This alarm clears all alarms for this managed object that have the same Alarm type, Probable cause and Specific problems (if given) (Recommendation ITU-T X.733 [4]).

# 7.5.4.4 Enumeration: EventType

The enumeration EventType represents those types of events that trigger an alarm. It shall comply with the provisions defined in table 7.5.4.4-1.

Table 7.5.4.4-1: Enumeration EventType

Enumeration value	Description
COMMUNICATIONS_ALARM	An alarm of this type is associated with the procedure and/or process required conveying information from one point to another (Recommendation ITU-T X.733 [4]).
PROCESSING_ERROR_ALARM	An alarm of this type is associated with a software or processing fault (Recommendation ITU-T X.733 [4]).
ENVIRONMENTAL_ALARM	An alarm of this type is associated with a condition related to an enclosure in which the equipment resides (Recommendation ITU-T X.733 [4]).
QOS_ALARM	An alarm of this type is associated with degradation in the quality of a service (Recommendation ITU-T X.733 [4]).
EQUIPMENT_ALARM	An alarm of this type is associated with an equipment fault (Recommendation ITU-T X.733 [4]).

# 7.5.4.5 Enumeration: FaultyResourceType

The enumeration FaultyResourceType represents those types of faulty resource. It shall comply with the provisions defined in table 7.5.4.5-1.

Table 7.5.4.5-1: Enumeration FaultyResourceType

Enumeration value	Description
COMPUTE	Virtual compute resource
STORAGE	Virtual storage resource
NETWORK	Virtual network resource

# 8 VNF Indicator interface

# 8.1 Description

This interface allows the EM/VNF to provide information on value changes of VNF related indicators. VNF related indicators are declared in the VNFD, and API version information retrieval.

The operations provided through this interface are:

- Get Indicator Value
- Subscribe
- Query Subscription Information
- Terminate Subscription
- Notify

### 8.1a API version

For the VNF indicator interface as specified in the present document, the MAJOR version field shall be 1 and the MINOR version field shall be 2 (see clause 9.1 of ETSI GS NFV-SOL 013 [6] for a definition of the version fields). Consequently, the {apiMajorVersion} URI variable shall be set to "v1".

NOTE 1: The MINOR version 0 corresponds to the version of the API specified in version 2.3.1 of the present document [i.5], the MINOR version 1 corresponds to the version of the API specified in version 2.4.1 of the present document [i.6], and the MINOR version 2 corresponds to the version of the API specified in versions 2.5.1 [i.7] and 2.6.1 of the present document.

NOTE 2: In version 2.6.1 of the present document, there were no changes to the clauses defining the VNF indicator management interface that are visible at interface level compared to version 2.5.1 [i.7]; hence, the MAJOR/MINOR/PATCH version fields are kept the same.

# 8.2 Resource structure and methods

All resource URIs of the API shall use the base URI specification defined in clause 4.2. The string "vnfind" shall be used to represent {apiName}. All resource URIs in the clauses below are defined relative to the above base URI.

Figure 8.2-1 shows the overall resource URI structure defined for the VNF Indicator interface exposed by the EM.

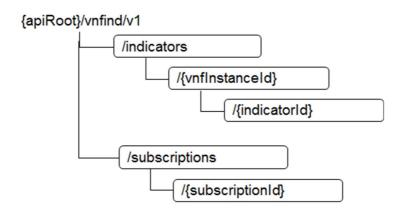


Figure 8.2-1: Resource URI structure of the VNF Indicator Interface exposed by the EM

Figure 8.2-2 shows the overall resource URI structure defined for the VNF Indicator interface exposed by the VNF.

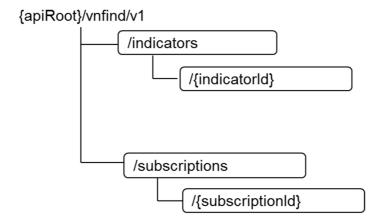


Figure 8.2-2: Resource URI structure of the VNF Indicator Interface exposed by the VNF

Table 8.2-1 lists the individual resources defined, and the applicable HTTP methods.

The EM shall support responding to requests for all HTTP methods on the resources in table 8.2-1 that are marked as "M" (mandatory) or "M1" (mandatory for EM) in the "Cat" column.

The VNF shall support responding to requests for all HTTP methods on the resources in table 8.2-1 that are marked as "M" (mandatory) or "M2" (mandatory for VNF) in the "Cat" column.

The EM and VNF shall also support the "API versions" resources as specified in clause 9.3.2 of ETSI GS NFV-SOL 013 [6].

Table 8.2-1: Resources and methods overview of the VNF Indicator interface

Resource name	Resource URI	HTTP Method	CAT	Meaning
VNF indicators	/indicators	GET	М	Query multiple VNF indicators. See note 1
VNF indicators related to a VNF instance	/indicators/{vnflnstanceld}	GET	M1	Query multiple VNF indicators related to one VNF instance
Individual VNF indicator	/indicators/{vnflnstanceld}/{indicatorId}	GET	M1	Read an individual VNF indicator
Individual VNF indicator	/indicators/{indicatorId}	GET	M2	Read an individual VNF indicator
Subscriptions	/subscriptions	POST		Subscribe to VNF indicator change notifications
		GET	M	Query multiple subscriptions
Individual subscription	/subscriptions/{subscriptionId}	GET	М	Read an individual subscription
		DELETE	М	Terminate a subscription
Notification endpoint	(client-provided)	POST	(*)	Notify about VNF indicator change.
				(*) See note 2.
		GET	(*)	Test the notification endpoint. (*) See note 2.

NOTE 1: This resource allows to query all VNF indicators that are known to the VNFM.

NOTE 2: The EM and VNF shall support invoking the HTTP methods defined for the "Individual Notification endpoint" resource exposed by the VNFM. If the VNFM supports invoking the POST method on the "Individual Subscription" resource towards the EM or VNF, it shall also support responding to the HTTP requests defined for the "Individual Notification endpoint" resource.

# 8.3 Sequence diagrams (informative)

# 8.3.1 Flow of guerying VNF indicators

This clause describes a sequence for querying VNF indicators.

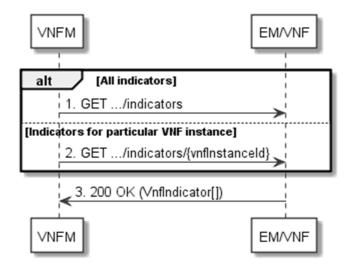


Figure 8.3.1-1: Flow of querying VNF indicators

VNF indicator query, as illustrated in figure 8.3.1-1, consists of the following steps:

- 1) If the VNFM intends to query all VNF indicators, it sends a GET request to the "VNF indicators" resource exposed by the EM or the VNF.
- 2) If the VNFM intends to query the VNF indicators of a particular VNF instance, it sends a GET request to the "VNF indicators related to a VNF instance" resource exposed by the EM.
- 3) The EM/VNF returns a "200 OK" response to the VNFM, and includes zero or more data structures of type "VnfIndicator" in the payload body.

**Error handling:** In case of failure, appropriate error information is provided in the response.

# 8.3.2 Flow of reading a VNF indicator

This clause describes a sequence for reading a VNF indicator, i.e. for getting the indicator value.

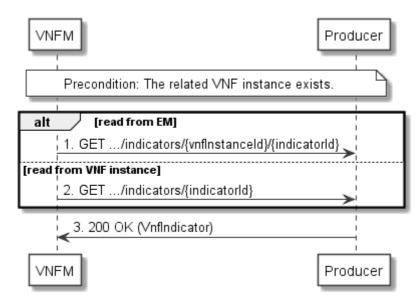


Figure 8.3.2-1: Flow of reading a VNF indicator

**Precondition:** The related VNF instance exists.

Reading a VNF indicator, as illustrated in figure 8.3.2-1, consists of the following steps:

- 1) If the VNFM wants to retrieve from the EM, an indicator value for a particular VNF instance, it sends a GET request to the "Individual VNF indicator" resource that is to be read in the EM. The URI contains the VNF instance identifier.
- 2) If the VNFM wants to retrieve an indicator value directly from a particular VNF instance, it sends a GET request to the corresponding "Individual VNF indicator" resource exposed by this VNF. The URI does not contain the VNF instance identifier.
- 3) The EM/VNF returns a "200 OK" response to the VNFM, and includes a data structure of type "VnfIndicator" in the payload body.

**Error handling:** In case of failure, appropriate error information is provided in the response.

## 8.3.3 Flow of managing subscriptions

This clause describes the procedure for creating, querying/reading and terminating subscriptions to notifications related to VNF indicator value changes.

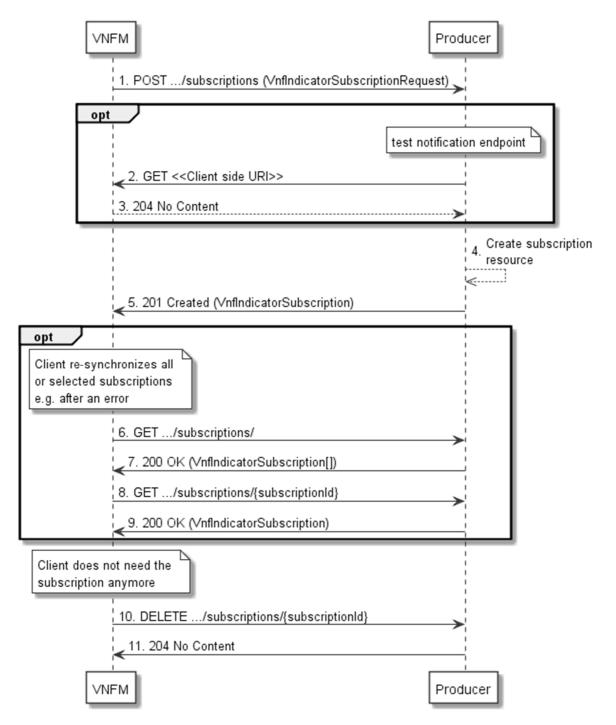


Figure 8.3.3-1: Flow of managing subscriptions

The procedure consists of the following steps as illustrated in figure 8.3.3-1:

- 1) The VNFM sends a POST request to the "Subscriptions" resource including in the payload body a data structure of type "VnfIndicatorSubscriptionRequest". That data structure contains filtering criteria and a client side URI to which the VNFM will subsequently send notifications about events that match the filter.
- 2) Optionally, to test the notification endpoint that has been registered by the VNFM as part of the subscription, the Producer sends a GET request to the notification endpoint URI.
- 3) In that case, the Producer returns a "204 No Content" response to indicate success.
- 4) The Producer creates a new subscription to notifications related to VNF indicator value changes, and a resource that represents this subscription.

- 5) The Producer returns a 201 Created response containing a data structure of type "VnfIndicatorSubscription" representing the "Individual subscription" resource just created by the Producer, and provides the URI of the newly-created resource in the "Location:" HTTP header.
- 6) If desired, e.g. to recover from an error situation, the VNFM may query information about its subscriptions by sending a GET request to the resource representing the subscriptions.
- 7) In that case, the Producer returns a "200 OK" response that contains the list of representations of all existing subscriptions that were created by the VNFM.
- 8) If desired, e.g. to recover from an error situation, the VNFM may read information about a particular subscription by sending a GET request to the resource representing that individual subscription.
- 9) In that case, the Producer returns a "200 OK" response that contains a representation of that individual subscription.
- 10) If the VNFM does not need the subscription anymore, it terminates the subscription by sending a DELETE request to the resource that represents the individual subscription to remove.
- 11) The VNFM acknowledges the successful termination of the subscription by returning a "204 No Content" response.

**Error handling:** The Producer rejects a subscription if the subscription information is not valid: endpoint cannot be reached, subscription information is malformed, etc.

## 8.3.4 Flow of sending notifications

This clause describes the procedure for sending notifications.

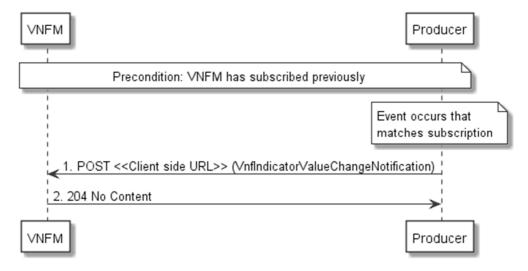


Figure 8.3.4-1: Flow of sending notifications

The procedure consists of the following steps as illustrated in figure 8.3.4-1:

**Precondition:** The VNFM has subscribed previously to notifications related to VNF indicator value changes.

- 1) If an event occurs that matches the filtering criteria which are part of the subscription, the Producer generates an VnfIndicatorValueChangeNotification that includes information about the event, and sends it in the body of a POST request to the client side URI which the VNFM has registered as part of the subscription request.
- 2) The VNFM acknowledges the successful delivery of the notification by returning a "204 No Content" response.

**Error handling:** If the VNFM does not receive the "204 No Content" response from the Producer, it can retry sending the notification.

### 8.4 Resources

### 8.4.1 Introduction

This clause defines all the resources and methods provided by the VNF Indicator interface.

#### 8.4.1a Resource: API versions

The "API versions" resources as defined in clause 9.3.3 of ETSI GS NFV-SOL 013 [6] are part of the VNF indicator interface.

### 8.4.2 Resource: VNF indicators

### 8.4.2.1 Description

This resource represents VNF indicators. The client can use this resource to query multiple VNF indicators.

#### 8.4.2.2 Resource definition

The resource URI is:

#### {apiRoot}/vnfind/v1/indicators

This resource shall support the resource URI variables defined in table 8.4.2.2-1.

Table 8.4.2.2-1: Resource URI variables for this resource

Name	Definition
apiRoot	See clause 4.1 of ETSI GS NFV-SOL 013 [6]

### 8.4.2.3 Resource methods

#### 8.4.2.3.1 POST

Not supported.

#### 8.4.2.3.2 GET

The GET method queries multiple VNF indicators.

This method shall follow the provisions specified in tables 8.4.2.3.2-1 and 8.4.2.3.2-2 for URI query parameters, request and response data structures, and response codes.

Table 8.4.2.3.2-1: URI query parameters supported by the GET method on this resource

Name	Cardinality	Description
filter	01	Attribute-based filtering expression according to clause 5.2 of ETSI GS NFV-SOL 013 [6]. The EM/VNF shall support receiving this parameter as part of the URI query string. The VNFM may supply this parameter. All attribute names that appear in the VnfIndicator data type and in data types referenced from it shall be supported by the VNFM in the filter expression. If receiving, this parameter is not supported a 400 Bad Request response shall be returned (See table 8.4.2.3.2-2).
nextpage_opaque _marker	01	Marker to obtain the next page of a paged response. Shall be supported by the EM/VNF if the EM/VNF supports alternative 2 (paging) according to clause 5.4.2.1 of ETSI GS NFV-SOL 013 [6] for this resource.

Table 8.4.2.3.2-2: Details of the GET request/response on this resource

Request	Data type	Cardinality	Description		
body	n/a				
	Data type	Cardinality	Response Codes	Description	
Response body	VnfIndicator	0N	200 OK	Shall be returned when information about zero or more VNF indicators was queried successfully. The response body shall contain in an array the representations of all VNF indicators that match the attribute-based filtering parameters, i.e. zero or more representations of VNF indicators as defined in clause 8.5.2.2. If the "filter" URI parameter was supplied in the request, the data in the response body shall have been transformed according to the rules specified in clause 5.2.2 of ETSI GS NFV-SOL 013 [6]. If the EM/VNF supports alternative 2 (paging) according to clause 5.4.2.1 of ETSI GS NFV-SOL 013 [6] for this resource, inclusion of the Link HTTP header in this response shall follow the provisions in clause 5.4.2.3 of ETSI GS NFV-SOL 013 [6].	
	ProblemDetails	1	400 Bad Request	Shall be returned upon the following error: Invalid attribute-based filtering expression or "filter" URI query parameter not supported.  The response body shall contain a ProblemDetails structure, in which the "detail" attribute should convey more information about the error.	
	ProblemDetails	1	400 Bad Request	Shall be returned upon the following error: Response too big.  If the EM/VNF supports alternative 1 (error) according to clause 5.4.2.1 of ETSI GS NFV-SOL 013 [6] for this resource, this error response shall follow the provisions in clause 5.4.2.2 of ETSI GS NFV-SOL 013 [6].	
	ProblemDetails	See clause 6.4 of [6]	4xx/5xx	In addition to the response codes defined above, any common error response code as defined in clause 6.4 of ETSI GS NFV-SOL 013 [6] may be returned.	

8.4.2.3.3 PUT

Not supported.

8.4.2.3.4 PATCH

Not supported.

8.4.2.3.5 DELETE

Not supported.

#### 8.4.3 Resource: VNF indicators related to a VNF instance

#### 8.4.3.1 Description

This resource represents VNF indicators related to a VNF instance. The client can use this resource to query multiple VNF indicators that are related to a particular VNF instance.

#### 8.4.3.2 Resource definition

The resource URI is:

#### {apiRoot}/vnfind/v1/indicators/{vnfInstanceId}

This resource shall support the resource URI variables defined in table 8.4.3.2-1.

Table 8.4.3.2-1: Resource URI variables for this resource

Name	Definition	
apiRoot	See clause 4.1 of ETSI GS NFV-SOL 013 [6].	
vnfInstanceId Identifier of the VNF instance to which the VNF indicator applies. See note.		
to a POST r	er can be retrieved from the resource referenced by the "Location" HTTP header in the response equest creating a new "Individual VNF instance" resource. It can also be retrieved from the "id" ne payload body of that response.	

#### 8.4.3.3 Resource methods

8.4.3.3.1 POST

Not supported.

#### 8.4.3.3.2 GET

The GET method queries multiple VNF indicators related to a VNF instance.

This method shall follow the provisions specified in tables 8.4.3.3.2-1 and 8.4.3.3.2-2 for URI query parameters, request and response data structures, and response codes.

Table 8.4.3.3.2-1: URI query parameters supported by the GET method on this resource

Name	Cardinality	Description
(filter)		Attribute-based filtering parameters according to clause 5.2 of ETSI GS NFV-SOL 013 [6]. The EM/VNF shall support receiving filtering parameters as part of the URI query string. The VNFM may supply filtering parameters. All attribute names that appear in the VnfIndicator data type and in data types referenced from it shall be supported in attribute-based filtering parameters.
nextpage_opaque _marker		Marker to obtain the next page of a paged response. Shall be supported by the EM/VNF if the EM/VNF supports alternative 2 (paging) according to clause 5.4.2.1 of ETSI GS NFV-SOL 013 [6] for this resource.

Table 8.4.3.3.2-2: Details of the GET request/response on this resource

Request	Data type	Cardinality		Description
body	n/a			
	Data type	Cardinality	Response Codes	Description
Response body	VnfIndicator	ON	200 OK	Shall be returned when information about zero or more VNF indicators was queried successfully. The response body shall contain in an array the representations of all VNF indicators that are related to the particular VNF instance and that match the attribute filter, i.e. zero or more representations of VNF indicators as defined in clause 8.5.2.2. If the "filter" URI parameter was supplied in the request, the data in the response body shall have been transformed according to the rules specified in clause 5.2.2 of ETSI GS NFV-SOL 013 [6]. If the EM/VMF supports alternative 2 (paging) according to clause 5.4.2.1 of ETSI GS NFV-SOL 013 [6] for this resource, inclusion of the Link HTTP header in this response shall follow the provisions in clause 5.4.2.3 of ETSI GS NFV-SOL 013 [6].
	ProblemDetails	1	400 Bad Request	Shall be returned upon the following error: Invalid attribute-based filtering parameters.  The response body shall contain a ProblemDetails structure, in which the "detail" attribute should convey more information about the error.
	ProblemDetails	1	400 Bad Request	Shall be returned upon the following error: Response too big.  If the EM/VNF supports alternative 1 (error) according to clause 5.4.2.1 of ETSI GS NFV-SOL 013 [6] for this resource, this error response shall follow the provisions in clause 5.4.2.2 of ETSI GS NFV-SOL 013 [6].
	ProblemDetails	See clause 6.4 of [6]	4xx/5xx	In addition to the response codes defined above, any common error response code as defined in clause 6.4 of ETSI GS NFV-SOL 013 [6] may be returned.

8.4.3.3.3 PUT

Not supported.

8.4.3.3.4 PATCH

Not supported.

8.4.3.3.5 DELETE

Not supported.

#### 8.4.4 Resource: Individual VNF indicator

#### 8.4.4.1 Description

This resource represents an individual VNF indicator. The client can use this resource to read an individual VNF indicator.

#### 8.4.4.2 Resource definition

When the resource is exposed by the EM, the resource URI is:

#### {apiRoot}/vnfind/v1/indicators/{vnflnstanceld}/{indicatorId}

This resource shall support the resource URI variables defined in table 8.4.4.2-1.

Table 8.4.4.2-1: Resource URI variables for this resource when exposed by the EM

Name	Definition
apiRoot	See clause 4.1 of ETSI GS NFV-SOL 013 [6].
vnflnstanceld	Identifier of the VNF instance to which the VNF indicator applies. See note 1.
indicatorId	Identifier of the VNF indicator. See note 2.
to a POST re attribute in th NOTE 2: This identifie	r can be retrieved from the resource referenced by the "Location" HTTP header in the response equest creating a new "Individual VNF instance" resource. It can also be retrieved from the "id" ne payload body of that response.  r can be retrieved from the resource referenced by the payload body in the response to a POST ting a new "Individual VNF instance" resource.

When the resource is exposed by the VNF instance, the resource URI is:

#### {apiRoot}/vnfind/v1/indicators/{indicatorId}

This resource shall support the resource URI variables defined in table 8.4.4.2-2.

Table 8.4.4.2-2: Resource URI variables for this resource when exposed by a VNF instance

Name	Definition				
apiRoot	See clause 4.1 of ETSI GS NFV-SOL 013 [6].				
indicatorId	Identifier of the VNF indicator.				

#### 8.4.4.3 Resource methods

8.4.4.3.1 POST

Not supported.

8.4.4.3.2 GET

The GET method reads a VNF indicator.

This method shall follow the provisions specified in tables 8.4.4.3.2-1 and 8.4.4.3.2-2 for URI query parameters, request and response data structures, and response codes.

Table 8.4.4.3.2-1: URI query parameters supported by the GET method on this resource

Name	Cardinality	Description
none supported		

Table 8.4.4.3.2-2: Details of the GET request/response on this resource

Request	Data type	Cardinality		Description		
body	n/a					
	Data type	Cardinality	Response Codes	Description		
Response body	VnfIndicator	1	200 OK	Shall be returned when the VNF indicator has been read successfully. The response body shall contain the representation of the VNF indicator.		
	ProblemDetails	See clause 6.4 of [6]	4xx/5xx	In addition to the response codes defined above, any common error response code as defined in clause 6.4 of ETSI GS NFV-SOL 013 [6] may be returned.		

8.4.4.3.3 PUT

Not supported.

8.4.4.3.4 PATCH

Not supported.

8.4.4.3.5 DELETE

Not supported.

## 8.4.5 Resource: Subscriptions

#### 8.4.5.1 Description

This resource represents subscriptions. The client can use this resource to subscribe to notifications related to VNF indicator value changes, and to query its subscriptions.

#### 8.4.5.2 Resource definition

The resource URI is:

#### {apiRoot}/vnfind/v1/subscriptions

This resource shall support the resource URI variables defined in table 8.4.5.2-1.

Table 8.4.5.2-1: Resource URI variables for this resource

Name	Definition
apiRoot	See clause 4.1 of ETSI GS NFV-SOL 013 [6]

#### 8.4.5.3 Resource methods

#### 8.4.5.3.1 POST

The POST method creates a new subscription.

As the result of successfully executing this method, a new "Individual subscription" resource as defined in clause 8.4.6 shall have been created. This method shall not trigger any notification.

This method shall follow the provisions specified in tables 8.4.5.3.1-1 and 8.4.5.3.1-2 for URI query parameters, request and response data structures, and response codes.

Creation of two "Individual subscription" resources with the same callbackURI and the same filter can result in performance degradation and will provide duplicates of notifications to the VNFM, and might make sense only in very rare use cases. Consequently, the VNFM may either allow creating a new "Individual subscription" resource if another "Individual subscription" resource with the same filter and callbackUri already exists (in which case it shall return the "201 Created" response code), or may decide to not create a duplicate "Individual subscription" resource (in which case it shall return a "303 See Other" response code referencing the existing "Individual subscription" resource with the same filter and callbackUri).

Table 8.4.5.3.1-1: URI query parameters supported by the POST method on this resource

Name	Cardinality	Description
none supported		

Table 8.4.5.3.1-2: Details of the POST request/response on this resource

Poguest	Data type	Cardinality	Description		
body	Request VnfIndicatorSubscription 1 Details of Request		Details of th	s of the subscription to be created.	
	Data type	Cardinality	Response Codes	Description	
	VnfIndicatorSubscription	1	201 Created	Shall be returned when the subscription has been created successfully. The response body shall contain a representation of the created "Individual subscription" resource. The HTTP response shall include a "Location" HTTP header that points to the created resource.	
Response body	n/a		303 See Other	Shall be returned when a subscription with the same callbackURI and the same filter already exists and the policy of the VNFM is to not create redundant subscriptions.  The HTTP response shall include a "Location" HTTP header that contains the resource URI of the existing "Individual subscription" resource.  The response body shall be empty.	
	ProblemDetails	See clause 6.4 of [6]	4xx/5xx	In addition to the response codes defined above, any common error response code as defined in clause 6.4 of ETSI GS NFV-SOL 013 [6] may be returned.	

#### 8.4.5.3.2 GET

The GET method queries the list of active subscriptions of the functional block that invokes the method. It can be used e.g. for resynchronization after error situations.

This method shall follow the provisions specified in tables 8.4.5.3.2-1 and 8.4.5.3.2-2 for URI query parameters, request and response data structures, and response codes.

Table 8.4.5.3.2-1: URI query parameters supported by the GET method on this resource

Name	Cardinality	Description
filter	01	Attribute-based filtering expression according to clause 5.2 of ETSI GS NFV-SOL 013 [6].  The EM shall and the VNF may support receiving this parameter as part of the URI query string. The VNFM may supply this parameter.  All attribute names that appear in the VnfIndicatorSubscription data type and in data types referenced from it shall be supported in the filter expression. If receiving, this parameter is not supported, a 400 Bad Request response shall be returned (see table 8.4.5.3.2-2).
nextpage_opaque _marker	01	Marker to obtain the next page of a paged response. Shall be supported by the EM if the EM supports alternative 2 (paging) according to clause 5.4.2.1 of ETSI GS NFV-SOL 013 [6] for this resource.

Table 8.4.5.3.2-2: Details of the GET request/response on this resource

Request	Data type	Cardinality	Description		
body	n/a				
	Data type	Cardinality	Response Codes	Description	
Response body	VnfIndicatorSubscription	0N	200 OK	Shall be returned when the list of subscriptions was queried successfully.  The response body shall contain in an array the representations of all active subscriptions of the functional block that invokes the method which match the attribute filter, i.e. zero or more representations of VNF indicators subscriptions as defined in clause 8.5.2.4.  If the "filter" URI parameter was supplied in the request, the data in the response body shall have been transformed according to the rules specified in clause 5.2.2 of ETSI GS NFV-SOL 013 [6].  If the EM supports alternative 2 (paging) according to clause 5.4.2.1 of ETSI GS NFV-SOL 013 [6] for this resource, inclusion of the Link HTTP header in this response shall follow the provisions in clause 5.4.2.3 of ETSI GS NFV-SOL 013 [6].	
	ProblemDetails	1	400 Bad Request	Shall be returned upon the following error: Invalid attribute-based filtering expression or "filter" URI query parameter not supported.  The response body shall contain a ProblemDetails structure, in which the "detail" attribute should convey more information about the error.	
	ProblemDetails	1	400 Bad Request	Shall be returned upon the following error: Response too big.  If the EM supports alternative 1 (error) according to clause 5.4.2.1 of ETSI GS NFV-SOL 013 [6] for this resource, this error response shall follow the provisions in clause 5.4.2.2 of ETSI GS NFV-SOL 013 [6].	
	ProblemDetails	See clause 6.4 of [6]	4xx/5xx	In addition to the response codes defined above, any common error response code as defined in clause 6.4 of ETSI GS NFV-SOL 013 [6] may be returned.	

8.4.5.3.3 PUT

Not supported.

187

8.4.5.3.4 PATCH

Not supported.

8.4.5.3.5 DELETE

Not supported.

### 8.4.6 Resource: Individual subscription

#### 8.4.6.1 Description

This resource represents an individual subscription. The client can use this resource to read and to terminate a subscription to notifications related to VNF indicator value changes.

#### 8.4.6.2 Resource definition

The resource URI is:

#### {apiRoot}/vnfind/v1/subscriptions/{subscriptionId}

This resource shall support the resource URI variables defined in table 8.4.6.2-1.

Table 8.4.6.2-1: Resource URI variables for this resource

Name		Definition		
apiRoot		See clause 4.1 of ETSI GS NFV-SOL 013 [6].		
subscriptionId		dentifier of this subscription. See note.		
		r can be retrieved from the resource referenced by the "Location" HTTP header in the response equest creating a new "Individual subscription" resource. It can also be retrieved from the "id" e payload body of that response.		

#### 8.4.6.3 Resource methods

8.4.6.3.1 POST

Not supported.

8.4.6.3.2 GET

The GET method reads an individual subscription.

This method shall follow the provisions specified in tables 8.4.6.3.2-1 and 8.4.6.3.2-2 for URI query parameters, request and response data structures, and response codes.

Table 8.4.6.3.2-1: URI query parameters supported by the GET method on this resource

Name	Cardinality	Description
none supported		

Table 8.4.6.3.2-2: Details of the GET request/response on this resource

Request	Data type	Cardinality		Description		
body	n/a					
	Data type	Cardinality	Response Codes	Description		
Response body	VnfIndicatorSubscription	1	200 OK	Shall be returned when information about an individual subscription has been read successfully.  The response body shall contain a representation of the "Individual subscription" resource.		
	ProblemDetails	See clause 6.4 of [6]		In addition to the response codes defined above, any common error response code as defined in clause 6.4 of ETSI GS NFV-SOL 013 [6] may be returned.		

8.4.6.3.3 PUT

Not supported.

8.4.6.3.4 PATCH

Not supported.

8.4.6.3.5 DELETE

The DELETE method terminates an individual subscription.

This method shall follow the provisions specified in tables 8.4.6.3.5-1 and 8.4.6.3.5-2 for URI query parameters, request and response data structures, and response codes.

As the result of successfully executing this method, the "Individual subscription" resource shall not exist any longer. This means that no notifications for that subscription shall be sent to the formerly-subscribed API consumer.

NOTE: Due to race conditions, some notifications might still be received by the formerly-subscribed API consumer for a certain time period after the deletion.

Table 8.4.6.3.5-1: URI query parameters supported by the DELETE method on this resource

Name	Cardinality	Description
none supported		

Table 8.4.6.3.5-2: Details of the DELETE request/response on this resource

Request	Data type	Cardinality		Description		
body	n/a					
	Data type	Cardinality	Response Codes	Description		
Response body	n/a		204 No Content	Shall be returned when the subscription resource has been deleted successfully. The response body shall be empty.		
	ProblemDetails	See clause 6.4 of [6]		In addition to the response codes defined above, any common error response code as defined in clause 6.4 of ETSI GS NFV-SOL 013 [6] may be returned.		

### 8.4.7 Resource: Notification endpoint

#### 8.4.7.1 Description

This resource represents a notification endpoint. The API producer can use this resource to send notifications related to VNF indicator value changes to a subscribed API consumer, which has provided the URI of this resource during the subscription process.

#### 8.4.7.2 Resource definition

The resource URI is provided by the client when creating the subscription.

This resource shall support the resource URI variables defined in table 8.4.7.2-1.

Table 8.4.7.2-1: Resource URI variables for this resource

Name	Definition
none supported	

#### 8.4.7.3 Resource methods

#### 8.4.7.3.1 POST

The POST method delivers a notification from API producer to an API consumer. The API consumer shall have previously created an "Individual subscription" resource with a matching filter.

This method shall follow the provisions specified in tables 8.4.7.3.1-1 and 8.4.7.3.1-2 for URI query parameters, request and response data structures, and response codes.

Table 8.4.7.3.1-1: URI query parameters supported by the POST method on this resource

Name	Cardinality	Description
none supported		

Each notification request body shall include exactly one instance of the VnfIndicatorValueChangeNotification structure.

Table 8.4.7.3.1-2: Details of the POST request/response on this resource

Request	Data type	Cardinality		Description		
body	VnfIndicatorValueChang eNotification		A notification about VNF indicator value changes.			
	Data type	Cardinality	Response Codes	Description		
Response body	n/a			Shall be returned when the notification has been delivered successfully. The response body shall be empty.		
	ProblemDetails	See clause 6.4 of [6]		In addition to the response codes defined above, any common error response code as defined in clause 6.4 of ETSI GS NFV-SOL 013 [6] may be returned.		

#### 8.4.7.3.2 GET

The GET method allows the server to test the notification endpoint that is provided by the client, e.g. during subscription.

This method shall follow the provisions specified in tables 8.4.7.3.2-1 and 8.4.7.3.2-2 for URI query parameters, request and response data structures, and response codes.

Table 8.4.7.3.2-1: URI query parameters supported by the GET method on this resource

Name	Cardinality	Description
none supported		

Table 8.4.7.3.2-2: Details of the GET request/response on this resource

Request	Data type	Cardinality		Description		
body	n/a					
	Data type	Cardinality	Response Codes	Description		
Response body	n/a		204 No Content	Shall be returned when the notification endpoint has been tested successfully. The response body shall be empty.		
	ProblemDetails	See clause 6.4 of [6]	4xx/5xx	In addition to the response codes defined above, any common error response code as defined in clause 6.4 of ETSI GS NFV-SOL 013 [6] may be returned.		

8.4.7.3.3 PUT

Not supported.

8.4.7.3.4 PATCH

Not supported.

8.4.7.3.5 DELETE

Not supported.

#### 8.5 Data model

#### 8.5.1 Introduction

This clause defines the request and response data structures of the VNF Indicator interface.

## 8.5.2 Resource and notification data types

#### 8.5.2.1 Introduction

This clause defines the data structures to be used in resource representations and notifications. If a request or response contains attributes not defined in the present document, a receiving functional block that does not understand these attributes shall not treat their presence as an error, and may choose to ignore them.

#### 8.5.2.2 Type: VnfIndicator

This type represents a VNF indicator value. It shall comply with the provisions defined in table 8.5.2.2-1.

Table 8.5.2.2-1: Definition of the VnfIndicator data type

Attribute name	Data type	Cardinality	Description
id	IdentifierInVnfd	1	Identifier of this VNF indicator.
name	String	01	Human readable name of the indicator. Shall be present if defined in the VNFD.
value	Object	1	Provides the value of the indicator. The value format is defined in the VNFD. See note.
vnflnstanceld	Identifier	1	Identifier of the VNF instance which provides the indicator value.
_links	Structure (inlined)	1	Links for this resource.
>self	Link	1	URI of this resource.
>vnflnstance	Link	1	Link to the related "Individual VNF instance" resource.
NOTE: ETSI GS N	IFV-SOL 001 [i.3] specifies	s the structure a	nd format of the VNFD based on TOSCA specifications.

#### 8.5.2.3 Type: VnfIndicatorSubscriptionRequest

This type represents a subscription request related to VNF indicator value change notifications. It shall comply with the provisions defined in table 8.5.2.3-1.

Table 8.5.2.3-1: Definition of the VnfIndicatorSubscriptionRequest data type

Attribute name	Data type	Cardinality	Description
filter	VnfIndicatorNotificati onsFilter	01	Filter settings for this subscription, to define the subset of all notifications this subscription relates to. A particular notification is sent to the subscriber if the filter matches, or if there is no filter.
callbackUri	Uri	1	The URI of the endpoint to send the notification to.
authentication	SubscriptionAuthenti cation	01	Authentication parameters to configure the use of Authorization when sending notifications corresponding to this subscription, as defined in clause 8.3.4 of ETSI GS NFV-SOL 013 [6].  This attribute shall only be present if the subscriber requires authorization of notifications.

#### 8.5.2.4 Type: VnfIndicatorSubscription

This type represents a subscription related to notifications about VNF indicator value changes. It shall comply with the provisions defined in table 8.5.2.4-1.

Table 8.5.2.4-1: Definition of the VnfIndicatorSubscription data type

Attribute name	Data type	Cardinality	Description
id	Identifier	1	Identifier of this "Individual subscription" resource.
filter	VnfIndicatorNotification sFilter	01	Filter settings for this subscription, to define the subset of all notifications this subscription relates to. A particular notification is sent to the subscriber if the filter matches, or if there is no filter.
callbackUri	Uri	1	The URI of the endpoint to send the notification to.
_links	Structure (inlined)	1	Links for this resource.
>self	Link	1	URI of this resource.

#### 8.5.2.5 Type: VnfIndicatorValueChangeNotification

This type represents a VNF indicator value change notification. It shall comply with the provisions defined in table 8.5.2.5-1.

The notification shall be triggered by the consumer when the value of an indicator has changed.

Table 8.5.2.5-1: Definition of the VnfIndicatorValueChangeNotification data type

Attribute name	Data type	Cardinality	Description			
id	Identifier	1	Identifier of this notification. If a notification is sent multiple times due to multiple subscriptions, the "id" attribute of all these notifications shall have the same value.			
notificationType	String	1	Discriminator for the different notification types. Shall be set to "VnfIndicatorValueChangeNotification" for this notification type.			
subscriptionId	Identifier	1	Identifier of the subscription that this notification relates to.			
timeStamp	DateTime	1	Date-time of the generation of the notification.			
vnflndicatorld	IdentifierInVnfd	1	Identifier of the VNF indicator whose value has changed.			
name	String	01	Human readable name of the VNF indicator. Shall be present if defined in the VNFD.			
value	Object	1	Provides the value of the VNF indicator. The value format is defined in the VNFD. See note.			
vnflnstanceld	Identifier	1	Identifier of the VNF instance which provides the indicator value.			
_links	Structure (inlined)	1	Links for this resource.			
>vnflnstance	Link	1	Link to the related "Individual VNF instance" resource.			
>subscription	Link	1	Link to the related subscription.			
NOTE: ETSI GS N						

### 8.5.3 Referenced structured data types

#### 8.5.3.1 Introduction

This clause defines data structures that can be referenced from data structures defined in the previous clauses, but can neither be resource representations nor bound to any subscribe/notify mechanism.

#### 8.5.3.2 Type: VnfIndicatorNotificationsFilter

This type represents a subscription filter related to notifications about VNF indicator value changes. It shall comply with the provisions defined in table 8.5.3.1-1.

At a particular nesting level in the filter structure, the following applies: All attributes shall match in order for the filter to match (logical "and" between different filter attributes). If an attribute is an array, the attribute shall match if at least one of the values in the array matches (logical "or" between the values of one filter attribute).

Table 8.5.3.1-1: Definition of the VnfIndicatorNotificationsFilter data type

Attribute name	Data type	Cardinality	Description	
vnfInstanceSubscriptionFilt	VnfInstanceSubscriptio	01	Filter criteria to select VNF instances about	
er	nFilter		which to notify. See note.	
indicatorlds	IdentifierInVnfd	0N	Match particular VNF indicator identifiers.	
NOTE: This attribute shall not be included when the VNFM sends a subscription request to a particular VNF				
instance.				

## 8.5.4 Referenced simple data types and enumerations

No particular simple data types and enumerations are defined for this interface, in addition to those defined in clause 4.4.

## 9 VNF Configuration interface

## 9.1 Description

This interface allows the VNFM to set configuration of a VNF instance and/or its VNFC instance(s).

The support of the VNF Configuration interface is optional. Further, this interface allows API version information retrieval.

The operation provided through this interface is:

Set Configuration

#### 9.1a API version

For the VNF configuration interface as specified in the present document, the MAJOR version field shall be 1 and the MINOR version field shall be 2 (see clause 9.1 of ETSI GS NFV-SOL 013 [6] for a definition of the version fields). Consequently, the {apiMajorVersion} URI variable shall be set to "v1".

- NOTE 1: The MINOR version 0 corresponds to the version of the API specified in version 2.3.1 of the present document [i.5], the MINOR version 1 corresponds to the version of the API specified in version 2.4.1 of the present document [i.6], and the MINOR version 2 corresponds to the version of the API specified in versions 2.5.1 [i.7] and 2.6.1 of the present document.
- NOTE 2: In version 2.6.1 of the present document, there were no changes to the clauses defining the VNF configuration management interface that are visible at interface level compared to version 2.5.1 [i.7]; hence, the MAJOR/MINOR/PATCH version fields are kept the same.

#### 9.2 Resource structure and methods

All resource URIs of the API shall use the base URI specification defined in clause 4.2. The string "vnfconfig" shall be used to represent {apiName}. All resource URIs in the clauses below are defined relative to the above base URI.

Figure 9.2-1 shows the overall resource URI structure defined for the VNF configuration interface.

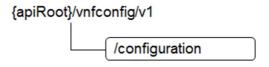


Figure 9.2-1: Resource URI structure of VNF configuration Interface

Table 9.2-1 lists the individual resources defined, and the applicable HTTP methods.

If the VNF supports the VNF configuration interface, the VNF shall support responding to requests for all HTTP methods on the resources in table 9.2-1 that are marked as "M" (mandatory) in the "Cat" column. The VNF shall also support the "API versions" resources as specified in clause 9.3.2 of ETSI GS NFV-SOL 013 [6].

Table 9.2-1: Resources and methods overview of the VNF configuration interface

Resource name	Resource URI	HTTP Method	CAT	Meaning
Configuration	/configuration	PATCH		Set configuration data of a VNF instance and/or its VNFC instances.
		GET		Read configuration data of a VNF instance and its VNFC instances.

## 9.3 Sequence diagrams (informative)

### 9.3.1 Flow of setting the VNF configuration

This clause describes the procedure for setting the configuration of a VNF instance and/or its VNFC instances.

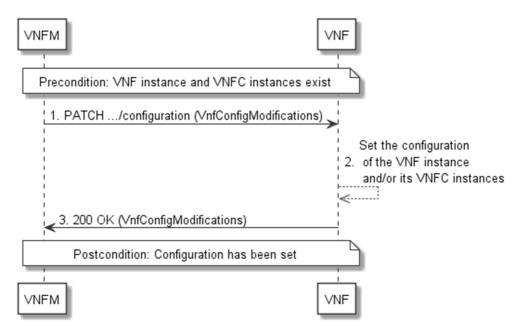


Figure 9.3.1-1: Flow of setting the configuration of a VNF instance and/or its VNFC instances

The procedure consists of the following steps as illustrated in figure 9.3.1-1.

**Precondition:** A VNF instance and its VNFC instances exist:

- 1) The VNFM sends a PATCH request to the "configuration" resource including in the payload body a data structure of type "VnfConfigModifications".
- 2) The VNF sets the configuration of the VNF instance and/or its VNFC instances.
- 3) The VNF returns a "200 OK" response to the VNFM, and includes a data structure of type "VnfConfigModifications" in the payload body.

Postcondition: Configuration of the VNF instance and/or its VNFC instances has been set.

#### 9.4 Resources

#### 9.4.1 Introduction

This clause defines all the resources and methods provided by the VNF configuration interface.

#### 9.4.1a Resource: API versions

The "API versions" resources as defined in clause 9.3.3 of ETSI GS NFV-SOL 013 [6] are part of the VNF configuration interface.

## 9.4.2 Resource: Configuration

#### 9.4.2.1 Description

This resource represents the configuration of a VNF instance and its VNFC instances. The client can use this resource to set and read the configuration of a VNF instance and its VNFC instances.

#### 9.4.2.2 Resource definition

The resource URI is:

#### {apiRoot}/vnfconfig/v1/configuration

This resource shall support the resource URI variables defined in table 9.4.2.2-1.

Table 9.4.2.2-1: Resource URI variables for this resource

Name	Definition
apiRoot	See clause 4.1 of ETSI GS NFV-SOL 013 [6]

#### 9.4.2.3 Resource methods

#### 9.4.2.3.1 POST

Not supported.

#### 9.4.2.3.2 GET

The client can use this method to read configuration information about a VNF instance and/or its VNFC instances.

This method shall follow the provisions specified in tables 9.4.2.3.2-1 and 9.4.2.3.2-2 for URI query parameters, request and response data structures, and response codes.

Table 9.4.2.3.2-1: URI query parameters supported by the GET method on this resource

Name	Cardinality	Description
none supported		

Table 9.4.2.3.2-2: Details of the GET request/response on this resource

Request	Data type	Cardinality	Description	
body	n/a			
	Data type	Cardinality	Response Codes	Description
Response body	VnfConfiguration	1		Shall be returned when configuration information about a VNF instance has been read successfully. The response body shall contain a representation of the configuration resource, as defined in clause 9.5.3.2.
	ProblemDetails	See clause 6.4 of [6]		In addition to the response codes defined above, any common error response code as defined in clause 6.4 of ETSI GS NFV-SOL 013 [6] may be returned.

#### 9.4.2.3.3 PUT

Not supported.

#### 9.4.2.3.4 PATCH

This method sets or modifies a configuration resource.

This method shall follow the provisions specified in tables 9.4.2.3.4-1 and 9.4.2.3.4-2 for URI query parameters, request and response data structures, and response codes.

Table 9.4.2.3.4-1: URI query parameters supported by the PATCH method on this resource

Name	Cardinality	Description
none supported		

Table 9.4.2.3.4-2: Details of the PATCH request/response on this resource

Poguest	Data type	Cardinality		Description		
Request	VnfConfigModifications	1		The parameter for the configuration modification, as defined in clause 9.5.2.2.		
	Data type	Cardinality	Response Codes	Description		
	VnfConfigModifications	1	200 OK	Shall be returned when the request has been accepted and completed.  The response body shall contain the parameters of the configuration modification that was applied to the configuration resource (see clause 9.5.2.2).		
Response body	ProblemDetails	01	412 Preconditi on failed	Shall be returned upon the following error: A precondition given in an HTTP request header is not fulfilled.  Typically, this is due to an ETag mismatch, indicating that the resource was modified by another entity.  The response body should contain a ProblemDetails structure, in which the "detail" attribute should convey more information about the error.		
	ProblemDetails	See clause 6.4 of [6]	4xx/5xx	In addition to the response codes defined above, any common error response code as defined in clause 6.4 of ETSI GS NFV-SOL 013 [6] may be returned.		

#### 9.4.2.3.5 DELETE

Not supported.

#### 9.5 Data model

#### 9.5.1 Introduction

This clause defines the request and response data structures of the VNF Configuration interface. If a request or response contains attributes not defined in the present document, a receiving functional block that does not understand these attributes shall not treat their presence as an error, and may choose to ignore them.

## 9.5.2 Resource and notification data types

#### 9.5.2.1 Introduction

This clause defines the data structures to be used in resource representations and notifications.

#### 9.5.2.2 Type: VnfConfigModifications

This type represents request parameters for the "Set Configuration" operation. It shall comply with the provisions defined in table 9.5.2.2-1.

Table 9.5.2.2-1: Definition of the VnfConfigModifications data type

Attribute name	Data type	Cardinality	Description	
vnfConfigurationData	VnfConfigurationData	01	Modifications to configuration data for the VNF instance.	
			See note 1.	
			If present, the modifications of the	
			"vnfConfigurationData" attribute shall be applied	
			according to the rules of JSON Merge PATCH (see	
			IETF RFC 7396 [3]).	
vnfcConfigurationData	VnfcConfigurationData	0N	Modifications to configuration data for certain VNFC	
			instances. See note 1 and note 2.	
			If present, the modifications of the	
			"vnfcConfigurationData" attribute shall follow the	
			provisions defined below this table.	
vnfcConfigurationData	Identifier	0N	List of identifiers entries to be deleted from the	
Deletelds			'vnfcConfigurationData" attribute array to be used as	
			"deleteIdList" as defined below this table.	
NOTE 1: At least one of "vnfConfigurationData" and "vnfcConfigurationData" shall be present.				
NOTE 2: The VnfcConfiguration data type can only be used to modify the configuration of existing VNFC instances.				

The following provisions shall apply when modifying an attribute that is an array of objects of type "VnfcConfigurationData".

#### Assumptions:

- "oldList" is the "VnfcConfigurationData" array to be modified, "newList" is the "VnfcConfigurationData" array that contains the changes and "deleteIdList" is the array that contains the identifiers of those "oldList" entries to be deleted.
- "oldEntry" is an entry in "oldList" and "newEntry" is an entry in "newList". 2)
- A "newEntry" has a "corresponding entry" if there exists an "oldEntry" that has the same content of the "vnfcInstanceId" attribute as the "newEntry"; a "newEntry" has no corresponding entry if no such "oldEntry" exists.
- In any array of "VnfcConfigurationData" structures, the content of "vnfcInstanceId" is unique (i.e. there shall be no two entries with the same content of "vnfcInstanceId").

#### **Provisions:**

- For each "newEntry" in "newList" that has no corresponding entry in "oldList", the "oldList" array shall be modified by adding that "newEntry".
- For each "newEntry" in "newList" that has a corresponding "oldEntry" in "oldList", the value of "oldEntry" 2) shall be replaced by the value of "newEntry".
- For each entry in "deleteIdList", delete the entry in "oldList" that has the same content of the "id" attribute as 3) the entry in "deleteIdList".

#### 9.5.3 Referenced structured data types

#### 9.5.3.1 Introduction

This clause defines data structures that can be referenced from data structures defined in the previous clauses, but can neither be resource representations nor bound to any subscribe/notify mechanism.

#### 9.5.3.2 Type: VnfConfiguration

This type represents configuration parameters of a VNF instance and its VNFC instances. It shall comply with the provisions defined in table 9.5.3.2-1.

Table 9.5.3.2-1: Definition of the VnfConfiguration data type

Attribute name	Data type	Cardinality	Description
vnfConfigurationData	VnfConfigurationData	1	Configuration parameters of the VNF instance
vnfcConfigurationData	VnfcConfigurationData	0N	Configuration parameters of the VNFC instances

#### 9.5.3.3 Type: VnfConfigurationData

This type represents configuration parameters of a VNF instance. It shall comply with the provisions defined in table 9.5.3.3-1.

Table 9.5.3.3-1: Definition of the VnfConfigurationData data type

Attribute name	Data type	Cardinality	Description			
extCpConfig	CpConfiguration	0N	Configuration parameters for the external CPs of the VNF			
			instance.			
dhcpServer	IpAddress	01	IP address of the DHCP server that the VNF instance can use to obtain IP addresses to be assigned to its external CPs.			
vnfSpecificData	KeyValuePairs	01	Additional configurable properties of the VNF instance declared in the VNFD as "VnfConfigurableProperties". See note.			
NOTE: ETSI GS NF\	NOTE: ETSI GS NFV-SOL 001 [i.3] specifies the structure and format of the VNFD based on TOSCA specifications.					

#### 9.5.3.4 Type: VnfcConfigurationData

This type represents configuration parameters of a VNFC instance. It shall comply with the provisions defined in table 9.5.3.4-1.

Table 9.5.3.4-1: Definition of the VnfcConfigurationData data type

Attribute name	Data type	Cardinality	Description
vnfcInstanceId	IdentifierInVnf	1	Identifier of a VNFC instance to which this set of configuration data applies.
intCpConfig	CpConfiguration	0N	Configuration parameters for the internal CPs of the VNFC instance.
dhcpServer	IpAddress	01	IP address of the DHCP server that the VNF can use to obtain IP addresses to be assigned to its CPs.
vnfcSpecificData KeyValuePairs  01 Additional configurable properties of the VNFC instance declared in the VNFD as "VnfcConfigurableProperties". See note.			
NOTE: ETSI GS NFV-SOL 001 [i.3] specifies the structure and format of the VNFD based on TOSCA specifications.			

#### 9.5.3.5 Type: CpConfiguration

This type represents configuration parameters of a CP instance. It shall comply with the provisions defined in table 9.5.3.5-1.

Table 9.5.3.5-1: Definition of the CpConfiguration data type

Attribute name	Data type	Cardinality	Description
cpld	IdentifierInVnf		Identifier of a CP instance within the namespace of a specific VNF instance or a VNFC instance
cpdld	IdentifierInVnfd	1	Identifier of the CPD in the VNFD
addresses	CpAddress	1N	Network address and port assigned to the CP

#### 9.5.3.6 Type: CpAddress

This type represents configuration parameters of a CP instance address. It shall comply with the provisions defined in table 9.5.3.6-1.

Table 9.5.3.6-1: Definition of the CpAddress data type

Attribute name	Data type	Cardinality	Description	
address	Structure (inlined)	01	Network address that has been configured on the CP.	
			See note 1.	
>macAddress	MacAddress	01	Mac address. See note 2.	
>ipAddress	IpAddress	01	IP address. See note 2.	
useDynamicAddress	Boolean	01	Set to true if an address shall be assigned dynamically. Otherwise set to false. The default value shall be false. See note 1.	
port	ort UnsignedInt 01 The port assigned to the CP instance (e.g. IP port number, Ethernet port number, etc.).			
NOTE 1: Either "address" or "useDynamicAddress" shall be present.				
NOTE 2: At least one of "macAddress" and "ipAddress" shall be present.				

## 9.5.4 Referenced simple data types and enumerations

No particular simple data types and enumerations are defined for this interface, in addition to those defined in clause 4.4.

# Annex A (informative): Mapping operations to protocol elements

### A.1 Overview

This annex provides the mapping between operations as defined in ETSI GS NFV-IFA 008 [1] and the corresponding resources and HTTP methods defined in the present document.

## A.2 VNF Lifecycle Management interface

ETSI GS NFV-IFA 008 [1] operation	HTTP method	Resource	Direction
Create VNF identifier	POST	vnflcm/v1/vnf_instances	EM → VNFM
Instantiate VNF	POST	vnflcm/v1/vnf_instances/{vnflnstanceId}/instantiate	EM → VNFM
Scale VNF	POST	vnflcm/v1/vnf_instances/{vnflnstanceId}/scale	EM → VNFM VNF → VNFM
Scale VNF to Level	POST	vnflcm/v1/vnf_instances/{vnflnstanceId}/scale_to_level	EM → VNFM VNF → VNFM
Change VNF Flavour	POST	vnflcm/v1/vnf_instances/{vnflnstanceId}/change_flavour	EM → VNFM
Terminate VNF	POST	vnflcm/v1/vnf_instances/{vnflnstanceId}/terminate	EM → VNFM
Delete VNF identifier	DELETE	vnflcm/v1/vnf_instances/{vnflnstanceId}	EM → VNFM
Quany VNE	GET	vnflcm/v1/vnf_instances/{vnflnstanceId}	EM → VNFM VNF → VNFM
Query VNF	GET	vnflcm/v1/vnf_instances	EM → VNFM VNF → VNFM
Heal VNF	POST	vnflcm/v1/vnf_instances/{vnflnstanceId}/heal	EM → VNFM VNF → VNFM
Operate VNF	POST	vnflcm/v1/vnf_instances/{vnflnstanceId}/operate	EM → VNFM
Change external VNF Connectivity	POST	vnflcm/v1/vnf_instances/{vnflnstanceId}/change_ext_conn	EM → VNFM
Modify VNF information	PATCH	vnflcm/v1/vnf_instances/{vnflnstanceId}	EM → VNFM
Get Operation Status	GET	vnflcm/v1/vnf_lcm_op_occs	EM → VNFM VNF → VNFM
Get Operation Status	GET	vnflcm/v1/vnf_lcm_op_occs/{vnfLcmOpOccId}	EM → VNFM VNF→ VNFM
Subscribe	POST	vnflcm/v1/subscriptions	EM → VNFM VNF → VNFM
Query Subscription	GET	vnflcm/v1/subscriptions	EM → VNFM VNF → VNFM
Information	GET	vnflcm/v1/subscriptions/{subscriptionId}	EM → VNFM VNF → VNFM
Terminate subscription	DELETE	vnflcm/v1/subscriptions/{subscriptionId}	EM → VNFM VNF → VNFM
Notify	POST	(client-provided)	VNFM → EM VNFM → VNF

## A.3 VNF Performance Management interface

ETSI GS NFV-IFA 008 [1] operation	HTTP method	Resource	Direction
Create PM Job	POST	vnfpm/v1/pm_jobs	EM → VNFM
Delete PM Job	DELETE	DELETE vnfpm/v1/pm_jobs/{pmJobId} E	
Ouery BM Joh	GET	vnfpm/v1/pm_jobs	EM → VNFM
Query PM Job	GET	vnfpm/v1/pm_jobs/{pmJobId}	$EM \rightarrow VNFM$
Create Threshold	POST	vnfpm/v1/thresholds	EM → VNFM
Delete Thresholds	DELETE	vnfpm/v1/thresholds/{thresholdId}	EM → VNFM
Ouery Threehold	GET	vnfpm/v1/thresholds	EM → VNFM
Query Threshold GET		vnfpm/v1/thresholds/{thresholdId}	EM → VNFM
Subscribe	POST	vnfpm/v1/subscriptions	EM → VNFM VNF→ VNFM
Over Cub spirition Information	GET	vnfpm/v1/subscriptions	EM → VNFM VNF→ VNFM
Query Subscription Information	GET	vnfpm/v1/subscriptions/{subscriptionId}	EM → VNFM VNF→ VNFM
Terminate subscription	DELETE	vnfpm/v1/subscriptions/{subscriptionId}	EM → VNFM VNF→ VNFM
Notify	POST	(client-provided)	VNFM → EM VNFM → VNF

## A.4 VNF Fault Management interface

ETSI GS NFV-IFA 008 [1] operation	HTTP method	Resource	Direction
Get Alarm List	GET	vnffm/v1/alarms	$EM \rightarrow VNFM$ $VNF \rightarrow VNFM$
Acknowledge Alarm	PATCH	vnffm/v1/alarms/{larmId}	EM → VNFM VNF → VNFM
Escalate Perceived Severity	POST	vnffm/v1/alarms/{alarmId}/escalate	$EM \rightarrow VNFM$ $VNF \rightarrow VNFM$
Subscribe	POST	vnffm/v1/subscriptions	EM → VNFM VNF → VNFM
Query Subscription Information	GET	vnffm/v1/subscriptions	EM → VNFM VNF → VNFM
	GET	vnffm/v1/subscriptions/{subscriptionId}	EM → VNFM VNF → VNFM
Terminate subscription	DELETE	vnffm/v1/subscriptions/{subscriptionId}	EM → VNFM VNF → VNFM
Notify	POST	(client-provided)	VNFM → EM VNFM → VNF

## A.5 VNF Indicator interface

ETSI GS NFV-IFA 008 [1] operation	HTTP method	Resource	Direction
	GET	vnfind/v1/indicators	$VNFM \rightarrow EM$ $VNFM \rightarrow VNF$
Get Indicator Value	GET	vnfind/v1/indicators/{vnflnstanceId}	VNFM → EM
	GET	vnfind/v1/indicators/{vnflnstanceId}/{indicatorId}	VNFM → EM
	GET	vnfind/v1/indicators/{indicatorId}	VNFM → VNF
Subscribe	POST	vnfind/v1/subscriptions	$VNFM \rightarrow EM$ $VNFM \rightarrow VNF$
Ouem, Subscription Information	GET	vnfind/v1/subscriptions	$VNFM \rightarrow EM$ $VNFM \rightarrow VNF$
Query Subscription Information	GET	vnfind/v1/subscriptions/{subscriptionId}	VNFM → EM VNFM → VNF
Terminate subscription	DELETE	vnfind/v1/subscriptions/{subscriptionId}	$VNFM \rightarrow EM$ $VNFM \rightarrow VNF$
Notify	POST	(client-provided)	EM → VNFM VNF → VNFM

## A.6 VNF Configuration interface

ETSI GS NFV-IFA 008 [1] operation	HTTP method	Resource	Direction
Set Configuration	PATCH	vnfconfig/v1/configuration	VNFM → VNF
Set Configuration	GET	vnfconfig/v1/configuration	VNFM → VNF

# Annex B (informative): Explanations

#### B.1 Introduction

This annex provides explanations of certain concepts introduced in the present document.

In clause B.2, the underlying concepts of scaling a VNF instance are explained.

In clause B.3, examples of VNF connectivity patterns and change of VNF external connectivity are provided.

## B.2 Scaling of a VNF instance

A VNF instance can be scaled in the following ways:

- scale out: adding additional VNFC instances to the VNF to increase capacity
- scale in: removing VNFC instances from the VNF, in order to release unused capacity

This mechanism is called "horizontal scaling".

NOTE: Besides that, there is also "vertical scaling" which is not supported in the present document, and which includes scale up (adding further resources to existing VNFC instances) and scale down (removing resources from existing VNFC instances).

Potentially, different *aspects* of a VNF can be scaled independently. For example, a VNF could be designed to provide static capacity such as database nodes and dynamic capacity such as query processing nodes. Such a VNF might be scaled with regards to two separate aspects: the "static capacity" aspect can be scaled by adding VNFCs from VNF Deployment Units (VDUs) defining database nodes, and the "dynamic capacity" aspect can be scaled by adding VNFCs from VDUs defining query processing nodes. In complex VNF designs, scaling a VNF often requires adding/removing a number of related VNFC instances of several different types, possibly based on multiple VDUs. For example, in a high availability configuration, it might be required to add in each scaling step a pair of VNFC instances, one in active and one in standby configuration. The scaling aspects valid for a particular VNF are declared in the VNFD.

Each scaling aspect can only be scaled in discrete steps, the so-called "scaling steps". Each scaling step corresponds to adding or removing an *increment* (set of VNFCs based on one or more VDUs, and the related virtualised storage/virtualised network resources) to or from the VNF instance, and (re)configuring the virtualised resources. Per increment, the VNFM will figure out the necessary set of VNFCs and the related set of resources based on VNF-specific rules, for instance using the lifecycle management script associated to the Scale VNF or Scale VNF to Level event.

When scaling a VNF for a particular aspect, the number of scaling steps to apply to that aspect can be provided as a parameter. A scaling step is the smallest unit by which a particular aspect of a VNF can be scaled, and is mapped by the VNFM to the addition (or removal) of a certain set of resources. For each scaling aspect, the minimum scale level is assumed as zero, and the maximum scale level is defined in the VNFD. The maximum scale level corresponds to the maximum number of scaling steps that can be performed for this aspect, starting from the minimum scale level (i.e. zero). The maximum scale level represents the maximum configuration of that aspect of the VNF in a given deployment flavour. The minimum scale level represents the minimum configuration of that aspect of the VNF in a given deployment flavour. It usually corresponds to some deployed resources, but it is also possible to define in the VNFD that certain VDUs may not always have a corresponding VNFC instance, i.e. for certain aspects the minimum configuration may indeed be empty.

At each point in time between the completed VNF instantiation and the VNF termination, the current "size" of a particular scaling aspect of the VNF can be expressed by the current scale level w.r.t. that aspect. When the VNF is instantiated, the current scale level is initialized with values that are defined as part of the instantiation level in the VNFD for the associated aspect. Figure B.2-1 illustrates the concepts described above.

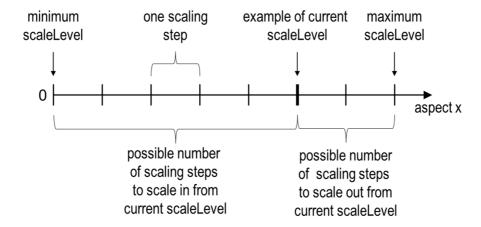


Figure B.2-1: Illustrating the concepts of scale level and scaling steps for a particular scaling aspect

As indicated above, a VNF can have one or more scaling aspects. Each individual aspect has a current scale level. All pairs of (aspect, scaleLevel) together are called the *scale status* of the VNF instance and can be obtained from the "scaleStatus" attribute of the VnfInstance structure which is returned when reading the "Individual VNF instance" resource or when querying the "VNF instances" resource. Example 1 illustrates a possible scale status.

```
EXAMPLE 1:
```

```
"scaleStatus": [
          {"aspectId": "processing", "scaleLevel": "2"},
          {"aspectId": "database", "scaleLevel": "3"}
]
```

When requesting scaling of a VNF instance, there are two methods: Scale VNF (see clause 5.4.5) and Scale VNF to Level (see clause 5.4.6). When using "Scale VNF", the scaling request defines how many increments (scaling steps) are requested to be added to or removed from the current "size" (scale level) *for a single aspect*. Depending on the VNF capabilities, single-step scaling or multiple-step scaling can be supported in a single scale request. When using "Scale VNF to Level", the scale request defines a target size of the VNF instance by defining the requested target size *for all aspects at once*, independent from the current scale status (current size) of the VNF instance. The target size can be expressed by referencing pre-defined sizes (called *instantiation levels*) declared in the VNFD, or by explicitly providing the target scale level for each scaling aspect, as illustrated in example 2.

#### **EXAMPLE 2:**

```
"scaleInfo": [
     {"aspectId": "processing", "scaleLevel": "4"},
     {"aspectId": "database", "scaleLevel": "2"}
]
```

These combinations allow four sub-modes of scaling:

- Scale VNF with a single step
- Scale VNF with multiple steps
- Scale VNF to Level based on pre-defined sizes (instantiation levels) only
- Scale VNF to Level with arbitrary sizes

## B.3 Examples of VNF connectivity patterns

#### B.3.1 Introduction

Clause B.3.2 illustrates examples of possible connectivity patterns for a VNF. The purpose is to illustrate the relationship among the different information elements specified in clause 5.5 that are used to describe the connectivity of and within a VNF instance.

NOTE: The information related to connectivity as shown in clause B.3.2 is to be understood in the context of the present document, i.e. availability of certain information on the Ve-Vnfm reference point follows the conditions that are detailed in the respective attribute descriptions and notes in the present document.

Clause B.3.3 illustrates the use of the "Change external VNF connectivity" task resource to re-connect external CPs of a VNF instance to a different external VL.

## B.3.2 Example of a VNF with two different types of external connection points

The present example shows a regular connectivity pattern of a VNF where the two external CPs of the VNF use different connectivity patterns. Figure B.3.2-1 illustrates the example, from which it is highlighted the following:

- An external CP of the VNF instance (see VnfExtCp #1) that maps to an internal CP, i.e. a CP of a specific VNFC.
- An external CP of the VNF instance (see VnfExtCp #2) that refers to a link port of an internal VL of the VNF (see VnfLinkPort #2.2).
- An internal VL of the VNF instance (see VnfVirtualLink #1) that is only used for connectivity of VNFCs within the VNF.
- An internal VL of the VNF instance (see VnfVirtualLink #2) that is used as provider of a link port for connectivity of external CPs of the VNF.
- Link ports of internal VL(s) of the VNF instance (see VnfLinkPort #1.1 to #1.3 and VnfLinkPort #2.1), which are exposed on Ve-Vnfm reference point.
- Internal CPs, i.e. CPs of specific VNFCs (see VNFC CPs), which are exposed on the Ve-Vnfm reference point.

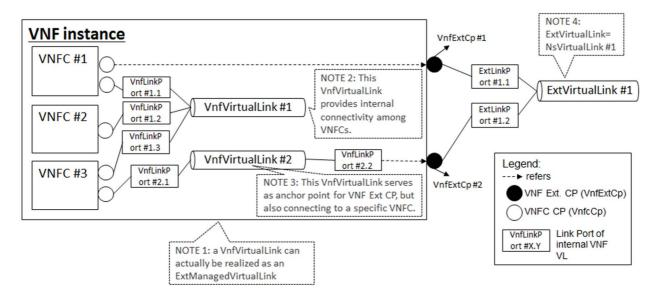


Figure B.3.2-1: Example of a VNF with two different types of external connections points

## B.3.3 Example of changing VNF connectivity

This example illustrates changing the external connectivity of a VNF instance using the "Change external VNF connectivity" task resource (clause 5.4.11). The scenario depicted disconnects from a "source" external VL all those external CP instances that were created based on a particular CPD, and connects them to a "target" external VL.

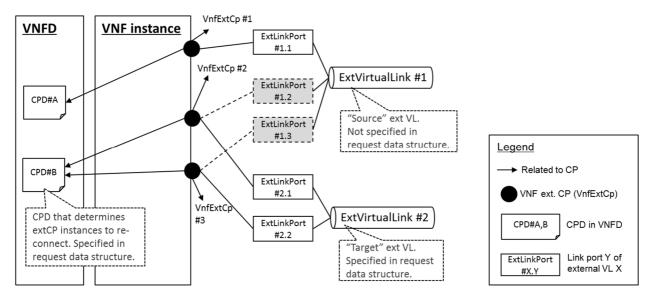


Figure B.3.3-1: Illustration of disconnecting external CPs from one external VL and connecting them to another external VL

# Annex C (informative): Complementary material for API utilization

To complement the definitions of each method, resource, and data type defined in the main body of the present document, the ETSI NFV ISG is providing supplementary description files, compliant to the OpenAPI Specification [i.4], for the Ve-Vnfm reference point. These supplementary description files, containing the OpenAPI specification for each API defined in the present document, are located at <a href="https://forge.etsi.org/rep/nfv/NFV-SOL002">https://forge.etsi.org/rep/nfv/NFV-SOL002</a>.

In case of discrepancies between the supplementary files and the related data structure definitions in the main body of the present document, the data structure definitions take precedence.

The OpenAPI representations referenced above:

- use the MAJOR.MINOR.PATCH version fields to signal the version of the API as defined in the present document; and
- 2) use the "impl" version parameter to represent changes to the OpenAPI representation without changing the present document (see clause 9.1.2 of ETSI GS NFV-SOL 013 [6]).

The full version identifier of an API appears in the corresponding OpenAPI file, in the "version" subfield of the "info" field, where numerical fields are separated by a dot, as illustrated below.

#### **EXAMPLE:**

```
swagger: "2.0"
info:
  version: "1.0.0-impl:etsi.org:ETSI_NFV_OpenAPI:1"
  title: SOL002 VNF LCM
  license:
    name: "ETSI Forge copyright notice"
    url: https://forge.etsi.org/etsi-forge-copyright-notice.txt
basePath: "/vnflcm/v1"
```

#### END EXAMPLE

## Annex D (informative): Differences between SOL 002 and SOL 003

### D.1 Overview

The set of APIs defined in ETSI GS NFV-SOL 002 (the present document) and ETSI GS NFV-SOL 003 [i.2] are overlapping to a large extent. A number of APIs are present in both ETSI GS NFV-SOL 002 and ETSI GS NFV-SOL 003 [i.2]. However, for each of these APIs, there are certain differences depending on whether they are exposed towards the NFVO, or towards the VNF/EM. These differences are described in clause D.2.

Other APIs are only present in one of the two specifications, as they only make sense either on the Ve-Vnfm reference point, or on the Or-Vnfm reference point. These APIs are listed in clause D.3.

## D.2 Interfaces present in both SOL 002 and SOL 003

## D.2.1 Basic principles

When the NFVO requests VNF management functionality from the VNFM, it addresses each VNF instance as a whole. Detailed information about VNF internals (such as VNFC instances or internal topology) is typically not needed and cannot be managed; however, the NFVO needs to understand the resource view of the VNFCs in order to perform resource orchestration. In contrast, the entity actually performing the management of a VNF instance (the EM or the VNF instance itself) needs detailed information about VNF internals, such as VNFC instances or internal topology. This difference results in more detailed VNFC-related information to be exposed in SOL 002 (as part of certain resource representations, notifications and request parameters) than in SOL 003. Also, certain operation modes such as graceful termination are not needed by the EM (as opposed to the NFVO), as the EM can ensure to take a VNF instance out of service before requesting termination.

## D.2.2 VNF Lifecycle Management interface

Certain attributes are only available on either SOL 002 or SOL 003, or have restrictions w.r.t. their value set. Some operations on certain resources are only available on one branch of Ve-Vnfm, i.e. either towards the VNF or towards the EM, or only available on either SOL 002 or SOL 003. Resources and attributes with such restrictions are documented in table D.2.2-1.

Table D.2.2-1: VNF Lifecycle Management interface - differences between SOL 002 and SOL 003

Attribute/Resource with method	SOL 002	SOL 003
Vnflnstance. instantiatedVnflnfo.vnfclnfo	present	not present
VnfInstance.vimConnectionInfo	not present	present
VnfInfoModifications.vnfcInfoModifications	present	not present
VnfInfoModifications.vimConnectionInfo	not present	present
InstantiateVnfRequest.vimConnectionInfo	not present	present
ChangeVnfFlavourRequest.vimConnectionInfo	not present	present
ChangeExtVnfConnectivityRequest.vimConnectionInfo	not present	present
VnfInfoModificationRequest.vimConnectionInfo	Not present	present
TerminateVnfRequest.terminationType	values: "FORCEFUL"	values: "FORCEFUL", "GRACEFUL"
TerminateVnfRequest.gracefulTerminationTimeout	not present	present
OperateVnfRequest.stopType	values: "FORCEFUL"	values: "FORCEFUL", "GRACEFUL"
OperateVnfRequest.gracefulStopTimeout	not present	present
HealVnfRequest.vnfcInstanceId	present	not present
HealVnfRequest.healScript	present	not present
OperateVnfRequest.vnfcInstanceId	present	not present
VnfcResourceInfo.vnfcCpInfo	mandatory	conditional
VnfVirtualLinkResourceInfo.vnfLinkPorts	mandatory	conditional
POST/vnf_instances	available to EM only	available
POST/vnf_instances/{vnfInstanceId}/instantiate	available to EM only	available
POST/vnf_instances/{vnfInstanceId}/change_flavour	available to EM only	available
POST/vnf_instances/{vnfInstanceId}/terminate	available to EM only	available
DELETE/vnf_instances/{vnflnstanceId}	available to EM only	available
POST/vnf_instances/{vnflnstanceId}/operate	available to EM only	available
POST/vnf_instances/{vnfInstanceId}/change_ext_conn	available to EM only	available
PATCH/vnf_instances/{vnflnstanceId}	available to EM only	available

## D.2.3 VNF Performance Management interface

As opposed to SOL 003, information about VNFCs can be added to the measurements in SOL 002, if applicable to the actual measurement as defined in an external measurement specification.

Certain attributes are only available on either SOL 002 or SOL 003, or have restrictions w.r.t. their value set. Some operations on certain resources are only available on one branch of Ve-Vnfm, i.e. either towards the VNF or towards the EM, or only available on either SOL 002 or SOL 003. Resources and attributes with such restrictions are documented in table D.2.3-1.

Table D.2.3-1: VNF Performance Management interface - differences between SOL 002 and SOL 003

Attribute/Resource with method	SOL 002	SOL 003
ThresholdCrossedNotification.subObjectInstanceId	present	not present
PerformanceInformationAvailableNotification. subObjectInstanceIds	present	not present
CreatePmJobRequest.subObjectInstanceIds	present	not present
PmJob.subObjectInstanceIds	present	not present
CreateThresholdRequest. subObjectInstanceIds	present	not present
Threshold.subObjectInstanceIds	present	not present
PerformanceReport.subObjectInstanceId	present	not present
POST/pm_jobs	available to EM only	available
DELETE/pm_jobs/{pmJobId}	available to EM only	available
GET/pm_jobs	available to EM only	available
GET/pm_jobs/{pmJobId}	available to EM only	available
POST/thresholds	available to EM only	available
DELETE/thresholds/{thresholdId}	available to EM only	available
GET/thresholds	available to EM only	available
GET/thresholds/{thresholdId}	available to EM only	available

## D.2.4 VNF Fault Management interface

As opposed to SOL 003, information about VNFCs affected by a fault is added to the alarms in SOL 002. Also, it is possible for the EM to suggest escalation of the perceived severity of an alarm in SOL 002.

Certain attributes are only available on either SOL 002 or SOL 003, or have restrictions w.r.t. their value set. Some operations on certain resources are only available on either SOL 002 or SOL 003. Resources and attributes with such restrictions are documented in table D.2.4-1.

Table D.2.4-1: VNF Fault Management interface - differences between SOL 002 and SOL 003

Attribute/Resource with method	SOL 002	SOL 003
Alarm.vnfcInstanceIds	available	not available
POST/alarms/{alarmId}/escalate	available	not available

#### D.2.5 VNF Indicator interface

The present document specifies one more resource in addition to those specified in ETSI GS NFV-SOL 003 [i.2] for the VNF Indicator interface. This difference is summarized in table D.2.5-1.

Table D.2.5-1: VNF Indicator interface - differences between ETSI GS NFV-SOL 002 and ETSI GS NFV-SOL 003

Resource with method	ETSI GS NFV-SOL 002	ETSI GS NFV-SOL 003 [i.2]
I(4E) Vntind/V1/indicators/\tindicatorid\	Available when the interface is exposed by a VNF instance	Not available

Furthermore, in the present document, the consumer of this interface is the VNFM and the producer can be either an EM, a VNF instance or both, depending on the resource considered.

## D.3 Interfaces present in one of SOL 002 and SOL 003

## D.3.1 Interfaces only present in SOL 002

The following interfaces are only present in ETSI GS NFV-SOL 002 (the present document):

• VNF Configuration interface

## D.3.2 Interfaces only present in SOL 003

The following interfaces are only present in ETSI GS NFV-SOL 003 [i.2]:

- VNF Package Management interface
- VNF Lifecycle Operation Granting
- Virtualised Resources Quota Available Notification interface

## Annex E (informative): Authors & contributors

The following people have contributed to the present document:

#### Rapporteur:

Jong-Hwa Yi, ETRI

#### Other contributors:

Bruno Chatras, Orange

Uwe Rauschenbach, Nokia Networks

Anatoly Andrianov, Nokia

Ernest Bayha, Ericsson

Wooyong Choi, SK Telecom

Haibin Chu, Ericsson

Aijuan Feng, Huawei

Dmytro Gassanov, NetCracker

Junyi Jiang, Huawei

TaeYeon Kim, ETRI

Yuuya Kuno, DOCOMO Communications Lab.

René Robert, Orange

Kazuaki Obana, DOCOMO Communications Lab.

Myung-Ki Shin, ETRI

Xu Yang, Huawei

Yuya Kuno, DOCOMO Communications Lab.

Szabolcs Deak, Nokia

Lars-Erik Helander, Procera Networks

Hunor Demeter, Nokia

Joan Triay, DOCOMO Communications Lab

# Annex F (informative): Change History

Version	Date	Information about changes
v0.0.1	May 2016	Skeleton and scope based on:
		<ul> <li>NFVSOL(16)000003r1_SOL002Proposed_table_of_contents</li> </ul>
		<ul> <li>NFVSOL(16)000004_SOL002Proposed_scope</li> </ul>
v0.0.2	May 2016	Implemented NFVSOL(16)000017r1
v0.0.3	April 2017	Contributions incorporated
		NFVSOL(17)000073 Document structure of SOL002
		NFVSOL(17)000073 Document structure of SOL002
		NFVSOL(17)000102r1 SOL002 SOL003 Remove Annex C resp X
		<ul> <li>NFVSOL(17)000161 SOL002- 2. References</li> </ul>
		<ul> <li>NFVSOL(17)000147r1 SOL002 SOL003 Definitions, symbols and abbreviations</li> </ul>
		NFVSOL(17)000162r1 SOL002-clause 4 General aspects
		NFVSOL(17)000131r3 SOL002-VNFLCM interface based on SOL003
		NFVSOL(17)00082r3 SOL002 Additional parameters of VNF LCM
		NFVSOL(17)000133r1 SOL002-vnflnstance data type
		NFVSOL(17)000132r1 SOL002-VNF Indicator interface based on SOL003
		NFVSOL(17)000163 SOL002-Annex B. Mapping operations
		NFVSOL(17)000121_Conventions_three_parts_of_remarks_column
		NFVSOL(17)000187r1_SOL002_SOL003_Conventions_global_fix_for_normative
		_statement
		NFVSOL(17)000150r1 SOL002 SOL003 Adding description of rollback retry
		cancel fail to clause 5.4.13.1
		<ul> <li>NFVSOL(17)000149 SOL002 SOL003 LCM ed note error handling bugfix</li> </ul>
		<ul> <li>NFVSOL(17)000125r1 SOL002 SOL003 MonitoringParameters data structure</li> </ul>
		NFVSOL(17)000141 SOL002 SOL003 Rename ind to vnfind
		<ul> <li>NFVSOL(17)000157 SOL003 SOL002 5.2.1 Fixing Vnf Instance Creation flow</li> </ul>
		<ul> <li>NFVSOL(17)000155r1 SOL003 SOL002 resolve Auto-X editor s note</li> </ul>
		<ul> <li>NFVSOL(17)000151r1 SOL003 SOL002 clause 5.6.1 Basic concepts (for LCM</li> </ul>
		errors)
		<ul> <li>NFVSOL(17)000126r1 SOL002 SOL003 NetworkAddress data structure</li> </ul>
		NFVSOL(17)000182 SOL002 SOL003 Indicators clean up NFVSOL(17)000188
		SOL002 SOL003 Notification id NFVSOL(17)000189r1 SOL002 SOL003
		VnfInstanceSubscriptionFilter general data type
		<ul> <li>NFVSOL(17)000190 SOL002 SOL003 VnfLcOpOcc fixes for ModifyVnfInfo</li> </ul>
		NFVSOL(17)000191r1 SOL002 SOL003 state change timestamp and affected
		resources
		<ul> <li>NFVSOL(17)000192 SOL002 SOL003 Remove editor's note in 5.4.3.3.4</li> </ul>
		NFVSOL(17)000199_SOL002_SOL003_Renaming_attribute_selectors
		<ul> <li>NFVSOL(17)000200_SOL002_SOL003_Attribute_filter_equality</li> </ul>
		<ul> <li>NFVSOL(17)000078r3_SOL002_SOL003_VimId_fixes</li> </ul>
		NFVSOL(17)000209r1_SOL002_SOL003_SOL005_all_fieldsand_defaults_for_
		selectors (1)
		NFVSOL(17)000221r1_SOL002
		_Data_model_of_VNF_indicator_interface_based_on_SOL0
		<ul> <li>NFVSOL(17)000222r1_SOL002VNF_FM_interface_based_on_SOL003</li> </ul>
		<ul> <li>NFVSOL(17)000223r1_SOL002VNF_PM_interface_based_on_SOL003</li> </ul>

Version	Date	Information about changes
v0.1.0	May 2017	NFVSOL(17)000373r2 SOL002 - Mirror for Authorization
	_	<ul> <li>NFVSOL(17)000380r1 SOL002 - Mirror for clause 5</li> </ul>
		NFVSOL(17)000381 SOL002 - Mirror for clause 6
		NFVSOL(17)000219R4 SOL002: VNF FM Interface - New Escalate Perceived
		Severity Operation
		NFVSOL(17)000331r2 SOL002 B.2 and 5.1: Update Mapping Operations to
		Protocol for Scale VNF to Level
		NFVSOL(17)000368 SOL002 SOL003 4.3.3.1 adding informative to overview and
		example consistently
		NFVSOL(17)000354r3 SOL003 SOL002 autoscale autoheal description
		NFVSOL(17)000349R2 SOL003 SOL002 5.x Error code 404 if task resource not
		supported
		NFVSOL(17)000384 SOL003 SOL002 Refactoring VNF Instance link in
		AlarmNotification
		NFVSOL(17)000375r1 SOL003 SOL002 meaning of OperateVnf     NFVSOL(47)000374 SOL003 SOL003 Netification Authorization future proofing.
		<ul> <li>NFVSOL(17)000374 SOL003 SOL002 Notification Authorization future proofing</li> <li>NFVSOL(17)000394_SOL002_SOL003_address_comments_from_Procera_Net</li> </ul>
		works
		NFVSOL(17)000393 SOL002 SOL003 Move VimConnectionInfo to the correct
		clause
		NFVSOL(17)000392r1 SOL003 SOL002 missing notification triggers
		NFVSOL(17)000343 SOL002 SOL003 global Renaming of attribute filters to
		attribute-based filtering
		NFVSOL(17)000363 SOL002 SOL003 global consistency of enum type names
		NFVSOL(17)000396r2 SL002 SOL003 6.4 7.4 8.4 9.4 10.4 11.4 Addition of the
		note about how to retrieve the resource id
		NFVSOL(17)000397 SOL002 SOL003 5.3.3 Clarification of notification flow in the
		figure 5.3.3.1-1
0.00		NFVSOL(17)000399 SOL003 SOL002 changedExtVLs in LcmOpOccNotif
v0.2.0	June 2017	NFVSOL(17)000336r1 SOL003 many Fixing some conditions
		NFVSOL(17)000282_SOL003     Paragraphic dependencies on SOL004
		_Removing_normative_dependencies_on_SOL001  • NFVSOL(17)000341_SOL003_7_5_2_5_Refactoring_links_in_AlarmNotification
		<ul> <li>NFVSOL(17)000341_SOL003_7_5_2_5_Refactoring_links_in_AlarmNotification</li> <li>NFVSOL(17)000217r4_SOL003_VNF_FM_Acknowledge_Alarm_operation</li> </ul>
		NFVSOL(17)000227r1_SOL003_4_3_2_2_EN_Attribute_filters_point_in_time
		NFVSOL(17)00022711_SOL003_4_5_2_2_L1\(\text{-Attribute_inters_point_in_time}\)     NFVSOL(17)000232_SOL003_5_5_3_7_rapp_noteinformation_element
		NFVSOL(17)000232_SOL003_5_3_7_Tapp_noteinformation_element     NFVSOL(17)000280r2_SOL003Clause_4_4_25_5_3
		_MAC_and_IP_address_represent
		NFVSOL(17)000293r1_SOL003_4_2_Consistency_of_URI_and_OAuth
		NFVSOL(17)000298r2_SOL003_5_4_3_2_Improvement_of_resource_definition_
		descriptioon
		NFVSOL(17)000299r1_SOL003_5_4_13_2_Improvement_of_resource_definition
		_description
		NFVSOL(17)000300_SOL003_4_4_2_Clear_meaning_of_IdentifierLocal_type
		NFVSOL(17)000301r1_SOL003_5_4_16_Add_the_supplement_to_Finally_Failed
		NFVSOL(17)000302r1_SOL003_4_3_5_5_Consistency_between_4_3_5_4_and_
		4_3_5_5
		NFVSOL(17)000303r3_SOL003Editorial_changes     NFVSOL(47)000306r4_SOL003_4_3_3_3_Filter_Space_Five
		NFVSOL(17)000306r1_SOL003_4_3_2_2_Filter_Spec_Fix     NEVSOL(17)000307r3_SOL003_4_3_4_3_Adding_retry_effer_beader_field.
		<ul> <li>NFVSOL(17)000307r2_SOL003_4_3_4_3_Adding_retry-after_header_field</li> <li>NFVSOL(17)000335r1_SOL003_4_3_3_2_1_Fixes_to_attribute_selector</li> </ul>
v0.3.0	June 2017	NFVSOL(17)000355_SOL003_SOL002_Replace_entity_body_by_payload_body     NEVSOL(17)000423_SOL003_EvtCP_ExtVI_fixes_related to IEA discussion.
vu.3.0	Julie 2017	<ul> <li>NFVSOL(17)000423 SOL002 ExtCP ExtVL fixes related to IFA discussion</li> <li>NFVSOL(17)000429r1 SOL002 Implementing mirror contributions based on</li> </ul>
		NFVSOL(17)000429r1 SOL002 Implementing mirror contributions based on SOL003
		NFVSOL(17)000020r3 - SOL002 REST based Resource Design for VNF
		Configuration Interface
	1	

June 2017 July 2017	<ul> <li>NFVSOL(17)000471 - SOL002 Resolving differences between SOL002 and SOL003</li> <li>NFVSOL(17)000470 - SOL002 FaultyResourceInfo data type in clause 7.5.3.3</li> <li>NFVSOL(17)000469 - SOL002 Modifications on clause 6.4.5.2</li> <li>NFVSOL(17)000468 - SOL002 Implementing mirror contributions of SOL003</li> <li>NFVSOL(17)000472r2 - SOL002 Clause 9. VNF Configuration</li> <li>NFVSOL(17)000021r5 - SOL002 - VNF configuration flows</li> <li>NFVSOL(17)000444R1_Summary_of_differences_between_SOL002SOL003</li> <li>NFVSOL(17)000480r3_SOL002_Alignment_with_SOL003_general_clauses_1_to_4</li> <li>NFVSOL(17)000482r1_SOL002_Annex_to_compare_SOL002_and_SOL003 (1)</li> <li>NFVSOL(17)000484_SOL002_VNFC_configuration_management_in_ModifyVnfl_nfo</li> <li>NFVSOL(17)000442r6_SOL002_Data_structure_for_VNF_configuration</li> <li>NFVSOL(17)000479_SOL002_VimConnectionInfo_removal_aligned_with_IFA_008</li> <li>NFVSOL(17)000481r7_SOL002_Alignment_with_SOL003_clause_5_LCM_interf_ace</li> <li>NFVSOL(17)000483r2_SOL002_Fixing_clauses_6_and_7_PM_and_FM_interface</li> </ul>
	es  NFVSOL(17)000485r1_SOL002_Fixing_clause_8_Indicator_interface  NFVSOL(17)000486_SOL002_Alignment_with_SOL003Annexes  NFVSOL(17)000487r2_SOL002GET_method_for_VNF_Configuration  NFVSOL(17)000489r1_SOL002_handling_of_VNFC_in_FM_and_PM_interfaces  NFVSOL(17)000490_SOL002_2_1_4_3_Consistency_of_Range_Requests
	NFVSOL(17)000491_SOL002Annex_A_and_Editors_notes
July 2017	Implement additional editorial review comments received from SOL email list.
July 2017	NFVSOL(17)000503r1_SOL002_bug_vnfcInfo_wrong_level
November 2017	<ul> <li>NFVSOL(17)000565_SOL002_SOL003_Fixing_actors_in_authorization_flows</li> <li>NFVSOL(17)000589_SOL002_handling_of_VNFC_in_FM_interface_aligned_with _stage_2</li> <li>NFVSOL(17)000590r1_SOL002_handling_of_VNFC_in_PM_interface_aligned_w ith_stage_2</li> <li>NFVSOL(17)000593r1_SOL002_SOL003_miscellaneous_small_bugfixes.docx</li> <li>NFVSOL(17)000622r2_SOL002_miscellaneuos_bugfixes</li> <li>NFVSOL(18)000472r1_SOL002ed251Add_note_to_MAJOR_version_field</li> </ul>
Jı N	uly 2017 ovember

Version	Date	Information about changes
v2.3.3	December	NFVSOL(17)000644r1 SOL002 remove graceful mode from OperateVnf
	2017	NFVSOL(17)000636    SOL002    VNFC CP changes in Affected Vnfc
		<ul> <li>NFVSOL(17)000667r2 SOL002 SOL003 Add description to VNF fault</li> </ul>
		management interface
		<ul> <li>NFVSOL(17)000668 SOL002 SOL003 complement the description of</li> </ul>
		CancelModeType
		<ul> <li>NFVSOL(17)000691r1 SOL002/003 - Use of verbal forms for the expression of</li> </ul>
		provisions
		<ul> <li>NFVSOL(17)000646 SOL002 SOL003 Add resource metadata to AffectedVnfc/VirtualLink/Storage</li> </ul>
		NFVSOL(17)000670r2 SOL002 SOL003 Fixing statement for mandatory and
		conditional HTTP methods
		NFVSOL(17)000722 SOL002 fixing VNF connectivity figure
		NFVSOL(17)000669r3 SOL002 SOL003 Add cancel time out attribute
		NFVSOL(17)000635r1 SOL002 SOL003 implicit changes in VnfInfoModifications
		NFVSOL(17)000698 SOL002 SOL003 allow Fail operation in FAILED_TEMP
		NFVSOL(17)000715r2 SOL002 SOL003 - Double Subscriptions for Notifications
		NFVSOL(17)000718r2 SOL002 SOL003 sequence of requests responses and
		notifications
		<ul> <li>NFVSOL(17)000388r6 SOL002 ed2.4.1 and SOL003 ed 2.4.1: Autorization of</li> </ul>
		API Requests and Notifications Document type should be "CR"
		NFVSOL(17)000674r4 SOL002 SOL003 Authorization method negotiation
		<ul> <li>NFVSOL(17)000695r1 SOL003 Fixing normative status of notification endpoint</li> </ul>
		<ul> <li>NFVSOL(17)000754_SOL002_SOL003_Remove_redundant_description_of_vnf Configurabl</li> </ul>
		NFVSOL(17)000764 SOL002 align normative statements in trigger conditions mirror 734
		NFVSOL(17)000758r1 SOL002 Add clarification of ExManagedVirtualLink and
		ExtVirtualLink
		NEW (00) (47) 000074 0001 000 (00) 000 F (0 D ( ) )
		<ul> <li>NFVSOL(17)000671f2SOL002/SOL003 ExtCpData changes from IFA1029f2</li> <li>NFVSOL(17)000780f1_SOL003_Fixing_leftovers_of_onboardedVnfPkg_Info_Id</li> </ul>
		NFVSOL(17)00078011_SOL003_FIXINg_leftovers_0f_0fb0afdedvfffrkg_fffl0_fd     NFVSOL(17)000789r2_Additional_modifications_for_SOL002_and_SOL003
v2.3.4	February 2018	Following comments raised during the approval period, it was decided to REMOVE all
VZ.3.4	rebluary 2016	normative references to the IFA027 draft is this version of SOL002.
v2.4.1	February 2018	Publication
v2.4.1	March 2018	NFVSOL(18)000036R1 SOL002 API Authorization clarification
VZ.4.Z	March 2010	NFVSOL(18)000036KT
		NFVSOL(18)000086    SOL002ed251 minor of 6012     NFVSOL(18)000087    SOL002ed251 mirror of 58r2
v2.4.3	March 2018	
V2.4.3	March 2016	NFVSOL(18)000118 SOL002ed251 empty collections clarification     NFVSOL (48)000130R1, SOL 003, clien, permetive, etatements, in recourse, table.
		NFVSOL(18)000120R1_SOL002_align_normative_statements_in_resource_table
v2.4.4	June 2018	S  NEVCOL(19)00016E COL002 ad2E1. Fix any discriber of the angular phase atte
V2.4.4	June 2016	NFVSOL(18)000165_SOL002ed251Fix_cardinality_of_the_operationParams_attribututes
		<ul> <li>ibututes</li> <li>NFVSOL(18)000189 SOL002ed251: Change the cardinality of the subscriptionId</li> </ul>
		<ul> <li>NFVSOL(18)000189 SOL002ed251: Change the cardinality of the subscriptionId attribute in VNF LCM interface notifications</li> </ul>
		NFVSOL(18)000249 SOL002 Mirror of 153r6     NEVSOL (18)000376 SOL003 different names for virtual link descriptor ide
		NFVSOL(18)000276 SOL002 - different names for virtual link descriptor ids     NFVSOL (18)00037Fr1 SOL003 - appeared patch rules - deletion of array entries.
		NFVSOL(18)000275r1 SOL002 - enhanced patch rules - deletion of array entries     NFVSOL (18)000374 SOL003 - Fix for the enhanced patch rules
		NFVSOL(18)000274 SOL002 - Fix for the enhanced patch rules     NFVSOL (18)000273 SOL002 - Adding status codes
		NFVSOL(18)000273 SOL002 - Adding status codes     NFVSOL(18)000273 SOL002 - amplifix in 400 response code description.
		NFVSOL(18)000272 SOL002 - small fix in 400 response code description     NFVSOL (48)000371 SOL003 - MAC address entired in
		NFVSOL(18)000271 SOL002 - MAC address optional in     InOverethernetAddress late.
		IpOverEthernetAddressInfo
		NFVSOL(18)000270 SOL002 - Updating JSON RFC reference     NFVSOL (48)000369 SOL 003 Fixing 400 responses code definitions.
		NFVSOL(18)000269 SOL002-Fixing 400 response code definitions     NFVSOL (48)000368 SOL003 - Attributes palesters
		NFVSOL(18)000268 SOL002 - Attributes selectors     NFVSOL (48)000311rd SQL 003 Normative attribute filters gunnert
		<ul> <li>NFVSOL(18)000211r1 SOL002 Normative attribute filters support</li> </ul>

Version	Date	Information about changes
v2.4.5	July 2018	<ul> <li>NFVSOL(18)000258_SOL002ed251Remove_the_current_values_of_the_MonitoringParam</li> <li>NFVSOL(18)000362 Attribute filters</li> <li>NFVSOL(18)000363 SOL002 small fix replace queried by read</li> <li>NFVSOL(18)000364 SOL002 VnfExtCpInfo type</li> <li>NFVSOL(18)000365 SOL002 Metadata for CP les</li> <li>NFVSOL(18)000366 Link for notifications</li> <li>NFVSOL(18)000367 retry</li> <li>NFVSOL(18)000369 Normative reference IFA027</li> <li>NFVSOL(18)000369 Normative reference IFA027</li> <li>NFVSOL(18)000290r6 SOL002 - VNF indicator resources</li> <li>NFVSOL(18)000370 Annex for OpenAPI</li> <li>NFVSOL(18)000371 bugs on Attribute selector</li> <li>NFVSOL(18)000372 Minor versioning</li> <li>NFVSOL(18)000457_SOL002ed251Version_management</li> <li>NFVSOL(18)000463_SOL002ed251Closing_pagination_gap</li> </ul>
v2.5.1	September	NFVSOL(18)000464_SOL002ed251Define_patch_version_number     Publication
v2.5.2	2018 January 2019	<ul> <li>NFVSOL(18)000564_SOL002ed261_Mirror_of_552r5</li> <li>NFVSOL(18)000723_SOL002ed261_Mirror_of_581r2</li> <li>NFVSOL(18)000724r1_SOL002ed261_Mirror_of_584r2</li> </ul>
v2.5.3	February	NFVSOL(19)000032_SOL002ed261     moving_note_to_clause_6_5_2_4_ThresholdCrossed     NFVSOL(19)000033_SOL002ed261declaration_of_metadata_and_extensions     NFVSOL(19)000053_SOL002ed261-    Modification_on_VnfLcmOperationOccurrenceNotification     NFVSOL(19)000060_SOL002ed261Normative changes for TST WG
v2.5.4	February	<ul> <li>NFVSOL(19)000079 SOL002ed261 vnfld replacing vnfPkgld in VNF LCM interface</li> <li>NFVSOL(19)000105 SOL002ed261 Update API version fields</li> </ul>

## History

Document history					
V2.3.1	August 2017	Publication			
V2.4.1	February 2018	Publication			
V2.5.1	September 2018	Publication			
V2.6.1	April 2019	Publication			