ETSI GS MEC 021 V3.1.1 (2024-02)



Multi-access Edge Computing (MEC); Application Mobility Service API

Disclaimer

The present document has been produced and approved by the Multi-access Edge Computing (MEC) ETSI Industry Specification Group (ISG) and represents the views of those members who participated in this ISG. It does not necessarily represent the views of the entire ETSI membership.

Reference RGS/MEC-0021v311AppMobility

Keywords

application, MEC, mobility

ETSI

650 Route des Lucioles F-06921 Sophia Antipolis Cedex - FRANCE

Tel.: +33 4 92 94 42 00 Fax: +33 4 93 65 47 16

Siret N° 348 623 562 00017 - APE 7112B Association à but non lucratif enregistrée à la Sous-Préfecture de Grasse (06) N° w061004871

Important notice

The present document can be downloaded from: <u>https://www.etsi.org/standards-search</u>

The present document may be made available in electronic versions and/or in print. The content of any electronic and/or print versions of the present document shall not be modified without the prior written authorization of ETSI. In case of any existing or perceived difference in contents between such versions and/or in print, the prevailing version of an ETSI deliverable is the one made publicly available in PDF format at www.etsi.org/deliver.

Users of the present document should be aware that the document may be subject to revision or change of status. Information on the current status of this and other ETSI documents is available at <u>https://portal.etsi.org/TB/ETSIDeliverableStatus.aspx</u>

If you find errors in the present document, please send your comment to one of the following services: https://portal.etsi.org/People/CommiteeSupportStaff.aspx

If you find a security vulnerability in the present document, please report it through our Coordinated Vulnerability Disclosure Program: https://www.etsi.org/standards/coordinated-vulnerability-disclosure

Notice of disclaimer & limitation of liability

The information provided in the present deliverable is directed solely to professionals who have the appropriate degree of experience to understand and interpret its content in accordance with generally accepted engineering or other professional standard and applicable regulations.

No recommendation as to products and services or vendors is made or should be implied.

No representation or warranty is made that this deliverable is technically accurate or sufficient or conforms to any law and/or governmental rule and/or regulation and further, no representation or warranty is made of merchantability or fitness for any particular purpose or against infringement of intellectual property rights.

In no event shall ETSI be held liable for loss of profits or any other incidental or consequential damages.

Any software contained in this deliverable is provided "AS IS" with no warranties, express or implied, including but not limited to, the warranties of merchantability, fitness for a particular purpose and non-infringement of intellectual property rights and ETSI shall not be held liable in any event for any damages whatsoever (including, without limitation, damages for loss of profits, business interruption, loss of information, or any other pecuniary loss) arising out of or related to the use of or inability to use the software.

Copyright Notification

No part may be reproduced or utilized in any form or by any means, electronic or mechanical, including photocopying and microfilm except as authorized by written permission of ETSI.

The content of the PDF version shall not be modified without the written authorization of ETSI. The copyright and the foregoing restriction extend to reproduction in all media.

> © ETSI 2024. All rights reserved.

Contents

Intelle	ectual Property Rights	6
Forew	vord	6
Moda	l verbs terminology	6
1	Scope	7
2	References	7
2.1	Normative references	7
2.2	Informative references	7
3	Definition of terms, symbols and abbreviations	0
3.1	Terms	
3.2	Symbols	
3.2	Abbreviations	
4	Specification level requirements	
4.1	Introduction	
4.2	Functional requirements	9
5	Description of the services (informative)	10
5.1	Introduction	
5.2	End to end application mobility information flows	11
5.3	Application mobility enablement	12
5.4	Application relocation initiation	
5.4.1	Overview	
5.4.2	MEC assisted application mobility information flow	
5.4.2.1	~	
5.5	Application relocation verification and validation	
5.6	User context transfer	
5.6.1	Introduction.	
5.6.2 5.6.3	Application self-controlled user context transfer Device application assisted user context transfer	
5.6.4	MEC assisted user context transfer	
5.7	Application traffic path update	
5.8	Application relocation completion	
5.9	Application mobility between two MEC systems	
~		
6	Sequence diagrams	
6.1	Introduction	
6.2 6.3	Register to Application Mobility Service Deregister from Application Mobility Service	10 17
6.4	Update Application Mobility Service	
6.5	User context transfer completion	
6.6	Subscribe to notifications of Application Mobility Service	
6.7	Unsubscribe to notifications of Application Mobility Service	
6.8	Update subscription to Application Mobility Service notifications	
6.9	Query adjacent application instance information from Application Mobility Service	
7	Data Models	21
7.1	Introduction	
7.1	Registration data types	
7.2.1	Introduction	
7.2.1	Type: RegistrationInfo	
7.2.3	Type: AdjacentAppInstanceInfo	
7.3	Subscription data types	
7.3.1	Introduction	
7.3.2	Type: MobilityProcedureSubscription	
7.3.3	Type: AdjacentAppInfoSubscription	
7.3.4	Type: SubscriptionLinkList	23

7.4	Notification data types	
7.4.1	Introduction	
7.4.2	Type: MobilityProcedureNotification	
7.4.3	Type: AdjacentAppInfoNotification	
7.4.4	Type: ExpiryNotification	
7.4.5	Type: AppMobilityServiceLevel	
7.4.6	Type: TestNotification	
7.5	Referenced structured data types	
7.5.1	Introduction	
7.5.2	Type: CommunicationInterface	
7.5.2		
	Type: TimeStamp	
7.5.4	Type: LinkType	
7.5.5	Type: MECHostInformation	
7.5.6	Type: KeyValuePairs	
7.5.7	Type: WebsockNotifConfig	
8	API Definition	27
8.1	Introduction	
8.2	Global definitions and resource structure	
8.3	Resource: application mobility services	
8.3.1	Description	
8.3.2	Resource definition	
8.3.3	Resource methods	
8.3.3.1	-	
8.3.3.2		
8.3.3.3		
8.3.3.4	POST	
8.3.3.5	5 DELETE	
8.4	Resource: individual application mobility service	
8.4.1	Description	
8.4.2	Resource definition	
8.4.3	Resource methods	
8.4.3.1		
8.4.3.2		
8.4.3.3		
8.4.3.4		
8.4.3.5		
8.5	Resource: deregister application mobility service task	
8.5.1	Description	
8.5.2	Resource definition	
8.5.3	Resource methods	
8.5.3.1	-	
8.5.3.2		
8.5.3.3		
8.5.3.4		
8.5.3.5		
8.6	Resource: subscriptions	
8.6.1	Description	
8.6.2	Resource definition	
8.6.3	Resource methods	
8.6.3.1	GET	
8.6.3.2	2 PUT	
8.6.3.3	В РАТСН	
8.6.3.4		
8.6.3.5		
8.7	Resource: individual subscription	
8.7.1	Description	
8.7.2	Resource definition	
8.7.2	Resource methods	
8.7.3.1		
8.7.3.2		
8.7.3.3	B PATCH	

8.7.3.4	POST	43
8.7.3.5	DELETE	43
8.8	Resource: adjacent application instances	
8.8.1	Description	
8.8.2	Resource definition	
8.8.3	Resource methods	
8.8.3.1	GET	44
8.8.3.2	PUT	
8.8.3.3	РАТСН	
8.8.3.4	POST	
8.8.3.5	DELETE	
8.9	Resource: notification endpoint	
8.9.1	Description	
8.9.2	Resource definition	
8.9.3	Resource methods	
8.9.3.1	GET	
8.9.3.2	PUT	47
8.9.3.3	РАТСН	47
8.9.3.4	POST	47
8.9.3.5	DELETE	47
Annex	A (informative): Key concepts	48
A.1 A	Application mobility	48
A.1.1	Introduction	
A.1.2	Application availability in the target host	
A.1.3	User context transfer	
A.2 N	Mapping of permissions for RESTful API and resources	
Annex	B (informative): Complementary material for API utilization	51
History	·	
2		

Intellectual Property Rights

Essential patents

IPRs essential or potentially essential to normative deliverables may have been declared to ETSI. The declarations pertaining to these essential IPRs, if any, are publicly available for **ETSI members and non-members**, and can be found in ETSI SR 000 314: "Intellectual Property Rights (IPRs); Essential, or potentially Essential, IPRs notified to ETSI in respect of ETSI standards", which is available from the ETSI Secretariat. Latest updates are available on the ETSI Web server (https://ipr.etsi.org/).

Pursuant to the ETSI Directives including the ETSI IPR Policy, no investigation regarding the essentiality of IPRs, including IPR searches, has been carried out by ETSI. No guarantee can be given as to the existence of other IPRs not referenced in ETSI SR 000 314 (or the updates on the ETSI Web server) which are, or may be, or may become, essential to the present document.

Trademarks

The present document may include trademarks and/or tradenames which are asserted and/or registered by their owners. ETSI claims no ownership of these except for any which are indicated as being the property of ETSI, and conveys no right to use or reproduce any trademark and/or tradename. Mention of those trademarks in the present document does not constitute an endorsement by ETSI of products, services or organizations associated with those trademarks.

DECTTM, **PLUGTESTSTM**, **UMTSTM** and the ETSI logo are trademarks of ETSI registered for the benefit of its Members. **3GPPTM** and **LTETM** are trademarks of ETSI registered for the benefit of its Members and of the 3GPP Organizational Partners. **oneM2MTM** logo is a trademark of ETSI registered for the benefit of its Members and of the oneM2M Partners. **GSM**[®] and the GSM logo are trademarks registered and owned by the GSM Association.

Foreword

This Group Specification (GS) has been produced by ETSI Industry Specification Group (ISG) Multi-access Edge Computing (MEC).

Modal verbs terminology

In the present document "shall", "shall not", "should", "should not", "may", "need not", "will", "will not", "can" and "cannot" are to be interpreted as described in clause 3.2 of the ETSI Drafting Rules (Verbal forms for the expression of provisions).

"must" and "must not" are NOT allowed in ETSI deliverables except when used in direct citation.

1 Scope

The present document provides a specification for end-to-end MEC application mobility support in a multi-access edge system. The present document describes information flows, required information and operations. The present document also specifies the necessary API with the data model and data format.

7

2 References

2.1 Normative references

References are either specific (identified by date of publication and/or edition number or version number) or non-specific. For specific references, only the cited version applies. For non-specific references, the latest version of the referenced document (including any amendments) applies.

Referenced documents which are not found to be publicly available in the expected location might be found at https://docbox.etsi.org/Reference/.

NOTE: While any hyperlinks included in this clause were valid at the time of publication, ETSI cannot guarantee their long term validity.

The following referenced documents are necessary for the application of the present document.

[1]	Void.
[2]	ETSI GS MEC 002: "Multi-access Edge Computing (MEC); Phase 2: Use Cases and Requirements".
[3]	ETSI GS MEC 003: "Multi-access Edge Computing (MEC); Framework and Reference Architecture".
[4]	ETSI GS MEC 009: "Multi-access Edge Computing (MEC); General principles, patterns and common aspects of MEC Service APIs".
[5]	ETSI GS MEC 011: "Multi-access Edge Computing (MEC); Edge Platform Application Enablement".
[6]	ETSI GS MEC 012: "Multi-access Edge Computing (MEC); Radio Network Information API".
[7]	ETSI GS MEC 010-2: "Multi-access Edge Computing (MEC); MEC Management; Part 2: Application lifecycle, rules and requirements management".
[8]	IETF RFC 6749: "The Oauth 2.0 Authorization Framework".
[9]	IETF RFC 6750: "The Oauth 2.0 Authorization Framework: Bearer Token Usage".
[10]	IETF RFC 5246: "The Transport Layer Security (TLS) Protocol Version 1.2".
[11]	IETF RFC 8446: "The Transport Layer Security (TLS) Protocol Version 1.3".
[12]	IETF RFC 8259: "The JavaScript Object Notation (JSON) Data Interchange Format".
[13]	ETSI GS MEC 013: "Multi-access Edge Computing (MEC); Location API ".

2.2 Informative references

References are either specific (identified by date of publication and/or edition number or version number) or non-specific. For specific references, only the cited version applies. For non-specific references, the latest version of the referenced document (including any amendments) applies.

NOTE: While any hyperlinks included in this clause were valid at the time of publication, ETSI cannot guarantee their long term validity.

8

The following referenced documents are not necessary for the application of the present document but they assist the user with regard to a particular subject area.

[i.1]	ETSI GS MEC 016: "Multi-access Edge Computing (MEC); Device application interface".
[i.2]	OpenAPI TM Specification.
[i.3]	ETSI TS 123 501: "5G; System Architecture for the 5G System (3GPP TS 23.501)".
[i.4]	ETSI TS 123 502: "5G; Procedures for the 5G System (3GPP TS 23.502)".
[i.5]	ETSI GR MEC 031: "Multi-access Edge Computing (MEC); MEC 5G Integration".
[i.6]	ETSI GS MEC 040: "Multi-access Edge Computing (MEC); Federation enablement APIs".
[i.7]	ETSI GR MEC 001: "Multi-access Edge Computing (MEC); Terminology".

3 Definition of terms, symbols and abbreviations

3.1 Terms

For the purposes of the present document, the terms given in ETSI GR MEC 001 [i.7] and the following apply:

adjacent application instances: instances of a specific MEC application able to communicate with each other through the configured communication interfaces

3.2 Symbols

Void.

3.3 Abbreviations

For the purposes of the present document, the abbreviations given in ETSI GR MEC 001 [i.7] and the following apply:

AMS	Application Mobility Service
S-DP	Source - Data Plane
S-MEP	Source - MEC Platforms
S-MEPM	Source - MEC Platform Manager
T-DP	Target - Data Plane
T-MEP	Target - MEC Platforms
TEID	Tunnel End point Identifier

4 Specification level requirements

4.1 Introduction

Application mobility is a unique feature of MEC system, which supports relocation of user context and/or application instance from one MEC host to another, or between a MEC host and a Cloud, especially when the MEC host is attached to mobile operator's networks. As a mobile device connected to a mobile network moves around within the network, it can result in the device connecting to the network entity associated to a different MEC host from the serving host. Consequently, there is necessity of relocating the application instance and/or user context associated to the device to a new MEC host to continue offering the best performance of service.

ETSI GS MEC 002 [2] describes some use cases related to application mobility or smart relocation, and associated requirements for MEC system to relocate the application instance and/or context to the "right" MEC host for optimizing the performance.

Application mobility may involve multiple MEC functional entities to relocate application instances and transfer user and application specific information within or between the MEC systems. Relocation decisions may be based on device mobility, customer profiles, application preferences and/or MEC infrastructure capability.

Functional requirements 4.2

Table 4.2-1 summarizes the functional requirements related to application mobility specified in ETSI GS MEC 002 [2].

Nur	nbering	Functional requirement description			
AppMobility01	[Mobility-01]	The MEC system shall be able to maintain connectivity between a UE and an application instance when the UE performs a handover to another cell associated with the same MEC host.			
AppMobility02	[Mobility-02]	The MEC system shall be able to maintain connectivity between a UE and an application instance when the UE performs a handover to another cell not associated with the same MEC host.			
AppMobility03	[Mobility-03]	The MEC platform may use available radio network information to optimize the mobility procedures required to support service continuity.			
AppMobility04	[Mobility-04]	The MEC platform may use available core network information to optimize the mobility procedures required to support service continuity.			
AppMobility05	[Connectivity-02]	The MEC system shall support two instances of a MEC application running on different MEC hosts to communicate with each other.			
AppMobility06	[Connectivity-03]	The MEC platform shall be able to allow an authorized MEC application to communicate with another MEC application located on another MEC host.			
AppMobility07	[SmartReloc-03]	When the MEC system supports the feature SmartRelocation, the MEC management shall support the relocation of a MEC application instance from one MEC host to a different host within the system.			
AppMobility08	[SmartReloc-04]	When the MEC system supports the feature SmartRelocation, a MEC host may support the relocation of a MEC application instance from a different host (within the system) to this particular host, and from this particular host to a different host (within the system).			
AppMobility09	[SmartReloc-05]	When the MEC system supports the feature SmartRelocation, the system shall be able to move MEC application instances between MEC hosts in order to continue to satisfy the requirements of the MEC application.			
AppMobility10	[SmartReloc-06]	When the MEC system supports the feature SmartRelocation, and based on a request from the UE, the system shall be able to relocate a MEC application running in a cloud environment to a MEC host fulfilling the requirements of the MEC application, and relocate a MEC application from a MEC host to a cloud environment outside the MEC system.			
AppMobility11	[5GcoreConnect - 003]	When the MEC system supports the feature 5GcoreConnect, the MEC system may receive information from the 5G Network Exposure Function or other 5G core network function. Based on this information the MEC system should support selection of a MEC host or MEC hosts and the instantiation of an application on the selected MEC host or hosts.			
AppMobility12	[5GcoreConnect- 004]	When the MEC system supports the feature 5GcoreConnect, the MEC system can subscribe relevant events and then receive notifications from the 5G Network Exposure Function or other 5G core network function. The MEC system may use the notification content to support relocation of the specific application instance to a particular MEC host, as part of the SmartRelocation feature.			
AppMobility13	[Federation-04]	When the MEC system supports the feature MECFederation, the MEC system shall be able to exchange the necessary information (e.g. including that relating to security (authentication/authorization, system topology hiding/encryption), charging, identity management and monitoring aspects) with an external MEC system within the MEC federation for the needs of MEC service consumption or for MEC app-to- app communication.			

Table 4.2-1: Functional requirements

9

Numbering		Functional requirement description			
		When the MEC system supports the feature MECFederation, the MEC platform shall be able to exchange the necessary information (e.g. shared services, authorization and access policies) with another MEC platform belonging to the same or a different MEC system within the MEC federation for the needs of MEC service consumption or for MEC app-to-app communication.			
		When the MEC system supports the feature MECFederation, the MEC system should be able to handle direct or indirect communication with other MEC systems within a MEC federation.			
NOTE: The numbering of requirement in [] refers to the corresponding requirement in ETSI GS MEC 002 [2].					

10

5 Description of the services (informative)

5.1 Introduction

Application Mobility Service support may be considered as part of the service continuity support, for which the service to the user will resume and continue when the application instance is made available in the target MEC host and the user context, if needed, is transferred to the application instance there.

The characteristics of the service produced by the server application determines whether or not user context transfer is required for service continuity. For a stateless server application there is no state, i.e. user context, to transfer. For a stateful server application the user context may have to be transferred to the target application instance.

NOTE 1: The specification of the user context is outside the scope of the present document.

Application mobility support includes the following high level actions: the instantiation of the application in the target MEC host, if needed, and the transfer of user context, if needed, to the target application instance.

NOTE 2: The scenario of application mobility between two MEC systems and between the MEC system and an external cloud system is not specified in the present document.

Application mobility may involve multiple functional entities in MEC system, depending on different implementation approaches:

- 1) Application self-controlled user context transfer: The application itself, i.e. the server application instance (i.e. MEC application), or the client side application instance, or the centralized cloud instance, if available, may synchronize the user context in the target server application instance when necessary.
- NOTE 3: For server application instances to resynchronize the user context the precondition is for MEC to enable the connectivity between the peer server application instances.
- NOTE 4: The determination of the need for synchronization as well as the synchronization of the user context are application implementation dependent, and are outside the scope of the present document.
- 2) Device application assisted user context transfer: Device application initiates/triggers the application mobility and keeps the user context in the client during the relocation. The MEC system is the decision maker about the application mobility. Once the application is instantiated on the new MEC host, the application client will communicate with the server application instance directly to transfer and synchronize the user context.

NOTE 5: The user context transfer and synchronization are outside the scope of the present document.

3) MEC assisted user context transfer: MEC system triggers the application mobility. MEC system may facilitate the transfer of the user context to the target application instance.

Support of application mobility also depends on the application capability. An application instance may be dedicated to serve a single user; or it may serve multiple users simultaneously, such as multicast service to a group of users, or broadcast service to all the users associated to the MEC host.

Clause 5 provides descriptions of service for the three high level approaches described above. In addition, high level information flows for application mobility in different scenarios are provided. The high level information flows are then split into individual procedures to be defined in the present specification or in other MEC specifications. When possible, it is recommended to reuse the existing procedures, data models and APIs for application mobility.

5.2 End to end application mobility information flows

The high level Application Mobility Service information flow for intra MEC system is shown in figure 5.2-1.

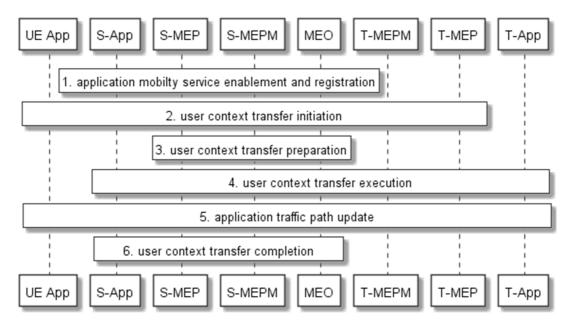


Figure 5.2-1: High level Application Mobility Service information flow

The information flow of intra MEC system Application Mobility Service may be divided into several sub-procedures that may or may not be present in the actual mobility scenario:

- 1) Application mobility enablement and registration: this sub-procedure illustrates the general procedure on enabling the Application Mobility Service and allowing the application instances to register to the required application mobility services.
- 2) User context transfer initiation: this sub-procedure illustrates various detecting and triggering mechanisms for transferring the user context to the target application instance.
- 3) User context transfer preparation: this is an optional sub-procedure for MEC assisted user context transfer, and used for MEC system to prepare for the transfer.
- 4) User context transfer execution: this sub-procedure illustrates how the user context is transferred to and synchronized on the application instance running on the target MEC host.
- 5) Application traffic path update: this sub-procedure illustrates how MEC system reconfigures the data plane to redirect the traffic to the application instance on the target MEC host.
- 6) User context transfer completion: this sub-procedure illustrates how MEC system to clean-up the user context and/or application instance at source MEC host after the user context has been transferred.

The services like RNIS or Location Service on the source MEC host and the target MEC host may be involved in the application mobility procedures. The detailed involvement will be described in the individual sub-procedures. MEC system may use available core network information (e.g. subscription - notification from NEF in the "MEC in 5G networks" scenario [i.5]) in the application mobility procedures.

5.3 Application mobility enablement

The application mobility capability (e.g. UserContextTrasnferCapability) information may be included in the Application Descriptor (AppD) to indicate the stateful/stateless characteristic, the support of user context transfer, and the Application Mobility Service dependency.

A suitable MEC host is selected based on the application requirements (including the application mobility support requirements) to instantiate the application. The application instance can register to the available AMS for application mobility support. The MEC system may also instantiate the same applications in other MEC host to assist the application mobility.

The information flow of Application Mobility Service enablement and registration is shown in figure 5.3-1.

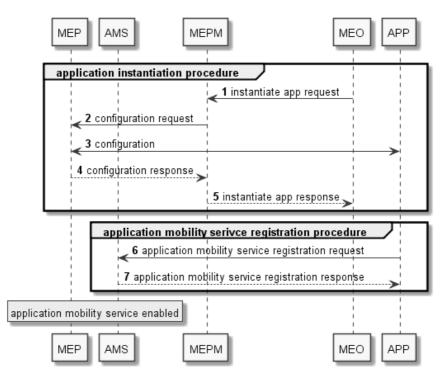


Figure 5.3-1: Application Mobility Service enablement and registration

The steps 1 to 5 are existing procedures specified in ETSI GS MEC 010-2 [7] and ETSI GS MEC 011 [5]:

- 6) The application instance sends the Application Mobility Service registration request to the AMS running on the MEC host.
- 7) The AMS sends the Application Mobility Service registration response to the application instance with the application mobility service ID to confirm the service registration success. The Application Mobility Service is then enabled to serve to this application instance.

5.4 Application relocation initiation

5.4.1 Overview

Application Mobility Service support may rely on many factors, and may be initiated by different functional entities in the MEC system, including:

- 1) A combination of source and target MEPs and their associated services. Specific combinations include S-MEP & S-RNIS (or S-LS), S-MEP & S-DP, T-MEP & T-RNIS (or T-LS), T-MEP & T-DP and the MEO.
- 2) A MEC application instance.
- 3) A UE application client.

Service of particular relevance to application mobility could be RNIS which provides the services of radio network information to AMS or LS which provides the services of UE's location information. The information used to trigger Application Mobility Services may include:

- information about Ues connected to the radio node(s) associated with the MEC host, and the related radio access bearers;
- changes in information related to Ues connected to the radio node(s) associated with the MEC host and the information related radio access bearers.

Using RNIS or LS, the AMS is able to query for radio information or subscribe to notifications related to special events, a particular UE, or to radio node(s) attached to the MEC host.

RNIS uses a service consumer specified associateId to identify a particular UE or UE(s). The identifiers of the associateId by RNIS are:

- UE Ipv4 address;
- UE Ipv6 address;
- NATed IP address; or
- GTP TEID.

LS uses a service consumer specified associateId (address attribute specified in MEC 013 [13]) to identify a particular UE or UE(s). The identifiers of the associateId by LS are:

- UE Ipv4 address;
- UE Ipv6 address;

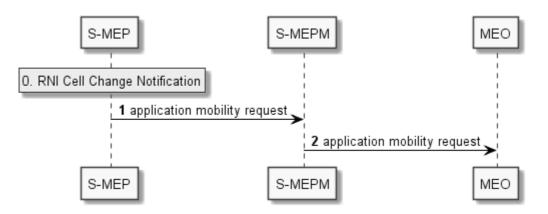
MEC system may subscribe to user plane management event notifications from core network as described in clause 5.6.7 of ETSI TS 123 501 [i.3]. The core network may send a notification to the MEC system when UE mobility trigger user plane change. The information in the notification may be used to trigger decision of whether application relocation is required as described in clause 4.3.6.3 of ETSI TS 123 502 [i.4].

5.4.2 MEC assisted application mobility information flow

5.4.2.1 S-MEP triggered application mobility using RNIS

The first step in this flow is the AMS in the serving MEP (S-MEP) subscribing to cell change notifications for a UE or Ues in the cell(s) (radio nodes) associated to the MEC host. When a tracked UE moves across cells' boundary of the underlying network, the RNIS of serving MEC host (i.e. S-RNIS) will send event notifications about cell changes to the AMS in S-MEP. This may trigger application mobility procedures. Based on the received cell change notifications, the AMS in S-MEP verifies whether the UE has moved out of the coverage area of the source MEC host. If it does, the AMS in S-MEP will initiate application mobility procedures toward the T-MEH. The AMS in S-MEP uses the associateId in the notification to identify the target UE.

The S-MEP (i.e. AMS) initiated application mobility information flow regarding to UE cell change (handover) is depicted in figure 5.4.2.1-1.



14

Figure 5.4.2.1-1: The information flow of S-MEP initiated application mobility

The information flow of S-MEP (i.e. AMS) initiated application mobility consists of following steps:

- 0) The AMS in S-MEP, registered by the application instance, subscribes the cell change notification associated with a UE or Ues in the cells under the MEC host. The AMS in S-MEP maps the appInstanceId with the associateId(s) after subscription. When a specified UE moves within the underlying network and triggers a cell change event, the S-RNIS sends a RNI cell change notification that indicates the handover status of the UE.
- 1) The associateId in the cell change notification can identify the UE that is performing the handover. The AMS in S-MEP processes the received cell change notification, mapping the notification to the application instance(s) serving the UE. The AMS in S-MEP may correlate different notifications to determine whether the UE has moved out of the coverage area of the S-MEH. If it does, the AMS in S-MEP sends to the MEO through the S-MEPM the application mobility request including the UE ID (associateId), the application instance IDs (appInstanceId), the source radio node ID (srcEcgi) and the target radio node ID (trgEcgi) which are all reported in the RNI cell change notification.
- 2) The S-MEPM relays the application mobility request to the MEO.

5.5 Application relocation verification and validation

When a UE moves to the service area of another MEC host, the MEC may instantiate on that MEC host the same application as the one serving to the UE, if an instance of the same application does not exist. The application relocation verification and validation are not addressed in the present document.

5.6 User context transfer

5.6.1 Introduction

For service continuity of a stateful application service, it is necessary to import the user context from the source application instance into the target application instance in the target MEC host. The user context includes user specific runtime data. The user context can be associated with a specific user or a group of users.

As specified in clause 5.1, there are three high level implementation approaches for user context transfer where the MEC system is the decision maker and selects appropriate MEC application instance:

- 1) Device application assisted state transfer.
- 2) MEC assisted state transfer.
- 3) Application self-controlled state transfer.

The user context transfer is dependent on the capabilities of the application itself and of the underlying operating system of the MEC host. Both of these aspects are outside the scope of MEC specifications.

5.6.2 Application self-controlled user context transfer

The application self-controlled user context transfer assumes the application (server side, client side, centralized cloud component) to be able to detect the need for the user context transfer by its own means. Furthermore, it assumes the application is able to execute the context transfer without assistance from the MEC system. The role of the MEC system is to fulfil the applicable service and session continuity commitments for the application traffic and to enable the required application communication. The MEC application communication requirements and session and service continuity requirements may be brought into the MEC system at the time of on-boarding or deployment of the application.

15

An example scenario for the application self-controlled user context transfer is described below:

- 1) The MEC application instance serving the end user client is changed from one MEC host to another MEC host.
- 2) The session and service continuity requirement for the MEC application is to maintain the IP address.
- 3) The underlying access network and MEC reconfigure the routing of the application traffic so it reaches the new serving MEC application instance.
- 4) When the client connects with the server, the two have means to determine the need for the user context synchronization and have means to have the user context synchronized into the new serving MEC application instance, e.g. from the application client itself or from the central cloud instance.

5.6.3 Device application assisted user context transfer

The device application assisted user context transfer assumes that the application client is assisted by the device application associated with the corresponding MEC application (i.e. user application) in the MEC system.

NOTE: A device application is logically separate from the client application, irrespective of the way how the two have been implemented in the device. The device application session is with the user application LCM proxy which is a MEC system level functional entity.

The present Mx2 API [i.1] supports notifying the device application of the user application address change. Consequently the device application can receive the up to date information of the MEC application address and may pass this information to the client side application. A client application designed to be assisted by the device application does not require the underlying access network and MEC to maintain the IP address of the application. In addition, the client application may use the new MEC application instance address for the user context synchronization in the new user application instance.

5.6.4 MEC assisted user context transfer

The MEC assisted user context transfer relies on the Application Mobility Service (AMS) of MEC to trigger the user context transfer and to inform the MEC application of the target end point of the user context.

The MEC application is a consumer of the AMS. The AMS is kept updated of the devices served by the MEC application. The AMS notifies the MEC application of the user context target end point when there is the need for a user context transfer. MEC application then sends the user context to the target end point. The user context is application specific and it is exchanged between MEC application peers in the source and target MEC hosts.

5.7 Application traffic path update

The application traffic path update is to switch the delivery of user traffic from the source to the target application instance. The AMS triggers the switch of traffic path after the application completes the user context transfer to the target application instance.

5.8 Application relocation completion

The application relocation completion is a process to clean-up the resource allocated to the application instance served to the application client in the source MEC host, if necessary.

5.9 Application mobility between two MEC systems

When a device moves out of the coverage area of a MEC system, the MEO in the MEC system might not provide information about a target MEC host. If the MEC system is a member of a MEC federation, the MEC management can trigger a MEC application instance discovery procedure to find a target application instance in other MEC system in the MEC federation as described in clause 5.2.2.3 of ETSI GS MEC 040 [i.6].

16

The present document specifies the AMS API in clauses 6 and 7.

6 Sequence diagrams

6.1 Introduction

The following clauses describe how service consumers, i.e. application instances or MEC platform, interact with AMS to obtain application mobility related information.

The service consumers register to AMS with device information if AMS service is used, and deregister such information from AMS if AMS service is not needed no longer.

The service consumers could query the information from AMS, and subscribe to AMS on particular events in order to receive notifications when the events occur.

The Application Mobility Service will provide the following application mobility related information to the registered consumers:

- endpoint information of adjacent application instances with communication links;
- identification of application instance running on the target MEC host;
- communication link information between the source and target instances of the same application;
- notification of application mobility status;
- assistance to clean up the user information at the source application instance and MEC platform when the user context has been transferred to the target application instance.

The AMS API supports the registration, queries and subscriptions over the RESTful API or over alternative transports such as message bus. Alternative transports are not specified in detail in the present document. When queries are used, the attribute-based filter expression may be used to limit the number of objects returned by query operation and attribute-selectors can be used to limit the number of attributes included in the response.

For RESTful architectural style, the present document defines the HTTP protocol bindings.

6.2 Register to Application Mobility Service

This procedure allows a service consumer to register to AMS for one or more devices which share the same type of application mobility support.

Figure 6.2-1 shows a scenario where a service consumer (e.g. an MEC application or an MEC platform) registers to AMS.



Figure 6.2-1: Flow of service consumer registration to AMS

A service consumer registration to AMS, as illustrated in figure 6.2-1, consists of the following steps:

- 1) A service consumer sends a POST request to register for the Application Mobility Service provided by the MEC system.
- 2) The AMS creates a service ID of the registered Application Mobility Service for the registered device(s). It then responds with the service ID for the approved registration of Application Mobility Service.

6.3 Deregister from Application Mobility Service

This procedure allows a service consumer to deregister from AMS.

Figure 6.3-1 shows a scenario where a service consumer deregisters from AMS.



Figure 6.3-1: Flow of service consumer deregistration from AMS

A service consumer deregistration from AMS, as illustrated in figure 6.3-1, consists of the following steps:

- 1) A service consumer sends a DELETE request to AMS for deregistration from the Application Mobility Service specified by a service ID.
- 2) The AMS deletes the service ID and the information associated to the service consumer. It then responds with deregistration success.

6.4 Update Application Mobility Service

This procedure allows a service consumer to update registered information to AMS for an individual or multiple devices.

Figure 6.4-1 shows a scenario where the service consumer (e.g. a MEC application or a MEC platform) update the registered information to AMS.



18

Figure 6.4-1: Flow of service consumer updating the registered Application Mobility Service

A service consumer updating the registered information to AMS, as illustrated in figure 6.4-1, consists of the following steps:

- 1) A service consumer sends a request with RegistrationInfo to be updated for an associated service ID to update the registered information of a specific application mobility service.
- 2) The AMS updates the information associated to the service ID and then responds with an update success with the updated RegistrationInfo.

6.5 User context transfer completion

The user context transfer completion allows the application instance to notify the AMS after the application completes the user context transfer from the source application instance to the target application instance. Therefore the AMS could start the next step to update the application mobility service.

Figure 6.5-1 shows a scenario that AMS receives a user context transfer completion.

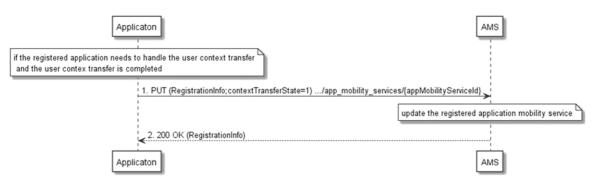


Figure 6.5-1: Flow of application instance sending the user context transfer completion notification

The user context transfer completion notification procedure, as illustrated in figure 6.5-1, consist of the following steps:

- If the registered application instance needs to handle the user context transfer and the user context transfer is completed, the registered application instance sends a user context transfer completion to AMS by sending a PUT request with RegistrationInfo;contextTransferState=1 (means USER_CONTEXT_TRANSFER_COMPLETED).
- 2) The AMS updates the registered Application Mobility Service for the device and sends a success message.

6.6 Subscribe to notifications of Application Mobility Service

This procedure allows a service consumer to receive notifications from AMS on particular events.

Figure 6.6-1 shows a scenario where the service consumer (e.g. a MEC application or a MEC platform) subscribes to notifications of Application Mobility Service on particular events, e.g. mobility procedure, adjacent application information change.

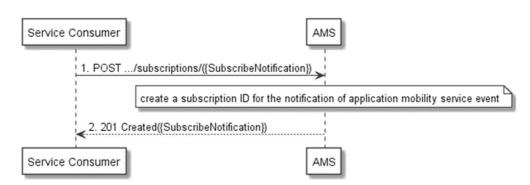


Figure 6.6-1: Flow of service consumer subscribing to notifications of Application Mobility Service events

A service consumer subscribing to notifications of Application Mobility Service events, as illustrated in figure 6.6-1, consists of the following steps:

- 1) A service consumer sends a POST request to subscribe to notifications of Application Mobility Service events.
- 2) The AMS creates a subscription ID for the request and then responds with the subscription ID for the successful subscription.

6.7 Unsubscribe to notifications of Application Mobility Service

This procedure allows a service consumer to unsubscribe to the notifications of Application Mobility Service events.

Figure 6.7-1 shows a scenario where the service consumer unsubscribes to the notifications of Application Mobility Service events.

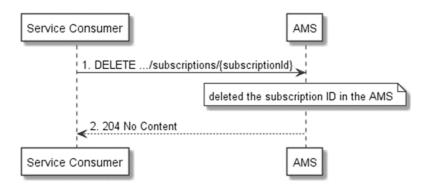


Figure 6.7-1: Flow of service consumer unsubscribing to the notifications of Application Mobility Service

A service consumer unsubscribing to notification of Application Mobility Service events, as illustrated in figure 6.7-1, consists of the following steps:

- 1) A service consumer sends a DELETE request to unsubscribe to the notifications of Application Mobility Service events.
- 2) The AMS unsubscribes the notification of Application Mobility Service events and deletes the subscription ID. It then responds with "204 No Content".

6.8 Update subscription to Application Mobility Service notifications

This procedure allows a service consumer to update subscription information to Application Mobility Service notifications.

Figure 6.8-1 shows a scenario where the service consumer updates its subscription information to Application Mobility Service notifications.

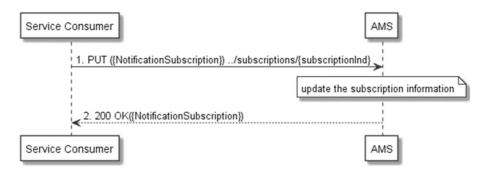


Figure 6.8-1: Flow of service consumer updating subscription to Application Mobility Service notifications

A service consumer updating subscription information to Application Mobility Service notifications, as illustrated in figure 6.8-1, consists of the following steps:

- 1) A service consumer sends a PUT request to update subscribe information to Application Mobility Service notifications specified by the subscription ID.
- 2) The AMS updates the subscription information for Application Mobility Service notifications, and then responds with "200 OK" to indicate the request processed successfully.

6.9 Query adjacent application instance information from Application Mobility Service

Figure 6.9-1 shows a scenario where the service consumer queries the information about the adjacent application instance(s).



Figure 6.9-1: Flow of service consumer querying adjacent application instance information from AMS

A service consumer queries adjacent application instance information from AMS, as illustrated in figure 6.9-1, consists of the following steps:

- 1) A service consumer sends a GET request to query the information about the adjacent application instance(s).
- 2) The AMS responds with "200 OK" with the message content containing the list of available application instance information.

7 Data Models

7.1 Introduction

The following clauses describe the data models for support of Application Mobility Service APIs.

7.2 Registration data types

7.2.1 Introduction

This clause defines data structures for Application Mobility Service registrations.

7.2.2 Type: RegistrationInfo

This data type represents the registration information used in the registration API of Application Mobility Service.

Attribute name	Data type	Cardinality	Description
appMobilityServiceId	String	01	The identifier of registered Application Mobility Service. Shall be absent in POST requests, and present otherwise.
serviceConsumerId	Structure (inlined)	1	The identifier of service consumer requesting the Application Mobility Service, i.e. either the application instance ID or the MEC platform ID.
>appInstanceId	String	01	If present, it represents the identifier of the application instance registering the Application Mobility Service.
>mepId	String	01	If present, it represents the identifier of the MEC platform registering the Application Mobility Service.
deviceInformation	Structure (inlined)	0N	If present, it specifies the device served by the application instance which is registering the Application Mobility Service.
>associateld	AssociateId	1	Represents the identifier of the device. See note.
>appMobilityServiceLevel	AppMobility ServiceLevel	01	If the application is stateful, this attribute shall be included.
>contextTransferState	Enum (inlined)	01	If present, it represents the state of transferring the user context to another application instance. The applicable values of this attribute are: 0 = NOT_TRANSFERRED (default value) 1 = USER_CONTEXT_TRANSFER_COMPLETED In the initial application mobility registration, this attribute shall be set to the default value.
expiryTime NOTE: The data type of	Uint32	01	If present, it indicates the time of Application Mobility Service expiration from the time of registration accepted. The value "0" means infinite time, i.e. no expiration. The unit of expiry time is one second. SI GS MEC 012 [6].

Table 7.2.2-1: Attributes of RegistrationInfo

7.2.3 Type: AdjacentAppInstanceInfo

This data type represents the adjacent application instance information of the adjacent_app_instances resource.

Attribute name	Data type	Cardinality	Description
appInstanceId	String	1	Identifier of the application instance.
appDld	String	1	Identifier of the application descriptor.
appInstanceCommLink	CommunicationInterface	1N	It specifies the communication interface of application instance.
mecHostInformation	MECHostInformation	01	The MEC host where the application instance is running on.
registeredInstanceId	String	01	Identifier of the application instance that registers to the AMS, which is instantiated from the application descriptor identified by the attribute "appDId".

Table 7.2.3-1: Attributes of AdjacentAppInstanceInfo

7.3 Subscription data types

7.3.1 Introduction

This clause defines data structures for subscriptions.

7.3.2 Type: MobilityProcedureSubscription

This type represents a subscription to mobility procedure notifications from AMS.

Table 7.3.2-1: Attributes of the MobilityProcedureSubscription
--

Attribute name	Data type	Cardinality	Description
subscriptionType	String	1	Shall be set to "MobilityProcedureSubscription".
callbackReference	Uri	01	URI selected by the service consumer to receive notifications
			on the subscribed Application Mobility Service. See note.
requestTestNotificat	Boolean	01	Shall be set to TRUE by the service consumer to request a
ion			test notification via HTTP on the callbackReference URI,
			specified in ETSI GS MEC 009 [4], as described in
	WebsellNetifOsst	0.4	clause 6.12a.
websockNotifConfig	WebsockNotifConfi	01	Provides details to negotiate and signal the use of a Websocket connection between AMS and the service
	g		consumer for notifications. See note.
links	Structure (inlined)	01	Hyperlink related to the resource. This shall be only included
		01	in the HTTP responses and in HTTP PUT requests.
>self	LinkType	1	Self-referring URI. The URI shall be unique within the AMS
	51 -		API as it acts as an ID for the subscription.
filterCriteria	Structure (inlined)	1	List of filtering criteria for the subscription. Any filtering criteria
			from below, which is included in the request, shall also be
			included in the response.
>appInstanceId	String	01	Identifier of the application instance that registers the
			Application Mobility Service.
>associateId	AssociateId	0N	0 to N identifiers to associate the information for specific
		0. NI	UE(s) and flow(s).
>mobilityStatus	Enum (inlined)	0N	In case mobilityStatus is not included in the subscription
			request, the default value 1 = INTER_HOST_MOBILITY_TRIGGERED shall be used and
			included in the response.
			1 = INTERHOST_MOVEOUT_TRIGGERED.
			2 = INTERHOST_MOVEOUT_COMPLETED.
			$3 = INTERHOST_MOVEOUT_FAILED.$
expiryDeadline	TimeStamp	01	Identifies a boundary after which the subscription will expire.
NOTE: At least one of callbackReference and websockNotifConfig shall be provided by the service consumer. If both			
			rnative and return only that alternative in the response,
specified in ETSI GS MEC 009 [4], as described in clause 6.12a.			

7.3.3 Type: AdjacentAppInfoSubscription

This type represents a subscription to notification about the change on adjacent application instance information from AMS. For a specific application instance, adjacent application instance instantiated from the same AppD with it.

Attribute name	Data type	Cardinality	Description	
subscriptionType	String	1	Shall be set to "AdjacentAppInfoSubscription".	
callbackReference	Uri	01	URI selected by the service consumer to receive notifications on the subscribed Application Mobility Service. See note.	
requestTestNotificat ion	Boolean	01	Shall be set to TRUE by the service consumer to request a test notification via HTTP on the callbackReference URI, specified in ETSI GS MEC 009 [4], as described in clause 6.12a.	
websockNotifConfig	WebsockNotifConfi g	01	Provides details to negotiate and signal the use of a Websocket connection between AMS and the service consumer for notifications. See note.	
_links	Structure (inlined)	01	Hyperlink related to the resource. This shall be only included in the HTTP responses and in HTTP PUT requests.	
>self	LinkType	1	Self-referring URI. The URI shall be unique within the AMS API as it acts as an ID for the subscription.	
filterCriteria	Structure (inlined)	1	List of filtering criteria for the subscription. Any filtering criteria from below, which is included in the request, shall also be included in the response.	
>appInstanceId	String	01	Identifier of the application instance that registers to the Application Mobility Service.	
expiryDeadline	TimeStamp	01	Identifies a boundary after which the subscription will expire.	
NOTE: At least one of callbackReference and websockNotifConfig shall be provided by the service consumer. If both are provided, it is up to AMS to choose an alternative and return only that alternative in the response, specified in ETSI GS MEC 009 [4], as described in clause 6.12a.				

Table 7.3.3-1: Attributes of the AdjacentAppInfoSubscription

7.3.4 Type: SubscriptionLinkList

This type represents a list of links related to currently existing subscriptions for the service consumer. This information is returned when sending a request to receive current subscriptions.

Attribute name	Data type	Cardinality	Description
_links	Structure (inlined)	1	Hyperlinks related to the resource.
>self	LinkType	1	URI of this resource.
>subscription	Structure (inlined)	0N	The service consumer's subscriptions.
>>href	Uri	1	The URI referring to the subscription.
>>subscriptionType	String	1	Type of the subscription. The string shall be set according to the "subscriptionType" attribute of the associated subscription data type defined in clauses 7.3.2 and 7.3.3: • "MobilityProcedureSubscription" • "AdjacentAppInfoSubscription"

Table 7.3.4-1: Attributes of the SubscriptionLinkList

7.4 Notification data types

7.4.1 Introduction

This clause defines data structures that define notifications of Application Mobility Service.

7.4.2 Type: MobilityProcedureNotification

This type represents a notification from AMS with regards to mobility procedure. The notification is sent by the AMS to inform about the information of mobility procedure related to a UE.

The attributes of the MobilityProcedureNotification shall follow the indications provided in table 7.4.2-1.

Attribute name	Data type	Cardinality	Description
notificationType	String	1	Shall be set to "MobilityProcedureNotification".
timeStamp	TimeStamp	01	Date and time of the generation of the notification.
associateId	AssociateId	1N	1 to N identifiers to associate the information for specific
			UE(s) and flow(s).
mobilityStatus	Enum (inlined)	1	Indicate the status of the UE mobility. Values are defined
			as following:
			1 = INTERHOST_MOVEOUT_TRIGGERED.
			2 = INTERHOST_MOVEOUT_COMPLETED.
			3 = INTERHOST_MOVEOUT_FAILED.
			Other values are reserved.
targetAppInfo	Structure (inlined)	01	Identifiers to associate the information of target
			application instance.
>appInstanceId	String	1	Identifiers of the target application instance.
>commInterface	CommunicationInterface	01	If present, it specifies the communication interface of the
			application instance.
_links	Structure(inlined)	1	Object containing hyperlinks related to the resource.
>subscription	LinkType	1	Link to the related subscription.

7.4.3 Type: AdjacentAppInfoNotification

This type represents a notification from AMS with regards to change on adjacent application instances information. The notification is sent by the AMS to inform about the updated information of corresponding adjacent application instances.

The attributes of the AdjacentAppInfoNotification shall follow the indications provided in table 7.4.3-1.

Data type	Cardinality	Description
String	1	Shall be set to "AdjacentAppInfoNotification".
TimeStamp	01	Date and time of the generation of the notification.
Structure (inlined)	0N	0 to N identifiers to associate the information for
		adjacent application instances.
String	1	Identifier of the adjacent application instance.
CommunicationInterface	1N	If present, it represents the communication interface(s)
		information of the application instance.
Structure(inlined)	1	Object containing hyperlinks related to the resource.
	String TimeStamp Structure (inlined) String CommunicationInterface	String1TimeStamp01Structure (inlined)0NString1CommunicationInterface1N

Link to the related subscription

 Table 7.4.3-1: Attributes of the AdjacentAppInfoNotification

7.4.4 Type: ExpiryNotification

LinkType

>subscription

This data type represents a notification from AMS with regards to expiry of the existing subscription. The notification is sent by the AMS regarding the information about expiry of a subscription.

Table 7.4.4-1: Attributes of the ExpiryNotification

25

7.4.5 Type: AppMobilityServiceLevel

This data type represents the Application Mobility Service level information used in the Application Mobility Service APIs.

Attribute name	Data type	Cardinality	Description		
appMobilityService Level	Enum (inlined)	1	This attribute provides an option for the application instance (server) to communicate with the application client before relocating this application instance to another MEC host. The applicable values of this attribute are: 1 = APP_MOBILITY_NOT_ALLOWED 2 = APP_MOBILITY_WITH_CONFIRMATION 3 = APP_MOBILITY_WITHOUT_CONFIRMATION. Other values are reserved.		
to the c cross M – APP_M confirm update the app – APP_M without the ME	See note.				

Table 7.4.5-1: Attributes of AppMobilityServiceLevel

7.4.6 Type: TestNotification

This type represents a test notification from an Application Mobility Service to determine if the Websocket method is to be utilized for the AMS to issue notifications for a subscription, as defined in clause 6.12a of ETSI GS MEC 009 [4].

Attribute name	Data type	Cardinality	Description
notificationType	String	1	Shall be set to "TestNotification".
_links	Structure (inlined)	1	Hyperlink related to the resource.
>subscription	LinkType	1	URI identifying the subscription for the test notification.

7.5 Referenced structured data types

7.5.1 Introduction

This clause defines data structures that are referenced from data structures defined in the previous clauses, but are neither resource representations nor bound to any pub/sub mechanism.

7.5.2 Type: CommunicationInterface

This type represents the communication interface of an application instance.

Table 7.5.2-1: Attributes of	CommunicationInterface
------------------------------	------------------------

Attribute name	Data type	Cardinality	Description
ipAddresses	Structure (inlined)	0N	Entry point information of the service as one or more pairs of IP
			address and port.
>host	String	1	Host portion of the address.
>port	Int	1	Port portion of the address.

7.5.3 Type: TimeStamp

This type represents a time stamp.

Table 7.5.3-1: Attributes of TimeStamp

Attribute name	Cardinality	Data type	Description
seconds	1		The seconds part of the Time. Time is defined as Unix-time since January 1, 1970, 00:00:00 UTC.
nanoSeconds	1		The nanoseconds part of the Time. Time is defined as Unix-time since January 1, 1970, 00:00:00 UTC.

7.5.4 Type: LinkType

This type represents a type of link.

Table 7.5.4-1: Attributes of the LinkType

Attribute name	Data type	Cardinality	Description
href	Uri	1	URI referring to a resource

7.5.5 Type: MECHostInformation

The type represents the parameters of MEC host information.

Attribute name	Cardinality	Data type	Description	
hostName	01	String	Human-readable name of MEC host.	
hostld	1	,	Deployment-specific information to identify a MEC host. See note.	
NOTE: This information can be structured to cater for host identification schemes that are more complex than a simple identifier, e.g. when referring to the structure of an NFVI.				

7.5.6 Type: KeyValuePairs

This data type represents a list of key-value pairs. The order of the pairs in the list is not significant. In JSON, a set of key-value pairs is represented as an object. It shall comply with the provisions defined in clause 4 of IETF RFC 8259 [12]. In the following example, a list of key-value pairs with four keys ("aString", "aNumber", "anArray" and "anObject") is provided to illustrate that the values associated with different keys can be of different type.

EXAMPLE:

```
{
    "aString" : "ETSI ISG MEC",
    "aNumber" : 0.01,
    "anArray" : [1,2,3],
    "anObject" : {"organization" : "ETSI", "ISG" : "MEC"}
}
```

7.5.7 Type: WebsockNotifConfig

This type represents configuration for the delivery of subscription notifications over Websockets per the pattern defined in defined in clause 6.12a of ETSI GS MEC 009 [4].

27

Attribute name	Data type	Cardinality	Description
websocketUri	Uri		Set by AMS to indicate to the service consumer the Websocket URI to be used for delivering notifications.
requestWebsocketUri	Boolean		Set to true by the service consumer to indicate that Websocket delivery is requested.

8 API Definition

8.1 Introduction

This clause defines the RESTFul resources and APIs for Application Mobility Service.

8.2 Global definitions and resource structure

All resource URIs of APIs shall have the following root:

{apiRoot}/{apiName}/{apiVersion}/

where:

- The "apiRoot" consists of the scheme ("https"), host and optional port, and an optional prefix string. It can be discovered using the service registry.
- The "apiName" shall be set to "amsi" for Application Mobility Service interface.
- The "apiVersion" shall be set to "v1" for the present document. All resource URIs in the clauses below are defined relative to the above root URI.

This API shall support HTTP over TLS (also known as HTTPS) using TLS version 1.2 as defined by IETF RFC 5246 [10]). TLS 1.3 (including the new specific requirements for TLS 1.2 implementations) defined by IETF RFC 8446 [11] should be supported. HTTP without TLS shall not be used. Versions of TLS earlier than 1.2 shall neither be supported nor used.

This API shall require the use of the Oauth 2.0 client credentials grant type according to IETF RFC 6749 [8] with bearer tokens according to IETF RFC 6750 [9]. See clause 6.16 of ETSI GS MEC 009 [4] for more information. How the token endpoint and client credentials are provisioned into the MEC applications is out of scope of the present document.

This API supports additional application-related error information to be provided in the HTTP response when an error occurs. See clause 6.15 of ETSI GS MEC 009 [4] for more information.

Figure 8.2-1 illustrates the resource URI structure of Application Mobility Service interfaces.

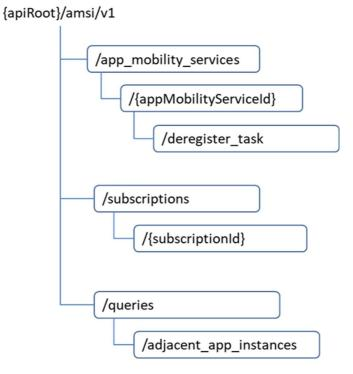


Figure 8.2-1: The resource URI structure of Application Mobility Service interface

Table 8.2-1 summarizes the resources and associated HTTP methods for Application Mobility Service APIs.

Resource name	Resource URI	HTTP Method	Description
Application Mobility Services	/app_mobility_services	POST	Create an Application Mobility Service resource
		GET	Query multiple Application Mobility Service resources
Individual Application	/app_mobility_services/{appMobilityServiceId}	GET	Read an Application Mobility Service resource
Mobility Service		DELETE	Delete an individual Application Mobility Service resource
		PUT	Update an individual Application Mobility Service resource
Deregister Application Mobility Service task	/app_mobility_services/{appMobilityServiceId}/d eregister_task	POST	Timer based individual deregistration of an Application Mobility Service resource
Subscriptions See note	/subscriptions	POST	Subscribe to notifications of Application Mobility Service event
		GET	Retrieve information of multiple subscriptions to notifications of Application Mobility Service event
Individual subscription	/subscriptions/{subscriptionId}	GET	Read information of subscription of Application Mobility Service
		DELETE	Terminate an individual subscription to notification of Application Mobility Service event
		PUT	Update an individual subscription to notification of Application Mobility Service event
Notification endpoint	(client provided)	POST	Notify about Application Mobility Service event

Table 8.2-1: Overview of resources	and methods of	Application M	Iobility Service API

29

8.3 Resource: application mobility services

8.3.1 Description

This resource represents application mobility service. The service consumer can use the API to request resource allocation for registering the Application Mobility Service and query the information of resource.

8.3.2 Resource definition

Resource URI:

{apiRoot}/amsi/v1/app_mobility_services

This resource shall support the resource URI variables defined in table 8.3.2-1.

Table 8.3.2-1: Resource URI variables for resource

Name	Definition	
apiRoot	See clause 8.2	

8.3.3 Resource methods

8.3.3.1 GET

The GET method is to retrieve information about the registered Application Mobility Service. Upon success, the response message content contains the list of application mobility services that are present for the requestor.

This method shall support the URI input parameters, request and response data structures, and response codes, as specified in tables 8.3.3.1-1 and 8.3.3.1-2.

Table 8.3.3.1-1: URI input	parameters supported by the	GET method on this resource
----------------------------	-----------------------------	-----------------------------

Name	Cardinality	Remarks
filter	01	Attribute-based filtering parameters according to ETSI GS MEC 009 [4]. The API producer shall support receiving filtering parameters as part of the URI query
		string. All attribute names that appear in the RegistrationInfo and in data types referenced from it shall be supported in attribute-based filtering parameters.
All_fields	01	See clause 6.19 in ETSI GS MEC 009 [4] for details. Include all complex attributes in the response. See clause 6.18 in ETSI GS MEC 009 [4] for details. The API producer shall support this parameter.
Fields	01	Complex attributes to be included into the response. See clause 6.18 in ETSI GS MEC 009 [4] for details. The API producer should support this parameter.
Exclude_fields	01	Complex attributes to be excluded from the response. See clause 6.18 in ETSI GS MEC 009 [4] for details. The API producer should support this parameter.
Exclude_default	01	Indicates to exclude the following complex attributes from the response. See clause 6.18 in ETSI GS MEC 009 [4] for details. The API producer shall support this parameter. The following attributes shall be excluded from the RegistrationInfo structure in the
		response message content if this parameter is provided, or none of the parameters "all_fields", "fields", "exclude_fields", "exclude_default" are provided: - n/a

Request	Data type	Cardinality	Remarks		
message	n/a	0	The method is to query the information about the registered		
content			Application Mobility Service.		
	Data type	Cardinality	Response codes	Remarks	
	RegistrationInfo	0N	200 OK	Information about zero or more application mobility services was queried successfully.	
				The response message content shall contain in an array the representations of zero or more application mobility services.	
	ProblemDetails	01	400 Bad Request	It is used to indicate that incorrect parameters were passed to the request.	
				In the returned ProblemDetails structure, the "detail" attribute should convey more information about the error.	
	ProblemDetails	01	401 Unauthorized	It is used when the client did not submit credentials.	
				In the returned ProblemDetails structure, the "detail" attribute should convey more information about the error.	
Response message content	ProblemDetails	1	403 Forbidden	The operation is not allowed given the current status of the resource.	
				More information shall be provided in the "detail" attribute of the "ProblemDetails" structure.	
	ProblemDetails	01	404 Not Found	It is used when a client provided a URI that cannot be mapped to a valid resource URI.	
				In the returned ProblemDetails structure, the "detail" attribute should convey more information about the error.	
	ProblemDetails	01	406 Not Acceptable	It is used to indicate that the server cannot provide the any of the content formats supported by the client.	
				In the returned ProblemDetails structure, the "detail" attribute should convey more information about the error.	
	ProblemDetails	01	429 Too Many Requests	It is used when a rate limiter has triggered.	
				In the returned ProblemDetails structure, the "detail" attribute should convey more information about the error.	

Table 8.3.3.1-2: Data structures supported by the GET request/response on this resource

8.3.3.2 PUT

Not applicable.

8.3.3.3 PATCH

Not applicable.

8.3.3.4 POST

The POST method is used to create a new application mobility service for the service requester. Upon success, the response message content contains created application mobility service with the service ID.

This method shall support the request and response data structures, and response codes, as specified in table 8.3.3.4-1.

30

Request	Data type	Cardinality	Remarks		
message content	RegistrationInfo	1	The POST method is to create an application mobility service resource.		
	Data type	Cardinality	Response codes	Remarks	
	RegistrationInfo	1	201 Created	An application mobility service with a service identifier was created successfully.	
				The HTTP response shall include a "Location" HTTP header that contains the resource URI of the created application instance.	
	ProblemDetails	01	400 Bad Request	It is used to indicate that incorrect parameters were passed to the request.	
				In the returned ProblemDetails structure, the "detail" attribute should convey more information about the error.	
	ProblemDetails	01	401 Unauthorized	It is used when the client did not submit credentials.	
				In the returned ProblemDetails structure, the "detail" attribute should convey more information about the error.	
Response message content	ProblemDetails	1	403 Forbidden	The operation is not allowed given the current status of the resource.	
				More information shall be provided in the "detail" attribute of the "ProblemDetails" structure.	
	ProblemDetails	01	404 Not Found	It is used when a client provided a URI that cannot be mapped to a valid resource URI.	
				In the returned ProblemDetails structure, the "detail" attribute should convey more information about the error.	
	ProblemDetails	01	406 Not Acceptable	It is used to indicate that the server cannot provide the any of the content formats supported by the client.	
				In the returned ProblemDetails structure, the "detail" attribute should convey more information about the error.	
	ProblemDetails	01	429 Too Many Requests	It is used when a rate limiter has triggered.	
				In the returned ProblemDetails structure, the "detail" attribute should convey more information about the error.	

Table 8.3.3.4-1: Data structures supported by the POST request/response on this resource

31

8.3.3.5 DELETE

Not applicable.

Resource: individual application mobility service 8.4

8.4.1 Description

This resource represents individual application mobility service. A service consumer can use this API to query, update or delete the resource for a registered Application Mobility Service.

8.4.2 Resource definition

Resource URI:

{apiRoot}/amsi/v1/app_mobility_services/{appMobilityServiceId}

This resource shall support the resource URI variables defined in table 8.4.2-1.

Table 8.4.2-1: Resource URI variables for resource "individual app mobility service"

Name	Definition		
apiRoot	See clause 8.2.		
appMobilityServiceId	It uniquely identifies the created individual application mobility service.		

8.4.3 Resource methods

8.4.3.1 GET

The GET method is used to retrieve information about this individual application mobility service. Upon success, the response message content contains the data type describing the registered Application Mobility Service.

This method shall support the URI input parameters, request and response data structures, and response codes, as specified in tables 8.4.3.1-1 and 8.4.3.1-2.

Table 8.4.3.1-1: URI input parameters supported by the GET method on this resource

Name	Data type	Cardinality	Remarks
n/a			

Table 8.4.3.1-2: Data structures supported by the GET request/response on this resource

Request	Data type	Cardinality		Remarks
message content	n/a			
	Data type	Cardinality	Response Codes	Remarks
	RegistrationInfo	1	200 OK	Information about application mobility service was queried successfully.
	ProblemDetails	01	400 Bad Request	It is used to indicate that incorrect parameters were passed to the request.
				In the returned ProblemDetails structure, the "detail" attribute should convey more information about the error.
_	ProblemDetails	01	401 Unauthorized	It is used when the client did not submit credentials.
Response message content				In the returned ProblemDetails structure, the "detail" attribute should convey more information about the error.
	ProblemDetails	1	403 Forbidden	The operation is not allowed given the current status of the resource.
				More information shall be provided in the "detail" attribute of the "ProblemDetails" structure.
	ProblemDetails	01	404 Not Found	It is used when a client provided a URI that cannot be mapped to a valid resource URI.
				In the returned ProblemDetails structure, the "detail" attribute should convey more information about the error.

	Data type	Cardinality	Response Codes	Remarks
Response message	ProblemDetails	01	406 Not Acceptable	It is used to indicate that the server cannot provide the any of the content formats supported by the client. In the returned ProblemDetails structure, the
content				"detail" attribute should convey more information about the error.
	ProblemDetails	01	429 Too Many	It is used when a rate limiter has triggered.
			Requests	In the returned ProblemDetails structure, the "detail" attribute should convey more information about the error.

8.4.3.2 PUT

The PUT method is used to update the existing individual application mobility service. PUT method in this case has "replace" semantics. Upon successful operation, the target resource is updated with new Data Type received within the message content of the PUT request.

- NOTE 1: A service consumer, e.g. application instance, registers to the Application Mobility Service. When its served clients change (such as adding a new user), the registered service consumer needs to update the registration information of the Application Mobility Service.
- NOTE 2: A registered stateful application instance updates its application mobility registration information (i.e. contextTransferState is set to USER_CONTEXT_TRANSFER_COMPLETED) after the user context of the application instance has been transferred to another application instance.
- NOTE 3: A registered stateless application instance can update its application mobility registration information (i.e. contextTransferState is set to USER_CONTEXT_TRANSFER_COMPLETED) once the device is reported to move to the coverage of another MEC host and no user context transfer is required.

This method shall support the URI input parameters, request and response data structures, and response codes, as specified in tables 8.4.3.2-1 and 8.4.3.2-2.

Table 8.4.3.2-1: URI input parameters supported by the PUT method on this resource

Name	Data type	Cardinality	Remarks
n/a			

Tabi	e 6.4.3.2-2. Data Struc	tures support	ed by the PUT	request/response on this resource	
Request	Data type	Cardinality	Remarks		
message	RegistrationInfo	1		rmation for the registered application mobility	
content	ontent service resource.				
	Data type	Cardinality	Response Codes	Remarks	
	RegistrationInfo	1	200 OK	Upon success, the returned response message content contains data type describing the updated application mobility service.	
Response message content	ProblemDetails	01	400 Bad Request	It is used to indicate that incorrect parameters were passed to the request. In the returned ProblemDetails structure, the "detail" attribute should convey more information about the error.	
	ProblemDetails	01	401 Unauthorized	It is used when the client did not submit credentials. In the returned ProblemDetails structure, the "detail" attribute should convey more information about the error.	

Table 8.4.3.2-2: Data structures supported by the PUT request/response on this resource

33

	Data type	Cardinality	Response	Remarks
		-	Codes	T I
	ProblemDetails	1	403 Forbidden	The operation is not allowed given the current status of the resource.
				More information shall be provided in the "detail" attribute of the "ProblemDetails" structure.
	ProblemDetails	01	404 Not Found	It is used when a client provided a URI that cannot be mapped to a valid resource URI.
				In the returned ProblemDetails structure, the "detail" attribute should convey more information about the error.
	ProblemDetails	01	406 Not Acceptable	It is used to indicate that the server cannot provide the any of the content formats supported by the client.
				In the returned ProblemDetails structure, the "detail" attribute should convey more information about the error.
Response message	ProblemDetails	01	412 Precondition Failed	It is used when a condition has failed during conditional requests, e.g. when using Etags to avoid write conflicts when using PUT.
content				In the returned ProblemDetails structure, the "detail" attribute should convey more information about the error.
	ProblemDetails	01	422 Unprocessable Content	It is used to indicate that the server understands the content type of the request message content and that the syntax of the request message content is correct but that the server is unable to process the contained instructions. This error condition can occur if an JSON request message content is syntactically correct but semantically incorrect, for example if the target area for the request is considered too large. This error condition can also occur if the capabilities required by the request are not supported. In the returned ProblemDetails structure, the "detail" attribute should convey more
	ProblemDetails	01	429 Too Many Requests	information about the error. It is used when a rate limiter has triggered.
				In the returned ProblemDetails structure, the "detail" attribute should convey more information about the error.

8.4.3.3 PATCH

Not applicable.

8.4.3.4 POST

Not applicable.

8.4.3.5 DELETE

The DELETE method is used to deregister the individual application mobility service, and delete the resource that represents the individual application mobility service.

This method shall support the URI input parameters, request and response data structures, and response codes, as specified in tables 8.4.3.5-1 and 8.4.3.5-2.

35

Name	Data type	Cardinality	Remarks
n/a			

Table 8.4.3.5-2: Data structures supported by the DELETE request/response on this resource

Request	Data type	Cardinality		Remarks
message content	n/a			
	Data type	Cardinality	Response Codes	Remarks
	n/a		204 No Content	Upon success, a response 204 No Content with empty message content is returned.
	ProblemDetails	01	401 Unauthorized	It is used when the client did not submit credentials.
				In the returned ProblemDetails structure, the "detail" attribute should convey more information about the error.
	ProblemDetails	1	403 Forbidden	The operation is not allowed given the current status of the resource.
Response message content				More information shall be provided in the "detail" attribute of the "ProblemDetails" structure.
	ProblemDetails	01	404 Not Found	It is used when a client provided a URI that cannot be mapped to a valid resource URI.
				In the returned ProblemDetails structure, the "detail" attribute should convey more information about the error.
	ProblemDetails	01	429 Too Many Requests	It is used when a rate limiter has triggered.
				In the returned ProblemDetails structure, the "detail" attribute should convey more information about the error.

8.5 Resource: deregister application mobility service task

8.5.1 Description

This resource represents the deregister task of application mobility service. When the service consumer registers the Application Mobility Service with the expiryTime attribute present and its value greater than 0, this resource is invoked and performs application mobility service deregistration on expiry of the timer.

NOTE: The deregister application mobility service task is used to clean-up the registered application mobility service resource allocated to the service consumer once the timer expires.

8.5.2 Resource definition

 $Resource \ URI: \ {apiRoot}/amsi/v1/app_mobility_services/{appMobilityServiceId}/deregister_task$

This resource shall support the resource URI variables defined in table 8.5.2-1.

Table 8.5.2-1: Resource URI variables for resource "deregister application mobility service task"

Name	Definition
apiRoot	See clause 8.2
appMobilityServiceId	It uniquely identifies the created individual application mobility service

8.5.3 Resource methods

8.5.3.1 GET

Not applicable.

8.5.3.2 PUT

Not applicable.

8.5.3.3 PATCH

Not applicable.

8.5.3.4 POST

The POST method is to trigger deregistration of the application mobility service on expiry of the timer associated with the service.

This method shall support the URI input parameters, request and response data structures, and response codes, as specified in tables 8.5.3.4-1 and 8.5.3.4-2.

Table 8.5.3.4-1: URI input parameters supported by the POST method on this resource

Name	Data type	Cardinality	Remarks
n/a			

Table 8.5.3.4-2: Data structures supported by the POST request/response on this resource

Request	Data type	Cardinality		Remarks
message	n/a			
content	Data type	Cardinality	Response	Remarks
	Data type	Cardinality	codes	Kentarka
	n/a	0	204 No Content	The request is acknowledged.
				The response message content shall be empty.
	ProblemDetails	01	401 Unauthorized	It is used when the client did not submit credentials.
				In the returned ProblemDetails structure, the "detail" attribute should convey more information about the error.
Response	ProblemDetails	1	403 Forbidden	The operation is not allowed given the current status of the resource.
message content				More information shall be provided in the "detail" attribute of the "ProblemDetails" structure.
	ProblemDetails	01	404 Not Found	It is used when a client provided a URI that cannot be mapped to a valid resource URI.
				In the returned ProblemDetails structure, the "detail" attribute should convey more information about the error.
	ProblemDetails	01	406 Not Acceptable	It is used to indicate that the server cannot provide the any of the content formats supported by the client.
				In the returned ProblemDetails structure, the "detail" attribute should convey more information about the error.

	Data type	Cardinality	Response codes	Remarks
Response message content	ProblemDetails		Requests	It is used when a rate limiter has triggered. In the returned ProblemDetails structure, the "detail" attribute should convey more information about the error.

37

8.5.3.5 DELETE

Not applicable.

8.6 Resource: subscriptions

8.6.1 Description

This resource contains various resources related to subscriptions for notifications.

8.6.2 Resource definition

Resource URI:

{apiRoot}/amsi/v1/subscriptions/

This resource shall support the resource URI variables defined in table 8.6.2-1.

Table 8.6.2-1: Resource URI variables for resource "subscriptions"

Name	Definition
apiRoot	See clause 8.2

8.6.3 Resource methods

8.6.3.1 GET

The GET method is used to retrieve information about the subscriptions for this requestor. Upon success, the response message content contains the list of links to the subscriptions that are present for the requestor.

This method shall support the URI query parameters, request and response data structures, and response codes, as specified in tables 8.6.3.1-1 and 8.6.3.1-2.

Table 8.6.3.1-1: URI input parameters supported by the GET method on this resource

Name	Data type	Cardinality	Remarks	
subscriptionType	String		Query parameter to filter on a specific subscription type	
			Permitted values:	
			mobility_proc Mobility Procedure	
			 adj_app_info Adjacent Application Info 	

Request	Data type	Cardinality		Remarks
message	n/a			
content	Data tura	Condinality	Deenenee	Remarks
	Data type	Cardinality	Response Codes	Remarks
	SubscriptionLinkList	1	200 OK	Upon success, the returned response message content contains the list of links to requestor's subscriptions.
	ProblemDetails	01	400 Bad Request	It is used to indicate that incorrect parameters were passed to the request.
				In the returned ProblemDetails structure, the "detail" attribute should convey more information about the error.
	ProblemDetails	01	401 Unauthorized	It is used when the client did not submit credentials.
				In the returned ProblemDetails structure, the "detail" attribute should convey more information about the error.
Response	ProblemDetails	1	403 Forbidden	The operation is not allowed given the current status of the resource.
message content				More information shall be provided in the "detail" attribute of the "ProblemDetails" structure.
	ProblemDetails	01	404 Not Found	It is used when a client provided a URI that cannot be mapped to a valid resource URI.
				In the returned ProblemDetails structure, the "detail" attribute should convey more information about the error.
	ProblemDetails	01	406 Not Acceptable	It is used to indicate that the server cannot provide the any of the content formats supported by the client.
				In the returned ProblemDetails structure, the "detail" attribute should convey more information about the error.
	ProblemDetails	01	429 Too Many	It is used when a rate limiter has triggered.
			Requests	In the returned ProblemDetails structure, the "detail" attribute should convey more information about the error.

Table 8.6.3.1-2: Data structures supported by the GET request/response on this resource

8.6.3.2 PUT

Not applicable.

8.6.3.3 PATCH

Not applicable.

8.6.3.4 POST

The POST method is used to create a new subscription to Application Mobility Service notifications. Upon success, the response message content contains description of the created subscription.

This method shall support the request and response data structures, and response codes, as specified in table 8.6.3.4-1.

Table 8.6.3.4-1: Data structures supported by the POST request/response on this resource

	Data type	Cardinality		Remarks
Request message content	{NotificationSubscription}	ssage content contains data type of the specific cription that is to be created, where the data listed below and defined in clauses 7.3.2 ProcedureSubscription. htAppInfoSubscription.		
	Data type	Cardinality	Response Codes	Remarks
	{NotificationSubscription}	1	201 Created	Indicates successful resource creation, where the resource URI shall be returned in the HTTP Location header field. In the returned NotificationSubscription structure, the created subscription is described using the appropriate data type from the list below and as defined in clauses 7.3.2 through 7.3.4:
				MobilityProcedureSubscription.
		0.1		AdjacentAppInfoSubscription.
	ProblemDetails	01	400 Bad Request	It is used to indicate that incorrect parameters were passed to the request. In the returned ProblemDetails structure, the "detail" attribute should convey more information about the error.
	ProblemDetails	01	401	It is used when the client did not submit
Response message			Unauthorized	credentials. In the returned ProblemDetails structure, the "detail" attribute should convey more information about the error.
content	ProblemDetails	1	403 Forbidden	The operation is not allowed given the current status of the resource. More information shall be provided in the "detail" attribute of the "ProblemDetails" structure.
	ProblemDetails	01	404 Not Found	It is used when a client provided a URI that cannot be mapped to a valid resource URI. In the returned ProblemDetails structure, the "detail" attribute should convey more information about the error.
	ProblemDetails	01	406 Not Acceptable	It is used to indicate that the server cannot provide the any of the content formats supported by the client. In the returned ProblemDetails structure, the "detail" attribute should convey more information about the error.
	ProblemDetails	01	415 Unsupported Media Type	It is used to indicate that the server or the client does not support the content type of the message content. In the returned ProblemDetails structure, the
				"detail" attribute should convey more information about the error.

	Data type	Cardinality	Response Codes	Remarks
Response message content	ProblemDetails	01	422 Unprocessable Content	It is used to indicate that the server understands the content type of the request message content and that the syntax of the request message content is correct but that the server is unable to process the contained instructions. This error condition can occur if an JSON request message content is syntactically correct but semantically incorrect, for example if the target area for the request is considered too large. This error condition can also occur if the capabilities required by the request are not supported. In the returned ProblemDetails structure, the "detail" attribute should convey more information about the error.
	ProblemDetails	01	429 Too Many Requests	It is used when a rate limiter has triggered.
				In the returned ProblemDetails structure, the "detail" attribute should convey more
				information about the error.

8.6.3.5 DELETE

Not applicable.

8.7 Resource: individual subscription

8.7.1 Description

This resource represents an individual subscription to notifications related to AMS event.

8.7.2 Resource definition

Resource URI: {apiRoot}/amsi/v1/subscriptions/{subscriptionId}

This resource shall support the resource URI variables defined in table 8.7.2-1.

Table 8.7.2-1: Resource URI variables for resource "individual subscription"

Name	Definition
apiRoot	See clause 8.2
subscriptionId	Identifier of this subscription.

8.7.3 Resource methods

8.7.3.1 GET

The GET method is used to retrieve information about this subscription. Upon success, the response message content contains the data type describing the subscription.

This method shall support the URI query parameters, request and response data structures, and response codes, as specified in tables 8.7.3.1-1 and 8.7.3.1-2.

41

Name	Data type	Cardinality	Remarks
n/a			

Table 8.7.3.1-2: Data structures supported by the GET request/response on this resource

Request	Data type	Cardinality		Remarks
message content	n/a			
	Data type	Cardinality	Response Codes	Remarks
	{NotificationSubscription}	1	200 OK	Upon success, the returned response message content contains data type describing the specific AMS event subscription. The allowed data types for subscriptions are defined in clauses 7.3.2 and 7.3.3 as follows: • MobilityProcedureSubscription. • AdjacentAppInfoSubscription.
	ProblemDetails	01	400 Bad Request	It is used to indicate that incorrect parameters were passed to the request. In the returned ProblemDetails structure, the
	ProblemDetails	01	401	"detail" attribute should convey more information about the error. It is used when the client did not submit
Response			Unauthorized	credentials. In the returned ProblemDetails structure, the "detail" attribute should convey more information about the error.
message content	ProblemDetails	1	403 Forbidden	The operation is not allowed given the current status of the resource. More information shall be provided in the "detail" attribute of the "ProblemDetails" structure.
	ProblemDetails	01	404 Not Found	It is used when a client provided a URI that cannot be mapped to a valid resource URI. In the returned ProblemDetails structure, the "detail" attribute should convey more information about the error.
	ProblemDetails	01	406 Not Acceptable	It is used to indicate that the server cannot provide the any of the content formats supported by the client. In the returned ProblemDetails structure, the "detail" attribute should convey more information about the error.
	ProblemDetails	01	429 Too Many Requests	It is used when a rate limiter has triggered. In the returned ProblemDetails structure, the "detail" attribute should convey more information about the error.

8.7.3.2 PUT

The PUT method is used to update the existing individual subscription. PUT method in this case has "replace" semantics. Upon successful operation, the target resource is updated with new subscription parameters received within the message content of the PUT request.

This method shall support the URI query parameters, request and response data structures, and response codes, as specified in tables 8.7.3.2-1 and 8.7.3.2-2.

Table 8.7.3.2-1: URI input parameters supported by the PUT method on this resource

Name	Data type	Cardinality	Remarks
n/a			

Table 8.7.3.2-2: Data structures supported by the PUT request/response on this resource

	Data type	Cardinality		Remarks	
-	{NotificationSubscription}	1	Updated Notifica	tionSubscription is included as the request	
Request	, , , , , , , , , , , , , , , , , , , ,			t. The allowed data types for subscriptions are	
message				es 7.3.2 and 7.3.3 as follows:	
content			MobilityProcedureSubscription.		
				htAppInfoSubscription.	
	Data type	Cardinality	Response	Remarks	
			Codes		
	{NotificationSubscription}	1	200 OK	Upon success, the returned response	
				message content contains data type	
				describing the updated subscription. The	
				allowed data types for subscriptions are	
				defined in clauses 7.3.2 and 7.3.3 as follows:	
				 MobilityProcedureSubscription. 	
				 AdjacentAppInfoSubscription. 	
	ProblemDetails	01	400 Bad	It is used to indicate that incorrect parameters	
			Request	were passed to the request.	
				In the returned ProblemDetails structure, the	
				"detail" attribute should convey more	
				information about the error.	
	ProblemDetails	01	401	It is used when the client did not submit	
		-	Unauthorized	credentials.	
Response				In the returned ProblemDetails structure, the	
message				"detail" attribute should convey more	
content				information about the error.	
content	ProblemDetails	1	403 Forbidden	The operation is not allowed given the current	
				status of the resource.	
				More information shall be provided in the	
				"detail" attribute of the "ProblemDetails"	
	Decklass Details	0.4		structure.	
	ProblemDetails	01	404 Not Found	It is used when a client provided a URI that	
				cannot be mapped to a valid resource URI.	
				In the returned ProblemDetails structure, the	
				"detail" attribute should convey more	
				information about the error.	
	ProblemDetails	01	406 Not	It is used to indicate that the server cannot	
			Acceptable	provide the any of the content formats	
				supported by the client.	
				In the returned ProblemDetails structure, the	
				"detail" attribute should convey more	
				information about the error.	

	Data type	Cardinality	Response Codes	Remarks
	ProblemDetails	01	412 Precondition Failed	It is used when a condition has failed during conditional requests, e.g. when using Etags to avoid write conflicts when using PUT. In the returned ProblemDetails structure, the "detail" attribute should convey more information about the error.
Response message content	ProblemDetails	01	422 Unprocessable Content	It is used to indicate that the server understands the content type of the request message content and that the syntax of the request message content is correct but that the server is unable to process the contained instructions. This error condition can occur if a JSON request message content is syntactically correct but semantically incorrect, for example if the target area for the request is considered too large. This error condition can also occur if the capabilities required by the request are not supported. In the returned ProblemDetails structure, the "detail" attribute should convey more information about the error.
	ProblemDetails	01	429 Too Many Requests	It is used when a rate limiter has triggered. In the returned ProblemDetails structure, the
				"detail" attribute should convey more information about the error.

8.7.3.3 PATCH

Not applicable.

8.7.3.4 POST

Not applicable.

8.7.3.5 DELETE

The DELETE method is used to cancel the existing individual subscription. Cancellation can be made by deleting the resource that represents existing individual subscription.

This method shall support the URI query parameters, request and response data structures, and response codes, as specified in tables 8.7.3.5-1 and 8.7.3.5-2.

Table 8.7.3.5-1: URI input parameters supported by the DELETE method on this resource

Name	Data type	Cardinality	Remarks
n/a			

Request	Data type	Cardinality		Remarks
message content	n/a			
	Data type	Cardinality	Response Codes	Remarks
	n/a		204 No Content	Upon success, a response 204 No Content with empty response message content is returned.
	ProblemDetails	01	401 Unauthorized	It is used when the client did not submit credentials.
				In the returned ProblemDetails structure, the "detail" attribute should convey more information about the error.
	ProblemDetails	1	403 Forbidden	The operation is not allowed given the current status of the resource.
Response message content				More information shall be provided in the "detail" attribute of the "ProblemDetails" structure.
	ProblemDetails	01	404 Not Found	It is used when a client provided a URI that cannot be mapped to a valid resource URI.
				In the returned ProblemDetails structure, the "detail" attribute should convey more information about the error.
	ProblemDetails	01	429 Too Many Requests	It is used when a rate limiter has triggered.
				In the returned ProblemDetails structure, the "detail" attribute should convey more information about the error.

Table 8.7.3.5-2: Data structures supported by the DELETE request/response on this resource

8.8 Resource: adjacent application instances

8.8.1 Description

This resource represents the information of adjacent application instances. A service consumer can use the API of the Application Mobility Service to query the information about the adjacent application instance(s). For a specific application instance, adjacent application instance instantiated from the same AppD with it.

8.8.2 Resource definition

Resource URI: {apiRoot}/amsi/v1/queries/adjacent_app_instances

This resource shall support the resource URI variables defined in table 8.8.2-1.

Table 8.8.2-1: Resource URI variables for resource

Name	Definition
apiRoot	See clause 8.2

8.8.3 Resource methods

8.8.3.1 GET

The GET method is to retrieve the information of adjacent application instances. Upon success, the response message content contains the list of available application instance information.

This method shall support the URI input parameters, request and response data structures, and response codes, as specified in tables 8.8.3.1-1 and 8.8.3.1-2.

Table 8.8.3.1-1: URI input parameters supported by the GET method on this resource

Name	Cardinality	Remarks
filter	01	Attribute-based filtering parameters according to ETSI GS MEC 009 [4]. The API producer shall support receiving filtering parameters as part of the URI query string. All attribute names that appear in the AdjacentAppInstanceInfo and in data types referenced from it shall be supported in attribute-based filtering parameters. See clause 6.19 in ETSI GS MEC 009 [4] for details.
All_fields	01	Include all complex attributes in the response. See clause 6.18 in ETSI GS MEC 009 [4] for details. The API producer shall support this parameter.
Fields	01	Complex attributes to be included into the response. See clause 6.18 in ETSI GS MEC 009 [4] for details. The API producer should support this parameter.
Exclude_fields	01	Complex attributes to be excluded from the response. See clause 6.18 in ETSI GS MEC 009 [4] for details. The API producer should support this parameter.
Exclude_default	01	Indicates to exclude the following complex attributes from the response. See clause 6.18 in ETSI GS MEC 009 [4] for details. The API producer shall support this parameter. The following attributes shall be excluded from the AdjacentAppInstanceInfo structure in the response message content if this parameter is provided, or none of the parameters "all_fields", "fields", "exclude_fields", "exclude_default" are provided: - n/a

Table 8.8.3.1-2: Data structures supported by the GET request/response on this resource

Request	Data type	Cardinality		Remarks
message content	n/a	0	The method is to q	uery the information of application instances.
	Data type	Cardinality	Response codes	Remarks
	AdjacentAppInstan ceInfo	0N	200 OK	Information about zero or more adjacent application instances was queried successfully.
				The response message content shall contain in an array the representations of zero or more adjacent application instance information.
	ProblemDetails	01	400 Bad Request	It is used to indicate that incorrect parameters were passed to the request.
				In the returned ProblemDetails structure, the "detail" attribute should convey more information about the error.
Response message content	ProblemDetails	01	401 Unauthorized	It is used when the client did not submit credentials.
				In the returned ProblemDetails structure, the "detail" attribute should convey more information about the error.
	ProblemDetails	1	403 Forbidden	The operation is not allowed given the current status of the resource.
				More information shall be provided in the "detail" attribute of the "ProblemDetails" structure.
	ProblemDetails	01	404 Not Found	It is used when a client provided a URI that cannot be mapped to a valid resource URI.
				In the returned ProblemDetails structure, the "detail" attribute should convey more information about the error.

	Data type	Cardinality	Response codes	Remarks
Response message	ProblemDetails	01	406 Not Acceptable	It is used to indicate that the server cannot provide the any of the content formats supported by the client. In the returned ProblemDetails structure, the
content				"detail" attribute should convey more information about the error.
	ProblemDetails	01	429 Too Many Requests	It is used when a rate limiter has triggered.
				In the returned ProblemDetails structure, the "detail" attribute should convey more information about the error.

8.8.3.2 PUT

Not applicable.

8.8.3.3 PATCH

Not applicable.

8.8.3.4 POST

Not applicable.

8.8.3.5 DELETE

Not applicable.

8.9 Resource: notification endpoint

8.9.1 Description

This resource represents a notification endpoint, which is mapped to the procedure of "notify application mobility", or "notify adjacent application information". The producer can use this resource to send notifications related to Application Mobility Service events to a subscribed consumer.

8.9.2 Resource definition

The resource of call back URI is provided by the subscriber when subscribing to the notification.

Resource URI variables for this resource are defined in table 8.9.2-1.

Table 8.9.2-1: Resource URI variables for the resource

Name	Definition
n/a	

8.9.3 Resource methods

8.9.3.1 GET

Not applicable.

8.9.3.2 PUT

Not applicable.

8.9.3.3 PATCH

Not applicable.

8.9.3.4 POST

The POST method delivers a notification from the AMS resource to the subscriber.

This method shall follow the provisions specified in tables 8.9.3.4-1 and 8.9.3.4-2 for URI parameters, request and response data structures, and response codes.

Table 8.9.3.4-1: URI query parameters supported by POST method on this resource

Name	Data type	Cardinality	Remarks
n/a			

Table 8.9.3.4-2: Data structures supported by POST request/response on this resource

	Data type	Cardinality		Remarks	
Request message content	{Notification}	1	 A notification of an event related to the specific AMS event, where the data type options are listed below and defined in clauses 7.4.2 through 7.4.4: MobilityProcedureNotification. AdjacentAppInfoNotification. ExpiryNotification 		
	Data type	Cardinality	Response codes	Remarks	
	n/a		204 No Content	The notification was delivered successfully. The response message content shall be empty.	
	ProblemDetails	01	401 Unauthorized	It is used when the client did not submit credentials.	
				In the returned ProblemDetails structure, the "detail" attribute should convey more information about the error.	
Beenenee	ProblemDetails	1	403 Forbidden	The operation is not allowed given the current status of the resource.	
Response message content				More information shall be provided in the "detail" attribute of the "ProblemDetails" structure.	
	ProblemDetails	01	404 Not Found	It is used when a client provided a URI that cannot be mapped to a valid resource URI.	
				In the returned ProblemDetails structure, the "detail" attribute should convey more information about the error.	
	ProblemDetails	01	429 Too Many Requests	It is used when a rate limiter has triggered.	
				In the returned ProblemDetails structure, the "detail" attribute should convey more information about the error.	

8.9.3.5 DELETE

Not applicable.

47

A.1 Application mobility

A.1.1 Introduction

MEC is a managed distributed cloud system consisting of system level, host level and network level functional entities. MEC orchestrator as the key system level management entity is in charge of maintaining an overall view of the MEC system, including the hosts, the physical resources, services and system topology. It is also in charge of selecting the MEC host for application instantiation (see ETSI GS MEC 003 [3]).

MEC application mobility includes the support for the transfer of the user context (i.e. user specific application state) from the source MEC host to the target MEC host, and the ability of the MEC system to instantiate the application in the target MEC host as a consequence of a UE mobility event. Figure A.1.1-1 illustrates the involved actors in MEC application mobility.

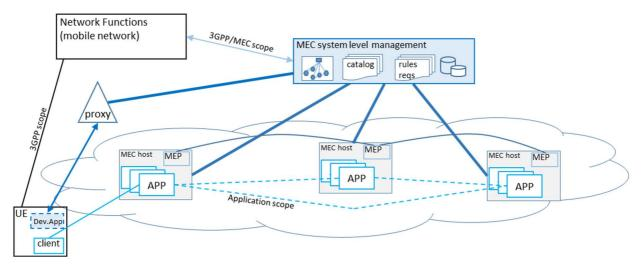




Figure A.1.1-1: Actors in MEC application mobility - Intra-MEC system scope

MEC system level management is connected to the mobile system e.g. to subscribe to the events of interest and to influence the routing in the data plane. MEC system level management, specifically the MEC orchestrator, is connected to all MEC hosts in the system (via host level management), and has the visibility and control over the hosts and can decide the instantiation and termination of the applications in those hosts.

NOTE 1: All interactions between the MEC system and the mobile system are currently not specified.

MEC Platforms (MEP) in different MEC hosts of the MEC system may be connected, provided that the MEPs support the platform-to-platform interface over Mp3 reference point. In the presence of Mp3 MEPs could exchange information via Mp3 to trigger the instantiation and the termination of the applications instances as part of application mobility support procedure.

NOTE 2: Platform-to-platform interface over Mp3 reference point is currently not specified.

A device application, if present in the UE, is connected to the user application lifecycle management proxy via Mx2 reference point, which in turn is connected to the MEC system level management for a specific MEC application's lifecycle management procedures. Via Mx2 to the device application may trigger the instantiation of the application instance as part of user application lifecycle management procedure.

The application client in the UE is connected to its server application instance in a MEC host. The application client in the UE is not expected to be edge aware, i.e. the client is agnostic to the deployment of the server application in the network edge.

49

Instances of the same MEC application in different MEC hosts may be connected to each other, provided that the application is designed for a distributed deployment and the MEC operator provides them with the connectivity.

A.1.2 Application availability in the target host

Application needs to be made available in the target MEC host in an event where the selected target does not have the desired application in place to serve the user(s) who is relocated to the said MEC host.

Once the target MEC host has been selected, the MEC orchestrator can determine if instantiation of the application is required or not. MEC orchestrator has the ability to bring the application image down to the selected MEC host and get it instantiated there by the Virtualization Infrastructure Manager (VIM).

Once an instance of the application is available on the selected target MEC host, the Application Mobility Service sets up an interface of the communication link between the source application instance and the target application instance. The paired application instances then execute the user context transfer over that communication link.

A.1.3 User context transfer

For service continuity for a stateful application service, it is necessary to import the user context from the source application instance into the target application instance in the target MEC host.

As specified in clause 5.1, there are three high level implementation approaches for application state transfer:

- 1) device application assisted state transfer;
- 2) MEC assisted state transfer; and
- 3) application self-controlled state transfer.

The application state transfer is dependent on the capabilities of the application itself and of the underlying operating system of the MEC host. Both of these aspects are outside the scope of MEC specifications.

A.2 Mapping of permissions for RESTful API and resources

Table A.2-1 lists the permission categories for resources and topics in AMS API specification.

Permission identifier	Display name	Remarks
app_mobility_services	Application mobility service	Create, Query
deregister_task	Deregister application mobility service	Notify
adjacent_app_instances	Adjacent application instance information	Query
mobility_proc	Mobility procedure	Subscribe
adj_app_info	Adjacent application information	Subscribe

Table A.2-1: Definition of permissions for AMS

Table A.2-2 describes how permission identifiers can be mapped to resources in AMS RESTful API as defined in the present document.

Permission identifier	Specification
app_mobility_services	Resource:/amsi/v1/app_mobility_services
deregister_task	Resource:/amsi/v1/app_mobility_services/{appMobilityServiceId}/deregister_task
adjacent_app_instances	Resource:/amsi/v1/queries/adjacent_app_instances
mobility_proc	Resource:/amsi/v1/subscriptions
	Subscription type: MobilityProcedureSubscription
adj_app_info	Resource:/amsi/v1/subscriptions
	Subscription type: AdjacentAppInfoSubscription

Table A.2-2: Permission identifiers mapping for resource

Annex B (informative): Complementary material for API utilization

To complement the definitions for each method and resource defined in the interface clauses of the present document, ETSI MEC ISG is providing for the Application Mobility Service API a supplementary description file compliant to the OpenAPI Specification [i.2].

In case of discrepancies between the supplementary files and the related data structure definitions in the present document, the data structure definitions take precedence.

The supplementary files, relating to the present document, are located at https://forge.etsi.org/rep/mec/gs021-amsi-api.

History

	Document history				
V2.1.1	January 2020	Publication			
V2.2.1	February 2022	Publication			
V3.1.1	February 2024	Publication			