ETSI GS MEC 012 V2.2.1 (2022-02)



Multi-access Edge Computing (MEC); Radio Network Information API

Disclaimer

The present document has been produced and approved by the Multi-access Edge Computing (MEC) ETSI Industry Specification Group (ISG) and represents the views of those members who participated in this ISG. It does not necessarily represent the views of the entire ETSI membership.

Reference RGS/MEC-0012v221RnisApi

Keywords

API, MEC, RNIS

ETSI

650 Route des Lucioles F-06921 Sophia Antipolis Cedex - FRANCE

Tel.: +33 4 92 94 42 00 Fax: +33 4 93 65 47 16

Siret N° 348 623 562 00017 - APE 7112B Association à but non lucratif enregistrée à la Sous-Préfecture de Grasse (06) N° w061004871

Important notice

The present document can be downloaded from: <u>http://www.etsi.org/standards-search</u>

The present document may be made available in electronic versions and/or in print. The content of any electronic and/or print versions of the present document shall not be modified without the prior written authorization of ETSI. In case of any existing or perceived difference in contents between such versions and/or in print, the prevailing version of an ETSI deliverable is the one made publicly available in PDF format at www.etsi.org/deliver.

Users of the present document should be aware that the document may be subject to revision or change of status. Information on the current status of this and other ETSI documents is available at <u>https://portal.etsi.org/TB/ETSIDeliverableStatus.aspx</u>

If you find errors in the present document, please send your comment to one of the following services: <u>https://portal.etsi.org/People/CommiteeSupportStaff.aspx</u>

Notice of disclaimer & limitation of liability

The information provided in the present deliverable is directed solely to professionals who have the appropriate degree of experience to understand and interpret its content in accordance with generally accepted engineering or other professional standard and applicable regulations.

No recommendation as to products and services or vendors is made or should be implied.

No representation or warranty is made that this deliverable is technically accurate or sufficient or conforms to any law and/or governmental rule and/or regulation and further, no representation or warranty is made of merchantability or fitness for any particular purpose or against infringement of intellectual property rights.

In no event shall ETSI be held liable for loss of profits or any other incidental or consequential damages.

Any software contained in this deliverable is provided "AS IS" with no warranties, express or implied, including but not limited to, the warranties of merchantability, fitness for a particular purpose and non-infringement of intellectual property rights and ETSI shall not be held liable in any event for any damages whatsoever (including, without limitation, damages for loss of profits, business interruption, loss of information, or any other pecuniary loss) arising out of or related to the use of or inability to use the software.

Copyright Notification

No part may be reproduced or utilized in any form or by any means, electronic or mechanical, including photocopying and microfilm except as authorized by written permission of ETSI. The content of the PDF version shall not be modified without the written authorization of ETSI.

The copyright and the foregoing restriction extend to reproduction in all media.

© ETSI 2022. All rights reserved.

Contents

Intelle	ectual Property Rights	6
Forew	vord	6
Moda	l verbs terminology	6
1	Scope	7
2	References	7
2.1	Normative references	
2.2	Informative references	7
3	Definition of terms, symbols and abbreviations	8
3.1	Terms	
3.2	Symbols	
3.3	Abbreviations	9
4	Overview	9
5	Description of the service (informative)	10
5.1	RNIS service introduction	10
5.2	Sequence diagrams	
5.2.1	Introduction	
5.2.2	Sending a request for RAB information	
5.2.3	Sending a request for PLMN information	
5.2.4 5.2.4a	Sending a request for S1 bearer information Sending a request for Layer 2 measurements information	
5.2.4a 5.2.5	REST based subscribe-notify model	
5.2.5.1		
5.2.5.2		
5.2.5.3		
5.2.5.4		
5.2.6	Receiving RNI event notifications about cell changes	
5.2.7	Receiving RNI event notifications about Radio Access Bearer establishment	
5.2.8	Receiving RNI event notifications about Radio Access Bearer modification	
5.2.9	Receiving RNI event notifications about Radio Access Bearer release	
5.2.10	∂	
5.2.11		
5.2.12 5.2.13	6	
5.2.13		
6	Data model	
6.1	Introduction	
6.2 6.2.1	Resource data types	
6.2.1 6.2.2	Introduction Type: PlmnInfo	
6.2.3	Type: RabInfo	
6.2.4	Type: S1BearerInfo	
6.2.4a	91	
6.3	Subscription data types	27
6.3.1	Introduction	
6.3.2	Type: CellChangeSubscription	
6.3.3	Type: RabEstSubscription	
6.3.4	Type: RabModSubscription	
6.3.5	Type: RabRelSubscription	
6.3.6 6.3.7	Type: MeasRepUeSubscription	
6.3.8	Type: MeasTaSubscription Type: CaReconfSubscription	
6.3.9	Type: S1BearerSubscription	
6.3.10		

6.3.11	- Jr	
6.4	Notification data types	
6.4.1	Introduction	
6.4.2	Type: CellChangeNotification	
6.4.3	Type: RabEstNotification	
6.4.4	Type: RabModNotification	
6.4.5	Type: RabRelNotification	
6.4.6	Type: MeasRepUeNotification	
6.4.7	Type: MeasTaNotification	
6.4.8	Type: CaReconfNotification	
6.4.9	Type: ExpiryNotification	
6.4.10		
6.4.11	••	
6.4.12		
6.5	Referenced structured data types	
6.5.1	Introduction	
6.5.2	Type: LinkType	
6.5.3	Type: TimeStamp	
6.5.4	Type: AssociateId	
6.5.5	Type: Plmn	
6.5.6	Type: Ecgi	
6.5.7	Type: Nrcgi	
6.5.8	Type: RsIndexResults	
6.5.9	Type: ResultsPerSsbIndexList	
6.5.10		
6.5.11		
6.6	Referenced simple data types and enumerations	
6.6.1	Introduction	
6.6.2	Simple data types	
6.6.3 6.6.4	Enumeration: Trigger Enumeration: TriggerNr	
0.0.4		
0.0.4 7	API definition	
_	API definition	46
7	API definition Introduction	46 46
7 7.1	API definition Introduction Global definitions and resource structure	46 46 46
7 7.1 7.2	API definition Introduction Global definitions and resource structure Resource: rab_info	46 46 46 46 47
7 7.1 7.2 7.3 7.3.1	API definition Introduction Global definitions and resource structure Resource: rab_info Description.	
7 7.1 7.2 7.3 7.3.1 7.3.2	API definition Introduction Global definitions and resource structure Resource: rab_info Description Resource definition	
7 7.1 7.2 7.3 7.3.1 7.3.2 7.3.3	API definition Introduction Global definitions and resource structure Resource: rab_info Description Resource definition Resource methods	
7 7.1 7.2 7.3 7.3.1 7.3.2 7.3.3 7.3.3 7.3.3.1	API definition Introduction Global definitions and resource structure Resource: rab_info Description Resource definition Resource methods 1 GET.	
7 7.1 7.2 7.3 7.3.1 7.3.2 7.3.3 7.3.3.1 7.3.3.2	API definition Introduction Global definitions and resource structure Resource: rab_info Description Resource definition Resource methods 1 GET. 2 PUT	
7 7.1 7.2 7.3 7.3.1 7.3.2 7.3.3 7.3.3.1 7.3.3.2 7.3.3.3	API definition Introduction Global definitions and resource structure Resource: rab_info Description. Resource definition Resource methods. 1 GET. 2 PUT. 3 PATCH	
7 7.1 7.2 7.3 7.3.1 7.3.2 7.3.3 7.3.3.1 7.3.3.2 7.3.3.3 7.3.3.4	API definition Introduction Global definitions and resource structure Resource: rab_info Description Resource definition Resource methods GET PUT PUT APICH POST	$\begin{array}{c}$
7 7.1 7.2 7.3 7.3.1 7.3.2 7.3.3 7.3.3.2 7.3.3.2 7.3.3.3 7.3.3.4 7.3.3.5	API definition Introduction Global definitions and resource structure Resource: rab_info Description Resource definition Resource methods GET PUT PUT PUT PUT DEST DELETE	$\begin{array}{c}$
7 7.1 7.2 7.3 7.3.1 7.3.2 7.3.3 7.3.3.1 7.3.3.2 7.3.3.3 7.3.3.4 7.3.3.5 7.4	API definition Introduction Global definitions and resource structure Resource: rab_info Description Resource definition Resource methods GET	$\begin{array}{c}$
7 7.1 7.2 7.3.1 7.3.2 7.3.3 7.3.3.1 7.3.3.2 7.3.3.3 7.3.3.4 7.3.3.5 7.4 7.4.1	API definition Introduction Global definitions and resource structure Resource: rab_info Description Resource definition Resource methods 1 GET 2 PUT 3 PATCH 4 POST	$\begin{array}{c}$
7 7.1 7.2 7.3.1 7.3.2 7.3.3 7.3.3.1 7.3.3.2 7.3.3.3 7.3.3.4 7.3.3.5 7.4 7.4.1 7.4.1	API definition Introduction Global definitions and resource structure Resource: rab_info Description Resource definition Resource methods 1 GET 2 PUT 3 PATCH 4 POST 5 DELETE Resource: plmn_info Description Resource definition	$\begin{array}{c}$
7 7.1 7.2 7.3.1 7.3.2 7.3.3 7.3.3.1 7.3.3.2 7.3.3.3 7.3.3.4 7.3.3.5 7.4 7.4.1 7.4.2 7.4.3	API definition Introduction Global definitions and resource structure Resource: rab_info Description Resource definition Resource methods 1 GET 2 PUT	$\begin{array}{c}$
7 7.1 7.2 7.3.1 7.3.2 7.3.3 7.3.3.1 7.3.3.2 7.3.3.3 7.3.3.4 7.3.3.5 7.4 7.4.1 7.4.2 7.4.3 7.4.3.1	API definition Introduction Global definitions and resource structure Resource: rab_info Description Resource definition Resource methods 1 GET 2 PUT 3 PATCH 4 POST 5 DELETE Resource: plmn_info	$\begin{array}{c}$
7 7.1 7.2 7.3.1 7.3.2 7.3.3 7.3.3.1 7.3.3.2 7.3.3.3 7.3.3.4 7.3.3.5 7.4 7.4.1 7.4.2 7.4.3 7.4.3.1 7.4.3.2	API definition Introduction	$\begin{array}{c}$
7 7.1 7.2 7.3 7.3.1 7.3.2 7.3.3 7.3.3.1 7.3.3.2 7.3.3.3 7.3.3.4 7.3.3.5 7.4 7.4.1 7.4.2 7.4.3 7.4.3.1 7.4.3.2 7.4.3.3	API definition Introduction Global definitions and resource structure Resource: rab_info Description Resource definition Resource methods 1 GET 2 PUT 3 PATCH 4 POST 5 DELETE Resource: plmn_info Description Resource definition Resource definition Resource methods 1 GET 2 PUT 3 PATCH	$\begin{array}{c}$
7 7.1 7.2 7.3 7.3.1 7.3.2 7.3.3 7.3.3.1 7.3.3.2 7.3.3.3 7.3.3.4 7.3.3.5 7.4 7.4.1 7.4.2 7.4.3 7.4.3.1 7.4.3.2 7.4.3.3 7.4.3.4	API definition Introduction Global definitions and resource structure Resource: rab_info Description Resource definition Resource methods 1 GET 2 PUT 3 PATCH 4 POST 5 DELETE Resource: plmn_info Description Resource definition Resource definition Resource methods 1 GET 2 PUT 3 PATCH 4 POST 5 DELETE 7 DELETE 7 DELETE 8 Resource methods 1 GET 2 PUT 3 PATCH 4 POST	$\begin{array}{c}$
7 7.1 7.2 7.3 7.3.1 7.3.2 7.3.3 7.3.3.1 7.3.3.2 7.3.3.3 7.3.3.4 7.3.3.5 7.4 7.4.1 7.4.2 7.4.3 7.4.3.1 7.4.3.2 7.4.3.3 7.4.3.4 7.4.3.2	API definition. Introduction Global definitions and resource structure Resource: rab_info Description Resource definition Resource methods 1 GET 2 PUT 3 PATCH 4 POST 5 DELETE Resource: plmn_info Description Resource definition Resource definition Resource methods 1 GET 2 PUT 3 PATCH 4 POST 5 DELETE 8 PATCH 4 POST 5 DELETE 5 DELETE 6 PUT 5 DELETE 9 PUT 1 GET 1 GET 1 GET 2 PUT 3 PATCH 4 POST 5 DELETE 5 DELETE	$\begin{array}{c}$
7 7.1 7.2 7.3 7.3.1 7.3.2 7.3.3 7.3.3.1 7.3.3.2 7.3.3.3 7.3.3.4 7.3.3.5 7.4 7.4.1 7.4.2 7.4.3 7.4.3.1 7.4.3.2 7.4.3.3 7.4.3.4 7.4.3.5 7.5	API definition Introduction Global definitions and resource structure Resource: rab_info Description Resource definition Resource methods 1 GET 2 PUT 3 PATCH 4 POST 5 DELETE Resource: plmn_info Description Resource definition Resource definition Resource methods 1 GET 2 PUT 3 PATCH 4 POST 5 DELETE 8 Resource methods 1 GET 2 PUT 3 PATCH 4 POST 5 DELETE 5 DELETE 8 Resource methods 1 GET 4 POST 5 DELETE 5 DELETE 8 Resource : sl_bearer_info 8 Resource: sl_bearer_info	$\begin{array}{c}$
7 7.1 7.2 7.3.1 7.3.2 7.3.3 7.3.3.1 7.3.3.2 7.3.3.3 7.3.3.4 7.3.3.5 7.4 7.4.1 7.4.2 7.4.3 7.4.3.1 7.4.3.2 7.4.3.3 7.4.3.4 7.4.3.5 7.5 7.5.1	API definition Introduction Global definitions and resource structure Resource: rab_info Description Resource definition Resource methods 1 GET 2 PUT 3 PATCH 4 POST 5 DELETE Resource definition Resource: plmn_info Description Resource methods 1 GET 2 PUT 3 PATCH 4 POST 5 DELETE Resource intion Resource methods 1 GET 2 PUT 3 PATCH 4 POST 5 DELETE 8 POST 9 PUT 3 PATCH 4 POST 5 DELETE Resource is 1_bearer_info Description	$\begin{array}{c}$
7 7.1 7.2 7.3.1 7.3.2 7.3.3 7.3.3.1 7.3.3.2 7.3.3.3 7.3.3.4 7.3.3.5 7.4 7.4.1 7.4.2 7.4.3 7.4.3.1 7.4.3.2 7.4.3.3 7.4.3.4 7.4.3.5 7.5.1 7.5.1 7.5.2	API definition Introduction Global definitions and resource structure Resource: rab_info Description Resource definition Resource methods 1 GET 2 PUT 3 PATCH 4 POST 5 DELETE Resource plmn_info Description Resource definition Resource methods 1 GET 2 PUT 3 PATCH 4 POST 5 DELETE 7 PUT 4 POST 5 DELETE 7 PUT 9 PUT	$\begin{array}{c}$
7 7.1 7.2 7.3.1 7.3.2 7.3.3 7.3.3.1 7.3.3.2 7.3.3.3 7.3.3.4 7.3.3.5 7.4 7.4.1 7.4.2 7.4.3 7.4.3.1 7.4.3.2 7.4.3.3 7.4.3.4 7.4.3.5 7.5.1 7.5.2 7.5.3	API definition Introduction Global definitions and resource structure Resource: rab_info Description Resource methods 1 GET 2 PUT 3 PATCH 4 POST 5 DELETE Resource: plmn_info Description Resource definition Resource definition 2 PUT 3 PATCH 4 POST 5 DELETE 5 DELETE 6 Resource methods 1 GET 2 PUT 3 PATCH 4 POST 5 DELETE 5 DELETE 6 Resource is 1_bearer_info 5 DELETE 6 Resource is 1_bearer_info	$\begin{array}{c}$
7 7.1 7.2 7.3 7.3.1 7.3.2 7.3.3 7.3.3.1 7.3.3.2 7.3.3.3 7.3.3.4 7.3.3.5 7.4 7.4.1 7.4.2 7.4.3 7.4.3 7.4.3.1 7.4.3.2 7.4.3.3 7.4.3.4 7.4.3.5 7.5.1 7.5.2 7.5.3 7.5.3.1	API definition Introduction Global definitions and resource structure Resource: rab_info Description Resource definition Resource methods 1 GET 2 PUT 3 PATCH 4 POST 5 DELETE Resource: plmn_info Description Resource definition Resource definition Resource methods 1 GET 2 PUT 3 PATCH 4 POST 5 DELETE Resource methods 1 GET 2 PUT 3 PATCH 4 POST 5 DELETE 8 Resource: sl_bearer_info Description 7 DELETE 8 Resource: sl_bearer_info 9 DELETE 7 Resource: sl_bearer_info 7 Description 7 Resource: sl_bearer_info 7 Description 7 Resource: sl_bearer_info 7 DELETE 7 Resource: sl_bearer_info 7 DESCRIPTION 7 DES	$\begin{array}{c}$
7 7.1 7.2 7.3 7.3.1 7.3.2 7.3.3 7.3.3 7.3.3.2 7.3.3.2 7.3.3.2 7.3.3.2 7.3.3.3 7.3.3.4 7.3.3.5 7.4 7.4.1 7.4.2 7.4.3 7.4.3 7.4.3.2 7.4.3.3 7.4.3.4 7.4.3.5 7.5.1 7.5.2 7.5.3 7.5.3.1 7.5.3.2	API definition Introduction Global definitions and resource structure Resource: rab_info Description Resource definition Resource methods 1 GET 2 PUT 3 PATCH 4 POST 5 DELETE Resource of efinition Resource: plmn_info Description Resource: plmn_info Description Resource definition Resource definition Resource definition Resource definition Resource definition Resource definition Resource methods 1 GET 2 PUT 3 PATCH 4 POST 5 DELETE Resource: sl_bearer_info Description Resource definition Resource definition Resource definition Resource definition Resource definition Resource definition Resource definiti	$\begin{array}{c}$
7 7.1 7.2 7.3 7.3.1 7.3.2 7.3.3 7.3.3.1 7.3.3.2 7.3.3.3 7.3.3.4 7.3.3.5 7.4 7.4.1 7.4.2 7.4.3 7.4.3 7.4.3 7.4.3.3 7.4.3.3 7.4.3.3 7.4.3.3 7.4.3.3 7.4.3.3 7.5.5 7.5.1 7.5.2 7.5.3 7.5.3.1 7.5.3.2 7.5.3.3	API definition	$\begin{array}{c}$
7 7.1 7.2 7.3 7.3.1 7.3.2 7.3.3 7.3.3 7.3.3.2 7.3.3.2 7.3.3.2 7.3.3.2 7.3.3.2 7.3.3.2 7.3.3.2 7.3.3.2 7.3.3.2 7.3.3.2 7.4.1 7.4.2 7.4.3 7.4.3.1 7.4.3.2 7.4.3.3 7.4.3.4 7.4.3.5 7.5.1 7.5.2 7.5.3 7.5.3.1 7.5.3.2	API definition Introduction Global definitions and resource structure Resource: rab_info Description Resource definition Resource methods 1 GET 2 PUT 3 PATCH 4 POST 5 DELETE Resource definition Resource: plmn_info Description Resource definition Resource definition Resource methods 1 GET 2 PUT 3 PATCH 4 POST 5 DELETE Resource effinition Resource methods 1 GET 2 PUT 3 PATCH 4 POST 5 DELETE Resource s1_bearer_info Description Resource effinition Resource definition Resource definition Resource efficiention Resource methods 1 <td>$\begin{array}{c}$</td>	$\begin{array}{c}$

7.5a.2 Resource definition 54 7.5a.3 Resource methods 54 7.5a.3.1 GET 56 7.5a.3.2 PUT 56 7.5a.3.3 PATCH 56 7.5a.3.4 POST 56 7.5a.3.5 DELETE 56 7.5a.3.5 DELETE 56 7.6.1 Description 57 7.6.1 Description 57 7.6.3 Resource definition 57 7.6.3 Resource methods 57 7.6.3 Resource methods 57 7.6.3.1 GET 57 7.6.3.2 PUT 58 7.6.3.4 POST 58 7.6.3.5 DELETE 60 7.7 Void 60 7.8 Resource: existing subscription 60 7.8.1 Description 60 7.8.2 Resource definition 60 7.8.3 Resource existing subscription 60 7.8.4 POST 60 7.8.3 Resource existing	7.5a	Resource: layer2_meas	54
7.5a.3 Resource methods 54 7.5a.3.1 GET 54 7.5a.3.2 PUT 56 7.5a.3.3 PATCH 56 7.5a.3.4 POST 56 7.5a.3.5 DELETE 56 7.5a.3.4 POST 56 7.5a.3.5 DELETE 56 7.6 Resource subscriptions 57 7.6.1 Description 57 7.6.3 Resource methods 57 7.6.3 Resource methods 57 7.6.3.1 GET 57 7.6.3.2 PUT 58 7.6.3.3 PATCH 58 7.6.3.4 POST 58 7.6.3.5 DELETE 60 7.7 Void 60 7.8 Resource existing subscription 60 7.8 Resource existing subscription 60 7.8.1 Description 60 7.8.2 Resource methods 61 7.8.3 PATCH 62 7.8.3.4 POST 61	7.5a.1	Description	
7.5a.3.1 GET	7.5a.2	Resource definition	
7.5a.3.2 PUT	7.5a.3	Resource methods	
7.5a.3.3 PATCH 56 7.5a.3.4 POST 56 7.5a.3.5 DELETE 56 7.6 Resource: subscriptions 57 7.6.1 Description 57 7.6.2 Resource definition 57 7.6.3 Resource methods 57 7.6.3.1 GET 57 7.6.3.2 PUT 58 7.6.3.3 PATCH 58 7.6.3.4 POST 58 7.6.3.5 DELETE 60 7.7 Void 60 7.7 Void 60 7.7 Void 60 7.8 Resource: existing subscription 60 7.8.1 Description 60 7.8.2 Resource definition 60 7.8.3 Resource testisting subscription 60 7.8.4 Resource testisting subscription 60 7.8.3 Resource testisting subscription 60 7.8.3 Resource testisting subscription 60 7.8.3 Resource definition 61 <td>7.5a.3.1</td> <td>1 GET</td> <td></td>	7.5a.3.1	1 GET	
7.5a.3.4 POST	7.5a.3.2	2 PUT	
7.5a.3.5 DELETE 56 7.6 Resource: subscriptions 57 7.6.1 Description 57 7.6.2 Resource definition 57 7.6.3 Resource methods 57 7.6.3 Resource methods 57 7.6.3 Resource methods 57 7.6.3 Resource methods 57 7.6.3.1 GET 57 7.6.3.2 PUT 58 7.6.3.3 PATCH 58 7.6.3.4 POST 58 7.6.3.5 DELETE 60 7.7 Void 60 7.8 Resource: existing subscription 60 7.8 Resource existing subscription 60 7.8.1 Description 60 7.8.2 Resource enclods 61 7.8.3 Resource methods 61 7.8.3.1 GET 62 7.8.3.2 PUT 62 7.8.3.3 PATCH 63 7.8.3.4 POST 63 7.8.3.5 DELETE <td>7.5a.3.3</td> <td>3 PATCH</td> <td></td>	7.5a.3.3	3 PATCH	
7.6 Resource: subscription. 57 7.6.1 Description. 57 7.6.2 Resource definition 57 7.6.3 Resource methods. 57 7.6.3.1 GET 57 7.6.3.2 PUT. 58 7.6.3.3 PATCH 58 7.6.3.4 POST. 58 7.6.3.5 DELETE 60 7.7.6.3 Resource existing subscription 60 7.7.6.3 Resource existing subscription 60 7.8 Resource existing subscription 60 7.8.1 Description. 60 7.8.2 Resource methods 61 7.8.3 Resource methods 61 7.8.3 PUT 62 7.8.3.4 POST. 62 7.8.3.5 DELETE 64 Annex A (informative): Mapping of permissions for RESTful API and topic based alternative transport 65 A.1 Overview 65 A.2 Mapping of permissions - RESTful and topic based alternative transport 65 Annex B (informative):	7.5a.3.4	4 POST	
7.6.1 Description 57 7.6.2 Resource definition 57 7.6.3 Resource methods 57 7.6.3.1 GET 57 7.6.3.2 PUT 58 7.6.3.3 PATCH 58 7.6.3.4 POST 58 7.6.3.5 DELETE 60 7.7 Void. 60 7.8 Resource: existing subscription 60 7.8.1 Description 60 7.8.2 Resource definition 60 7.8.3.1 GET 61 7.8.3.2 PUT 62 7.8.3.3 PATCH 62 7.8.3.4 POST 62 7.8.3.5 DELETE 64 7.8.3.4 POST 62 7.8.3.5 DELETE 64 Annex A (informative): Mapping of permissions for RESTful API and topic based alternative transport 65 A.1 Overview 65 A.2 Mapping of permissions - RESTful and topic based alternative transport 65 Annex B (informative): <t< td=""><td>7.5a.3.5</td><td>5 DELETE</td><td></td></t<>	7.5a.3.5	5 DELETE	
7.6.2 Resource definition 57 7.6.3 Resource methods 57 7.6.3 GET 57 7.6.3.1 GET 57 7.6.3.2 PUT 58 7.6.3.4 POST 58 7.6.3.5 DELETE 60 7.7 Void 60 7.8 Resource: existing subscription 60 7.8 Resource definition 60 7.8.1 Description 60 7.8.2 Resource definition 60 7.8.3 Resource methods 61 7.8.3 Resource methods 61 7.8.3.1 GET 61 7.8.3.2 PUT 62 7.8.3.4 POST 63 7.8.3.5 DELETE 64 Annex A (informative): Mapping of permissions for RESTful API and topic based alternative transport 65 A.1 Overview 65 A.2 Mapping of permissions - RESTful and topic based alternative transport 65 Annex B (informative): Complementary material for API utilization 67	7.6	Resource: subscriptions	
7.6.3 Resource methods 57 7.6.3.1 GET 57 7.6.3.2 PUT 58 7.6.3.3 PATCH 58 7.6.3.4 POST 58 7.6.3.5 DELETE 60 7.7 Void 60 7.8 Resource: existing subscription 60 7.8.1 Description 60 7.8.2 Resource definition 60 7.8.3 Resource methods 61 7.8.3.1 GET 61 7.8.3.2 PUT 62 7.8.3.3 PATCH 63 7.8.3.4 POST 62 7.8.3.5 DELETE 64 Annex A (informative): Mapping of permissions for RESTful API and topic based alternative transport 65 A.1 Overview 65 A.2 Mapping of permissions - RESTful and topic based alternative transport 65 Annex B (informative): Complementary material for API utilization 67	7.6.1	Description	
7.6.3.1 GET	7.6.2	Resource definition	
7.6.3.2 PUT 58 7.6.3.3 PATCH 58 7.6.3.4 POST 58 7.6.3.5 DELETE 60 7.7 Void 60 7.8 Resource: existing subscription 60 7.8.1 Description 60 7.8.2 Resource definition 60 7.8.3 Resource methods 61 7.8.3.1 GET 61 7.8.3.2 PUT 62 7.8.3.3 PATCH 63 7.8.3.4 POST 62 7.8.3.5 DELETE 64 Annex A (informative): Mapping of permissions for RESTful API and topic based alternative transport 65 A.1 Overview 65 A.2 Mapping of permissions - RESTful and topic based alternative transport 65 Annex B (informative): Complementary material for API utilization 67	7.6.3	Resource methods	
7.6.3.3 PATCH 58 7.6.3.4 POST 58 7.6.3.5 DELETE 60 7.7 Void 60 7.8 Resource: existing subscription 60 7.8.1 Description 60 7.8.2 Resource definition 60 7.8.3 Resource methods 61 7.8.3.1 GET 61 7.8.3.2 PUT 62 7.8.3.3 PATCH 63 7.8.3.4 POST 62 7.8.3.5 DELETE 64 Annex A (informative): Mapping of permissions for RESTful API and topic based alternative transport 65 A.1 Overview 65 A.2 Mapping of permissions - RESTful and topic based alternative transport 65 Annex B (informative): Complementary material for API utilization 67	7.6.3.1	GET	
7.6.3.4 POST	7.6.3.2	PUT	
7.6.3.5 DELETE 60 7.7 Void 60 7.8 Resource: existing subscription 60 7.8 Resource: existing subscription 60 7.8.1 Description 60 7.8.2 Resource definition 60 7.8.3 Resource methods 61 7.8.3.1 GET 61 7.8.3.2 PUT 62 7.8.3.3 PATCH 62 7.8.3.4 POST 64 7.8.3.5 DELETE 64 Annex A (informative): Mapping of permissions for RESTful API and topic based alternative transport 65 A.1 Overview 65 A.2 Mapping of permissions - RESTful and topic based alternative transport 65 Annex B (informative): Complementary material for API utilization 67	7.6.3.3	РАТСН	
7.7 Void	7.6.3.4	POST	
7.8 Resource: existing subscription 60 7.8.1 Description 60 7.8.2 Resource definition 60 7.8.3 Resource methods 61 7.8.3.1 GET 61 7.8.3.2 PUT 62 7.8.3.3 PATCH 63 7.8.3.4 POST 64 7.8.3.5 DELETE 64 Annex A (informative): Mapping of permissions for RESTful API and topic based alternative transport 65 A.1 Overview 65 A.2 Mapping of permissions - RESTful and topic based alternative transport 65 Annex B (informative): Complementary material for API utilization 67	7.6.3.5	DELETE	60
7.8.1 Description	7.7		
7.8.2 Resource definition 60 7.8.3 Resource methods 61 7.8.3 Resource methods 61 7.8.3.1 GET 61 7.8.3.2 PUT 62 7.8.3.3 PATCH 63 7.8.3.4 POST 64 7.8.3.5 DELETE 64 Annex A (informative): Mapping of permissions for RESTful API and topic based alternative transport 65 A.1 Overview 65 A.2 Mapping of permissions - RESTful and topic based alternative transport 65 Annex B (informative): Complementary material for API utilization 67	7.8		
7.8.3 Resource methods 61 7.8.3.1 GET 61 7.8.3.2 PUT 62 7.8.3.3 PATCH 63 7.8.3.4 POST 64 7.8.3.5 DELETE 64 Annex A (informative): Mapping of permissions for RESTful API and topic based alternative transport 65 A.1 Overview 65 A.2 Mapping of permissions - RESTful and topic based alternative transport 65 Annex B (informative): Complementary material for API utilization 67	7.8.1	Description	60
7.8.3.1 GET	7.8.2	Resource definition	60
7.8.3.2 PUT	7.8.3		61
7.8.3.3 PATCH 63 7.8.3.4 POST 64 7.8.3.5 DELETE 64 Mapping of permissions for RESTful API and topic based alternative transport 65 A.1 Overview 65 A.2 Mapping of permissions - RESTful and topic based alternative transport 65 Annex B (informative): Complementary material for API utilization	7.8.3.1	GET	61
7.8.3.4 POST	7.8.3.2		
7.8.3.5 DELETE	7.8.3.3	РАТСН	63
Annex A (informative): Mapping of permissions for RESTful API and topic based alternative transport A.1 Overview A.2 Mapping of permissions - RESTful and topic based alternative transport Annex B (informative): Complementary material for API utilization	7.8.3.4		
transport	7.8.3.5	DELETE	64
transport	Annex	x A (informative): Mapping of permissions for RESTful API and	topic based alternative
 A.1 Overview			
 A.2 Mapping of permissions - RESTful and topic based alternative transport	A 1 (
Annex B (informative): Complementary material for API utilization			
	A.2 1	Mapping of permissions - RESTful and topic based alternative transport	
History 68	Annex	x B (informative): Complementary material for API utilization	67
	History	V	68

Intellectual Property Rights

Essential patents

IPRs essential or potentially essential to normative deliverables may have been declared to ETSI. The declarations pertaining to these essential IPRs, if any, are publicly available for **ETSI members and non-members**, and can be found in ETSI SR 000 314: "Intellectual Property Rights (IPRs); Essential, or potentially Essential, IPRs notified to ETSI in respect of ETSI standards", which is available from the ETSI Secretariat. Latest updates are available on the ETSI Web server (https://ipr.etsi.org/).

Pursuant to the ETSI Directives including the ETSI IPR Policy, no investigation regarding the essentiality of IPRs, including IPR searches, has been carried out by ETSI. No guarantee can be given as to the existence of other IPRs not referenced in ETSI SR 000 314 (or the updates on the ETSI Web server) which are, or may be, or may become, essential to the present document.

Trademarks

The present document may include trademarks and/or tradenames which are asserted and/or registered by their owners. ETSI claims no ownership of these except for any which are indicated as being the property of ETSI, and conveys no right to use or reproduce any trademark and/or tradename. Mention of those trademarks in the present document does not constitute an endorsement by ETSI of products, services or organizations associated with those trademarks.

DECTTM, **PLUGTESTSTM**, **UMTSTM** and the ETSI logo are trademarks of ETSI registered for the benefit of its Members. **3GPPTM** and **LTETM** are trademarks of ETSI registered for the benefit of its Members and of the 3GPP Organizational Partners. **oneM2MTM** logo is a trademark of ETSI registered for the benefit of its Members and of the oneM2M Partners. **GSM**[®] and the GSM logo are trademarks registered and owned by the GSM Association.

Foreword

This Group Specification (GS) has been produced by ETSI Industry Specification Group (ISG) Multi-access Edge Computing (MEC).

Modal verbs terminology

In the present document "shall", "shall not", "should", "should not", "may", "need not", "will", "will not", "can" and "cannot" are to be interpreted as described in clause 3.2 of the ETSI Drafting Rules (Verbal forms for the expression of provisions).

"must" and "must not" are NOT allowed in ETSI deliverables except when used in direct citation.

1 Scope

The present document focuses on the Radio Network Information MEC service. It describes the message flows and the required information. The present document also specifies the RESTful API with the data model.

2 References

2.1 Normative references

References are either specific (identified by date of publication and/or edition number or version number) or non-specific. For specific references, only the cited version applies. For non-specific references, the latest version of the referenced document (including any amendments) applies.

Referenced documents which are not found to be publicly available in the expected location might be found at https://docbox.etsi.org/Reference/.

NOTE: While any hyperlinks included in this clause were valid at the time of publication, ETSI cannot guarantee their long term validity.

The following referenced documents are necessary for the application of the present document.

[1]	ETSI GS MEC 001: "Multi-access Edge Computing (MEC) Terminology".
[2]	IETF RFC 6749: "The OAuth 2.0 Authorization Framework".
NOTE:	Available at <u>https://tools.ietf.org/html/rfc6749</u> .
[3]	IETF RFC 6750: "The OAuth 2.0 Authorization Framework: Bearer Token Usage".
NOTE:	Available at <u>https://tools.ietf.org/html/rfc6750</u> .
[4]	IETF RFC 5246: "The Transport Layer Security (TLS) Protocol Version 1.2".
NOTE:	Available at <u>https://tools.ietf.org/html/rfc5246</u> .
[5]	Void.
[6]	ETSI GS MEC 009: "Multi-access Edge Computing (MEC); General principles, patterns and common aspects of MEC Service APIs".
[7]	IETF RFC 8446: "The Transport Layer Security (TLS) Protocol Version 1.3".
NOTE:	Available at <u>https://tools.ietf.org/html/rfc8446</u> .

2.2 Informative references

References are either specific (identified by date of publication and/or edition number or version number) or non-specific. For specific references, only the cited version applies. For non-specific references, the latest version of the referenced document (including any amendments) applies.

NOTE: While any hyperlinks included in this clause were valid at the time of publication, ETSI cannot guarantee their long term validity.

The following referenced documents are not necessary for the application of the present document but they assist the user with regard to a particular subject area.

- [i.1] ETSI GS MEC 002: "Multi-access Edge Computing (MEC); Phase 2: Use Cases and Requirements".
- [i.2] ETSI GS MEC 003: "Multi-access Edge Computing (MEC) Framework and reference architecture".

- ETSI TS 123 401: "LTE; General Packet Radio Service (GPRS) enhancements for Evolved [i.4] Universal Terrestrial Radio Access Network (E-UTRAN) access (3GPP TS 23.401)".
- ETSI TS 136 214: "LTE; Evolved Universal Terrestrial Radio Access (E-UTRA); Physical layer; [i.5] Measurements (3GPP TS 36 214)".
- [i.6] ETSI GS MEC 011: "Multi-access Edge Computing (MEC); Edge Platform Application Enablement".
- [i.7] ETSI TS 136 331:"LTE; Evolved Universal Terrestrial Radio Access (E-UTRA); Radio Resource Control (RRC); Protocol specification (3GPP TS 36.331)".
- [i.8] Void.
- [i.9] **OpenAPI** Specification.
- NOTE: Available at https://github.com/OAI/OpenAPI-Specification.
- [i.10] Protocol Buffers Language Specification.
- NOTE 1: Available at https://developers.google.com/protocol-buffers/.
- NOTE 2: Protocol Buffers Version 3 Language Specification is recommended as it is the official release at the time of publication.
- [i.11] ETSI TS 136 314: "Evolved Universal Terrestrial Radio Access (E-UTRA); Layer 2 -Measurements (3GPP TS 36.314)".
- ETSI TS 136 423: "Evolved Universal Terrestrial Radio Access (E-UTRA); X2 application [i.12] protocol (X2AP) (3GPP TS 36.423)".
- [i.13] ETSI TS 138 331: "5G; NR; Radio Resource Control (RRC); Protocol specification (3GPP TS 38.331)".
- [i.14] ETSI TS 138 133: "5G; NR; Requirements for support of radio resource management (3GPP TS 38.133)".
- ETSI TS 138 101 (all parts): "5G; NR; User Equipment (UE) radio transmission and reception; [i.15] (3GPP TS 38.101)".
- [i.16] ETSI TS 136 133: "Evolved Universal Terrestrial Radio Access (E-UTRA); Requirements for support of radio resource management (3GPP TS 36.133)".
- [i.17] ETSI TS 138 423: "5G; NG-RAN; Xn Application Protocol (XnAP) (3GPP TS 38.423)".

3 Definition of terms, symbols and abbreviations

3.1 Terms

For the purposes of the present document, the terms given in ETSI GS MEC 001 [1] apply.

3.2 **Symbols**

Void.

3.3 Abbreviations

For the purposes of the present document, the abbreviations given in ETSI GS MEC 001 [1] and the following apply:

3GPP	3 rd Generation Partnership Project
API	Application Programming Interface
DL	DownLink E-UTRAN Cell Global Identifier
ECGI	
E-RAB	E-UTRAN Radio Access Bearer
E-UTRAN	Evolved Universal Terrestrial Radio Access Network
GBR	Guaranteed Bit Rate
GTP CTP U	GPRS Tunnelling Protocol
GTP-U	GPRS Tunnelling Protocol - User plane
GW	GateWay
HTTP	HyperText Transfer Protocol
HTTPS	HTTP over TLS
IE	Information Element
IP	Internet Protocol
JSON	JavaScript Object Notation
MCC	Mobile Country Code
MMEC	MME Code
MNC	Mobile Network Code
OAI	Open API Initiative
PLMN	Public Land Mobile Network
PRB	Physical Resource Block
QCI	Quality Class Indicator
QoS	Quality of Service
RAB	Radio Access Bearer
REST	REpresentational State Transfer
RFC	Request For Comments
RNI	Radio Network Information
RNIS	Radio Network Information Service
RSRP	Reference Signal Received Power
RSRQ	Reference Signal Received Quality
SGW	Serving Gateway
TEID	Tunnel End Point Identifier
TLS	Transport Layer Security
TMSI	Temporary Mobile Subscriber Entity
UE	User Equipment
UL	Uplink
URI	Uniform Resource Indicator
UTC	Coordinated Universal Time

4 Overview

The present document specifies the Radio Network Information API to support the requirements defined for Multi-access Edge Computing in ETSI GS MEC 002 [i.1].

Clause 5 introduces how Radio Network Information Service (RNIS) may be used by the MEC applications and by the MEC platform. It describes the information flows used for RNI.

The information that can be exchanged over the RNI API is described in clause 6 which provides detailed description on all information elements that are used for RNI.

Clause 7 describes the actual RNI API providing detailed information how information elements are mapped into a RESTful API design.

5 Description of the service (informative)

5.1 RNIS service introduction

Multi-access Edge Computing allows running the MEC applications at the edge of the network where the environment is characterized by low latency, proximity, high bandwidth and exposure to location and up-to-date radio network information. The information on current radio conditions are shared via the MEC platform over Radio Network Information Service.

10

Radio Network Information Service (RNIS) is a service that provides radio network related information to MEC applications and to MEC platforms. The Radio Network Information Service is available for authorized MEC applications and is discovered over the Mp1 reference point [i.2]. The granularity of the radio network information may be adjusted based on parameters such as information per cell, per User Equipment, per QCI class or it may be requested over period of time. Typical information that may be provided is listed as follows:

- up-to-date radio network information regarding radio network conditions;
- measurement information related to the user plane based on 3GPP specifications;
- information about UEs connected to the radio node(s) associated with the MEC host, their UE context and the related radio access bearers;
- changes on information related to UEs connected to the radio node(s) associated with the MEC host, their UE context and the related radio access bearers.

The Radio Network Information may be used by the MEC applications and MEC platform to optimize the existing services and to provide new type of services that are based on up to date information on radio conditions. An example of MEC application that uses radio network information to optimize current services is video throughput guidance. Throughput guidance radio analytics MEC application uses services of Multi-access Edge Computing to provide the backend video server with a near real-time indication on the throughput estimated to be available at the radio downlink interface in the next time instant. The throughput guidance radio analytics MEC application computes throughput guidance based on the required radio network information it obtains from a MEC service running on the MEC host ETSI GS MEC 002 [i.1].

Radio Network Information may be also used by the MEC platform to optimize the mobility procedures required to support service continuity.

Radio Network Information may cater for a wide range of use cases, where certain MEC application requests a single piece of information using a simple request-response model while other MEC applications subscribe to multiple different notifications regarding information changes. It is reasonable to assume that for simple queries the RESTful methods are used. However there may be cases where the frequency of updates is so high and the amount of information is so large that RESTful methods do not scale anymore. In addition, there may be aspects of one-to-many communications, which cannot be efficiently addressed by RESTful interfaces. For those cases, the Radio Network Information may be provided over the message broker of the MEC platform. The present document does not specify the actual protocol for a message broker but rather addresses the interoperability aspects by defining stage 2 level definitions to different message types of RNI and by defining the message types in JSON and Protobuf format together with the present document. A MEC application queries information on a message broker via the transport information query procedure as defined in ETSI GS MEC 011 [i.6]. In addition, the transport information may be pre-provisioned to the MEC application via configuration.

The following clauses describe how the service consumers interact with the Radio Network Information Service over RNI API to obtain contextual information from the radio access network. The sequence diagrams that are relevant for Radio Network Information are presented.

5.2 Sequence diagrams

5.2.1 Introduction

The service consumers communicate with the Radio Network Information Service over RNI API to get contextual information from the radio access network. Both the MEC application and MEC platform may be service consumers. Radio Network Information may be provided by both the MEC platform and the MEC application.

The Radio Network Information API supports both queries and subscriptions (pub/sub mechanism) that are used over the RESTful API or over the message broker of the MEC platform. A message broker is not specified in detail in the present document, but the sequence diagrams and message types that are used over a message broker are defined. For RESTful architectural style, the present document defines the HTTP protocol bindings.

5.2.2 Sending a request for RAB information

Figure 5.2.2-1 shows a scenario where the service consumer (e.g. a MEC application or a MEC platform) sends a request to receive a cell level Radio Access Bearer information from the cells that are associated with the requested MEC application instance. The response contains information on users in the cells such as the identifiers of the cells, the identifiers associated to UEs in the cells and information on their E-RABs, consisting of the QCI and QoS information.

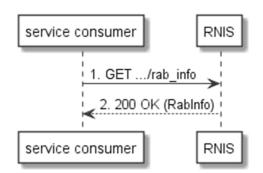


Figure 5.2.2-1: Flow of service consumer requesting Radio Access Bearer information

A service consumer requesting Radio Access Bearer information, as illustrated in figure 5.2.2-1, consists of the following steps:

- 1) Service consumer sends a GET request to the resource representing the RAB information. The request contains a MEC application instance identifier as an input parameter.
- 2) RNIS responds with "200 OK" with the message body containing the RabInfo.

5.2.3 Sending a request for PLMN information

Figure 5.2.3-1 shows a scenario where the service consumer (e.g. MEC application or MEC platform) sends a query to receive cell level PLMN information related to specific MEC application instance(s). The response contains information on cells that are associated with the requested MEC application instance(s).

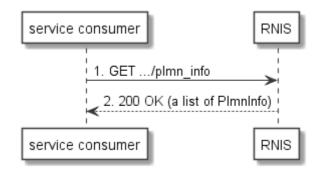


Figure 5.2.3-1: Flow of service consumer requesting PLMN information

A service consumer requesting PLMN information, as illustrated in figure 5.2.3-1, consists of the following steps:

- 1) Service consumer sends a GET request to the resource representing the PLMN information. The request contains MEC application instance identifier(s) as an input parameter.
- RNIS responds with "200 OK" with the message body containing the list of PlmnInfo associated with the requested MEC application instance(s).

5.2.4 Sending a request for S1 bearer information

With the S1 bearer information acquired from the RNIS, the service consumer (e.g. the MEC application or the MEC platform) for example optimizes the relocation of MEC applications, or uses the acquired information for managing the traffic rules for the related application instances. Figure 5.2.4-1 shows a scenario where the MEC application or the MEC platform sends a query to receive the S1 bearer information.

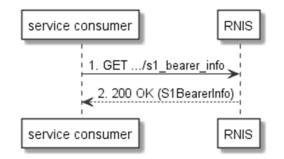


Figure 5.2.4-1: Flow of service consumer requesting S1 bearer information

Requesting S1 bearer information, as illustrated in figure 5.2.4-1, consists of the following steps:

- 1) Service consumer sends a GET request to the resource representing the S1 bearer information.
- 2) RNIS responds with "200 OK" with the message body containing the S1 bearer information.

5.2.4a Sending a request for Layer 2 measurements information

Figure 5.2.4a-1 shows a scenario where the service consumer (e.g. a MEC application or a MEC platform) sends a request to receive the Layer 2 measurements information from one or more eNBs that are associated with the requested MEC application instance. The response contains information of the Layer 2 measurements performed by the eNBs and/or the UEs as specified in ETSI TS 136 314 [i.11].

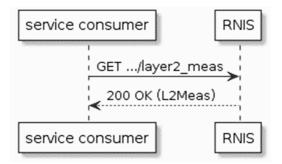


Figure 5.2.4a-1: Flow of service consumer requesting Layer 2 measurements information

A service consumer requesting Layer 2 measurements information, as illustrated in figure 5.2.4a-1, consists of the following steps:

- 1) Service consumer sends a GET request to the resource representing the Layer 2 measurements information.
- 2) RNIS responds with "200 OK" with the message body containing the Layer 2 measurement information.

5.2.5 REST based subscribe-notify model

5.2.5.1 Subscribing to RNI event notifications

To receive notifications on selected RNI events, the service consumer creates a subscription to certain specific RNI event that is available at RNIS. Figure 5.2.5.1-1 shows a scenario where the service consumer uses REST based procedures to create a subscription for RNI event notifications.

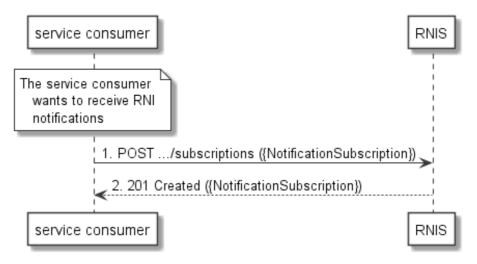


Figure 5.2.5.1-1: Flow of subscribing to the RNI event notifications

Subscribing to the RNI event notifications, as illustrated in figure 5.2.5.1-1, consists of the following steps.

When the service consumer wants to receive notifications about the RNI events, it creates a subscription to the RNI event notifications:

- The service consumer sends a POST request with the message body containing the {NotificationSubscription} data structure to the resource representing RNI subscription. The variable {NotificationSubscription} is replaced with the data type specified for different RNI event subscriptions as specified in clauses 6.3.2 through 6.3.9 and in clause 6.3.11, and it defines the subscribed event, the filtering criteria and the address where the service consumer wishes to receive the RNI event notifications.
- 2) RNIS sends "201 Created" response with the message body containing the data structure specific to that RNI event subscription. The data structure contains the address of the resource created and the subscribed RNI event type.

5.2.5.2 Receiving notification on expiry of RNI event subscription

RNIS may define an expiry time for the RNI event subscription. In case expiry time is used, the time will be included in the {NotificationSubscription} data structure that is included in the response message to the subscription. Prior the expiry, RNIS will also send a notification to the service consumer that owns the subscription.

Figure 5.2.5.2-1 shows a scenario where the service consumer receives a subscription expiry notification for the existing subscription.

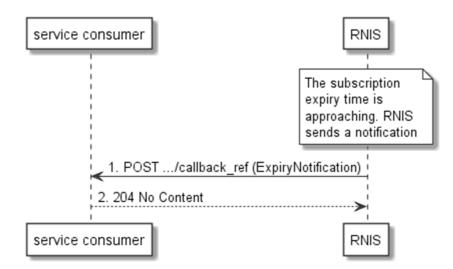


Figure 5.2.5.2-1: Flow of RNIS sending a notification on expiry of the subscription

Sending a notification on expiry of the subscription, as illustrated in figure 5.2.5.2-1 consists of the following steps. If RNIS has defined an expiry time for the subscription, RNIS will send a notification prior the expiry:

- 1) RNIS sends a POST request to the callback reference address included by the service consumer in the subscription request. The POST request contains a data structure ExpiryNotification.
- 2) Service consumer sends a "204 No Content" response.

5.2.5.3 Updating subscription for RNI event notifications

Figure 5.2.5.3-1 shows a scenario where the service consumer needs to update an existing subscription for a RNI event notification. The subscription update is triggered e.g. by the need to change the existing subscription, or due to the expiry of the subscription.

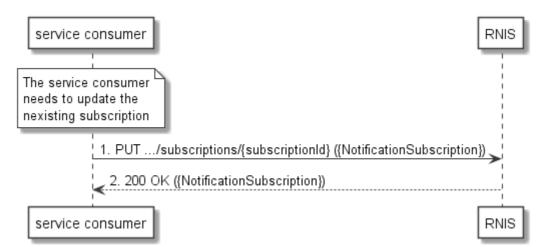


Figure 5.2.5.3-1: Flow of service consumer updating subscription for RNI event notifications

Updating subscription for RNI event notifications, as illustrated in figure 5.2.5.3-1, consists of the following steps.

When the service consumer needs to modify an existing subscription for RNI event notifications, it can update the corresponding subscription as follows:

- 1) Service consumer updates the subscription resource by sending a PUT request to the resource representing the RNI event subscription that was created with the modified data structure specific to that RNI event subscription.
- 2) RNIS returns "200 OK" with the message body containing the accepted data structure specific to that RNI event subscription.

5.2.5.4 Unsubscribing from RNI event notifications

When the service consumer does not want to receive notifications anymore after subscribing to RNI events, the service consumer unsubscribes from the RNI event notifications. Figure 5.2.5.4-1 shows a scenario where the service consumer uses REST based procedures to delete the subscription for RNI event notifications.

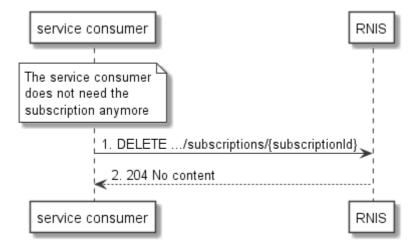


Figure 5.2.5.4-1: Flow of unsubscribing from the RNI event notifications

Unsubscribing from the RNI event notifications, as illustrated in figure 5.2.5.4-1, consists of the following steps.

When the service consumer does not want to receive the notifications anymore, it can unsubscribe from the RNI notification events by deleting the subscription:

- 1) Service consumer sends a DELETE request to the resource representing the RNI event subscription that was created.
- 2) RNIS sends "204 No content" response.

5.2.6 Receiving RNI event notifications about cell changes

Figure 5.2.6-1 presents the scenario where the RNIS sends RNI event notification on cell changes to the service consumer. The notification contains the identifiers related to the UE and both the source and target cells.

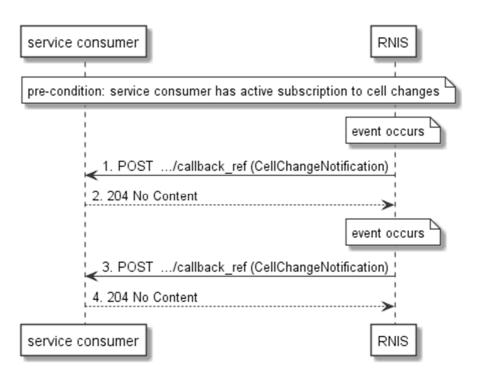


Figure 5.2.6-1: Flow of receiving RNI event notifications on cell changes

Receiving RNI event notifications on cell changes, as illustrated in figure 5.2.6-1, consists of the following steps:

- 1) RNIS sends a POST request with the message body containing the CellChangeNotification data structure to the callback reference address included by the service consumer in the RNI cell change event subscription.
- 2) Service consumer sends a "204 No Content" response to the RNIS.

5.2.7 Receiving RNI event notifications about Radio Access Bearer establishment

Figure 5.2.7-1 presents the scenario where the RNIS sends RNI event notification on RAB establishment to the service consumer.

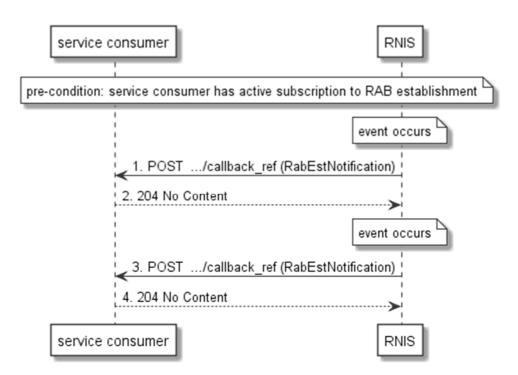


Figure 5.2.7-1: Flow of receiving RNI event notifications on RAB establishment

Receiving RNI event notifications on RAB establishment, as illustrated in figure 5.2.7-1, consists of the following steps:

- 1) RNIS sends a POST request with the message body containing the RabEstNotification data structure to the callback reference address included by the service consumer in the RNI RAB establishment event subscription.
- 2) Service consumer sends a "204 No Content" response to the RNIS.

5.2.8 Receiving RNI event notifications about Radio Access Bearer modification

Figure 5.2.8-1 presents the scenario where the RNIS sends RNI event notification on RAB modification to the service consumer.

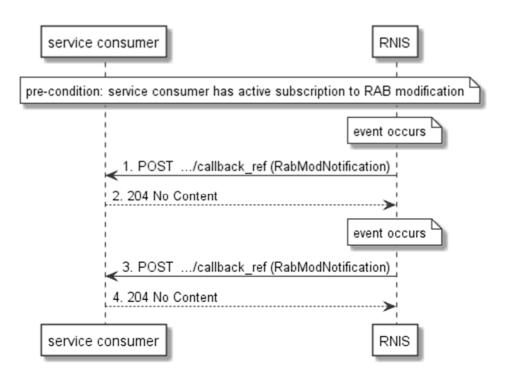


Figure 5.2.8-1: Flow of receiving RNI event notifications on RAB modification

Receiving RNI event notifications on RAB establishment, as illustrated in figure 5.2.8-1, consists of the following steps:

- 1) RNIS sends a POST request with the message body containing the RabModNotification data structure to the callback reference address included by the service consumer in the RNI RAB modification event subscription.
- 2) Service consumer sends a "204 No Content" response to the RNIS.

5.2.9 Receiving RNI event notifications about Radio Access Bearer release

Figure 5.2.9-1 presents the scenario where the RNIS sends RNI event notification on RAB release to the service consumer.

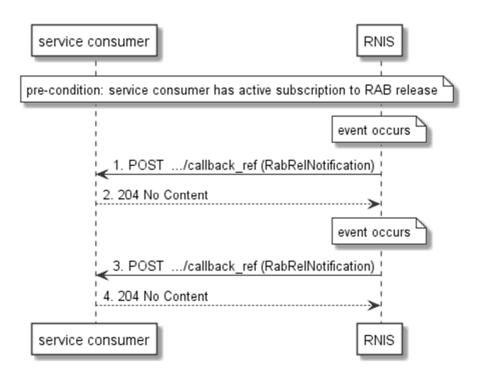


Figure 5.2.9-1: Flow of receiving RNI event notifications on RAB release

Receiving RNI event notifications on RAB release, as illustrated in figure 5.2.9-1, consists of the following steps:

- 1) RNIS sends a POST request with the message body containing the RabRelNotification data structure to the callback reference address included by the service consumer in the RNI RAB release event subscription.
- 2) Service consumer sends a "204 No Content" response to the RNIS.

5.2.10 Receiving RNI event notifications about UE measurement reports

Figure 5.2.10-1 presents the scenario where the RNIS sends RNI event notification on UE measurement report to the service consumer.

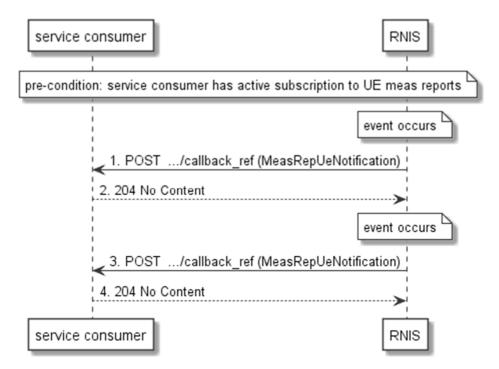


Figure 5.2.10-1: Flow of receiving RNI event notifications on UE measurement reports

Receiving RNI event notifications on UE measurement reports, as illustrated in figure 5.2.10-1, consists of the following steps:

- RNIS sends a POST request with the message body containing the MeasRepUeNotification data structure to the callback reference address included by the service consumer in the RNI UE measurement report event subscription.
- 2) Service consumer sends a "204 No Content" response to the RNIS.

5.2.11 Receiving RNI event notifications about UE timing advance

Figure 5.2.11-1 presents the scenario where the RNIS sends RNI event notification on UE timing advance to the service consumer.

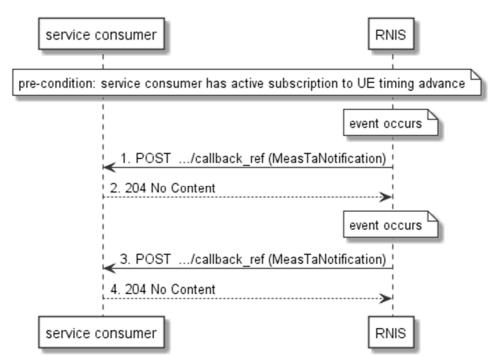


Figure 5.2.11-1: Flow of receiving RNI event notifications on UE timing advance

Receiving RNI event notifications on UE timing advance, as illustrated in figure 5.2.11-1, consists of the following steps:

- 1) RNIS sends a POST request with the message body containing the MeasTaNotification data structure to the callback reference address included by the service consumer in the RNI UE timing advance event subscription.
- 2) Service consumer sends a "204 No Content" response to the RNIS.

5.2.12 Receiving RNI event notifications about carrier aggregation reconfiguration

Figure 5.2.12-1 presents the scenario where the RNIS sends RNI event notification on carrier aggregation reconfiguration to the service consumer.

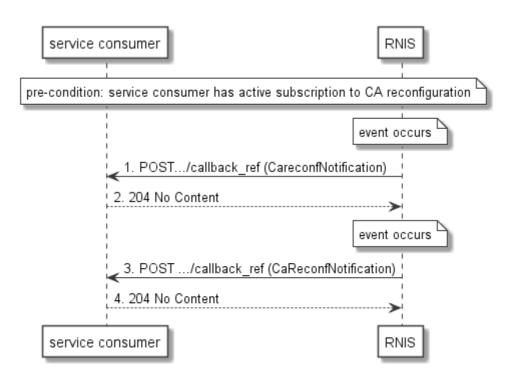


Figure 5.2.12-1: Flow of receiving RNI event notifications on carrier aggregation reconfiguration

Receiving RNI event notifications on carrier aggregation reconfiguration, as illustrated in figure 5.2.12-1, consists of the following steps:

- 1) RNIS sends a POST request with the message body containing the CaReconfNotification data structure to the callback reference address included by the service consumer in the RNI carrier aggregation reconfiguration event subscription.
- 2) Service consumer sends a "204 No Content" response to the RNIS.

5.2.13 Receiving RNI event notifications about S1 bearer

Figure 5.2.13-1 presents the scenario where the RNIS sends RNI event notification on S1 bearer to the service consumer.

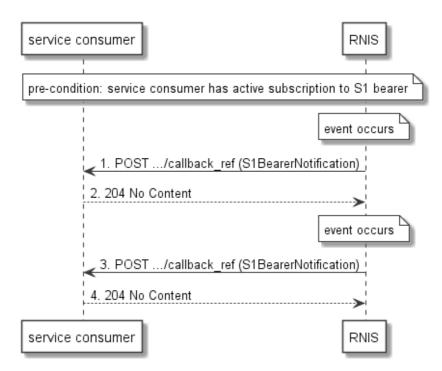


Figure 5.2.13-1: Flow of receiving RNI event notifications on S1 bearer

Receiving RNI event notifications on S1 bearer, as illustrated in figure 5.2.13-1, consists of the following steps:

- 1) RNIS sends a POST request with the message body containing the S1BearerNotification data structure to the callback reference address included by the service consumer in the RNI UE S1 bearer event subscription.
- 2) Service consumer sends a "204 No Content" response to the RNIS.

5.2.14 Receiving RNI event notifications about 5G UE measurement reports

Figure 5.2.14-1 presents the scenario where the RNIS sends RNI event notification on 5G UE measurement report to the service consumer.

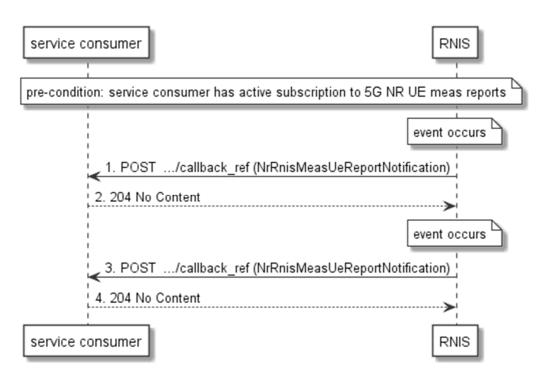


Figure 5.2.14-1: Flow of receiving RNI event notifications on 5G UE measurement reports

Receiving RNI event notifications on 5G UE measurement reports, as illustrated in figure 5.2.14-1, consists of the following steps:

- RNIS sends a POST request with the message body containing the NrMeasRepUeNotification data structure to 1) the callback reference address included by the service consumer in the RNI 5G UE measurement report event subscription.
- 2) Service consumer sends a "204 No Content" response to the RNIS.

6 Data model

6.1 Introduction

The following clauses provide the description of the data model.

6.2 Resource data types

6.2.1 Introduction

This clause defines data structures that shall be used in the resource representations.

6.2.2 Type: PlmnInfo

This type represents the information on Mobile Network(s), which a MEC application instance is associated to.

The attributes of the PlmnInfo shall follow the notations provided in table 6.2.2-1.

Attribute name	Data type	Cardinality	Description
timeStamp	TimeStamp	01	Time stamp.
appInstanceId	String	1	Unique identifier for the MEC application instance.
plmn	Plmn	1N	Public Land Mobile Network Identity.

Table 6.2.2-1: Attributes o	of the	Pimninfo
-----------------------------	--------	----------

6.2.3 Type: RabInfo

This type represents the information on existing E-RABs that are associated with a specific MEC application instance.

The attributes of the RabInfo shall follow the notations provided in table 6.2.3-1.

Attribute name	Data type	Cardinality	Description
timeStamp	TimeStamp	01	Time stamp.
appInstanceId	String	1	Unique identifier for the MEC application instance.
requestId	String	1	Unique identifier allocated by the service consumer for the RAB Information request.
cellUserInfo	Structure (inlined)	0N	The information on users per cell as defined below.
>ecgi	Ecgi	1	E-UTRAN Cell Global Identifier.
>ueInfo	Structure (inlined)	1N	Information on UEs in the specific cell as defined below.
>>associateId	AssociateId	0N	0 to N identifiers to associate the event for a specific UE or flow.
>>erabInfo	Structure (inlined)	1N	Information on E-RAB as defined below.
>>>erabld	Integer	1	The attribute that uniquely identifies a Radio Access bearer for specific UE as defined in ETSI TS 136 413 [i.3].
>>>erabQosParameters	Structure (inlined)	01	QoS parameters for the E-RAB as defined below.
>>>>qci	Integer	1	QoS Class Identifier as defined in ETSI TS 123 401 [i.4].
>>>qosInformation	Structure (inlined)	01	The QoS information for the E-RAB.
>>>>erabMbrDl	Integer	1	This attribute indicates the maximum downlink E-RAB Bit Rate as defined in ETSI TS 123 401 [i.4] for this bearer.
>>>>erabMbrUI	Integer	1	This attribute indicates the maximum uplink E-RAB Bit Rate as defined in ETSI TS 123 401 [i.4] for this bearer.
>>>>erabGbrDl	Integer	1	This attribute indicates the guaranteed downlink E-RAB Bit Rate as defined in ETSI TS 123 401 [i.4] for this bearer.
>>>>erabGbrUI	Integer	1	This attribute indicates the guaranteed uplink E-RAB Bit Rate as defined in ETSI TS 123 401 [i.4] for this bearer.

Table 6.2.3-1: Attributes of the RabInfo

6.2.4 Type: S1BearerInfo

This type represents the information on S1-U bearer.

The attributes of the S1BearerInfo shall follow the notations provided in table 6.2.4-1.

Attribute name	Data type	Cardinality	Description
timeStamp	TimeStamp	01	Time stamp.
s1UeInfo	Structure (inlined)	1N	Information on a specific UE as defined below.
>tempUeId	Structure (inlined)	01	The temporary identifier allocated for the specific UE as defined below.
>>mmec	String	1	MMEC as defined in ETSI TS 136 413 [i.3].
>>mtmsi	String	1	M-TMSI as defined in ETSI TS 136 413 [i.3].
>associateId	AssociateId	1N	1 to N identifiers to associate the information for a specific UE or flow.
>ecgi	Ecgi	1N	E-UTRAN Cell Global Identifier.
>s1BearerInfoDetailed	Structure (inlined)	1N	S1 bearer information as defined below.
>>erabld	Integer	1	The attribute that uniquely identifies a S1 bearer for a specific UE, as defined in ETSI TS 136 413 [i.3].
>>enblnfo	Structure (inlined)	1	S1 bearer information on eNB side as defined below.
>>>ipAddress	String	1	eNB transport layer address of this S1 bearer.
>>>tunnelld	String	1	eNB GTP-U TEID of this S1 bearer.
>>sGwInfo	Structure (inlined)	1	S1 bearer information on GW side as defined below.
>>>ipAddress	String	1	SGW transport layer address of this S1 bearer.
>>>tunnelld	String	1	SGW GTP-U TEID of this S1 bearer.

Table 6.2.4-1: Attributes of the S1BearerInfo

6.2.4a Type: L2Meas

This type represents the information on the Layer 2 measurements information from one or more eNBs that are associated with the requested MEC application instance.

The attributes of the L2Meas shall follow the notations provided in table 6.2.4a-1.

Table 6.2.4a-1: Attributes of the L2Meas

Attribute name	Data type	Cardinality	Description
timeStamp	TimeStamp	01	Time stamp.
cellInfo	Structure (inlined)	0N	The per cell measurement information as defined below.
>ecgi	Ecgi	1	E-UTRAN Cell Global Identifier.
>dl_gbr_prb_usage_cell	Integer (0100)	01	It indicates the PRB usage for downlink GBR traffic, as defined in ETSI TS 136 314 [i.11] and ETSI TS 136 423 [i.12].
>ul_gbr_prb_usage_cell	Integer (0100)	01	It indicates (in percentage) the PRB usage for uplink GBR traffic, as defined in ETSI TS 136 314 [i.11] and ETSI TS 136 423 [i.12].
>dl_nongbr_prb_usage_cell	Integer (0100)	01	It indicates (in percentage) the PRB usage for downlink non-GBR traffic, as defined in ETSI TS 136 314 [i.11] and ETSI TS 136 423 [i.12].
>ul_nongbr_prb_usage_cell	Integer (0100)	01	It indicates (in percentage) the PRB usage for uplink non-GBR traffic, as defined in ETSI TS 136 314 [i.11] and ETSI TS 136 423 [i.12].
>dl_total_prb_usage_cell	Integer (0100)	01	It indicates (in percentage) the PRB usage for total downlink traffic, as defined in ETSI TS 136 314 [i.11] and ETSI TS 136 423 [i.12].

Attribute name	Data type	Cardinality	Description
>ul_total_prb_usage_cell	Integer (0100)	01	It indicates (in percentage) the
			PRB usage for total uplink traffic,
			as defined in ETSI TS 136 314 [i.11] and ETSI
			TS 136 423 [i.12].
>received_dedicated_preambles_cell	Integer (0100)	01	It indicates (in percentage) the
	5 ()		received dedicated preambles, as
			defined in ETSI TS 136 314 [i.11].
>received_randomly_selected	Integer (0100)	01	It indicates (in percentage) the
_preambles_low_range_cell			received randomly selected preambles in the low range, as
			defined in ETSI TS 136 314 [i.11].
>received_randomly_selected	Integer (0100)	01	It indicates (in percentage) the
_preambles_high_range_cell			received randomly selected
			preambles in the high range, as
where the stress of the set	late area	0.4	defined in ETSI TS 136 314 [i.11].
>number_of_active_ue_dl_gbr_cell	Integer	01	It indicates the number of active UEs with downlink GBR traffic, as
			defined in ETSI TS 136 314 [i.11].
>number_of_active_ue_ul_gbr_cell	Integer	01	It indicates the number of active
	5	-	UEs with uplink GBR traffic, as
			defined in ETSI TS 136 314 [i.11].
>number_of_active_ue_dl_nongbr_cell	Integer	01	It indicates the number of active
			UEs with downlink non-GBR traffic, as defined in ETSI
			TS 136 314 [i.11].
>number_of_active_ue_ul_nongbr_cell	Integer	01	It indicates the number of active
· · · · · · · · · · · · · · · · · · ·			UEs with uplink non-GBR traffic,
			as defined in ETSI
			TS 136 314 [i.11].
>dl_gbr_pdr_cell	Integer (0100)	01	It indicates the packet discard rate
			in percentage of the downlink GBR traffic in a cell, as defined in ETSI
			TS 136 314 [i.11].
>ul_gbr_pdr_cell	Integer (0100)	01	It indicates the packet discard rate
			in percentage of the uplink GBR
			traffic in a cell, as defined in ETSI
>dl_nongbr_pdr_cell	Integer (0100)	01	TS 136 314 [i.11]. It indicates the packet discard rate
	integer (0100)	01	in percentage of the downlink
			non-GBR traffic in a cell, as
			defined in ETSI TS 136 314 [i.11].
>ul_nongbr_pdr_cell	Integer (0100)	01	It indicates the packet discard rate
			in percentage of the uplink non-GBR traffic in a cell, as
			defined in ETSI TS 136 314 [i.11].
cellUEInfo	Structure	0N	The per cell per UE layer 2
	(inlined)		measurements information as
			defined below.
>ecgi	Ecgi	1	E-UTRAN Cell Global Identifier.
>associateId	AssociateId	1	Identifier to associate the
			information for a specific UE or flow.
>dl_gbr_delay_ue	Integer	01	It indicates the packet delay of the
			downlink GBR traffic of a UE, as
			defined in ETSI TS 136 314 [i.11].
>ul_gbr_delay_ue	Integer	01	It indicates the packet delay of the
			uplink GBR traffic of a UE, as
>dl_nongbr_delay_ue	Integer	01	defined in ETSI TS 136 314 [i.11]. It indicates the packet delay of the
	Integer	01	downlink non-GBR traffic of a UE,
			as defined in ETSI
			TS 136 314 [i.11].
>ul_nongbr_delay_ue	Integer	01	It indicates the packet delay of the
			uplink non-GBR traffic of a UE, as
			defined in ETSI TS 136 314 [i.11].

Attribute name	Data type	Cardinality	Description
>dl_gbr_pdr_ue	Integer (0100)	01	It indicates the packet discard rate in percentage of the downlink GBR traffic of a UE, as defined in ETSI TS 136 314 [i.11].
>ul_gbr_pdr_ue	Integer (0100)	01	It indicates the packet discard rate in percentage of the uplink GBR traffic of a UE, as defined in ETSI TS 136 314 [i.11].
>dl_nongbr_pdr_ue	Integer (0100)	01	It indicates the packet discard rate in percentage of the downlink non-GBR traffic of a UE, as defined in ETSI TS 136 314 [i.11].
>ul_nongbr_pdr_ue	Integer (0100)	01	It indicates the packet discard rate in percentage of the uplink non-GBR traffic of a UE, as defined in ETSI TS 136 314 [i.11].
>dl_gbr_throughput_ue	Integer	01	It indicates the scheduled throughput of the downlink GBR traffic of a UE, as defined in ETSI TS 136 314 [i.11].
>ul_gbr_throughput_ue	Integer	01	It indicates the scheduled throughput of the uplink GBR traffic of a UE, as defined in ETSI TS 136 314 [i.11].
>dl_nongbr_throughput_ue	Integer	01	It indicates the scheduled throughput of the downlink non-GBR traffic of a UE, as defined in ETSI TS 136 314 [i.11].
>ul_nongbr_throughput_ue	Integer	01	It indicates the scheduled throughput of the uplink non-GBR traffic of a UE, as defined in ETSI TS 136 314 [i.11].
>dl_gbr_data_volume_ue	Integer	01	It indicates the data volume of the downlink GBR traffic of a UE, as defined in ETSI TS 136 314 [i.11].
>ul_gbr_data_volume_ue	Integer	01	It indicates the data volume of the uplink GBR traffic of a UE, as defined in ETSI TS 136 314 [i.11].
>dl_nongbr_data_volume_ue	Integer	01	It indicates the data volume of the downlink non-GBR traffic of a UE, as defined in ETSI TS 136 314 [i.11].
>ul_nongbr_data_volume_ue	Integer	01	It indicates the data volume of the uplink non-GBR traffic of a UE, as defined in ETSI TS 136 314 [i.11].

6.3 Subscription data types

6.3.1 Introduction

This clause defines data structures for subscriptions.

6.3.2 Type: CellChangeSubscription

This type represents a subscription to cell change notifications from Radio Network Information Service.

Attribute name	Data type	Cardinality	Description
subscriptionType	String	1	Shall be set to "CellChangeSubscription".
callbackReference	Uri	01	URI exposed by the client on which to receive notifications via HTTP. See note.
requestTestNotificati on	Boolean	01	Shall be set to TRUE by the service consumer to request a test notification via HTTP on the callbackReference URI, specified in ETSI GS MEC 009 [6], as described in clause 6.12a.
websockNotifConfig	WebsockNotifConfig	01	Provides details to negotiate and signal the use of a Websocket connection between RNIS and the service consumer for notifications. See note.
_links	Structure (inlined)	01	Hyperlink related to the resource. This shall be only included in the HTTP responses and in HTTP PUT requests.
>self	LinkType	1	Self-referring URI. The URI shall be unique within the RNI API as it acts as an ID for the subscription.
filterCriteriaAssocHo	Structure (inlined)	1	List of filtering criteria for the subscription. Any filtering criteria from below, which is included in the request, shall also be included in the response.
>appInstanceId	String	01	Unique identifier for the MEC application instance.
>associateId	AssociateId	0N	0 to N identifiers to associate the information for a specific UE or flow.
>ecgi	Ecgi	0N	E-UTRAN Cell Global Identifier.
>hoStatus	Enum	0N	In case hoStatus is not included in the subscription request, the default value 3 = COMPLETED shall be used and included in the response: 1 = IN_PREPARATION. 2 = IN_EXECUTION. 3 = COMPLETED. 4 = REJECTED. 5 = CANCELLED.
expiryDeadline	TimeStamp	01	Time stamp.
NOTE: At least one of callbackReference and websockNotifConfig shall be provided by the service consumer. If both are provided, it is up to RNIS to choose an alternative and return only that alternative in the response, specified in ETSI GS MEC 009 [6], as described in clause 6.12a.			

6.3.3 Type: RabEstSubscription

This type represents a subscription to RAB establishment notifications from Radio Network Information Service.

Attribute name	Data type	Cardinality	Description
subscriptionType	String	1	Shall be set to "RabEstSubscription".
callbackReference	Uri	01	URI exposed by the client on which to receive
			notifications via HTTP. See note.
requestTestNotificati on	Boolean	01	Shall be set to TRUE by the service consumer to request a test notification via HTTP on the callbackReference URI, specified in ETSI GS MEC 009 [6], as described in
			clause 6.12a.
websockNotifConfig	WebsockNotifConfig	01	Provides details to negotiate and signal the use of a Websocket connection between RNIS and the service consumer for notifications. See note.
_links	Structure (inlined)	01	Hyperlink related to the resource. This shall be only included in the HTTP responses and in HTTP PUT requests.
>self	LinkType	1	Self-referring URI. The URI shall be unique within the RNI API as it acts as an ID for the subscription.
filterCriteriaQci	Structure (inlined)	1	List of filtering criteria for the subscription. Any filtering criteria from below, which is included in the request, shall also be included in the response.
>appInstanceId	String	01	Unique identifier for the MEC application instance.
>ecgi	Ecgi	0N	E-UTRAN Cell Global Identifier.
>qci	Integer	1	QoS Class Identifier as defined in ETSI TS 123 401 [i.4].
expiryDeadline	TimeStamp	01	Time stamp.
NOTE: At least one of callbackReference and websockNotifConfig shall be provided by the service consumer. If both are provided, it is up to RNIS to choose an alternative and return only that alternative in the response, specified in FTSLCS MEC 009 [6], as described in clause 6 12a.			
are provided, it is up to RNIS to choose an alternative and return only that alternative in the response, specified in ETSI GS MEC 009 [6], as described in clause 6.12a.			

Table 6.3.3-1: Attributes of the RabEstSubscription

6.3.4 Type: RabModSubscription

This type represents a subscription to RAB modification notifications from Radio Network Information Service.

Attribute name	Data type	Cardinality	Description
subscriptionType	String	1	Shall be set to "RabModSubscription".
callbackReference	Uri	01	URI exposed by the client on which to receive notifications via HTTP. See note.
requestTestNotificati on	Boolean	01	Shall be set to TRUE by the service consumer to request a test notification via HTTP on the callbackReference URI, specified in ETSI GS MEC 009 [6], as described in clause 6.12a.
websockNotifConfig	WebsockNotifConfig	01	Provides details to negotiate and signal the use of a Websocket connection between RNIS and the service consumer for notifications. See note.
_links	Structure (inlined)	01	Hyperlink related to the resource. This shall be only included in the HTTP responses and in HTTP PUT requests.
>self	LinkType	1	Self-referring URI. The URI shall be unique within the RNI API as it acts as an ID for the subscription.
filterCriteriaQci	Structure (inlined)	1	List of filtering criteria for the subscription. Any filtering criteria from below, which is included in the request, shall also be included in the response.
>appInstanceId	String	01	Unique identifier for the MEC application instance.
>erabld	Integer	1	The attribute that uniquely identifies a Radio Access bearer for specific UE as defined in ETSI TS 136 413 [i.3].
>ecgi	Ecgi	0N	E-UTRAN Cell Global Identifier.
>qci	Integer	1	QoS Class Identifier as defined in ETSI TS 123 401 [i.4].
expiryDeadline	TimeStamp	01	Time stamp.
NOTE: At least one of callbackReference and websockNotifConfig shall be provided by the service consumer. If both are provided, it is up to RNIS to choose an alternative and return only that alternative in the response, specified in ETSI GS MEC 009 [6], as described in clause 6.12a.			

Table 6.3.4-1: Attributes of the RabModSubscription

6.3.5 Type: RabRelSubscription

This type represents a subscription to RAB release notifications from Radio Network Information Service.

Attribute name	Data type	Cardinality	Description
subscriptionType	String	1	Shall be set to "RabRelSubscription".
callbackReference	Uri	01	URI selected by the service consumer to receive notifications on the subscribed RNIS information. This shall be included both in the request and in response. If not present, the service consumer is requesting the use of a Websocket for notifications. See note.
requestTestNotificati on	Boolean	01	Set to TRUE by the service consumer to request a test notification on the callbackReference URI to determine if it is reachable by RNIS for notifications.
websockNotifConfig	WebsockNotifConfig	01	Provides details to negotiate and signal the use of a Websocket connection between RNIS and the service consumer for notifications, either in place of the callbackReference URI or if it is not reachable via the test notification.
_links	Structure (inlined)	01	Hyperlink related to the resource. This shall be only included in the HTTP responses and in HTTP PUT requests.
>self	LinkType	1	Self-referring URI. The URI shall be unique within the RNI API as it acts as an ID for the subscription.
filterCriteriaQci	Structure (inlined)	1	List of filtering criteria for the subscription. Any filtering criteria from below, which is included in the request, shall also be included in the response.
>appInstanceId	String	01	Unique identifier for the MEC application instance.
>erabld	Integer	1	The attribute that uniquely identifies a Radio Access bearer for specific UE as defined in ETSI TS 136 413 [i.3].
>ecgi	Ecgi	0N	E-UTRAN Cell Global Identifier.
>qci	Integer	1	QoS Class Identifier as defined in ETSI TS 123 401 [i.4].
expiryDeadline	TimeStamp	01	Time stamp.
NOTE: At least one of callbackReference and websockNotifConfig shall be provided by the service consumer. If both are provided, it is up to RNIS to select the method to be used for notifications and to return only that method in the response.			

Table 6.3.5-1: Attributes of the RabRelSubscription

6.3.6 Type: MeasRepUeSubscription

This type represents a subscription to UE measurement report notifications from Radio Network Information Service for UEs served by E-UTRA Cells.

Attribute name	Data type	Cardinality	Description
subscriptionType	String	1	Shall be set to "MeasRepUeSubscription".
callbackReference	Uri	01	URI selected by the service consumer to receive notifications on the subscribed RNIS information. This shall be included both in the request and in response. If not present, the service consumer is requesting the use of a Websocket for notifications. See note.
requestTestNotificati on	Boolean	01	Set to TRUE by the service consumer to request a test notification on the callbackReference URI to determine if it is reachable by RNIS for notifications.
websockNotifConfig	WebsockNotifConfig	01	Provides details to negotiate and signal the use of a Websocket connection between RNIS and the service consumer for notifications, either in place of the callbackReference URI or if it is not reachable via the test notification.
_links	Structure (inlined)	01	Hyperlink related to the resource. This shall be only included in the HTTP responses and in HTTP PUT requests.

Attribute name	Data type	Cardinality	Description	
>self	LinkType	1	Self-referring URI. The URI shall be unique within the	
			RNI API as it acts as an ID for the subscription.	
filterCriteriaAssocTri	Structure (inlined)	1	List of filtering criteria for the subscription. Any filtering	
			criteria from below, which is included in the request, shall	
			also be included in the response.	
>appInstanceId	String	01	Unique identifier for the MEC application instance.	
>associateId	AssociateId	0N	0 to N identifiers to associate the information for a	
			specific UE or flow.	
>ecgi	Ecgi	0N	E-UTRAN Cell Global Identifier.	
>trigger	Trigger	0N	Corresponds to a specific E-UTRAN UE Measurement	
			Report trigger.	
expiryDeadline	TimeStamp	01	Time stamp.	
NOTE: At least one of callbackReference and websockNotifConfig shall be provided by the service consumer. If both				
are provided, it is up to RNIS to select the method to be used for notifications and to return only that method in				
the response.				

6.3.7 Type: MeasTaSubscription

This type represents a subscription to UE timing advance notifications from Radio Network Information Service.

Attribute name	Data type	Cardinality	Description
subscriptionType	String	1	Shall be set to "MeasTaSubscription".
callbackReference	Uri	01	URI exposed by the client on which to receive notifications via HTTP. See note.
requestTestNotificati on	Boolean	01	Shall be set to TRUE by the service consumer to request a test notification via HTTP on the callbackReference URI, specified in ETSI GS MEC 009 [6], as described in clause 6.12a.
websockNotifConfig	WebsockNotifConfig	01	Provides details to negotiate and signal the use of a Websocket connection between RNIS and the service consumer for notifications. See note.
_links	Structure (inlined)	01	Hyperlink related to the resource. This shall be only included in the HTTP responses and in HTTP PUT requests.
>self	LinkType	1	Self-referring URI. The URI shall be unique within the RNI API as it acts as an ID for the subscription.
filterCriteriaAssoc	Structure (inlined)	1	List of filtering criteria for the subscription. Any filtering criteria from below, which is included in the request, shall also be included in the response.
>appInstanceId	String	01	Unique identifier for the MEC application instance.
>associateId	AssociateId	0N	0 to N identifiers to associate the information for a specific UE or flow.
>ecgi	Ecgi	0N	E-UTRAN Cell Global Identifier.
expiryDeadline	TimeStamp	01	Time stamp.
NOTE: At least one of callbackReference and websockNotifConfig shall be provided by the service consumer. If both are provided, it is up to RNIS to choose an alternative and return only that alternative in the response, specified in ETSI GS MEC 009 [6], as described in clause 6.12a.			

Table 6.3.7-1: Attributes of the MeasTaSubscription

6.3.8 Type: CaReconfSubscription

This type represents a subscription to UE carrier aggregation reconfiguration notifications from Radio Network Information Service.

Attribute name	Data type	Cardinality	Description
subscriptionType	String	1	Shall be set to "CaReconfSubscription".
callbackReference	Uri	01	URI exposed by the client on which to receive notifications via HTTP. See note.
requestTestNotificati on	Boolean	01	Shall be set to TRUE by the service consumer to request a test notification via HTTP on the callbackReference URI, specified in ETSI GS MEC 009 [6], as described in clause 6.12a.
websockNotifConfig	WebsockNotifConfig	01	Provides details to negotiate and signal the use of a Websocket connection between RNIS and the service consumer for notifications. See note.
_links	Structure (inlined)	01	Hyperlink related to the resource. This shall be only included in the HTTP responses and in HTTP PUT requests.
>self	LinkType	1	Self-referring URI. The URI shall be unique within the RNI API as it acts as an ID for the subscription.
filterCriteriaAssoc	Structure (inlined)	1	List of filtering criteria for the subscription. Any filtering criteria from below, which is included in the request, shall also be included in the response.
>appInstanceId	String	01	Unique identifier for the MEC application instance.
>associateId	AssociateId	0N	0 to N identifiers to associate the information for a specific UE or flow.
>ecgi	Ecgi	0N	E-UTRAN Cell Global Identifier.
expiryDeadline	TimeStamp	01	Time stamp.
NOTE: At least one of callbackReference and websockNotifConfig shall be provided by the service consumer. If both are provided, it is up to RNIS to choose an alternative and return only that alternative in the response, specified in ETSI GS MEC 009 [6], as described in clause 6.12a.			

6.3.9 Type: S1BearerSubscription

This type represents a subscription to S1-U bearer information notification from Radio Network Information Service.

Attribute name	Data type	Cardinality	Description
subscriptionType	String	1	Shall be set to "S1BearerSubscription".
callbackReference	Uri	01	URI exposed by the client on which to receive
			notifications via HTTP. See note.
requestTestNotificati on	Boolean	01	Shall be set to TRUE by the service consumer to request a test notification via HTTP on the callbackReference URI, specified in ETSI GS MEC 009 [6], as described in clause 6.12a.
websockNotifConfig	WebsockNotifConfig	01	Provides details to negotiate and signal the use of a Websocket connection between RNIS and the service consumer for notifications. See note.
_links	Structure (inlined)	01	Hyperlink related to the resource. This shall be only included in the HTTP responses and in HTTP PUT requests.
>self	LinkType	1	Self-referring URI. The URI shall be unique within the RNI API as it acts as an ID for the subscription.
eventType	Enum	1N	Description of the subscribed event. The event is included both in the request and in the response. For the eventType, the following values are currently defined: 0 = RESERVED. 1 = S1_BEARER_ESTABLISH. 2 = S1_BEARER_MODIFY. 3 = S1_BEARER_RELEASE.
S1BearerSubscriptio nCriteria	Structure (inlined)	1	As defined below.
>associateId	AssociateId	0N	0 to N identifiers to associate the events for a specific UE or a flow.
>ecgi	Ecgi	0N	E-UTRAN Cell Global Identifier.
>erabld	Integer	0N	The attribute that uniquely identifies a S1 bearer for a specific UE, as defined in ETSI TS 136 413 [i.3].
expiryDeadline	TimeStamp	01	Time stamp.
NOTE: At least one of callbackReference and websockNotifConfig shall be provided by the service consumer. If both are provided, it is up to RNIS to choose an alternative and return only that alternative in the response, specified in ETSI GS MEC 009 [6], as described in clause 6.12a.			

6.3.10 Type: SubscriptionLinkList

This type represents a list of links related to currently existing subscriptions for the service consumer. This information is returned when sending a request to receive current subscriptions.

Table 6.3.10-1: Attribute	s of the Subscri	ptionLinkList
---------------------------	------------------	---------------

Attribute name	Data type	Cardinality	Description
_links	Structure (inlined)	1	List of hyperlinks related to the resource.
>self	LinkType	1	
>subscription	Structure (inlined)	0N	A link to a subscription.
>>href	Uri	1	The URI referring to the subscription.
>>subscriptionType	String	1	Type of the subscription. The string shall be set according to the "subscriptionType" attribute of the associated subscription data type event defined in clause 6.3.

6.3.11 Type: NrMeasRepUeSubscription

This type represents a subscription to 5G UE measurement report notifications from Radio Network Information Service for UEs served by NR Cells.

Attribute name	Data type	Cardinality	Description
subscriptionType	String	1	Shall be set to "NrMeasRepUeSubscription".
callbackReference	Uri	01	URI exposed by the client on which to receive notifications via HTTP. See note.
requestTestNotification	Boolean	01	Shall be set to TRUE by the service consumer to request a test notification via HTTP on the callbackReference URI, specified in ETSI GS MEC 009 [6], as described in clause 6.12a.
websockNotifConfig	WebsockNotifConfig	01	Provides details to negotiate and signal the use of a Websocket connection between RNIS and the service consumer for notifications. See note.
_links	Structure (inlined)	01	Hyperlink related to the resource. This shall be only included in the HTTP responses and in HTTP PUT requests.
>self	LinkType	1	Self-referring URI. The URI shall be unique within the RNI API as it acts as an ID for the subscription.
filterCriteriaNrMrs	Structure (inlined)	1	List of filtering criteria for the subscription. Any filtering criteria from below, which is included in the request, shall also be included in the response.
>appInstanceId	String	01	Unique identifier for the MEC application instance.
>associateId	AssociateId	0N	0 to N identifiers to associate the information for a specific UE or flow.
>nrcgi	NRcgi	0N	NR Cell Global Identifier.
>triggerNr	TriggerNr	0N	Corresponds to a specific 5G UE Measurement Report trigger.
expiryDeadline	TimeStamp	01	Time stamp.
are provided,		se an alternative	Config shall be provided by the service consumer. If both and return only that alternative in the response, ause 6.12a.

Table 6.3.11-1: Attributes of the NrMeasRepUeSubscription

6.3.12 Type: WebsockNotifConfig

This type represents configuration for the delivery of subscription notifications over Websockets per the pattern defined in defined in clause 6.12a of ETSI GS MEC 009 [6].

Attribute name	Data type	Cardinality	Description
websocketUri	Uri		Set by RNIS to indicate to the service consumer the Websocket URI to be used for delivering notifications.
requestWebsocketUri	Boolean		Set to true by the service consumer to indicate that Websocket delivery is requested.

6.4 Notification data types

6.4.1 Introduction

This clause defines data structures that define notifications.

Type: CellChangeNotification 6.4.2

This type represents a notification from RNIS with regards to cell change procedure. The Notification is sent by the Radio Network Information Service to inform about the Cell Change of a UE.

The attributes of the CellChangeNotification shall follow the indications provided in table 6.4.2-1.

Attribute name	Data type	Cardinality	Description
notificationType	String	1	Shall be set to "CellChangeNotification".
timeStamp	TimeStamp	01	Time stamp.
associateld	AssociateId	0N	0 to N identifiers to associate the event for a specific UE or flow.
srcEcgi	Ecgi	1	E-UTRAN Cell Global Identifier of the source cell.
trgEcgi	Ecgi	1N	E-UTRAN Cell Global Identifier of the target cell. See note.
hoStatus	Enum	1	Indicate the status of the UE handover procedure. Values are defined as following: 1 = IN_PREPARATION. 2 = IN_EXECUTION. 3 = COMPLETED. 4 = REJECTED. 5 = CANCELLED.
tempUeld	Structure (inlined)	01	The temporary identifier allocated for the specific UE as defined below.
>mmec	String	1	MMEC as defined in ETSI TS 136 413 [i.3].
>mtmsi	String	1	M-TMSI as defined in ETSI TS 136 413 [i.3].
_links	1	Structure (inlined)	Links to resources related to this notification.
>subscription	1	LinkType	A link to the related subscription.
NOTE: Cardinality	y N is valid only in case	of statuses IN_PR	EPARATION, REJECTED and CANCELLED.

Table 6.4.2-1: Attributes of the CellChangeNotification

6.4.3 Type: RabEstNotification

This type represents a notification from RNIS with regards to RAB establishment procedure. The Notification is sent by the Radio Network Information Service to inform about the Radio Access Bearer establishment.

The attributes of the RabEstNotification shall follow the indications provided in table 6.4.3-1.

Attribute name	Data type	Cardinality	Description
notificationType	String	1	Shall be set to "RabEstNotification".
timeStamp	TimeStamp	01	Time stamp.
ecgi	Ecgi	1	E-UTRAN Cell Global Identifier.
associateId	AssociateId	0N	0 to N identifiers to bind the event for a specific UE or flow.
erabld	Integer	1	The attribute that uniquely identifies a Radio Access bearer for specific UE as defined in ETSI TS 136 413 [i.3].
erabQosParameters	Structure (inlined)	01	QoS parameters for the E-RAB as defined below.
>qci	Integer	1	QoS Class Identifier as defined in ETSI TS 123 401 [i.4].
>qosInformation	Structure (inlined)	01	The QoS information for the E-RAB.
>>erabMbrDl	Integer	1	This attribute indicates the maximum downlink E-RAB Bit Rate as defined in ETSI TS 123 401 [i.4] for this bearer.
>>erabMbrUl	Integer	1	This attribute indicates the maximum uplink E-RAB Bit Rate as defined in ETSI TS 123 401 [i.4] for this bearer.
>>erabGbrDl	Integer	1	This attribute indicates the guaranteed downlink E-RAB Bit Rate as defined in ETSI TS 123 401 [i.4] for this bearer.
>>erabGbrUl	Integer	1	This attribute indicates the guaranteed uplink E-RAB Bit Rate as defined in ETSI TS 123 401 [i.4] for this bearer.
tempUeld	Structure (inlined)	01	The temporary identifier allocated for the specific UE as defined below.
>mmec	String	1	MMEC as defined in ETSI TS 136 413 [i.3].
>mtmsi	String	1	M-TMSI as defined in ETSI TS 136 413 [i.3].
_links	1	Structure (inlined)	Links to resources related to this notification.
>subscription	1	LinkType	A link to the related subscription.

Table 6.4.3-1: Attributes of the RabEstNotification

6.4.4 Type: RabModNotification

This type represents a notification from RNIS with regards to RAB modification procedure. The Notification is sent by the Radio Network Information Service to inform about the modification of a Radio Access Bearer.

The attributes of the RabModNotification shall follow the indications provided in table 6.4.4-1.

Attribute name	Data type	Cardinality	Description
notificationType	String	1	Shall be set to "RabModNotification".
timeStamp	TimeStamp	01	Time stamp.
ecgi	Ecgi	1	E-UTRAN Cell Global Identifier.
associateld	AssociateId	0N	0 to N identifiers to bind the event for a specific UE or flow.
erabld	Integer	1	The attribute that uniquely identifies a Radio Access bearer for specific UE as defined in ETSI TS 136 413 [i.3].
erabQosParameters	Structure (inlined)	01	The QoS parameters for the E-RAB as defined below.
>qci	Integer	1	QoS Class Identifier as defined in ETSI TS 123 401 [i.4].
>qosInformation	Structure (inlined)	01	The QoS Information for the E-RAB as defined below.
>>erabMbrDl	Integer	1	This attribute indicates the maximum downlink E-RAB Bit Rate as defined in ETSI TS 123 401 [i.4] for this bearer.
>>erabMbrUI	Integer	1	This attribute indicates the maximum uplink E-RAB Bit Rate as defined in ETSI TS 123 401 [i.4] for this bearer.
>>erabGbrDI	Integer	1	This attribute indicates the guaranteed downlink E-RAB Bit Rate as defined in ETSI TS 123 401 [i.4] for this bearer.
>>erabGbrUl	Integer	1	This attribute indicates the guaranteed uplink E-RAB Bit Rate as defined in ETSI TS 123 401 [i.4] for this bearer.
_links	1	Structure (inlined)	Links to resources related to this notification.
>subscription	1	LinkType	A link to the related subscription.

6.4.5 Type: RabRelNotification

This type represents a notification from RNIS with regards to RAB release procedure. The Notification is sent by the Radio Network Information Service to inform about the release of a Radio Access Bearer.

The attributes of the RabRelNotification shall follow the indications provided in table 6.4.5-1.

Attribute name	Data type	Cardinality	Description
notificationType	String	1	Shall be set to "RabRelNotification".
timeStamp	TimeStamp	01	Time stamp.
ecgi	Ecgi	1	E-UTRAN Cell Global Identifier.
associateId	AssociateId	0N	0 to N identifiers to bind the event for a specific UE or flow as defined below.
erabReleaseInfo	Structure (inlined)	1	The release information for the E-RAB as defined below.
>erabld	Integer	1	The attribute that uniquely identifies a Radio Access bearer for specific UE as defined in ETSI TS 136 413 [i.3].
_links	1	Structure (inlined)	Links to resources related to this notification.
>subscription	1	LinkType	A link to the related subscription.

6.4.6 Type: MeasRepUeNotification

This type represents a notification from RNIS with regards to UE measurement report.

The Notification is sent by the Radio Network Information Service to send information about the measurement report received from the UE.

The attributes of the MeasRepUeNotification shall follow the indications provided in table 6.4.6-1.

Attribute name	Data type	Cardinality	Description
notificationType	String	1	Shall be set to "MeasRepUeNotification".
timeStamp	TimeStamp	01	Time stamp.
ecgi	Ecgi	1	E-UTRAN Cell Global Identifier of the Primary serving Cell (PCell), as defined in ETSI TS 136 331 [i.7].
associateId	AssociateId	0N	0 to N identifiers to associate the event for a specific UE or flow.
rsrp	Uint8	1	Reference Signal Received Power as defined in ETSI TS 136 214 [i.5].
rsrpEx	Uint8	01	Extended Reference Signal Received Power, with value mapping defined in ETSI TS 136 133 [i.16].
rsrq	Uint8	1	Reference Signal Received Quality as defined in ETSI TS 136 214 [i.5].
rsrqEx	Uint8	01	Extended Reference Signal Received Quality, with value mapping defined in ETSI TS 136 133 [i.16].
sinr	Uint8	01	Reference Signal "Signal to Interference plus Noise Ratio", with value mapping defined in ETSI TS 136 133 [i.16].
trigger	Trigger	1	Corresponds to a specific E-UTRAN UE Measurement Report trigger.
eutranNeighbourCell MeasInfo	Structure (inlined)	0N	This parameter can be repeated to contain information of all the neighbouring cells up to N.
>ecgi	Ecgi	1	E-UTRAN Cell Global Identifier.
>rsrp	Uint8	01	Reference Signal Received Power as defined in ETSI TS 136 214 [i.5].
>rsrpEx	Uint8	01	Extended Reference Signal Received Power, with value mapping defined in ETSI TS 136 133 [i.16].
>rsrq	Uint8	01	Reference Signal Received Quality as defined in ETSI TS 136 214 [i.5].
>rsrqEx	Uint8	01	Extended Reference Signal Received Quality, with value mapping defined in ETSI TS 136 133 [i.16].
>sinr	Uint8	01	Reference Signal "Signal to Interference plus Noise Ratio", with value mapping defined in ETSI TS 136 133 [i.16].
carrierAggregationM easInfo	Structure (inlined)	0N	This parameter can be repeated to contain information of all the carriers assign for Carrier Aggregation up to N.
>cellIdSrv	CellId	1	E-UTRAN Cell Identity of a Secondary serving Cell (SCell), as defined in ETSI TS 136 331 [i.7].
>rsrpSrv	Uint8	01	Reference Signal Received Power as defined in ETSI TS 136 214 [i.5].
>rsrpSrvEx	Uint8	01	Extended Reference Signal Received Power, with value mapping defined in ETSI TS 136 133 [i.16].
>rsrqSrv	Uint8	01	Reference Signal Received Quality as defined in ETSI TS 136 214 [i.5].
>rsrqSrvEx	Uint8	01	Extended Reference Signal Received Quality, with value mapping defined in ETSI TS 136 133 [i.16].
>sinrSrv	Uint8	01	Reference Signal "Signal to Interference plus Noise Ratio", with value mapping defined in ETSI TS 136 133 [i.16].
>cellIdNei	CellId	01	E-UTRAN Cell Identity of the best neighbouring cell (NCell) associated with the SCell, as defined in ETSI TS 136 331 [i.7].
>rsrpNei	Uint8	01	Reference Signal Received Power as defined in ETSI TS 136 214 [i.5].
>rsrpNeiEx	Uint8	01	Extended Reference Signal Received Power, with value mapping defined in ETSI TS 136 133 [i.16].
>rsrqNei	Uint8	01	Reference Signal Received Quality as defined in ETSI TS 136 214 [i.5].
>rsrqNeiEx	Uint8	01	Extended Reference Signal Received Quality, with value mapping defined in ETSI TS 136 133 [i.16].

Table 6.4.6-1: Attributes of the MeasRepUeNotification

Attribute name	Data type	Cardinality	Description
>sinrNei	Uint8	01	Reference Signal "Signal to Interference plus Noise
			Ratio", with value mapping defined in ETSI
			TS 136 133 [i.16].
heightUe	Int	01	Indicates height of the UE in meters relative to the sea
			level as defined in ETSI TS 136 331 [i.7].
newRadioMeasInfo	Structure (inlined)	0N	5G New Radio secondary serving cells measurement
			information.
>nrCarrierFreq	Uint32	1	ARFCN applicable for a downlink, uplink or bi-directional
			(TDD) NR carrier frequency, as defined in ETSI
			TS 138 101 [i.15].
>nrSCs	Structure (inlined)	1	Measurement quantities concerning the secondary
			serving cells.
>>nrSCellInfo	Structure (inlined)	1N	Secondary serving cell(s) info.
>>>nrSCellPlmn	Plmn	1N	Public land mobile network identities.
>>>nrSCellGId	NrCellId	1	Cell Global Identifier, as defined in ETSI
			TS 138 331 [i.13].
>>nrSCellRsrp	Uint8	01	Reference Signal Received Power measurement
			according to mapping table in ETSI TS 138 133 [i.14].
>>nrSCellRsrq	Uint8	01	Reference Signal Received Quality measurement
			according to mapping table in ETSI TS 138 133 [i.14].
>>nrSCellRssi	Uint8	01	Reference signal SINR measurement according to
			mapping table in ETSI TS 138 133 [i.14].
>nrBNCs	Structure (inlined)	01	Measurement quantities concerning the best neighbours
			of the secondary serving cells.
>>nrBNCellInfo	Structure (inlined)	1N	Best neighbours of the secondary serving cell(s) info.
>>>nrBNCellPlmn	Plmn	1N	Public land mobile network identities.
>>>nrBNCellGld	NrCellId	1	Cell Global Identifier, as defined in ETSI
			TS 138 331 [i.13].
>>nrBNCellRsrp	Uint8	01	Reference Signal Received Power measurement
			according to mapping table in ETSI TS 138 133 [i.14].
>>nrBNCellRsrq	Uint8	01	Reference Signal Received Quality measurement
			according to mapping table in ETSI TS 138 133 [i.14].
>>nrBNCellRssi	Uint8	01	Reference signal SINR measurement according to
			mapping table in ETSI TS 138 133 [i.14].
newRadioMeasNeiIn	Structure (inlined)	0N	Measurement quantities concerning the 5G NR
fo			neighbours.
>nrNCellInfo	Structure (inlined)	1N	5G NR neighbour cell info.
>>nrNCellPlmn	Plmn	1N	Public land mobile network identities.
>>nrNCellGId	NrCellId	1	Cell Global Identifier, as defined in ETSI
			TS 138 331 [i.13].
>nrNCellRsrp	Uint8	01	Reference Signal Received Power measurement
			according to mapping table in ETSI TS 138 133 [i.14].
>nrNCellRsrq	Uint8	01	Reference Signal Received Quality measurement
			according to mapping table in ETSI TS 138 133 [i.14].
>nrNCellRssi	Uint8	01	Reference signal SINR measurement according to
			mapping table in ETSI TS 138 133 [i.14].
>rsIndexResults	RsIndexResults	01	Beam level measurements results of a NR cell.
links	1	Structure	Links to resources related to this notification.
 		(inlined)	
>subscription	1	LinkType	A link to the related subscription.

6.4.7 Type: MeasTaNotification

This type represents a notification from RNIS with regards to UE Timing Advance measurements.

The Notification is sent by the Radio Network Information Service to send information about the Timing Advance value received from the UE.

The attributes of the MeasTaNotification shall follow the indications provided in table 6.4.7-1.

Attribute name	Data type	Cardinality	Description
notificationType	String	1	Shall be set to "MeasTaNotification".
timeStamp	TimeStamp	01	Time stamp.
ecgi	Ecgi	1	E-UTRAN Cell Global Identifier.
associateld	AssociateId	0N	0 to N identifiers to associate the event for a specific UE or flow.
timingAdvance	Uint32	1	The timing advance as defined in ETSI TS 136 214 [i.5].
_links	1	Structure (inlined)	Links to resources related to this notification.

A link to the related subscription

Table 6.4.7-1: Attributes of the MeasTaNotification

6.4.8 Type: CaReconfNotification

1

>subscription

This type represents a notification from RNIS with regards to UE carrier aggregation reconfigurations.

LinkType

The Notification is sent by the Radio Network Information Service to send information about the changes in the carrier aggregation configuration for a UE.

The attributes of the CaReconfNotification shall follow the indications provided in table 6.4.8-1.

Attribute name Data type Cardinality Description Shall be set to "CaReconfNotification". notificationType String 1 timeStamp TimeStamp 0..1 Time stamp. E-UTRAN Cell Global Identifier. ecgi Ecgi 1 associateld AssociateId 0..N 0 to N identifiers to associate the event for a specific UE or flow. secondaryCellAdd Structure (inlined) 0..N E-UTRAN Cell Global Identifier. >ecgi Ecgi secondaryCellRemove Structure (inlined) 0..N -ecgi E-UTRAN Cell Global Identifier. Ecgi carrierAggregationMea Structure (inlined) 0..N This parameter can be repeated to contain information of sInfo all the carriers assign for Carrier Aggregation up to N. >cellIdSrv CellId E-UTRAN Cell Identity of a Carrier Aggregation serving cell. >rsrpSrv Uint32 0..1 Reference Signal Received Power as defined in ETSI TS 136 214 [i.5] >rsrqSrv Uint32 0..1 Reference Signal Received Quality as defined in ETSI TS 136 214 [i.5] >cellIdNei CellId E-UTRAN Cell Identity of the best neighbouring cell 1 associated with the Carrier Aggregation serving cell. >rsrpNei Uint32 0..1 Reference Signal Received Power as defined in ETSI TS 136 214 [i.5] >rsrqNei Uint32 0..1 Reference Signal Received Quality as defined in ETSI TS 136 214 [i.5]. links 1 Structure Links to resources related to this notification. (inlined) >subscription LinkType A link to the related subscription.

Table 6.4.8-1: Attributes of the CaReconfNotification

6.4.9 Type: ExpiryNotification

This type represents a notification from RNIS with regards to expiry of the existing subscription.

The Notification is sent by the Radio Network Information Service to send information about expiry of a subscription.

Attribute name	Data type	Cardinality	Description
notificationType	String	1	Shall be set to "ExpiryNotification"
timeStamp	TimeStamp	01	Time stamp of the notification.
_links	Structure (inlined)	1	List of hyperlinks related to the resource.
>subscription	LinkType	1	URI identifying the subscription which has expired.
expiryDeadline	TimeStamp	1	Time stamp of the notification expiry.

Table 6.4.9-1: Attributes of the ExpiryNotification

6.4.10 Type: S1BearerNotification

This type represents a notification from RNIS. The notification is sent by the Radio Network Information Service to inform about the S1 bearer information of specific UEs.

The attributes of the S1BearerNotification shall follow the indications provided in table 6.4.10-1.

Attribute name	Data type	Cardinality	Description
notificationType	String	1	Shall be set to "S1BearerNotification".
timeStamp	TimeStamp	01	Time stamp.
s1Event	Enum	1	The subscribed event that triggered this notification in S1BearerSubscription.
s1UeInfo	Structure (inlined)	1	Information on specific UE that matches the criteria in S1BearerSubscription as defined below.
>tempUeld	Structure (inlined)	01	The temporary identifier allocated for the specific UE as defined below.
>>mmec	String	1	MMEC as defined in ETSI TS 136 413 [i.3].
>>mtmsi	String	1	M-TMSI as defined in ETSI TS 136 413 [i.3].
>associateId	AssociateId	0N	0 to N identifiers to associate the information for a specific UE or flow.
>ecgi	Ecgi	1N	E-UTRAN Cell Global Identifier.
>s1BearerInfo	Structure (inlined)	1N	S1 bearer information as defined below.
>>erabld	Integer	1	The attribute that uniquely identifies a S1 bearer for a specific UE, as defined in ETSI TS 136 413 [i.3].
>>enblnfo	Structure (inlined)	1	S1 bearer information on eNB side as defined below.
>>>ipAddress	String	1	eNB transport layer address of this S1 bearer.
>>>tunnelld	String	1	eNB GTP-U TEID of this S1 bearer.
>>sGwInfo	Structure (inlined)	1	S1 bearer information on GW side as defined below.
>>>ipAddress	String	1	SGW transport layer address of this S1 bearer.
>>>tunnelld	String	1	SGW GTP-U TEID of this S1 bearer.
_links	1	Structure (inlined)	Links to resources related to this notification.
>subscription	1	LinkType	A link to the related subscription.

Table 6.4.10-1 Attributes of the S1BearerNotification

6.4.11 Type: NrMeasRepUeNotification

This type represents a notification from RNIS with regards to 5G UE measurement report for UEs.

The Notification is sent by the Radio Network Information Service to send information about the 5G UE measurement report received from the UE.

The attributes of the NrMeasRepUeNotification shall follow the indications provided in table 6.4.11-1.

Attribute name	Data type	Cardinality	Description
notificationType	String	1	Shall be set to "NrMeasRepUeNotification".
timeStamp	TimeStamp	01	Time stamp.
associateId	AssociateId	0N	0 to N identifiers to associate the event for a specific UE or flow.
triggerNr	TriggerNr	1	Corresponds to a specific 5G UE Measurement Report trigger.
servCellMeasInfo	Structure (inlined)	0N	This parameter can be repeated to contain information of all the serving cells up to N.
>nrcgi	Nrcgi	1	NR Cell Global Identifier.
>sCell	Structure (inlined)	1	Measurement information relating to this serving cell.
>>measQuantityResultsSsbCell	MeasQuantityResultsNr	01	Measurement quantity results relating to the Synchronization Signal Block.
>>measQuantityResultsCsiRsCell	MeasQuantityResultsNr	01	Measurement quantity results relating to the Channel State Information Reference Signal.
>>rsIndexResults	RsIndexResults	01	Beam level measurement information
>nCell	Structure (inlined)	01	Measurement information relating to the best neighbour of this serving cell.
>>measQuantityResultsSsbCell	MeasQuantityResultsNr	01	Measurement quantity results relating to the Synchronization Signal Block.
>>measQuantityResultsCsiRsCell	MeasQuantityResultsNr	01	Measurement quantity results relating to the Channel State Information Reference Signal.
>>rsIndexResults	RsIndexResults	01	Beam level measurement information
nrNeighCellMeasInfo	Structure (inlined)	0N	This parameter can be repeated to contain measurement information of all the neighbouring cells up to N. It shall not be included if eutraNeighCellMeasInfo is included.
>nrcgi	Nrcgi	1	NR Cell Global Identifier.
>measQuantityResultsSsbCell	MeasQuantityResultsNr	01	Measurement quantity results relating to the Synchronization Signal Block of the neighbouring cells.
>measQuantityResultsCsiRsCell	MeasQuantityResultsNr	01	Measurement quantity results relating to the Channel State Information Reference Signal of the neighbouring cells.
>rsIndexResults	RsIndexResults	01	Beam level measurement information.
eutraNeighCellMeasInfo	Structure (inlined)	0N	This parameter can be repeated to contain measurement information of all the neighbouring cells up to N. It shall not be included if nrNeighCellMeasInfo is included.
>ecgi	Ecgi	1	E-UTRAN Cell Global Identifier.
>rsrp	Uint8	01	Reference Signal Received Power as defined in ETSI TS 138 331 [i.13].
>rsrq	Uint8	01	Reference Signal Received Quality as defined in ETSI TS 138 331 [i.13].
>sinr	Uint8	01	Reference Signal plus Interference Noise Ratio as defined in ETSI TS 138 331 [i.13].
_links	1	Structure (inlined)	Links to resources related to this notification.
>subscription	1	LinkType	A link to the related subscription.

Table 6.4.11-1: Attribu	utes of the NrMeas	RepUeNotification
-------------------------	--------------------	-------------------

6.4.12 Type: TestNotification

This type represents a test notification from a Radio Network Information service to determine if the Websocket method is to be utilized for the RNIS to issue notifications for a subscription, as defined in clause 6.12a of ETSI GS MEC 009 [6].

Table 6.4.12-1: Attributes of the TestNotification

42

6.5 Referenced structured data types

6.5.1 Introduction

This clause defines data structures that are referenced from data structures defined in the previous clauses, but are neither resource representations nor bound to any pub/sub mechanism.

6.5.2 Type: LinkType

This type represents a type of link.

Table 6.5.2-1: Attributes of the LinkType

Attribute name	Data type	Cardinality	Description
href	Uri	1	URI referring to a resource

6.5.3 Type: TimeStamp

This type represents a time stamp.

Table 6.5.3-1: Attributes of the TimeStamp

Attribute name	Data type	Cardinality	Description
seconds	Uint32		The seconds part of the time. Time is defined as Unix-time since January 1, 1970, 00:00:00 UTC.
nanoSeconds	Uint32	1	The nanoseconds part of the time. Time is defined as Unix-time since January 1, 1970, 00:00:00 UTC.

6.5.4 Type: AssociateId

This type represents an associated identifier for a UE or flow that can be referenced from the data structures.

Table 6.5.4-1: Attributes of the AssociateId

Attribute	Data type	Cardinality	Description
type	Enum	1	Numeric value (0-255) corresponding to specified type of identifier as following: 0 = reserved. 1= UE_IPv4_ADDRESS. 2 = UE_IPV6_ADDRESS. 3 = NATED_IP_ADDRESS. 4 = GTP_TEID.
value	String	1	Value for the identifier.

6.5.5 Type: Plmn

This type represents an Public Land Mobile Network Identity as defined in ETSI TS 136 413 [i.3] that can be referenced from the data structures.

Attribute	Data type	Cardinality	Description
mcc	String	1	The Mobile Country Code part of PLMN Identity as defined in ETSI TS 136 413 [i.3].
mnc	String	1	The Mobile Network Code part of PLMN Identity as defined in ETSI TS 136 413 [i.3].

Table 6.5.5-1: Attributes of the Plmn

6.5.6 Type: Ecgi

This type represents an E-UTRAN Cell Global Identifier as defined in ETSI TS 136 413 [i.3] that can be referenced from the data structures.

Table 6.5.6-1: Attributes of the Ecgi

Attribute	Data type	Cardinality	Description
plmn	Plmn	1	Public Land Mobile Network Identity.
cellId	CellId	1	E-UTRAN Cell Global Identifier.

6.5.7 Type: Nrcgi

This type represents an New Radio Cell Global Identifier as defined in ETSI TS 138 423 [i.17] that can be referenced from the data structures.

Table 6.5.7-1: Attributes of the Nrcgi

Attribute	Data type	Cardinality	Description
plmn	Plmn	1	Public Land Mobile Network Identity.
nrCellId	NrCellId	1	NR Cell Global Identifier.

6.5.8 Type: RsIndexResults

This type represents an Beam level measurement results for a NR cell as defined in ETSI TS 138 331 [i.13] that can be referenced from the data structures.

Table 6.5.8-1: Attributes of the RsIndexResults

Attribute	Data type	Cardinality	Description
resultsSsbIndexes	ResultsPerSsbIndexList	1	Beam level measurement results based on SS/PBCH
			related measurements.
resultsCsiRsIndexes	ResultsPerCsiRsIndexList	1	Beam level measurement results based on CSI-RS
			related measurements.

6.5.9 Type: ResultsPerSsbIndexList

This type represents an Beam level measurement results for a NR cell as defined in ETSI TS 138 331 [i.13] that can be referenced from the data structures.

Attribute	Data type	Cardinality	Description
resultsPerSsbIndex	Structure (inline)	0N	
>ssbIndex	Uint8	1	
>ssbResults	MeasQuantityResultsNr	01	

Table 6.5.9-1: Attributes of the ResultsPerSsbIndexList

6.5.10 Type: ResultsPerCsiRsIndexList

This type represents an Beam level measurement results for a NR cell as defined in ETSI TS 138 331 [i.13] that can be referenced from the data structures.

Attribute	Data type	Cardinality	Description
resultsPerCsiRsIndex	Structure (inline)	0N	
>csiRsIndex	Uint8	1	
>csiRsResults	MeasQuantityResultsNr	01	

6.5.11 Type: MeasQuantityResultsNr

This type represents the collection of UE reported NR measurement quantity results as defined in ETSI TS 138 331 [i.13] that can be referenced from the data structures.

Attribute	Data type	Cardinality	Description
rsrp	Uint8	01	Reference Signal Received Power as defined in ETSI TS 138 331 [i.13].
rsrq	Uint8	01	Reference Signal Received Quality as defined in ETSI TS 138 331 [i.13].
sinr	Uint8	01	Reference Signal to Interference & Noise Ratio as defined in ETSI TS 138 331 [i.13].

6.6 Referenced simple data types and enumerations

6.6.1 Introduction

This clause defines simple data types that are referenced from data structures defined in the previous clauses, but are neither resource representations nor bound to any pub/sub mechanism.

6.6.2 Simple data types

The simple data types defined in table 6.6.2-1 shall be supported.

Table 6.6.2-1: CellId

Type name	Description
	String representing the E-UTRAN Cell Identity. Encoded as a bit string (size (28)) as defined in ETSI TS 136 413 [i.3].
NrCellId	String representing the NR Cell Identity. Encoded as a bit string (size (36)) as defined in ETSI TS 138 423 [i.17].

6.6.3 Enumeration: Trigger

The enumeration Trigger represents specified triggers for a UE Measurement Report. Full details can be found in ETSI TS 136 331 [i.7]). It shall comply with the provisions defined in table 6.6.3-1 and has a numeric value (0-255).

There are two main groupings:

• Intra Radio Access Technology: A1, A2, A3, A4, A5, A6, C1, C2, V1, V2, H1, H2, periodical (reportStrongestCells, reportCGI)

• Inter Radio Access Technology: B1, B2, W1, W2, W3, periodical (reportStrongestCells, reportStrongestCellsForSON, reportCGI)

Type name	Description
0 = NOT_AVAILABLE	
1 = PERIODICAL_REPORT_STRONGEST_CELLS	Ref ETSI TS 136 331 [i.7]
2 = PERIODICAL_REPORT_STRONGEST_CELLS_FOR_SON	Ref ETSI TS 136 331 [i.7]
3 = PERIODICAL_REPORT_CGI	Ref ETSI TS 136 331 [i.7]
4 = INTRA_PERIODICAL_REPORT_STRONGEST_CELLS	Ref ETSI TS 136 331 [i.7]
5 = INTRA_PERIODICAL_REPORT_CGI	Ref ETSI TS 136 331 [i.7]
10 = EVENT_A1	Ref ETSI TS 136 331 [i.7]
11 = EVENT_A2	Ref ETSI TS 136 331 [i.7]
12 = EVENT_A3	Ref ETSI TS 136 331 [i.7]
13 = EVENT_A4	Ref ETSI TS 136 331 [i.7]
14 = EVENT_A5	Ref ETSI TS 136 331 [i.7]
15 = EVENT_A6	Ref ETSI TS 136 331 [i.7]
20 = EVENT_B1	Ref ETSI TS 136 331 [i.7]
21 = EVENT_B2	Ref ETSI TS 136 331 [i.7]
20 = EVENT_B1-NR	Ref ETSI TS 136 331 [i.7]
21 = EVENT_B2-NR	Ref ETSI TS 136 331 [i.7]
30 = EVENT_C1	Ref ETSI TS 136 331 [i.7]
31 = EVENT_C2	Ref ETSI TS 136 331 [i.7]
40 = EVENT_W1	Ref ETSI TS 136 331 [i.7]
41 = EVENT_W2	Ref ETSI TS 136 331 [i.7]
42 = EVENT_W3	Ref ETSI TS 136 331 [i.7]
50 = EVENT_V1	Ref ETSI TS 136 331 [i.7]
51 = EVENT_V2	Ref ETSI TS 136 331 [i.7]
60 = EVENT_H1	Ref ETSI TS 136 331 [i.7]
61 = EVENT_H2	Ref ETSI TS 136 331 [i.7]

Table 6.6.3-1: Enumeration Trigger

6.6.4 Enumeration: TriggerNr

The enumeration Trigger represents specified triggers for a 5G UE Measurement Report. Full details can be found in ETSI TS 138 331 [i.13]). It shall comply with the provisions defined in table 6.6.4-1 and has a numeric value (0-255).

Type name	Description
0 = NOT_AVAILABLE	
1 = NR_PERIODICAL	Ref ETSI TS 138 331 [i.13]
2 = NR_CGI	Ref ETSI TS 138 331 [i.13]
10 = EVENT_A1	Ref ETSI TS 138 331 [i.13]
11 = EVENT_A2	Ref ETSI TS 138 331 [i.13]
12 = EVENT_A3	Ref ETSI TS 138 331 [i.13]
13 = EVENT_A4	Ref ETSI TS 138 331 [i.13]
14 = EVENT_A5	Ref ETSI TS 138 331 [i.13]
15 = EVENT_A6	Ref ETSI TS 138 331 [i.13]
20 = INTER_RAT_PERIODICAL	Ref ETSI TS 138 331 [i.13]
21 = INTER_RAT_CGI	Ref ETSI TS 138 331 [i.13]
30 = EVENT_B1	Ref ETSI TS 138 331 [i.13]
31 = EVENT_B2	Ref ETSI TS 138 331 [i.13]

Table 6.6.4-1: Enumeration	TriggerNr
----------------------------	-----------

7 API definition

7.1 Introduction

This clause defines the resources and operations of the Radio Network Information API (RNI API).

7.2 Global definitions and resource structure

All resource URIs of this API shall have the following root:

{apiRoot}/{apiName}/{apiVersion}/

"apiRoot" and "apiName" are discovered using the service registry. It includes the scheme ("https"), host and optional port, and an optional prefix string. The "apiName" shall be set to "rni" and "apiVersion" shall be set to "v2" for the current version of the specification. All resource URIs in the clauses below are defined relative to the above root URI.

The content format of JSON shall be supported.

The JSON format is signalled by the content type "application/json".

This API shall support HTTP over TLS (also known as HTTPS) using TLS version 1.2 as defined by IETF RFC 5246 [4]). TLS 1.3 (including the new specific requirements for TLS 1.2 implementations) defined by IETF RFC 8446 [7] should be supported. HTTP without TLS shall not be used. Versions of TLS earlier than 1.2 shall neither be supported nor used.

This API shall require the use of the OAuth 2.0 client credentials grant type according to IETF RFC 6749 [2] with bearer tokens according to IETF RFC 6750 [3]. See clause 6.16 of ETSI GS MEC 009 [6] for more information. The token endpoint can be discovered as part of the service availability query procedure defined in ETSI GS MEC 011 [i.6]. How the client credentials are provisioned into the MEC application is out of scope of the present document.

This API supports additional application-related error information to be provided in the HTTP response when an error occurs. See clause 6.15 of ETSI GS MEC 009 [6] for more information.

Figure 7.2-1 illustrates the resource URI structure of this API. Table 7.2-1 provides an overview of the resources defined by the present document, and the applicable HTTP methods.

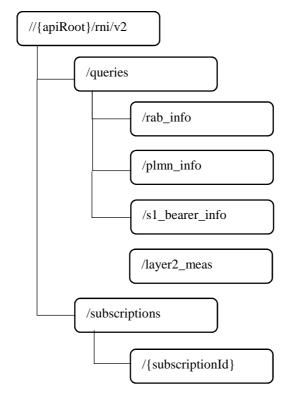


Figure 7.2-1: Resource URI structure of the RNI API

Resource name	Resource URI	HTTP method	Meaning
RAB information	/queries/rab_info	GET	Retrieve current status of Radio Access Bearer information
PLMN information	/queries/plmn_info	GET	Retrieve current status of PLMN information
S1 Bearer information	/queries/s1_bearer_info	GET	Retrieve current status of S1 bearer information
Layer 2 measurements	/queries/layer2_meas	GET	Retrieve current status of layer 2 measurements information
All subscriptions for a subscriber	/subscriptions	GET	Retrieve a list of active subscriptions for this subscriber
Subscriber		POST	Create a new subscription
		GET	Retrieve information on current specific subscription
Existing subscription	/subscriptions/{subscriptionId}	PUT	Modify existing subscription by sending a new data structure
		DELETE	Cancel the existing subscription
Notification callback	Client provided callback reference	POST	Send a notification

7.3 Resource: rab_info

7.3.1 Description

This resource is queried to retrieve information on Radio Access Bearers.

7.3.2 Resource definition

Resource URI: {apiRoot}/rni/v2/queries/rab_info

This resource shall support the resource URI variables defined in table 7.3.2-1.

47

Table 7.3.2-1: Resource URI variables for resourc	e "rab_	info"
---	---------	-------

Name	Definition
apiRoot	See clause 7.2

7.3.3 Resource methods

7.3.3.1 GET

The GET method is used to query information about the Radio Access Bearers.

This method shall support the URI query parameters, request and response data structures, and response codes, as specified in tables 7.3.3.1-1 and 7.3.3.1-2.

Table 7.3.3.1-1: URI query parameters supported by the GET method on this resource

Name	Data type	Cardinality	Remarks
app_ins_id	String	01	Comma separated list of application instance identifiers
cell_id	CellId	0N	Comma separated list of E-UTRAN Cell Identities
ue_ipv4_address	String	0N	Comma separated list of IE IPv4 addresses as defined for the type for AssociateId in clause 6.5.4
ue_ipv6_address	String	0N	Comma separated list of IE IPv6 addresses as defined for the type for AssociateId in clause 6.5.4
nated_ip_address	String	0N	Comma separated list of NATed IP addresses as defined for the type for AssociateId in clause 6.5.4
gtp_teid	String	0N	Comma separated list of GTP TEID addresses as defined for the type for AssociateId in clause 6.5.4
erab_id	Integer	01	E-RAB identifier
qci	Integer	01	QoS Class Identifier as defined in ETSI TS 123 401 [i.4]
erab_mbr_dl	Integer	01	Maximum downlink E-RAB Bit Rate as defined in ETSI TS 123 401 [i.4]
erab_mbr_ul	Integer	01	Maximum uplink E-RAB Bit Rate as defined in ETSI TS 123 401 [i.4]
erab_gbr_dl	Integer	01	Guaranteed downlink E-RAB Bit Rate as defined in ETSI TS 123 401 [i.4]
erab_gbr_ul	Integer	01	Guaranteed uplink E-RAB Bit Rate as defined in ETSI TS 123 401 [i.4]

Request	Data type	Cardinality		Remarks
body	n/a			
	Data type	Cardinality	Response Codes	Remarks
	RabInfo	1	200 OK	Upon success, a response body containing the Radio Access Bearer information is returned.
	ProblemDetails	01	400 Bad Request	It is used to indicate that incorrect parameters were passed in the request. This error condition can also occur if the target area for the request is considered too large.
				In the returned ProblemDetails structure, the "detail" attribute should convey more information about the error.
	ProblemDetails	01	401 Unauthorize d	It is used when the client did not submit credentials.
				In the returned ProblemDetails structure, the "detail" attribute should convey more information about the error.
Response body	ProblemDetails	1	403 Forbidden	The operation is not allowed given the current status of the resource.
body				More information shall be provided in the "detail" attribute of the "ProblemDetails" structure.
	ProblemDetails	01	404 Not Found	It is used when a client provided a URI that cannot be mapped to a valid resource URI.
				In the returned ProblemDetails structure, the "detail" attribute should convey more information about the error.
	ProblemDetails	01	406 Not Acceptable	It is used to indicate that the server cannot provide the any of the content formats supported by the client.
				In the returned ProblemDetails structure, the "detail" attribute should convey more information about the error.
	ProblemDetails	01	429 Too Many	It is used when a rate limiter has triggered.
			Requests	In the returned ProblemDetails structure, the "detail" attribute should convey more information about the error.

Table 7.3.3.1-2: Data structures supported by the GET request/response on this resource

7.3.3.2 PUT

Not applicable.

7.3.3.3 PATCH

Not applicable.

7.3.3.4 POST

Not applicable.

7.3.3.5 DELETE

Not applicable.

7.4 Resource: plmn_info

7.4.1 Description

This resource is queried to retrieve information on the underlying Mobile Network that the MEC application is associated to.

7.4.2 Resource definition

Resource URI: {apiRoot}/rni/v2/queries/plmn_info

This resource shall support the resource URI variables defined in table 7.4.2-1.

Table 7.4.2-1: Resource URI variables for resource "plmn_info"

Name	Definition
apiRoot	See clause 7.2

7.4.3 Resource methods

7.4.3.1 GET

The GET method is used to query information about the Mobile Network.

This method shall support the URI query parameters, request and response data structures, and response codes, as specified in tables 7.4.3.1-1 and 7.4.3.1-2.

Table 7.4.3.1-1: URI query parameters supported by the GET method on this resource

Name	Data type	Cardinality	Remarks
app_ins_id	String	1N	Comma separated list of application instance identifiers

Request	Data type	Cardinality		Remarks
body	n/a			
	Data type	Cardinality	Response Codes	Remarks
	PlmnInfo	0N	200 OK	Upon success, a response body containing the array of Mobile Network information is returned.
	ProblemDetails	01	400 Bad Request	It is used to indicate that incorrect parameters were passed to the request.
				In the returned ProblemDetails structure, the "detail" attribute should convey more information about the error.
	ProblemDetails	01	401 Unauthorize	It is used when the client did not submit credentials.
			d	In the returned ProblemDetails structure, the "detail" attribute should convey more information about the error.
	ProblemDetails	1	403 Forbidden	The operation is not allowed given the current status of the resource.
Response body				More information shall be provided in the "detail" attribute of the "ProblemDetails" structure.
	ProblemDetails	01	404 Not Found	It is used when a client provided a URI that cannot be mapped to a valid resource URI.
				In the returned ProblemDetails structure, the "detail" attribute should convey more information about the error.
	ProblemDetails	01	406 Not Acceptable	It is used to indicate that the server cannot provide the any of the content formats supported by the client.
				In the returned ProblemDetails structure, the "detail" attribute should convey more information about the error.
	ProblemDetails	01	429 Too Many	It is used when a rate limiter has triggered.
			Requests	In the returned ProblemDetails structure, the "detail" attribute should convey more information about the error.

Table 7.4.3.1-2: Data structures supported by the GET request/response on this resource

7.4.3.2 PUT

Not applicable.

7.4.3.3 PATCH

Not applicable.

7.4.3.4 POST

Not applicable.

7.4.3.5 DELETE

Not applicable.

7.5.1 Description

This resource is queried to retrieve S1-U bearer information related to specific UE(s).

7.5.2 Resource definition

Resource URI: {apiRoot}/rni/v2/queries/s1_bearer_info

This resource shall support the resource URI variables defined in table 7.5.2-1.

Table 7.5.2-1: Resource URI variables for resource "s1_bearer_info"

Name	Definition
apiRoot	See clause 7.2

7.5.3 Resource methods

7.5.3.1 GET

The GET method is used to query information about the S1 bearer(s).

This method shall support the URI query parameters, request and response data structures, and response codes, as specified in tables 7.5.3.1-1 and 7.5.3.1-2.

Table 7.5.3.1-1: URI query parameters supported by the GET method on this resource

Name	Data type	Cardinality	Remarks
temp_ue_id	String	0N	Comma separated list of temporary identifiers allocated for the
			specific UEs as defined in ETSI TS 136 413 [i.3].
ue_ipv4_address	String	0N	Comma separated list of IE IPv4 addresses as defined for the
			type for AssociateId in clause 6.5.4.
ue_ipv6_address	String	0N	Comma separated list of IE IPv6 addresses as defined for the
			type for AssociateId in clause 6.5.4.
nated_ip_address	String	0N	Comma separated list of NATed IP addresses as defined for
			the type for AssociateId in clause 6.5.4.
gtp_teid	String	0N	Comma separated list of GTP TEID addresses as defined for
			the type for AssociateId in clause 6.5.4.
cell_id	CellId	0N	Comma separated list of E-UTRAN Cell Identities.
erab_id	Integer	0N	Comma separated list of E-RAB identifiers.

Request	Data type	Cardinality		Remarks
body	n/a			
	Data type	Cardinality	Response Codes	Remarks
	S1BearerInfo	1	200 OK	Upon success, a response body containing the UE S1-U bearer information is returned.
	ProblemDetails	01	400 Bad Request	It is used to indicate that incorrect parameters were passed to the request.
				In the returned ProblemDetails structure, the "detail" attribute should convey more information about the error.
	ProblemDetails	01	401 Unauthorize	It is used when the client did not submit credentials.
			d	In the returned ProblemDetails structure, the "detail" attribute should convey more information about the error.
	ProblemDetails	1	403 Forbidden	The operation is not allowed given the current status of the resource.
Response body				More information shall be provided in the "detail" attribute of the "ProblemDetails" structure.
	ProblemDetails	01	404 Not Found	It is used when a client provided a URI that cannot be mapped to a valid resource URI.
				In the returned ProblemDetails structure, the "detail" attribute should convey more information about the error.
	ProblemDetails	01	406 Not Acceptable	It is used to indicate that the server cannot provide the any of the content formats supported by the client.
				In the returned ProblemDetails structure, the "detail" attribute should convey more information about the error.
	ProblemDetails	01	429 Too Many	It is used when a rate limiter has triggered.
			Requests	In the returned ProblemDetails structure, the "detail" attribute should convey more information about the error.

Table 7.5.3.1-2: Data structures supported by the GET request/response on this resource

7.5.3.2 PUT

Not applicable.

7.5.3.3 PATCH

Not applicable.

7.5.3.4 POST

Not applicable.

7.5.3.5 DELETE

Not applicable.

7.5a Resource: layer2_meas

7.5a.1 Description

This resource is queried to retrieve information on layer 2 measurements.

7.5a.2 Resource definition

Resource URI: {apiRoot}/rni/v2/queries/layer2_meas

This resource shall support the resource URI variables defined in table 7.5a.2-1.

Table 7.5a.2-1: Resource URI variables for resource "layer2_meas"

Name	Definition
apiRoot	See clause 7.2

7.5a.3 Resource methods

7.5a.3.1 GET

The GET method is used to query information about the layer 2 measurements.

This method shall support the URI query parameters, request and response data structures, and response codes, as specified in tables 7.5a.3.1-1 and 7.5a.3.1-2.

Name	Data type	Cardinality	Remarks
app_ins_id	String	01	Comma separated list of application instance identifiers.
cell_id	String	0N	Comma separated list of E-UTRAN Cell Identities each defined as a bit string (size (28)), as defined in ETSI TS 136 413 [i.3].
ue_ipv4_address	String	0N	Comma separated list of IE IPv4 addresses as defined for the type for AssociateId in clause 6.5.4.
ue_ipv6_address	String	0N	Comma separated list of IE IPv6 addresses as defined for the type for AssociateId in clause 6.5.4.
nated_ip_address	String	0N	Comma separated list of NATed IP addresses as defined for the type for AssociateId in clause 6.5.4.
gtp_teid	String	0N	Comma separated list of GTP TEID addresses as defined for the type for AssociateId in clause 6.5.4.
dl_gbr_prb_usag e_cell	Integer (0100)	01	It indicates the PRB usage for downlink GBR traffic, as defined in ETSI TS 136 314 [i.11] and ETSI TS 136 423 [i.12].
ul_gbr_prb_usag e_cell	Integer (0100)	01	It indicates (in percentage) the PRB usage for uplink GBR traffic, as defined in ETSI TS 136 314 [i.11] and ETSI TS 136 423 [i.12].
dl_nongbr_prb_u sage_cell	Integer (0100)	01	It indicates (in percentage) the PRB usage for downlink non-GBR traffic, as defined in ETSI TS 136 314 [i.11] and ETSI TS 136 423 [i.12].
ul_nongbr_prb_u sage_cell	Integer (0100)	01	It indicates (in percentage) the PRB usage for uplink non-GBR traffic, as defined in ETSI TS 136 314 [i.11] and ETSI TS 136 423 [i.12].
dl_total_prb_usag e_cell	Integer (0100)	01	It indicates (in percentage) the PRB usage for total downlink traffic, as defined in ETSI TS 136 314 [i.11] and ETSI TS 136 423 [i.12].
ul_total_prb_usag e_cell	Integer (0100)	01	It indicates (in percentage) the PRB usage for total uplink traffic, as defined in ETSI TS 136 314 [i.11] and ETSI TS 136 423 [i.12].
received_dedicat ed_preambles_ce II	Integer (0100)	01	It indicates (in percentage) the received dedicated preamples, as defined in ETSI TS 136 314 [i.11].

Table 7.5a.3.1-1: URI query parameters supported by the GET method on this resource

Name	Data type	Cardinality	Remarks	
received_ randomly_selecte _preambles_low_ range_cell	Integer (0100)	01	It indicates (in percentage) the received randomly selected preambles in the low range, as defined in ETSI TS 136 314 [i.11].	
received_ randomly_selecte d_preambles_hig h_range_cell	Integer (0100)	01	It indicates (in percentage) the received randomly selected preambles in the high range, as defined in ETSI TS 136 314 [i.11].	
number_of_active _ue_dl_gbr_cell	Integer	01	It indicates the number of active UEs with downlink GBR traffic, as defined in ETSI TS 136 314 [i.11].	
number_of_active _ue_ul_gbr_cell	Integer	01	It indicates the number of active UEs with uplink GBR traffic, as defined in ETSI TS 136 314 [i.11].	
number_of_active _ue_dl_nongbr_c ell	Integer	01	It indicates the number of active UEs with downlink non-GBR traffic, as defined in ETSI TS 136 314 [i.11].	
number_of_active _ue_ul_nongbr_c ell	Integer	01	It indicates the number of active UEs with uplink non-GBR traffic, as defined in ETSI TS 136 314 [i.11].	
dl_gbr_pdr_cell	Integer (0100)	01	It indicates the packet discard rate in percentage of the downlink GBR traffic in a cell, as defined in ETSI TS 136 314 [i.11].	
ul_gbr_pdr_cell	Integer (0100)	01	It indicates the packet discard rate in percentage of the uplink GBR traffic in a cell, as defined in ETSI TS 136 314 [i.11].	
dl_nongbr_pdr_c ell	Integer (0100)	01	It indicates the packet discard rate in percentage of the downlink non-GBR traffic in a cell, as defined in ETSI TS 136 314 [i.11].	
ul_nongbr_pdr_c ell	Integer (0100)	01	It indicates the packet discard rate in percentage of the uplink non-GBR traffic in a cell, as defined in ETSI TS 136 314 [i.11].	
dl_gbr_delay_ue	Integer	01	It indicates the packet delay of the downlink GBR traffic of a UE, as defined in ETSI TS 136 314 [i.11].	
ul_gbr_delay_ue	Integer	01	It indicates the packet delay of the uplink GBR traffic of a UE as defined in ETSI TS 136 314 [i.11].	
dl_nongbr_delay_ ue	Integer	01	It indicates the packet delay of the downlink non-GBR traffic of a UE, as defined in ETSI TS 136 314 [i.11].	
ul_nongbr_delay_ ue	Integer	01	It indicates the packet delay of the uplink non-GBR traffic of a UE, as defined in ETSI TS 136 314 [i.11].	
dl_gbr_pdr_ue	Integer (0100)	01	It indicates the packet discard rate in percentage of the downlink GBR traffic of a UE, as defined in ETSI TS 136 314 [i.11].	
ul_gbr_pdr_ue	Integer (0100)	01	It indicates the packet discard rate in percentage of the uplink GBR traffic of a UE, as defined in ETSI TS 136 314 [i.11].	
dl_nongbr_pdr_u e	Integer (0100)	01	It indicates the packet discard rate in percentage of the downlink non-GBR traffic of a UE, as defined in ETSI TS 136 314 [i.11].	
ul_nongbr_pdr_u e	Integer (0100)	01	It indicates the packet discard rate in percentage of the uplink non-GBR traffic of a UE, as defined in ETSI TS 136 314 [i.11].	
dl_gbr_throughpu t_ue	Integer	01	It indicates the scheduled throughput of the downlink GBR traffic of a UE, as defined in ETSI TS 136 314 [i.11].	
ul_gbr_throughpu t_ue	Integer	01	It indicates the scheduled throughput of the uplink GBR traffic of a UE, as defined in ETSI TS 136 314 [i.11].	
dl_nongbr_throug hput_ue	Integer	01	It indicates the scheduled throughput of the downlink non-GBR traffic of a UE, as defined in ETSI TS 136 314 [i.11].	
ul_nongbr_throug hput_ue	Integer	01	It indicates the scheduled throughput of the uplink non-GBR traffic of a UE, as defined in ETSI TS 136 314 [i.11].	
dl_gbr_data_volu me_ue	Integer	01	It indicates the data volume of the downlink GBR traffic of a UE, as defined in ETSI TS 136 314 [i.11].	
ul_gbr_data_volu me_ue	Integer	01	It indicates the data volume of the uplink GBR traffic of a UE, as defined in ETSI TS 136 314 [i.11].	
dl_nongbr_data_v olume_ue	-	01	It indicates the data volume of the downlink non-GBR traffic of a UE, as defined in ETSI TS 136 314 [i.11].	
ul_nongbr_data_v olume_ue	Integer	01	It indicates the data volume of the uplink non-GBR traffic of a UE, as defined in ETSI TS 136 314 [i.11].	

Request	Data type	Cardinality		Remarks
body	n/a			
	Data type	Cardinality	Response Codes	Remarks
	L2Meas	1	200 OK	Upon success, a response body containing the layer 2 measurements information is returned.
	ProblemDetails	01	400 Bad Request	It is used to indicate that incorrect parameters were passed in the request. This error condition can also occur if the target area for the request is considered too large. In the returned ProblemDetails structure, the "detail" attribute should convey more information about the error.
	ProblemDetails	01	401 Unauthorized	It is used when the client did not submit credentials. In the returned ProblemDetails structure, the "detail" attribute should convey more information about the error.
Response body	ProblemDetails	1	403 Forbidden	The operation is not allowed given the current status of the resource. More information shall be provided in the "detail" attribute of the "ProblemDetails"
	ProblemDetails	01	404 Not Found	structure. It is used when a client provided a URI that cannot be mapped to a valid resource URI. In the returned ProblemDetails structure, the "detail" attribute should convey more information about the error.
	ProblemDetails	01	406 Not Acceptable	It is used to indicate that the server cannot provide the any of the content formats supported by the client. In the returned ProblemDetails structure, the "detail" attribute should convey more information about the error.
	ProblemDetails	01	414 URI Too Long	It is used to indicate that the server is refusing to process the request because the request URI is longer than the server is willing or able to process.
	ProblemDetails	01	429 Too Many Requests	It is used when a rate limiter has triggered. In the returned ProblemDetails structure, the "detail" attribute should convey more information about the error.

Table 7.5a.3.1-2: Data structures supported by the GET request/response on this resource

7.5a.3.2 PUT

Not applicable.

7.5a.3.3 PATCH

Not applicable.

7.5a.3.4 POST

Not applicable.

7.5a.3.5 DELETE

Not applicable.

7.6 Resource: subscriptions

7.6.1 Description

This resource contains various resources related to subscriptions for notifications.

7.6.2 Resource definition

Resource URI: {apiRoot}/rni/v2/subscriptions

This resource shall support the resource URI variables defined in table 7.6.2-1.

Table 7.6.2-1: Resource URI variables for resource "subscriptions"

Name	Definition
apiRoot	See clause 7.2

7.6.3 Resource methods

7.6.3.1 GET

The GET method is used to request information about the subscriptions for this requestor. Upon success, the response contains entity body with the list of links to the subscriptions that are present for the requestor.

This method shall support the URI query parameters, request and response data structures, and response codes, as specified in tables 7.6.3.1-1 and 7.6.3.1-2.

Name	Data type	Cardinality	Remarks		
subscription_type	String	01	Query parameter to filter on a	specific subscription type.	
			Permitted values:		
			 cell_change 	Cell Change	
			 rab_est 	RAB Establishment	
			 rab_mod 	RAB Modification	
			 rab_rel 	RAB Release	
			 meas_rep_ue 	UE Measurement Report	
			 nr_meas_rep_ue 	5G UE Measurement Report	
			 timing_advance_ue 	UE Timing Advance	
			 ca_reconf 	Carrier Aggregation Reconfig	
			 s1_bearer 	S1 Bearer Notification	

Request	Data type	Cardinality	Remarks		
body	n/a				
	Data type	Cardinality	Response Codes	Remarks	
	SubscriptionLinkList	1	200 OK	Upon success, a response body containing the list of links to requestor's subscriptions is returned.	
	ProblemDetails	01	400 Bad	It is used to indicate that incorrect	
			Request	parameters were passed to the request.	
				In the returned ProblemDetails structure, the "detail" attribute should convey more information about the error.	
	ProblemDetails	01	401 Unauthorized	It is used when the client did not submit credentials.	
				In the returned ProblemDetails structure, the "detail" attribute should convey more information about the error.	
	ProblemDetails	1	403 Forbidden	The operation is not allowed given the current status of the resource.	
Response body				More information shall be provided in the "detail" attribute of the "ProblemDetails" structure.	
	ProblemDetails	01	404 Not Found	It is used when a client provided a URI that cannot be mapped to a valid resource URI.	
				In the returned ProblemDetails structure, the "detail" attribute should convey more information about the error.	
	ProblemDetails	01	406 Not Acceptable	It is used to indicate that the server cannot provide the any of the content formats supported by the client.	
				In the returned ProblemDetails structure, the "detail" attribute should convey more information about the error.	
	ProblemDetails	01	429 Too Many	It is used when a rate limiter has triggered.	
			Requests	In the returned ProblemDetails structure, the "detail" attribute should convey more information about the error.	

Table 7.6.3.1-2: Data structures supported by the GET request/response on this resource

7.6.3.2 PUT

Not applicable.

7.6.3.3 PATCH

Not applicable.

7.6.3.4 POST

The POST method is used to create a new subscription to Radio Network Information notifications. Upon success, the response contains entity body describing the created subscription.

This method shall support the request and response data structures, and response codes, as specified in table 7.6.3.4-1.

Table 7.6.3.4-1: Data structures supported by the POST request/response on this resource
--

	Data type	Cardinality		Remarks
	{NotificationSubscription}			in the request contains data type of the specific
			RNI event subs	cription that is to be created, where the data type
				ed below and defined in clauses 6.3.2 through 6.3.9
			and in clause 6. • CellCh	.3.11: hangeSubscription
Request				stSubscription
body				odSubscription
				elSubscription
			 MeasF 	RepUeSubscription
				sRepUeSubscription
				aSubscription
				confSubscription arerSubscription
-	Data type	Cardinality		Remarks
			Codes	
	{NotificationSubscription}	1	201 Created	Indicates successful resource creation, where the
				resource URI shall be returned in the HTTP Location header field.
				In the returned NotificationSubscription structure,
				the created subscription is described using the
				appropriate data type from the list below and as defined in clauses 6.3.2 through 6.3.9 and in
				clause 6.3.11:
				CellChangeSubscription
				RabEstSubscription
				RabModSubscription
				RabRelSubscription
				MeasRepUeSubscription
				 NrMeasRepUeSubscription MeasTaSubscription
				 Meas I aSubscription CaReconfSubscription
				S1BearerSubscription
	ProblemDetails	01	400 Bad	It is used to indicate that incorrect parameters
			Request	were passed to the request.
				In the returned ProblemDetails structure, the
Response				"detail" attribute should convey more information
body				about the error.
	ProblemDetails	01	401	It is used when the client did not submit
			Unauthorized	credentials.
				In the returned ProblemDetails structure, the
				"detail" attribute should convey more information
		4	100 5 1:11	about the error.
	ProblemDetails	1	403 Forbidden	The operation is not allowed given the current status of the resource.
				More information shall be provided in the "detail"
	Drohlom Dotoilo	0.4	404 Net Found	attribute of the "ProblemDetails" structure.
	ProblemDetails	01	404 NOL FOUND	It is used when a client provided a URI that cannot be mapped to a valid resource URI.
				In the returned ProblemDetails structure, the
				"detail" attribute should convey more information about the error.
	ProblemDetails	01	406 Not	It is used to indicate that the server cannot provide
			Acceptable	the any of the content formats supported by the
				client.
				In the returned Broblem Datails structure, the
				In the returned ProblemDetails structure, the "detail" attribute should convey more information
				about the error.

	Data type	Cardinality	Response Codes	Remarks
	ProblemDetails	01	415 Unsupported Media Type	It is used to indicate that the server or the client does not support the content type of the entity body.
				In the returned ProblemDetails structure, the "detail" attribute should convey more information about the error.
Response Body	ProblemDetails	01	422 Unprocessable Entity	It is used to indicate that the server understands the content type of the request entity and that the syntax of the request entity is correct but that the server is unable to process the contained instructions. This error condition can occur if an JSON request body is syntactically correct but semantically incorrect, for example if the target area for the request is considered too large. This error condition can also occur if the capabilities required by the request are not supported. In the returned ProblemDetails structure, the "detail" attribute should convey more information about the error.
	ProblemDetails	01	429 Too Many Requests	It is used when a rate limiter has triggered.
				In the returned ProblemDetails structure, the "detail" attribute should convey more information about the error.

60

7.6.3.5 DELETE

Not applicable.

7.7 Void

7.8 Resource: existing subscription

7.8.1 Description

This resource represents a subscription that the client has created to receive RNI event notifications.

7.8.2 Resource definition

Resource URI: {apiRoot}/rni/v2/subscriptions/{subscriptionId}

This resource shall support the resource URI variables defined in table 7.8.2-1.

Table 7.8.2-1: Resource URI variables for resource "existing subscription"

Name	Definition
apiRoot	See clause 7.2.
subscriptionId	Refers to created subscription, where the RNI API allocates a unique resource name for this subscription. The resource name can be also used to identify the resource.

7.8.3 Resource methods

7.8.3.1 GET

The GET method is used to retrieve information about this subscription. Upon success, the response contains entity body with the data type describing the subscription.

This method shall support the URI query parameters, request and response data structures, and response codes, as specified in tables 7.8.3.1-1 and 7.8.3.1-2.

Table 7.8.3.1-1: URI query parameters supported by the GET method on this resource

Name	Data type	Cardinality	Remarks
n/a			

Table 7.8.3.1-2: Data structures supported by the GET request/response on this resource

Request	Data type	Cardinality		Remarks		
body	n/a					
	Data type	Cardinality	Response Codes	Remarks		
	{NotificationSubscription}	1	200 OK	Upon success, a response body containing data type describing the specific RNI event subscription is returned. The allowed data types for subscriptions are defined in clauses 6.3.2 through 6.3.9 and in clause 6.3.11 and are as follows: CellChangeSubscription RabEstSubscription RabModSubscription RabRelSubscription MeasRepUeSubscription MeasTaSubscription CaReconfSubscription		
Response body	ProblemDetails	01	400 Bad Request	S1BearerSubscription It is used to indicate that incorrect parameters were passed to the request. In the returned ProblemDetails structure, the "detail" attribute should convey more information about the error.		
	ProblemDetails	01	401 Unauthoriz ed	It is used when the client did not submit		
	ProblemDetails	1	403 Forbidden	The operation is not allowed given the current status of the resource. More information shall be provided in the "detail" attribute of the "ProblemDetails" structure.		
	ProblemDetails	01	404 Not Found	It is used when a client provided a URI that cannot be mapped to a valid resource URI. In the returned ProblemDetails structure, the "detail" attribute should convey more information about the error.		

	Data type	Cardinality	Response Codes	Remarks
Response	ProblemDetails	01		It is used to indicate that the server cannot provide the any of the content formats supported by the client. In the returned ProblemDetails structure, the
body				"detail" attribute should convey more information about the error.
	ProblemDetails	01	429 Too Many	It is used when a rate limiter has triggered.
			Requests	In the returned ProblemDetails structure, the "detail" attribute should convey more information about the error.

7.8.3.2 PUT

The PUT method is used to update the existing subscription. PUT method in this case has "replace" semantics. Upon successful operation, the target resource is updated with new Data Type received within the message body of the PUT request.

This method shall support the URI query parameters, request and response data structures, and response codes, as specified in tables 7.8.3.2-1 and 7.8.3.2-2.

Table 7.8.3.2-1: URI query parameters supported by the PUT method on this resource

Name	Data type	Cardinality	Remarks
n/a			

Table 7.8.3.2-2: Data structures supported by the PUT request/response on this resource

	Data type	Cardinality		Remarks		
	{NotificationSubscription} 1		New NotificationSubscription is included as entity body of the			
				owed data types for subscriptions are defined		
				through 6.3.9 and in clause 6.3.11 and are		
			as follows:			
				angeSubscription		
Request				stSubscription		
body				odSubscription		
				RabRelSubscription		
				RepUeSubscription		
				aSubscription		
				confSubscription		
				arerSubscription		
	Data type	Cardinality	Response	Remarks		
			Codes			
	{NotificationSubscription}	1	200 OK	Upon success, a response body containing		
				data type describing the updated		
				subscription is returned. The allowed data		
				types for subscriptions are defined in clauses		
				6.3.2 through 6.3.9 and in clause 6.3.11 and		
Response				are as follows: • CellChangeSubscription		
body				 RabEstSubscription 		
-				RabModSubscription		
				RabRelSubscription		
				MeasRepUeSubscription		
				NrMeasRepUeSubscription		
				MeasTaSubscription		
				CaReconfSubscription		
				 S1BearerSubscription 		

	Data type	Cardinality	Response	Remarks
			Codes	
	ProblemDetails	01	400 Bad Request	It is used to indicate that incorrect parameters were passed to the request.
				In the returned ProblemDetails structure, the "detail" attribute should convey more
				information about the error.
	ProblemDetails	01	401 Unauthorized	It is used when the client did not submit credentials.
				In the returned ProblemDetails structure, the "detail" attribute should convey more information about the error.
	ProblemDetails	1	403 Forbidden	The operation is not allowed given the current status of the resource.
				More information shall be provided in the "detail" attribute of the "ProblemDetails" structure.
	ProblemDetails	01	404 Not Found	It is used when a client provided a URI that cannot be mapped to a valid resource URI.
				In the returned ProblemDetails structure, the "detail" attribute should convey more information about the error.
	ProblemDetails	01	406 Not Acceptable	It is used to indicate that the server cannot provide the any of the content formats supported by the client.
Response body				In the returned ProblemDetails structure, the "detail" attribute should convey more information about the error.
	ProblemDetails	01	412 Precondition Failed	It is used when a condition has failed during conditional requests, e.g. when using ETags to avoid write conflicts when using PUT.
				In the returned ProblemDetails structure, the "detail" attribute should convey more information about the error.
	ProblemDetails	01	422 Unprocessable Entity	It is used to indicate that the server understands the content type of the request entity and that the syntax of the request entity is correct but that the server is unable to process the contained instructions. This error condition can occur if an JSON request body is syntactically correct but semantically incorrect, for example if the target area for the request is considered too large. This error condition can also occur if the capabilities required by the request are not
				supported. In the returned ProblemDetails structure, the "detail" attribute should convey more information about the error.
	ProblemDetails	01	429 Too Many Requests	It is used when a rate limiter has triggered. In the returned ProblemDetails structure, the
				"detail" attribute should convey more information about the error.

7.8.3.3 PATCH

Not applicable.

7.8.3.4 POST

Not applicable.

7.8.3.5 DELETE

The DELETE method is used to cancel the existing subscription. Cancellation can be made by deleting the resource that represents existing subscription.

This method shall support the URI query parameters, request and response data structures, and response codes, as specified in tables 7.8.3.5-1 and 7.8.3.5-2.

Table 7.8.3.5-1: URI query parameters supported by the DELETE method on this resource

Name	Data type	Cardinality	Remarks
n/a			

Table 7.8.3.5-2: Data structures supported by the DELETE request/response on this resource

Request	Data type	Cardinality	Remarks			
body	n/a					
	Data type	Cardinality	Response Codes	Remarks		
	n/a		204 No Content	Upon success, a response 204 No Content without any response body is returned.		
	ProblemDetails	01	401 Unauthorized	It is used when the client did not submit credentials. In the returned ProblemDetails structure, the "detail"		
				attribute should convey more information about the error.		
	ProblemDetails	1	403 Forbidden	The operation is not allowed given the current status of the resource.		
Response body				More information shall be provided in the "detail" attribute of the "ProblemDetails" structure.		
	ProblemDetails	01	404 Not Found	It is used when a client provided a URI that cannot be mapped to a valid resource URI.		
				In the returned ProblemDetails structure, the "detail" attribute should convey more information about the error.		
	ProblemDetails	01	429 Too Many Requests	It is used when a rate limiter has triggered.		
				In the returned ProblemDetails structure, the "detail" attribute should convey more information about the error.		

Annex A (informative): Mapping of permissions for RESTful API and topic based alternative transport

A.1 Overview

This annex provides mappings of permissions for topics between RESTful API and topic based alternative transport. ETSI GS MEC 009 [6] describes how permissions for topics between RESTful API and alternative transport can be mapped with each other. This annex uses the template for permissions mapping as defined in that group specification.

A.2 Mapping of permissions - RESTful and topic based alternative transport

Table A.2-1 lists the permission categories for each topic currently included in RNIS API specification.

Permission identifier	Display name	Remarks
rab_info	RAB Info	Query
plmn_info	PLMN Info	Query
s1_bearer_info	S1 Bearer Info	Query
cell_change	Cell Change	Subscribe-Notify
rab_est	RAB Establishment	Subscribe-Notify
rab_mod	RAB Modification	Subscribe-Notify
rab_rel	RAB Release	Subscribe-Notify
meas_rep_ue	UE Measurement Report	Subscribe-Notify
nr_meas_rep_ue	5G UE Measurement Report	Subscribe-Notify
timing_advance_ue	UE Timing Advance	Subscribe-Notify
ca_reconf	Carrier Aggregation Reconfiguration	Subscribe-Notify
s1_bearer	S1 Bearer Notification	Subscribe-Notify

Table A.2-1: Definition of permissions for RNIS

Table A.2-2 describes how permission identifiers can be mapped to resources in the RNIS RESTful API as defined in the present document.

Table A.2-2: Permission identifiers mapping for transport "REST

Permission identifier	Specification
rab_info	Resource:/rni/v2/queries/rab_info
plmn_info	Resource:/rni/v2/queries/plmn_info
s1_bearer_info	Resource:/rni/v2/queries/s1_bearer_info
cell_change	Resource:/rni/v2/subscriptions/cell_change
rab_est	Resource:/rni/v2/subscriptions/rab_est
rab_mod	Resource:/rni/v2/subscriptions/rab_mod
rab_rel	Resource:/rni/v2/subscriptions/rab_rel
meas_rep_ue	Resource:/rni/v2/subscriptions/meas_rep_ue
nr_meas_rep_ue	Resource:/rni/v2/subscriptions/nr_meas_rep_ue
timing_advance_ue	Resource:/rni/v2/subscriptions/ta
ca_reconf	Resource:/rni/v2/subscriptions/ca_reconf
s1_bearer	Resource:/rni/v2/subscriptions/s1_bearer

Table A.2-3 describes how the permission identifiers can be mapped to topics offered over topic-based message bus.

Table A.2-3: Permission identifiers mapping for transport "Topic	-based message bus"
Tuble AL 0. I climbolon luchtmers mapping for transport Topic	bused message bus

Permission identifier	Specification
rab_info	Topic: /rni/enb/rab_info
plmn_info	Topic: /rni/enb/plmn_info
s1_bearer_info	Topic: /rni/enb/s1_bearer_info
cell_change	Topic: /rni/ue/mobility/cell_change
rab_est	Topic: /rni/ue/rab/establish
rab_mod	Topic: /rni/ue/rab/modify
rab_rel	Topic: /rni/ue/rab/release
meas_rep_ue	Topic: /rni/ue/meas/report
nr_meas_rep_ue	Topic: /rni/ue/meas/nr_report
timing_advance_ue	Topic: /rni/ue/meas/ta
ca_reconf	Topic: /rni/ue/ca_reconf
s1_bearer	Topic: /rni/ue/s1_bearer

Annex B (informative): Complementary material for API utilization

To complement the definitions for each method and resource defined in the interface clauses of the present document, ETSI MEC ISG is providing for the Radio Network Information API a supplementary description file compliant to the OpenAPI Specification [i.9].

In addition, a further supplementary file defining the data types in protocol buffers format, as defined in the Protocol Buffers Language Specification [i.10], is provided.

In case of discrepancies between the supplementary files and the related data structure definitions in the present document, the data structure definitions take precedence.

The supplementary files, relating to the present document, are located at https://forge.etsi.org/rep/mec/gs012-rnis-api.

History

Document history		
V1.1.1	July 2017	Publication
V2.1.1	December 2019	Publication
V2.2.1	February 2022	Publication

68