ETSI GR NFV-EVE 019 V4.1.1 (2021-10)



Network Functions Virtualisation (NFV) Release 4; Architectural Framework; Report on VNF generic OAM functions

Disclaimer

The present document has been produced and approved by the Network Functions Virtualisation (NFV) ETSI Industry Specification Group (ISG) and represents the views of those members who participated in this ISG. It does not necessarily represent the views of the entire ETSI membership.

Reference

2

DGR/NFV-EVE019

Keywords

API, architecture, MANO, NFV, OAM

ETSI

650 Route des Lucioles F-06921 Sophia Antipolis Cedex - FRANCE

Tel.: +33 4 92 94 42 00 Fax: +33 4 93 65 47 16

Siret N° 348 623 562 00017 - APE 7112B Association à but non lucratif enregistrée à la Sous-Préfecture de Grasse (06) N° w061004871

Important notice

The present document can be downloaded from: <u>http://www.etsi.org/standards-search</u>

The present document may be made available in electronic versions and/or in print. The content of any electronic and/or print versions of the present document shall not be modified without the prior written authorization of ETSI. In case of any existing or perceived difference in contents between such versions and/or in print, the prevailing version of an ETSI deliverable is the one made publicly available in PDF format at www.etsi.org/deliver.

Users of the present document should be aware that the document may be subject to revision or change of status. Information on the current status of this and other ETSI documents is available at <u>https://portal.etsi.org/TB/ETSIDeliverableStatus.aspx</u>

If you find errors in the present document, please send your comment to one of the following services: <u>https://portal.etsi.org/People/CommiteeSupportStaff.aspx</u>

Notice of disclaimer & limitation of liability

The information provided in the present deliverable is directed solely to professionals who have the appropriate degree of experience to understand and interpret its content in accordance with generally accepted engineering or other professional standard and applicable regulations.

No recommendation as to products and services or vendors is made or should be implied.

No representation or warranty is made that this deliverable is technically accurate or sufficient or conforms to any law and/or governmental rule and/or regulation and further, no representation or warranty is made of merchantability or fitness for any particular purpose or against infringement of intellectual property rights.

In no event shall ETSI be held liable for loss of profits or any other incidental or consequential damages.

Any software contained in this deliverable is provided "AS IS" with no warranties, express or implied, including but not limited to, the warranties of merchantability, fitness for a particular purpose and non-infringement of intellectual property rights and ETSI shall not be held liable in any event for any damages whatsoever (including, without limitation, damages for loss of profits, business interruption, loss of information, or any other pecuniary loss) arising out of or related to the use of or inability to use the software.

Copyright Notification

No part may be reproduced or utilized in any form or by any means, electronic or mechanical, including photocopying and microfilm except as authorized by written permission of ETSI. The content of the PDF version shall not be modified without the written authorization of ETSI.

The copyright and the foregoing restriction extend to reproduction in all media.

© ETSI 2021. All rights reserved.

Contents

Intelle	ectual Property Rights	6
Forew	vord	6
Moda	l verbs terminology	6
1	Scope	7
2	References	7
2.1	Normative references	7
2.2	Informative references	7
2	Definition of terms, symbols and abbreviations	0
3 3.1	Terms	
3.2	Symbols	
3.3	Abbreviations	
4	Use Cases	
4.1	Overview	
4.2	Use cases related to LCM of VNF generic OAM functions	
4.2.1	Use case: Instantiation of VNFs using VNF generic OAM functions managed by NFV-MANO	
4.2.1.1		
4.2.1.2		
4.2.1.4		
4.2.1.5		
4.2.1.6		
4.2.2	Use case: Termination of VNF instances using VNF generic OAM functions managed by NFV-	
	MANO	10
4.2.2.1	Introduction	10
4.2.2.2	2 Actors and roles	11
4.2.2.3	B Trigger	11
4.2.2.4		
4.2.2.5		
4.2.2.6	1	
4.2.3	Use case: Lifecycle of VNF generic OAM function managed by NFV-MANO	
4.2.3.1		
4.2.3.2		
4.2.3.4		
4.2.3.5		
4.2.3.6		
4.3	Use cases related to type of VNF generic OAM functions	
4.3.1	Use case: Log aggregator function	
4.3.1.1		
4.3.1.2	2 Actors and roles	15
4.3.1.3		
4.3.1.4		
4.3.1.5		
4.3.1.6	1	
4.3.2	Use case: Log analyser function	
4.3.2.1		
4.3.2.2		
4.3.2.3	66	
4.3.2.4		
4.3.2.6		
4.3.3	Use case: Traffic enforcer function	
4.3.3.1		
4.3.3.2		

4.3.3.3	Trigger	
4.3.3.4	Pre-conditions	
4.3.3.5	Post-conditions	
4.3.3.6	Operational Flows	
4.3.4	Use case: VNF metrics aggregator function	
4.3.4.1	Introduction	
4.3.4.2	Actors and roles	
4.3.4.3	Trigger	
4.3.4.4	Pre-conditions	
4.3.4.5	Post-conditions	
4.3.4.6	Operational Flows	
4.3.5	Use case: VNF metrics analyser function	
4.3.5.1	Introduction	
4.3.5.2	Actors and roles	
4.3.5.3	Trigger	
4.3.5.4	Pre-conditions	
4.3.5.5	Post-conditions	
4.3.5.6	Operational Flows	
4.3.6		
	Use case: Time function	
4.3.6.1	Introduction	
4.3.6.2	Actors and roles	
4.3.6.3	Time synchronization (base flow #1)	
4.3.6.3.1	Introduction	
4.3.6.3.2	Trigger	
4.3.6.3.3	Pre-conditions	
4.3.6.3.4	Post-conditions	
4.3.6.3.5	Operational Flow #1	
4.3.6.4	Time re-synchronization after drift (base flow #2)	
4.3.6.4.1	Introduction	
4.3.6.4.2	Trigger	
4.3.6.4.3	Pre-conditions	27
4.3.6.4.4	Post-conditions	
4.3.6.4.5	Operational Flow #2	
4.3.7	Use case: Notification manager function	
4.3.7.1	Introduction	
4.3.7.2	Actors and roles	
4.3.7.3	Trigger	
4.3.7.4	Pre-conditions	
4.3.7.5	Post-conditions	
4.3.7.6	Operational Flows	
4.3.8	Use case: Network configuration manager function	
4.3.8.1	Introduction	
4.3.8.2	Actors and roles	
4.3.8.3	Trigger	
4.3.8.4	Pre-conditions	
4.3.8.5	Post-conditions	
4.3.8.6	Operational Flows	
4.3.9	Use case: Upgrade VNF function	
4.3.9.1	Introduction	
4.3.9.2	Actors and roles	
4.3.9.2	Trigger	
4.3.9.4	Pre-conditions	
4.3.9.5	Post-conditions	
4.3.9.6	Operational Flows	
4.3.10	Use case: VNF configuration manager function	
4.3.10.1	Introduction	
4.3.10.2	Actors and roles	
4.3.10.3	Trigger	
4.3.10.4	Pre-conditions	
4.3.10.5	Post-conditions	
4.3.10.6	Operational Flows	

5	Use Cases analysis	
5.1	Overview	
5.2	Use cases related to LCM of VNF generic OAM functions	
5.3	Use cases related to types of VNF generic OAM functions	
5.4	Use cases related to functionality currently provided by VNFs	
5.5	Use cases related to functionality currently provided by OSS/BSS and EM	
5.6	Characteristics of VNF generic OAM functions	
5.7	Comparison of VNF generic OAM functions and VNF common services	42
6	Framework and potential solutions	
6.1	Introduction	
6.2	Framework	
6.2.1	Overview of interactions	
6.2.2	Types of functions of generic OAM	
6.3	Solution A: Introducing generic OAM as a new functional block	
6.3.1	Introduction	
6.3.2	Internal interactions of each function in generic OAM FB	
6.3.3	Interaction of Generic OAM FB and other functions/functional blocks	
6.4	Solution B: Extending existing functional blocks for Generic OAM functionality	
6.4.1	Introduction	
6.4.2	Solution B1: Splitting of functionalities into existing functional blocks	
6.4.3	Solution B2: Splitting of functionalities into existing functional block	
6.5	Solution C: Generic OAM functions as VNF	
6.6	Analysis	48
6.6.1	Introduction	
6.6.2	Solution A: Introducing generic OAM as a new functional block	
6.6.3	Solution B: Extending existing functional blocks for Generic OAM functionality	
6.6.4	Solution C: Generic OAM functions as VNF	49
7	Recommendations	
7.1	Overview	49
7.2	Recommendations towards VNF generic OAM functions	50
8	Conclusion	
Anne	ex A: Change History	
Histo	ry	
	- ,	

Intellectual Property Rights

Essential patents

IPRs essential or potentially essential to normative deliverables may have been declared to ETSI. The declarations pertaining to these essential IPRs, if any, are publicly available for **ETSI members and non-members**, and can be found in ETSI SR 000 314: "Intellectual Property Rights (IPRs); Essential, or potentially Essential, IPRs notified to ETSI in respect of ETSI standards", which is available from the ETSI Secretariat. Latest updates are available on the ETSI Web server (https://ipr.etsi.org/).

Pursuant to the ETSI Directives including the ETSI IPR Policy, no investigation regarding the essentiality of IPRs, including IPR searches, has been carried out by ETSI. No guarantee can be given as to the existence of other IPRs not referenced in ETSI SR 000 314 (or the updates on the ETSI Web server) which are, or may be, or may become, essential to the present document.

Trademarks

The present document may include trademarks and/or tradenames which are asserted and/or registered by their owners. ETSI claims no ownership of these except for any which are indicated as being the property of ETSI, and conveys no right to use or reproduce any trademark and/or tradename. Mention of those trademarks in the present document does not constitute an endorsement by ETSI of products, services or organizations associated with those trademarks.

DECTTM, **PLUGTESTSTM**, **UMTSTM** and the ETSI logo are trademarks of ETSI registered for the benefit of its Members. **3GPPTM** and **LTETM** are trademarks of ETSI registered for the benefit of its Members and of the 3GPP Organizational Partners. **oneM2MTM** logo is a trademark of ETSI registered for the benefit of its Members and of the oneM2M Partners. **GSM**[®] and the GSM logo are trademarks registered and owned by the GSM Association.

Foreword

This Group Report (GR) has been produced by ETSI Industry Specification Group (ISG) Network Functions Virtualisation (NFV).

Modal verbs terminology

In the present document "**should**", "**should not**", "**may**", "**need not**", "**will**", "**will not**", "**can**" and "**cannot**" are to be interpreted as described in clause 3.2 of the <u>ETSI Drafting Rules</u> (Verbal forms for the expression of provisions).

"must" and "must not" are NOT allowed in ETSI deliverables except when used in direct citation.

1 Scope

The present document analyses and defines the type of OAM functions for VNFs that can be generalized and be provided as a "generic function" supporting e.g. the provisioning, connectivity, configuration and monitoring of VNFs on a virtualised platform. The present document also describes possible solutions to realize such generic OAM functions.

2 References

2.1 Normative references

Normative references are not applicable in the present document.

2.2 Informative references

References are either specific (identified by date of publication and/or edition number or version number) or non-specific. For specific references, only the cited version applies. For non-specific references, the latest version of the referenced document (including any amendments) applies.

NOTE: While any hyperlinks included in this clause were valid at the time of publication, ETSI cannot guarantee their long term validity.

The following referenced documents are not necessary for the application of the present document but they assist the user with regard to a particular subject area.

[i.1]	ETSI GR NFV 003: "Network Functions Virtualisation (NFV); Terminology for Main Concepts in NFV".
[i.2]	ETSI GR NFV-IFA 029: "Network Functions Virtualisation (NFV) Release 3; Architecture; Report on the Enhancements of the NFV architecture towards "Cloud-native" and "PaaS".
[i.3]	ETSI GS NFV-IFA 027: "Network Functions Virtualisation (NFV) Release 4; Management and Orchestration; Performance Measurements Specification".
[i.4]	ETSI GS NFV-SOL 016: "Network Functions Virtualisation (NFV) Release 3; Protocols and Data Models; NFV-MANO procedures specification".
[i.5]	ETSI GS NFV-IFA 008: "Network Functions Virtualisation (NFV) Release 4; Management and Orchestration; Ve-Vnfm reference point - Interface and Information Model Specification".
[i.6]	ETSI GS NFV-IFA 031: "Network Functions Virtualisation (NFV) Release 4; Management and Orchestration; Requirements and interfaces specification for management of NFV-MANO".
[i.7]	ETSI GS NFV-IFA 010: "Network Functions Virtualisation (NFV) Release 4; Management and Orchestration; Functional requirements specification".
[i.8]	ETSI GS NFV-IFA 009: "Network Functions Virtualisation (NFV); Management and Orchestration; Report on Architectural Options".
[i.9]	ETSI GS NFV-IFA 013: "Network Functions Virtualisation (NFV) Release 4; Management and Orchestration; Os-Ma-nfvo reference point - Interface and Information Model Specification".
[i.10]	ETSI GS NFV-IFA 007: "Network Functions Virtualisation (NFV) Release 4; Management and Orchestration; Or-Vnfm reference point - Interface and Information Model Specification".

3 Definition of terms, symbols and abbreviations

3.1 Terms

For the purposes of the present document, the terms given in ETSI GR NFV 003 [i.1] and the following apply:

VNF generic OAM function: function that provides in a generic form OAM capabilities applicable to any kind of VNFs

- NOTE 1: These functions aim at easing the provisioning, connectivity, configuration and monitoring of one or more VNFs.
- NOTE 2: The kinds of VNF concern to diverse VNF implementation approaches and diverse network functionality and services provided by the VNFs.

3.2 Symbols

Void.

3.3 Abbreviations

For the purposes of the present document, the abbreviations given in ETSI GR NFV 003 [i.1] and the following apply:

DNSDomain Name SystemNTPNetwork Time Protocol

4 Use Cases

4.1 Overview

This clause provides a list of use cases related to functionality that would benefit from VNF generic OAM functions. The use cases are grouped into two categories, namely use cases related to the lifecycle of VNF generic OAM functions and use cases related to type of VNF generic OAM functions.

4.2 Use cases related to LCM of VNF generic OAM functions

4.2.1 Use case: Instantiation of VNFs using VNF generic OAM functions managed by NFV-MANO

4.2.1.1 Introduction

This use case is about the instantiation of VNFs that their implementation uses one or more VNF generic OAM functions. That way, the Operator is provided with a more generic way to configure, manage/operate, and monitor the VNFs it operates. Also, the management of the VNFs will be more focused on services management, while some of the VNF generic OAM functions will deal with the underlying resources, host, and network. In this use case it is assumed that NFV-MANO is responsible to manage the lifecycle of the VNF generic OAM functions, e.g. instantiate a VNF generic OAM function when required by a VNF instance or terminate a VNF generic OAM function when it is no longer being used by any VNF instance. It is also assumed that the VNF generic OAM function can be consumed by multiple consumer instances at the same time.

During the instantiation of the VNFs, NFV-MANO needs to check the availability of the VNF generic OAM functions.

Different options are possible (not an exhaustive list):

- a) The required VNF generic OAM function supports all required functionalities. It is already instantiated in the system, can be shared and is operational.
- b) The VNF generic OAM function supports all required functionalities, is not yet instantiated in the system or the instantiated function cannot be shared and can be instantiated.
- c) Some or all of the required functionalities are missing or the required VNF generic OAM function is not available and the VNF instantiation will fail.

The user story related to this use case is the following:

An Operator can instantiate VNFs that are using VNF generic OAM functions and has a generic way to configure, manage/operate, and monitor the different network functions in the Operator's environment and can focus on "services management".

4.2.1.2 Actors and roles

Table 4.2.1.2-1 describes the use case actors and roles.

Table 4.2.1.2-1: Instantiation of VNFs using VNF generic OAM functions managed by NFV-MANO, actors and roles

#	Actor	Description
1		A human being or an organization that operates the system including the NFV-MANO functional entities, the VNFs, the VNF generic OAM functions, and the underlying infrastructure.
2	OSS/BSS	The entity that receives request from the Operator to instantiate the VNF.
3	NFV-MANO	The entity instantiating and managing the VNF.

4.2.1.3 Trigger

Table 4.2.1.3-1 describes the use case trigger.

Table 4.2.1.3-1: Instantiation of VNFs using VNF generic OAM functions managed by NFV-MANO, trigger

Trigger	Description
Operator is requesting the instantiation of the VNF.	

4.2.1.4 Pre-conditions

Table 4.2.1.4-1 describes the pre-conditions of this use case.

Table 4.2.1.4-1: Instantiation of VNFs using VNF generic OAM functions managed by NFV-MANO, pre-conditions

#	Pre-condition	Description
1	NFV-MANO environment is operational	
2	VNF Package is onboarded	The VNF implementation supports the use of one or more VNF generic OAM functions.
3	VNF generic OAM functions are available	All VNF generic OAM functions required by the VNF are available. Some of them may already be instantiated and operational.
	NFV-MANO knows which VNF generic OAM functions are required by the VNF and need to be instantiated	

4.2.1.5 Post-conditions

Table 4.2.1.5-1 describes the post-conditions of this use case.

Table 4.2.1.5-1: Instantiation of VNFs using VNF generic OAM functions managed by NFV-MANO, post-conditions

#	Post-condition	Description	
1	VNF is instantiated	VNF is instantiated and is using VNF generic OAM functions.	

4.2.1.6 Operational Flows

Table 4.2.1.6-1 describes the base flow of this use case.

Table 4.2.1.6-1: Instantiation of VNFs using VNF generic OAM functions managed by NFV-MANO, base flow

#	Actor/Role	Description	
	Operator -> OSS/BSS -> NFV-MANO	Operator is triggering the instantiation of the VNF to the NFVO via OSS/BSS.	
1	NFV-MANO	NFV-MANO is checking the availability of the VNF generic OAM functions required to run he VNF function.	
2	NFV-MANO	If a VNF generic OAM function is not yet instantiated, the VNF generic OAM function will be instantiated by NFV-MANO.	
3	NFV-MANO	Once all required VNF generic OAM functions are instantiated and ready to be used, NFV-MANO will instantiate the requested VNF. A detailed flow for the "Instantiate VNF instance" is described as part of the "NS instantiate procedure" in clause 5.2 of ETSI GS NFV-SOL 016 [i.4].	
Ends When	NFV-MANO -> OSS/BSS -> Operator	NFV-MANO returns an "operation completed" notification to the Operator via OSS/BSS.	

4.2.2 Use case: Termination of VNF instances using VNF generic OAM functions managed by NFV-MANO

4.2.2.1 Introduction

This use case is about the termination of VNF instances that their implementation uses one or more VNF generic OAM functions. In this use case it is assumed that NFV-MANO is responsible to manage the lifecycle of the VNF generic OAM functions, e.g. terminate or scale in a VNF generic OAM function when it is no longer being used by one or more VNF instances.

The user stories related to this use case are:

- An Operator can terminate the VNF instances that are using VNF generic OAM functions, so that the virtualised resources associated to the VNFs and associated VNF generic OAM functions can be released.
- An Operator can terminate the VNF instances without having to handle the lifecycle of the VNF generic OAM functions.

4.2.2.2 Actors and roles

Table 4.2.2.2-1 describes the use case actors and roles.

Table 4.2.2.2-1: Termination of VNF instances using VNF generic OAM functions managed by NFV-MANO, actors and roles

11

#	Actor	Description	
1		A human being or an organization that operates the system including the NFV-MANO functional entities, the VNFs, the VNF generic OAM functions, and the underlying infrastructure.	
2	OSS/BSS	The entity that receives request from the Operator to terminate the VNF.	
3	NFV-MANO	The entity managing and terminating the VNF instance.	

4.2.2.3 Trigger

Table 4.2.2.3-1 describes the use case trigger.

Table 4.2.2.3-1: Termination of VNF instances using VNF generic OAM functions managed by NFV-MANO, trigger

Trigger	Description
Operator is requesting the termination of the VNF instance.	

4.2.2.4 Pre-conditions

Table 4.2.2.4-1 describes the pre-conditions of this use case.

Table 4.2.2.4-1: Termination of VNF instances using VNF generic OAM functions managed by NFV-MANO, pre-conditions

#	Pre-condition	Description
1	NFV-MANO environment is operational.	
	NFV-MANO knows which lifecycle operations are required to be performed on the VNF generic OAM functions (e.g. terminate, scale in) after terminating the VNF instance.	

4.2.2.5 Post-conditions

Table 4.2.2.5-1 describes the post-conditions of this use case.

Table 4.2.2.5-1: Termination of VNF instances using VNF generic OAM functions managed by NFV-MANO, post-conditions

#	Post-condition	Description
1	VNF instance is terminated.	
	successfully completed.	

Table 4.2.2.6-1 describes the base flow of this use case.

Table 4.2.2.6-1: Termination of VNF instances using VNF generic OAM functions managed by NFV-MANO, base flow

12

#	Actor/Role	Description	
0	Operator -> OSS/BSS ->	Operator is triggering the termination of the VNF instance to the NFVO via OSS/BSS.	
	NFV-MANO		
1	NFV-MANO	NFV-MANO terminates the VNF instance. A detailed flow for the "Terminate VNF instance" is described as part of the "NS termination procedure" in clause 5.3 of ETSI GS NFV-SOL 016 [i.4].	
2	NFV-MANO	Once the termination of the VNF instance has been successfully executed, NFV-MANO is performing the lifecycle operations on the VNF generic OAM functions (e.g. terminate, scale in). See note.	
	NFV-MANO -> OSS/BSS -> Operator	NFV-MANO returns an "operation completed" notification to the Operator via OSS/BSS.	
NOTE:	: The allowed lifecycle operations depend on the type of the VNF generic OAM function. For example, the Log aggregator function as described in clause 4.3.1 below cannot be terminated. The reason is that this function might stay available for keeping log files accessible for consumption by users such as the Operator.		

4.2.3 Use case: Lifecycle of VNF generic OAM function managed by NFV-MANO

4.2.3.1 Introduction

The goal of this use case is to describe a generic use case "LCM of VNF generic OAM function managed by NFV-MANO". The use case shows a complete lifecycle of a VNF generic OAM function that is instantiated, scaled, and terminated based on the demand of two exemplary NSs.

The user story related to this use case is:

• An Operator can deploy VNFs that are using VNF generic OAM functions, and has a generic way to configure, manage/operate, and monitor the different network functions in the Operator's environment and can focus on "services management".

The following clauses describe the use case of "LCM of VNF generic OAM function managed by NFV-MANO" which is related to above user story. This use case assumes that the Operator is managing the VNF generic OAM function using existing mechanisms of NFV-MANO for the lifecycle management of these functions. In addition, for the purpose of the present use case, the VNF generic OAM function is assumed to be scalable.

4.2.3.2 Actors and roles

Table 4.2.3.2-1 describes the use case actors and roles.

Table 4.2.3.2-1: Lifecycle of VNF generic OAM function managed by NFV-MANO, actors and roles

#	Actor	Description
1	Operator	A human being or an organization that operates the system including the NFV-MANO functional entities, the VNFs, the VNF generic OAM functions, and the underlying infrastructure.
2	OSS/BSS	The entity that receives request from the Operator to perform various NS LCM operations.
3	VNF A,	Instances of two different VNFs A and B that both require the same VNF generic OAM
	VNF B	function.
4	NS A	In this simplified use case, NS A consists of VNF A and VNF B.
5	VNF generic	A VNF generic OAM function.
	OAM function	
6	NFV-MANO	Management and network orchestration framework including NEVO, VNFM(s), and VIM.

4.2.3.3 Trigger

Table 4.2.3.3-1 describes the use case trigger.

Table 4.2.3.3-1: Lifecycle of VNF generic OAM function managed by NFV-MANO, trigger

Trigger	Description
Operator is deploying NS A that is requiring the VNF generic OAM function.	

4.2.3.4 Pre-conditions

Table 4.2.3.4-1 describes the pre-conditions of this use case.

Table 4.2.3.4-1: Lifecycle of VNF generic OAM function managed by NFV-MANO, pre-conditions

#	Pre-condition	Description
	NS A Descriptor and VNF Packages of the VNFs A and B to be	
	instantiated are on-boarded.	
2	The VNF generic OAM function is ready to be instantiated.	
3	The VNF generic OAM function supports multiple consumer	
	instances at the same time.	

4.2.3.5 Post-conditions

Table 4.2.3.5-1 describes the post-conditions of this use case.

Table 4.2.3.5-1: Lifecycle of VNF generic OAM function managed by NFV-MANO, post-conditions

#	Post-condition	Description
1	NS A was successfully instantiated, then scaled	
	and at the end of the use case terminated.	
2	The VNF generic OAM function was instantiated	
	and if not needed anymore e.g. by other NSs,	
	terminated. See note.	
NOTE: The allowed lifecycle operations depend on the type of the VNF generic OAM function. For exam aggregator function as described in clause 4.3.1 below cannot be terminated because this function stay available for keeping log files accessible for consumption by users such as the Operator.		3.1 below cannot be terminated because this function might

4.2.3.6 Operational Flows

Table 4.2.3.6-1 describes the base flow of this use case.

Table 4.2.3.6-1: Lifecycle of VNF generic OAM function managed by NFV-MANO, base flow

#	Actor/Role	Description	
Begins when	Operator -> OSS/BSS -> NFV-MANO	The Operator requests the instantiation of NS A via OSS/BSS.	
1	NFV-MANO	As part of the instantiation process of VNF A (as a constituent of NS A), NFV-MANO determines from the VNF Package of VNF A that VNF A requires the VNF generic OAM function.	
2	NFV-MANO	As the VNF generic OAM function is not yet instantiated, the VNF generic OAM function will be instantiated reusing LCM functionality provided by NFV-MANO. Once the required VNF generic OAM function is instantiated and ready to be used, NFV-MANO will instantiate the requested VNF A. This may include start of the health monitoring between the VNF A and the VNF generic OAM function. See also clause 4.2.1	
3	NFV-MANO	As part of the instantiation process of VNF B, NFV-MANO determines from the VNF Package of VNF B that VNF B requires the VNF generic OAM function.	

#	Actor/Role	Description	
4	NFV-MANO	As the VNF generic OAM function is already instantiated and used, NFV-MANO will instantiate the requested VNF B. This may include changes to some configuration of the VNF generic OAM function and/or start of the health monitoring between the VNF B and the VNF generic OAM function.	
5	NFV-MANO -> OSS/BSS -> Operator	NFV-MANO notifies the completion of the instantiation operation to the Operator via OSS/BSS.	
6	Operator -> OSS/BSS -> NFV-MANO	The operator requests to scale out the NS A by adding additional instances of VNF B via OSS/BSS.	
7	NFV-MANO <-> VNF generic OAM function	NFV-MANO is informing the VNF generic OAM function about the planned scale out of VNF B.	
8	NFV-MANO <-> VNF generic OAM function	NFV-MANO instantiates additional instances of VNF B. Due to increased demand the VNF generic OAM function needs to address and based on scaling policies defined in the NS A Descriptor, NFV-MANO performs the scaling up/out of the VNF generic OAM function.	
9	NFV-MANO -> OSS/BSS -> Operator	NFV-MANO notifies the completion of the scaling out operation to the Operator via OSS/BSS.	
10	Operator -> OSS/BSS -> NFV-MANO	The Operator requests to scale in the NS A by terminating VNF A via OSS/BSS.	
11	NFV-MANO <-> VNF generic OAM function	NFV-MANO is informing the VNF generic OAM function about the planned termination of VNF A. This may include changes to some configuration of the VNF generic OAM function and/or stop any health monitoring between the VNF instance(s) to be terminated and the VNF generic OAM function.	
12	NFV-MANO <-> VNF generic OAM function	NFV-MANO terminates the VNF A. Due to the decreased demand the VNF generic OAM function needs to address and based on scaling policies defined in the NS A Descriptor, NFV-MANO performs the scale down/in of the VNF generic OAM function. See note.	
13	NFV-MANO -> OSS/BSS -> Operator	NFV-MANO notifies the completion of the scaling in operation to the Operator via OSS/BSS.	
14	Operator -> OSS/BSS -> NFV-MANO	The Operator requests the termination of NS A via OSS/BSS.	
15	NFV-MANO	NFV-MANO is informing the VNF generic OAM function about the planned termination of all instances of VNF B. This may include changes to some configuration of the VNF generic OAM function and/or stop any health monitoring between the VNF instance(s) to be terminated and the VNF generic OAM function.	
16	NFV-MANO	NFV-MANO terminates the NS A, including all instances of VNF B. See also clause 4.2.2.	
17	NFV-MANO	Once the termination of all instances of VNF B has been successfully executed, NFV-MANO determines whether the VNF generic OAM function is still used by any other VNF instance. If it is not needed anymore, NFV-MANO terminates the VNF generic OAM function.	
18	NFV-MANO -> OSS/BSS -> Operator	NFV-MANO notifies the completion of the termination operation to the Operator via OSS/BSS.	
Ends when	NFV-MANO	NFV-MANO has terminated all instances of the VNF generic OAM function and all resources that had been associated with the VNF generic OAM function have been freed.	
NOTE:	applied to compe	w does not preclude if a vertical or horizontal scaling of the VNF generic OAM function is ensate for the increased/decreased demand (e.g. number of connected VNF instances) and es not make any assumption that a VNF generic OAM function needs to support both vertical	

4.3 Use cases related to type of VNF generic OAM functions

4.3.1 Use case: Log aggregator function

4.3.1.1 Introduction

In the present use case, it is assumed that the VNF is composed of VNFCs and each VNFC is deployed on a group of OS containers [i.2] or a virtual machine. It is also assumed that the VNFC instances and the underlying infrastructure generate log messages which can be accessed by authorized entities.

The goal of this use case is to describe a generic Log aggregator function used by Operators to retrieve log records that have been forwarded to and stored by this function. For example, this would allow Operators to troubleshoot issues associated to a terminated VNFC instance once the logs have been processed by this Log aggregator function.

User stories related to this use case are (not an exhaustive list):

- An Operator or NFV-MANO can retrieve log records from a Log aggregator function and can troubleshoot issues associated with a terminated VNFC instance.
- An Operator or NFV-MANO can retrieve log records from a Log aggregator function and does not have to collect logs from many different VNF instances and VNF-associated logs from different NFV-MANO functional entities.
- An Operator can manage the log information in a Log aggregator function, e.g. filter the type of logs, select a log level, etc.

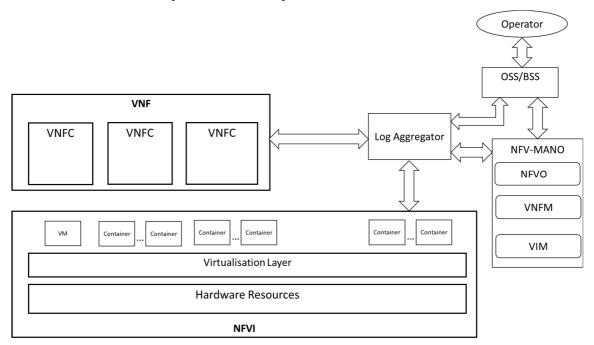


Figure 4.3.1.1-1 illustrates one example of the relationship of the different actors involved in this use case.

Figure 4.3.1.1-1: Example of relationship between Operator, OSS/BSS, Log aggregator, VNF, NFVI and NFV-MANO

The following clauses describe the use case of "Log aggregator function" which is related to the above user stories.

4.3.1.2 Actors and roles

Table 4.3.1.2-1 describes the use case actors and roles.

15

16

#	Actor	Description	
1	Operator	A human being or an organization that operates the system and has enabled NFV-MANO	
		and the Log aggregator function.	
2	OSS/BSS	he entity that receives the request from the Operator to trigger the retrieval of log records.	
3		The entities that provide and forward logs (e.g. application, container, database access logs)	
	/NFV-MANO	related to a VNF to the Log aggregator.	
4	Log aggregator	The entity that stores and processes the logs and exposes interfaces towards the Operator.	

4.3.1.3 Trigger

Table 4.3.1.3-1 describes the use case trigger.

Table 4.3.1.3-1: Log aggregator function, trigger

Trigger	Description
Operator is requesting via OSS/BSS the retrieval of certain logs associated to a	
given VNF/VNFC instance (including but not limited to terminated instance).	

4.3.1.4 Pre-conditions

Table 4.3.1.4-1 describes the pre-conditions of this use case.

Table 4.3.1.4-1: Log aggregator function, pre-conditions

#	Pre-condition	Description
1	Log aggregator function is instantiated and configured to collect and store the logs	
2	NFVI and NFV-MANO are operational	
3	NFVI, NFV-MANO and or VNF/VNFC instance forward new log	
	entries to the Log aggregator function	

4.3.1.5 Post-conditions

Table 4.3.1.5-1 describes the post-conditions of this use case.

Table 4.3.1.5-1: Log aggregator function, post-conditions

#	Post-condition	Description
	troubleshoot the given VNF instance.	Logging information can be accessed even after the actual entity which had created the Logs is no longer available. The information returned contains only the Logs matching the filter specified in the request.

4.3.1.6 Operational Flows

Table 4.3.1.6-1 describes the base flow of this use case.

#	Actor/Role	Description	
Begins when		The Operator requests the retrieval of the logs to the Log aggregator function via OSS/BSS. The request contains a filter to select the requested logs. The filter can include information about the entities of interest, the type of logs (e.g. performance reports), the requested log level (e.g. the minimum severity in case of logs of type "alarm"), the requested time window	
		(e.g. logs from the last 60 minutes), etc.	
1	Log aggregator	The Log aggregator function selects the logs to be returned based on the filter provided in the request message.	
Ends when	Log aggregator - > OSS/BSS -> Operator	The Log aggregator function returns the requested information to the Operator via OSS/BSS.	

Table 4.3.1.6-1: Log aggregator function, base flow

17

4.3.2 Use case: Log analyser function

4.3.2.1 Introduction

In the present use case, it is assumed that the VNF is composed of VNFCs and each VNFC is deployed on a group of OS containers [i.2] or a virtual machine. It is also assumed that there is a Log aggregator function (see use case in clause 4.3.1) providing logs collected from the VNFC instances and the underlying infrastructure.

The goal of this use case is to describe a generic "Log analyser function" so that Operators can be notified by the Log analyser function when for example a log record matches a given pattern. The Log analyser function aims at analysing any type of log entry and can be also configured to send notifications based on for example statistical processing, or threshold crossing. In addition, due to its system wide view, the Log analyser function can for example identify inconsistency issues that cannot be identified by simply collecting logs from single VNF/VNFC instances.

User stories related to this use case are (not an exhaustive list):

- An Operator or NFV-MANO can get notifications from the Log analyser function, like a threshold being crossed or a log record matches a given pattern and can take appropriate actions where needed.
- An Operator or NFV-MANO can manage the logs analyser function, like configuring the analyser function, setting thresholds and allowing-list/blocklist patterns, configuring the severity level of the notifications, etc.

The following clauses describe the use case of "Log analyser function" which is related to above user stories.

4.3.2.2 Actors and roles

Table 4.3.2.2-1 describes the use case actors and roles.

#	Actor	Description	
1	Operator	A human being or an organization that operates the system and has enabled NFV-MANO,	
		the Log aggregator and Log analyser function.	
2	OSS/BSS	The entity that receives the request from the Operator to configure the Log analyser function.	
3	VNF/VNFC/NFVI	The entities that provide and forward logs (e.g. application, container, database access logs)	
	/NFV-MANO	related to the VNF to the Log aggregator.	
4	Log aggregator	The entity that stores and processes the logs from the VNF/VNFC/NFVI/NFV-MANO and	
		exposes interfaces towards the Operator. See use case in clause 4.3.1.	
5	Log analyser	The entity that analyses the logs provided by the Log aggregator and that can notify the	
		Operator.	
6	Notification	The entity that routes notifications (e.g. alerts) sent by client applications to the Operator.	
	manager	See use case in clause 4.3.7.	

4.3.2.3 Trigger

Table 4.3.2.3-1 describes the use case trigger.

Table 4.3.2.3-1: Log analyser function, trigger

Trigger	Description
Operator is requesting via OSS/BSS the configuration of the Log analyser function.	

4.3.2.4 Pre-conditions

Table 4.3.2.4-1 describes the pre-conditions of this use case.

Table 4.3.2.4-1: Log analyser function, pre-conditions

#	Pre-condition	Description
1	Log aggregator function is instantiated and configured to collect	
	logs from the VNF/VNFC/NFVI/NFV-MANO instances.	
2	Log entries are available at the Log aggregator function and can be	
	retrieved by the Log analyser function.	
3	Log analyser function is instantiated.	

4.3.2.5 Post-conditions

Table 4.3.2.5-1 describes the post-conditions of this use case.

Table 4.3.2.5-1: Log analyser function, post-conditions

	#	Post-condition	Description
ſ	1	Operator has received a notification with	
	information related to an event observed by the		
		Log analyser function.	

4.3.2.6 Operational Flows

Table 4.3.2.6-1 describes the base flow of this use case.

Table 4.3.2.6-1: Lo	og analyser	function, base flow

#	Actor/Role	Description	
Begins when	Operator -> OSS/BSS -> Log analyser	The Operator configures via OSS/BSS the Log analyser to retrieve data from the Log aggregator and on how to process them.	
1	Log analyser <-> Log aggregator	The Log analyser retrieves data from the Log aggregator.	
2	Log analyser	The Log analyser processes and evaluates the data collected. For example, it detects events like the frequency of a log message pattern crossed a threshold for a given time period.	
Ends when	Log analyser -> (Notification manager) -> OSS/BSS -> Operator	The Log analyser issues an alert notification with information related to the event to the Operator via OSS/BSS. Whether this notification is sent directly or via a Notification manager is out of scope of this use case.	

4.3.3 Use case: Traffic enforcer function

4.3.3.1 Introduction

In the present use case, it is assumed that the VNF is composed of VNFCs and each VNFC is deployed on a group of OS containers [i.2] or a virtual machine. It is also assumed that the underlying platform provides capabilities to control how incoming and outgoing traffic is transported to the VNFC instances.

The goal of this use case is to describe a generic "traffic enforcer function" so that Operators can perform maintenance tasks on multiple VNFC instances by blocking the traffic for those VNFC instances. This would for example allow Operators to isolate problematic VNFC instances, reroute the traffic to other VNFC instances and avoid further negative service impacts.

User stories related to this use case are (not an exhaustive list):

- An Operator can request the traffic enforcer function to perform the required traffic isolation on problematic VNFC instances and does not have to be directly involved in the actual process.
- An Operator can request the traffic enforcer function to perform the required partial traffic isolation of a VNFC instance due to performance issues experienced, so that the load on the VNF instance can be reduced.

Figure 4.3.3.1-1 illustrates one example of the relationship of the different actors involved in this use case whereby external traffic interfaces of VNFC 21 and VNFC 24 instances are being blocked by the Traffic enforcer and traffic is rerouted from VNFC 21 to VNFC 22 instance.

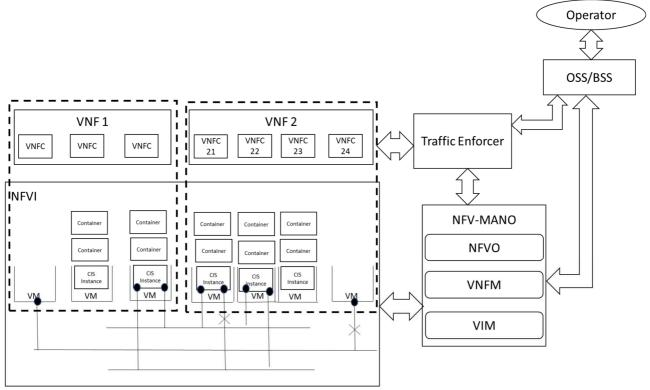


Figure 4.3.3.1-1: Example of relationship between Operator, OSS/BSS, Traffic Enforcer, and NFV-MANO

The following clauses describe the use case of "Traffic enforcer function" which is related to above user stories.

4.3.3.2 Actors and roles

Table 4.3.3.2-1 describes the use case actors and roles.

Table 4.3.3.2-1: Traffic enforcer function, actors and roles

20

#	Actor	Description	
1	Operator	A human being or an organization that operates the system and has enabled NFV-MANO and the Traffic enforcer function.	
2	OSS/BSS	The entity that receives the request from the Operator to trigger blocking and rerouting of traffic on selected VNFC instances.	
3	Traffic enforcer	The entity that blocks and reroutes the traffic of VNFC instances via NFV-MANO based on Operator requests.	
4	NFV-MANO	The entity (e.g. Container Infrastructure Service Management (CISM) [i.2] for containerized workloads) that executes the workload traffic to be isolated and rerouted.	

4.3.3.3 Trigger

Table 4.3.3.3-1 describes the use case trigger.

Table 4.3.3.3-1: Traffic enforcer function, trigger

Trigger	Description
Operator is requesting the blocking and rerouting of traffic on selected VNFC	
instances.	

4.3.3.4 Pre-conditions

Table 4.3.3.4-1 describes the pre-conditions of this use case.

Table 4.3.3.4-1: Traffic enforcer function, pre-conditions

#	Pre-condition	Description
1	Traffic enforcer function is instantiated and configured.	
2	NFV-MANO expose interfaces to Traffic enforcer function, which allow workload traffic to be isolated.	

4.3.3.5 Post-conditions

Table 4.3.3.5-1 describes the post-conditions of this use case.

Table 4.3.3.5-1: Traffic enforcer function, post-conditions

#	Post-condition	Description
1	Operator has received response to blocking and	
	rerouting request from Traffic enforcer function.	
2	The affected VNFC instances have been	
	successfully blocked, e.g. have been isolated	
	and traffic is re-routed.	

4.3.3.6 Operational Flows

Table 4.3.3.6-1 describes the base flow of this use case.

#	Actor/Role	Description
Begins		The Traffic enforcer function receives and processes the request from the Operator via
when	OSS/BSS ->	OSS/BSS and decides the order of actions to be performed on the VNFC instances.
	Traffic enforcer	
1	Traffic enforcer	The Traffic enforcer function performs the required traffic blocking operations on the VNFC
	<-> NFV-MANO	instances by consuming the interfaces exposed by NFV-MANO and reroutes the traffic.
Ends	Traffic enforcer -	The Traffic enforcer function returns the result of the traffic blocking and rerouting request
when	> OSS/BSS ->	to the Operator via OSS/BSS.
	Operator	
NOTE:	E: The "order of actions" does not exclude that certain actions are executed in parallel.	

Table 4.3.3.6-1: Traffic enforcer function, base flow

4.3.4 Use case: VNF metrics aggregator function

4.3.4.1 Introduction

In the present use case, it is assumed that the VNF is composed of VNFCs and each VNFC is deployed on a group of OS containers [i.2] or a virtual machine. It is also assumed that the VNFC instances expose VNF-specific metrics, such as number of active sessions, packets sent, etc., which can be accessed by authorized entities.

The goal of this use case is to describe a generic "VNF metrics aggregator function" so that Operators can monitor the health and performance of multiple VNF/VNFC instances. The VNF metrics aggregator function, due to its system wide view, can for example identify performance issues that cannot be identified by monitoring single VNF/VNFC instances.

NOTE: While the "VNF metrics aggregator function" is processing metrics (i.e. "raw data") produced by the VNF/VNFC instances, ETSI GS NFV-IFA 027 [i.3] specifies measurements which are aggregated and exposed by the different NFV-MANO entities (VIM, VNFM, NFVO) based on the performance metrics collected at the NFVI.

User stories related to this use case are (not an exhaustive list):

- An Operator can retrieve information from the VNF metrics aggregator function and does not have to collect metrics from many different VNF instances and VNF-associated metrics from NFV-MANO functional entities.
- An Operator can receive aggregated information from the VNF metrics aggregator function and can get pre-processed/aggregated information showing the overall system performance compared to the performance of single VNF/VNFC instance(s).
- An Operator can manage the VNF metrics aggregator function, like filtering the type of metrics, configuring how metrics are aggregated, etc.

The following clauses describe the use case of "VNF metrics aggregator function" which is related to above user stories.

4.3.4.2 Actors and roles

Table 4.3.4.2-1 describes the use case actors and roles.

#	Actor	Description	
1	Operator	A human being or an organization that operates the system and has enabled NFV-MANO and the VNF metrics aggregator function.	
2	OSS/BSS	The entity that receives the request from the Operator to configure the VNF metrics aggregator function.	
3	VNF/VNFC/NFV-MANO	The entities that expose VNF-specific metrics (e.g. number of active sessions, packets sent) or VNF-associated metrics from NFV-MANO via an interface to the VNF metrics aggregator.	
4	VNF metrics aggregator	The entity that collects the metrics from the VNF/VNFC/NFV-MANO and exposes interfaces towards the Operator via OSS/BSS.	

Table 4.3.4.2-1: VNF metrics aggregator function, actors and roles

4.3.4.3 Trigger

Table 4.3.4.3-1 describes the use case trigger.

Table 4.3.4.3-1: VNF metrics aggregator function, trigger

22

Trigger	Description
Operator is requesting via OSS/BSS the configuration of the VNF metrics	
aggregator function.	

4.3.4.4 Pre-conditions

Table 4.3.4.4-1 describes the pre-conditions of this use case.

Table 4.3.4.4-1: VNF metrics aggregator function, pre-conditions

#	Pre-condition	Description	
1	VNF metrics aggregator function is instantiated.		
2	NFV-MANO and VNF/VNFC instances generate metrics that can		
	be collected by the VNF metrics aggregator.		

4.3.4.5 Post-conditions

Table 4.3.4.5-1 describes the post-conditions of this use case.

Table 4.3.4.5-1: VNF metrics aggregator function, post-conditions

#	Post-condition	Description
	Operator has access to all information required, e.g. to take countermeasures when high load on NFV-MANO interfaces or VNF/VNFC instances have been detected.	

4.3.4.6 Operational Flows

Table 4.3.4.6-1 describes the base flow of this use case.

Table 4.3.4.6-1: VNF metrics aggregator function, base flow

#	Actor/Role	Description
Begins	Operator -> OSS/BSS ->	The Operator configures via OSS/BSS the VNF metrics aggregator function, like
when	VNF metrics aggregator	defining the entities to be monitored, setting thresholds on certain metrics, etc.
1	VNF metrics aggregator <-> VNF/VNFC/NFV-MANO	The VNF metrics aggregator collects metrics from the monitored targets and aggregates the information.
2		The Operator retrieves individual or aggregated information from the VNF metrics aggregator including historical metrics data (e.g. past 24 hours) that is available from this function.
Ends when	Operator	The Operator has received the relevant information.

4.3.5 Use case: VNF metrics analyser function

4.3.5.1 Introduction

In the present use case, it is assumed that the VNF is composed of VNFCs and each VNFC is deployed on a group of OS containers [i.2] or a virtual machine. It is also assumed that there is a VNF metrics aggregator function (see use case in clause 4.3.4) providing metrics collected from the VNFC instances, such as number of active sessions, packets sent, etc. and VNF-associated metrics from different NFV-MANO functional entities.

The goal of this use case is to describe a generic "VNF metrics analyser function" so that Operators can monitor the health and performance of the system and individual VNF/VNFC instances. The VNF metrics analyser function can be configured to send notifications based on e.g. statistical processing, abnormal behaviour detection, or threshold crossing. In addition, due to its system wide view, the VNF metrics analyser function is able to, for example identify performance issues that cannot be identified by monitoring single VNF/VNFC instances.

User stories related to this use case are (not an exhaustive list):

- An Operator can retrieve processed information from the VNF metrics analyser function on the performance of individual instances, group of instances, and the overall system and can monitor the system.
- An Operator can get notifications from the VNF metrics analyser function, like abnormal behaviour detection or a threshold being crossed and can take appropriate actions where needed.
- An Operator can manage the VNF metrics analyser function, like configuring the analysis function, setting thresholds, configuring the severity level of the notifications, etc.

The following clauses describe the use case of "VNF metrics analyser function" which is related to above user stories.

4.3.5.2 Actors and roles

Table 4.3.5.2-1 describes the use case actors and roles.

#	Actor	Description	
1	Operator	A human being or an organization that operates the system and has enabled NFV-MANO,	
		the VNF metrics aggregator and analyser functions.	
2	OSS/BSS	The entity that receives the request from the Operator to configure the VNF metrics analyse	
		function.	
3	VNF/VNFC/NFV-MANO	The entities that expose VNF-specific metrics (e.g. number of active sessions, packets sent)	
		or VNF-associated metrics from NFV-MANO via an interface to the VNF metrics aggregator.	
4	VNF metrics aggregator	The entity that collects the metrics from the VNF/VNFC/NFV-MANO and exposes interfaces	
		towards the Operator. See use case in clause 4.3.4.	
5	VNF metrics analyser	The entity that analyses the metrics provided by the VNF metrics aggregator and that can	
		notify the Operator via OSS/BSS.	
6	Notification manager	The entity that handles (e.g. groups, deduplicate, routes) notifications (e.g. alerts) sent by	
		client applications and routes them to the Operator. See use case in clause 4.3.7.	

4.3.5.3 Trigger

Table 4.3.5.3-1 describes the use case trigger.

Trigger	Description
Operator is requesting via OSS/BSS the configuration of the VNF metrics	
analyser function.	

4.3.5.4 Pre-conditions

Table 4.3.5.4-1 describes the pre-conditions of this use case.

Table 4.3.5.4-1: VNF metrics analyser function, pre-conditions

#	Pre-condition	Description
	VNF metrics aggregator function is instantiated and configured to collect metrics from the VNF/VNFC instances and VNF-associated metrics from NFV-MANO.	
2	VNF metrics analyser function is instantiated.	

4.3.5.5 Post-conditions

Table 4.3.5.5-1 describes the post-conditions of this use case.

Table 4.3.5.5-1: VNF metrics analyser function, post-conditions

#	Post-condition	Description
1	Operator has received a notification with	
	information related to an event observed by the	
	VNF metrics analyser function. The Operator	
	also has access to related metrics required to	
	troubleshoot the cause of the event.	

4.3.5.6 Operational Flows

Table 4.3.5.6-1 describes the base flow of this use case.

Table 4.3.5.6-1: VNF metrics analyser function, base flow

#	Actor/Role	Description
Begins when	Operator -> OSS/BSS -> VNF metrics analyser	The Operator configures via OSS/BSS the VNF metrics analyser to retrieve data from the VNF metrics aggregator and how to process it.
1	VNF metrics analyser <-> VNF metrics aggregator	The VNF metrics analyser retrieves data from the VNF metrics aggregator.
2	VNF metrics analyser	The VNF metrics analyser processes and evaluates the data collected. For example, it detects an event, e.g. when the load on multiple VNF/VNFC is above a given threshold for a given time period, analyses the data for abnormal behaviour, correlates events to identify likely culprits, identifies possible performance issues affecting multiple instances, tries to identify possible silent failures, etc.
3	VNF metrics analyser -> (Notification manager) -> OSS/BSS -> Operator	The Analyser issues an alert notification with information related to the event to the Operator via OSS/BSS. Whether this notification is sent directly or via a Notification manager is out of scope of this use case.
4	Operator <-> VNF metrics analyser, Operator <-> VNF metrics aggregator	The Operator collects additional information from the VNF metrics analyser and/or VNF metrics aggregator.
Ends when	Operator	The Operator has received the relevant information.

4.3.6 Use case: Time function

4.3.6.1 Introduction

In the present use case, it is assumed that the VNF is composed of VNFCs and each VNFC is deployed on a group of OS containers [i.2] or a virtual machine.

The goal of this use case is to describe a generic "Time function" that is ensuring the time synchronicity of multiple VNFs and their VNFC with the master time server in the Operator's network. In case of any issues detected, the "Time function" raises an alert and may also take appropriate actions, e.g. set the correct time in the VNFC/host. The function will also provide logs for troubleshooting.

- An Operator can rely on the Time function, to ensure that the system time of all VNFs and their components is synchronized, i.e. the time skew is kept within a certain boundary.
- An Operator can use the Time function to configure the time protocol(s) used in the system, e.g. to configure the time source and does not have to configure each host/VNFC separately.
- An Operator can get alerts and logs from the Time function, and can troubleshoot and take appropriate actions where needed. This includes, e.g. logs collected from the slaves/clients about time skew observed, corrective actions, and alerts if one of more of the master time server nodes are not reachable. The logs can be collected and retrieved via corresponding responsible functions such as the "Log aggregator function".

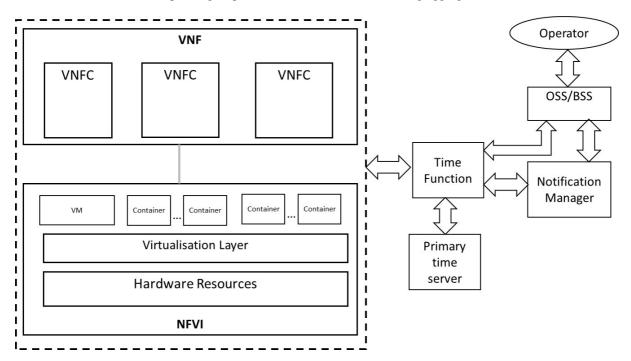


Figure 4.3.6.1-1: Example of relationship between entities involved in the Time function use case

The following clauses describe the use case of "Time function" which is related to above user stories.

4.3.6.2 Actors and roles

Table 4.3.6.2-1 describes the use case actors and roles.

Table 4.3.6.2-1:	Time	function,	actors	and roles	s
------------------	------	-----------	--------	-----------	---

#	Actor	Description	
1	Operator	A human being or an organization that operates the system and has enabled the Notification	
		manager, Time function.	
2	OSS/BSS	The entity that receives the request from the Operator to configure the Time function.	
3	Primary time	(Group of) primary/master time server(s) running in the Operator network.	
	server(s)	EXAMPLE: A stratum 1 NTP server.	
4	Time function	Time function, providing/managing a secondary/intermediate time server(s). The secondary	
		time servers are syncing with the primary/master time server(s).	
		EXAMPLE: The secondary time servers can be realized by a stratum 2 NTP server.	
5	VNFC/host	VNF component or host system running a time client. The VNFC/host will sync with	
		secondary/intermediate time server(s).	
6	Notification	The entity that handles (e.g. groups, deduplicate, routes) notifications (e.g. alerts) sent by	
	manager	client applications and routes them to the Operator. See use case in clause 4.3.7.	

4.3.6.3 Time synchronization (base flow #1)

4.3.6.3.1 Introduction

In this base flow, the objective is to provision to the hosts/VNFCs a common secondary time synchronization server provided by a Time function that is in turn synchronized with primary time servers(s).

4.3.6.3.2 Trigger

Table 4.3.6.3.2-1 describes the use case trigger.

Table 4.3.6.3.2-1: Time function, trigger for base flow #1

Trigger	Description
Operator is requesting via OSS/BSS the configuration of the Time function.	

4.3.6.3.3 Pre-conditions

Table 4.3.6.3.3-1 describes the pre-conditions of this use case for base flow #1.

Table 4.3.6.3.3-1: Time function, pre-conditions for base flow #1

#	Pre-condition Description	
1	Notification manager is instantiated and configured.	
2	Time function is instantiated.	

4.3.6.3.4 Post-conditions

Table 4.3.6.3.4-1 describes the post-conditions of this use case for base flow #1.

Table 4.3.6.3.4-1: Time function, post-conditions for base flow #1

#	Post-condition	Description
1	VNFC/hosts are in time sync with the secondary	
	time server.	

4.3.6.3.5 Operational Flow #1

Table 4.3.6.3.5-1 describes the base flow #1 of this use case.

Table 4.3.6.3.5-1: Time function, base flow #1

#	Actor/Role	Description
Begins	Operator ->	The Operator configures via OSS/BSS the Time function, e.g. information about the
when	OSS/BSS ->	Primary time server.
	Time function	
1	Time function	The Time function synchronizes its internal time with the Primary time server.
2	Time function ->	Each VNFC/host synchronizes its internal time with the configured Time function. This step
	VNFC/host	runs continuously, unless otherwise stated.
Ends	VNFC/host	VNFCs/hosts are in time sync with the secondary time server within a certain acceptable
when		skew.

4.3.6.4 Time re-synchronization after drift (base flow #2)

4.3.6.4.1 Introduction

In this base flow, the objective is to ensure that the Time function and the hosts/VNFCs become again time synchronized after a drift in time sync has been detected.

4.3.6.4.2 Trigger

Table 4.3.6.4.2-1 describes the use case trigger.

Table 4.3.6.4.2-1: Time function, trigger for base flow #2

Trigger	Description
One of the secondary time servers has drifted by more than an Operator-	
configured threshold of seconds.	

4.3.6.4.3 Pre-conditions

Table 4.3.6.4.3-1 describes the pre-conditions of this use case for base flow #2.

Table 4.3.6.4.3-1: Time function, pre-conditions for base flow #2

#	Pre-condition	Description
1	Time function and notification manager are instantiated and	
	configured.	
2	Primary time server is available and in-sync with a reference clock.	

4.3.6.4.4 Post-conditions

Table 4.3.6.4.4-1 describes the post-conditions of this use case for base flow #2.

Table 4.3.6.4.4-1: Time function, post-conditions for base flow #2

#	Post-condition	Description
1	The secondary time server is again within the allowed boundaries against the primary time server(s).	
2	The Operator has received a notification from the time function related to a secondary time server being out of sync, as well as a notification that the situation is resolved. The Operator can also access logs related to the situation in order to troubleshoot the problem, e.g. via the "Log aggregator function".	

Table 4.3.6.4.5-1 describes the base flow #2 of this use case.

#	Actor/Role	Description
		Description
Begins when	Time function	The Time function detects that one of the secondary time servers is out of sync by more than an allowed threshold of seconds.
1	Time function -> (Notification manager) -> Operator	The Time function sends a notification to the Operator. See notes 1 and 3.
2	Time function	The Time function will set the correct time in the secondary time server. See notes 2 and 3.
3	Time function -> VNFC/host	Each VNFC/host continues synchronizing its internal time with the configured Time function. In case a VNFC/host detects after the resetting of the time that its own time information is out of sync by more than an allowed threshold of seconds, the Time function will take the appropriate measures to set the correct time in the VNFC/host. See notes 2 and 3.
4	Time function -> (Notification manager) -> Operator	After the issue has been resolved, the Time function sends a notification to the Operator. See notes 1 and 3.
Ends when	Operator	The Operator has received notifications about the issue and can access additional logs that are available from the Time function, e.g. via the "Log aggregator function" (see also note 3). All components are again in sync with the primary time server.
NOTE 1	: Whether alerts a	re sent directly or via a Notification manager is out of scope of this use case.
NOTE 2	OTE 2: If setting the time is not possible, or any other situation occurs that the Time function cannot handle, the issue would be escalated to the Operator.	
NOTE 3: All events related to notifications, out-of-sync, re-synchronization, etc. are logged. For this, the Log aggregator can be leveraged as described in clause 4.3.1.		

Table 4.3.6.4.5-1: Time function, base flow #2

28

4.3.7 Use case: Notification manager function

4.3.7.1 Introduction

In the present use case, it is assumed that the VNF is composed of VNFCs and each VNFC is deployed on a group of OS containers [i.2] or a virtual machine.

The goal of this use case is to describe a generic "Notification manager function" that is handling notifications, sent by other VNF generic OAM functions, such as alerts. The function manages the notifications, e.g. deduplication, grouping, and routing the notifications to the intended receiver, e.g. NFV-MANO, the Operator.

User stories related to this use case are (not an exhaustive list):

- An Operator or NFV-MANO can subscribe to retrieve notifications, like alerts, from the notification manager function can receive immediate notifications, e.g. in case of performance issues or faults observed.
- An Operator or NFV-MANO can subscribe to retrieve notifications from the Notification manager function and does not have to subscribe to many different entities and avoid duplicate notifications.
- An Operator or NFV-MANO can use the Notification manager function and can manage the notifications interesting to receive. This includes, inhibiting or silencing notifications.

The following clauses describe the use case of "Notification manager function" which is related to above user stories.

4.3.7.2 Actors and roles

Table 4.3.7.2-1 describes the use case actors and roles.

Table 4.3.7.2-1: Notification manager function, actors and roles

#	Actor	Description
1		A human being or an organization that operates the system and has enabled NFV-MANO, the VNF generic OAM and Notification manager functions.
2	OSS/BSS	The entity that receives the request from the Operator to configure the Notification manager.
3	VNF generic	A VNF generic OAM function.
	OAM function	EXAMPLE: VNF metrics analyser function. See use case in clause 4.3.5.
4	Notification	The entity that handles (e.g. groups, deduplicate, routes) notifications (e.g. alerts) sent by
	manager	the VNF generic OAM function and routes them to NFV-MANO and the Operator.
5	NFV-MANO	The entities that consume the notifications sent by the Notification Manager.

4.3.7.3 Trigger

Table 4.3.7.3-1 describes the use case trigger.

Table 4.3.7.3-1: Notification manager function, trigger

Trigger	Description
Operator is requesting via OSS/BSS the configuration of the Notification	
manager function.	

4.3.7.4 Pre-conditions

Table 4.3.7.4-1 describes the pre-conditions of this use case.

Table 4.3.7.4-1: Notification manager function, pre-conditions

#	Pre-condition	Description
1	The VNF generic OAM function is instantiated and configured.	
2	Notification manager function is instantiated.	
3	NFV-MANO environment is operational.	
4	NFV-MANO and the Operator are subscribed to receive	
	notifications from the Notification manager.	

4.3.7.5 Post-conditions

Table 4.3.7.5-1 describes the post-conditions of this use case.

Table 4.3.7.5-1: Notification manager function, post-conditions

#	Post-condition	Description
	NFV-MANO and the Operator have received a notification with information about an event observed by the VNF generic OAM function.	

Table 4.3.7.6-1 describes the base flow of this use case.

Table 4.3.7.6-1: Notification manager	function, base flow
---------------------------------------	---------------------

30

#	Actor/Role	Description
	Operator <-> OSS/BSS <->	The Operator configures via OSS/BSS the Notification manager, e.g.
when	Notification manager	information about the VNF generic OAM function.
1	VNF generic OAM function ->	The VNF generic OAM function detects an event and sends a notification to
	Notification manager	the Notification manager.
2	Notification manager ->	The Notification manager forwards the notification to NFV-MANO and the
	NFV-MANO, Operator	Operator.
Ends	NFV-MANO, Operator	The Operator and NFV-MANO have received the relevant information.
when		

4.3.8 Use case: Network configuration manager function

4.3.8.1 Introduction

In the present use case, it is assumed that the VNF is composed of VNFCs and each VNFC is deployed on a group of OS containers [i.2] or a virtual machine. As part of this functionality the Network configuration manager function can be used by NFV-MANO to establish the configurations described in the VLD and CPD declarative descriptors of the VNF and other configuration provided at runtime (e.g. via interfaces).

The goal of this use case is to describe a generic "Network configuration manager function" that is handling the configuration of the external connectivity of VNFs/VNFCs.

In an example use case flow, the Network configuration manager function sets configuration information to disconnect one or more external CPs of one VNF instance (VNF 1) from one PNF instance (PNF 1) and reconnects the CP(s) to another PNF instance (PNF 2) as illustrated in Figure 4.3.8.1-1. This enables applying various types of network configuration on VNF/VNFC instance in a consistent manner.

NOTE: It is out of the scope of the present document to specify the types of network configuration that are pushed from OSS/BSS or NFV-MANO towards the Network Configuration Manager.

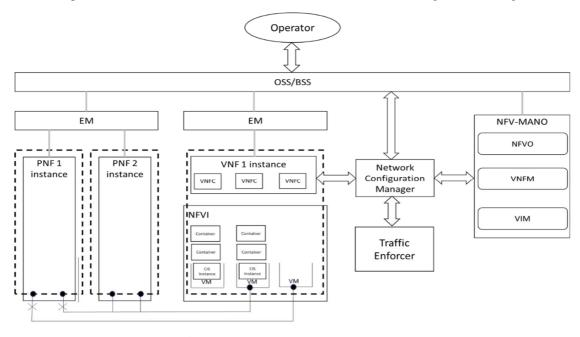


Figure 4.3.8.1-1: Example of relationship between entities involved in the network configuration manager use case

- An Operator can request the Network configuration manager function to configure in a consistent manner both the connectivity and the applications of the VNF/VNFC instances.
- An Operator can change the configuration related to connection points of VNF instances in order to preserve the communication of VNF/VNFC instances when maintaining networks or VNF instances, e.g. hardware replacement.

The following clauses describe the use case of "Network configuration manager function" which is related to above user stories.

4.3.8.2 Actors and roles

Table 4.3.8.2-1 describes the use case actors and roles.

Table 4.3.8.2-1: Network	configuration	manager function.	actors and roles

#	Actor	Description
1	Operator	A human being or an organization that operates the system and has enabled NFV-MANO
		and the Network configuration manager.
2	OSS/BSS	The entity that receives request from the Operator to change external VNF connectivity.
3	NFV-MANO	The entities that receive request from the OSS/BSS to change external VNF connectivity and manage the addition/deletion of external link ports of the VNF instance.
4	Network configuration manager	The entity that manages the distribution of the target network configuration to the VNF/VNFC(s).
5	Traffic enforcer function	The entity that blocks the traffic of VNFC instances.
6	VNF/VNFC instance	The entities that are configured by the Network Configuration Manager.

4.3.8.3 Trigger

Table 4.3.8.3-1 describes the use case trigger.

Table 4.3.8.3-1: Network configuration manager function, trigger

Trigger	Description
Operator detects a changing service condition which requires network	
configuration change of a VNF instance.	

4.3.8.4 Pre-conditions

Table 4.3.8.4-1 describes the pre-conditions of this use case.

Table 4.3.8.4-1: Network configuration manager function, pre-conditions

#	Pre-condition	Description
1	Network configuration manager is instantiated to configure VNF/VNFC instances.	
2	NFV-MANO environment is operational.	
3	VNF instance is connected with another VNF/PNF instance via an old Virtual Link (VL).	
4	Traffic enforcer function is instantiated.	
5	Target Virtual Link (VL) is available but not yet configured to be used.	

4.3.8.5 Post-conditions

Table 4.3.8.5-1 describes the post-conditions of this use case.

Table 4.3.8.5-1: Network configuration manager function, post-conditions

#	Post-condition	Description
1	The VNF instance connects to a different VNF/PNF instance via the target VL.	
	Operator can monitor normality of service for new network configuration and VL after changing service condition.	

4.3.8.6 Operational Flows

Table 4.3.8.6-1 describes the base flow of this use case. In this base flow, a change external VNF connectivity request is shown as an example of a network configuration applied by this VNF generic OAM function.

#	Actor/Role	Description
Begins when	Operator -> OSS/BSS	Operator requests to OSS/BSS to change the network configuration of a particular VNF instance.
1	OSS/BSS -> NFV-MANO	OSS/BSS sends NS update request to NFV-MANO to perform external VNF connectivity change.
2	OSS/BSS -> Network configuration manager	If needed, OSS/BSS provides to the Network configuration manager additional network configuration to be applied, e.g. DNS, routing table of load balancer.
3	NFV-MANO -> Network configuration manager	NFV-MANO sends request with new network configuration related to VNF/VNFC instances, e.g. segment identifier, IP address to Network configuration manager.
4	Network configuration manager -> VNF/VNFC instance	Network configuration manager configures VNF/VNFC instance and related network entities. See note.
5 (optional)	Network configuration manager -> Traffic enforcer function	Network configuration manager requests Traffic enforcer function to block traffic towards old VL.
6 (optional)	Traffic enforcer function -> Network Configuration Manager	Traffic enforcer function notifies the completion of traffic blocking to Network Configuration manager.
7	Network configuration manager -> NFV-MANO or OSS/BSS	Network configuration manager notifies to NFV-MANO or OSS/BSS about completion of network configuration.
8	NFV-MANO	NFV-MANO changes connectivity by deleting link port of old VL and adding link port of target VL.
9	NFV-MANO -> OSS/BSS -> Operator	NFV-MANO notifies to Operator via the OSS/BSS about completion of the NS update operation.
Ends when	Operator	Operator has received all relevant information.
	Network configuration n and step 3 need to be a	nanager needs to be able to recognize that requests originating according to step 2 pplied consistently.

4.3.9 Use case: Upgrade VNF function

4.3.9.1 Introduction

In the present use case, it is assumed that the VNF is composed of VNFCs and each VNFC is deployed on a group of OS containers [i.2] or a virtual machine.

33

The goal of this use case is to describe a generic "Upgrade VNF function" that is handling in coordination with NFV-MANO the software upgrade of VNF/VNFC instances in order to run with new software version and configuration. The "Upgrade VNF function" is exposing interfaces towards VNF/VNFC instances, NFV-MANO and other VNF generic OAM functions to enable and automate the actual upgrade process.

The Upgrade VNF function leverages and complements the existing NFV-MANO functionality regarding "Change current VNF Package". NFV-MANO is responsible for e.g. handling the resource fulfilment and changes of the VNF, while the Upgrade VNF function performs the upgrade coordination actions for the VNF itself, e.g. reusing or defining new LCM coordination actions. In other words, the Upgrade VNF function assists in a generic way with upgrade tasks on the VNF side (e.g. application configuration on new VNFC instances, applying new database schema, assisting on the control of traffic of VNFC to be upgraded), while NFV-MANO ensures that the VNF virtualised resources are (temporarily) added or removed and software images are distributed to the underlying platform (e.g. CIR for OS container images).

User stories related to this use case are:

- An Operator can request the Upgrade VNF function to provide new service by upgrading to a new software version and adding network connectivity to new type of VNF instance, e.g. update software of VNF/VNFC, import new service name, import new certificate for other VNF in load balancer, setting configuration of CP in load balancer, so that complexity on the Operator side can be reduced when providing a new service.
- An Operator can request the Upgrade VNF function to enable an additional virtual resource of a VNFC instance after VNF upgrading, e.g. enable adding CPU or memory, or adding or extending volume to use by extending the storage size, to allow OAM functionalities (currently implemented as part of the VNF) be moved to the upgrade VNF function to prepare for enabling cloud-native VNFs.
- An Operator can request Upgrade VNF function to coordinate updating VNFs to run with new software, e.g. reference to software images (VM or OS container images), database schema change, application configuration files so that the Operator can be relieved of such coordination tasks.

The following clauses describe the use case of "Upgrade VNF function" which is related to above user stories.

4.3.9.2 Actors and roles

Table 4.3.9.2-1 describes the use case actors and roles.

#	Actor	Description
1	Operator	A human being or an organization that operates NFV-MANO and the Upgrade VNF
		function.
2	OSS/BSS	The entity that receives the request from the Operator to upgrade VNF instances.
3	Upgrade VNF	The entity that provides configuration to VNF/VNFC instances and coordinates other
	function	application specific tasks during the upgrade.
4	VNF/VNFC instances	The entities that are upgraded by the upgrade VNF function in coordination with
		NFV-MANO.
5	Traffic enforcer	The entity that isolates the VNFCs to be upgraded during the upgrade process.
	function	
6	Network	The entity that changes connectivity of the VNF/VNFC instances during the upgrade
	configuration	process.
	manager function	
7	NFV-MANO	The entities that perform and apply the change current VNF Package operation.

Table 4.3.9.2-1: Upgrade VNF function, actors and roles

4.3.9.3 Trigger

Table 4.3.9.3-1 describes the use case trigger.

Table 4.3.9.3-1: Upgrade VNF function, trigger

34

Trigger	Description
OSS/BSS receives a request from the Operator to upgrade VNF/VNFC	
instance(s).	

4.3.9.4 Pre-conditions

Table 4.3.9.4-1 describes the pre-conditions of this use case.

Table 4.3.9.4-1: Upgrade VNF function, pre-conditions

#	Pre-condition	Description	
1	Upgrade VNF function is instantiated.		
2	Traffic enforcer function is instantiated.		
3	Network configuration manager function is instantiated.		
4	NFV-MANO environment is operational.		
5	VNF/VNFC instances run with an old version.		
6	A new VNF Package is available with the new version but is not yet		
	onboarded.		

4.3.9.5 Post-conditions

Table 4.3.9.5-1 describes the post-conditions of this use case.

Table 4.3.9.5-1: Upgrade VNF function, post-conditions

#	Post-condition	Description
1	The VNF/VNFC instances run with new version.	
2	NFV-MANO manages VNF/VNFC instances with new version.	
3	Operator can monitor normality of service after this upgrade process.	

4.3.9.6 Operational Flows

Table 4.3.9.6-1 describes the base flow of this use case.

Table 4.3.9.6-1: Upgrade VNF function, base flow

#	Actor/Role	Description
Begins	Operator ->	Operator requests OSS/BSS to update/upgrade VNF/VNFC instances.
when	OSS/BSS	
1	OSS/BSS <->	OSS/BSS onboards a VNF Package with new file(s). The VNF Package might include the
	NFV-MANO	reference to software images (VM or OS container images), and some configuration files.
2	OSS/BSS ->	OSS/BSS sends request to change current VNF Package to NFV-MANO as described as
	NFV-MANO	part of the "Update NS operation" in clause 7.3.5 of ETSI GS NFV-IFA 013 [i.9].
3	NFV-MANO	NFV-MANO starts executing the change current VNF Package operation as described as
		part of the "Change current VNF package operation" in clause 7.2.23 of ETSI
		GS NFV-IFA 007 [i.10]. NFV-MANO processes the onboarded VNF Package (including the
		target VNFD). The interactions of changing current VNF Package, granting and resource
		changes take place as described in steps 2 to 11 in the procedure documented in
		clause B.3.2 of ETSI GS NFV-IFA 007 [i.10]. Looping for the various modification
		processes can start as illustrated before step 11 of the referred procedure.
4	NFV-MANO	If the modification process includes coordination actions of the VNFM with the VNF or EM
	<-> Upgrade	(as supported by the Upgrade VNF function), this is triggered according to the steps 12 of
	VNF function	the procedure in clause B.3.2 of ETSI GS NFV-IFA 007 [i.10].

#	Actor/Role	Description
5	NFV-MANO <-> Upgrade VNF function	The processing of coordination actions and changes starts as indicated in step 13 of the procedure in clause B.3.2 of ETSI GS NFV-IFA 007 [i.10]. If necessary, as part of the present coordination action, relevant files which are needed to assist with upgrade tasks on the VNF side and that are to be processed during the modification process and coordination actions (e.g. new database schema, additional executables for the VNF) are provisioned to the Upgrade VNF function. See note 1. The following steps 6 to 9 describe the actions that the VNF upgrade function can perform
		as part of the triggered coordination action and are thus regarded as inner sub-steps of the step 13 of the procedure in clause B.3.2 of ETSI GS NFV-IFA 007 [i.10]
6	Upgrade VNF function <-> Traffic enforcer function	Upgrade VNF function sends request to Traffic enforcer function to isolate particular VNFC instances. See note 2.
7	Upgrade VNF function <-> VNFC instances	Upgrade VNF function installs new file(s) to the VNFC instances that had been isolated in step 6 and/or configures resources related to the VNF, e.g. configures a database.
8	Upgrade VNF function <-> Traffic enforcer function	Upgrade VNF function sends a request to Traffic enforcer function to activate the VNFC instances that had received the new file(s) and/or configuration in step 7.
9	Upgrade VNF function <-> VNFC instances	Upgrade VNF function observes the normality of VNFC instances running with new file for certain amount of time.
		Repeat steps 6 to 9 of the present flow for the remaining VNFC instances, if any.
10	Upgrade VNF function -> NFV- MANO	Upgrade VNF function notifies back to NFV-MANO about the completion of the coordination action following step 14 of the procedure in clause B.3.2 of ETSI GS NFV-IFA 007 [i.10].
		Repeat steps 4 to 10 of the present flow as needed depending on the modification process and as indicated by the loop of steps 11 to 17 in the procedure in clause B.3.2 of ETSI GS NFV-IFA 007 [i.10].
11	NFV-MANO - > OSS/BSS	NFV-MANO performs the remaining steps of change current VNF package operation and notifies back to OSS/BSS about the result of the operation. If there was abnormality observed in steps 4 to 9 of the present flow, appropriate information is provided to OSS/BSS to support the decision making about whether a roll back should be initiated.
12 (optional)	OSS/BSS or Upgrade VNF function <-> Network configuration manager	OSS/BSS or Upgrade VNF function sends request to Network configuration manager to add network configuration, if new VNF Package which OSS/BSS had onboarded required to add a new network in step 1.
13 (optional)	Network configuration manager -> OSS/BSS	Network configuration manager notifies to OSS/BSS about the completion of the network configuration request.
14	OSS/BSS -> Operator	OSS/BSS notifies to Operator about the completion of the update/upgrade request.
Ends when	Operator	Operator has received the relevant information.
NOTE 1: 1	pushing" the file	of the necessary files to the VNF upgrade function could be either done by the VNFM s to the VNF upgrade function, or the VNF upgrade function "pulling" them from the VNFM. NFCs to be isolated will be limited to ensure that the service is kept running normally,

35

4.3.10 Use case: VNF configuration manager function

4.3.10.1 Introduction

In the present use case, it is assumed that the VNF is composed of VNFCs and each VNFC is deployed on a group of OS containers [i.2] or a virtual machine.

The goal of this use case is to describe a generic "VNF configuration manager function" that is handling changes to the configuration of a VNF/VNFC.

In an example use case flow, the VNF configuration manager function sets configuration information to one or more VNF/VNFC instances. This enables applying various types of configuration on VNF/VNFC instance in a consistent manner.

The VNF/VNFC configuration that can be set via this VNF configuration manager, is configuration that is typically set by the Operator or an administrator, e.g. MANO-related configurations, certain application-related thresholds, etc.

NOTE 1: It is out of the scope of the present document to specify the specific types of configuration that can be pushed from OSS/BSS to the VNF/VNFC instances via the VNF Configuration Manager.

User stories related to this use case are:

- An Operator can request the VNF configuration manager function to configure in a consistent manner both the VNF/VNFC instances as seen from NFV-MANO as well as the application related configuration of the VNF/VNFC instances, and does not have to be involved in the distribution of the target configuration setting as well as the preparation (e.g. create backup) and postprocessing actions (e.g. verify/test the new configuration).
- NFV-MANO can query for configuration records stored by the VNF configuration manager and reapply the same configuration to new VNF/VNFC instances.
- NOTE 2: The VNF configuration manager does not understand the semantics of the configuration that are pushed to the VNF/VNFC instances.

The following clauses describe the use case of "VNF configuration manager function" which is related to above user stories.

4.3.10.2 Actors and roles

Table 4.3.10.2-1 describes the use case actors and roles.

#	Actor	Description
1	Operator	A human being or an organization that operates the system and has enabled NFV-MANO and the VNF configuration manager.
2	OSS/BSS	The entity that receives request from the Operator to change the configuration of the VNF/VNFC(s).
3	VNF	The entity that manages the distribution of the target configuration to the VNF/VNFC(s). This
	configuration	can include preparation (e.g. create backup) and postprocessing actions (e.g. verify/test the
	manager	new configuration).
4	VNF/VNFC	The entities that are configured by the VNF configuration manager.
	instances	

36

4.3.10.3 Trigger

Table 4.3.10.3-1 describes the use case trigger.

Table 4.3.10.3-1: VNF configuration manager function, trigger

Trigger	Description
VNF configuration manager receives from the Operator a request to change the	
configuration of a particular VNF/VNFC instance.	

4.3.10.4 Pre-conditions

Table 4.3.10.4-1 describes the pre-conditions of this use case.

Table 4.3.10.4-1: VNF configuration manager function, pre-conditions

#	Pre-condition	Description
1	VNF configuration manager is instantiated to	
	configure VNF/VNFC instances.	
2	NFV-MANO environment is operational.	
3	Target configuration to be distributed to the VNF/VNFC instances is available.	

4.3.10.5 Post-conditions

Table 4.3.10.5-1 describes the post-conditions of this use case.

Table 4.3.10.5-1: VNF configuration manager function, post-conditions

#	Post-condition	Description
1	The VNF/VNFC instances have successfully been configured with the target configuration, and the system condition has been checked after the modification of the configuration.	
2	The VNF configuration manager has stored a copy of the current VNF configuration and the previous VNF configuration.	A copy of the current VNF configuration is stored in order to e.g. re-apply the configuration to the instance in the future or for troubleshooting purposes. A copy of the previous VNF configuration is stored, e.g. for troubleshooting or to go back to the previous configuration in case setting the new configuration leads to an issue. The VNF configuration may also store more historical VNF configuration records for troubleshooting purposes.
3	Operator can monitor normality of service with the new configuration.	

4.3.10.6 Operational Flows

Table 4.3.10.6-1 describes the base flow of this use case.

Table 4.3.10.6-1: VNF configuration manager function, base flow

#	Actor/Role	Description
Begins when	Operator -> OSS/BSS	Operator has identified a new configuration to be pushed to selected VNF/VNFC instance(s) and requests to OSS/BSS to change the configuration of those one or more VNF/VNFC instance(s).
1	OSS/BSS -> VNF configuration manager	OSS/BSS sends a request with the new VNF/VNFC configuration to the VNF configuration manager. The request includes the new configuration data as well as the target VNF/VNFC instance(s). The request can also include information to be used to verify/test the new configuration. The request can further include multiple configuration data along with information about which information should be set to which of the VNF/VNFC instances (e.g. based on a filter).
2	VNF configuration manager	VNF configuration manager checks the system condition (e.g. state of the VNF, ongoing VNF LCM operation, etc.) based on the information provided by the OSS/BSS to ensure that the system and the VNF/VNFC instances are ready to receive the new configuration.
3	VNF configuration manager <-> VNF/VNFC instances	VNF configuration manager reads the current configuration of the target VNF/VNFC instances, e.g. to create a backup of the configuration data, to check if the configuration is already up-to-date, etc. To check if the configuration is already up-to-date, the VNF configuration manager can compare (string comparison) the set of parameter and values (e.g. key value pairs) read from the current configuration with those that are expected to be configured. The VNF configuration manager also verifies if the target configuration is writeable, or whether the configuration is read-only.
4	VNF configuration manager -> VNF/VNFC instances	VNF configuration manager applies the target configuration to the target VNF/VNFC instance(s).
5	VNF configuration manager <-> VNF/VNFC instances	VNF configuration manager checks the configuration after the change in order to ensure that the configuration has been correctly set. Checking the configuration can be performed as indicated in step 3 with string comparison of parameter-value sets.
6	VNF configuration manager <-> VNF/VNFC instances	VNF configuration manager tests/verifies the modified VNF/VNFC instances based on the information/instructions provided by the OSS/BSS in the request.
7	VNF configuration manager -> OSS/BSS	VNF configuration manager notifies to OSS/BSS about the completion of the VNF configuration request.
8	OSS/BSS -> Operator	OSS/BSS notifies to Operator about the completion of the change VNF configuration request.
Ends when	Operator	Operator has received the relevant information.

5 Use Cases analysis

5.1 Overview

This clause provides an analysis of the use cases described in clause 4 of the present document. The analysis of the LCM related use cases focuses on commonalities and differences between VNF generic OAM functions and other VNFs. The analysis of the use cases related to types of VNF generic OAM functions identifies different categories of VNF generic OAM functions providing characteristics and further examples for each group.

5.2 Use cases related to LCM of VNF generic OAM functions

Clause 4.2 provides a representative set of use cases related to LCM of VNF generic OAM functions managed by NFV-MANO. The operational flows described in clause 4.2 indicate that additional procedures are necessary during the lifecycle of VNF or NS instances, e.g.:

- Instantiation of VNF generic OAM functions (see step 2 in Table 4.2.1.6-1).
- Termination of VNF generic OAM functions (see step 2 in Table 4.2.2.6-1).
- Scale up/out of VNF generic OAM functions (see step 8 in Table 4.2.3.6-1).
- Scale down/in of VNF generic OAM functions (see step 12 in Table 4.2.3.6-1).

It is worth noting that the above list of additional procedures is not complete and other use cases for the purpose of onboarding, healing or updating of VNF generic OAM functions are not introduced in the present document. The modelling of VNF generic OAM function is left to further detailed interfaces and information modelling specification. For instance, it is expected that new information elements need to be specified to represent newly introduced scaling concepts of VNF generic OAM functions and additional information associated to the VNF generic OAM functions used (e.g. number of connected VNF instances) need to be considered by NFV-MANO at run-time when scaling a VNF instance.

5.3 Use cases related to types of VNF generic OAM functions

The use cases described in clause 4.3 can be grouped into the following categories of VNF generic OAM functions:

- Performance management:
 - Characteristics:
 - Functions monitoring the performance of individual entities and the overall system to check for signs of performance degradation (e.g. due to equipment failure or overload situations) or to simply monitor any kind of QoS / KPI of interest.
 - If a deviation from the default performance is detected, a notification will be triggered providing sufficient information for the subscribed consumer(s) to take a countermeasure.
 - The functions also provide an interface so that authorized consumers can pull current and historical performance data.
 - Examples:
 - VNF metrics aggregator (see clause 4.3.4)
 - VNF metrics analyser (see clause 4.3.5)
 - Time function (see clause 4.3.6)
- Fault and log management:
 - Characteristics:
 - Functions related to failures handling and maintenance. The functions will collect, process, and analyse logs produced by the components to identify failure situations and to identify information to support the analysis of the failure and its root cause.
 - Issues observed will be raised as notifications based on the configured severity level.
 - The functions also provide an interface so that authorized consumers can pull current and historical log data in a unified manner.
 - Functions in this group may also take actions in case of failure or maintenance situations, e.g. isolate a component.

- Examples:
 - Log aggregator (see clause 4.3.1).
 - Log analyser (see clause 4.3.2).
 - Traffic enforcer function (see clause 4.3.3).
 - VNF metrics analyser (see clause 4.3.5).
- Configuration management:
 - Characteristics:
 - Functions related to the configuration of a VNF/VNFC. The function will take over certain
 management aspects and coordinate the setting of the configuration towards the target
 VNF/VNFCs. The configuration can cover both the NFV-MANO layer (e.g. configure connection
 points between VNF instances) and/or the application layer (e.g. set application-related thresholds).
 - The functions provide an interface so that authorized consumers can request to the VNF generic OAM function to set the new configuration to the target instances, as well as to check on the status of the requested actions.
 - Example:
 - Network configuration manager function (see clause 4.3.8)
 - VNF configuration manager function (see clause 4.3.10)
- Software modification management:
 - Characteristics:
 - Functions related to the software modification management that e.g. coordinate the distribution of a new software version to the VNF/VNFCs.
 - Example:
 - Upgrade VNF function (see clause 4.3.9)
- Notification management:
 - Characteristics
 - Function to distribute notifications. The function also allows managing the distribution of notifications, e.g. remove duplicates, keep a notification history, provide a query functionality, allow to silence notifications, etc.
 - Example:
 - Notification manager function (see clause 4.3.7)

5.4 Use cases related to functionality currently provided by VNFs

From the type of uses cases, it can be seen that the VNF generic OAM functions described are quite typical functions from OAM perspective. As such, most Telco VNFs already currently support many of such functionalities in a vendor-specific way. Many of the listed VNF generic OAM functions provide quite basic and rather simple functionalities (compared to the in large part complex VNFs), while still easing the VNF design when offloaded to a VNF generic OAM function.

Examples of such use cases are:

• Certain log/VNF-specific metrics aggregation and analysis (see use cases in clauses 4.3.1, 4.3.2, 4.3.4 and 4.3.5)

• Notifications (see use case in clause 4.3.7)

5.5 Use cases related to functionality currently provided by OSS/BSS and EM

From an analysis of the user stories related to the use cases, it can also be seen, that having a generic/common way to provide such functionalities in a unified manner and using templates/configuration setting, it is expected to relieve the OSS/BSS and EM from certain tasks.

Example of such use cases are:

- Traffic management (see use case in clause 4.3.3).
- Distribution of configuration data and new software versions (see use cases in clauses 4.3.9 and 4.3.10).
- Time synchronization (see use case in clause 4.3.6).

5.6 Characteristics of VNF generic OAM functions

Based on the type of VNF generic OAM functions as well as the use cases on the lifecycle of the VNF generic OAM functions, the following characteristics can be identified:

- VNF generic OAM functions interact with the following entities:
 - NFV-MANO, e.g:
 - in the use cases where the VNF generic OAM functions are managed by NFV-MANO (see use cases in clause 4.2); or
 - receiving a request to isolate a containerized workload (see use case in clause 4.3.3).
 - Operator and OSS/BSS, e.g:
 - requesting the VNF generic OAM function to retrieve and process logs from the VNF/VNFCs, NFV-MANO and NFVI (see use cases in clauses 4.3.1, 4.3.2); or
 - requesting the VNF generic OAM function to retrieve and process VNF specific metrics from the VNF/VNFCs and NFV-MANO (see use cases in clauses 4.3.4, 4.3.5); or
 - requesting traffic isolation (see use case in clause 4.3.3); or
 - requesting to distribute configuration to the VNF/VNFCs (see use case in clause 4.3.10).
 - VNF/VNFC, e.g:
 - providing logs/VNF-specific metrics (see use cases in clauses 4.3.1 and 4.3.4); or
 - receiving configuration from the VNF generic OAM function (see use case in clause 4.3.10).
 - NFVI/host, e.g:
 - providing logs (see use case in clause 4.3.1); or
 - running a time client (see use case in clause 4.3.6).
 - Other VNF generic OAM functions, e.g:
 - the Log/VNF metrics analyser processing logs/VNF-specific metrics provided by the Log/VNF metrics aggregator (see use cases in clauses 4.3.2 and 4.3.5); or
 - the Notification manager processing and routing notifications created by other entities (see use cases in clauses 4.3.2, 4.3.5 and 4.3.6).
- Lifecycle is independent from the entities identified above.

- NOTE: The uses cases described in clause 4.2 mention that a VNF generic OAM function is instantiated, if not yet available to be consumed, when required for a VNF, and may be scaled-in or terminated, if the VNF is terminated. However, this does not exclude that a VNF generic OAM function can exist without being consumed.
- Can be consumed/shared northbound by one or multiple services/entities at a time and can handle southbound one or multiple entities/instances at a time.
- Can be consumed by any type of authorized VNF, authorized NFV-MANO functional entity, OSS/BSS, or other authorized VNF generic OAM function.
- Different instances of VNF generic OAM functions can co-exist providing the same functionality.
- Can be built in a modular way, e.g. a "VNF metrics function" could be built from a "VNF metrics aggregator function" and a "VNF metrics analyser function".
- Can be modelled as a VNF or as a new object type.

5.7 Comparison of VNF generic OAM functions and VNF common services

Looking at the use cases described in clause 4 and the characteristics of VNF generic OAM functions listed in the previous clause of the present document, it can be noticed that those use cases and characteristis have certain commonalities with the use cases and characteristics of "VNF common services" as described in clause 5.1 (use cases) and clause 4.2 (characteristics) of ETSI GR NFV-IFA 029 [i.2]. Table 5.7-1 compares the VNF generic OAM functions with the VNF common services with the goal to evaluate e.g. whether VNF generic OAM functions can be realized/designed in a similar / the same way as VNF common services.

Aspect	VNF generic OAM function	VNF common service
Motivation	 Reduce complexity of VNF design (e.g. decouple VNF from underlying resources, host, network) Simplify OSS/BSS operation (e.g. generic way for configuration and monitoring) so that OSS/BSS can focus on services management 	 Reduce complexity of NS and VNF design (e.g. services provide common functionalities like messaging, database, logging), so that developers can focus on the application design and user experience Simplify for NFVI providers the process of providing their platform to their customers
Functional scope	OAM functionalities of the VNFs (and partially the EM) (see use cases in clause 4.3)	Protocol messaging, databases, logging, etc. associated to VNF instances (see clause 5.1.2.1 of ETSI GR NFV-IFA 029 [i.2]). See note
Consumers	OSS/BSS, VNFs, NFV-MANO, and other VNF generic OAM functions	VNFs, and other VNF common/dedicated services
Provide services or functions that can be required by many consumers, i.e. functional scope is common to multiple consumers	Yes	Yes
Can be consumed by any type of authorized VNF or authorized other service/function	Yes	Yes
Can be built in a modular way	Yes	Yes
Lifecycle indenpendent of any consumer	Yes	Yes
Can be consumed by multiple consumer instances at a time	Yes	Yes
Can only be terminated in case it is not consumed by any consumer	Yes	Yes

Table 5.7-1: Comparison of VNF generic OAM functions and VNF common services

Aspect	VNF generic OAM function	VNF common service
Design options	Modelled as VNF	Modelled as VNF
	 Modelled as new type of object 	 Modelled as new type of NFVI resource
	 Modelled as new type of object specific to PaaS layer 	 Modelled as new type of object specific to PaaS layer
Requires a descriptor, such as VNFD, to provide information about the function/service to the consumers.	Yes	Yes
Recommended additional functions to	Service registry, service discovery,	Service registry, service discovery,
support the function/service	service binding ause 4.3 could be realized as VNF comm	service binding

6 Framework and potential solutions

6.1 Introduction

This clause describes the framework around VNF generic OAM function(s) and lists potential solutions to realize generic OAM function(s).

6.2 Framework

6.2.1 Overview of interactions

As shown in the use cases and their analysis, the VNF generic OAM functions will provide functionality in a unified manner, which was typically provided/required individually by a majority of VNFs, thereby harmonising those functionalities, easing the management of the different types of VNFs from an Operator's point of view, and simplifying the design of the individual VNFs.

Figure 6.2.1-1 shows the interactions around a VNF generic OAM function identified in clause 5.6. The OSS/BSS can communicate with the VNF generic OAM function to e.g. support distribution of configuration to VNF/VNFCs (see use case in clause 4.3.10). The VNF can also communicate with the VNF generic OAM function to e.g. provide logs related to the VNF which once processed can be consumed by NFV-MANO/VNFM (See use case in clause 4.3.1).

The generic OAM function also supports certain functionality to support the provisioning, connectivity, and monitoring (e.g. FM, PM) of VNFs.

The architectural splitting of functions is made on the logical level, without making any assumption about its implementation. For instance, Element Management (EM) is shown in Figure 6.2.1-1 as a functional block that comprises element management type of functionality.

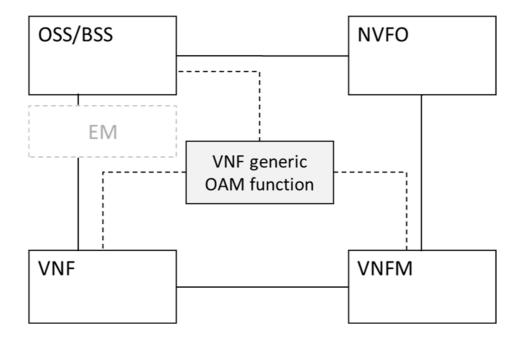


Figure 6.2.1-1: Interactions of the generic OAM function in the context of NFV-MANO

6.2.2 Types of functions of generic OAM

As described in clauses 4.3.1 to 4.3.10, VNF generic OAM function can be one out of several types.

Name of functions	Roles
Log aggregator function	Function which collects and stores the logs from the VNF/VNFC/NFVI/NFV-MANO.
Log analyser function	Function which analyses any type of log entries and can be configured to send notifications based on e.g. statistical processing or threshold crossing.
Traffic enforcer function	Function which blocks and reroutes the traffic of VNFC instances.
VNF metrics aggregator function	Function which collects the VNF-specific metrics.
VNF metrics analyser function	Function which analyses any type of VNF-specific metrics and can be configured to send notifications based on e.g. statistical processing, abnormal behavior detection or threshold crossing.
Time function	Function which ensures the time synchronicity of multiple VNFs and their VNFCs with the master time server in the Operator's network.
Notification manager function	Function which handles notifications, such as alerts, sent by other VNF generic OAM functions.
Network configuration manager function	Function which handles the configuration of the external connectivity of VNFs/VNFCs.
Name of functions	Roles
Upgrade VNF function	Function which handles the software upgrade of VNF/VNFC instances to run with new software version.
VNF configuration manager function	Function which handles changes to the configuration of a VNF/VNFC.

6.3 Solution A: Introducing generic OAM as a new functional block

6.3.1 Introduction

VNF generic OAM functions have roles related to Performance management, Fault management, Configuration management, Software modification management, and Notification management. In NFV environment, VNF generic OAM functions may be recognized as one Functional Block (FB) which performs operation and maintenance.

6.3.2 Internal interactions of each function in generic OAM FB

Generic OAM works as functional block to operate and maintain VNFs in NFV environment. In order to do so, the functions interact with each other as illustrated in Figure 6.3.2-1.

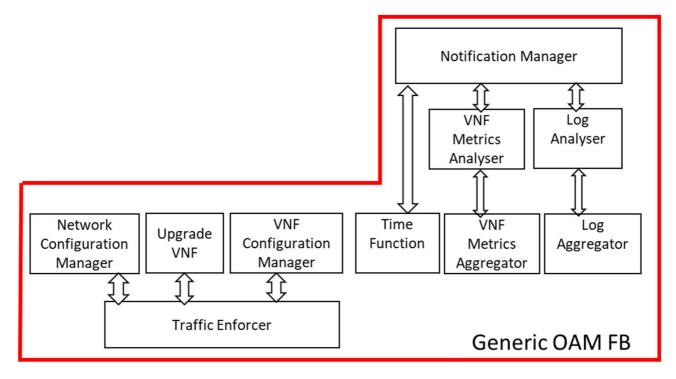


Figure 6.3.2-1: Internal interactions of functions in Generic OAM FB

6.3.3 Interaction of Generic OAM FB and other functions/functional blocks

This solution assumes that Operators send requests to Generic OAM FB via OSS/BSS and NFV-MANO. Generic OAM FB interacts with VNF/VNFC instance and CISM to complete operation and maintenance.

NOTE: In this solution, and in Figure 6.3.3-1, the CISM function is assumed to be part of NFV-MANO.

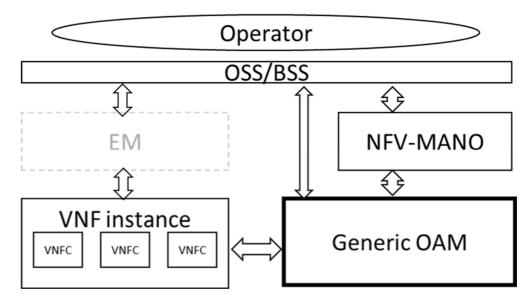


Figure 6.3.3-1: Interaction of Generic OAM FB and other functions/functional blocks

6.4 Solution B: Extending existing functional blocks for Generic OAM functionality

6.4.1 Introduction

VNF generic OAM functions have roles related to Performance management, Fault management, Configuration management, Software modification management, and Notification management. In NFV environment, VNF generic OAM functions can be spread to existing function as extensions of those functional blocks. There are two possible ways to split those functionalities. Clause 6.4.2 describes the first solution where both VNF-specific metrics aggregator/analyser are implemented in the Element Management (EM) for handling application or service specified metrics. Clause 6.4.3 describes the second solution where both the above VNF generic OAM functions are implemented in NFV-MANO for handling metrics consumed by the VNF instances.

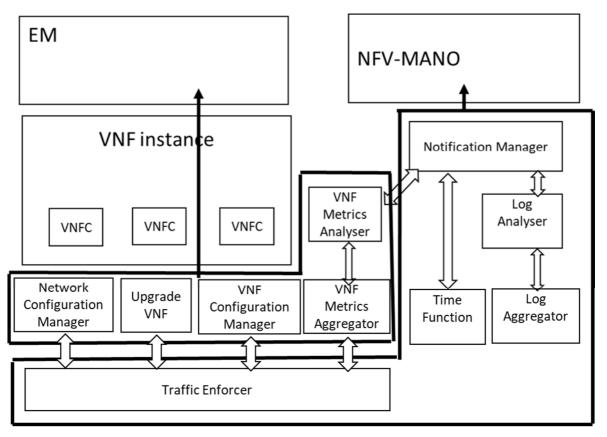
6.4.2 Solution B1: Splitting of functionalities into existing functional blocks

Each functionality could be split as depicted in the Figure 6.4.2-1:

EM: Network configuration manager function, Upgrade VNF function, VNF configuration manager function and VNF metrics aggregator/analyser functions can be defined as extended functionality of EM. The reason for introducing them to the EM is when considering the operation of these functionalities using existing interfaces, e.g. VNF lifecycle management and LCM coordination interface as defined in ETSI NFV-IFA 008 [i.5]. Also, it is assumed in this solution B1 that VNF-specific metric related functions are processing application or service specified metrics such as, number of processing calls or routing related metrics and therefore are sorted to EM side.

NOTE: In this solution, the realization of a "generic EM" is not implied. It only highlights what "VNF generic OAM functions" can be reused and be mapped to functionalities that are typically, in legacy environment, mapped to EM responsibilities.

NFV-MANO: Log aggregator/analyser functions, Notification manager function, Time function and Traffic enforcer function can be defined as extended functionality of NFV-MANO. The reason for splitting them to NFV-MANO is that Time function, Log aggregator function interact with NFVI layer and the Traffic enforcer function needs to be aware of the state of the NFVI resources which is not known to EM.

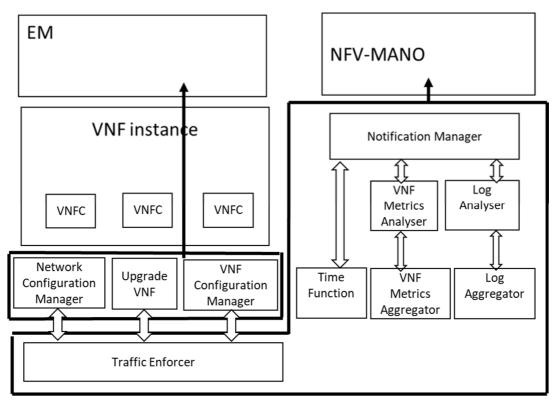


47

Figure 6.4.2-1: Splitting of functionalities into existing functional blocks

6.4.3 Solution B2: Splitting of functionalities into existing functional block

Each functionality could be split as depicted in the Figure 6.4.3-1. The only difference with Figure 6.4.2-1 is how to implement the VNF-specific metric related functions. It is assumed in this solution B2 that these functions are processing metrics consumed by VNF instances such as packets sent and therefore are sorted to NFV-MANO.



48

Figure 6.4.3-1: Splitting of functionalities into existing functional blocks

6.5 Solution C: Generic OAM functions as VNF

Generic OAM functions share use cases and characteristics with "VNF common services" as described in clause 5.1 (use cases) and clause 4.2 (characteristics) of ETSI GR NFV-IFA 029 [i.2]. The comparison is listed in Table 5.7-1, including the common design option to be modelled as VNF.

ETSI GR NFV-IFA 029 [i.2] further describes in its clause 7.1.1.2 "PaaS services as VNFs" the modelling and management of PaaS services which are hosted by VNFs. The described case when the PaaS services are visible at the NS design level can be applied to generic OAM functions. The same solutions as described in clause 7.1.1.2 of ETSI GR NFV-IFA 029 [i.2] for PaaS services hosted by VNFs apply for the solution of generic OAM functions as VNF.

6.6 Analysis

6.6.1 Introduction

The previous clauses of clause 6 provide options for potential solutions on how the generic OAM functions can be realized within the NFV system. The analysis of these options provides descriptions of their advantages and disadvantages in the following clauses.

The analysis considers the cases where all generic OAM functions are realized according to the same solution. However, it is worth noting that neither solution A, nor solution B cover the aspects to support the use case of "LCM of generic OAM functions" (clause 4.2). The reason is because no further solutions are analysed on how to perform LCM for generic OAM functions that go beyond or are an alternative of reusing LCM functionality provided by NFV-MANO. Besides, the mapping to the EMs as proposed for solutions B1 & B2 may not be feasible for all EM deployment options described in ETSI GS NFV-IFA 009 [i.8]. Hybrid cases where some generic OAM functions are realized according to one solution and other generic OAM functions are realized according to a different solution are therefore for further study.

6.6.2 Solution A: Introducing generic OAM as a new functional block

Advantages:

- No need to specify internal interactions among individual generic functions. Existing and best available solutions can be leveraged and their functionality can be mapped to the functional scope of this new functional block to ease potential implementations.
- Clear separation of concerns, the responsibility between this new functional block and existing MANO functional blocks and functions can be further specified during the normative work.

Disadvantages:

- The new functional block is expected to be also managed by the network operator.
- LCM of generic OAM function needs to be implemented separately.
- Additional interface requirements and information elements (e.g. specific to the generic OAM functions entities) are expected to be specified in ETSI GS NFV-IFA 031 [i.6].

6.6.3 Solution B: Extending existing functional blocks for Generic OAM functionality

Advantages:

• No new functional block is expected to be managed by the network operator.

Disadvantages:

- No separation of concerns between the generic OAM functions and existing NFV-MANO functional blocks.
- Additional interface requirements and information elements (e.g. specific to the generic OAM functions entities which are not realized in the same NFV-MANO functional block) are expected to be specified.
- For extending the functional scope of existing NFV-MANO functional blocks further specification in ETSI GS NFV-IFA 010 [i.7] is expected.

6.6.4 Solution C: Generic OAM functions as VNF

Advantages:

- The generic OAM functions can be managed by the network operator using existing mechanisms of NFV-MANO for the lifecycle management of these functions.
- Clear separation of concerns between the generic OAM functions and existing NFV-MANO functional blocks.
- No need to specify internal interactions among individual generic functions. Existing and best available solutions can be leveraged.

Disadvantages:

• Additional interface requirements and information elements (e.g. specific to the generic OAM functions entities) for the interaction between the VNF and NFV-MANO are expected to be specified.

7 Recommendations

7.1 Overview

Clause 7 is providing recommendations related to the VNF generic OAM functions. Clause 7.2 is collecting recommendations related to the suggested types of VNF generic OAM functions based on the use cases analysed.

Clause 7.2 also provides a set of recommendations related to the expected characteristics and functionality of the VNF generic OAM functions.

7.2 Recommendations towards VNF generic OAM functions

Clause 5.3 identified and categorized different types of VNF generic OAM functions based on the set of use cases described in clause 4 of the present document. Table 7.2-1 provides recommendations related to these identified types of VNF generic OAM functions.

Table 7.2-1: Recommendations related to types of VNF generic OAM functions
and their expected functionality

Identifier	Recommendation description
GenericOamType.001	 It is recommended to specify functional requirements for a VNF generic OAM function of type "VNF metrics aggregator" to support to: Collect different types of metrics from a set of VNF instances determined by a filter (see note 2). Pre-process the metrics, e.g. harmonize the format of the metrics. Aggregate the metrics in a configurable manner, e.g. aggregate all metrics related to performance, aggregate metrics from different instances belonging to the same VNF, aggregate metrics of VNF instances managed by the same VNFM, etc. Store historical metric records, e.g. for abnormal behaviour detection or root cause analysis. Expose the metrics (selected by a filter) to authorized consumers.
GenericOamType.002	 It is recommended to specify functional requirements for a VNF generic OAM function of type "VNF metrics analyser" to support to: Analyse and process different types of metrics based on a set of analysis functions, e.g. abnormal behaviour detection, threshold crossing, statistical processing, etc. Provide easy configuration of the analytics/processing to be applied, e.g. set thresholds, define the composition of the analytic function from a set of basic analytic functions. Send notifications based on findings from the analysis of the metrics. Expose the analytic results to authorized consumers.
GenericOamType.003	 It is recommended to specify functional requirements for a VNF generic OAM function of type "Log aggregator" to support to: Collect different types of logs from a set of VNF instances determined by a filter (see note 2). Pre-process the logs, e.g. to harmonize the format of the logs. Aggregate the logs in a configurable manner, e.g. aggregate all logs with a certain log level, aggregate logs from different instances belonging to the same VNF, aggregate logs of VNF instances managed by the same VNFM, etc. Store historical log records, e.g. for later root-cause analysis. Expose logs (selected by a filter) to authorized consumers.
GenericOamType.004	 It is recommended to specify functional requirements for a VNF generic OAM function of type "Log analyser" to support to: Analyse and process different types of logs based on a set of analysis functions, e.g. abnormal behaviour detection, threshold crossing, statistical processing, etc. Provide easy configuration of the analytics/processing to be applied, e.g. set threshold, define the composition of the analytic function from a set of basic analytic functions. Send notifications based on findings from the analysis of the logs. Expose the analytic results to authorized consumers.

Identifier	Recommendation description
GenericOamType.005	 It is recommended to specify functional requirements for a VNF generic OAM function of type "Time function" to support to: Ensure that the system time of all VNFs and their components is synchronized, i.e. the time skew is within a certain boundary. Configure the time protocol(s) used in the system, e.g. configure the time source for all VNFs and their components. Provide notifications and alerts, e.g. to support administrative actions and troubleshooting. Set the correct time in the VNF components or host system. Record and provide logs to other functions, e.g. log aggregator function.
GenericOamType.006	 It is recommended to specify functional requirements for a VNF generic OAM function of type "Traffic enforcer" to support to: Perform appropriate actions based on the request received in order to achieve partial or full traffic isolation (both block or unblock traffic) and rerouting of traffic of one or more VNFC instances. See note 1.
GenericOamType.007	 It is recommended to specify functional requirements for a VNF generic OAM function of type "VNF configuration manager" to support to: Set configuration information (e.g. MANO-related configurations, certain application-related thresholds) to one or more VNF/VNFC instances. Query configuration information from VNF/VNFC instances, e.g. current value of a parameter.
GenericOamType.008	It is recommended to specify functional requirements for a VNF generic OAM function of type "Network configuration manager" to support to: • Set network configuration information related to one or more VNF/VNFC instances. See note 1.
GenericOamType.009	 It is recommended to specify functional requirements for a VNF generic OAM function of type "Notification manager" to: Handle (e.g. group, deduplicate, routes) notifications sent by other generic OAM functions and route them to authorized consumers. See note 1.
GenericOamType.010	 It is recommended to specify functional requirements for a VNF generic OAM function of type "Upgrade VNF" to support to: Provide new service by updating to a new software version and adding network connectivity to new type of VNF instance, i.e. support to update software of VNF/VNFC, import new service name, import new certificate for other VNF in load balancer, setting configuration of CP in load balancer, etc. Add an additional virtual resource to a VNFC instance after VNF upgrading, i.e. support adding CPU or memory, or adding or extending volume to use by extending the storage size, etc. Coordinate updating VNFs to run with new software, i.e. reference to software images (VM or OS container images), database schema change, application configuration files, etc.
possible that a generic OAM aggregator" a	dular structure recommended for the VNF generic OAM functions (see Table 7.2-2), it is an implementation of a VNF generic OAM function aggregates multiple basic types of VNF functions, e.g. a "VNF metrics function" could support functionalities of a "VNF metrics and "VNF metrics analyser".
host, zone, VN type, severity NOTE 3: Even though t	commended to support to filter the VNF/VNFC instances by type of the VNF/VNFC, vendor, NF instance identifier, etc. The filter is further recommended to be able to filter by metric/log level, etc. he function is named "Upgrade VNF", the function does not only support the upgrade, but also lures of a VNF, and in general on any kind of software modification involved.

Table 7.2-2 provides recommendations related to characteristics of VNF generic OAM functions based on the analysis performed in clause 5.6.

Table 7.2-2: Recommendations related to characteristics of VNF generic OAM functions

Identifier	Recommendation description
GenericOamFunction.001	It is recommended to specify a functional requirement for a VNF generic OAM function to expose interfaces and operations used to call the functionality of the VNF generic OAM function, to configure the VNF generic OAM function, to query information and supported functionality and capabilities, to allow to subscribe to notifications provided by the VNF generic OAM function, and to expose metrics, logs and other information related to the VNF generic OAM function, including its lifecycle.
GenericOamFunction.002	It is recommended to specify a functional requirement for a VNF generic OAM function to support being consumed by any authorized VNF, authorized NFV-MANO functional entity, OSS/BSS, or other authorized generic OAM function.
GenericOamFunction.003	It is recommended to specify a functional requirement for a VNF generic OAM function to support being consumed/shared "northbound" by one or multiple services/entities at a time.
GenericOamFunction.004	It is recommended to specify a functional requirement for a VNF generic OAM function to support requesting specific operations to NFV-MANO, VNF/VNFC instances, NFVI/hosts, and other VNF generic OAM functions as required to provide the expected functionality of the VNF generic OAM function.
GenericOamFunction.005	It is recommended to specify a functional requirement for a VNF generic OAM function to support handling "southbound" multiple entities/instances at a time.
GenericOamFunction.006	It is recommended to specify a functional requirement for a VNF generic OAM function to have a lifecycle independent of any consumer.
GenericOamFunction.007	It is recommended to specify a requirement for a VNF generic OAM function to be capable of being terminated in a graceful manner.
GenericOamFunction.008	It is recommended to specify a requirement for a VNF generic OAM function to be able to scale (see note).
NOTE: By being scalable its service.	e, the VNF generic OAM function can compensate for the increasing/decreasing demand of

8 Conclusion

The present document presents use cases related to the functionality that would benefit from the use of VNF generic OAM functions. Based on the analysis of these use cases, recommendations have been proposed focusing on the suggested types and expected characteristics and functionality of the VNF generic OAM functions and focusing on the identification of potential requirements for NFV-MANO.

The present document also provides high level design of three potential solutions to provision VNF generic OAM functions. Solutions A and C have similar benefits in terms of being independent functional parts and are recommended to be considered for normative work. Solution C does not introduce differences at the functional level compared to Solution A and can be seen as a way to deploy VNF generic OAM functions. Solution C is the only solution documented in the present document that covers the aspects to support the use cases related to LCM of VNF generic OAM functions (clause 4.2). The primary benefit of Solution B is that no new functional block is expected to be managed by the network operator but is not recommended to be further considered during the normative work as it does not provide a good separation of concerns between VNF generic OAM functions and existing functional blocks and imply additional standardization efforts to specify or profile interfaces in between some of the VNF generic OAM functions.

Annex A: Change History

Date	Version	Information about changes
October 2019	0.0.1	Initial draft. Implemented contributions NFVEVE(19)000085r1, NFVEVE(19)000086r1
December 2019	0.0.2	Implemented contributions NFVEVE(19)000088r3, NFVEVE(19)000097r3
March 2020	0.0.3	 Implemented contributions NFVEVE(20)000016r1, NFVEVE(20)000017r2, NFVEVE(20)000019r2, NFVEVE(20)000020r1, NFVEVE(20)000029r1 Ensure consistent use of "Log aggregator" -> s/Logging/Log aggregator
March 2020	0.0.4	 Implemented contributions NFVEVE(20)000032r2, NFVEVE(20)000044r1, NFVEVE(20)000045r1, NFVEVE(20)000047, NFVEVE(20)000052
May 2020	0.0.5	 Implemented contributions NFVEVE(20)000051r1, 60r1 and 71 Switched trigger and actors clauses as agreed during EVE#130 meeting
May 2020	0.0.6	 Implemented contributions NFVEVE(20)000085r3, 84, 73r1 and 72r1 Fixed headings (level 4 added)
June 2020	0.0.7	Implemented contributions NFVEVE(20)000090, 94, 95r1, 96, 98 and 100
July 2020	0.0.8	Implemented contributions NFVEVE(20)000097r1, 105, 108r1, 109r1, 112r2, 116
October 2020	0.0.9	Implemented contributions NFVEVE(20)000107r1, 118r2, 120, 121, 137
November 2020	0.0.10	Implemented contributions NFVEVE(20)000144, 145r1, 146r1
December 2020	0.1.0	Implemented contributions NFVEVE(20)000156, 162r1, 164, 175r2
April 2021	0.1.1	Implemented contributions NFVEVE(20)184, NFVEVE(21)16r2, 17r2, 18, 21, 25r1, 26r1
August 2021	0.1.2	Implemented contributions NFVEVE(21)42r2, 43, 53r1, 54r3, 69r1
September 2021	0.2.0	Final draft for approval. Implemented contributions NFVEVE(21)83, 86

History

Document history				
V4.1.1	October 2021	Publication		

54