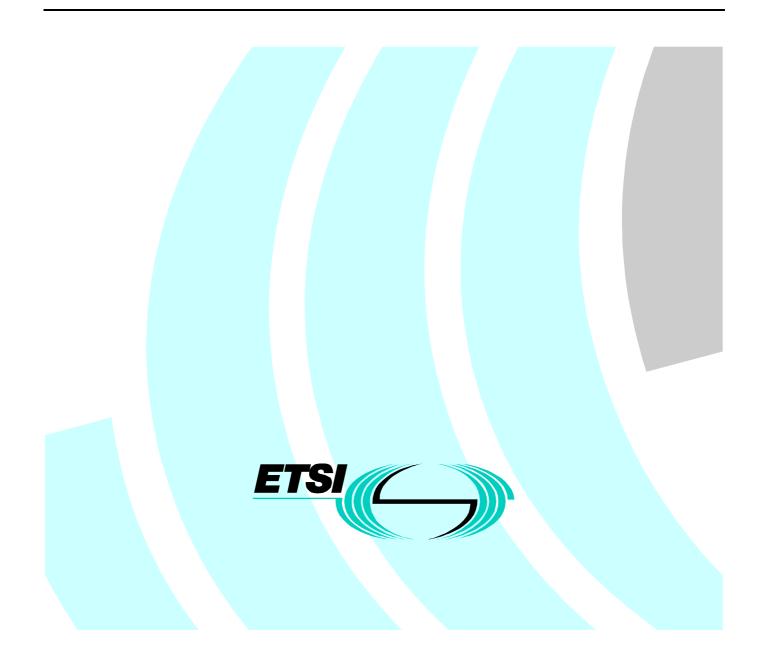
# EN 300 210-3 V1.2.4 (1998-06)

European Standard (Telecommunications series)

Integrated Services Digital Network (ISDN); Freephone (FPH) supplementary service; Digital Subscriber Signalling System No. one (DSS1) protocol; Part 3: Test Suite Structure and Test Purposes (TSS&TP) specification for the user



Reference

2

REN/SPS-05145-P-3 (1y0r0iqo.PDF)

Keywords

ISDN, DSS1, supplementary service, FPH, testing, TSS&TP, user

### ETSI

Postal address

F-06921 Sophia Antipolis Cedex - FRANCE

Office address

650 Route des Lucioles - Sophia Antipolis Valbonne - FRANCE Tel.: +33 4 92 94 42 00 Fax: +33 4 93 65 47 16 Siret N° 348 623 562 00017 - NAF 742 C Association à but non lucratif enregistrée à la Sous-Préfecture de Grasse (06) N° 7803/88

Internet

secretariat@etsi.fr http://www.etsi.fr http://www.etsi.org

**Copyright Notification** 

No part may be reproduced except as authorized by written permission. The copyright and the foregoing restriction extend to reproduction in all media.

> © European Telecommunications Standards Institute 1998. All rights reserved.

## Contents

Intelle	Intellectual Property Rights				
Foreword					
1	Scope5	5			
2	Normative references	5			
3 3.1 3.2	Definitions	5			
4	Abbreviations	7			
5	Test Suite Structure (TSS)	7			
6 6.1 6.1.1 6.1.2 6.1.3 6.1.4 6.2 6.2.1 6.2.1.1 6.2.2 6.2.2.1	User (T)	733377777			
7	Compliance	l			
8	Requirements for a comprehensive testing service11	Į			
Anne	x A (informative): Changes with respect to the previous ETS 300 210-312	2			
Histor	ry13	History			

## Intellectual Property Rights

IPRs essential or potentially essential to the present document may have been declared to ETSI. The information pertaining to these essential IPRs, if any, is publicly available for **ETSI members and non-members**, and can be found in SR 000 314: "Intellectual Property Rights (IPRs); Essential, or potentially Essential, IPRs notified to ETSI in respect of ETSI standards", which is available **free of charge** from the ETSI Secretariat. Latest updates are available on the ETSI Web server (http://www.etsi.fr/ipr or http://www.etsi.org/ipr).

Pursuant to the ETSI IPR Policy, no investigation, including IPR searches, has been carried out by ETSI. No guarantee can be given as to the existence of other IPRs not referenced in SR 000 314 (or the updates on the ETSI Web server) which are, or may be, or may become, essential to the present document.

## Foreword

This European Standard (Telecommunications series) has been produced by ETSI Technical Committee Signalling Protocols and Switching (SPS).

The present document is part 3 of a multi-part standard covering the Digital Subscriber Signalling System No. one (DSS1) protocol specification for the Integrated Services Digital Network (ISDN) Freephone (FPH) supplementary service, as described below:

- Part 1: "Protocol specification";
- Part 2: "Protocol Implementation Conformance Statement (PICS) proforma specification";
- Part 3: "Test Suite Structure and Test Purposes (TSS&TP) specification for the user";
- Part 4: "Abstract Test Suite (ATS) and partial Protocol Implementation eXtra Information for Testing (PIXIT) proforma specification for the user";
- Part 5: "Test Suite Structure and Test Purposes (TSS&TP) specification for the network";
- Part 6: "Abstract Test Suite (ATS) and partial Protocol Implementation eXtra Information for Testing (PIXIT) proforma specification for the network".

The present version updates the references to the basic call specifications.

National transposition dates					
Date of adoption of this EN:	19 June 1998				
Date of latest announcement of this EN (doa):	30 September 1998				
Date of latest publication of new National Standard or endorsement of this EN (dop/e):	31 March 1999				
Date of withdrawal of any conflicting National Standard (dow):	31 March 1999				

## 1 Scope

This third part of EN 300 210 specifies the Test Suite Structure and Test Purposes (TSS&TP) for the User side of the T reference point or coincident S and T reference point (as defined in ITU-T Recommendation I.411 [7]) of implementations conforming to the stage three standard for the Freephone (FPH) supplementary service for the pan-European Integrated Services Digital Network (ISDN) by means of the Digital Subscriber Signalling System No. one (DSS1) protocol, EN 300 210-1 [1].

A further part of the present document specifies the Abstract Test Suite (ATS) and partial Protocol Implementation eXtra Information for Testing (PIXIT) proforma based on the present document. Other parts specify the TSS&TP and the ATS and partial PIXIT proforma for the Network side of the T reference point or coincident S and T reference point of implementations conforming to EN 300 210-1 [1].

## 2 Normative references

References may be made to:

- a) specific versions of publications (identified by date of publication, edition number, version number, etc.), in which case, subsequent revisions to the referenced document do not apply; or
- b) all versions up to and including the identified version (identified by "up to and including" before the version identity); or
- c) all versions subsequent to and including the identified version (identified by "onwards" following the version identity); or
- d) publications without mention of a specific version, in which case the latest version applies.

A non-specific reference to an ETS shall also be taken to refer to later versions published as an EN with the same number.

[1]	EN 300 210-1 (V1.2): "Integrated Services Digital Network (ISDN); Freephone (FPH) supplementary service; Digital Subscriber Signalling System No. one (DSS1) protocol; Part 1: Protocol specification".
[2]	300 210-2 (V1.2): "Integrated Services Digital Network (ISDN); Freephone (FPH) supplementary service; Digital Subscriber Signalling System No. one (DSS1) protocol; Part 2: Protocol Implementation Conformance Statement (PICS) proforma specification".
[3]	ISO/IEC 9646-1: "Information technology - OSI Conformance Testing Methodology and Framework; Part 1: General Concepts".
[4]	ISO/IEC 9646-2: "Information technology - OSI Conformance Testing Methodology and Framework; Part 2: Abstract Test Suite specification".
[5]	ISO/IEC 9646-3: "Information technology - OSI Conformance Testing Methodology and Framework; Part 3: The Tree and Tabular Combined Notation".
[6]	EN 300 196-1: "Integrated Services Digital Network (ISDN); Generic functional protocol for the support of supplementary services; Digital Subscriber Signalling System No. one (DSS1) protocol; Part 1: Protocol specification".
[7]	ITU-T Recommendation I.411 (1993): "ISDN user-network interfaces - Reference configurations".
[8]	EN 300 403-1: "Integrated Services Digital Network (ISDN); Digital Subscriber Signalling System No. one (DSS1) protocol; Signalling network layer for circuit-mode basic call control; Part 1: Protocol specification [ITU-T Recommendation Q.931 (1993), modified]".
[9]	ITU-T Recommendation I.112: "Vocabulary and terms for ISDNs".
[10]	CCITT Recommendation E.164: "Numbering plan for the ISDN era".

[11] ITU-T Recommendation I.210: "Principles of the telecommunication services supported by an ISDN and the means to describe them".

6

### 3 Definitions

For the purposes of the present document, the following definitions apply:

### 3.1 Definitions related to conformance testing

abstract test case: Refer to ISO/IEC 9646-1 [3].

Abstract Test Suite (ATS): Refer to ISO/IEC 9646-1 [3].

**active test:** A test case where the IUT is required to send a particular message, but not in reaction to a received message. This would usually involve the use of PIXIT information to see how this message can be generated and quite often is specified in an ATS using an implicit send event.

Implementation Under Test (IUT): Refer to ISO/IEC 9646-1 [3].

implicit send event: Refer to ISO/IEC 9646-3 [5].

lower tester: Refer to ISO/IEC 9646-1 [3].

**passive test:** A test case where the IUT is required to respond to a protocol event (e.g. received message) with another protocol event (e.g. send message) which normally does not require any special operator intervention as associated with the implicit send event.

point of control and observation: Refer to ISO/IEC 9646-1 [3].

Protocol Implementation Conformance Statement (PICS): Refer to ISO/IEC 9646-1 [3].

PICS proforma: Refer to ISO/IEC 9646-1 [3].

Protocol Implementation eXtra Information for Testing (PIXIT): Refer to ISO/IEC 9646-1 [3].

PIXIT proforma: Refer to ISO/IEC 9646-1 [3].

system under test: Refer to ISO/IEC 9646-1 [3].

Test Purpose (TP): Refer to ISO/IEC 9646-1 [3].

### 3.2 Definitions related to EN 300 210-1

call held auxiliary state: See EN 300 196-1 [6], subclause 7.1.2.

call reference: See EN 300 403-1 [8], subclause 4.3.

component: See EN 300 196-1 [6], subclause 11.2.2.1.

idle auxiliary state: See EN 300 196-1 [6], subclause 7.1.2.

Integrated Services Digital Network (ISDN): See ITU-T Recommendation I.112 [9], definition 308.

ISDN number: A number conforming to the numbering and structure specified in CCITT Recommendation E.164 [10].

invoke component: See EN 300 196-1 [6], subclause 11.2.2.1.

return error component: See EN 300 196-1 [6], subclause 11.2.2.1.

return result component: See EN 300 196-1 [6], subclause 11.2.2.1.

served user: The served user is the user who invokes the FPH supplementary service.

service; telecommunication service: See ITU-T Recommendation I.112 [9], definition 201.

supplementary service: See ITU-T Recommendation I.210 [11], subclause 2.4.

**user:** The DSS1 protocol entity at the User side of the user-network interface where a T reference point or coincident S and T reference point applies.

7

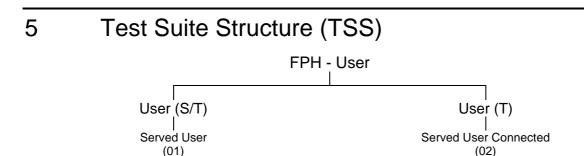
**user** (S/T): The DSS1 protocol entity at the User side of the user-network interface where a coincident S and T reference point applies.

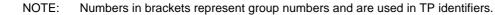
**user (T):** The DSS1 protocol entity at the User side of the user-network interface where a T reference point applies (User is a Private ISDN).

### 4 Abbreviations

For the purposes of the present document, the following abbreviations apply:

(Held)	Call Held Auxiliary state
(Idle)	Idle Auxiliary state
ATM	Abstract Test Method
ATS	Abstract Test Suite
CR	Call Reference
FPH	Freephone
ISDN	Integrated Services Digital Network
IUT	Implementation Under Test
PICS	Protocol Implementation Conformance Statement
PIXIT	Protocol Implementation eXtra Information for Testing
TP	Test Purpose
TSS	Test Suite Structure
U00	Null call state
U19	Release Request call state
U31	Bearer Independent Transport call state





### Figure 1: Test suite structure

## 6 Test Purposes (TP)

### 6.1 Introduction

For each test requirement a TP is defined.

### 6.1.1 TP naming convention

TPs are numbered, starting at 001, within each group. Groups are organized according to the TSS. Additional references are added to identify the actual test suite and whether it applies to the network or the user (see table 1).

Identifier:	Identifier: <ss>_<iut><group>_<nnn></nnn></group></iut></ss>							
<ss></ss>	=	supplementary service	supplementary service: e.g. "FPH"					
<iut></iut>	=	type of IUT:	U N	User Network				
<grou< th=""><td>0&gt; =</td><td>group</td><td colspan="3">2 digit field representing group reference according to TSS</td></grou<>	0> =	group	2 digit field representing group reference according to TSS					
<nnn></nnn>	· =	sequential number	(001-999)					

### 6.1.2 Source of TP definition

The TPs are based on EN 300 210-1 [1].

### 6.1.3 TP structure

Each TP has been written in a manner which is consistent with all other TPs. The intention of this is to make the TPs more readable and checkable. A particular structure has been used and this is illustrated in table 2. This table should be read in conjunction with any TP, i.e. use a TP as an example to fully understand the table.

TP part	Text	Example
Header	<identifier> tab</identifier>	see table 1
	<paragraph base="" ets="" in="" number=""> tab</paragraph>	subclause 0.0.0
	<type of="" test=""> tab</type>	valid, invalid, inopportune
	<condition> CR.</condition>	mandatory, optional, conditional
Stimulus	Ensure that the IUT in the	
	<basic call="" state=""></basic>	U10 etc.
	<pre>/ <supplementary service="" state=""></supplementary></pre>	/FPH Idle,
	<trigger> see below for message structure</trigger>	receiving a XXXX message
	or <goal></goal>	to request a
Reaction	<action></action>	sends, saves, does, etc.
	<conditions></conditions>	using en bloc sending,
	if the action is sending	
	see below for message structure	
	<next action="">, etc.</next>	
	and remains in the same state	
	or and enters state <state></state>	
Message	<message type=""></message>	SETUP, FACILITY, CONNECT,
structure	message containing a	
	a) <info element=""></info>	Bearer capability, Facility,
	information element with	
	b) a <field name=""></field>	
	encoded as <i>or</i> including	
	<coding field="" of="" the=""> and back to a or b,</coding>	
NOTE: T	ext in italics will not appear in TPs and text between <	is filled in for each TP and may differ from one
	P to the next.	·

Table	2:	Structure	of	а	sinale	ΤР
I UDIC	<u> </u>	onaotaro	<b>U</b> .	ч.	Single	

#### 6.1.4 Test strategy

As the base standard EN 300 210-1 [1] contains no explicit requirements for testing, the TPs were generated as a result of an analysis of the base standard and the PICS specification EN 300 210-2 [2]. The criteria applied include the following:

- only the requirements from the point of view of the T or coincident S and T reference point are considered;
- whether or not a test case can be built from the TP is not considered.

#### 6.2 User TPs for FPH

#### 6.2.1 User (S/T)

Selection: IUT supports coincident S and T reference point procedures.

#### 6.2.1.1 Served user

FPH U01 001 subclause 9.2.2.1 valid mandatory Ensure that the IUT in state U00 on receipt of a valid SETUP message containing a facility information element with a CallFPH invoke component including the CalledFreephoneNr parameter indicating the (valid) freephone service access code and freephone number,

accepts the component and responds with a SETUP ACKNOWLEDGE, CALL PROCEEDING, ALERTING or CONNECT message.

FPH U01 002 subclause 9.2.2.1 valid mandatory Ensure that the IUT in state U00 on receipt of a valid SETUP message containing a facility information element with a CallFPH invoke component NOT including the CalledFreephoneNr parameter,

accepts the component and responds with a SETUP ACKNOWLEDGE, CALL PROCEEDING, ALERTING or CONNECT message.

#### 6.2.2 User (T)

#### 6.2.2.1 Served user connected

#### FPH U02 001 subclause 10.2.1 valid mandatory Ensure that the IUT in state U00 on receipt of a REGISTER message containing a facility information element with a valid Monitor-T-FPH invoke component including a queueIdentity parameter, enters state U31 and sends a FACILITY message containing a facility information element with a

Monitor-T-FPH return result component.

#### FPH U02 002 subclause 10.2.1 valid mandatory Ensure that the IUT in state U00 on receipt of a REGISTER message containing a facility information element with a

valid Monitor-T-FPH invoke component NOT including a queueIdentity parameter, enters state U31 and sends a FACILITY message containing a facility information element with a

Monitor-T-FPH return result component.

#### FPH U02 003 subclause 10.2.1

Ensure that the IUT in state U31, in order to cancel a previously successful requested monitoring, sends a RELEASE message and enters the Release Request state U19.

#### FPH\_U02\_004 subclause 10.2.1

Ensure that the IUT in state U31, on receipt of a RELEASE message cancelling a previously successfully requested monitoring,

terminates the previously requested monitoring, sends a RELEASE COMPLETE message and enters state U00.

valid

valid

mandatory

mandatory

#### FPH\_U02\_005 subclause 10.2.1 valid mandatory

Ensure that the IUT in state U31, to indicate that the destination user has become free, sends a FACILITY message containing a Free-T-FPH invoke component with a fPHReference parameter and remains in state U31.

#### FPH\_U02\_006 subclause 10.2.1 valid mandatory

Ensure that the IUT in state U00 having previously indicated that the destination user has become free, on receipt of a valid SETUP message containing a Call-T-FPH invoke component excluding a CalledFreephoneNr parameter, accepts the component and responds with a SETUP ACKNOWLEDGE, CALL PROCEEDING, ALERTING or CONNECT message.

#### FPH U02 007 subclause 10.2.1 valid mandatory

Ensure that the IUT in state U00 having previously indicated that the destination user has become free, on receipt of a valid SETUP message containing a Call-T-FPH invoke component with the previously received CalledFreephoneNr parameter,

accepts the component and responds with a CALL PROCEEDING, ALERTING or CONNECT message.

#### FPH\_U02\_008 subclause 10.2.2 inopportune mandatory Ensure that the IUT in state U00, on receipt of a REGISTER message containing a Monitor-T-FPH invoke component and the monitor operation is not allowed because the request does not relate to a basic service for which the private network can currently support the identified FPH supplementary service,

enters state U31 and sends a FACILITY message containing a Monitor-T-FPH return error component indicating "notAvailable".

#### FPH U02 009 subclause 10.2.2 inopportune mandatory Ensure that the IUT in state U00, on receipt of a REGISTER message containing a Monitor-T-FPH invoke component and the monitor operation is not allowed because the request does not relate to a basic service for which the private network supports the identified FPH supplementary service,

enters state U31 and sends a FACILITY message containing a Monitor-T-FPH return error component indicating "notImplemented".

#### FPH U02 010 subclause 10.2.2 valid mandatory Ensure that the IUT in state U31, on receipt of a FACILITY message containing a reject component in response to the

sending of a FACILITY message containing a Monitor-T-FPH return result component, sends a RELEASE message and enters the Release Request state U19.

#### subclause 10.2.2 FPH U02 011 valid mandatory Ensure that the IUT in state U31, on receipt of a FACILITY message containing a reject component in response to the

sending of a FACILITY message containing a Free-T-FPH invoke component, sends a RELEASE message and enters the Release Request state U19.

#### FPH\_U02\_012 subclause 10.2.2

valid Ensure that the IUT in state U31, on receipt of a FACILITY message containing a reject component in response to the sending of a FACILITY message containing a Monitor-T-FPH return error component indicating "notAvailable", sends a RELEASE message and enters the Release Request state U19.

#### FPH U02 013 subclause 10.2.2 valid Ensure that the IUT in state U31, on receipt of a FACILITY message containing a reject component in response to the sending of a FACILITY message containing a Monitor-T-FPH return error component indicating "notImplemented",

sends a RELEASE message and enters the Release Request state U19.

10

mandatory

mandatory

## 7 Compliance

An ATS which complies with this TSS&TP specification shall:

- a) consist of a set of test cases corresponding to the set or to a subset of the TPs specified in clause 6;
- b) use a TSS which is an appropriate subset of the whole of the TSS specified in clause 5;
- c) use the same naming conventions for the test groups and test cases;
- d) maintain the relationship specified in clause 6 between the test groups and TPs and the entries in the PICS proforma to be used for test case deselection;

11

e) comply with ISO/IEC 9646-2 [4].

In the case of a) or b) above, a subset shall be used only where a particular Abstract Test Method (ATM) makes some TPs untestable. All testable TPs from clause 6 shall be included in a compliant ATS.

## 8 Requirements for a comprehensive testing service

As a minimum the Remote test method, as specified in ISO/IEC 9646-2 [4], shall be used by any organization claiming to provide a comprehensive testing service for user equipment claiming conformance to EN 300 210-1 [1].

## Annex A (informative): Changes with respect to the previous ETS 300 210-3

The following changes have been done:

- conversion to EN layout;
- substitution of non-specific references to basic standards where the intention is to refer to the latest version.

12

## History

	Document history						
Edition 1	May 1997	Publication as ETS 300 210-3					
V1.2.3	February 1998	One-step Approval Procedure	OAP 9824:	1998-02-13 to 1998-06-12			
V1.2.4	June 1998	Publication					