
# ETSI TS 151 014 V4.2.0 (2003-09)

**Technical Specification** 

Digital cellular telecommunications system (Phase 2+); Specification of Subscriber Identity Module -Mobile Equipment (SIM - ME) Interface for SIM Application Toolkit (3GPP TS 51.014 version 4.2.0 Release 4)



Reference RTS/TSGT-0351014v420

> Keywords GSM

#### ETSI

#### 650 Route des Lucioles F-06921 Sophia Antipolis Cedex - FRANCE

Tel.: +33 4 92 94 42 00 Fax: +33 4 93 65 47 16

Siret N° 348 623 562 00017 - NAF 742 C Association à but non lucratif enregistrée à la Sous-Préfecture de Grasse (06) N° 7803/88

#### Important notice

Individual copies of the present document can be downloaded from: http://www.etsi.org

The present document may be made available in more than one electronic version or in print. In any case of existing or perceived difference in contents between such versions, the reference version is the Portable Document Format (PDF). In case of dispute, the reference shall be the printing on ETSI printers of the PDF version kept on a specific network drive within ETSI Secretariat.

Users of the present document should be aware that the document may be subject to revision or change of status. Information on the current status of this and other ETSI documents is available at http://portal.etsi.org/tb/status/status.asp

> If you find errors in the present document, send your comment to: editor@etsi.org

#### **Copyright Notification**

No part may be reproduced except as authorized by written permission. The copyright and the foregoing restriction extend to reproduction in all media.

> © European Telecommunications Standards Institute 2003. All rights reserved.

**DECT**<sup>TM</sup>, **PLUGTESTS**<sup>TM</sup> and **UMTS**<sup>TM</sup> are Trade Marks of ETSI registered for the benefit of its Members. **TIPHON**<sup>TM</sup> and the **TIPHON logo** are Trade Marks currently being registered by ETSI for the benefit of its Members. **3GPP**<sup>TM</sup> is a Trade Mark of ETSI registered for the benefit of its Members and of the 3GPP Organizational Partners.

# Intellectual Property Rights

IPRs essential or potentially essential to the present document may have been declared to ETSI. The information pertaining to these essential IPRs, if any, is publicly available for **ETSI members and non-members**, and can be found in ETSI SR 000 314: "Intellectual Property Rights (IPRs); Essential, or potentially Essential, IPRs notified to ETSI in respect of ETSI standards", which is available from the ETSI Secretariat. Latest updates are available on the ETSI Web server (http://webapp.etsi.org/IPR/home.asp).

Pursuant to the ETSI IPR Policy, no investigation, including IPR searches, has been carried out by ETSI. No guarantee can be given as to the existence of other IPRs not referenced in ETSI SR 000 314 (or the updates on the ETSI Web server) which are, or may be, or may become, essential to the present document.

# Foreword

This Technical Specification (TS) has been produced by ETSI 3rd Generation Partnership Project (3GPP).

The present document may refer to technical specifications or reports using their 3GPP identities, UMTS identities or GSM identities. These should be interpreted as being references to the corresponding ETSI deliverables.

The cross reference between GSM, UMTS, 3GPP and ETSI identities can be found under <u>http://webapp.etsi.org/key/queryform.asp</u>.

# Contents

Intelle	ctual Property Rights	2
Forew	ord	2
Forew	ord	8
1	Scope	9
2	References	9
3.1	Definitions, abbreviations and symbols Definitions	.11
3.2 3.3	Abbreviations Symbols	
	Overview of SIM Application Toolkit	
4.1 4.2	Profile Download Proactive SIM	
4.2	Data download to SIM	
4.4	Menu selection	
4.5	Call control by SIM	
4.6	MO Short Message control by SIM	
4.7	Event download	
4.8	Security	
4.9	Multiple card	
4.10	Timer Expiration	
4.11	Bearer Independent Protocol	
5	Profile download	13
5.1	Procedure	
5.2	Structure and coding of TERMINAL PROFILE.	
5.3	Definition of display parameters in Profile download	
	Proactive SIM	
6.1	Introduction	
6.2 6.3	Identification of proactive SIMs and of ME support General procedure	
0.5 6.4	Proactive SIM commands and procedures	
6.4.1	DISPLAY TEXT	
6.4.2	GET INKEY	
6.4.3	GET INVET	
6.4.4	MORE TIME	
6.4.5	PLAY TONE	
6.4.6	POLL INTERVAL	
6.4.7	REFRESH	
6.4.7.1		
6.4.8	SET UP MENU	
6.4.9	SELECT ITEM	
6.4.10	SEND SHORT MESSAGE	.19
6.4.11	SEND SS	.20
6.4.12	SEND USSD	.21
6.4.13	SET UP CALL	
6.4.14	POLLING OFF	
6.4.15	PROVIDE LOCAL INFORMATION	
6.4.16	SET UP EVENT LIST	
6.4.17	PERFORM CARD APDU	
6.4.18	POWER OFF CARD	
6.4.19	POWER ON CARD	
6.4.20	GET READER STATUS	
6.4.21	TIMER MANAGEMENT	.24

6.4.22	SET UP IDLE MODE TEXT	24
6.4.22 6.4.23	RUN AT COMMAND	
6.4.24	SEND DTMF	
6.4.25	LANGUAGE NOTIFICATION	
6.4.26	LAUNCH BROWSER	
6.4.27	OPEN CHANNEL	
6.4.27.1	OPEN CHANNEL for CSD	
6.4.27.2	OPEN CHANNEL related to GPRS	
6.4.27.3	OPEN CHANNEL related to Default (network) Bearer	
6.4.27.4	OPEN CHANNEL related to local bearer.	
6.4.28	CLOSE CHANNEL	
6.4.29	RECEIVE DATA	
6.4.30	SEND DATA	
6.4.31	GET CHANNEL STATUS	
6.4.32	SERVICE SEARCH	
6.4.33	GET SERVICE INFORMATION	
6.4.34	DECLARE SERVICE	
6.5	Common elements in proactive SIM commands	
6.5.1	Command number	
6.5.2	Device identities	
6.5.3	Alpha identifier	
6.5.4	Icon identifiers	
6.6	Structure of proactive SIM commands	
6.6.1	DISPLAY TEXT	
6.6.2	GET INKEY	
6.6.3	GET INPUT	
6.6.4	MORE TIME	
6.6.5	PLAY TONE	
6.6.6	POLL INTERVAL	
6.6.7 6.6.8	SET-UP MENU SELECT ITEM	
6.6.9	SELECT ITEM	
6.6.10	SEND SHORT MESSAGE	
6.6.11 6.6.11	SEND 33	
6.6.12	SET UP CALL	
6.6.13	REFRESH	
6.6.14	POLLING OFF	
6.6.15	PROVIDE LOCAL INFORMATION	
6.6.16	SET UP EVENT LIST	
6.6.17	PERFORM CARD APDU	
6.6.18	POWER OFF CARD	
6.6.19	POWER ON CARD	
6.6.20	GET READER STATUS	
6.6.21	TIMER MANAGEMENT	
6.6.22	SET UP IDLE MODE TEXT	29
6.6.23	RUN AT COMMAND	
6.6.24	SEND DTMF COMMAND	
6.6.25	LANGUAGE NOTIFICATION	
6.6.26	LAUNCH BROWSER	
6.6.27	OPEN CHANNEL	
6.6.27.1	OPEN CHANNEL related to a CS bearer	
6.6.27.2	OPEN CHANNEL related to GPRS	
6.6.27.3	OPEN CHANNEL related to Default (network) Bearer	
6.6.27.4	OPEN CHANNEL related to local bearer	
6.6.28	CLOSE CHANNEL	
6.6.29	RECEIVE DATA	
6.6.30	SEND DATA	
6.6.31	GET CHANNEL STATUS	
6.6.32	SERVICE SEARCH	
6.6.33 6.6.34	GET SERVICE INFORMATION DECLARE SERVICE	
6.7 6.7	Command results	
0.7		

<b>C</b> 0		22
6.8	Structure of TERMINAL RESPONSE	
6.8.1	Command details	
6.8.2	Device identities	
6.8.3	Result	
6.8.4	Duration	
6.8.5	Text string	
6.8.6	Item identifier	
6.8.7	Local information	
6.8.8	Call control requested action	
6.8.9	Result data object 2	
6.8.10	Card reader status	
6.8.11	Card ATR	
6.8.12	R-APDU	36
6.8.13		
6.8.14		
6.8.15		
6.8.16	8	
6.8.17		
6.8.18	Channel status	
6.8.19	Channel data length	
6.8.20	Bearer description	
6.8.21	Buffer size	
6.8.22		
6.8.22		
6.9	Proactive SIM session and ME display interaction	
6.10	Handling of unknown, unforeseen and erroneous messages	
6.11	Proactive commands versus possible Terminal response	
-		41
7	Data download to SIM	
7.1	SMS-PP data download	
7.1.1	Procedure	
7.1.2	Structure of ENVELOPE (SMS-PP DOWNLOAD)	
7.2	Cell Broadcast data download	
7.2.1	Procedure	
7.2.2	Structure of ENVELOPE (CELL BROADCAST DOWNLOAD)	
1.2.2		
8	Menu Selection	
8.1	Procedure	
8.2	Structure of ENVELOPE (MENU SELECTION)	
0.2	Structure of ERVELOIE (MERVO SELECTION)	
9	Call Control and MO SMS control by SIM	
9.1	Call Control by SIM	
9.1.1	Procedure for mobile originated calls	
9.1.2	Procedure for Supplementary Services and USSD	
9.1.3	Indication to be given to the user	
9.1.4	Interaction with Fixed Dialling Number	
9.1.5	Support of Barred Dialling Number (BDN) service	
9.1.6	Structure of ENVELOPE (CALL CONTROL)	
9.2	MO Short Message Control by SIM	
9.2.1	Description	
9.2.2	Structure of ENVELOPE (MO SHORT MESSAGE CONTROL)	
	Indication to be given to the user	
9.2.3	indication to be given to the user	
10	Timer Expiration	49
10	•	
11	Event download	
11.1	MT call event	
11.1	Call connected event	
11.2	Call disconnected event	
11.4	Location status event	
11.5	User activity event	
11.6	Idle screen available event	
11.7	Card reader status event	
11.8	Language selection event	

11.9	Browser Termination event	
11.10	Data available event	
11.11 11.12	Channel status event Access Technology Change Event	
11.12	Display parameters changed event	
11.13	Local Connection event	
	MPLE-TLV data objects	
12.1	Address	
12.2	Alpha identifier	
12.3	Subaddress	
12.4	Capability configuration parameters	
12.5	Cell Broadcast Page Command details	
12.6 12.7	Device identities	
12.7	Duration	
12.8	Item	
12.10	Item identifier	
12.11	Response length	
12.12	Result.	
12.12.1	Additional information for SEND SS	
12.12.2	Additional information for ME problem	
12.12.3	Additional information for network problem	54
12.12.4	Additional information for SS problem	54
12.12.5	Additional information for SMS problem	
12.12.6	Not used	
12.12.7	Additional information for USSD problem	
12.12.8	Additional information for interaction with call control or MO SM control	
12.12.9	Additional information for MultipleCard commands	
12.12.10	Additional information for Launch Browser problem	
12.12.11	Additional information for Bearer Independent Protocol	
12.13	SMS TPDU	
12.14	SS string	
12.15 12.16	Text string Tone	
12.10	USSD string	
12.17	File List	
12.10	Location Information	
12.19	IMEI	
12.21	Help Request	
12.22	Network Measurement Results.	
12.23	Default Text	
12.24	Items Next Action Indicator	57
12.25	Event list	57
12.26	Cause	57
12.27	Location status	
12.28	Transaction identifier	
12.29	BCCH channel list	
12.30	Call control requested action	
12.31	Icon Identifier	
12.32	Item Icon Identifier list	
12.33 12.34	Card reader status	
12.34	Card ATR C-APDU	
12.35	R-APDU	
12.30	Timer identifier	
12.37	Timer value	
12.39	Date-Time and Time zone	
12.40	AT Command	
12.41	AT Response	
12.42	BC Repeat indicator	
12.43	Immediate response	60

12.44			
12.45			
12.46 12.47	U		
12.47			
12.48			
12.49		erence	
12.50		Cause	
12.52			
12.52.1		for CSD	
12.52.2		for GPRS / packet service	
12.53	Channel data	-	62
12.54			
12.55			
12.56			
12.57			
12.58			
12.59		nsport level	
12.60 12.61		e	
12.61		e	
12.62			
12.64			
12.65			
12.66			
12.67		38	
12 To	-		
13 Ta 13.1		to SIM direction	
13.1		I TO ME direction	
13.2		both directions	
13.4		d Next Action Indicator	
14 Al		nand and Device identity combinations	
	• •		
	(normative):	Support of SIM Application Toolkit by Mobile Equipment	
Annex B	(informative):	Example command sequences for proactive SIM	
Annex C	C (informative):	Example of DISPLAY TEXT Proactive SIM Command	71
Annex D	(normative):	Structure of SIM Application Toolkit communications	72
Annex E	c (informative):	ME display in proactive SIM session	73
Annex F	(informative):	Help information feature processing	74
Annex G	G (informative):	Monitoring of events	75
Annex H	[ (normative):	Support of Multiple Card Operation	76
Annex I	(informative):	Multiple Card proactive command examples	
	(informative):	Bearer independent protocol proactive command examples	
	(informative):	WAP References	
	· · · ·		
	(informative):	Change history	
History			84

# Foreword

This Technical Specification has been produced by the 3<sup>rd</sup> Generation Partnership Project (3GPP).

The contents of the present document are subject to continuing work within the TSG and may change following formal TSG approval. Should the TSG modify the contents of the present document, it will be re-released by the TSG with an identifying change of release date and an increase in version number as follows:

Version x.y.z

where:

- x the first digit:
  - 1 presented to TSG for information;
  - 2 presented to TSG for approval;
  - 3 or greater indicates TSG approved document under change control.
- y the second digit is incremented for all changes of substance, i.e. technical enhancements, corrections, updates, etc.
- z the third digit is incremented when editorial only changes have been incorporated in the document.

# 1 Scope

The present document defines the interface between the Subscriber Identity Module (SIM) and the Mobile Equipment (ME), and mandatory ME procedures, specifically for "SIM Application Toolkit".

The present document refers in its majority to the ETSI TS 102 223 [37] "Card Application Toolkit", which describes the generic aspects of application toolkits within the SIM.SIM Application Toolkit is a set of commands and procedures for use during the network operation phase of GSM, in addition to those defined in TS 51.011 [20].

Specifying the interface is to ensure interoperability between a SIM and an ME independently of the respective manufacturers and operators. The concept of a split of the Mobile Station (MS) into these elements as well as the distinction between the GSM network operation phase, which is also called GSM operations, and the administrative management phase are described in TS 42.017 [3].

The present document defines:

- the commands;
- the application protocol;
- the mandatory requirements on the SIMand ME for each procedure.

Unless otherwise stated, references to GSM also apply to DCS 1800.

The present document does not specify any aspects related to the administrative management phase. Any internal technical realization of either the SIMor the ME are only specified where these reflect over the interface. This standard does not specify any of the security algorithms which may be used.

Within the context of this document, the term "terminal" used in TS 102 223 [37] refers to the Mobile Equipment (ME).

Within the context of this document, the term "UICC" used in TS 102 223 [37] refers to the SIM card.

Within the context of this document, the term "NAA" used in TS 102 223 [37] refers to the SIM application.

# 2 References

The following documents contain provisions which, through reference in this text, constitute provisions of the present document.

- References are either specific (identified by date of publication, edition number, version number, etc.) or non-specific.
- For a specific reference, subsequent revisions do not apply.
- For a non-specific reference, the latest version applies. In the case of a reference to a 3GPP document (including a GSM document), a non-specific reference implicitly refers to the latest version of that document in the same Release as the present document.
- [1] not used
- [2] 3GPP TS 01.04: "Abbreviations and acronyms".
- [3] 3GPP TS 42.017: "Subscriber Identity Modules (SIM) Functional characteristics".
- [4] 3GPP TS 22.030: "Man-Machine Interface (MMI) of the Mobile Station (MS)".
- [5] 3GPP TS 23.038: "Alphabets and language-specific information".
- [6] 3GPP TS 23.040: "Technical realization of the Short Message Service (SMS) Point-to-Point (PP)".
- [7] 3GPP TS 23.041: "Technical realization of Short Message Service Cell Broadcast (SMSCB)".
- [8] 3GPP TS 04.08: "Mobile radio interface layer 3 specification".

- [9] 3GPP TS 24.011: "Point-to-Point (PP) Short Message Service (SMS) support on mobile radio interface".
- [10] 3GPP TS 24.080: "Mobile radio interface layer 3 supplementary services specification; Formats and coding".
- [11] 3GPP TS 24.008: "Mobile radio interface Layer 3 specification; Core network protocols; Stage 3"
- [12] not used
- [13] GSM 09.91: "Digital cellular telecommunications system; Interworking aspects of the Subscriber Identity Module Mobile Equipment (SIM ME) interface between Phase 1 and Phase 2".
- [14] (void)
- [15] ITU-T Recommendation E.164: "Numbering plan for the ISDN era".
- [16] ISO/IEC 7816-3 (1997): "Identification cards Integrated circuit(s) cards with contacts, Part 3: Electronic signals and transmission protocols".
- [17] ISO/IEC 7816-6 (1995): "Identification cards Integrated circuit(s) cards with contacts, Part 6 Inter-industry data elements".
- [18] 3GPP TS 02.40: "Procedures for call progress indications".
- [19] 3GPP TS 02.07: "Mobile Stations (MS) features".
- [20] 3GPP TS 51.011: "Specification of the Subscriber Identity Module Mobile Equipment (SIM ME) interface".
- [21] 3GPP TS 11.12: "Digital cellular telecommunications system (Phase 2); Specification of the 3 Volt Subscriber Identity Module Mobile Equipment (SIM ME) interface".
- [22] 3GPP TS 43.022: "Functions related to Mobile Station (MS) in idle mode and group receive mode".
- [23] 3GPP TS 24.007: "Mobile radio interface signalling layer 3; General aspects".
- [24] 3GPP TS 23.048: "Security Mechanisms for the (U)SIM application toolkit; Stage 2".
- [25] ISO/IEC 7816-4 (1995): "Identification cards Integrated circuit(s) cards with contacts, Part 4: Inter-industry commands for interchange".
- [26] 3GPP TS 22.042: "Network identity and timezone; Service description; Stage 1"".
- [27] 3GPP TS 27.007: ""AT command set for GSM Mobile Equipment (ME)".
- [28] 3GPP TS 03.22: "Functions related to Mobile Station (MS) in idle mode and group receive mode".
- [29] ISO 639 (1988): "Code for the representation of names of languages".
- [30] 3GPP TS 23.040: "Technical realization of the Short Message Service (SMS); Point-to-Point (PP)".
- [31] 3GPP TS 22.002: "Digital cellular telecommunication system (Phase 2+); Bearer Services (BS) supported by a GSM Public Land Mobile Network (PLMN)".
- [32] IETF RFC 1738: "Uniform Resource Locators (URL)", Berners-Lee T, et al., December 1994.
- [33] IETF RFC 768 "User Datagram Protocol (UDP)".
- [34] IETF RFC 793 "Transmission Control Protocol (TCP)".
- [35] TIA/EIA-136-123 "Third Generation Wireless Digital Control Channel Layer 3, April 23, 2001".
- [36] 3GPP TS 23.003: "Numbering, addressing and identification".
- [37] ETSI TS 102 223: "Smart cards; Card Application Toolkit (CAT)".

[38] 3GPP TS 22.001: "Principles of circuit telecommunication services supported by a Public Land Mobile Network (PLMN)".

# 3 Definitions, abbreviations and symbols

### 3.1 Definitions

For the present document the definitions in TS 102 223 [37] apply.

### 3.2 Abbreviations

For the purposes of the present document, the following abbreviations apply in addition to those listed in TS 102 223 [37]:

ADN	Abbreviated Dialling Number
CB	Cell Broadcast
CBMID	Cell Broadcast Message IDentifier
DCS	Digital Cellular System
EGPRS	EDGE General Packet Radio Service
GGSN	Gateway GPRS Support Node
GPRS	General Packet Radio Service
MS	Mobile Station
SAT	SIM Application Toolkit
SIM	Subscriber Identity Module
SS	Supplementary Service
SSC	Supplementary Service Control string
USSD	Unstructured Supplementary Service Data

# 3.3 Symbols

For the purposes of the present document, the following symbols apply:

'0' to '9' and 'A' to 'F' The sixteen hexadecimal digits.

# 4 Overview of SIM Application Toolkit

The SIM Application Toolkit provides mechanisms which allow applications, existing in the SIM, to interact and operate with any ME which supports the specific mechanism(s) required by the application.

If class "a" is supported, a SIM supporting SIM Application Toolkit shall be able to communicate with the additional card(s) and get information about the additional reader(s) via the ME.

The following mechanisms have been defined. These mechanisms are dependent upon the commands and protocols relevant to SIM Application Toolkit in TS 51.011 [20].

### 4.1 Profile Download

Profile downloading provides a mechanism for the ME to tell the SIM what it is capable of. The ME knows what the SIM is capable of through the SIM Service Table and  $EF_{PHASE}$ .

### 4.2 Proactive SIM

Proactive SIM gives a mechanism whereby the SIM can initiate actions to be taken by the ME. In addition to the actions listed in TS 102 223 [37], the SAT is extended with the following actions:

- sending a SS control or USSD string;

# 4.3 Data download to SIM

Data downloading to the SIM uses either dedicated commands (the transport mechanisms of SMS point-to-point and Cell Broadcast) or the Bearer independent protocol. Transferral of information over the SIM-ME interface uses the ENVELOPE command.

# 4.4 Menu selection

See TS 102 223 [37].

# 4.5 Call control by SIM

When this service is activated by the SIM, all dialled digit strings, supplementary service control strings and USSD strings are first passed to the SIM before the ME sets up the call, the supplementary service operation or the USSD operation. The ME shall also pass to the SIM at the same time its current serving cell. The SIM has the ability to allow, bar or modify the call, the supplementary service operation or the USSD operation. The SIM also has the ability to replace a call request, a supplementary service operation or a USSD operation by another call request or supplementary service operation or a USSD operation, and vice-versa.

# 4.6 MO Short Message control by SIM

When this service is activated by the SIM, all MO short messages are first passed to the SIM before the ME sends the short message. The ME shall also pass to the SIM at the same time its current serving cell. The SIM shall have the ability to allow the sending, bar the sending or modify the destination address of the short message before sending it.

# 4.7 Event download

See TS 102 223 [37].

# 4.8 Security

Applications designed using the features in this specification may require methods to ensure data confidentiality, data integrity, and data sender validation, or any subset of these. Requirements for these mechanisms are defined in clause 15.

# 4.9 Multiple card

See TS 102 223 [37].

### 4.10 Timer Expiration

See TS 102 223 [37].

### 4.11 Bearer Independent Protocol

# 5 Profile download

### 5.1 Procedure

The profile download instruction is sent by the ME to the SIM as part of the SIM initialization procedure. This procedure is specified in TS 51.011 [20]. The profile sent by the ME shall state the facilities relevant to SIM Application Toolkit that are supported by the ME.

See additional details in TS 102 223 [37].

# 5.2 Structure and coding of TERMINAL PROFILE

Direction: ME to SIM

The command header is specified in TS 51.011 [20].

Command parameters/data:

Description	Section	M/O	Length
Profile	-	М	lgth

- Profile:


Contents: The list of SIM Application Toolkit facilities that are supported by the ME. Coding:

1 bit is used to code each facility:

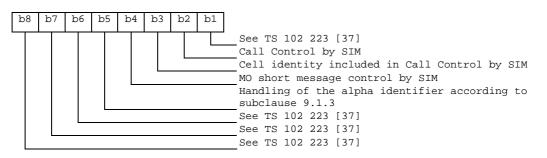
bit = 1: facility supported by ME

bit = 0: facility not supported by ME

First byte (Download):

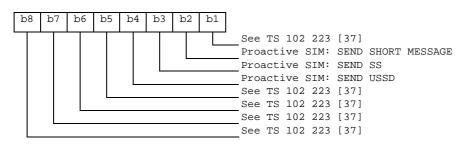


Second byte (Other):



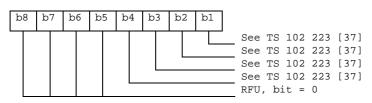
Third byte (Proactive SIM): See TS 102 223 [37]

Fourth byte (Proactive SIM):



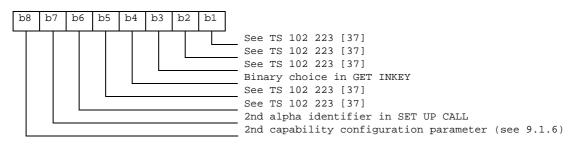
Fifth byte (Event driven information): see TS 102 223 [37]

Sixth byte (Event driven information extensions):




Seventh byte (Multiple card proactive commands) for class "a": see TS 102 223 [37]

Eighth byte (Proactive SIM):



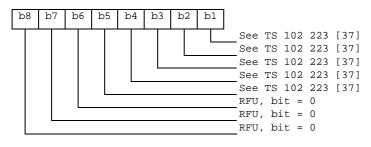
Ninth byte:



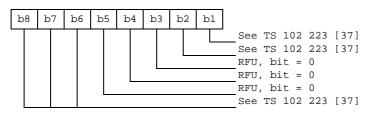
Tenth byte (Soft keys support): see TS 102 223 [37]

Eleventh byte (Soft keys information): see TS 102 223 [37]

Twelfth byte (Bearer Independent protocol proactive commands (class "e"):



Thirteenth byte (Bearer Independent protocol supported bearers (class "e"):



Fourteenth byte (Screen height): see TS 102 223 [37]

Fifteenth byte (Screen width): see TS 102 223 [37]

Sixteenth byte (Screen effects): see TS 102 223 [37]

Seventeenth byte: (Bearer independent protocol supported transport interface) for class "e": see TS 102 223 [37]

Eighteenth byte: (Reserved):



Nineteenth byte: (reserved for TIA/EIA-136 facilities): see TS 102 223 [37]

Subsequent bytes: see TS 102 223 [37]

Response parameters/data: None.

# 5.3 Definition of display parameters in Profile download

See TS 102 223 [37].

# 6 Proactive SIM

### 6.1 Introduction

TS 51.011 [20] defines the communication protocols between the ME and the SIM, and defines a mechanism to transport "proactive" commands using these protocols. The SIM can issue a variety of commands through this mechanism, given in alphabetical order:

- CLOSE CHANNEL, which requests the ME to close the specified data channel (if class "e" is supported).
- **DISPLAY TEXT**, which displays text or an icon on screen. A high priority is available, to replace anything else on screen.
- **GET CHANNEL STATUS**, which requests the ME to return the current status of all available data channel(s) (if class "e" is supported).
- **GET INKEY**, which sends text or an icon to the display and requests a single character response in return. It is intended to allow a dialogue between the SIM and the user, particularly for selecting an option from a menu.
- **GET INPUT**, which sends text or an icon to the display and requests a response in return. It is intended to allow a dialogue between the SIM and the user.
- **GET READER STATUS**, which gives information about the additional reader(s) and inserted card(s) (Card x state, e.g. powered on or not, Card x Presence), if class "a" is supported.
- **LANGUAGE NOTIFICATION**, which allows the SIM to notify the ME about the currently used language in text strings issued by the SIM Application Toolkit application.
- LAUNCH BROWSER, which requests a browser inside a browser enabled ME to interpret the content corresponding to a URL.
- **MORE TIME**, which does not request any action from the ME. The ME is required to respond with TERMINAL RESPONSE (OK) as normal see below. The purpose of the MORE TIME command is to provide a mechanism for the SIM Application Toolkit task in the SIM to request more processing time.
- **OPEN CHANNEL**, which requests the ME to open a data channel with parameters indicated in the command (if class "e" is supported.)
- **PERFORM CARD APDU**, which requests the ME to send an APDU command to the additional card, if class "a" is supported. This command is compatible with any protocol between the ME and the additional card.
- **PLAY TONE**, which requests the ME to play a tone in its earpiece, ringer, or other appropriate loudspeaker.
- POLL INTERVAL, which negotiates how often the ME sends STATUS commands to the SIM during idle mode. Polling is disabled with POLLING OFF. Use of STATUS for the proactive SIM is described in TS 51.011 [20].
- **POWER OFF CARD**, which closes the session with the additional card, if class "a" is supported.
- **POWER ON CARD**, which initiates a session with the additional card and returns all the ATR bytes, if class "a" is supported.
- **PROVIDE LOCAL INFORMATION** which requests the ME to pass local information to the SIM, for example the mobile country and network codes (MCC + MNC) of the network on which the user is registered.
- **RECEIVE DATA**, which requests the ME to return to the SIM data received on the specified channel (if class "e" is supported).
- **REFRESH**, which requests the ME to carry out a SIM initialization according to TS 51.011, and/or advises the ME that the contents or structure of EFs on the SIM have been changed. The command also makes it possible to restart a card session by resetting the SIM.
- **RUN AT COMMAND**, which will convey an AT Command to the ME, and cause the response to the AT Command to be returned to the SIM.
- **SELECT ITEM**, where the SIM supplies a list of items, and the user is expected to choose one. The ME presents the list in an implementation-dependent way.
- **SEND DATA**, which requests the ME to send on the specified channel data provided by the SIM (if class "e" is supported).
- **SEND DTMF**, which requests the ME to send DTMF tone(s) during an established call.
- **SEND SHORT MESSAGE**, which sends a short message or SMS-COMMAND to the network.

- SEND SS, which sends an SS request to the network.
- **SEND USSD**, which sends a USSD string to the network.
- SET UP CALL, of which there are three types:
  - set up a call, but only if not currently busy on another call;
  - set up a call, putting all other calls (if any) on hold;
  - set up a call, disconnecting all other calls (if any);
- **SET UP EVENT LIST** where the SIM supplies a list of events which it wants the ME to provide details of when these events happen.
- SET UP IDLE MODE TEXT, which supplies a text string to be used by the ME as stand-by mode text.
- SET UP MENU, where the SIM supplies a list of items to be incorporated into the ME's menu structure.
- **TIMER MANAGEMENT**, which requests the ME to manage a timer in a way described in the command (start, deactivate and get the current value) and, in the case of starting a timer, for a duration indicated in the command.

The ME tells the SIM if the command was successful or not using the command result procedure defined in subclause 6.7. Responsibility for what happens after that (whether to repeat the command, try another one immediately, try again sometime later, or not to try again at all) lies with the SIM application. However, the SIM application needs to know why the command failed, so the ME provides the SIM with the result of the command.

Results are grouped into three main types:

- OK.
- Temporary problem. These results are further broken down into types of temporary problems, and specific causes. Generally, they indicate to the SIM that it may be worth trying again.
- Permanent problem. These results are again further broken down into types of permanent problems, and specific causes. Generally, they indicate to the SIM that it is not worth trying again during this GSM session.

If the SIM issues an instruction to the ME to initiate a Mobile Originated transaction (e.g. SEND SMS, SEND USSD or SEND DTMF), then unless explicitly stated elsewhere in the present document or in TS 51.011 [20], the content supplied by the SIM for onward transmission by the ME shall not be altered by the ME.

### 6.2 Identification of proactive SIMs and of ME support

See TS 102 223 [37].

### 6.3 General procedure

See TS 102 223 [37].

### 6.4 Proactive SIM commands and procedures

#### 6.4.1 DISPLAY TEXT

See TS 102 223 [37].

#### 6.4.2 GET INKEY

See TS 102 223 [37].

#### 6.4.3 GET INPUT

#### 6.4.4 MORE TIME

See TS 102 223 [37].

#### 6.4.5 PLAY TONE

See TS 102 223 [37].

### 6.4.6 POLL INTERVAL

See TS 102 223 [37].

### 6.4.7 REFRESH

The purpose of this command is to enable the ME to be notified of the changes to the SIM configuration that have occurred as the result of a SIM application activity. It is up to the SIM application to ensure that this is done correctly.

The command supports five different modes:

- SIM Initialization. This mode tells the ME to carry out SIM initialization as it is defined in TS 51.011 [20], starting after the CHV1 verification procedure. The ME shall not reset the SIM electrically.
- File Change Notification. This mode advises the ME of the identity of the EFs that have been changed (in structure and/or contents) in the SIM. This information can be used by the ME if there is an image of SIM EFs (e.g. the ADN file) in the ME's memory, to determine whether it needs to update this image.
- SIM Initialization and File Change Notification. This is a combination of the first two modes above.
- SIM Initialization and Full File Change Notification. This mode causes the ME to perform the SIM initialization procedure of the first mode above and advises the ME that several EFs have been changed (in structure or contents) in the SIM. If there is an image of SIM EFs in the ME's memory, the ME shall completely update this image.
- SIM Reset. This mode causes the ME to run the GSM session termination procedure and to deactivate the SIM in accordance with TS 51.011 [20]. Subsequently, the ME activates the SIM again and starts a new card session. In case of a 3 Volt technology ME, the ME shall restart the SIM with the same supply voltage as in the previous session, if the ME can ensure that the SIM has not been changed in between. Otherwise, the ME shall perform the supply voltage switching in accordance with TS 11.12 [21]. The ME shall not send the TERMINAL RESPONSE; this is an exception from the normal procedure, where TERMINAL RESPONSE is sent after completion of the command. The SIM Application shall interpret a new activation of the contacts of the SIM as an implicit TERMINAL RESPONSE. The SIM Reset mode is used when a SIM application requires ATR or complete SIM initialization procedures to be performed. SIM Applications should take into account that early implementations of SIM Application Toolkit in some MEs may send a TERMINAL RESPONSE after performing the REFRESH command involving resetting the SIM electrically.

If the ME performs the REFRESH command successfully for only those EFs indicated in the mode, the ME shall inform the SIM using TERMINAL RESPONSE (OK), after it has completed its refreshing.

For REFRESH commands with mode other than "SIM Reset", it is permissible for the ME, as part of its execution of the REFRESH command, to read EFs in addition to those notified by the SIM, or to perform a SIM initialisation, provided that the procedure executed wholly encompasses the mode requested by the SIM. The ME shall not electrically reset the SIM. If the ME does the refreshing successfully, it shall inform the SIM using TERMINAL RESPONSE (Refresh performed with additional EFs read), after the ME has completed its refreshing. It should be noted that reading additional EFs will lengthen the refresh procedure.

If the ME receives a REFRESH command while in a state where execution of the command would be unacceptable, upsetting the current user operation (e.g. notification during a call that the IMSI has changed), the ME shall inform the SIM using TERMINAL RESPONSE (ME currently unable to process command - currently busy on call) or TERMINAL RESPONSE (ME currently unable to process command - screen is busy) as appropriate.

NOTE: Many MEs copy an image of the SIM's memory to the ME at initialization to speed up access to these fields during a GSM session. One of the purposes of this coding of the REFRESH command is to enable MEs to change such an image efficiently.

If, on receipt of the REFRESH command, the ME replies that it is busy (e.g. in call or navigating menus), the toolkit application may shorten the polling interval utilising the POLL INTERVAL command in order to resend the REFRESH command more frequently.

It is recommended for the ME to minimise the use of sending temporary problem TERMINAL RESPONSE, as during the period between the SIM issuing a REFRESH command and the ME performing the refresh procedure, there may be inconsistencies between data held in the ME and in the SIM. However, responsibility for retrying of all pro-active commands lies with the SIM Application.

#### 6.4.7.1 EF<sub>IMSI</sub> changing procedure

When  $EF_{IMSI}$  is changed via Data Download or a SIM Toolkit application and a REFRESH command is issued by the SIM the following rules apply to the SIM Toolkit and ME:

- SIM Initialization. This command shall not be used if EF<sub>IMSI</sub> is changed, as the behaviour of the MS is unpredictable.
- File Change Notification. This command shall not be used if EF<sub>IMSI</sub> is changed, as the behaviour of the MS is unpredictable.
- SIM Initialization and File Change Notification. If EF<sub>IMSI</sub> is part of the file change notification, the ME shall invoke the MM Restart procedure defined in 03.22 [28].
- SIM Initialization and Full File Change Notification. The ME shall invoke the MM Restart procedure defined in 03.22 [28].
- SIM Reset. Normal SIM Reset procedure is carried out.

If  $EF_{IMSI}$  is to be updated, neither  $EF_{IMSI}$  nor  $EF_{LOCI}$  shall be updated in the SIM before the phase request procedure has been executed by the ME.

#### 6.4.8 SET UP MENU

See TS 102 223 [37].

#### 6.4.9 SELECT ITEM

See TS 102 223 [37].

#### 6.4.10 SEND SHORT MESSAGE

This command requests the ME to send a short message.

Two types are defined in TS 102 223 [37] and apply as follows within the context of this specification:

- a short message to be sent to the network in an SMS-SUBMIT message, or an SMS-COMMAND message, where the user data can be passed transparently;
- a short message to be sent to the network in an SMS-SUBMIT message where the text needs to be packed by the ME.

Where the text has been packed, the text string provided by the SIM shall not be longer than 160 characters. It shall use the SMS default 7-bit coded alphabet, packed into 8-bit octets, in accordance with TS 23.038 [5]. The data coding indication contained in the Data Coding Scheme byte shall be "default alphabet". The text length (which is part of the

SMS TPDU) given by the SIM shall state the number of 7-bit characters in the text string. The command details shall indicate "packing not required".

8-bit data Short Messages may be sent by the SIM. The command shall indicate packing not required. The data coding indication contained in the Data Coding Scheme byte shall be "8 bit". The string shall not be longer than 140 bytes, and the length (in SMS TPDU) shall state the number of bytes in the string.

If UCS2 is supported by the ME, 16-bit data Short Messages may be sent by the SIM. The text string provided by the SIM shall not be longer than 70 characters. It shall use the 16-bit UCS2 alphabet format, in accordance with TS 23.038 [5]. The text length (which is part of the SMS TPDU) given by the SIM shall state the number of 16-bit characters in the text string. The command details shall indicate "packing not required".

SMS commands may be sent by the SIM. These shall count as packed text message. The SMS TPDU from the SIM shall indicate SMS-COMMAND. The command details shall indicate "packing not required".

Where packing by the ME is required, the text string provided by the SIM shall not be longer than 160 characters. It shall use the SMS default 7-bit coded alphabet as defined in TS 23.038 [5] with bit 8 set to 0. The text length given by the SIM shall state the number of characters in the text string. The ME shall pack the text string and modify the Data Coding Scheme byte to "default alphabet" in accordance with TS 23.038 [5] before submitting the message to the network.

Optionally, the SIM may include in this command an alpha identifier. See TS 102 223 [37] for the use of this alpha identifier.

If the ME is capable of SMS-MO, then it shall send the data as a Short Message TPDU to the destination address. The ME shall give the result to the SIM using TERMINAL RESPONSE (indicating successful or unsuccessful transmission of the Short Message) after receiving an SMS RP-ACK or RP-Error from the network. If an alpha identifier was provided by the SIM, the ME should not give any information to the user at the reception of SMS RP-ACK or RP-Error.

If the Short Message TPDU is unsuccessfully received by the network (e.g. the reception of a CP-ERROR), the ME shall inform the SIM using TERMINAL RESPONSE (network currently unable to process command). If a null alpha identifier was provided by the SIM, the ME should not give any information to the user at the unsuccessful network reception.

### 6.4.11 SEND SS

Upon receiving this command, the ME shall decide if it is able to execute the command. Examples are given below, but the list is not exhaustive:

- if the command is rejected because the ME is busy on an SS transaction, the ME informs the SIM using TERMINAL RESPONSE (ME unable to process command currently busy on SS transaction);
- if the command is rejected because the ME is busy on a USSD transaction, the ME shall inform theSIMusing TERMINAL RESPONSE (ME unable to process command currently busy on USSD transaction);
- if the command is rejected because the ME does not support that Supplementary Service, the ME informs the SIM using TERMINAL RESPONSE (Command beyond ME's capabilities).

If the ME is able to send the SS request, the ME shall:

- send the SS request immediately, without need to alert the user first;
- optionally, the SIM may include in this command an alpha-identifier. The use of this alpha-identifier by the ME is described below:
  - if the alpha identifier is provided by the SIM and is not a null data object, the ME shall use it to inform the user. This is also an indication that the ME should not give any other information to the user on the fact that the ME is sending a SS request. If an icon is provided by the SIM, the icon indicated in the command may be used by the ME to inform the user, in addition to, or instead of the alpha identifier, as indicated with the icon qualifier (see subclause 6.5.4);
  - if the alpha identifier is provided by the SIM and is a null data object (i.e. length = '00' and no value part), this is an indication that the ME should not give any information to the user on the fact that the ME is sending an SS request;

- if the alpha identifier is not provided by the SIM, the ME may give information to the user concerning what is happening.
- once an SS Return Result message not containing an error has been received from the network, the ME shall inform the SIM that the command has been successfully executed, using TERMINAL RESPONSE. This command shall include the contents of SS Return Result as additional data. If a null alpha identifier was provided by the SIM, the ME should not give any information to the user at the reception of an SS Return Result message;
- if the command is rejected because the network cannot support or is not allowing the Supplementary Service request, the ME informs the SIM using TERMINAL RESPONSE (SS Return Result error code).
   If a null alpha identifier was provided by the SIM, the ME should not give any information to the user at the reception of a SS Return Result message;
- if the SS request is unsuccessfully received by the network, the ME shall inform the SIM using TERMINAL RESPONSE (network currently unable to process command), and not retry to send the request. If a null alpha identifier was provided by the SIM, the ME should not give any information to the user at the reception of a SS Return Result message.

If the ME supports the Last Number Dialled service, the ME shall not store in  $EF_{LND}$  the supplementary service control string sent by the SIM in this command.

The supplementary service control string included in the SEND SS proactive command shall not be checked against those of the FDN list, even if the Fixed Dialling Number service is enabled.

#### 6.4.12 SEND USSD

Upon receiving this command, the ME shall decide if it is able to execute the command. Examples are given below, but the list is not exhaustive:

- If the command is rejected because the ME is busy on a USSD transaction, the ME informs the SIM using TERMINAL RESPONSE (ME unable to process command currently busy on USSD transaction);
- If the command is rejected because the ME is busy on a SS transaction, the ME informs the SIM using TERMINAL RESPONSE (ME unable to process command currently busy on SS transaction).

If the ME is able to send the USSD request, the ME shall:

- send the USSD immediately, without need to alert the user first;
- optionally, the SIM may include in this command an alpha-identifier. The use of this alpha-identifier by the ME is described below:
  - If the alpha identifier is provided by the SIM and is not a null data object, the ME shall use it to inform the user. This is also an indication that the ME should not give any other information to the user on the fact that the ME is sending a USSD request. If an icon is provided by the SIM, the icon indicated in the command may be used by the ME to inform the user, in addition to, or instead of the alpha identifier, as indicated with the icon qualifier (see subclause 6.5.4).
  - If the alpha identifier is provided by the SIM and is a null data object (i.e. length = '00' and no value part), this is an indication that the ME should not give any information to the user on the fact that the ME is sending a USSD request.
  - If the alpha identifier is not provided by the SIM, the ME may give information to the user concerning what is happening.
- once the USSD transaction is initiated, a dialogue between the network and the user may occur which involves the MMI of the ME. If an alpha identifier was initially provided by the SIM, this alpha identifier may be discarded during this dialogue;
- once a RELEASE COMPLETE message containing the USSD Return Result message not containing an error has been received from the network, the ME shall inform the SIM that the command has been successfully executed, using TERMINAL RESPONSE. This command shall include the text contained in the USSD Return

Result in a Text String data object. If a null alpha identifier was provided by the SIM, the ME should not give any information to the user at the reception of a USSD Return Result message;

- if the MS clears the transaction by sending a RELEASE COMPLETE upon request of the user, the ME shall inform the SIM using TERMINAL RESPONSE (USSD transaction terminated by user);
- if the USSD operation is rejected because the network cannot support or is not allowing mobile initiated USSD, the ME informs the SIM using TERMINAL RESPONSE (USSD Return Result error code). If a null alpha identifier was provided by the SIM, the ME should not give any information to the user at the reception of a USSD Return Result message;
- if the USSD request is unsuccessfully received by the network, the ME shall inform the SIM using TERMINAL RESPONSE (network currently unable to process command), and not retry to send the request. If a null alpha identifier was provided by the SIM, the ME should not give any information to the user at the reception of a USSD Return Result message.

### 6.4.13 SET UP CALL

This command is issued by the SIM to request a call set up. The procedure is defined in TS 102 223 [37], except when stated otherwise in the present document.

If the Fixed Dialling Number service is enabled, the number included in the SET UP CALL proactive command shall not be checked against those of the FDN list.

Upon receiving this command, the ME shall decide if it is able to execute the command. Examples are given below, but the list is not exhaustive:

- If the command is rejected because the ME is busy on another call, the ME informs the SIM using TERMINAL RESPONSE (ME unable to process command currently busy on call);
- If the command is rejected because the ME is busy on a SS transaction, the ME informs the SIM using TERMINAL RESPONSE (ME unable to process command currently busy on SS transaction);
- If the command is rejected because the ME cannot support Call Hold, because the ME does not support Called Party Subaddress or because the ME does not support the capability configuration parameters requested by the SIM, the ME informs the SIM using TERMINAL RESPONSE (Command beyond ME's capabilities);
- If the command is rejected because the network cannot support or is not allowing Call Hold of a multi party call, the ME informs the SIM using TERMINAL RESPONSE (SS Return Result error code).
- If the command is rejected because the network cannot support or is not allowing Call Hold of a single call, the ME informs the SIM using TERMINAL RESPONSE (Network currently unable to process command).

If the ME is able to set up the call on the serving network, the ME shall:

- Alert the user (as for an incoming call). This is the confirmation phase.
- Optionally, the SIM may include in this command an alpha-identifier. The use of this alpha-identifier by the ME is described below :

If Second Alpha Identifier in SET UP CALL is supported by ME:

- If the first alpha identifier is provided by the SIM and is not a null data object, the ME shall use it during the user confirmation phase. This is also an indication that the ME should not give any other information to the user during the user confirmation phase. If an icon is provided by the SIM, the icon indicated in the command may be used by the ME to inform the user, in addition to, or instead of the alpha identifier, as indicated with the icon qualifier (see subclause 6.5.4).
- If the first alpha identifier is not provided by the SIM or is a null data object (i.e. length = '00' and no value part), the ME may give information to the user.

- If the second alpha identifier (i.e the one after the mandatory address object) is provided by theSIM and is not a null data object, the ME shall use it during the call set-up phase and during the call. If an icon is provided by the SIM, the icon indicated in the command may be used by the ME to inform the user, in addition to, or instead of the alpha identifier, as indicated with the icon qualifier (see subclause 6.5.4).
- If the second alpha identifier is not provided by the SIM or is a null data object (i.e. length = '00' and no value part), the ME may give information to the user.

If Second Alpha Identifier in SET UP CALL is not supported by ME:

- If the alpha identifier is provided by the SIM, the ME shall use it to inform the user, at the latest when the user is alerted. The ME may also use it to inform the user during the call set-up. If an icon is provided by the SIM, the icon indicated in the command may be used by the ME to inform the user, in addition to, or instead of the alpha identifier, as indicated with the icon qualifier (see subclause 6.5.4).
- If the user accepts the call, the ME shall then set up a call to the destination address given in the response data, with the relevant capability configuration parameters and called party subaddress (if provided by the SIM);
- If the user does not accept the call, or rejects the call, then the ME informs the SIM using TERMINAL RESPONSE (user did not accept the proactive command). The operation is aborted;
- If the user has indicated the need to end the proactive SIM session, the ME shall send a TERMINAL RESPONSE with "Proactive SIM session terminated by the user" result value.
- Optionally, during call set-up, the ME can give some audible or display indication concerning what is happening;
- Once a CONNECT message has been received from the network (defined in TS 04.08), the ME shall inform the SIM that the command has been successfully executed, using TERMINAL RESPONSE. Operation of the call then proceeds as normal.

#### 6.4.14 POLLING OFF

See TS 102 223 [37].

#### 6.4.15 PROVIDE LOCAL INFORMATION

This command requests the ME to send current local information to the SIM. At present, this information is restricted to:

- location information: the mobile country code (MCC), mobile network code (MNC), location area code (LAC) and cell ID of the current serving cell;
- the IMEI of the ME;
- the Network Measurement Results and the BCCH channel list;
- the current date, time and time zone;
- the current ME language setting;
- and the Timing Advance.

The ME shall return the requested local information within a TERMINAL RESPONSE. Where location information or Network Measurement Results has been requested and no service is currently available, then the ME shall return TERMINAL RESPONSE (ME currently unable to process command - no service). Where location information or Network Measurement Results has been requested and the ME is on limited service (e.g. emergency calls only), the ME shall return the data requested in the TERMINAL RESPONSE with the general result (Limited Service).

If the NMR are requested and a call is in progress, the value of all the returned parameters provided by the ME in the response to the command will be valid. The NMR returned when a call is in progress from MEs supporting multiband operation, shall be according to the value of the multiband reporting parameter as defined in TS 04.08 [8]. If a call is not in progress (i.e. ME is in idle mode) some of the returned parameters (e.g. RXQUAL) may be invalid. In idle mode, MEs supporting multiband operation shall ignore the value of the multiband reporting parameter and the NMR returned shall be as defined in TS 04.08 [8] when the multiband reporting parameter equals zero.

- NOTE 1: When in idle mode, the only information element on which it is possible to rely on is the RXLEV-FULL-SERVING-CELL, which contains the value of the received signal strength on the BCCH of the current serving cell.
- NOTE 2: Network Measurement Results are defined in TS 04.08 [8] as Measurement Results.

The ME shall return the current date and time as set by the user. If available, the ME shall also return the time zone known from the network with the NITZ feature (see TS 22.042 [26]). If the time zone information is not available, the ME shall return 'FF' for this element.

If language setting is requested, the ME shall return the currently used language.

If the Timing Advance is requested, the ME shall return the timing advance value that was received from the BTS during the last active dedicated connection (e.g. for call or SMS). Timing advance is defined in TS 04.08 [8]. An ME supporting the Timing Advance feature shall be able to store the last value of timing advance. In addition to the timing advance value, the ME shall return its current status (i.e. ME is in idle mode or not) in order for the application to be aware of potential misinterpretation of the timing advance value. Caution should be taken if using the Timing Advance value for distance measurement as reflections from the external environment (buildings etc.) may affect the accuracy.

#### 6.4.16 SET UP EVENT LIST

See TS 102 223 [37].

#### 6.4.17 PERFORM CARD APDU

See TS 102 223 [37].

#### 6.4.18 POWER OFF CARD

See TS 102 223 [37].

#### 6.4.19 POWER ON CARD

See TS 102 223 [37].

#### 6.4.20 GET READER STATUS

See TS 102 223 [37].

#### 6.4.21 TIMER MANAGEMENT

See TS 102 223 [37].

#### 6.4.22 SET UP IDLE MODE TEXT

See TS 102 223 [37].

#### 6.4.23 RUN AT COMMAND

See TS 102 223 [37].

#### 6.4.24 SEND DTMF

See TS 102 223 [37].

#### 6.4.25 LANGUAGE NOTIFICATION

# 6.4.26 LAUNCH BROWSER

Upon receiving this command, the ME shall decide if it is able to execute the command. Examples are given below, but the list is not exhaustive:

- if the command is rejected because the browser on the ME is busy or not available, the ME informs the SIM using TERMINAL RESPONSE (ME unable to process command browser unavailable;
- if the command is rejected because the ME is busy on a SS transaction, the ME informs the SIM using TERMINAL RESPONSE (ME unable to process command ME currently unable to process command);
- if the command is rejected because the bearer provided in the command is not available, the ME informs the SIM using TERMINAL RESPONSE (ME unable to process command bearer unavailable).

If the ME is able to execute the command:

- the ME shall inform the SIM that the command has been successfully taken into account, using TERMINAL RESPONSE;
- the SIM shall end the proactive session;
- the ME shall request content using the URL.

If the gateway addresses and/or the bearer objects are present in the command and are non null data objects, then the browser shall use these data to request content using the URL. If the gateway adresses, bearer objects, Provisioning File Reference, Browser Identity or URL are null objects or missing, then the ME shall use the default values, i.e. the provisionning data defined in [32] for exemple.

The way the ME requests content using the URL is out of the scope of the present document. This is specified in RFC 1738 [32] Annex K for example.

NOTE: There is a maximum size for the URL that can be given in argument of this proactive command.

#### 6.4.27 OPEN CHANNEL

#### 6.4.27.1 OPEN CHANNEL for CSD

This subclause applies only if class "e" is supported.

This command is issued by the SIM to request a channel opening. The procedure is defined in TS 102 223 [37], except when stated otherwise in the present document.

The SIM may request the use of an automatic reconnection mechanism according to TS 22.001 [38].

Upon receiving this command, the ME shall decide if it is able to execute the command. In addition to the examples given in TS 102 223 [37] the following example applies:

 If the command is rejected because the ME is busy on a SS transaction, the ME informs the SIM using TERMINAL RESPONSE (ME unable to process command - currently busy on SS transaction). The operation is aborted;

#### 6.4.27.2 OPEN CHANNEL related to GPRS

The procedures defined in TS 102 223 [37] apply, understanding that:

- "packet data service" means GPRS,
- "activation of packet data service" means activation of a PDP context.

Upon receiving this command, the ME shall decide if it is able to execute the command. In addition to the examples given in TS 102 223 [37] the following example applies:

#### 3GPP TS 51.014 version 4.2.0 Release 4

- If the command is rejected because the class B ME is busy on a SS transaction, the ME informs the SIM using TERMINAL RESPONSE (ME unable to process command - currently busy on SS transaction). The operation is aborted;

#### 6.4.27.3 OPEN CHANNEL related to Default (network) Bearer

This subclause applies only if class "e" is supported.

Upon receiving this command, the ME shall decide if it is able to execute the command. The SIM shall indicate whether the ME should establish the link immediately or upon receiving the first transmitted data (on demand).

The ME is responsible for providing the parameters necessary to establish the connection (e.g. APN for GPRS, Address for CSD, ...).

Upon receiving this command, the ME shall decide if it is able to execute the command. Example behaviours are listed in clauses for the selected bearer.

The ME shall inform the SIM that the command has been successfully executed using TERMINAL RESPONSE:

- If immediate connection is requested (link establishment or PDP context activation), the ME allocates buffers, sets up the link or activates the PDP context (depending of the kind of connection), and informs the SIM and reports the channel identifier using TERMINAL RESPONSE (Command performed successfully);
- If on demand connection is requested (link establishment or PDP context activation), the ME allocates buffers, informs the SIM and reports the channel identifier using TERMINAL RESPONSE (Command performed successfully);

If the ME is able to set up the channel on the serving network, the ME shall follow the different actions of the chosen bearer (see appropriate sections).

#### 6.4.27.4 OPEN CHANNEL related to local bearer

See TS 102 223 [37].

#### 6.4.28 CLOSE CHANNEL

See TS 102 223 [37].

#### 6.4.29 RECEIVE DATA

See TS 102 223 [37].

#### 6.4.30 SEND DATA

See TS 102 223 [37].

#### 6.4.31 GET CHANNEL STATUS

See TS 102 223 [37].

#### 6.4.32 SERVICE SEARCH

See TS 102 223 [37].

#### 6.4.33 GET SERVICE INFORMATION

# 6.4.34 DECLARE SERVICE

See TS 102 223 [37].

# 6.5 Common elements in proactive SIM commands

#### 6.5.1 Command number

See TS 102 223 [37].

#### 6.5.2 Device identities

See TS 102 223 [37].

Device Identities are given in clause 14 of the present document.

#### 6.5.3 Alpha identifier

See TS 102 223 [37].

#### 6.5.4 Icon identifiers

See TS 102 223 [37].

# 6.6 Structure of proactive SIM commands

The general structure of proactive SIM commands using TLV objects is described in Annex D.

### 6.6.1 DISPLAY TEXT

See TS 102 223 [37].

### 6.6.2 GET INKEY

See TS 102 223 [37].

#### 6.6.3 GET INPUT

See TS 102 223 [37].

#### 6.6.4 MORE TIME

See TS 102 223 [37].

#### 6.6.5 PLAY TONE

See TS 102 223 [37].

#### 6.6.6 POLL INTERVAL

### 6.6.7 SET-UP MENU

See TS 102 223 [37].

#### 6.6.8 SELECT ITEM

See TS 102 223 [37].

### 6.6.9 SEND SHORT MESSAGE

Description	Section	M/O	Min	Length
Proactive SIM command Tag	13.2	М	Y	1
Length (A+B+C+D+E+F)	-	М	Y	1 or 2
Command details	12.6	М	Y	A
Device identities	12.7	М	Y	В
Alpha identifier	12.2	0	N	С
Address	12.1	0	N	D
SMS TPDU (SMS-SUBMIT or SMS- COMMAND)	12.13	М	Y	E
Icon identifier	12.31	0	N	F

The address data object holds the RP\_Destination\_Address of the Service Centre. If no RP\_Destination\_Address is transferred, then the ME shall insert the default Service Centre address.

### 6.6.10 SEND SS

Description	Section	M/O	Min	Length
Proactive SIM command Tag	13.2	М	Y	1
Length (A+B+C+D+E)	-	М	Y	1 or 2
Command details	12.6	М	Y	A
Device identities	12.7	М	Y	В
Alpha identifier	12.2	0	N	С
SS string	12.14	М	Y	D
Icon identifier	12.31	0	N	E

### 6.6.11 SEND USSD

Description	Section	M/O	Min	Length
Proactive SIM command Tag	13.2	М	Y	1
Length (A+B+C+D+E)	-	М	Y	1 or 2
Command details	12.6	М	Y	A
Device identities	12.7	М	Y	В
Alpha identifier	12.2	0	N	С
USSD String	12.17	М	Y	D
Icon identifier	12.31	0	Ν	E

# 6.6.12 SET UP CALL

#### 6.6.13 REFRESH

Description	Section	M/O	Min	Length
Proactive SIM command Tag	13.2	М	Y	1
Length (A+B+C)	-	М	Y	1 or 2
Command details	12.6	М	Y	A
Device identities	12.7	М	Y	В
File List	12.18	M/O	Ν	С

For the refresh modes "File Change Notification" and "SIM Initialization and File Change Notification", the SIM shall supply a File List data object, indicating which EFs need to be refreshed. For other modes, inclusion of a File List is optional, and the ME shall ignore it.

#### 6.6.14 POLLING OFF

See TS 102 223 [37].

### 6.6.15 PROVIDE LOCAL INFORMATION

See TS 102 223 [37].

### 6.6.16 SET UP EVENT LIST

See TS 102 223 [37].

### 6.6.17 PERFORM CARD APDU

This subclause applies only if class "a" is supported.

See TS 102 223 [37].

#### 6.6.18 POWER OFF CARD

This subclause applies only if class "a" is supported. See TS 102 223 [37].

#### 6.6.19 POWER ON CARD

This subclause applies only if class "a" is supported. See TS 102 223 [37].

### 6.6.20 GET READER STATUS

This subclause applies only if class "a" is supported. See TS 102 223 [37].

#### 6.6.21 TIMER MANAGEMENT

See TS 102 223 [37].

### 6.6.22 SET UP IDLE MODE TEXT

### 6.6.23 RUN AT COMMAND

This subclause applies only if class "b" is supported.

See TS 102 223 [37].

#### 6.6.24 SEND DTMF COMMAND

See TS 102 223 [37].

### 6.6.25 LANGUAGE NOTIFICATION

See TS 102 223 [37].

### 6.6.26 LAUNCH BROWSER

See TS 102 223 [37].

The ME shall ask the user for confirmation using the Alpha Identifier/Icon Identifier (user confirmation phase) if present, when it receives a LAUNCH BROWSER command which requests the existing browser session connected to a new URL or to terminate a browser session.

### 6.6.27 OPEN CHANNEL

#### 6.6.27.1 OPEN CHANNEL related to a CS bearer

See TS 102 223 [37].

#### 6.6.27.2 OPEN CHANNEL related to GPRS

Description	Section	M/O	Min	Length
Proactive SIM command Tag	13.2	М	Y	1
Length (A+B+C+D+E+F+G+H+I+J+K+L)	-	М	Y	1 or 2
Command details	12.6	М	Y	А
Device identities	12.7	М	Y	В
Alpha identifier	12.2	0	Ν	С
Icon identifier	12.31	0	Ν	D
Bearer description	12.52	М	Y	E
Buffer size	12.55	М	Y	F
Network Access Name	12.61	0	Ν	G
Other address (local address)	12.58	0	Ν	Н
Text String (User login)	12.15	0	Ν	I
Text String (User password)	12.15	0	N	J
SIM/ME interface transport level	12.59	0	Ν	K
Data destination address	12.58	0	Ν	L

The Network Access Name parameter may be requested. The Network Access Name parameter contains an Access Point Name (APN) identifying the Gateway GSN (GGSN) which provides interworking with an external packet data network. If the parameter is not present, the mobile may use the default Access Point Name in the mobile configuration or the default subscription value.

The local address parameter (see 12.58) provides information to the ME necessary to identify the local device. If the parameter is present and length is not null, it provides an IP address that identifies the SAT application in the address area applicable to the PDN. If local address length is null, dynamic local address allocation is required for the SAT application. If parameter is not present, the mobile may use the mobile default local address configuration.

The ME may support a remote access login feature. If supported by the ME, the SIM may provide 'User login' and 'User password' parameters, which can be used for authentication. If only one parameter is present, it is considered as the User Login and the ME shall use default Password configuration if any. If the parameters are not present, the ME shall use default Login/Password configuration if any. If no authentication challenge is requested, the user login and password parameters shall be ignored.

If the SIM/ME interface transport level is present in the command, then the ME shall provide the requested transport layer protocols under the channel and shall use this object containing a set of parameters required to make the transport connection. The data that is exchanged at the SIM/ME interface in the RECEIVE DATA/SEND DATA commands are SDUs. When the SAT application sends an SDU, the transport layer within the ME is in charge to add the transport header to the SDU in order to build the Transport-PDU. When the SAT application requests to receive an SDU, the transport layer within the ME is in charge to remove the transport header of the Transport-PDU, and to forward the SDU to the SAT. If the parameter is not present, the SIM/ME interface is the bearer level (serial link or packet link as defined in TS 27.007 [27]) and the SAT application is in charge of the network and transport layer.

The Data Destination Address is the end point destination address of sent data. This data destination address is requested when a SIM/ME interface transport is present, otherwise it is ignored. The data destination address is a data network address (e.g. IP address).

Description	Section	M/O	Min	Length
Proactive SIM command Tag	13.2	М	Y	1
Length (A+B+C+D+E+F+H+I+J+K+L)	-	М	Y	1 or 2
Command details	12.6	М	Y	А
Device identities	12.7	М	Y	В
Alpha identifier	12.2	0	N	С
Icon identifier	12.31	0	N	D
Bearer description	12.52	М	Y	Е
Buffer size	12.55	М	Y	F
Other address (local address)	12.58	0	N	Н
Text String (User login)	12.15	0	N	I
Text String (User password)	12.15	0	N	J
SIM/ME interface transport level	12.59	0	N	K
Data destination address	12.58	0	N	L

#### 6.6.27.3 OPEN CHANNEL related to Default (network) Bearer

The local address parameter (see 12.58) provides information to the ME necessary to identify the local device. If the parameter is present and length is not null, it provides an IP address that identifies the SAT application in the address area applicable to the PDN. If local address length is null, dynamic local address allocation is required for the SAT application. If parameter is not present, the mobile may use the mobile default local address configuration.

The ME may support a remote access login feature. If supported by the ME, the SIM may provide 'User login' and 'User password' parameters, which can be used for authentication. If only one parameter is present, it is considered as the User Login and the ME shall use default Password configuration if any. If the parameters are not present, the ME shall use default Login/Password configuration if any. If no authentication challenge is requested, the user login and password parameters shall be ignored.

If the SIM/ME interface transport level is present in the command, then the ME shall provide the requested transport layer protocols under the channel and shall use this object containing a set of parameters required to make the transport connection. The data that is exchanged at the SIM/ME interface in the RECEIVE DATA/SEND DATA commands are SDUs. When the SAT application sends an SDU, the transport layer within the ME is in charge to add the transport header to the SDU in order to build the Transport-PDU. When the SAT application requests to receive an SDU, the transport layer within the ME is in charge to remove the transport header of the Transport-PDU, and to forward the SDU to the SAT. If the parameter is not present, the SIM/ME interface is the bearer level (serial link or packet link as defined in TS 27.007 [27]) and the SAT application is in charge of the network and transport layer.

The Data Destination Address is the end point destination address of sent data. This data destination address is requested when a SIM/ME interface transport is present, otherwise it is ignored. The data destination address is a data network address (e.g. IP address).

#### 6.6.27.4 OPEN CHANNEL related to local bearer

See TS 102 223 [37].

#### 6.6.28 CLOSE CHANNEL

See TS 102 223 [37].

#### 6.6.29 RECEIVE DATA

See TS 102 223 [37].

#### 6.6.30 SEND DATA

See TS 102 223 [37].

#### 6.6.31 GET CHANNEL STATUS

See TS 102 223 [37].

#### 6.6.32 SERVICE SEARCH

See TS 102 223 [37].

#### 6.6.33 GET SERVICE INFORMATION

See TS 102 223 [37].

#### 6.6.34 DECLARE SERVICE

See TS 102 223 [37].

### 6.7 Command results

Once the ME has made its attempt to execute a proactive command from the SIM, the ME shall inform the SIM of the success or otherwise of that command, by using TERMINAL RESPONSE

This procedure is defined in TS 102 223, and applies here except for the following statements.

Successful commands are further defined as:

- Command performed successfully. There were no problems;
- Command performed with partial comprehension. Here the ME receives a command with one or more SIMPLE-TLV data objects that are unrecognized or unexpected, all of which do not have their "comprehension required" flag set (subclause 13.3), but the parent BER-TLV data object still has the minimum set of SIMPLE-TLV data objects required to perform the command;
- Command performed, with missing information. The ME received at least the minimum set of component parts, but did not receive all of the parts that it believed mandatory for the SIM to send;
- Command performed, but modified by call control. This is sent by the ME to indicate that call control modified the type of request indicated in the proactive command, and that the action requested by call control was performed successfully;
- Command performed with modification. This is sent by the ME to indicate that it is unable to process the command using the exact parameters provided by the SIM. The command is processed with the best possible parameters.

Temporary problems are further defined as:

- ME is currently unable to process the command. Specific causes for this are listed in TS 102 223 [37]; in addition to these, the following causes may be returned within the USAT context:
  - ME currently busy on SS transaction;
  - ME currently busy on USSD operation;

If none of these can be made to apply, a "no cause can be given" value can be used.

- Network is currently unable to process the command. Specific cause values are the cause values given by the network, as defined in TS 04.08 [8].
- In some proactive commands, the ME is required to solicit and receive approval of the user before executing the proactive command. In the case that the user does not give approval for the execution of the proactive command, it shall not be executed by the ME and the terminal response "user did not accept the proactive command" shall be returned by the ME to the SIM.
- The user cleared down the call, before the call connected (CONNECT received from network, as defined in TS 04.08 [8]) or before the network released the call.
- Action in contradiction with the current timer state. This is where the SIM requests an action for a timer to be taken by the ME and the state of the timer does not allow that action.
- Interaction with call control by SIM, temporary problem. This is sent by the ME to indicate that call control modified the type of request indicated in the proactive command, and that the action requested by call control encounters a temporary problem.

Permanent problems are defined as in TS 102 223 [37], with the addition of:

- SS Return Error. This is given to the SIM when the network returns a SS error in response to a previous SS command. Specific cause values are the same as given by the network in the Return Error message.
- USSD Return Error. This is given to the SIM when the network returns a USSD error in response to a previous USSD command. Specific cause values are the same as given by the network in a Return Error message.
- SMS RP-ERROR. This is given to the SIM when the network returns an error in response to the ME trying to send a short message. Specific cause values are the same as the cause value of RP-Cause in an RP-ERROR message.
- Error, required values are missing. This is given when the command type is understood by the ME, but it does not receive the minimum set of SIMPLE-TLV data objects that it requires to perform the command. These components are shown by the "Min" column in the command structure definitions.
- Interaction with MO short message control by SIM, permanent problem. This is sent by the ME to indicate that :
  - MO short message control by SIM does not allow the action corresponding to the proactive command or
  - MO short message control by SIM has modified the type of request indicated in the proactive command and that the action requested by call control encounters a permanent problem.

### 6.8 Structure of TERMINAL RESPONSE

#### Direction: ME to SIM

The command header is specified in TS 51.011 [20]. Length (A+B+C+D+E+F+G+H+I+J+K+L+M+N+P+Q+R+S+T+U+V+W+X) is indicated by P3 of the header.

Command parameters/data:

Description	Section	M/O	Min	Length
Command details	12.6	М	Y	А
Device identities	12.7	М	Ν	В
Result	12.12	М	Y	С
Duration (only required in response to a POLL INTERVAL proactive command)	12.8	M/O	Y/N	D
Text string (only required in response to a GET INKEY or GET INPUT or SEND USSD proactive command)	12.15	M/O	Y/N	E
Item identifier (only required in response to SELECT ITEM proactive command)	12.10	M/O	Y/N	F
Local information (only required in response to PROVIDE LOCAL INFORMATION proactive command)	12.19, 12.20, 12.22, 12.29, 12.39, 12.45 & 12.46	M/O	Y/N	G
Call control requested action (only required if call control by SIM has modified a proactive command SET UP CALL, SEND SS or SEND USSD in another type of request).	12.30	M/O	Y/N	Н
Result data object 2 (only required if call control by SIM has modified a proactive command SET UP CALL, SEND SS or SEND USSD in another type of request).	12.12	M/O	Y/N	I
Card reader status (only required in response to GET READER STATUS command). According to the requested information, one Card reader status object for each card interface reported or one Card reader identifier object is required. (only if class "a" is supported)""	12.33, 12.57	M/O	N	J <sub>0</sub> + + J <sub>n</sub> or J
Card ATR (only required in response to POWER ON CARD). (only if class "a" is supported)	12.34	M/O	N	К
R-APDU (only required in response to PERFORM CARD APDU). (only if class "a" is supported)	12.36	M/O	N	L
Timer identifier (only required in response to a TIMER MANAGEMENT proactive command)	12.37	M/O	Y/N	М
Timer value (only required in response to a TIMER MANAGEMENT proactive command)	12.38	M/O	Y/N	Ν
AT Response (only required in response to RUN AT COMMAND proactive command) (only if class "b" is supported)	12.41	M/O	Y/N	Р
Text string2 (only required if call control by SIM has modified the proactive command SET UP CALL or SEND SS into a USSD request)	12.15	M/O	Y/N	Q
Channel data (only required in response to RECEIVE DATA) (only if class "e" is supported)	12.53	M/O	Y/N	R

Description	Section	M/O	Min	Length
Channel status (only required in response to GET CHANNEL STATUS or OPEN CHANNEL proactive command) (only if class "e" is supported)	12.56	M/O	Y/N	S <sub>0</sub> + + S <sub>n</sub>
Channel data length (only required in response to RECEIVE DATA or SEND DATA proactive command) (only if class "e" is supported)	12.54	M/O	Y/N	Т
Bearer description (only required in response to OPEN CHANNEL proactive command) (only if class "e" is supported)	12.52	M/O	Y/N	U
Buffer size (only required in response to OPEN CHANNEL proactive command) (only if class "e" is supported)	12.55	M/O	Y/N	V
Service availability (only required in response to SERVICE SEARCH proactive command)	12.66	С	N	W
Service record (only required in response to GET SERVICE INFORMATION proactive command)	12.62	С	N	Х

Specific rules apply for the coding of the TERMINAL RESPONSE, see TS 102 223 [37]

Response parameters/data: None.

#### 6.8.1 Command details

See TS 102 223 [37].

#### 6.8.2 Device identities

See TS 102 223 [37].

#### 6.8.3 Result

See TS 102 223 [37].

#### 6.8.4 Duration

See TS 102 223 [37].

#### 6.8.5 Text string

TS 102 223 [37] applies, with the addition of the following procedure.

When the ME issues a successful TERMINAL RESPONSE for a SEND USSD command, it shall supply the text returned within the Return Result message from the network for the USSD command, no matter what type of string was returned.

#### 6.8.6 Item identifier

When the ME issues a successful TERMINAL RESPONSE ('0X' result value - refer to subclause 12.12) for a SELECT ITEM command, it shall supply the identifier of the item selected by the user in the Item identifier data object. If the ME issues a TERMINAL RESPONSE with result "Help information required by the user" for a SELECT ITEM command, it shall supply the identifier of the item for which the user is requiring help information.

## 6.8.7 Local information

When the ME issues a successful TERMINAL RESPONSE for a PROVIDE LOCAL INFORMATION command, it shall supply the requested local information.

- Where the SIM has requested location information, TERMINAL RESPONSE shall contain the location information data object. All other types of TERMINAL RESPONSE do not need to include location information. If one is included by the ME, the SIM shall ignore it.
- Where the SIM has requested the IMEI, TERMINAL RESPONSE shall contain the IMEI data object. All other types of TERMINAL RESPONSE do not need to include IMEI information. If one is included by the ME, the SIM shall ignore it.
- Where the SIM has requested the Network Measurement Results the TERMINAL RESPONSE shall contain the NMR data object and the BCCH channel list data object. All other types of TERMINAL RESPONSE do not need to include the NMR information or the BCCH channel list. If one is included by the ME, the SIM shall ignore it.
- Where the SIM has requested the date, time and time zone the TERMINAL RESPONSE shall contain the Date-Time and Time zone data object. All other types of TERMINAL RESPONSE do not need to include the Date-Time and Time zone information. If one is included by the ME, the SIM shall ignore it.
- Where the SIM has requested the currently used language, the TERMINAL RESPONSE shall contain the Language data object. All other types of TERMINAL RESPONSE need not to include the Language information. If one is included by the ME, the SIM shall ignore it.
- Where the SIM has requested the Timing Advance, the TERMINAL RESPONSE shall contain the Timing Advance data object. All other types of TERMINAL RESPONSE do not need to include the Timing Advance information. If one is included by the ME, the SIM shall ignore it.

## 6.8.8 Call control requested action

When the ME issues a TERMINAL RESPONSE for a proactive command SET UP CALL, SEND SS or SEND USSD which has been modified by call control by SIM in another type of request, it shall supply the response data given in response to the ENVELOPE (CALL CONTROL).

#### 6.8.9 Result data object 2

When the ME issues a TERMINAL RESPONSE for a proactive command SET UP CALL, SEND SS or SEND USSD which has been modified by call control by SIM in another type of request, it shall supply the Result data object it would have supplied for the proactive command equivalent to the action requested by call control, and given in the Call control request data element.

#### 6.8.10 Card reader status

See TS 102 223 [37].

#### 6.8.11 Card ATR

See TS 102 223 [37].

#### 6.8.12 R-APDU

See TS 102 223 [37].

#### 6.8.13 Timer identifier

#### 6.8.14 Timer value

See TS 102 223 [37].

#### 6.8.15 AT Response

See TS 102 223 [37].

#### 6.8.16 Text string 2

When the ME issues a successful TERMINAL RESPONSE for a proactive command SET UP CALL or SEND SS which has been modified by "call control" by SIM into a USSD request ('05' result value), it shall supply the Text string2. The Text string2 shall contain the text returned within the Return Result message from the network for the USSD response. Text string2 is equivalent to the Text string in the Terminal Response to a SEND USSD command.

#### 6.8.17 Channel data

See TS 102 223 [37].

#### 6.8.18 Channel status

See TS 102 223 [37].

#### 6.8.19 Channel data length

See TS 102 223 [37].

#### 6.8.20 Bearer description

See TS 102 223 [37].

#### 6.8.21 Buffer size

See TS 102 223 [37].

#### 6.8.22 Service Availability

See TS 102 223 [37].

#### 6.8.23 Service Record

See TS 102 223 [37].

## 6.9 Proactive SIM session and ME display interaction

During a proactive session the ME display shall be refreshed by any display data contained in the first and each subsequent proactive command. The refresh shall occur once the ME has retrieved the proactive command using the Fetch instruction, following the proactive command pending status response.

If no proactive command is pending (status response of '90 00' following the Terminal Response), then the session releases the display back into ME control. If this session was terminated in a backwards move, and the session was initiated from an Envelope command containing a Menu Selection, it is recommended that the display returns to the Setup Menu.

If the text is to be sustained, the ME shall display the text of applicable DISPLAY TEXT commands beyond the sending of the TERMINAL RESPONSE and possibly beyond the end of the proactive session.

#### Handling of unknown, unforeseen and erroneous messages 6.10 See TS 102 223 [37].

#### Proactive commands versus possible Terminal response 6.11

The following table shows for each proactive command the possible terminal response returned (marked by a "•" character).

#### ETSI TS 151 014 V4.2.0 (2003-09)

										Proactive Command												
		RE- FRESH	MORE TIME	POLL INTER- VAL	POLLIN G OFF	SETUP EVENT LIST	SET UP CALL	SEND SS	SEND USSD	SEND SMS	SEND DTMF	LAUNC H BROWS ER		DISPLA Y TEXT	GET INKEY	GET INPUT	SELEC T ITEM	SET UP MENU	PRO- VIDE LOCAL INFO	TIMER MAN- AGE- MENT	SETUP IDLE MODE TEXT	
	Terminal response	'01'	'02'	'03'	'04'	'05'	'10'	'11'	'12'	'13'	'14'	'15'	'20'	'21'	'22'	'23'	'24'	'25'	'26'	'27'	'28'	
	Command performed successfully	•	•	•	•	•	•	•	•	•	•	•	•	•	•	•	•	•	•	•	•	
'01'	Command performed with partial comprehension	•	٠	•	•	٠	•	٠	٠	•	•	•	•	٠	•	٠	•	٠	•	•	•	
'02'	Command performed, with missing info	•	•	•	•	٠	•	•	٠	•	•	•	•	•	•	٠	•	•	•	•	•	
'03'	REFRESH performed with additional EFs read	•																				
'04'	Command performed succesfully, but requested icon could not be displayed						•	•	•	•	•		•	•	•	•	•	•				
'05'	Command performed, but modified by call control by SIM.						•	•	•													
'06'	Command performed successfully, limited service																	•				
'07'	Command performed with modification																					
'10'	Proactive SIM session terminated by user						•				•		•	•	•	•	٠					
'11'	Backward move in the proactive SIM session requested by the user													•	•	•	•					:
'12'	No response from user													•	•	•	•					
'13'	Help information required by the user														•	•	•					eq
'14'	USSD/SS Transact terminated by user						•	•	•													Continued
'20'	ME currently unable to process command	•	•	•	•	٠	•	•	•	•	•	•	•	•	•	•	٠	•	•	٠	•	nti'
'21'	Network currently unable to process command						•	•	•	•		٠										8
'22'	User did not accept the proactive command						٠					•										Ŭ
'23'	User cleared down call before connection or network release	1					•															
'24'	Action in contradiction with the current timer state	1																		٠		
'25'	Interaction with call control by SIM, temporary problem						•	•	•													
'26'	Launch Browser generic error											٠										
'30'	Command beyond MEs capabilities	•	٠	٠	•	٠	•	٠	٠	•	٠	•	٠	٠	٠	٠	٠	٠	٠	٠	•	
'31'	Command type not understood by ME	•	٠	٠	•	٠	•	٠	٠	•	٠	•	٠	٠	٠	٠	٠	٠	٠	٠	•	
'32'	Command data not understood by ME	•	•	•	•	٠	•	•	•	•	•	٠	•	•	•	•	٠	•	•	٠	•	
'33'	Command number not known by ME	٠	٠	٠	٠	٠	٠	٠	٠	٠	٠	٠	•	٠	٠	٠	٠	٠	٠	٠	٠	
'34'	SS Return Error						•	•														
'35'	SMS RPERROR									•												
'36'	Error, required values are missing	٠	٠	٠	٠	٠	٠	٠	٠	•	٠		•	٠	٠	٠	٠	٠	٠	٠	٠	
'37'	USSD return error								•													
'38'	Multiple Card command error																					
'39'	Interaction with call control by SIM or MO SM control by SIM, permanent problem.						•	•	•	•												
'3A'	Bearer Independent Protocol error																					

39

						Proac	tive Cor	nmand				
		CARD APDU	POWER ON CARD	POWER OFF CARD	GET READ- ER STATUS	RUN AT COMM- AND	LANG NOTIFI CA TION	OPEN CHANNEL	CLOSE CHANNEL	RECEIVE DATA	SEND DATA	GET CHANNEL STATUS
	Terminal response	'30'	'31'	'32'	'33'	'34'	'35'	'40'	'41'	'42'	'43'	'44'
'00'	Command performed successfully	•	•	•	•	•	•	•	•	•	•	•
'01'	Command performed with partial comprehension	•	•	•	•	•	•	•	•	•	•	•
'02'	Command performed, with missing info	•	•	•	•	•	•	•	•	•	•	•
'03'	REFRESH performed with additional EFs read											
'04'	Command performed succesfully, but requested icon could not be displayed							•	•	•	•	•
'05'	Command performed, but modified by call control by SIM.											
'06'	Command performed successfully, limited service											
'07'	Command performed with modification							•				
'10'	Proactive SIM session terminated by user							•	•	•	•	•
'11'	Backward move in the proactive SIM session requested by the user											
'12'	No response from user											
'13'	Help information required by the user											
'14'	USSD/SS Transact terminated by user											
'20'	ME currently unable to process command	•	•	•	•	•	•	•	•	•	٠	•
'21'	Network currently unable to process command							•			٠	
'22'	User did not accept the proactive command							•				
'23'	User cleared down call before connection or network release											
'24'	Action in contradiction with the current timer state											
'25'	Interaction with call control by SIM, temporary problem							•				
'26'	Launch Browser generic error											
'30'	Command beyond MEs capabilities	•	•	•	•	•	•	•	•	•	٠	•
'31'	Command type not understood by ME	•	•	•	•	•	•	•	•	•	•	•
'32'	Command data not understood by ME	•	٠	•	•	٠	٠	•	•	•	•	•
'33'	Command number not known by ME	•	•	•	•	•	•	•	•	•	•	•
'34'	SS Return Error											
'35'	SMS RPERROR											
'36'	Error, required values are missing	•	•	•	•	•	•	•	•	•	•	•
'37'												
'38'	Multiple Card command error	•	•	•	•							
'39'	Interaction with call control by SIM or MO SM control by SIM, permanent problem											
'3A'	Bearer Independent Protocol error							•	•	•	•	

## 7 Data download to SIM

## 7.1 SMS-PP data download

#### 7.1.1 Procedure

If the service "data download via SMS Point-to-point" is allocated and activated in the SIM Service Table (see TS 51.011 [20]), then the ME shall follow the procedure below:

- When the ME receives a Short Message with: protocol identifier = SIM data download, and data coding scheme = class 2 message,

or

when the ME receives a Short Message with:

protocol identifier=ANSI-136 R-DATA (see 3G TS 23.040 [30]) and data coding scheme = class 2 message, and the ME chooses not to handle the message (e.g. MEs not supporting EGPRS over TIA/EIA-136 do not need to handle the message),

then the ME shall pass the message transparently to the SIM using the ENVELOPE (SMS-PP DOWNLOAD) command as defined below.

- The ME shall not display the message, or alert the user of a short message waiting.
- The ME shall wait for an acknowledgement from the SIM.
- If the SIM responds with '90 00', the ME shall acknowledge the receipt of the short message to the network using an RP-ACK message.
- If the SIM responds with '93 00', the ME shall either retry the command or send back an RP-ERROR message to the network with the TP-FCS value indicating 'SIM Application Toolkit Busy' (see TS 23.040 [6]).
- If the SIM responds with '9F XX', the ME shall use the GET RESPONSE command to get the response data. The
  response data from the SIM will be supplied by the ME in the TP-User-Data element of the RP-ACK message it
  will send back to the network (see TS 23.040 [6] and TS 24.011 [9]). The values of protocol identifier and data
  coding scheme in RP-ACK shall be as in the original message.
- If the SIM responds with '6F XX', the ME shall send back an RP-ERROR message to the network with the TP-FCS value indicating "SIM data download error". The values of protocol identifier and data coding scheme in RP-ERROR shall be as in the original message.
- NOTE: The preferred way for a SIM application to indicate a Data Download error is by using the specific code '9E XX' as desribed in the following bullet point.
- If the ME has indicated in TERMINAL PROFILE that it supports the status word '9E XX' and if the SIM responds with '9E XX', the ME shall use the GET RESPONSE command to get the response data. The response data from the SIM will be supplied by the ME in the TP-User-Data element of the RP-ERROR message it will send back to the network (see TS 23.040 [6] and TS 24.011 [9]). The values of protocol identifier and data coding scheme in RP-ERROR shall be as in the original message. The value of the TP-FCS element of the RP-ERROR shall be "SIM data download error".

If the service "data download via SMS-PP" is not allocated and activated in the SIM Service Table, and the ME receives a Short Message with the protocol identifier = SIM data download and data coding scheme = class 2 message, then the ME shall store the message in  $EF_{SMS}$  in accordance with TS 51.011 [20].

NOTE: MEs not supporting SIM Application Toolkit are likely to store data download messages in EF<sub>SMS</sub>, as if they were normal short messages.

## 7.1.2 Structure of ENVELOPE (SMS-PP DOWNLOAD)

Direction: ME to SIM

The command header is specified in TS 51.011 [20].

Command parameters/data:

Description	Section	M/O	Min	Length
SMS-PP download tag	13.1	М	Y	1
Length (A+B+C)	-	М	Y	1 or 2
Device identities	12.7	М	Y	A
Address	12.1	0	N	В
SMS TPDU (SMS-DELIVER)	12.13	М	Y	С

- Device identities: the ME shall set the device identities to:

Source: Network Destination: SIM

- Address: The address data object holds the RP\_Originating\_Address of the Service Centre (TS-Service-Centre-Address), as defined in TS 24.011 [9].

Response parameters/data:

It is permissible for the SIM not to provide response data. If the SIM responds with '90 00' then no response parameter shall be available, otherwise the SIM shall respond with '9F XX' or '9E XX' and the following data is returned:

Byte(s)	Description	Length
1-X (X≤128)	SIM Acknowledgement	Х

## 7.2 Cell Broadcast data download

#### 7.2.1 Procedure

If the service "data download via SMS-CB" is allocated and activated in the SIM Service Table (see TS 51.011 [20]), then the ME shall follow the procedure below:

- When the ME receives a new Cell Broadcast message, the ME shall compare the message identifier of the Cell Broadcast message with the message identifiers contained in EF<sub>CBMID</sub>.
- If the message identifier is found in EF<sub>CBMID</sub>, the cell broadcast page is passed to the SIM using the ENVELOPE (CELL BROADCAST DOWNLOAD) command, defined below. The ME shall not display the message.
- If the message identifier of the incoming cell broadcast message is not found in EF<sub>CBMID</sub>, then the ME shall determine if the message should be displayed, by following the procedures in TS 23.041 [7] and TS 51.011 [20].
- If the SIM responds with '93 00', the ME shall consider that the Cell Broadcast page has not been delivered successfully. The ME may retry to deliver the same Cell Broadcast page.

The ME shall identify new cell broadcast pages by their message identifier, serial number and page values.

## 7.2.2 Structure of ENVELOPE (CELL BROADCAST DOWNLOAD)

Direction: ME to SIM

The command header is specified in TS 51.011 [20].

Command parameters/data:

Description	Section	M/O	Min	Length
Cell Broadcast Download tag	13.1	М	Y	1
Length (A+B)	-	М	Y	1 or 2
Device identities	12.7	М	Y	A
Cell Broadcast page	12.5	М	Y	В

 Device identities: the ME shall set the device identities to: Source: Network Destination: SIM

Response parameters/data: None for this type of ENVELOPE command.

## 8 Menu Selection

See TS 102 223 [37].

## 8.1 Procedure

If the service "menu selection" is allocated and activated in the SIM Service Table (see TS 51.011 [20]), then follow the procedure discribed in TS 102 223 [37].

## 8.2 Structure of ENVELOPE (MENU SELECTION)

See TS 102 223 [37].

## 9 Call Control and MO SMS control by SIM

## 9.1 Call Control by SIM

#### 9.1.1 Procedure for mobile originated calls

If the service "call control" is allocated and activated in the SIM Service Table (see TS 51.011 [20]), then the ME shall follow the procedure below:

- For all call set-up attempts (even those resulting from a SET UP CALL proactive SIM command, from the Bearer Independant Protocol proactive SIM commands where CSD is selected, or those occurring when another call is already in progress), the ME shall first pass the call set-up details (dialled digits and associated parameters) to the SIM, using the ENVELOPE (CALL CONTROL) command defined below. SIM applications should take into account the following two exceptions:
  - when the ME is managing automatic redial attempts, the ME may pass the call set-up details to the SIM for the first attempt only. The SIM can identify MEs which send ENVELOPE (CALL CONTROL) each time during redial attempts by evaluating the indication "Envelope Call Control always sent to the SIM during automatic redial mode" in the TERMINAL PROFILE. If the ME is sending ENVELOPE (CALL CONTROL) as part of a redial attempt, the call setup details shall be the same as the first with the exception of "Location Information" which shall be the current information;
  - when the user is dialling "112" or an emergency call code stored in  $EF_{ECC}$ , for which the ME sets up an emergency call instead of passing the call set-up details to the SIM.
- If the SIM responds with '90 00', the ME shall set up the call with the dialled digits and other parameters as sent to the SIM.
- If the SIM responds with '93 00', the ME shall not set up the call and may retry the command.

- If the SIM responds with '9F XX', the ME shall use the GET RESPONSE command to get the response data. The response data from the SIM shall indicate to the ME whether to set up the call as proposed, not set up the call, set up a call using the data supplied by the SIM, or instead send a supplementary service or USSD operation using the data supplied by the SIM. It is mandatory for the ME to perform the call set-up request and the supplementary service or USSD operation in accordance with the data from the SIM, if it is within the ME's capabilities to do so. If the SIM requires a call set-up or supplementary service or USSD operation that is beyond the ME's capabilities (e.g. the SIM maps a speech call to a data call, and the ME does not support data calls), then the ME shall not perform the call set-up request or supplementary service or USSD operation at all. It is possible for the SIM to request the ME to set up an emergency call by supplying the number "112" as the response data. If the SIM supplies a number stored in EF<sub>ECC</sub>, this shall not result in an emergency call.

In the case where the initial call set-up request results from a proactive command SET UP CALL:

- if the call control result is "not allowed", the ME shall inform the SIM using TERMINAL RESPONSE "interaction with call control by SIM or MO short message control by SIM, action not allowed".
- if the call set-up request is changed by call control in a supplementary service or USSD operation, and if the supplementary service or USSD operation is within the ME's capabilities, then the ME shall send this request to the network. The ME shall then send back a TERMINAL RESPONSE to the SET UP CALL command at the same time it would have done for the proactive command equivalent to the action requested by call control (i.e. SEND SS or SEND USSD). However, in that case, the TERMINAL RESPONSE shall contain the response data given in the response to ENVELOPE (CALL CONTROL) and a second Result TLV identical to the one given in response to the proactive command equivalent to the action requested by call control (i.e. SEND SSD). The mapping between the general result in the first Result TLV and the general result in the second Result TLV is given below :
  - the general result "command performed, but modified by call control by SIM" shall be given in the first Result TLV if the general result of the second Result TLV is '0X' or '1X'.
  - the general result "interaction with call control by SIM, temporary problem" shall be given in the first Result TLV if the general result of the second Result TLV is '2X'.
  - the general result "interaction with call control by SIM or MO short message control by SIM, permanent problem" shall be given in the first Result TLV if the general result of the second Result TLV is '3X'.
- if the call set-up request is changed by call control into a supplementary service or USSD operation, and if the supplementary service or USSD operation is beyond the ME's capabilities, then the ME shall send back a TERMINAL RESPONSE to the SET UP CALL command, without performing the supplementary service or USSD operation at all. In that case, the TERMINAL RESPONSE shall contain the response data given in the response to ENVELOPE (CALL CONTROL) and a second Result TLV identical to the one given in response to the proactive command equivalent to the action requested by call control (i.e. SEND SS or SEND USSD). The mapping between the general result in the first Result TLV and the general result in the second Result TLV is given below:
  - the general result "interaction with call control by SIM or MO short message control by SIM, permanent problem" shall be given in the first Result TLV, and the general result "command beyond ME's capabilities" shall be given in the second Result TLV.

If the ME supports the Last Number Dialled service, the ME shall update  $EF_{LND}$  with the call set-up details (digits string and associated parameters) corresponding to the initial user request.

The ME shall then follow the call set-up procedure defined in TS 04.08 [8] or the supplementary service or USSD operation procedure defined in TS 24.080 [10].

## 9.1.2 Procedure for Supplementary Services and USSD

If the service "call control" is allocated and activated in the SIM Service Table (see TS 51.011 [20]), then for all supplementary service and USSD operations (including those resulting from a SEND SS or SEND USSD proactive SIM command), the ME shall first pass the supplementary service or USSD control string (corresponding to the supplementary service or USSD operation and coded as defined in TS 02.30 [4], even if this SS or USSD operation has been performed via a specific menu of the ME) to the SIM, using the ENVELOPE (CALL CONTROL) command defined below. The ME shall also pass to the SIM in the ENVELOPE (CALL CONTROL) command the current serving cell.

#### 3GPP TS 51.014 version 4.2.0 Release 4

The SIM shall respond in the same way as for mobile originated calls. The ME shall interpret the response as follows:

- If the SIM responds with '90 00', the ME shall send the supplementary service or USSD operation with the information as sent to the SIM.
- If the SIM responds with '93 00', the ME shall not send the supplementary service or USSD operation and may retry the command.
- If the SIM responds with '9F XX', the ME shall use the GET RESPONSE command to get the response data. The response data from the SIM shall indicate to the ME whether to send the supplementary service or USSD operation as proposed, not send the SS or USSD operation, send the SS or USSD operation using the data supplied by the SIM, or instead set up a call using the data supplied by the SIM. It is mandatory for the ME to perform the supplementary service or USSD operation or the call set-up request in accordance with the data from the SIM, if it is within the ME's capabilities to do so. If the SIM requires a call set-up or supplementary service or USSD operation that is beyond the ME's capabilities (e.g. the SIM maps a USSD operation to a data call, and the ME does not support data calls), then the ME shall not the perform the call set-up request or supplementary service or USSD operation at all.

In the case where the initial SS or USSD request results from a proactive command SEND SS or SEND USSD:

- if the call control result is "not allowed", the ME shall inform the SIM using TERMINAL RESPONSE ("interaction with call control by SIM or MO short message control by SIM, action not allowed").
- if the SS or USSD request is changed by call control in a call set-up request, then the ME shall set up the call using the data given by the SIM, if it is within the ME's capabilities to do so. If the SIM requires a call set-up that is beyond the ME's capabilities (e.g. the SIM maps a USSD operation to a data call, and the ME does not support data calls), then the ME shall not set up the call at all. The ME shall send back a TERMINAL RESPONSE to the initial proactive command at the same time it would have done for the proactive command equivalent to the action requested by call control (i.e. SET UP CALL). However, in that case, the TERMINAL RESPONSE shall contain the response data given in the response to ENVELOPE (CALL CONTROL) and a second Result TLV identical to the one given in response to the proactive command equivalent to the action requested by call control (i.e. SET UP CALL). The mapping between the general result in the first Result TLV and the general result in the second Result TLV is the same as the one described in section 9.1.1.

If the ME supports the Last Number Dialled service, the ME shall update  $EF_{LND}$  with the supplementary service or USSD control string corresponding to the initial user request.

The ME shall then follow the supplementary service or USSD operation procedure defined in TS 24.080 [10] or the call set-up procedure defined in TS 04.08 [8].

#### 9.1.3 Indication to be given to the user

The SIM may optionally include an alpha-identifier in the response data to the ENVELOPE (CALL CONTROL) message, in order to inform the user at the time the response is received by the ME. The use of this alpha identifier by the ME is described in TS 102 223 [37] with the additional rules listed here:

- if the SIM responds with "allowed, with modifications", and the data supplied by the SIM is an SS String, and the modified request is within the ME's capabilities, then :
  - if the alpha identifier is provided by the SIM and is not a null data object, the ME shall use it to inform the user. The ME shall then not display the SS string given by the SIM. This is also an indication that the ME should not give any other information to the user on the changes made by the SIM to the initial user request;
  - if the alpha identifier is provided by the SIM and is a null data object (i.e. length = '00' and no value part), this is an indication that the ME should not give any information to the user on the changes made by the SIM to the initial user request. The ME shall not display the SS string given by the SIM. The ME should not modify the display corresponding to the initial user request;
  - if the alpha identifier is not provided by the SIM, the ME may indicate to the user that the initial user request has been changed.
- if the SIM responds with "allowed, with modifications" to a request by a proactive command SEND SS or SEND USSD, and the modified request is beyond the ME's capabilities, then the ME shall not give any information to the user on the fact that the modified request is beyond the ME's capabilities, and shall give a TERMINAL

RESPONSE to the proactive command (i.e. SEND SS or SEND USSD) as detailed in subsections 9.1.1 and 9.1.2. The responsibility to inform the user in this case lies with the SIM application which sent the proactive command.

#### 9.1.4 Interaction with Fixed Dialling Number

The procedure defined in TS 102 223 [37] for calls applies. In addition, it shall apply in the same way for supplementary service operations, the supplementary service control string being checked as if it was a called number.

The ME shall check the number (or the supplementary service control string) in accordance with TS 22.101 [ZZ].

#### 9.1.5 Support of Barred Dialling Number (BDN) service

The procedure defined in TS 102 223 [37] for calls applies. In addition, it shall apply in the same way for supplementary service operations, the supplementary service control string being checked as if it was a called number.

The ME shall check the number (or the supplementary service control string) in accordance with TS 22.101 [ZZ].

#### 9.1.6 Structure of ENVELOPE (CALL CONTROL)

Direction: ME to SIM

The command header is specified in TS 51.011 [20].

Command parameters/data:

Description	Section	M/O	Min	Length
Call control tag	13.1	М	Y	1
Length (A+B+C+D+E+F)	-	М	Y	1 or 2
Device identities	12.7	М	Y	A
Address or SS string or USSD string	12.1, 12.14 or 12.17	М	Y	В
Capability configuration parameters 1	12.4	0	N	С
Subaddress	12.3	0	N	D
Location information	12.19	М	N	E
Capability configuration parameters 2	12.4	0	N	F

- Device identities: the ME shall set the device identities to:

Source: ME Destination: SIM

- Address or SS string or USSD string: only one data object shall be sent to the SIM.

For a call set-up, the address data object is used and holds the Called Party Number, as defined in TS 04.08 [8], to which the ME is proposing setting up the call.

For a supplementary service, the SS string data object is used and holds the corresponding supplementary service.

For a USSD operation, the USSD string data object is used and holds the corresponding USSD control string.

SIM Applications and MEs should take into account that early implementations of SIM application Toolkit use the SS string data object for coding of USSD control strings (instead of the USSD string data object). This behaviour is only possible for USSD control strings consisting of digits (0-9,\*,#). The SIM can identify MEs having this early implementation by evaluating the indication "USSD string data object supported in Call Control" in the TERMINAL PROFILE. The ME can identify SIMs having this early implementation by evaluating the indication "USSD string data object supported in Call Control" in the SIM Service Table.

- Capability configuration parameters: Only used for a call set-up, this contains the Bearer capabilities that the ME is proposing to send to the network. The first capability configuration parameters corresponds to the bearer capability 1 information element of a mobile originating SETUP message, as defined in TS 04.08 [8]. The

second capability configuration parameters correspond to the bearer capability 2 information element of a mobile originating SETUP message, as defined in TS 04.08 [8]. If no capability configuration parameters are present, this shall indicate a speech call.

- Subaddress: Only used for a call set-up, this contains the called party subaddress that the ME is proposing to send to the network. If one is not present, this shall indicate that the ME is proposing not to send this information element to the network.
- Location information: This data object contains the identification (MCC, MNC, LAC, Cell Identity) of the current serving cell of the MS. The comprehension required flag of this data object in this command shall be set to '0'.

Response parameters/data:

It is permissible for the SIM to provide no response data, by responding with SW1 / SW2 = '90 00'. If the SIM does not provide any response data, then this shall have the same meaning as "allowed, no modification".

Description	Section	M/O	Min	Length
Call control result	-	М	Y	1
Length (A+B+C+D+E+F)	-	М	Y	1 or 2
Address or SS string or USSD string	12.1, 12.14 or 12.17	0	N	А
Capability configuration parameters 1	12.4	0	N	В
Subaddress	12.3	0	N	С
Alpha identifier	12.2	0	N	D
BC repeat indicator	12.42	M/O	N	E
Capability configuration parameters 2	12.4	0	N	F

- Call control result:

Contents: the command that the SIM gives to the ME concerning whether to allow, bar or modify the proposed call (or supplementary service operation).

Coding:

'00' = Allowed, no modification

'01' = Not allowed

'02' = Allowed with modifications

- Address or SS string or USSD string : Only one data object may be included if the SIM requests the call (or supplementary service or USSD operation) details to be modified.

The SIM should take into account that early implementations of SIM Application Toolkit in some MEs are unable to support coding of USSD control strings in the USSD string data object and the SIM should instead use the SS string data object. The SIM can identify MEs having this early implementation by evaluating the indication "USSD string data object supported in Call Control" in the TERMINAL PROFILE.

For a call set-up, if the address data object is not present, then the ME shall assume the Dialling number is not to be modified.

For a supplementary service, if the SS string data object is not present, then the ME shall assume that SS is not to be modified.

For a USSD operation, if the USSD string data object is not present, then the ME shall assume that the USSD operation is not to be modified.

- Capability configuration parameters: Only used for a call set-up, this data object is only required if the SIM requests the call details to be modified. The first capability configuration parameters corresponds to the bearer capability 1 information element of a mobile originating SETUP message, as defined in TS 04.08 [8]. The second capability configuration parameters corresponds to the bearer capability 2 information element of a mobile originating SETUP message, as defined in TS 04.08 [8]. The second capability configuration parameters are corresponds to the bearer capability 2 information element of a mobile originating SETUP message, as defined in TS 04.08 [8]. If the capability configuration parameters are not present, then the ME shall assume the parameters are not to be modified.
- Subaddress: Only used for a call set-up, this data object is only required if the SIM requests the call details to be modified. If the subaddress is not present, then the ME shall assume the called party subaddress is not to be

modified. If the subaddress supplied by the SIM is a null data object, then the ME shall not provide a called party subaddress to the network. A null data object shall have length = '00' and no value part.

- Alpha identifier: this data object is only required if the SIM requests a particular indication to be given to the user. The handling of this data object by the ME is described in section 9.1.3. The comprehension required flag of this data object shall be set to '0'.
- BC repeat indicator: indicates how the 2 associated bearers shall be interpreted. The two modes to manage the bearers are the "alternate way" or "sequential way". The change of bearer occurs on a network event. This BC repeat indicator is conditioned to the presence of the second capability configuration parameters and is coded as defined in TS 04.08 [8].

It is mandatory for the SIM to provide at least one of the optional data objects if it has set the Call control result to "allowed with modifications".

## 9.2 MO Short Message Control by SIM

#### 9.2.1 Description

If the service "MO Short Message Control" is allocated and activated in the SIM Service Table (see TS 51.011 [20]), then the ME shall follow the procedure below:

- For all MO short message attempts (even those resulting from a SEND SM proactive SIM command), the ME shall first pass the RP\_destination\_address of the service center and the TP\_Destination\_Address to the SIM, using the ENVELOPE (MO SHORT MESSAGE CONTROL) command defined below. The ME shall also pass to the SIM in the ENVELOPE (MO SHORT MESSAGE CONTROL) command the current serving cell
- If the SIM responds with '90 00', the ME shall send the short message with the addresses unchanged.
- If the SIM responds with '93 00', the ME shall not send the short message and may retry the command.
- If the SIM responds with '9F XX', the ME shall use the GET RESPONSE command to get the response data. The response data from the SIM shall indicate to the ME whether to send the short message as proposed, not send the short message or send a short message using the data supplied by the SIM. It is mandatory for the ME to perform the MO short message request in accordance with the data from the SIM.

The ME shall then follow the MO Short Message procedure defined in TS 24.011 [9].

In the case where the initial MO short message request results from a proactive command SEND SHORT MESSAGE, if the MO short message control result is "not allowed", the ME shall inform the SIM using TERMINAL RESPONSE, "interaction with call control by SIM or MO short message control by SIM, action not allowed".

#### 9.2.2 Structure of ENVELOPE (MO SHORT MESSAGE CONTROL)

Direction: ME to SIM

The command header is specified in TS 51.011 [20].

Command parameters/data:

Description	Section	M/O	Min	Length
MO Short Message control tag	13.1	М	Y	1
Length (A+B+C+D)	-	М	Y	1 or 2
Device identities	12.7	М	Y	A
Address data object 1	12.1	М	Y	В
Address data object 2	12.1	М	Y	С
Location information	12.19	М	Y	D

- Device identities: the ME shall set the device identities to:

Source: ME Destination: SIM

- Address data object 1 : this address data object 1 contains the RP\_Destination\_Address of the Service Center to which the ME is proposing to send the short message.
- Address data object 2 : this address data object 2 contains the TP\_Destination\_Address to which the ME is proposing to send the short message.
- Location information : this data object contains the identification (MCC, MNC, LAC, Cell Identity) of the current serving cell of the MS.

Response parameters/data:

It is permissible for the SIM to provide no response data, by responding with SW1 / SW2 = '90 00'. If the SIM does not provide any response data, then this shall have the same meaning as "allowed, no modification".

Description	Section	M/O	Min	Length
MO short message control result	-	М	Y	1
Length (A+B+C)	-	М	Y	1 or 2
Address data object 1	12.1	0	N	A
Address data object 2	12.1	0	N	В
Alpha identifier	12.2	0	Ν	С

- MO Short Message control result:

Contents: the command that the SIM gives to the ME concerning whether to allow, bar or modify the proposed short message.

Coding:

'00' = Allowed, no modification

'01' = Not allowed

- '02' = Allowed with modifications
- Address data object 1: if the address data object 1 is not present, then the ME shall assume the RP\_Destination\_Address of the Service Center is not to be modified.
- Address data object 2: if the address data object 2 is not present, then the ME shall assume the TP\_Destination\_Address is not to be modified.
- Alpha identifier: this data object is only required if the SIM requests a particular indication to be given to the user. The handling of this data object by the ME is described in section 9.2.3.

The SIM shall provide the two optional address data objects if it has set the MO Short Message control result to "allowed with modifications".

#### 9.2.3 Indication to be given to the user

The SIM may optionally include an alpha-identifier in the response data to the ENVELOPE (MO SHORT MESSAGE CONTROL) message, in order to inform the user at the time the response is received by the ME. The use of this alpha identifier by the ME is identical to the one described in section 9.1.3 relative to call control by SIM.

## 10 Timer Expiration

See TS 102 223 [37].

## 11 Event download

See TS 102 223 [37].

Regarding all the call events, the following equivalences shall apply :

- the "call setup message" is the SETUP message as defined in TS 24.008 [11],

- the "call connect message" is the CONNECT message as defined in TS 24.008 [11],
- the "disconnect messages" are the DISCONNECT, RELEASE, RELEASE COMPLETE messages as defined in TS 24.008 [11],
- the "NULL state" is the CC-U0 state as defined in TS 24.008 [11].

Regarding the location status event, the following equivalence shall apply :

- the "idle" state is the MM-IDLE state as defined in TS 24.008 [11].

Where events occur and the SIM responds with '93 00', the ME shall retry to deliver the event download messages to the SIM.

## 11.1 MT call event

See TS 102 223 [37].

## 11.2 Call connected event

See TS 102 223 [37].

## 11.3 Call disconnected event

See TS 102 223 [37].

#### 11.4 Location status event

See TS 102 223 [37].

#### 11.5 User activity event

See TS 102 223 [37].

#### 11.6 Idle screen available event

See TS 102 223 [37].

#### 11.7 Card reader status event

See TS 102 223 [37].

## 11.8 Language selection event

See TS 102 223 [37].

#### 11.9 Browser Termination event

See TS 102 223 [37].

### 11.10 Data available event

#### 11.11 Channel status event

See TS 102 223 [37].

## 11.12 Access Technology Change Event

See TS 102 223 [37].

#### 11.13 Display parameters changed event

See TS 102 223 [37].

## 11.14 Local Connection event

See TS 102 223 [37].

## 12 SIMPLE-TLV data objects

The coding of the TLV objects is as described in TS 102 223 [37], except when stated otherwise in the present document.

#### 12.1 Address

See TS 102 223 [37].

## 12.2 Alpha identifier

See TS 102 223 [37].

## 12.3 Subaddress

See TS 102 223 [37].

## 12.4 Capability configuration parameters

Byte(s)	Description	Length
1	Capability configuration parameters tag	1
2 to (Y-1)+2	Length (X)	Y
(Y-1)+3 to (Y-1)+X+2	Capability configuration parameters	X

Capability configuration parameters are coded as for  $EF_{CCP}$ . If it is being provided by the SIM, the SIM shall supply all information required to complete the Bearer Capability Information Element in the Call Set-up message (see TS 24.008 [11]). Any unused bytes at the end of the value part shall be coded 'FF'.

See TS 51.011 [20] for the coding of all EFs.

NOTE: The second byte of this TLV contains the Length of the TLV and the third byte contains the Length of the bearer capability contents, followed by the actual contents.

## 12.5 Cell Broadcast Page

Byte(s)	Byte(s) Description	
1	Cell Broadcast page tag	1
2	Length = '58' (88 decimal)	1
3 - 90	Cell Broadcast page	88

The Cell Broadcast page is formatted in the same way as described in TS 23.041 [7].

## 12.6 Command details

The content and the coding of the Command Details TLV object is defined in TS 102 223 [37], except for the following.

- The coding of the Command Qualifier is defined for the following commands:

Coding:

- · REFRESH:
  - '00' =SIM Initialization and Full File Change Notification;
  - '01' = File Change Notification;
  - '02' = SIM Initialization and File Change Notification;
  - '03' = SIM Initialization;
  - '04' = SIM Reset;
  - '05' to 'FF' = reserved values.
- SEND SS;

This byte is RFU.

- SEND USSD; This byte is RFU.
- GET INKEY,
  - bit 1: 0 = digits (0-9, \*, # and +) only
  - 1 =alphabet set;
  - bit 2: 0 = SMS default alphabet
  - 1 = UCS2 alphabet
  - bit 3: 0 = character sets defined by bit 1 and bit 2 are enabled
  - 1 = character sets defined by bit 1 and bit 2 are disabled and the "Yes/No" response is requested bits 4-7: = RFU
  - bit 8: 0 = no help information available
    - 1 = help information available
  - PROVIDE LOCAL INFORMATION
    - '00' = Location Information (MCC, MNC, LAC and Cell Identity)
    - '01' = IMEI of the ME
    - '02' = Network Measurement results
    - '03' = Date, time and time zone
    - '04' = Language setting
    - '05' = Timing Advance
    - '06' to 'FF' = Reserved

## 12.7 Device identities

See TS 102 223 [37].

## 12.8 Duration

#### 12.9 Item

See TS 102 223 [37].

#### 12.10 Item identifier

See TS 102 223 [37].

## 12.11 Response length

See TS 102 223 [37].

## 12.12 Result

For the general result byte coding the following values are defined in addition to or replacement of those in TS 102 223 [32]:

- '14' = USSD or SS transaction terminated by the user.
- '34' = SS Return Error;
- '35' = SMS RP-ERROR;
- '37' = USSD Return Error;
- '39' = Interaction with call control by SIM or MO short message control by SIM, permanent problem;
- Additional information.
  - Contents: For the general result "Command performed successfully", some proactive commands require additional information in the command result. This is defined in the clauses below. For the general result values '20', '21', '34', '35', '37', and '39', it is mandatory for the ME to provide a specific cause value as additional information, as defined in the clauses below. For other values, see TS 102 223 [32].

#### 12.12.1 Additional information for SEND SS

When the ME issues a successful COMMAND RESULT for a SEND SS proactive command, it shall also include the Operation Code and Parameters included in the Return Result component from the network, as additional information.

The first byte of the additional information shall be the SS Return Result Operation code, as defined in TS 24.080 [10].

The rest of the additional information shall be the SS Return Result Parameters, as defined in TS 24.080 [10].

#### 12.12.2 Additional information for ME problem

For the general result "ME currently unable to process command", it is mandatory for the ME to provide additional information, the first byte of which to be as defined below:

- '00' = No specific cause can be given;
- '01' = Screen is busy;
- '02' = ME currently busy on call;
- '03' = ME currently busy on SS transaction;
- '04' = No service;
- '05' = Access control class bar;
- '06' = Radio resource not granted;
- '07' = Not in speech call;
- '08' = ME currently busy on USSD transaction;
- '09' = ME currently busy on SEND DTMF command.

All other values shall be interpreted by the SIM as '00'. The coding '00' shall only be used by the ME if no others apply.

#### 12.12.3 Additional information for network problem

For the general result "network currently unable to process command", it is mandatory for the ME to provide additional information. The first byte shall be the cause value of the Cause information element returned by the network (as defined in TS 04.08 [8]). Bit 8 shall be set to '1'. One further value is defined:

- '00' = No specific cause can be given.

All other values shall be interpreted by the SIM as '00'. The coding '00' shall only be used by the ME if no others apply.

#### 12.12.4 Additional information for SS problem

For the general result "SS Return Error", it is mandatory for the ME to provide additional information. The first byte shall be the error value given in the Facility (Return result) information element returned by the network (as defined in TS 24.080 [10]). One further value is defined:

- '00' = No specific cause can be given.

All other values shall be interpreted by the SIM as '00'. The coding '00' shall only be used by the ME if no others apply.

#### 12.12.5 Additional information for SMS problem

For the general result "SMS RP-ERROR", it is mandatory for the ME to provide additional information. The first byte shall be the cause value given in the RP-Cause element of the RP-ERROR message returned by the network (as defined in TS 24.011 [9]), with bit 8 = 0. One further value is defined:

- '00' = No specific cause can be given.

All other values shall be interpreted by the SIM as '00'. Specific cause '00' shall only be used by the ME if no others apply.

#### 12.12.6 Not used

#### 12.12.7 Additional information for USSD problem

For the general result "USSD Return Error", the ME shall provide additional information. The first byte shall be the error value given in the Facility (Return result) information element returned by the network (as defined in TS 24.080 [10]). One further value is defined:

- '00' = No specific cause can be given.

All other values shall be interpreted by the SIM as '00'.

The coding '00' shall only be used by the ME if no others apply.

# 12.12.8 Additional information for interaction with call control or MO SM control

For the general result "interaction with call control by SIM or MO short message control by SIM, permanent problem", it is mandatory for the ME to provide additional information, the first byte of which to be as defined below:

- '00' = No specific cause can be given;
- '01' = Action not allowed;
- '02' = The type of request has changed.

All other values shall be interpreted by the SIM as '00'. The coding '00' shall only be used by the ME if no others apply.

#### 12.12.9 Additional information for MultipleCard commands

#### 12.12.10 Additional information for Launch Browser problem

See TS 102 223 [37].

#### 12.12.11 Additional information for Bearer Independent Protocol

See TS 102 223 [37].

## 12.13 SMS TPDU

Byte(s)	Description	Length
1	SMS TPDU tag	1
2 to (Y-1)+2	Length (X)	Y
(Y-1)+3 to (Y-1)+X+2	SMS TPDU	Х

The TPDU is formatted as described in TS 23.040 [6].

Where the TPDU is being sent from the SIM to the ME (to be forwarded to the network), and where it includes a TP-Message-Reference which is to be incremented by the ME for every outgoing message, the TP-Message-Reference as provided by the SIM need not be the valid value. TP-Message-Reference shall be checked and corrected by the ME to the value described in TS 23.040 [6].

## 12.14 SS string

Byte(s)	Description	Length
1	SS string tag	1
2 to (Y-1)+2	Length (X)	Y
(Y-1)+3	TON and NPI	1
(Y-1)+4 to	SS or USSD string	X - 1
(Y-1)+X+2		

TON/NPI and SS or USSD control string are coded as for  $EF_{ADN}$ , where the ADN record relates to a Supplementary Service Control string. See TS 51.011 [20] for the coding of  $EF_{ADN}$ .

## 12.15 Text string

Content and coding is defined TS 102 223 [37], with the following requirement :

Data coding scheme is coded as for SMS Data coding scheme defined in TS 23.038 [5]. Parts of the data coding scheme other than the character set indication shall be ignored.

## 12.16 Tone

See TS 102 223 [37]. Excepted for the following:

Coding of the ME proprietary tones:

- '10' General beep
- '11' Positive acknowledgement tone
- '12' Negative acknowledgement or error tone

All other values are reserved.

NOTE: Standard supervisory tones for 3G are specified in TS 22.001 [22].

## 12.17 USSD string

Byte(s)	Description	Length
1	USSD string tag	1
2 to (Y-1)+2	Length (X)	Y
(Y-1)+3	Data coding scheme	1
(Y-1)+4 to	USSD string	X-1
(Y-1)+X+2		

The Data coding scheme is coded as for Cell Broadcast defined in TS 23.038 [5]. The coding of the USSD string is defined in TS 02.30 [4].

## 12.18 File List

Byte(s)	Description	Length
1	File List tag	1
2 to (Y-1)+2	Length (X) of bytes following	Y
(Y-1)+3	Number of files (n)	1
(Y-1)+4 to	Files	X-1
(Y-1)+X+2		

Number of files:

This is the number of files that will be described in the following list.

Files:

Full paths are given to files. Each of these shall be at least 4 octets in length (e.g. '3F002FE2' or '3F007F206FAD'). Each entry in the file description is composed of two bytes, where the first byte identifies the type of file (see TS 51.011 [20]).

An entry in the file description shall therefore always begin with '3FXX'. There can be any number of Dedicated File entries between the Master File and Elementary File. There shall be no delimiters between files, as this is implied by the fact that the full path to any EF starts with '3FXX' and ends with an Elementary type file.

## 12.19 Location Information

Byte(s)	Description	Length
1	Location Information tag	1
2	Length = '07'	1
3 - 5	Mobile Country & Network Codes (MCC & MNC)	3
6 - 7	Location Area Code (LAC)	2
8 - 9	Cell Identity Value (Cell ID)	2

The mobile country code (MCC), the mobile network code (MNC), the location area code (LAC) and the cell ID are coded as in TS 04.08 [8].

## 12.20 IMEI

See TS 102 223 [37].

## 12.21 Help Request

## 12.22 Network Measurement Results

Byte(s)	Description	Length
1	Network Measurement Results tag	1
2	Length = '10'	1
3 – 18	Network Measurement Results	16

The Network Measurement Results are coded as for the Measurement Results information element in TS 04.08 [8], starting at octet 2 (the IEI is removed, as this information is duplicated by the data object tag).

## 12.23 Default Text

See TS 102 223 [37].

## 12.24 Items Next Action Indicator

See TS 102 223 [37].

## 12.25 Event list

Content and coding is defined TS 102 223 [37], with the following exception:

Coding of events:

- '0B' to 'FF' = RFU

#### 12.26 Cause

Byte(s)	Description	Length
1	Cause tag	1
2	Length (X) of bytes following. X=0, or $2 \le X \le 30$ .	1
3 to X+2	Cause	Х

The Cause data object is coded as for the Cause call control information element in TS 04.08 [8], starting at octet 3 (the IEI and Length information are removed, as this information is duplicated by the data object tag and length).

Radio Link Timeout is indicated by the Cause data object having a value part of zero length (only the Tag and Length components are sent).

## 12.27 Location status

See TS 102 223 [37].

## 12.28 Transaction identifier

Byte(s)	Description	Length
1	Transaction identifier tag	1
2	Length (X) of bytes following	1
3 to X+2	Transaction identifier list	Х

- Transaction identifier list

Contents: A list of transaction identifiers, of variable length. Each byte in the list defines a transaction identifier. Each transaction identifier shall not appear more than once within the list.

Coding: Each byte in the transaction identifier list shall be coded as defined below: bits 1 to 4 = RFU bits 5 to 7 = TI value

bit 8 = TI flag

TI value and TI flag are coded as defined in TS 24.007 [23].

## 12.29 BCCH channel list

Byte(s)	Description	Length
1	BCCH channel list tag	1
2	Length (X) of bytes following	1
3 to X+2	BCCH channel list	Х

#### - BCCH channel list

Contents: the list of absolute RF channels for BCCH carriers, as known by the ME from the SYSTEM INFORMATION messages. The BCCH channel list is composed of one to three BCCH channel sub lists, each sub list is derived from the set of frequencies defined by reference neighbour cells description information element or elements. In the latter case the set is the union of the different subsets defined by the neighbour cells description information elements (see TS 04.08 [8]). The length of the BCCH channel list field depends on the length of the received BCCH channel list derived from the different SYSTEM INFORMATION messages to be considered.

Coding: Each ARFCN is represented by 10 bits. Spare bit(s) are to be filled with 0.

	Bit 8	Bit 7	Bit 6	Bit 5	Bit 4	Bit 3	Bit 2	Bit 1
Byte 1				ARFCN#1	(high part)			
Byte 2	ARFCN#1	(low part)			ARFCN#2	(high part)		
Byte 3		ARFCN#2	(low part)			ARFCN#3	(high part)	

Byte X-1	ARFCN#m-1 (low part)	ARFCN#m (high part)		
Byte X	ARFCN#m (low part)	Spare bit Spare bit		
		(0) (0)		

SIM applications should take into account that early implementations of SIM application toolkit may have coded this field differently, because of an inconsistancy between the content and the coding of this element in previous versions of 11.14. The SIM is able to identify MEs that are using the coding described above by evaluating the indication "BCCH Channel List coding" in the TERMINAL PROFILE command.

## 12.30 Call control requested action

See TS 102 223 [37].

#### 12.31 Icon Identifier

See TS 102 223 [37].

## 12.32 Item Icon Identifier list

See TS 102 223 [37].

## 12.33 Card reader status

#### 12.34 Card ATR

This subclause applies only if class "a" is supported. See TS 102 223 [37].

## 12.35 C-APDU

This subclause applies only if class "a" is supported. See TS 102 223 [37].

## 12.36 R-APDU

This subclause applies only if class "a" is supported.

See TS 102 223 [37].

#### 12.37 Timer identifier

See TS 102 223 [37].

## 12.38 Timer value

See TS 102 223 [37].

## 12.39 Date-Time and Time zone

See TS 102 223 [37].

## 12.40 AT Command

This subclause applies only if class "b" is supported.

Byte(s)	Description	Length
1	AT Command tag	1
2 to (Y-1)+2	Length (X)	Y
(Y-1)+3 to (Y-1)+3+X-1		

Contents: The AT Command string is structured exactly as the AT Command line as defined in TS 27.007 [27], which may contain single or concatenated AT commands.

## 12.41 AT Response

This subclause applies only if class "b" is supported.

Byte(s)	Description	Length
1	AT Response tag	1
2 to (Y-1)+2	Length (X)	Y
(Y-1)+3 to (Y-1)+3+X-1	AT Response string	Х

Contents: The AT Response string is structured exactly as the response to a command line as defined in TS 27.007 [27], which may contain single or concatenated responses appropriate to the issued AT command.

If the AT Response string is longer than the maximum length capable of being transmitted to the SIM then the AT Response string shall be truncated to this length by the ME.

## 12.42 BC Repeat indicator

Byte(s)	Description	Length
1	BC repeat indicator tag	1
2	Length	1
3	BC repeat indicator values	1

Contents : The BC repeat indicator is structured exactly as defined in TS 04.08 [08], which may be alternate mode or sequential mode.

Coding : '01' = Alternate mode; '03' = Sequential mode

## 12.43 Immediate response

See TS 102 223 [37].

## 12.44 DTMF string

See TS 102 223 [37].

## 12.45 Language

See TS 102 223 [37].

## 12.46 Timing Advance

Byte(s)	Description	Length
1	Timing Advance tag	1
2	Length = '02'	1
3	ME Status	1
4	Timing Advance	1

Coding of ME status:

'00' = ME is in the idle state '01' = ME is not in idle state

'02' to'FF'= reserved values

The Timing Advance is coded as for the Timing Advance information element in TS 04.08 [8], starting at octet 2 (the IEI is removed, as this information is duplicated by the data object tag).

## 12.47 Browser Identity

See TS 102 223 [37].

#### 12.48 URL

See TS 102 223 [37].

#### 12.49 Bearer

Byte(s)	Description	Length
1	Bearer tag	1
2 to (Y + 1)	Length (X)	Y
(Y+2) to (Y + X +1)	List of bearers in order of priority requested	Х

The ME shall use this list to choose which bearers are allowed in order of priority.

Coding of the bearers :

```
'00' = SMS ;
'01' = CSD ;
'02' = USSD ;
'03' = GPRS ;
'04' to 'FF' = RFU.
```

## 12.50 Provisioning File Reference

See TS 102 223 [37].

## 12.51 Browser Termination Cause

See TS 102 223 [37].

## 12.52 Bearer description

Byte(s)	Description	Length
1	Bearer description tag	1
2	Length (X+1)	1
3	Bearer type	1
4 to (3+X)	Bearer parameters	Х

- Bearer Type coding: in addition to the values defined in TS 102 223 [32], the following are defined:

- '01' = CSD;
- '02' = GPRS / 3G packet service;

- Bearer parameters coding: see the following clauses for 2G specific technologies.

#### 12.52.1 Bearer parameters for CSD

Contents: parameters specific to the bearer.

The default values of the subparameters are manufacturer specific since they depend on the purpose of the device and data services provided by it. Not all combinations and values of these subparameters are supported by GSM (refer TS 22.002 [30]).

X (length of parameters) = 3.

Coding:

- The following values are as defined in the TS 27.007 [27] for the select service bearer type "+CBST" extended command. They are coded in hexadecimal.
- byte 4 Data rate: same as the "speed" subparameter defined in TS 27.007 [27].
- byte 5 bearer service: same as the "name" subparameter defined in TS 27.007 [27].
- byte 6 connection element: same as the "ce" subparameter defined in TS 27.007 [27].

#### 12.52.2 Bearer parameters for GPRS / packet service

Contents : parameters describing the Quality of Service (QoS) and the type of PDP. This is an element of the PDP context.

The default values of the subparameters are manufacturer specific since they depend on the purpose of the device and data services provided by it. Not all combinations and values of these subparameters are supported by GSM (refer TS 22.002 [30]).

X (length of parameters) = 6.

Coding: The following values are as defined in TS 27.007 [27], for the quality of Service profile requested "+CGQREQ" extended command. They are coded in hexadecimal.

- Coding of Byte 4 Precedence class: same as the "precedence" subparameter, defined in TS 27.007 [27].
- Coding of Byte 5 Delay class: same as the "delay" subparameter, defined in TS 27.007 [27].
- Coding of Byte 6 Reliability class: same as the "reliability" subparameter, defined in TS 27.007 [27].
- Coding of Byte 7 Peak throughput class: same as the "peak" subparameter, defined in TS 27.007 [27].
- Coding of Byte 8 Mean throughput class: same as the "mean" subparameter, defined in TS 27.007 [27].
- Coding of Byte 9 Packet data protocol type:
  - '02' = IP (Internet Protocol, IETF STD 5);
  - all other values are reserved.

#### 12.53 Channel data

This subclause applies only if class "e" is supported.

See TS 102 223 [37].

#### 12.54 Channel data length

This subclause applies only if class "e" is supported.

## 12.55 Buffer size

This subclause applies only if class "e" is supported. See TS 102 223 [37].

## 12.56 Channel status

This subclause applies only if class "e" is supported. See TS 102 223 [37].

## 12.57 Card reader identifier

This subclause applies only if class "a" is supported.

See TS 102 223 [37].

## 12.58 Other Address

See TS 102 223 [37].

## 12.59 SIM/ME interface transport level

See TS 102 223 [37].

## 12.60 Void

## 12.61 Network Access Name

Byte(s)	Description	Length
1	Network Access Name tag	1
2	Length (X)	1
3 to 3+X-1	Network Access Name	Х

- Content: The Network Access Name is used to identify the Gateway entity, which provides interworking with an external packet data network. For GPRS, the Network Access Name is an APN.
- Coding: As defined in TS 23.003 [36].

## 12.62 Service Record

See TS 102 223 [37].

## 12.63 Device Filter

See TS 102 223 [37].

## 12.64 Service Search

## 12.65 Attribute Information

See TS 102 223 [37].

#### 12.66 Service Availability

See TS 102 223 [37].

## 12.67 Remote Entity Address

See TS 102 223 [37].

## 13 Tag values

This clause specifies the tag values used to identify the BER-TLV and SIMPLE-TLV data objects used in this specification, in addition to those defined in TS 102 223 [37].


## 13.1 BER-TLV tags in ME to SIM direction

Description	Length of tag	Value
SMS-PP download tag	1	'D1'
Cell Broadcast download tag	1	'D2'
MO Short message control tag (if (MOSMcontrol is	1	'D5'
supported)		

## 13.2 BER-TLV tags in SIM TO ME direction

No additional tag is defined for the SIM application.

## 13.3 SIMPLE-TLV tags in both directions



CR: Comprehension required for this object.

Unless otherwise stated, for SIMPLE-TLV data objects it is the responsibility of the SIM application and the ME to decide the value of the CR flag for each data object in a given command.

Handling of the CR flag at the receiving entity is described in subclause 6.10.

CR	Value
Comprehension required	1
Comprehension not required	0

Description	Length of tag	Tag value, bits 1-7 (Range: '01' - '7E')	Tag (CR and Tag value)
SS string tag	1	'09'	'09' or '89'
USSD string tag	1	'0A'	'0A' or '8A'
SMS TPDU tag	1	'0B'	'0B' or '8B'
Cell Broadcast page tag	1	'0C'	'0C' or '8C'
Cause tag	1	'1A'	'1A' or '9A'
Transaction identifier tag	1	'1C'	'1C' or '9C'
BCCH channel list tag	1	'1D'	'1D' or '9D'
BC Repeat Indicator tag	1	'2A'	'2A' or 'AA'
Timing Advance tag	1	'2E'	'2E' or 'AE'
Card reader identifier tag class "a"	1	'3A'	'3A' or 'BA'
not used	1	'3B'	-
SIM/ME interface transport level tag class "e"	1	'3C'	'3C' or 'BC'
not used	1	'3D'	-
Other address (data destination address) tag class "e"	1	'3E'	'3E' or 'BE'
Reserved for use in 3GPP TS 31.111		'3F' to '46'	
Network Access Name tag	1	'47'	'47' or 'C7'
Reserved for 3GPP2 (CDMA-SMS-TPDU)	1	'48'	'48' or 'C8'
Reserved for use in 3GPP TS 31.111		'49'	'49' or 'C9'
Reserved for TIA/EIA-136	1	'60'	'60' or 'E0'
Reserved for TIA/EIA-136	1	'61'	'61' or 'E1'

## 13.4 Type of Command and Next Action Indicator

The table below shows the values which shall be used for Type of Command coding (see subclause 12.6) and Next Action Indicator coding (see subclause 12.24) in addition to those defined in TS 102 223 [37].

Value	Name	used for Type of Command coding	used for Next Action Indicator coding
'11'	SEND SS	Х	Х
'12'	SEND USSD	Х	Х
	Reserved		
'47'			

# 14 Allowed Type of command and Device identity combinations

Only certain types of commands can be issued with certain device identities. These are defined below:

Command description	Source	Destination
CALL CONTROL	ME	SIM
CELL BROADCAST DOWNLOAD	Network	SIM
COMMAND RESULT	ME	SIM
CLOSE CHANNEL class "e"	SIM	Channel x
DISPLAY TEXT	SIM	Display
EVENT DOWNLOAD		Display
- MT call	Network	SIM
- Call connected at near end (MT call)	ME	SIM
- Call connected at far end (MO call)	Network	SIM
- Call disconnected at near end	ME	SIM
- Call disconnected at far end	Network	SIM
- Location status	ME	SIM
- User activity	ME	SIM
- Idle screen available	Display	SIM
- Card reader status class "a"	ME	SIM
- language selection	ME	SIM
- Data available class "e"	ME	SIM
- Channel status class "e"	ME	SIM
GET CHANNEL STATUS class "e"	SIM	ME
GET INKEY	SIM	ME
GET INPUT	SIM	ME
GET READER STATUS class "a"	SIM	
- If card reader status requested	SIM	ME
- If card reader identifier requested	SIM	card reader x
LANGUAGE NOTIFICATION	SIM	ME
LAUNCH BROWSER class "c"	SIM	ME
MENU SELECTION	Keypad	SIM
MO SHORT MESSAGE CONTROL	ME	SIM
MORE TIME	SIM	ME
OPEN CHANNEL class "e"	SIM	ME
PERFORM CARD APDU class "a"	SIM	Card reader x
	SIM	
		Earpiece (see note)
POLLING OFF	SIM	ME ME
	SIM	
POWER ON CARD class "a"	SIM	Card reader x
POWER OFF CARD class "a"	SIM	Card reader x
PROFILE DOWNLOAD	ME	SIM
PROVIDE LOCAL INFORMATION	SIM	ME
RECEIVE DATA class "e"	SIM	Channel x
REFRESH	SIM	ME
RUN AT COMMAND class "b"	SIM	ME
SELECT ITEM	SIM	ME
SEND DATA class "e"	SIM	Channel x
SEND DTMF	SIM	Network
SEND SHORT MESSAGE	SIM	Network
SEND SS	SIM	Network
SEND USSD	SIM	Network
SET UP CALL	SIM	Network
SET UP EVENT LIST	SIM	ME
SET UP IDLE MODE TEXT	SIM	ME
SET UP MENU	SIM	ME
SMS-PP DOWNLOAD	Network	SIM
		ME
TIMER MANAGEMENT TIMER EXPIRATION	SIM	SIM
NOTE: The ME may route the tone to other loudsp	peakers (external ringer, car kit)	ii more appropriate.

# 15 Security requirements

TS 03.48 [24] specifies standardised methods of securing the content of application messages to and from the SIM Application Toolkit. If it is necessary to secure application messaging to Toolkit applications, then TS 03.48 [24] may be used.

## Annex A (normative): Support of SIM Application Toolkit by Mobile Equipment

Support of SIM Application Toolkit is optional for Mobile Equipment. However, if an ME states conformancy with a specific GSM release, it is mandatory for the ME to support all functions of that release.

The support of letter classes, which specify mainly ME hardware dependent features, is optional for the ME and may supplement the SIM Application Toolkit functionality described in this document. If an ME states conformancy to a letter class, it is mandatory to support all functions within the respective letter class.

Letter classes	Command/function description
а	Proactive command: GET READER STATUS
	Proactive command: PERFORM CARD APDU
	Proactive command: POWER ON CARD
	Proactive command: POWER OFF CARD
	Event download: Card reader status
b	Proactive command: RUN AT COMMAND
С	Proactive command: LAUNCH BROWSER
	Event download: Browser termination
d	Soft key support
е	Proactive command: OPEN CHANNEL
	Proactive command: CLOSE CHANNEL
	Proactive command: RECEIVE DATA
	Proactive command: SEND DATA
	Proactive command: GET CHANNEL STATUS
	Event download: Data available
	Event download: Channel status
f	Proactive command: SERVICE SEARCH
	Proactive command: GET SERVICE INFORMATION
	Proactive command: DECLARE SERVICE
	Event download: Local connection event

The table below indicates the commands of the optional letter classes:

Annex B (informative): Example command seque	ences for	proactive SIM	
This subclause shows example APDU sequences f		•	only.
Case 1: Proactive SIM request following a norm	nal command fro	om the ME	
ME	SI	М	
Normal command	L	Normal Data, if any	'91' lgth
[Possible "normal GSM operation" comma	nd/response pairs	]	
FETCH	L	Proactive SIM command	'90' '00'
[Possible "normal GSM operation" comma	nd/response pairs	]	
[ME performs command]			
TERMINAL RESPONSE (OK)			'90' '00'
Case 2: Proactive SIM request following a (poll	ling) STATUS co	mmand from the ME	
ME	SI	М	
STATUS command	L	Normal Data on DF	'91' lgth
[Possible "normal GSM operation" comma	nd/response pairs	]	
FETCH	L	Proactive SIM command	'90' '00'
[Possible "normal GSM operation" comma	nd/response pairs	]	
[ME performs command]			
TERMINAL RESPONSE (OK)			'90' '00'
Case 3: STATUS command from ME, not follo	wed by any proa	ctive SIM request	
ME	SI	м	
STATUS command	1	Normal Data on DF	'90' '00'
Case 4: Unsuccessful proactive SIM request, for	llowed by SIM a	sking the ME to retry	<u> </u>
ME	SI	м	
Normal command			

Normal Data, if any

'91' lgth

[Possible "normal GSM operation" command/resp	oonse pairs]		
FETCH			
	Proactive SIM command	'90'	'00'
[Possible "normal GSM operation" command/resp	oonse pairs]		
[ME performs command]			
TERMINAL RESPONSE (temporary problem)	1		
TERMINAL RESPONSE (Cemporary problem)		'91'	lgth
[Possible "normal GSM operation" command/resp	oonse pairs]		
	•		
FETCH	Repeat of proactive SIM comman	ıd '90'	'00'
[Possible "normal GSM operation" command/resp	ponse paire]	I	<u>.</u>
[ME performs command]	onse pansj		
TERMINAL RESPONSE (OK)		'90'	'00'
		50	
e 5: Unsuccessful proactive SIM request, and the S			
ME	SIM		
Normal command	Normal Data, if any	'91'	lgth
[Possible "normal GSM operation" command/resp	oonse nairs]		1
	onse pansj		
FETCH	Proactive SIM command	'90'	l . oo .
		50	00
[Possible "normal GSM operation" command/resp	oonse pairs]		
[ME performs command]			
TERMINAL RESPONSE (temporary problem)			
		'90'	'00'

# Annex C (informative): Example of DISPLAY TEXT Proactive SIM Command

## Annex D (normative): Structure of SIM Application Toolkit communications

72

## Annex E (informative): ME display in proactive SIM session

## Annex F (informative): Help information feature processing

See TS 102 223 [37].

74

# Annex G (informative): Monitoring of events

See TS 102 223 [37].

75

## Annex H (normative): Support of Multiple Card Operation

See TS 102 223 [37].

76

ETSI

## Annex I (informative): Multiple Card proactive command examples

77

## Annex J (informative): Bearer independent protocol proactive command examples

78

79

# Annex K (informative): WAP References

#### 80

## Annex L (informative): Change history

This annex lists all change requests approved for the present document since the first phase2+ version was approved by ETSI SMG and 3GPP TSG T.

leet ng#	Plenary tdoc	WG tdoc	VERS	CR	RV	PH	CAT	SUBJECT	Resulti Versio
18	263/96		2.0.0			r96		Final draft version GSM 11.14 approved	TS 11.1
									5.0.0
19	515/96	134/96	5.0.0	A001	2	r96	В	Enhancement of call control (refresh command)	5.1.0
s20	580/96	206/96	5.1.0	A002		r96	В	Barred Dialling Numbers	5.2.0
	703/96	208/96		A003		r96	B	Enhancement of REFRESH command	
	703/96 703/96	208/96 208/96		A004 A006		r96 r96	C B	Enhancement to the command DISPLAY TEXT Enhancement to the SIM Application Toolkit	
21	102/97		5.2.0		1		B		5.3.0
21	102/97	087/97 063/97	5.2.0	A007 A008	1	r96 r96	D	Ending of proactive session. Example of Proactive SIM Command	5.3.0
	102/97	049/97		A008 A009		r96	D	Editorial clarifications to Text	
22	357/97	151/97	5.3.0	A010		r96	F	General Result values : interpretation	5.4.0
22	357/97	171/97	5.5.0	A010	1	r96	D	Clarifications to the DISPLAY TEXT command	5.4.0
	357/97	176/97		A012	1	r96	D	Length indicator clarification of some simple TLV data obj.	
	357/97	172/97		A012	1	r96	D	Clarification of ME & SIM toolkit actions during REFRESH	
	357/97	178/97		A015	1	r96	F	Set Up Menu command without Item Data Object	
	357/97	169/97	1	A015		r96	F	Call control, corrections and editorial clarifications	
	357/97	170/97	1	A010		r96	C	Call Control : call set-up,SS and USSD operation	
	357/97	190/97	1	A018		r96	F	Call control,USSD operations	
23	789/97	284/97	5.4.0	A020	1	r97	В	Help information facility	5.5.0
	789/97	257/97	0.4.0	A020		r96	F	Corrections to Annex D	0.0.0
	789/97	263/97	1	A021		r96	F	Response data following an ENVELOPE command	
	789/97	280/97		A023	1	r96	F	Length of resp. data after SMS-PP ENVELOPE command	
	789/97	265/97		A024	•	r96	F	Clarification of the TP-Message Ref incrementation	
	789/97	266/97		A025		r96	F	Correction of the use of the Comprehension Required flag	
	789/97	267/97		A026		r96	F	DCS byte coding for send short message command	
	789/97	292/97		A027		r96	F	Concerning Annex C	
	789/97	274/97		A028		r96	F	Clarification of POLLING OFF command	
	789/97	275/97		A029		r96	F	Interaction between SIM toolkit and emergency calls	
	789/97	269/97		A030		r96	F	removal of setup menu	
	789/97	278/97		A031		r96	F	Clarification of result retry	
	789/97	251/97		A032		r96	F	Coding of simple TLV data objects	
	789/97	237/97		A033		r96	F	Interaction between proactive commands and FDN	
	789/97	254/97		A034		r96	F	Toolkit and ME display interaction	
	789/97	279/97		A035		r96	F	Poll interval	
	789/97	240/97		A036		r96	F	Clarifications to to REFRESH command.	
	789/97	282/97	]	A037	1	r96	F	Clarification of length and removal of padding	
	789/97	289/97	]	A038	1	r96	F	Correction to display text	
	789/97	290/97	l	A040	1	r96	F	Terminal response without command details	
	789/97	288/97	1	A041		r96	F	Number of possible ongoing proactive commands	
	789/97	291/97	4	A042		r96	F	Provide Local Information	
	789/97	276/97		A043		r96	F	Interaction with Last Number Dialled	
24	97-1124	97/362	5.5.0	A044		r96		high priority of DISPLAY TEXT	5.6.0
	97-0886	97/363	4	A045		r97		new type of DISPLAY TEXT and SET UP CALL	
	97-0886	97/373	4	A047	1	r97	D	Extension of the Annex on help information feature.	
	97-0886	97/367	1	A048		r97	С	Enhancement to PROVIDE LOCAL INFORMATION	
	97-0886	97/370	4	A049		r96	F	GET INPUT - Hidden text	
	97-0886	97/375	4	A050		r97	В	Default choice possibility for Get Input	
	97-0886	97/382	4	A051	2	r97	B	Improvement of the dialogue with the user	
	97-0886	97/352	4	A052		r97	С	cell identity available in call control by SIM	
	97-0886	97/377	4	A053		r96	F	Profile download	
	97-0886	97/380	-	A054		r97	В	send USSD	
	97-0886	97/381		A055		r97	В	MO SMS control by SIM	

## History table (continued)

Neet ng#	Plenary tdoc	WG tdoc	VERS	CR	RV	PH	CAT	SUBJECT	Resultin Version
-									
OTE								0 of every specification that contained at least one release '97 workiten nly be found in the version 6.x.y of this specification.	n. Thus
s25	98-0158	98p092	5.6.0	A046	1	r96	F	Proactive Commands versus possible Terminal Response	6.0.0
	98-0158	98p068		A056		r97	С	Indications to be given to the user	
	98-0158	98p071		A057		r96	F	Length of text string TLVs	
	98-0158	98p058		A058		r96	F	Corrections to Command results	
ļ	98-0158	98p076	_	A059		r97	F	MO SM control by SIM	
	98-0158	98p081	-	A060	1	r97	B	Previously selected item indication	
	98-0158	98p096		A061	1	r97	B	Event driven information	
-	98-0158 98-0158	98p106 98p098	-	A062 A063	1	r97 r96	B	Addition of UCS2 alphabet in the proactive commands PLAY TONE - addition of user abort while tone is playing	
ł	98-0158 98-0158	98p098 98p097		A063	1	r90	Г С	Addition of warning of incompleteness of class 3	
s26	98-0138 98-0399	98p097 98p229	6.0.0	A065	2	R98	В	Icons for proactive commands	7.0.0
520	98-0399	98p229 98p211	0.0.0	A065	2	R90 R97	F	Network not supporting / allowing call hold during the SET UP CALL	7.0.0
ŀ	98-0399	98p213		A069		R97	F	Correction to unknown tag value	
ŀ	98-0399	98p213		A000		R97	F	Item Identifier in TERMINAL RESPONSE to SELECT ITEM	
-	98-0399	98p216		A072		R97	F	Correction to PLAY TONE	
ŀ	98-0399	98p217	1	A073		R97	F	Network measurment results	-
ŀ	98-0399	98p219	1	A075		R97	F	Missing response code	1
ŀ	98-0399	98p242	1	A076	1	R97	F	SIM Toolkit Class Handling	1
Ī	98-0399	98p222	1	A077		R97	F	Addition of reference to TS 03.48	
ľ	98-0399	98p230		A078		R98	В	SELECT ITEM Menu / Data Selection enhancement	
Ī	98-0399	98p231		A079		R98	В	Operation of ME with multiple card readers	
Ī	98-0400	98p238		A081		R98	D	Deletion of all release 97 markers from the R98 version	
Ī	98-0399	98p249		A082		R97	F	RP-ACK RP-ERROR for SIM data download error	
Ī	98-0399	98p243		A083		R98	В	Timer management	
Ī	98-0399	98p252		A086		R98	С	Improvement of DISPLAY TEXT	
ſ	98-0399	98p256		A089	1	R97	F	clarification to FETCH command	
	98-0399	98p169		A090		R98	В	Extension of PROVIDE LOCAL INFO for date, time and timezone.	
527	98-0670	98p345	7.0.0	A094		R98	F	Additional info field mandatory in case of USSD Return Error result.	7.1.0
	98-0670	98p357		A098		R98	A	Clarification regarding the ME changing the contents of SIM commands e.g. SEND SMS	
ľ	98-0670	98p374		A100		R98	F	Clarification about USSD return result	
ľ	98-0670	98p377		A103		R98	F	Clarification of the '93 00' status response handling	
Ī	98-0670	98p378		A104		R98	В	New command - SETUP IDLE MODE TEXT	
Ī	98-0670	98p369		A108		R98	С	Handling of DTMF in SETUP CALL command	
	98-0670	98p389		A110		R98	F	Interaction between call control by SIM / MO short message control and proactive commands	
	98-0605			A111	4	R98	В	Enhancement to Proactive SIM that enables the SIM to issue AT commands	
28	P-99-185	08n119	7.1.0	A085	3	R98	В	Addition of a second alpha identifier to SET UP CALL	7.2.0
20	P-99-185		1.1.0	A085	5	R98		Clarification about USSD Return Result parameters in Terminal	- 1.2.0
	. 55-105	00p-02		////4		1.00		Response	
ľ	P-99-185	98p451	1	A115		R98	F	Call Control: Modified user request beyond ME's capabilities	
ŀ	P-99-185		1	A116		R98		Display of the items on the ME screen	1
ľ	P-99-185			A117		R98		USSD string coding	
ľ	P-99-185			A120		R98		Configuration parameters	7
Ī	P-99-185			A121		R98	D	USSD and call control Call	
Ī	P-99-185	9-99-073	]	A122		R98	F	Call control: Two bearer capability with BC repeat indicator	
Ī	P-99-185			A123		R98	F	Clarification to PROVIDE LOCAL INFO regarding NMR	
Ī	P-99-185			A124		R98	В	Sustained DISPLAY TEXT command	
	P-99-185			A126		R98	D	Clarification to PROVIDE LOCAL INFO (NMR in idle mode)	
Γ	P-99-185			A127		R98		Correction of reply to SEND USSD	_
	P-99-185	9-99-089	l	A129		R98		New proactive command "SEND_DTMF"	
	P-99-188		]	A132		R98		Deletion of \$()\$ release markers	_
				A134	1	R98	D	Deletion of references to class 1 and class 2	
	P-99-188 P-99-188			A134		R98		Incorporation of timer feature into class 3	

## History table (continued)

Meet ing#	Plenary tdoc	WG Tdoc	VERS	CR	RV	PH	CAT	SUBJECT	Resulting Version
s29	P-99-413	9-99-162	7.2.0	A128	5	R98	С	EF IMSI changes via data download or SIM toolkit application	8.0.0
	P-99-413	9-99-197		A140		R98	F	Clarification of TERMINAL RESPONSE in the case of an empty GET INPUT command	
	P-99-541			A141	1	R98	F	Correction of BCCH channel list in Network Measurement Results	
	P-99-413 P-99-413	9-99-209 9-99-164		A142 A136		R98 R99	F C	GET INKEY "Yes/No" shall not define keyboard mapping Language indication for PROVIDE LOCAL INFORMATION and event driven information	
	P-99-413	9-99-210		A137	1	R99	С	Timing Advance in PROVIDE LOCAL INFO	
	P-99-413	9-99-179		A138		R99	С	New response "limited service" in PROVIDE LOCAL INFO	
			8.0.0					Version 8.0.1 was produced as a result of a mistake made in the coding of the TERMINAL PROFILE during the production of v8.0.0	8.0.1
s30	P-99-671	9-99-306	8.0.1	A143	2	R99	В	New command: Language notification for SIM to notify ME about selected SIM Application Toolkit language	8.1.0
	P-99-671	9-99-295		A144		R99	D	Removal of numerical toolkit classes	
	P-99-671	9-99-289		A145		R99	F	Clarification of the '6F XX' response	
- 04	P-99-671	9-99-301	0.4.0	A146		R99	D	Execution time of SIM toollkit procedures	0.0.0
s31	P-00-138	9-00-0101	8.1.0	A149		R99	F	Correction on Transaction identifier tag	8.2.0
	P-00-138 P-00-138	9-00-0141		A150		R99	В	Addition of EIA/TIA-136 Teleservice Delivery	
	P-00-138 P-00-138	9-00-0109 9-00-0110		A151 A152		R99 R99	F	Clarification to service modification by Call Control	
							F	Correction to result value "USSD transaction terminated by user"	
	P-00-138	9-00-0111		A153		R99	-	Call Control and automatic redial mode	
	P-00-138 P-00-138	9-00-0138 9-00-0140		A155 A157		R99 R99	C C	Addition of soft keys support for SELECT ITEM. Addition of soft keys support for SET UP MENU	
	P-00-138	9-00-0140				R99 R99		Addition of SAT commands for bearer independent protocol	
	P-00-138 P-00-138	9-00-0142		A158 A159		R99 R99	B	Addition of GPRS data bearer for bearer independent protocol	
	P-00-138			A159 A160			B		
	P-00-138	9-00-0144 9-00-0145		A160		R99 R99	F	New proactive Command : LAUNCH BROWSER Correction on Allowed Type of command and Device identity	
				-				combinations	
	P-00-138	9-00-0150		A162		R99	F	MORE TIME usage clarification	
	P-00-138	9-00-0156		A163		R99	B	Display parameters in Profile download	
	P-00-138	9-00-0157		A164		R99	С	Get Reader Status : card reader identifier	
			8.2.0					The additions of CR A160 to subclause 6.6.26 were not correctly implemented in version 8.2.0. This is rectified in version 8.2.1.	8.2.1
s32	P-00-297	9-00-0220	8.2.1	A168		R99	Α	Correction of references in SET UP IDLE MODE TEXT	8.3.0
	P-00-297	9-00-0243		A169		R99	Α	Icon identifiers handling	
	P-00-297	9-00-0245		A170		R99	D	Addition of tag values	
	P-00-297	9-00-0267		A172	1	R99	Α	Correction of SELECT ITEM	
	P-00-297	9-00-0265		A173		R99	F	Addition of health warning ME storage on input	
	P-00-297	9-00-0270		A174		R99	F	Correction to display parameters in profile download	
	P-00-297	9-00-0197		A175		R99	Α	Correction of reference in REFRESH description	
	P-00-297	9-00-0272		A176		R99	F	Get Reader Status : correction to card reader identifier tag	
	P-00-297	9-00-0281		A177		R99	F	Correction of SAT commands for using GPRS in bearer independent protocol feature	
	P-00-297	9-00-0280		A178		R99	F	Clarification of ME/SIM interface for bearer independent protocol	
	GSM specifi changed the	cations, the c specification	hange r	equests r from "(	liste	ed bel 1 11.1	ow we	of the 3GPP in July 2000 to undertake responsibility for remaining ere approved by 3GPP TSG-T. This change in responsibility also 3GPP TS 11.14".	
FP-09			8.3.0	A184	<u> </u>	R99	F	Clarification for Alpha Identifier in PLAY TONE	8.4.0
		T3-000485		A186		R99	F	EVENT DOWNLOAD-MT call : correction of the sub-address description	
	TP-000149	T3-000468		A188		R99	F	correction to GET INPUT regarding number of response string variables	
ГР-10	TP-000202	T3-000641	8.4.0	A189	2	R99	F	Clarification of bearer independent related to GPRS	8.5.0
	TP-000202			A190	1	R99	F	Correction to device identity coding	
	TP-000202			A191		R99	F	Clarification of command qualifier related to LAUNCH BROWSER	
	TP-000202	T3-000618		A192		R99	F	Modification of general result for proactive command with user confirmation	
	TD 000000	T3-000634		A193		R99	F	General Clarification and Corrections	
ГР-11		T3-010209	8.5.0	A194		R99	F	Correction of Annex A: Support of USAT by Mobile Equipment	8.6.0

## History table (concluded)

Meet ing#	Plenary tdoc	WG tdoc	VERS	CR	RV	PH	CA T	SUBJECT	Resulting Version
TP-12	TP-010151	T3-010416	8.6.0	A196		R99	А	Clarification of min and max length for GET INPUT	8.7.0
	TP-010151	T3-010420		A198		R99	Α	Limitation of data field in the C-APDU and R-APDU data object	
	TP-010151	T3-010424		A200		R99	Α	REFRESH-SIM Initialization : correction of a reference	
	TP-010151	T3-010449		A201		R99	F	Correction of Annex J (Bearer independant protocol examples)	
TP-13	TP-010202	T3-010601	8.7.0	A202		R99	F	Addition of TIA/EIA 136 byte to terminal profile	8.8.0
	TP-010202	T3-010600		A203		R99	F	Alignment of 11.14 with 31.111 regarding interaction between FDN, SEND SMS and SEND SS	
	TP-010202	T3-010605		A204		R99	F	Alignment with 31.111	
	TP-010202	T3-010606		A205		R99	F	Corrections to OPEN CHANNEL commands	
	TP-010202	T3-010609		A206		R99	F	TLV object for the APN in the OPEN CHANNEL command	
	TP-010202	T3-010615		A207		R99	F	Corrections to SEND DATA commands and Channel Status Event	
TP-14	TP-010243	T3-010758	8.8.0	A208		R99	F	Miscellanous corrections	8.9.0
TP-15	TP-020064	T3-020110	8.9.0	A209		R99	F	Correction of Channel Status Simple TLV Tag Value	8.10.0
TP-16	TP-020111	T3-020353	8.10.0	A210		R99	F	Correction of Terminal Response references	8.11.0
		T3-020367		A211		R99	F	Correction to OPEN CHANNEL for GPRS	
TP-18	TP-020282	T3-020876	TS 11.14 8.11.0	A212		R99	F	Allow ME to reject Set Up Call with Called Party Subaddress when feature is not supported in ME and correction of a reference in the SET UP IDLE MODE TEXT TLV	TS 51.014 4.0.0
		T3-020877		A213		R99	F	Clarification of the usage of busy status response for Cell Broadcast, Event download and Menu Selection Envelope.	
		T3-020908		A214		R99	F	Clarification on Default Bearer Description	
		T3-020943		A215	1	Rel-4	F	Upgrade of TS 11.14 R99 to TS 51.014 Rel-4	
TP-19	TP-030020	T3-030154	4.0.0	001		Rel-4	F	Local Links correction	4.1.0
		T3-030153		002		Rel-4	F	Replacement of improper terms "UICC" and "11.11"	
TP-21	TP-030181	T3-030734	4.1.0	003		Rel-4	F	Correction of the Bearer Description for the Open Channel command	4.2.0

#### 84

# History

	Document history									
V4.0.0	December 2002	Publication								
V4.1.0	March 2003	Publication								
V4.2.0	September 2003	Publication								