ETSI TS 132 622 V5.1.0 (2003-06)

Technical Specification

Digital cellular telecommunications system (Phase 2+);
Universal Mobile Telecommunications System (UMTS);
Telecommunication management;
Configuration Management (CM);
Generic network resources Integration Reference Point (IRP):
Network Resource Model (NRM)
(3GPP TS 32.622 version 5.1.0 Release 5)



Reference
RTS/TSGS-0532622v510

Keywords
GSM, UMTS

ETSI

650 Route des Lucioles F-06921 Sophia Antipolis Cedex - FRANCE

Tel.: +33 4 92 94 42 00 Fax: +33 4 93 65 47 16

Siret N° 348 623 562 00017 - NAF 742 C Association à but non lucratif enregistrée à la Sous-Préfecture de Grasse (06) N° 7803/88

Important notice

Individual copies of the present document can be downloaded from: <u>http://www.etsi.org</u>

The present document may be made available in more than one electronic version or in print. In any case of existing or perceived difference in contents between such versions, the reference version is the Portable Document Format (PDF). In case of dispute, the reference shall be the printing on ETSI printers of the PDF version kept on a specific network drive within ETSI Secretariat.

Users of the present document should be aware that the document may be subject to revision or change of status.

Information on the current status of this and other ETSI documents is available at

http://portal.etsi.org/tb/status/status.asp

If you find errors in the present document, send your comment to: editor@etsi.org

Copyright Notification

No part may be reproduced except as authorized by written permission. The copyright and the foregoing restriction extend to reproduction in all media.

© European Telecommunications Standards Institute 2003. All rights reserved.

DECTTM, **PLUGTESTS**TM and **UMTS**TM are Trade Marks of ETSI registered for the benefit of its Members. **TIPHON**TM and the **TIPHON logo** are Trade Marks currently being registered by ETSI for the benefit of its Members. **3GPP**TM is a Trade Mark of ETSI registered for the benefit of its Members and of the 3GPP Organizational Partners.

Intellectual Property Rights

IPRs essential or potentially essential to the present document may have been declared to ETSI. The information pertaining to these essential IPRs, if any, is publicly available for **ETSI members and non-members**, and can be found in ETSI SR 000 314: "Intellectual Property Rights (IPRs); Essential, or potentially Essential, IPRs notified to ETSI in respect of ETSI standards", which is available from the ETSI Secretariat. Latest updates are available on the ETSI Web server (http://webapp.etsi.org/IPR/home.asp).

Pursuant to the ETSI IPR Policy, no investigation, including IPR searches, has been carried out by ETSI. No guarantee can be given as to the existence of other IPRs not referenced in ETSI SR 000 314 (or the updates on the ETSI Web server) which are, or may be, or may become, essential to the present document.

Foreword

This Technical Specification (TS) has been produced by ETSI 3rd Generation Partnership Project (3GPP).

The present document may refer to technical specifications or reports using their 3GPP identities, UMTS identities or GSM identities. These should be interpreted as being references to the corresponding ETSI deliverables.

The cross reference between GSM, UMTS, 3GPP and ETSI identities can be found under http://webapp.etsi.org/key/queryform.asp.

Contents

Intelle	ectual Property Rights	2
Forew	/ord	2
Forew	vord	5
Introd	luction	5
1	Scope	6
2	References	6
3 3.1	Definitions and abbreviations	
3.2	Abbreviations	
	System overview	
4.1 4.2	System context	
	Modelling approach	
	Information Object Class definitions	
6.1	Information object classes	
6.1.1	Information entities imported and local labels	
6.1.2	Class diagram	
6.1.2.1		
6.1.2.2	1	
6.1.3	Information object class definitions	
6.1.3.1	·	
6.1.3.1		
6.1.3.1		
6.1.3.2		
6.1.3.2	<u> </u>	
6.1.3.2		
6.1.3.2		
6.1.3.3		
6.1.3.3	· · · · · · · · · · · · · · · · · · ·	
6.1.3.3		
6.1.3.3		
6.1.3.4		
6.1.3.4	<u> </u>	
6.1.3.4		
6.1.3.5		
6.1.3.5	<u> </u>	
6.1.3.5	5.2 Attributes	18
6.1.3.5	Notifications	18
6.1.3.6	MeContext	18
6.1.3.6	5.1 Definition	18
6.1.3.6	5.2 Attributes	18
6.1.3.6	Notification	19
6.1.3.7	SubNetwork	19
6.1.3.7	7.1 Definition	19
6.1.3.7		19
6.1.3.7		
6.1.3.8	Top	20
6.1.3.8		20
6.1.3.8	3.2 Attributes	20
6.1.3.9	Class VsDataContainer	20
6.1.3.9	Definition	20

6.1.3.9.2	Attribute	20
6.1.4	Information relationship definitions	20
6.1.4.1	MgmtAssociation (M)	20
6.1.4.1.1	Definition	20
6.1.4.1.2	Roles	20
6.1.4.1.3	Constraints	21
6.1.4.2	SubNetwork-ManagementNode	21
6.1.4.2.1	Definition	21
6.1.4.2.2	Roles	21
6.1.4.2.3	Constraints	21
6.1.4.3	SubNetwork-MeContext	21
6.1.4.3.1	Definition	21
6.1.4.3.2	Roles	21
6.1.4.3.3	Constraints	21
6.1.4.4	SubNetwork-SubNetwork	21
6.1.4.4.1	Definition	21
6.1.4.4.2	Roles	22
6.1.4.4.3	Constraints	22
6.1.4.5	SubNetwork-IRPAgent	22
6.1.4.5.1	Definition	22
6.1.4.5.2	Roles	22
6.1.4.5.3	Constraints	22
6.1.4.6	SubNetwork-ManagedElement	22
6.1.4.6.1	Definition	
6.1.4.6.2	Roles	22
6.1.4.6.3	Constraints	22
6.1.4.7	MeContext-ManagedElement	
6.1.4.7.1	Definition	22
6.1.4.7.2	Roles	23
6.1.4.7.3	Constraints	23
6.1.4.8	ManagedElement-IRPAgent	23
6.1.4.8.1	Definition	23
6.1.4.8.2	Roles	23
6.1.4.8.3	Constraints	23
6.1.4.9	IRPAgent-GenericIRP	23
6.1.4.9.1	Definition	23
6.1.4.9.2	Roles	23
6.1.4.9.3	Constraints	
6.1.5	Information attribute definitions	23
6.1.5.1	Definitions and legal values	23
Annex A	(informative): MOC name recommendation	25
Annex B	(informative): Change history	26
History		27

Foreword

This Technical Specification has been produced by the 3rd Generation Partnership Project (3GPP).

The contents of the present document are subject to continuing work within the TSG and may change following formal TSG approval. Should the TSG modify the contents of the present document, it will be re-released by the TSG with an identifying change of release date and an increase in version number as follows:

Version x.y.z

where:

- x the first digit:
 - 1 presented to TSG for information;
 - 2 presented to TSG for approval;
 - 3 or greater indicates TSG approved document under change control.
- y the second digit is incremented for all changes of substance, i.e. technical enhancements, corrections, updates, etc.
- z the third digit is incremented when editorial only changes have been incorporated in the document.

Introduction

The interface Itf-N, defined in 3GPP TS 32.102 [2], is built up by a number of Integration Reference Points (IRPs) and a related Name Convention, which realise the functional capabilities over this interface. The basic structure of the IRPs is defined in 3GPP TS 32.101 [1] and 3GPP TS 32.102 [2].

1 Scope

The present document (Generic Network Resources IRP: Network Resource Model) defines an Integration Reference Point (IRP) through which an 'IRPAgent' (typically an Element Manager or Network Element) can communicate Network Management related information to one or several 'IRPManagers' (typically Network Managers).

The present document specifies a generic Network Resource Model, NRM (also referred to as a Management Information Model - MIM) with definitions of Managed Object Classes.

The Configuration Management (CM) area is very large. The intention is to split the specification of the related interfaces in several IRPs. In addition to the subject IRP, it is expected that IRPs will be defined for functional areas like Security management, Software management, Network & Service provisioning, etc. An important aspect of such a split is that the Network Resource Models (NRMs) defined in different IRPs are consistent. The Generic Network Resources IRP here provides a base for all resource modelling.

To summarize, the Generic Network Resources IRP main purpose is to define a generic Network Resource Model that constitutes a base from which other (more specialized) resource models can inherit or have associations with.

2 References

[10]

The following documents contain provisions which, through reference in this text, constitute provisions of the present document.

- References are either specific (identified by date of publication, edition number, version number, etc.) or non-specific.
- For a specific reference, subsequent revisions do not apply.

- Alarm Reporting Function".

- For a non-specific reference, the latest version applies. In the case of a reference to a 3GPP document (including a GSM document), a non-specific reference implicitly refers to the latest version of that document *in the same Release as the present document*.
- [1] 3GPP TS 32.101: "Telecommunication management; Principles and high level requirements". [2] 3GPP TS 32.102: "Telecommunication management; Architecture". [3] 3GPP TS 32.302: "Telecommunication management; Configuration Management (CM); Notification Integration Reference Point (IRP): Information service". ITU-T Recommendation M.3100 (07/95): "Generic Network Information Model". [4] [5] ITU-T Recommendation M.3100 Corrigendum 1 (07/98)". [6] ITU-T Recommendation M.3100 Amendment 1 (03/99)". ITU-T Recommendation X.710 (1991): "Common Management Information Service Definition [7] for CCITT Applications". [8] ITU-T Recommendation X.721 (02/92): "Information Technology - Open Systems Interconnection - Structure of Management Information: Definition of Management Information". [9] ITU-T Recommendation X.730 (01/92): "Information Technology - Open Systems Interconnection - Systems Management: Object Management Function".
- [11] 3GPP TS 32.111-2: "Telecommunication management; Fault Management; Part 2: Alarm Integration Reference Point (IRP): Information service".
- [13] 3GPP TS 32.300: "Telecommunication management; Configuration Management (CM); Name convention for Managed Objects".

ITU-T Recommendation X.733 (02/92): "Information Technology - Open Systems Interconnection

- [14] 3GPP TS 32.600: "Telecommunication management; Configuration Management (CM); Concept and high-level requirements".
- [15] 3GPP TS 23.002: "Network Architecture".
- [16] 3GPP TS 32.642: "Telecommunication management; Configuration Management (CM); UTRAN network resources Integration Reference Point (IRP): Network Resource Model (NRM)".

3 Definitions and abbreviations

3.1 Definitions

For the purposes of the present document, the following terms and definitions apply. For terms and definitions not found here, please refer to 3GPP TS 32.101 [1], 3GPP TS 32.102 [2] and 3GPP TS 32.600 [14].

Association: In general it is used to model relationships between Managed Objects. Associations can be implemented in several ways, such as:

- (1) <u>name bindings</u>,
- (2) reference attributes, and
- (3) association objects.

This IRP stipulates that containment associations shall be expressed through name bindings, but it does not stipulate the implementation for other types of associations as a general rule. These are specified as separate entities in the object models (UML diagrams). Currently however, all (non-containment) associations are modelled by means of reference attributes of the participating MOs.

Managed Element (ME): An instance of the Managed Object Class ManagedElement.

Managed Object (MO): In the context of the present document, a Managed Object (MO) is a software object that encapsulates the manageable characteristics and behaviour of a particular Network Resource. The MO is instance of a MO class defined in a MIM/NRM. An MO class has <u>attributes</u> that provide information used to characterize the objects that belong to the class (the term "attribute" is taken from TMN and corresponds to a "property" according to CIM). Furthermore, an MO class can have <u>operations</u> that represent the behaviour relevant for that class (the term "operation" is taken from TMN and corresponds to a "method" according to CIM). An MO class may support <u>notifications</u> that provide information about an event occurrence within a network resource.

Management Information Base (MIB): A MIB is an instance of an NRM and has some values on the defined attributes and associations specific for that instance. In the context of the present document, an MIB consists of:

- (1) a Name space (describing the MO containment hierarchy in the MIB through Distinguished Names),
- (2) a number of Managed Objects with their attributes and
- (3) a number of Associations between these MOs. Also note that TMN (ITU-T Recommendation X.710 [7]) defines a concept of a Management Information Tree (also known as a Naming Tree) that corresponds to the name space (containment hierarchy) portion of this MIB definition. Figure 3.1 depicts the relationships between a Name space and a number of participating MOs (the shown association is of a non-containment type)

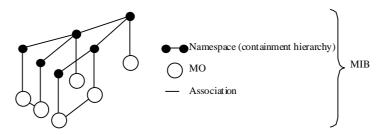


Figure 3.1: Relationships between a Name space and a number of participating MOs

Management Information Model (MIM): Also referred to as NRM – see the definition below.

Name space: A name space is a collection of names. The IRP name convention (see 3GPP TS 32.300 [13]) restricts the name space to a hierarchical containment structure, including its simplest form - the one-level, flat name space. All Managed Objects in a MIB shall be included in the corresponding name space and the MIB/name space shall only support a strict hierarchical containment structure (with one root object). A Managed Object that contains another is said to be the superior (parent); the contained Managed Object is referred to as the subordinate (child). The parent of all MOs in a single name space is called a Local Root. The ultimate parent of all MOs of all managed systems is called the Global Root.

Network Resource Model (NRM): A model representing the actual managed telecommunications network resources that a System is providing through the subject IRP. An NRM describes Managed Object Classes, their associations, attributes and operations. The NRM is also referred to as "MIM" (see above), which originates from the ITU-T TMN.

Node B: A logical node responsible for radio transmission/reception in one or more cells to/from the User Equipment. It terminates the Iub interface towards the RNC.

3.2 Abbreviations

For the purposes of the present document, the following abbreviations apply:

AUC AUthentication Centre BG Border Gateway

CIM Common Information Model

CMIP Common Management Information Protocol
CMIS Common Management Information Service

CN Core Network

CORBA Common Object Request Broker Architecture

DMTF Distributed Management Task Force

DN Distinguished Name (see 3GPP TS 32.300 [13])

EIR Equipment Identity Register

EM Element Manager FM Fault Management

GDMO Guidelines for the Definition of Managed Objects

GGSN Gateway GPRS Support Node

GMSC Gateway MSC

GPRS General Packet Radio System
HLR Home Location Register
IDL Interface Definition Language
IRP Integration Reference Point

ITU-T International Telecommunication Union, Telecommunication Sector

Iub Interface between RNC and Node B LDAP Lightweight Directory Access Protocol

ME Managed Element

MIB Management Information Base
MIM Management Information Model

MIT Management Information Tree (or Naming Tree)

MO Managed Object
MOC Managed Object Class

MOI Managed Object Instance

MSC Mobile Services Switching Centre

NE Network Element
NM Network Manager
NR Network Resource
NRM Network Resource Model
OSI Open Systems Interconnection
PM Performance Management

RDN Relative Distinguished Name (see 3GPP TS 32.300 [13])

RNC Radio Network Controller SGSN Serving GPRS Support Node

SMI Structure of Management Information

SMS Short Message Service SMS-GMSC SMS Gateway MSC SMS-IWMSC SMS Interworking MSC

SNMP Simple Network Management Protocol

SS Solution Set

TMN Telecommunications Management Network

UML Unified Modelling Language

UMTS Universal Mobile Telecommunications System

VLR Visitor Location Register

WBEM Web-Based Enterprise Management XML eXtensible Mark-up Language

4 System overview

4.1 System context

Figure 4.1 and Figure 4.2 identify system contexts of the subject IRP in terms of its implementation called IRPAgent and the user of the IRPAgent, called IRPManager. For a definition of IRPManager and IRPAgent, see 3GPP TS 32.102 [2].

The IRPAgent implements and supports the Generic Network Resources IRP. The IRPAgent can be an Element Manager (EM) or a mediator that interfaces one or more NEs (see Figure 4.1), or it can be a Network Element (NE) (see Figure 4.2). In the former case, the interfaces (represented by a thick dotted line) between the EM and the NEs are not subject of this IRP.

An IRPManager using this IRP shall choose one of the two System Contexts defined here, for each NE. For instance, if an EM is responsible for managing a number of NEs, the NM shall access this IRP through the EM and not directly to those NEs. For another IRP though, the System Context may be different.

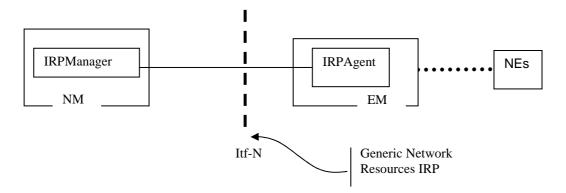


Figure 4.1: System Context A

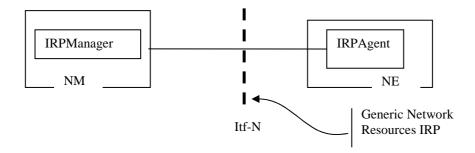


Figure 4.2: System Context B

4.2 Compliance rules

For general definitions of compliance rules related to qualifiers (Mandatory/Optional/Conditional) for *operations*, *notifications and parameters* (of operations and notifications) please refer to 3GPP TS 32.102 [2].

The following defines the meaning of Mandatory and Optional MOC attributes and associations between MOCs, in Solution Sets to the Basic CM IRP:

- The IRPManager shall support all mandatory attributes/associations. The IRPManager shall be prepared to receive information related to mandatory as well as optional attributes/associations without failure; however the IRPManager does not have to support handling of the optional attributes/associations.
- The IRPAgent shall support all mandatory attributes/associations. It may support optional attributes/associations.

An IRPAgent that incorporates vendor-specific extensions shall support normal communication with a 3GPP SA5-compliant IRPManager with respect to all Mandatory and Optional managed object classes, attributes, associations, operations, parameters and notifications without requiring the IRPManager to have any knowledge of the extensions.

Given that

- rules for vendor-specific extensions remain to be fully specified, and
- many scenarios under which IRPManager and IRPAgent interwork may exist,

it is recognised that in Release 4/5 the IRPManager, even though it is not required to have knowledge of vendor-specific extensions, may be required to be implemented with an awareness that extensions can exist and behave accordingly.

5 Modelling approach

This clause identifies the modelling approach adopted and used in this IRP.

As previously described, this IRP is structured in:

- (1) requirements for a generic Network Resources Model, and
- (2) an IRP Network Resource <u>Model</u> (the subject document) that specifies the interface in a protocol neutral manner, and
- (3) a number of IRP <u>Solution Sets</u> that provide the actual definitions of object classes defined in the IRP Network Resources Model for each protocol environment.

Figure 5.1 shows the structure of the Generic Network Resources IRP (including a number of possible Solution Sets).

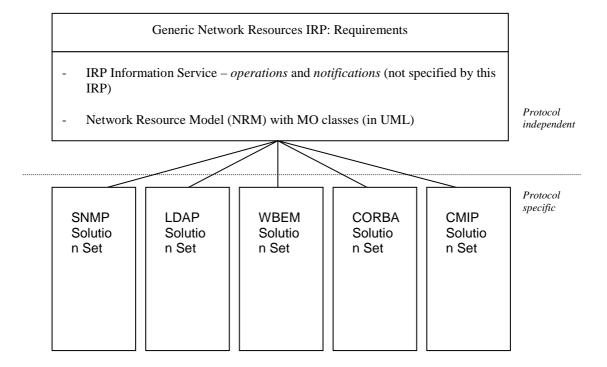


Figure 5.1: Generic Network Resources IRP Structure with example Solution Sets

The Network Resource Model (NRM)

is a protocol-independent model that specifies a number of Managed Object classes (with attributes and associations), which are relevant in the context of the subject IRP. Each Solution Set shall provide an implementation of this resource model with:

- a) references to standard models that are applicable for the corresponding protocol environment, and
- b) extensions to these standard models for the parts of the NRM that are not covered.

The NRM defined in the subject IRP bases its design mainly on work captured in ITU-T M.3100 [4], [5], [6]. However, as described in the Scope of the present document (clause 1): The model is highly simplified for the purpose of the NM, based on the assumption that all of the detailed CM actions, including fault correction after one or more alarms, are performed by an Element Manager which knows the vendor-specific NRM and configuration, and which is launched by the NM when necessary.

Moreover, the classes defined herein are very basic, only for the necessary support of Fault Management (FM) and Performance Management (PM), which means that they contain very few attributes – basically only for naming.

In addition, also some basic associations between some of the classes are defined.

Detailed mapping to the actual standard model is described in each Solution Set. It is important to note that if one selects a specific management protocol, one should also as base use existing *de-facto* conventions and standard resource models that are applicable to that protocol environment. Examples:

- SNMP Solution Sets (SMI-specifications) should be consistent with existing standard SNMP MIB-modules in order to function in an SNMP environment.
- CMIP Solution Sets (GDMO-specifications) should be based on standard models like ITU-T X.721 [8] and ITU-T M.3100 [4], [5], [6] in order to function in an OSI/TMN environment.
- WBEM Solution Sets (MOF/XML-specifications) should be based on CIM to function in a WBEM environment.

NOTE: CORBA Solution Sets are special in the sense that no such corresponding de-facto standard models exist, and CORBA/IDL is transparent to any model. Thus, one has full freedom to choose the same model for the CORBA Solution Set to this IRP, as the IRP Information Model defined herein.

Finally, all solution sets shall of course be consistent with the IRP Network Resource Model defined herein.

Clause 6 below defines an information model in terms of Information Object Classes (IOCs), attributes and relationships, according to the modelling approach described in TS 32.102 [2].

6 Information Object Class definitions

6.1 Information object classes

6.1.1 Information entities imported and local labels

Table:

Label reference	Local label
32.111-2, notificatio, notifyAckStateChanged	notifyAckStateChanged
32.111-2, notification, notifyChangedAlarm	notifyChangedAlarm
32.111-2, notification, notifyClearedAlarm	notifyClearedAlarm
32.111-2, notification, notifyNewAlarm	notifyNewAlarm
32.111-2, notification, notifyComments	notifyComments
32.662, notification, notifyAttributeValueChanged	notifyAttributeValueChanged
32.662, notification, notifyObjectCreation	notifyObjectCreation
32.662, notification, notifyObjectDeletion	notifyObjectDeletion

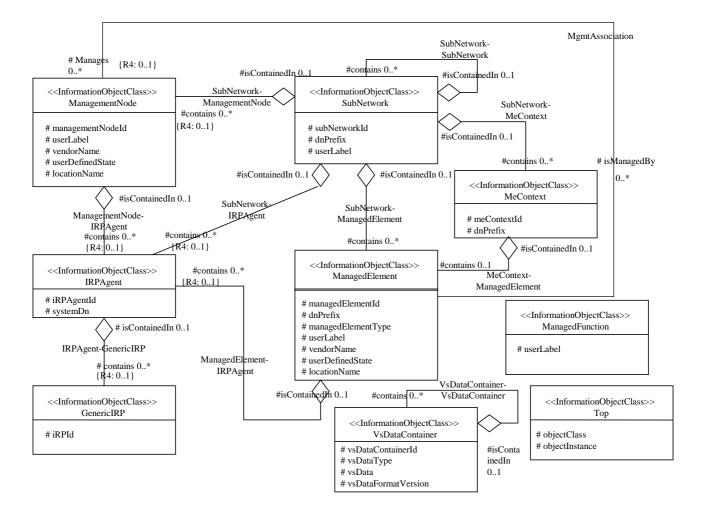
6.1.2 Class diagram

6.1.2.1 Attributes and relationships

This sub-clause depicts the set of IOCs that encapsulate information relevant for this service. This sub-clause provides the overview of all information object classes in UML. Subsequent subclauses provide more detailed specification of various aspects of these information object classes.

Figure 6.1 shows the containment/naming hierarchy and the associations of the generic information object classes defined in this TS.

NOTE: The information object containment relationships are, in the diagram(s) below, indicated by UML "Aggregation by reference" ("hollow diamonds").



- NOTE 1: ManagedElement may be contained in either a SubNetwork or an McContext instance, or have no parent instance at all
- NOTE 2: The listed cardinality numbers represent transient as well as steady-state numbers, and reflect all managed object creation and deletion scenarios.
- NOTE 3: Each instance of the vsDataContainer shall only be contained under one MOC. The vsDataContainer can be contained under MOCs defined in other NRMs.
- NOTE 4: If the configuration contains several instances of SubNetwork, exactly one SubNetwork instance shall directly or indirectly contain all the other SubNetwork instances.
- NOTE 5: The SubNetwork instance not contained in any other instance of SubNetwork is referred to as "the root SubNetwork instance".
- NOTE 6: ManagementNode shall be contained in the root SubNetwork instance.
- NOTE 7: If contained in a SubNetwork instance, IRPAgent shall be contained in the root SubNetwork instance.

Figure 6.1: Generic NRM Containment/Naming and Association diagram

Each Managed Object is identified with a Distinguished Name (DN) according to 3GPP TS 32.300 [13] that expresses its containment hierarchy. As an example, the DN of a ManagedElement instance could have a format like:

SubNetwork = Sweden, MeContext = MEC-Gbg-1, Managed Element = RNC-Gbg-1.

6.1.2.2 Inheritance

This sub-clause depicts the inheritance relationships that exists between information object classes.

Figure 6.2 shows the inheritance diagram.

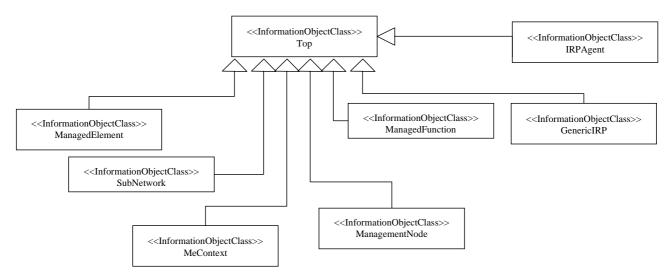


Figure 6.2: Generic Network Resources Model Inheritance Hierarchy

6.1.3 Information object class definitions

6.1.3.1 GenericIRP

6.1.3.1.1 Definition

This information Object Class represents the IRP capability associated with each IRPAgent. This IOC cannot be instantiated. It is defined for sub-classing purposes. At least one instance of a sub-class of GenericIRP shall be present for every IRPAgent instance.

6.1.3.1.2 Attributes

Table 6.1: Attributes of GenericIRP

Attribute Name	Support Qualifier	Read	Write
IRPId	М	М	-

6.1.3.2 IRPAgent

6.1.3.2.1 Definition

This information Object Class represents the functionality of an IRPAgent. It shall be present. For a definition of IRPAgent, see 3GPP TS 32.102 [2].

Restriction in R4: The IRPAgent will be contained under a managed object as follows (only one of the options shall be used):

- 1. ManagementNode, if the configuration contains a ManagementNode;
- 2. SubNetwork, if the configuration contains a SubNetwork and no ManagementNode;
- 3. ManagedElement, if the configuration contains no ManagementNode or SubNetwork.

6.1.3.2.2 Attributes

Table 6.2: Attributes of IRPAgent

Attribute Name	Support Qualifier	Read	Write
irpAgentId	M	M	-
systemDN	С	M	-

6.1.3.2.3 Notifications

Table 6.3: Notifications of IRPAgent

Name	Qualifier	Notes
NotifyAckStateChanged	See Alarm IRP (3GPP TS 32.111-2 [11])	
NotifyAttributeValueChange	0	
NotifyChangedAlarm	See Alarm IRP (3GPP TS 32.111-2 [11])	
NotifyClearedAlarm	See Alarm IRP (3GPP TS 32.111-2 [11])	
NotifyNewAlarm	See Alarm IRP (3GPP TS 32.111-2 [11])	
NotifyObjectCreation	0	
NotifyObjectDeletion	0	
NotifyComments	See Alarm IRP (3GPP TS 32.111-2 [11])	
notifyAlarmListRebuilt	See Alarm IRP (3GPP TS 32.111-2 [11])	

Note that these notifications are issued based on occurrences on the IRPAgent MOC and not on occurrences on other Basic CM IRP managed objects.

6.1.3.3 ManagedElement

6.1.3.3.1 Definition

This information Object Class represents telecommunications equipment or TMN entities within the telecommunications network that performs Managed Element (ME) functions, i.e. provides support and/or service to the subscriber.

An ME communicates with a manager (directly or indirectly) over one or more interfaces for the purpose of being monitored and/or controlled. MEs may or may not additionally perform element management functionality. An ME contains equipment that may or may not be geographically distributed. An ME is often referred to as a "Network Element". This class is similar to the Managed Element class specified in ITU-T M.3100 [4], [5], [6].

A ManagedElement may be contained in either a SubNetwork or in an MeContext instance. A single ManagedElement seen over the Itf-N may also exist stand-alone with no parent at all.

The ManagedElement MOC may be used to represent combined ME functionality (as indicated by the managedElementType attribute and the contained instances of different functional MOCs).

Single function ManagedElement managed object instances will have a 1..1 containment relationship to a function Managed Object (in this context a function MO is an MO derived from the ManagedFunction MOC). Multiple function ManagedElement managed object instances will have a 1..N containment relationship to function Managed Objects.

6.1.3.3.2 Attributes

Table 6.4: Attributes of ManagedElement

Attribute Name	Support Qualifier	Read	Write
ManagedElementId	M	M	-
DnPrefix	С	М	-
ManagedElementType	M	М	-
UserLabel	M	М	M
VendorName	M	М	-
UserDefinedState	M	М	M
LocationName	M	М	-
SwVersion	М	M	-

6.1.3.3.3 Notifications

Table 6.5: Notifications of ManagedElement

Name	Qualifier	Notes
notifyAckStateChanged	See Alarm IRP (3GPP TS 32.111-2 [11])	
notifyAttributeValueChange	0	
notifyChangedAlarm	See Alarm IRP (3GPP TS 32.111-2 [11])	
notifyClearedAlarm	See Alarm IRP (3GPP TS 32.111-2 [11])	
notifyNewAlarm	See Alarm IRP (3GPP TS 32.111-2 [11])	
notifyObjectCreation	0	
notifyObjectDeletion	0	
notifyComments	See Alarm IRP (3GPP TS 32.111-2 [11])	
notifyAlarmListRebuilt	See Alarm IRP (3GPP TS 32.111-2 [11])	

6.1.3.4 ManagedFunction

6.1.3.4.1 Definition

This information Object Class is provided for sub-classing only. It provides attribute(s) that are common to functional Information Object Classes. Note that a Managed Element may contain several managed functions. The ManagedFunction may be extended in the future if more common characteristics to functional objects are identified.

6.1.3.4.2 Attributes

Table 6.6: Attributes of ManagedFunction

Attribute Name	Support Qualifier	Read	Write
UserLabel	M	M	М

6.1.3.5 ManagementNode

6.1.3.5.1 Definition

This information Object Class represents a telecommunications management system (EM) within the TMN that contains functionality for managing a number of Managed Elements (MEs). The management system communicates with the MEs directly or indirectly over one or more interfaces for the purpose of monitoring and/or controlling these MEs.

This class has similar characteristics as the ManagedElement. The main difference between these two classes is that the ManagementNode has a special association to the managed elements that it is responsible for managing.

6.1.3.5.2 Attributes

Table 6.7: Attributes of ManagementNode

Attribute Name	Support Qualifier	Read	Write
ManagementNodeId	M	M	-
UserLabel	M	M	M
VendorName	M	M	-
UserDefinedState	M	M	M
LocationName	M	M	-
SwVersion	M	M	-

6.1.3.5.3 Notifications

Table 6.8: Notifications of ManagementNode

Name	Qualifier	Notes
NotifyAckStateChanged	See Alarm IRP (3GPP TS 32.111-2 [11])	
NotifyAttributeValueChange	0	
NotifyChangedAlarm	See Alarm IRP (3GPP TS 32.111-2 [11])	
NotifyClearedAlarm	See Alarm IRP (3GPP TS 32.111-2 [11])	
NotifyNewAlarm	See Alarm IRP (3GPP TS 32.111-2 [11])	
NotifyObjectCreation	0	
NotifyObjectDeletion	0	
NotifyComments	See Alarm IRP (3GPP TS 32.111-2 [11])	
notifyAlarmListRebuilt	See Alarm IRP (3GPP TS 32.111-2 [11])	

6.1.3.6 MeContext

6.1.3.6.1 Definition

This information Object Class is introduced for naming purposes. It may support creation of unique DNs in scenarios when some MEs have the same RDNs due to the fact that they have been manufacturer pre-configured. If some MEs have the same RDNs (for the above mentioned reason) and they are contained in the same SubNetwork instance, some measure shall be taken in order to assure the global uniqueness of DNs for all MOIs under those MEs. One way could be to set different DnPrefixes for those NEs, but that would require either that:

- a) all LDNs or DNs are locally modified using the new DnPrefix for the upper portion of the DNs, or
- b) a mapping (translation) of the old LDNs or DNs to the new DNs every time they are used externally, e.g. in alarm notifications.

As both the two alternatives above may involve unacceptable drawbacks (as the old RDNs for the MEs then would have to be changed or mapped to new values), using MeContext offers a new alternative to resolve the DN creation. Using MeContext as part of the naming tree (and thus the DN) means that the DnPrefix, including a unique MeContext for each ME, may be directly concatenated with the LDNs, without any need to change or map the existing ME RDNs to new values.

MeContext have 0..N instances. It may exist even if no SubNetwork exists. Every instance of MeContext contains exactly one ManagedElement during steady-state operations.

6.1.3.6.2 Attributes

Table 6.9: Attributes of MeContext

Attribute Name	Support Qualifier	Read	Write
MeContextId	M	M	-
DnPrefix	С	M	-

6.1.3.6.3 Notification

Table 6.10: Notifications of MeContext

Name	Qualifier	Notes
notifyAckStateChanged	See Alarm IRP (3GPP TS 32.111-2 [11])	
notifyAttributeValueChange	0	
notifyChangedAlarm	See Alarm IRP (3GPP TS 32.111-2 [11])	
notifyClearedAlarm	See Alarm IRP (3GPP TS 32.111-2 [11])	
notifyNewAlarm	See Alarm IRP (3GPP TS 32.111-2 [11])	
notifyObjectCreation	0	
notifyObjectDeletion	0	
notifyComments	See Alarm IRP (3GPP TS 32.111-2 [11])	
notifyAlarmListRebuilt	See Alarm IRP (3GPP TS 32.111-2 [11])	

6.1.3.7 SubNetwork

6.1.3.7.1 Definition

This information object class represents a set of managed entities as seen over the Itf-N.

There may be zero or more instances of a SubNetwork. It shall be present if either a ManagementNode or multiple ManagedElements are present (i.e. ManagementNode and multiple ManagedElement instances shall have SubNetwork as parent).

The SubNetwork instance not contained in any other instance of SubNetwork is referred to as "the root SubNetwork instance".

6.1.3.7.2 Attributes

Table 6.11: Attributes of SubNetwork

Attribute Name	Support Qualifier	Read	Write
SubNetworkId	M	M	•
DnPrefix	С	M	-
UserLabel	M	M	M
userDefinedNetworkType	M	M	-

6.1.3.7.3 Notification

Table 6.12: Notifications of SubNetwork

Name	Qualifier	Notes
notifyAckStateChanged	See Alarm IRP (3GPP TS 32.111-2 [11])	
notifyAttributeValueChange	0	
notifyChangedAlarm	See Alarm IRP (3GPP TS 32.111-2 [11])	
notifyClearedAlarm	See Alarm IRP (3GPP TS 32.111-2 [11])	
notifyNewAlarm	See Alarm IRP (3GPP TS 32.111-2 [11])	
notifyObjectCreation	0	
notifyObjectDeletion	0	
notifyComments	See Alarm IRP (3GPP TS 32.111-2 [11])	
notifyAlarmListRebuilt	See Alarm IRP (3GPP TS 32.111-2 [11])	

6.1.3.8 Top

6.1.3.8.1 Definition

This information object class is introduced for generalisation purposes. All information object classes defined in all TS that claim to be conformant to 32.102[2] shall inherit from Top.

6.1.3.8.2 Attributes

Table 6.13: Attributes of Top

Attribute Name	Support Qualifier	Read	Write
objectClass	M	M	-
objectInstance	M	M	-

6.1.3.9 Class VsDataContainer

6.1.3.9.1 Definition

The 'VsDataContainer' managed object is a container for vendor specific data. The number of instances of the 'VsDataContainer' can differ from vendor to vendor. This MOC shall only be used by the Bulk CM IRP for the UTRAN, GERAN and CN object models.

6.1.3.9.2 Attribute

Table 6.14: Attributes of VsDataContainer

Name	Qualifier	Read	Write
VsDataContainerId	M	M	-
VsDataType	M	M	-
VsData	M	M	M
VsDataFormatVersion	M	M	-

6.1.4 Information relationship definitions

6.1.4.1 MgmtAssociation (M)

6.1.4.1.1 Definition

This association is used to represent relationships between one or more MEs and the ManagementNode that is responsible for managing the MEs. It has two roles, named Manages and ManagedBy. The role 'Manages' models the fact that a ManagementNode is responsible for managing zero or more MEs, and the role ManagedBy models the fact that an ME is managed by zero or one ManagementNode. Each role is in the MOC definition mapped to a reference attribute with the same name.

6.1.4.1.2 Roles

The roles involved in the relation MgmtAssociation are listed in this table.

Table 6.15: Roles of the relation MgmtAssociation

Name	Definition
Manages	This role refers to a list of the DN(s) of the related ManagedElement instance(s). This is a reference attribute modelling the role (of the association MgmtAssociation) that this managementNode is responsible for managing zero or more MEs.
IsManagedBy	This role refers to the DN of the related managementNode instance. This is a reference attribute modelling the role (of the association MgmtAssociation) that this ME is managed by zero or one managementNode.

6.1.4.1.3 Constraints

There is no constraint for this relationship.

6.1.4.2 SubNetwork-ManagementNode

6.1.4.2.1 Definition

This represents the containment relationship between SubNetwork and ManagementNode.

6.1.4.2.2 Roles

Name	Definition
contains	This role is played by objects of the information object class ManagementNode.
isContainedIn	This role is played by objects of the information object class SubNetwork.

6.1.4.2.3 Constraints

Name	Definition
ManagementNodeContai	"An instance of the ManagementNode IOC shall be contained in the root SubNetwork
nedInRootSubNetwork	instance."

6.1.4.3 SubNetwork-MeContext

6.1.4.3.1 Definition

This represents the containment relationship between SubNetwork and McContext.

6.1.4.3.2 Roles

Name	Definition
contains	This role is played by objects of the information object class MeContext.
isContainedIn	This role is played by objects of the information object class SubNetwork.

6.1.4.3.3 Constraints

There is no constraint for this relationship.

6.1.4.4 SubNetwork-SubNetwork

6.1.4.4.1 Definition

This represents the containment relationship between SubNetwork and SubNetwork.

6.1.4.4.2 Roles

Name	Definition
contains	This role is played by objects of the information object class SubNetwork.
isContainedIn	This role is played by objects of the information object class SubNetwork.

6.1.4.4.3 Constraints

Name	Definition
OneSubNetworkContain	" If the configuration contains several instances of the SubNetwork IOC, exactly one
sAllOthers	SubNetwork instance shall directly or indirectly contain all the other SubNetwork instances. "

6.1.4.5 SubNetwork-IRPAgent

6.1.4.5.1 Definition

This represents the containment relationship between SubNetwork and IRPAgent.

6.1.4.5.2 Roles

Name	Definition
contains	This role is played by objects of the information object class IRPAgent.
isContainedIn	This role is played by objects of the information object class SubNetwork.

6.1.4.5.3 Constraints

Name	Definition			
IRPAgentContainedInRo	" If an instance of the IRPAgent IOC is contained in a SubNetwork instance, this instance			
otSubNetwork	shall be the root SubNetwork instance. "			

6.1.4.6 SubNetwork-ManagedElement

6.1.4.6.1 Definition

This represents the containment relationship between SubNetwork and ManagedElement.

6.1.4.6.2 Roles

Name	Definition			
contains	This role is played by objects of the information object class ManagedElement.			
isContainedIn	This role is played by objects of the information object class SubNetwork.			

6.1.4.6.3 Constraints

There is no constraint for this relationship.

6.1.4.7 MeContext-ManagedElement

6.1.4.7.1 Definition

This represents the containment relationship between MeContext and ManagedElement.

6.1.4.7.2 Roles

Name	Definition				
Contains	This role is played by objects of the information object class ManagedElement.				
IsContainedIn	This role is played by objects of the information object class MeContext.				

6.1.4.7.3 Constraints

There is no constraint for this relationship.

6.1.4.8 ManagedElement-IRPAgent

6.1.4.8.1 Definition

This represents the containment relationship between ManagedElement and IRPAgent.

6.1.4.8.2 Roles

Name	Definition				
Contains	This role is played by objects of the information object class IRPAgent.				
IsContainedIn	This role is played by objects of the information object class ManagedElement.				

6.1.4.8.3 Constraints

There is no constraint for this relationship.

6.1.4.9 IRPAgent-GenericIRP

6.1.4.9.1 Definition

This represents the containment relationship between IRPAgent and GenericIRP.

6.1.4.9.2 Roles

Name	Definition
Contains	This role is played by objects of the information object class GenericIRP.
IsContainedIn	This role is played by objects of the information object class IRPAgent.

6.1.4.9.3 Constraints

There is no constraint for this relationship.

6.1.5 Information attribute definitions

6.1.5.1 Definitions and legal values

The table below defines the attributes that are present in several information object classes of the present document.

Table 6.16: Attributes

Attribute Name	Definition	Legal Values
dnPrefix	It carries the DN Prefix information as defined in Annex C of 32.300	Legai values
dili felix	[13]. It shall only be specified if the instance of the information object	
	class supporting this attribute is a local root instance of the MIB.	
	Otherwise the value shall carry the NULL semantics.	
managedElementId	An attribute whose 'name+value' can be used as an RDN when naming	
	an instance of the ManagedElement object class. This RDN uniquely	
	identifies the object instance within the scope of its containing (parent)	
	object instance.	
managedElementType	The type of managed element. It is a multi-valued attribute with one or	RNC, NodeB, BSS,
	more elements. Thus, it may represent one ME functionality, e.g. an	MSC, HLR, VLR, AuC,
	RNC, or a combination of more than one functionality e.g. an	EIR, SMS-IWMSC,
	MSC/HLR.	SMS-GMSC, GMSC,
		SGSN, GGSN, BG,
	The actual syntax and encoding of this attribute is Solution Set specific.	BS, CBC, CGF,
		GMLC, GMSC Server,
		IWF, MGW, MNP-
		SRF, MSC Server, NPDB, R-SGW, SCF,
		SMLC, SRF, SSF.
irpAgentId	An attribute whose 'name+value' can be used as an RDN when naming	OIVILO, OIXI , OOI .
праденна	an instance of this object class. This RDN uniquely identifies the object	
	instance within the scope of its containing (parent) object instance.	
irpld	An attribute whose 'name+value' can be used as an RDN when naming	
	an instance of this object class. This RDN uniquely identifies the object	
	instance within the scope of its containing (parent) object instance.	
IocationName	The physical location of this entity (e.g. an address).	
managementNodeld	An attribute whose 'name+value' can be used as an RDN when naming	
	an instance of this object class. This RDN uniquely identifies the object	
	instance within the scope of its containing (parent) object instance.	
meContextId	An attribute whose 'name+value' can be used as an RDN when naming	
	an instance of this object class. This RDN uniquely identifies the object	
	instance within the scope of its containing (parent) object instance.	
objectClass	An attribute which captures the name of the class from which the object	
	instance is an occurrence of.	
objectInstance	An information which captures the Distinguished Name of any object.	
subNetworkId	An attribute whose 'name+value' can be used as an RDN when naming	
	an instance of the SubNetwork object class. This RDN uniquely identifies the object instance within the scope of its containing (parent)	
	object instance.	
swVersion	The software version of the ManagementNode or ManagedElement	
SW V 6161611	(this is used for determining which version of the vendor specific	
	information is valid for the ManagementNode or ManagedElement).	
systemDN	The Distinguished Name (DN) of IRPAgent. defined in 3GPP	
	TS.32.300.	
userDefinedNetworkType	Textual information regarding the type of network, e.g. UTRAN.	
userDefinedState	An operator defined state for operator specific usage. (See also Note	
	below)	
userLabel	A user-friendly name of this object.	
vendorName	The name of the vendor.	
vsData	Vendor specific attributes of the type vsDataType. The attribute	
	definitions including constraints (value ranges, data types, etc.) are	
va Data Camtain and d	specified in a vendor specific data format file.	
vsDataContainerId	An attribute whose 'name+value' can be used as an RDN when naming	
	an instance of this object class. This RDN uniquely identifies the object	
veDataFormat\/orgion	instance within the scope of its containing (parent) object instance. Name of the data format file, including version.	
vsDataFormatVersion	Type of vendor specific data contained by this instance, e.g. relation	
vsDataType	specific algorithm parameters, cell specific parameters for power	
	control or re-selection or a timer. The type itself is also vendor specific.	
	position of to solication of a timer. The type itself is also veriable specific.	

Annex A (informative): MOC name recommendation

Recommendation:

3GPP considers the use of many non-alphanumeric characters as valid characters for constructing the MOC name. The Java programming language considers the use of alphanumeric characters plus only two non-alphanumeric characters, i.e. "\$" and "_", as valid characters for Java Packages and Java Class names. Because the names of the Java Packages and Java Classes generated by Java programming tools may include MO Class names, a Java environment would have to include a translation mechanism that replaces the invalid characters (if they are used by the MOC author to name a MOC) to valid characters. For example, replace "-" to "_". This translation mechanism causes unwanted complexity and reduction in performance of the implementation. Given Java may become popular for coding IRP Manager and/or IRP Agent capabilities, this note recommends the MOC author to use valid Java name characters (i.e. all alphanumeric characters plus "\$" and "_") to name their MOCs.

Annex B (informative): Change history

Change history							
Date	TSG#	TSG Doc.	CR	Rev	Subject/Comment	Old	New
Jun 2001	S_12	SP-010283	-		Approved at TSG SA #12 and placed under Change Control	2.0.0	4.0.0
Sep 2001	S_13	SP-010479	001		Add the notification notifyComments in all MOCs that support alarms and correct the list of allowed members of the attribute managedElementType of the MOC managedElement	4.0.0	4.1.0
Sep 2001	S_13	SP-010479	002		Correction of Generic NRM Containment/Naming and Association diagram	4.0.0	4.1.0
Sep 2001	S_13	SP-010479	003		Correct description of swVersion attribute	4.0.0	4.1.0
Mar 2002	S_15	SP-020020	004		Addition of managedElementType value for GSM Radio Access Network support	4.1.0	4.2.0
Jun 2002	S_16	SP-020299	005		Remove R99-inherited restriction of self-containment for MOC SubNetwork	4.2.0	4.3.0
Sep 2002	S_17	SP-020488	006		Upgrade to Rel-5 (Add new IS method, MOC name convention)	4.3.0	5.0.0
Jun 2003	S_20	SP-030280	800		Correction of Notifications for IOCs	5.0.0	5.1.0

History

Document history				
V5.0.0	September 2002	Publication		
V5.1.0	June 2003	Publication		