# ETSI TS 132 111-2 V4.7.0 (2004-06)

Technical Specification

Digital cellular telecommunications system (Phase 2+); Universal Mobile Telecommunications System (UMTS); Telecommunication management; Fault Management; Part 2: Alarm Integration Reference Point (IRP): Information Service (IS) (3GPP TS 32.111-2 version 4.7.0 Release 4)



Reference

RTS/TSGS-0532111-2v470

Keywords GSM, UMTS

#### ETSI

#### 650 Route des Lucioles F-06921 Sophia Antipolis Cedex - FRANCE

Tel.: +33 4 92 94 42 00 Fax: +33 4 93 65 47 16

Siret N° 348 623 562 00017 - NAF 742 C Association à but non lucratif enregistrée à la Sous-Préfecture de Grasse (06) N° 7803/88

#### Important notice

Individual copies of the present document can be downloaded from: http://www.etsi.org

The present document may be made available in more than one electronic version or in print. In any case of existing or perceived difference in contents between such versions, the reference version is the Portable Document Format (PDF). In case of dispute, the reference shall be the printing on ETSI printers of the PDF version kept on a specific network drive within ETSI Secretariat.

Users of the present document should be aware that the document may be subject to revision or change of status. Information on the current status of this and other ETSI documents is available at <u>http://portal.etsi.org/tb/status/status.asp</u>

> If you find errors in the present document, send your comment to: editor@etsi.org

#### **Copyright Notification**

No part may be reproduced except as authorized by written permission. The copyright and the foregoing restriction extend to reproduction in all media.

> © European Telecommunications Standards Institute 2004. All rights reserved.

**DECT**<sup>TM</sup>, **PLUGTESTS**<sup>TM</sup> and **UMTS**<sup>TM</sup> are Trade Marks of ETSI registered for the benefit of its Members. **TIPHON**<sup>TM</sup> and the **TIPHON logo** are Trade Marks currently being registered by ETSI for the benefit of its Members. **3GPP**<sup>TM</sup> is a Trade Mark of ETSI registered for the benefit of its Members and of the 3GPP Organizational Partners.

## Intellectual Property Rights

IPRs essential or potentially essential to the present document may have been declared to ETSI. The information pertaining to these essential IPRs, if any, is publicly available for **ETSI members and non-members**, and can be found in ETSI SR 000 314: "Intellectual Property Rights (IPRs); Essential, or potentially Essential, IPRs notified to ETSI in respect of ETSI standards", which is available from the ETSI Secretariat. Latest updates are available on the ETSI Web server (http://webapp.etsi.org/IPR/home.asp).

Pursuant to the ETSI IPR Policy, no investigation, including IPR searches, has been carried out by ETSI. No guarantee can be given as to the existence of other IPRs not referenced in ETSI SR 000 314 (or the updates on the ETSI Web server) which are, or may be, or may become, essential to the present document.

## Foreword

This Technical Specification (TS) has been produced by ETSI 3rd Generation Partnership Project (3GPP).

The present document may refer to technical specifications or reports using their 3GPP identities, UMTS identities or GSM identities. These should be interpreted as being references to the corresponding ETSI deliverables.

The cross reference between GSM, UMTS, 3GPP and ETSI identities can be found under <u>http://webapp.etsi.org/key/queryform.asp</u>.

## Contents

Intelle	ectual Property Rights	2
Forew	vord	2
Forew	/ord	6
Introd	luction	6
1	Scope	8
2	References	8
3	Definitions and abbreviations	
3.1 3.2	Definitions Abbreviations	
4	Basic aspects	
4.1	Background	
4.2	System Overview	10
5	Information Object Classes	
5.1	Information entities imported and local label	
5.2	Class diagram	
5.2.1	Attributes and relationships	
5.2.2	Inheritance	
5.3	Information Object Class Definitions	
5.3.1	AlarmInformation	
5.3.1.1		
5.3.1.2		
5.3.1.3	8	
5.3.2	AlarmList	
5.3.2.1		
5.3.2.2	2 Attribute	
5.3.3 5.3.3.1		
5.3.4	Comment	
5.3.4.1		
5.3.4.1		
5.3.5	CorrelatedNotification	
5.3.5.1		
5.3.5.2		
5.3.6	MonitoredEntity	
5.3.6.1		
5.3.6.2		
5.4	Information relationships definition	
5.4.1	relation-AlarmIRP-AlarmList (M)	
5.4.1.1	Definition	17
5.4.1.2	2. Role	17
5.4.1.3	Constraint	17
5.4.2	relation-AlarmList-AlarmInformation (M)	
5.4.2.1		
5.4.2.2		
5.4.2.3		
5.4.3	relation-AlarmInformation-Comment (M)	
5.4.3.1		
5.4.3.2		
5.4.3.3		
5.4.4	relation-AlarmInformation-CorrelatedNotification (M)	
5.4.4.1		
5.4.4.2	Role	18

5.4.4.3	Constraint	
5.4.5	relation-AlarmedObject-AlarmInformation (M)	
5.4.5.1	Definition	
5.4.5.2	Role	
5.4.5.3	Constraint	
5.4.6	relation-backUpObject-AlarmInformation (O)	
5.4.6.1	Definition	
5.4.6.2	Role	
5.4.6.3	Constraint	
5.5	Information attribute definition	
5.5.1	Definition and legal values	
5.5.2	Constraints	20
6 In	terface Definition	21
6.1	Class diagram	21
6.2	Generic rules	21
6.3	Interface AlarmIRPOperations_1	
6.3.1	acknowledgeAlarms (M)	
6.3.1.1	Definition	
6.3.1.2	Input Parameters	
6.3.1.3	Output Parameters	
6.3.1.4	Pre-condition	
6.3.1.5	Post-condition	
6.3.1.6	Exceptions	
6.3.2	getAlarmList (M)	
6.3.2.1	Definition	
6.3.2.2	Input Parameters	
6.3.2.3	Output Parameters	
6.3.2.4	Pre-condition	24
6.3.2.5	Post-condition	24
6.3.2.6	Exceptions	25
6.4	Interface AlarmIRPOperation_2	
6.4.1	getAlarmCount (0)	25
6.4.1.1	Definition	25
6.4.1.2	Input Parameters	25
6.4.1.3	Output Parameters	
6.4.1.4	Pre-condition	
6.4.1.5	Post-condition	
6.4.1.6	Exceptions	
6.5	Interface AlarmIRPOperation_3	27
6.5.1	unacknowledgeAlarms (O)	27
6.5.1.1	Definition	27
6.5.1.2	Input Parameters	27
6.5.1.3	Output Parameters	27
6.5.1.4	Pre-condition	
6.5.1.5	Post-condition	
6.5.1.6	Exceptions	
6.6	Interface AlarmIRPOperation_4	
6.6.1	setComment (O).	
6.6.1.1	Definition	
6.6.1.2	Input Parameters	
6.6.1.3	Output Parameter	
6.6.1.4	Pre-condition	
6.6.1.5	Post-condition	29
6.6.1.6	Exceptions	
6.7	Interface AlarmIRPNotifications_1	
6.7.1	notifyNewAlarm (M)	
6.7.1.1	Definition	
6.7.1.2	Input Parameters	
6.7.1.3	Triggering Event	
6.7.1.3.1	From-state	
6.7.1.3.2	To-state	

6.7.2	notifyAckStateCha	nged (M)	
6.7.2.1			
6.7.2.2		rs	
6.7.2.3	Triggering Eve	nt	
6.7.2.3.1	From-state.		
6.7.2.3.2	To-state		
6.7.3	notifyClearedAlar	n (M)	
6.7.3.1	Definition		
6.7.3.2	Input Paramete	rs	
6.7.3.3	Triggering Eve	nt	
6.7.3.3.1	From-state.		
6.7.3.3.2			
6.7.4		built (M)	
6.7.4.1			
6.7.4.2		rs	
6.7.4.3		nt	
6.7.4.3.1			
6.7.4.3.2			
6.8		ptification_2	
6.8.1		rm (0)	
6.8.1.1			
6.8.1.2		rs	
6.8.1.3	00 0	nt	
6.8.1.3.1			
6.8.1.3.2			
6.9		ptification_3	
6.9.1	•	D)	
6.9.1.1			
6.9.1.2		rs	
6.9.1.3		nts	
6.9.1.3.1			
6.9.1.3.2	To-state		
Annex A	(normative):	Event Types	
Annex B	(normative):	Probable Causes	
Annex C	(informative):	Examples of using notifyChangedAlarm	44
Annex D	(informative):	Change history	46
History			47

## Foreword

This Technical Specification has been produced by the 3<sup>rd</sup> Generation Partnership Project (3GPP).

The contents of the present document are subject to continuing work within the TSG and may change following formal TSG approval. Should the TSG modify the contents of the present document, it will be re-released by the TSG with an identifying change of release date and an increase in version number as follows:

Version x.y.z

where:

- x the first digit:
  - 1 presented to TSG for information;
  - 2 presented to TSG for approval;
  - 3 or greater indicates TSG approved document under change control.
- y the second digit is incremented for all changes of substance, i.e. technical enhancements, corrections, updates, etc.
- z the third digit is incremented when editorial only changes have been incorporated in the document.

## Introduction

The present document is part 2 of a multi-part TS covering the 3<sup>rd</sup> Generation Partnership Project; Technical Specification Group Services and System Aspects, Telecommunication management; as identified below:

- Part 1: Fault Management; 3G Fault management Requirements
- Part 2: Fault Management; Alarm Integration Reference Point (IRP): Information Service (IS)
- Part 3: Fault Management; Alarm Integration Reference Point (IRP): Common Object Request Broker Architecture (CORBA) Solution Set (SS)
- Part 4: Fault Management; Alarm Integration Reference Point (IRP): Common Management Information Protocol (CMIP) Solution Set (SS)

The present document is part of a set of TSs which describe the requirements and information model necessary for the Telecommunication Management (TM) of 3G systems. The TM principles and TM architecture are specified in TS 32.101 [6] and TS 32.102 [7].

A 3G system is composed of a multitude of Network Elements (NE) of various types and, typically, different vendors inter-operate in a co-ordinated manner in order to satisfy the network users' communication requirements. The occurrence of failures in a NE may cause a deterioration of this NE's function and/or service quality and will, in severe cases, lead to the complete unavailability of the NE. In order to minimise the effects of such failures on the Quality of Service (QoS) as perceived by the network users it is necessary to:

- detect failures in the network as soon as they occur and alert the operating personnel as fast as possible;
- isolate the failures (autonomously or through operator intervention), i.e. switch off faulty units and, if applicable, limit the effect of the failure as much as possible by reconfiguration of the faulty NE/adjacent NEs;
- if necessary, determine the cause of the failure using diagnosis and test routines; and
- repair/eliminate failures in due time through the application of maintenance procedures.

This aspect of the management environment is termed "Fault Management" (FM). The purpose of FM is to detect failures as soon as they occur and to limit their effects on the network Quality of Service (QoS) as far as possible.

The latter is achieved by bringing additional/redundant equipment into operation, reconfiguring existing equipment/NEs, or by repairing/eliminating the cause of the failure.

Fault Management (FM) encompasses all of the above functionalities except commissioning/decommissioning of NEs and potential operator triggered reconfiguration (these are a matter of Configuration Management (CM).

FM also includes associated features in the Operations System (OS), such as the administration of alarm list, the presentation of operational state information of physical and logical devices/resources/functions, and the provision and analysis of the alarm and state history of the network.

## 1 Scope

The present document defines the Alarm Integration Reference Point (IRP) Information Service (IS), which addresses the alarm surveillance aspects of Fault Management (FM), applied to the Interface N (Itf-N).

The purpose of the Alarm IRP is to define an interface through which a "system" (typically a Network Element Manager or a Network Element) can communicate alarm information for its managed objects to one or several Manager Systems (typically Network Management Systems).

The present document defines the semantics of alarms and the interactions visible across the reference point in a protocol neutral way. It defines the semantics of the operations and notifications visible in the IRP. It does not define the syntax or encoding of the operations, notifications and their parameters.

## 2 References

The following documents contain provisions, which through reference in this text constitute provisions of the present document.

- References are either specific (identified by date of publication, edition number, version number, etc.) or non-specific.
- For a specific reference, subsequent revisions do not apply.
- For a non-specific reference, the latest version applies. In the case of a reference to a 3GPP document (including a GSM document), a non-specific reference implicitly refers to the latest version of that document *in the same Release as the present document*.
- [1] ITU-T Recommendation Q.821: "Stage 2 and Stage 3 description for the Q3 interface Alarm surveillance".
- [2] ITU-T Recommendation X.733 (1992): "Information technology Open Systems Interconnection -Systems management: Alarm reporting function".
- [3] ITU-T Recommendation X.721: "Information Technology Open Systems Interconnection -Structure of management information: Definition of management information".
- [4] GSM 12.11 version 6.2.0 Release 1997: "Fault management of the Base Station System (BSS)".
- [5] 3GPP TS 32.302: "Telecommunication management; Configuration Management (CM); Notification Integration Reference Point (IRP): Information Service (IS)".
- [6] 3GPP TS 32.101: "Telecommunication management; Principles and high level requirements".
- [7] 3GPP TS 32.102: "Telecommunication management; Architecture".
- [8] 3GPP TS 32.300: "Telecommunication management; Configuration Management (CM); Name convention for Managed Objects".
- [9] 3GPP TS 32.111-1: "Telecommunication management; Fault Management; Part 1: 3G fault management requirements".
- [10] 3GPP TS 32.622: "Telecommunication management; Configuration Management (CM); Generic network resources Integration Reference Point (IRP): Network Resource Model (NRM)".
- [11] ITU-T Recommendation M.3100 (07/95): "Generic network information model".
- [12] ITU-T Recommendation X.720: "Information technology Open Systems Interconnection -Structure of management information: Management Information Model".
- [13] Void.

- [14] 3GPP TS 32.312: "Telecommunication management; Generic Integration Reference Point (IRP) management; Information Service (IS)".
- [15] ITU-T Recommendation X.736: "Information technology Open Systems Interconnection -Systems Management: Security alarm reporting function".

## 3 Definitions and abbreviations

## 3.1 Definitions

For the purposes of the present document, the terms and definitions given in TS 32.111-1 [9] and the following apply:

**event:** It is an occurrence that is of significance to network operators, the NEs under surveillance and Network Management applications. Events do not have state.

IRPManager: Defined in TS 32.102 [7].

**IRP document version number string:** The IRP document version number (sometimes called "**IRPVersion**") string is used to identify a particular IRP solution set specification. It is derived using the following rule. Take the 3GPP document version number on the front page of the solution set specification, such as "3GPP TS 32.106-3 V3.2.0 (2000-12)". Discard the leading "3GPP TS ". Discard all characters after and including the last period. Eliminate leading and trailing spaces. Reduce multiple consecutive spaces with one space. Express the resultant in a string. Capitalised the string. For example, if the 3GPP document version number is "3GPP TS 32.106-3 V3.2.0 (2000-12)", then the IRP document version number shall be "32.106 V3.2".

**Matching-Criteria-Attributes:** It identifies a set of ITU-T Recommendation X.733 [2] defined attributes. Notifications carrying identical values for these attributes are considered to be carrying alarm information related to (a) the same network resource and (b) the same alarmed condition. The matching-criteria-attributes are: objectInstance, eventType, probableCause and specificProblem, if present.

**notification:** It refers to the transport of events from IRPAgent to IRPManager. In this IRP, notifications are used to carry alarm information from IRPAgent to IRPManager.

IRPAgent: Defined in TS 32.102 [7].

## 3.2 Abbreviations

For the purposes of the present document, the following abbreviations apply:

DNDistinguished NameEMElement ManagerIOCInformation Object ClassIRPIntegration Reference PointITU-TInternational Telecommunication Union, Telecommunication SectorItf-NInterface NMOManaged Object
IOCInformation Object ClassIRPIntegration Reference PointITU-TInternational Telecommunication Union, Telecommunication SectorItf-NInterface NMOManaged Object
IRPIntegration Reference PointITU-TInternational Telecommunication Union, Telecommunication SectorItf-NInterface NMOManaged Object
ITU-TInternational Telecommunication Union, Telecommunication SectorItf-NInterface NMOManaged Object
Itf-NInterface NMOManaged Object
MO Managed Object
MOC Managed Object Class
MOI Managed Object Instance
NE Network Element
NM Network Manager
OS Operations System
OSI Open System Interconnection
RDN Relative Distinguished Name
SS Solution Set
UML Unified Modelling Language

## 4 Basic aspects

## 4.1 Background

Integration Reference Points (IRPs) are the means within 3G Telecom Management (TM) for specifying interoperable points of information exchange between systems and applications.

3GPP TS 32.101 [6] and 3GPP TS 32.102 [7] contain background and introductory information about the IRP concept.

## 4.2 System Overview

The following figures identify system contexts of the present document in terms of implementations called IRPAgent and IRPManager.

"IRPManager" depicts a process that interacts with IRPAgent for the purpose of receiving alarms via this IRP. Examples of IRPManager can be Network Management Systems and Alarm viewing devices (such as a local craft terminal). IRPAgent implements and supports the Alarm IRP.

IRPAgent can be one Network Element (NE) (see figure 2) or it can be one Element Manager (EM) with one or more NEs (see figure 1). In the latter case, the interfaces (represented by a thick dotted line) between the EM and the NEs are not subject of this IRP. Whether EM and NE share the same hardware system is not relevant to the present document either.

By observing the interaction across the Alarm IRP, one cannot deduce if EM and NE are integrated in a single system or if they run in separate systems.

As indicated in figure 1 and figure 2, the subject document need to be complemented with the Notification IRP [5] (to allow IRPManager to subscribe to notifications issued by IRPAgent and (optionally) product-specific resource models describing the MOs maintained by the IRPAgent).

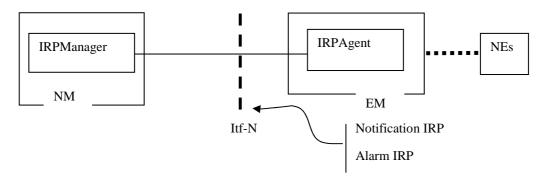


Figure 1: System Context A

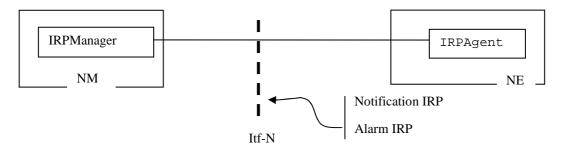


Figure 2: System Context B

## 5 Information Object Classes

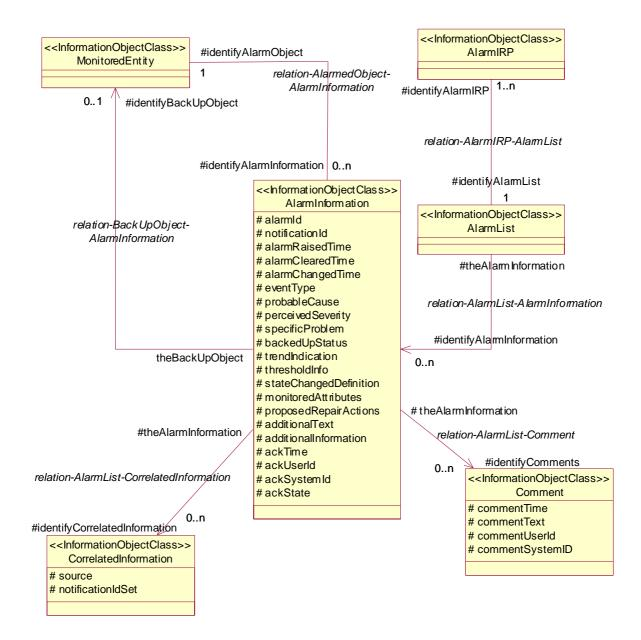
## 5.1 Information entities imported and local label

Label reference	Local label
32.302 [5], information object class, NotificationIRP	NotificationIRP
32.302 [5], interface, notificationIRPNotification	notificationIRPNotification
32.622 [10], information object class, IRPAgent	IRPAgent
32.622 [10], information object class, ManagedGenericIRP	ManagedGenericIRP

## 5.2 Class diagram

This sub-clause introduces the set of information object classes (IOCs) that encapsulate information within the IRPAgent. The intent is to identify the information required for the AlarmIRP Agent implementation of its operations and notification emission. This sub-clause provides the overview of all support object classes in UML. Subsequent sub-clauses provide more detailed specification of various aspects of these support object classes.

### 5.2.1 Attributes and relationships





### 5.2.2 Inheritance

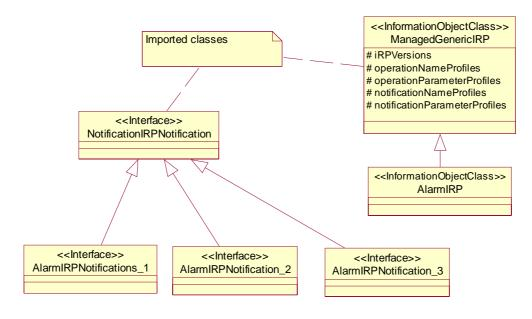


Figure:

## 5.3 Information Object Class Definitions

### 5.3.1 AlarmInformation

#### 5.3.1.1 Definition

AlarmInformation contains information about alarm condition of an alarmed MonitoredEntity.

One IRPAgent is related to at most one AlarmList. The IRPAgent or its related AlarmIRP or the related AlarmList assigns an identifier, called alarmId, to each AlarmInformation in the AlarmList. An alarmId unambiguously identifies one AlarmInformation in the AlarmList.

#### 5.3.1.2 Attribute

Attribute name	Support Qualifier
alarmId	Μ
notificationId (see note)	Μ
alarmRaisedTime	М
alarmClearedTime	Μ
alarmChangedTime	0
eventType	Μ
probableCause	Μ
perceivedSeverity	Μ
specificProblem	0
backedUpStatus	0
trendIndication	0
thresholdInfo	0
stateChangedDefinition	0
monitoredAttributes	0
proposedRepairActions	0
additionalText	0
additionalInformation	0
ackTime	Μ
ackUserId	Μ
ackSystemId	0
ackState	Μ
NOTE: This attribute may be "retired/removed" in Release 5 when I	_og IRP is introduced. Its removal implies that

information carried in this attribute is no longer made accessible to IRPManager via the getAlarmList().

### 5.3.1.3 State diagram

Alarms have states. The alarm state information is captured in AlarmInformation in AlarmList.

The solid circle icon represents the Start State. The double circle icon represents the End State. In this state, the alarm is Cleared and acknowledged. The AlarmInformation shall not be accessible via the IRP and is removed from the AlarmList.

Note the state diagram uses " X / Y ^ Z " to label the arc that indicates state transition. The meanings of X, Y and Z are:

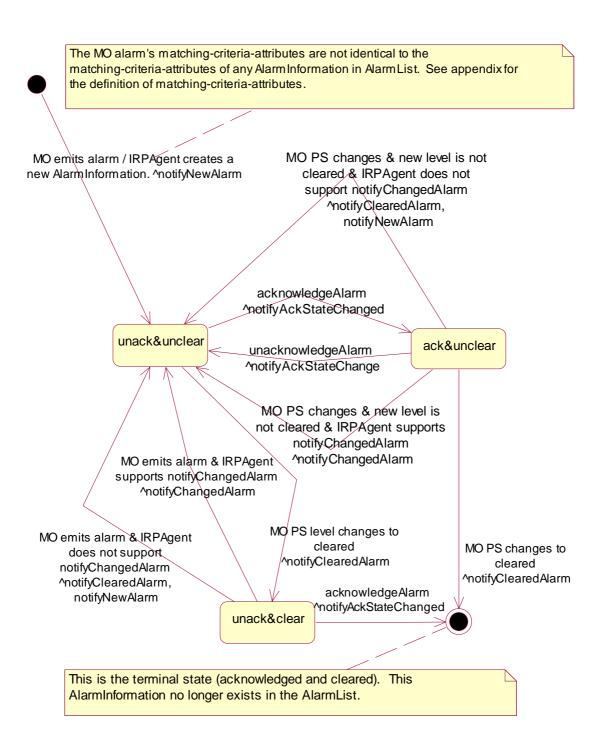
- X identifies the triggering event
- Y identifies the action of IRPAgent because of the triggering event
- Z is the notification to be emitted by IRPAgent because of the triggering event

Note that acknowledgeAlarm^notifyAckStateChanged and the

unacknowledgeAlarm^notifyAckStateChange refer to cases when the request of the IRPManager is successful for the AlarmInformation concerned. They do not refer to the cases when the request is a failure since in the failure cases, no state transition would occur.

Note that, to reduce cluttering to the diagram, the setComment^notifyComment is not included in the figure. One transition should be applied from unack&unclear to itself. Similarly, another transition should be applied from ack&unclear to itself.

Note that "PS" used in the state diagram stands for "perceived severity".



## 5.3.2 AlarmList

#### 5.3.2.1 Definition

IRPAgent maintains an AlarmList. It contains all currently active alarms (i.e. AlarmInformation whose perceivedSeverity is not Cleared) and alarms that are Cleared but not yet acknowledged.

### 5.3.2.2 Attribute

There is no additional attribute defined for this IOC besides those inherited.

### 5.3.3 AlarmIRP

#### 5.3.3.1 Definition

AlarmIRP is the representation of the alarm management capabilities specified by the present document. This IOC inherits from ManagedGenericIRP IOC specified in [14].

### 5.3.4 Comment

#### 5.3.4.1 Definition

Comment contains commentary and associated information such as the time when the commentary is made.

#### 5.3.4.2 Attribute

Attribute Name	Support Qualifier
commentTime	Μ
commentText	Μ
commentUserId	Μ
commentSystemId	0

### 5.3.5 CorrelatedNotification

#### 5.3.5.1 Definition

It identifies one MonitoredEntity. For that MonitoredEntity identified, a set of notification identifiers is also identified. One or more CorrelatedNotification instances can be related to an AlarmInformation. In this case, the information of the AlarmInformation is said to be correlated to information carried in the notifications identified by the CorrelatedNotification instances. See further definition of correlated notification in ITU-T Recommendation X.733 [2] clause 8.1.2.9.

The meaning of correlation is dependent on the type of notification itself. See the comment column of the correlatedNotification input parameter for each type of notification, such as notifyNewAlarm.

Notification carries AlarmInformation. The AlarmInformation instances referred to by the correlatedNotification may or may not exist in the AlarmList. For example, the AlarmInformation carried by the identified notification may have been acknowledged and Cleared and therefore, no longer exist in the AlarmList.

#### 5.3.5.2 Attribute

Attribute Name	Support Qualifier
source	Μ
notificationIdSet	Μ

### 5.3.6 MonitoredEntity

#### 5.3.6.1 Definition

It encapsulates a subset of information of an IOC that can emit alarms. It can also encapsulate a subset of information of an IOC that serves as the back up object.

#### 5.3.6.2 Attribute

There is no attribute for this IOC.

## 5.4 Information relationships definition

## 5.4.1 relation-AlarmIRP-AlarmList (M)

#### 5.4.1.1 Definition

This represents the relationship between AlarmIRP and AlarmList.

#### 5.4.1.2 Role

Name	Definition
identifyAlarmIRP	It represents the capability to obtain the identities of one or more AlarmIRP.
identifyAlarmList	It represents the capability to obtain the identify of one AlarmList.

### 5.4.1.3 Constraint

There is no constraint for this relationship.

### 5.4.2 relation-AlarmList-AlarmInformation (M)

#### 5.4.2.1 Definition

This represents the relationship between AlarmList and AlarmInformation.

#### 5.4.2.2 Role

Name	Definition
theAlarmInformation	It represents the AlarmInformation.
identifyAlarmInformation	It represents a capability to obtain the information contained in AlarmInformation.

### 5.4.2.3 Constraint

Name	Definition
inv_hasAlarmInformation1	No AlarmInformation playing the role of theAlarmInformation shall have its
	perceivedSeverity = "cleared" and its ackState = "acknowledged".
inv_hasAlarmInformation2	The alarmId of all AlarmInformation instances playing the role of theAlarmInformation are distinct.

### 5.4.3 relation-AlarmInformation-Comment (M)

#### 5.4.3.1 Definition

This represents the relationship between AlarmInformation and Comment.

#### 5.4.3.2 Role

Name	Definition
theAlarmInformation	It represents the AlarmInformation.
identifyComment	It represents a capability to obtain the information contained in Comment.

### 5.4.3.3 Constraint

There is no constraint.

## 5.4.4 relation-AlarmInformation-CorrelatedNotification (M)

### 5.4.4.1 Definition

This represents the relationship between AlarmInformation and CorrelatedNotification.

#### 5.4.4.2 Role

Name	Definition
theAlarmInformation	It represents the AlarmInformation.
identifyCorrelatedNotification	It represents a capability to obtain the information contained in CorrelatedNotification.

### 5.4.4.3 Constraint

There is no constraint.

## 5.4.5 relation-AlarmedObject-AlarmInformation (M)

#### 5.4.5.1 Definition

This represents the relationship between MonitoredEntity and AlarmInformation.

#### 5.4.5.2 Role

Name	Definition
identifyAlarmedObject	It represents the capability to obtain the identification, in terms of objectClass and
	objectInstance, of alarmed network resource.
identifyAlarmInformation	It represents the capability to obtain the identities of AlarmInformation.

#### 5.4.5.3 Constraint

Name	Definition
inv_relation-AI-ME	All AlarmInformation involved in this relationship with the same MonitoredEntity shall have at least
	one different value in the following attributes: eventType, probableCause and specificProblem.

## 5.4.6 relation-backUpObject-AlarmInformation (O)

#### 5.4.6.1 Definition

The relationship represents the relationship between AlarmInformation and the backUpObject.

#### 5.4.6.2 Role

Name	Definition	
identifyBackUpObject	It represents a capability to obtain the identification, in terms of objectClass and objectInstance,	
	of the backUpObject.	

### 5.4.6.3 Constraint

Name	Definition
inv_identifyBackUpObject	This relationship is present if and only if the AlarmInformation.backedUpStatus attribute is
	present and is indicating true.

## 5.5 Information attribute definition

## 5.5.1 Definition and legal values

Name	Definition	Legal Values
alarmId	It identifies one AlarmInformation in the AlarmList.	
notificationId	It identifies the notification that carries the AlarmInformation.	
alarmRaisedTime	It indicates the date and time when the alarm is first raised by the alarmed resource.	All values indicating valid time.
alarmChangedTime	It indicates the last date and time when the AlarmInformation is changed by the alarmed resource. Changes to AlarmInformation caused by invocations of the IRPManager would not change this date and time.	All values indicating valid time.
alarmClearedTime	It indicates the date and time when the alarm is Cleared.	All values indicating valid time.
eventType	It indicates the type of event. See Annex A for information on event type.	See Annex A.
probableCause	It qualifies alarm and provides further information than eventType. See Annex B for a complete listing.	
perceivedSeverity	It indicates the relative level of urgency for operator attention.	Critical, Major, Minor, Warning, Indeterminate, Cleared: see ITU-T Recommendation X.733 [2]. This IRP does not recommend the use of indeterminate.
specificProblem	It provides further qualification on the alarm than probableCause. This attribute value shall be single- value and of simple type such as integer or string. See definition in ITU-T Recommendation X.733 [2] clause 8.1.2.2.	Provided by vendor.
backedUpStatus	It indicates if an object (the MonitoredEntity) has a back up. See definition in ITU-T Recommendation X.733 [2] clause 8.1.2.4.	All values that carry the semantics of backedUpStatus defined by ITU-T X.733 [2] clause 8.1.2.4.
trendIndication	It indicates if some observed condition is getting better, worse, or not changing.	'Less severe', 'no change', 'more severe': see definition in ITU-T Recommendation X.733 [2] clause 8.1.2.6.
thresholdInfo	It indicates the direction of threshold crossing.	See definitions in ITU-T Recommendation X.733 [2] clause 8.1.2.7.
	It indicates MO attribute value changes. See definition in ITU-T Recommendation X.733 [2] clause 8.1.2.10.	
monitoredAttributes	It indicates MO attributes whose value changes are being monitored. See definition in ITU-T Recommendation X.733 [2] clause 8.1.2.11.	
proposed RepairActions	It indicates proposed repair actions. See definition in ITU-T Recommendation X.733 [2] clause 8.1.2.12.	
additionalText	It carries semantics that is outside the scope of this IRP specification. It may provide the identity of the NE (e.g. RNC, Node-B) from which the alarm has been originated. It corresponds to the 'user label' attribute of the object class representing the NE in the Generic Network Resource Model [10]. It can contain further information on the alarm.	N/A
additionalInformation	It contains information on the alarm and its semantics is outside the scope of this IRP.	N/A
ackTime	It identifies the time when the alarm has been acknowledged or unacknowledged the last time.	All values that indicate valid times and are later than that carried in alarmRaisedTime.
ackUserId	It identifies the last user who has changed the Acknowledgement State.	It can be used to identify the human operator such as "John Smith" or it can identify a group, such as "Team Six", or it can contain no information such as "".
ackSystemId	It identifies the system (EM or NM) from which the alarm has been acknowledged or unacknowledged the last time.	It can be used to identify the system, such as "system 6" or it can contain no information such as "".

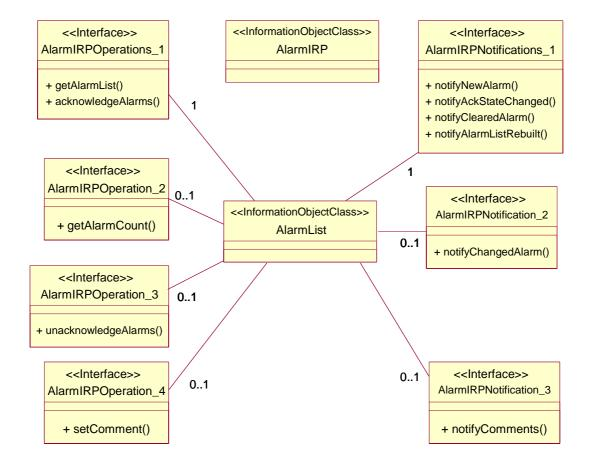
Name	Definition	Legal Values
ackState	It identifies the Acknowledgement State of the alarm.	Acknowledged: the alarm has been acknowledged.
		Unacknowledged: the alarm has been unacknowledged or the alarm has never been acknowledged.
commentTime	It carries the time when the comment has been added to the alarm.	
commentText	It carries the textual comment.	
commentUserId	It carries the identification of the user who made the comment.	
commentSystemId	It carries the identification of the system (EM or NM) from which the comment is made. That system supports the user that made the comment.	
source	It identifies one MonitoredEntity.	All values that carry the semantics of DN.
notificationIdSet	It carries one or more notification identifiers.	

## 5.5.2 Constraints

Name	Definition	
inv_alarmChangedTime	Time indicated shall be later than that carried in alarmRaisedTime.	
inv_alarmClearedTime	Time indicated shall be later than that carried in alarmRaisedTime.	
inv_ackTime	Time indicated shall be later than that carried in alarmRaisedTime.	
	NotificationIds shall be chosen to be unique across all notifications of a particular managed object (representing the NE) throughout the time that alarm correlation is significant. The algorithm by which alarm correlation is accomplished is outside the scope of this IRP.	

## 6 Interface Definition

## 6.1 Class diagram



## 6.2 Generic rules

Rule 1: Each operation with at least one input parameter supports a pre-condition valid\_input\_parameter which indicates that all input parameters shall be valid with regards to their information type. Additionally, each such operation supports an exception operation\_failed\_invalid\_input\_parameter which is raised when pre-condition valid\_input\_parameter is false. The exception has the same entry and exit state.

Rule 2: Each operation with at least one optional input parameter supports a set of pre-conditions supported\_optional\_input\_parameter\_xxx where "xxx" is the name of the optional input parameter and the pre-condition indicates that the operation supports the named optional input parameter. Additionally, each such operation supports an exception operation\_failed\_unsupported\_optional\_input\_parameter\_xxx which is raised when (a) the pre-condition supported\_optional\_input\_parameter\_xxx is false and (b) the named optional input parameter is carrying information. The exception has the same entry and exit state.

Rule 3: Each operation shall support a generic exception operation\_failed\_internal\_problem that is raised when an internal problem occurs and that the operation cannot be completed. The exception has the same entry and exit state.

## 6.3 Interface AlarmIRPOperations\_1

## 6.3.1 acknowledgeAlarms (M)

#### 6.3.1.1 Definition

The IRPManager invokes this operation to acknowledge one or more alarms.

#### 6.3.1.2 Input Parameters

Name	Qua lifier		Comment
alarmInformationAn dSeverityReference List	М	List of AlarmInformation.alarmId and AlarmInformation.perceivedSev erity	<pre>It carries one or more identifiers identifying AlarmInformation instances in AlarmList, including optionally the perceivedSeverity of the AlarmInformation instance that is going to be acknowledged. alarm InformationAndSeverity ReferenceList { alarmId - Mandatory;     perceivedSeverity - Optional }</pre>
AckUserId	М	AlarmInformation.ackUserId	It identities the user acknowledging the alarm.
ackSystemId	0	AlarmInformation.ackSystemId	It identifies the processing system on which the subject IRPManager runs. It may contain no information implying that IRPManager does not wish this information be kept in AlarmInformation in AlarmList.

### 6.3.1.3 Output Parameters

Name	Qua lifier	<b>J</b>	Comment
badAlarm Information ReferenceList	M	List of pair of AlarmInformation.alarmId, ENUM (UnknownAlarmId, AcknowledgmentFailed, WrongPerceivedSeverity) and additional failure reason.	If allAlarmsAcknowledged is true, it contains no information. If someAlarmAcknowledged is true, then it contains identifications of AlarmInformation that are (a) present in input parameter AlarmInformationReferenceList but are absent in the AlarmList = UnknownAlarmId; or (b) present in input parameter AlarmInformationReferenceList and are present in the AlarmList but the Acknowledgement Information (see note below table) has not changed, in contrast to IRPManager"s request = AcknowledgmentFailed; or (c) present in input parameter AlarmInformationReferenceList and are present in the AlarmList but the perceivedSeverity to be acknowledged has changed and/or is different within the Alarm List = WrongPerceivedSeverity (applicable only if perceivedSeverity was provided).
status	М	ENUM (OperationSucceeded, OperationFailed, OperationPartiallySucceeded)	If someAlarmAcknowledged is true, status = OperationPartiallySuceeded. If allAlarmsAcknowledged is true, status = OperationSucceeded. If operation_failed is true, status = OperationFailed.

NOTE: Acknowledgement Information is defined as the information contained in AlarmInformation.ackTime, AlarmInformation.ackUserId, AlarmInformation.ackSystemId, AlarmInformation.ackState.

#### 6.3.1.4 Pre-condition

atLeastOneValidId.

Assertion Name	Definition
	The AlarmInformationReferenceList contains at least one identifier that identifies one AlarmInformation in AlarmList and that this identified AlarmInformation shall have its ackState indicating "unacknowledged" and, if provided, an equal perceivedSeverity.

#### 6.3.1.5 Post-condition

someAlarmAcknowledged OR allAlarmsAcknowledged.

Assertion Name	Definition
	At least one but not all AlarmInformation identified in input parameter AlarmInformationReferenceList has been acknowledged. Acknowledgement of an AlarmInformation means that the ackState attribute has been set to "acknowledged", that ackUserId, ackSystemId attributes of this AlarmInformation have been set to the values provided as input parameter and that the time of acknowledgeAlarms operation has been registered in ackTime attribute.
	All AlarmInformation identified in input parameter have been acknowledged. Acknowledgement of an AlarmInformation means that the ackState attribute has been set to "acknowledged", that ackUserId, ackSystemId attributes of this AlarmInformation have been set to the values provided as input parameter and that the time of acknowledgeAlarms operation has been registered in ackTime attribute.

#### 6.3.1.6 Exceptions

Name	Definition	
operation_failed	Condition: Pre-condition is false or post-condition is false.	
	Returned Information: The output parameter status.	
	Exit state: Entry state.	

## 6.3.2 getAlarmList (M)

### 6.3.2.1 Definition

IRPManager requests IRPAgent to provide the list of AlarmInformation instances in AlarmList, including (when supported) the IOC instances associated with the AlarmInformation instances.

There are two modes of operation. One mode is synchronous. In this mode, the list of AlarmInformation instances in AlarmList is returned synchronously with the operation. The other mode is asynchronous. In this mode, the list of AlarmInformation instances is returned via notifications. In asynchronous mode of operation, the only information returned synchronously is the status of the operation. The mode of operation to be used is determined by means outside the scope of specification. To use asynchronous mode, the IRPManager must have established a subscription with the IRPAgent notificationIRP via the subscribe operation specified in [5].

### 6.3.2.2 Input Parameters

Name	Quali fier	Information Type	Comment
alarmAckState			It carries a constraint. The IRPAgent shall apply it on AlarmInformation instances in AlarmList when constructing its output parameter AlarmInformationList.
filter	0	N/A	It carries a filter constraint. The IRPAgent shall apply it on AlarmInformation instances in AlarmList when constructing its output parameter AlarmInformationList.

## 6.3.2.3 Output Parameters

Name	Qualifier	Matching Information	Comment
AlarmInformationList	М	List of AlarmInformation.	It carries AlarmInformation in AlarmList.
			Case when synchronous mode of operation is used:
			(a) The IRPAgent shall apply the constraints expressed in alarmAckState and filter to AlarmInformation instances when constructing this output parameter.
			Case when asynchronous mode of operation is used (i.e. this output parameter is conveyed via notifications):
			(a) If the filter parameter is present, the IRPAgent shall apply the constraint when constructing this output parameter. Furthermore, if the alarmAckState constraint is present, the IRPAgent shall apply that constraint as well. The filter constraint, if any, that is currently active in the notification channel is not used for the construction of this output parameter.
			(b) If the filter parameter is absent, the IRPAgent shall apply the filter constraint currently active in the notification channel when constructing this output parameter. If the alarmAckState constraint is present, the IRPAgent shall apply that constraint as well.
status	М	ENUM (OperationSucceeded,	If allAlarmInformationReturned is true, status = OperationSucceeded.
		OperationFailed)	If operation_failed is true, status = OperationFailed.

### 6.3.2.4 Pre-condition

There is no pre-condition.

### 6.3.2.5 Post-condition

allAlarmInformationReturned.

Assertion Name	Definition
	All AlarmInformation that satisfy the constraints expressed in input parameters filter and alarmAckState and are present in the AlarmList at the moment of this operation invocation are returned. All AlarmInformation in AlarmList remains unchanged as the result of this operation.

### 6.3.2.6 Exceptions

Assertion Name	Definition
· -	Condition: At least one input parameter is invalid or the pre-condition is false or the post- condition is not true. Returned Information: The output parameter status. Exit state: Entry state.

## 6.4 Interface AlarmIRPOperation\_2

## 6.4.1 getAlarmCount (O)

### 6.4.1.1 Definition

An IRPManager wishes to know the amount of AlarmInformation kept in the AlarmList. The IRPManager requests the counts via this operation. Possible usage is for IRPManager to find out the number of AlarmInformation in AlarmList before invoking getAlarmList operation.

Name	Qualifier	Information Type	Comment
filter	0	N/A	It carries a filter constraint. The operation shall apply it when counting the AlarmInformation instances in AlarmList.
			Case when synchronous mode of operation is used for getAlarmList:
			(a) If this parameter is present, the operation shall count the AlarmInformation instances which satisfy both (a) this filter constraint and (b) the condition set by input parameter alarmAckState.
			(b) If this parameter is absent, the operation shall count all AlarmInformation instances that satisfy the condition set by input parameter alarmAckState.
			Case when asynchronous mode of operation is used for getAlarmList:
			(a) If this parameter is present, the operation shall count all AlarmInformation instances that satisfy this filter constraint and the condition set by input parameter alarmAckState.
			(b) If this parameter is absent, the operation shall count AlarmInformation instances that satisfy (a) the filter constraint currently active in the notification channel established between the IRPManager and the IRPAgent that is equipped with NotificationIRP capabilities and (b) the condition set by input parameter alarmAckState.
alarmAckState	0	ENUM (all alarms, all active alarms, all active and acknowledged alarms, all active and unacknowledged, all cleared and unacknowledged alarms, all unacknowledged)	It carries a constraint. The operation shall apply it on AlarmInformation instances in AlarmList when counting.

### 6.4.1.3 Output Parameters

Name	Qualifier	Matching Information	Comment
criticalCount, majorCount, minorCount, warningCount, indeterminateCount,	М	N/A	They carry the number of AlarmInformation in AlarmList that has the following properties.
clearedCount			Case when synchronous mode of operation is used:
			(a) The operation shall apply the constraints expressed in alarmAckState and filter to AlarmInformation instances when counting.
			Case when asynchronous mode of operation is used (i.e. this output parameter is conveyed via notifications):
			(a) If the filter parameter is present, the operation shall apply the constraint when counting. Furthermore, if the alarmAckState constraint is present, the operation shall apply that constraint as well. The filter constraint, if any, that is currently active in the notification channel is not used for the counting.
			(b) If the filter parameter is absent, the operation shall apply the filter constraint currently active in the notification channel when counting. If the alarmAckState constraint is present, the operation shall apply that constraint as well.
status	М	ENUM (OperationSucceeded,	If allAlarmInformationCounted is true, status = OperationSucceeded.
		OperationFailed)	If operation_failed is true, status = OperationFailed.

### 6.4.1.4 Pre-condition

There are no pre-conditions.

### 6.4.1.5 Post-condition

allAlarmInformationCounted.

Assertion Name	Definition
	All AlarmInformation that satisfy the constraints expressed in input parameters filter and alarmAckState and are present in the AlarmList at the moment of this operation invocation are counted and the result returned. All AlarmInformation in AlarmList remains unchanged as the result of this operation.

## 6.4.1.6 Exceptions

Name	Definition
operation_failed	<b>Condition:</b> the pre-condition is false or the post-condition is true. <b>Returned Information:</b> The output parameter status. <b>Exit state:</b> Entry state.

## 6.5 Interface AlarmIRPOperation\_3

## 6.5.1 unacknowledgeAlarms (O)

#### 6.5.1.1 Definition

IRPManager invokes this operation to remove acknowledgement information kept in one or more AlarmInformation instances.

#### 6.5.1.2 Input Parameters

Name	Quali fier	Information Type	Comment
alarm InformationReferenc eList	М		It carries one or more identifiers identifying AlarmInformation in AlarmList.
ackUserId	М	AlarmInformation.ackUserId	It identities the user that invokes this operation.
ackSystemId	0		It identifies the processing system on which the subject IRPManager runs.

#### 6.5.1.3 Output Parameters

Name	Qual ifier	Matching Information	Comment
badAlarmInformation ReferenceList	Μ	List of pair of AlarmInformation.alarmId and the failure reason.	If allAlarmsUnacknowledged is true, it contains no information. If someAlarmUnacknowledged is true, then it contains identifications of AlarmInformation that are (a) present in input parameter AlarmInformationReferenceList but are absent in the AlarmList; or (b) present in input parameter AlarmInformationReferenceList and are present in the AlarmList but the Acknowledgement Information (see note below table) has not changed, in contrast to IRPManager"s request.
status	М	ENUM (OperationSucceeded, OperationFailed, OperationPartiallySucceeded)	If someAlarmUnacknowledged is true, status = OperationPartiallySuceeded. If allAlarmsUnacknowledged is true, status = OperationSucceeded. If operation_failed is true, status = OperationFailed.

NOTE: Acknowledgement Information is defined as the information contained in AlarmInformation.ackTime, AlarmInformation.ackUserId, AlarmInformation.ackSystemId and AlarmInformation.ackState.

#### 6.5.1.4 Pre-condition

atLeastOneValidId AND validUserId&SystemId.

Assertion Name	Definition			
atLeastOneValidId	he AlarmInformationReferenceList contains at least one identifier that identifies one			
	AlarmInformation in AlarmList and that this identified AlarmInformation shall have its ackState			
	indicating "acknowledged".			
	The values of ackUserId and ackSystemId attributes of the AlarmInformation must be the same as the ones provided as input parameters. The AlarmInformation is identified by the input parameter AlarmInformationReferenceList.			

### 6.5.1.5 Post-condition

 $\verb|someAlarmUnacknowledged| OR \verb|allAlarmsUnacknowledged|.$ 

Assertion Name	Definition
ledged	At least one but not all AlarmInformation identified in input parameter alarmListReferenceList has been unacknowledged. This means that the ackState attribute has been set to "unacknowledged", that ackTime, ackUserId, ackSystemId attributes of this AlarmInformation have been set to containing no information.
	All AlarmInformation identified in input parameter have been unacknowledged. This means that the ackState attribute has been set to "unacknowledged", that ackTime, ackUserId, ackSystemId attributes of this AlarmInformation have been set to contain no information.

### 6.5.1.6 Exceptions

Name	Definition
operation_failed	Condition: Pre-condition is false or post-condition is false.
	Returned Information: The output parameter status.
	Exit state: Entry state.

## 6.6 Interface AlarmIRPOperation\_4

## 6.6.1 setComment (O)

### 6.6.1.1 Definition

The IRPManager invokes this operation to record a comment in one or more AlarmInformation instances in AlarmList.

### 6.6.1.2 Input Parameters

Name	Qualifier	Information Type	Comment
AlarmInformation ReferenceList	Μ	List of AlarmInformation.alarmId	It carries one or more identifiers identifying AlarmInformation instances in the AlarmList.
commentUserId	М	The Comment.commentUserId where Comment is involved in relation- AlarmInformation-Comment with an AlarmInformation.	
commentSystemId	0	The Comment.commentSystemId where Comment is involved in relation- AlarmInformation-Comment with an AlarmInformation.	
commentText	М	The comment.commentText where Comment is involved in relation- AlarmInformation-Comment with an AlarmInformation.	

Name	Quali fier	Matching Information	Comment	
badAlarm Information ReferenceList	Μ	AlarmInformation.alarmId and	If allUpdated is true, it contains no information. If someUpdated is true, then it contains identifications of AlarmInformation that are not present in AlarmList or that they are present, but AlarmInformation.comments has not changed, in contrast to IRPManager"s request.	
Status	М		If allUpdated is true, then status = OperationSsucceeded. If someUpdated is true, then status = OperationPartiallyFailed. If exception operationFailed is raised, then status = OperationFailed.	

### 6.6.1.3 Output Parameter

### 6.6.1.4 Pre-condition

atLeastOneValidId.

Assertion Name	Properties
atLeastOneValidId	The AlarmInformationReferenceList contains at least one identifier that identifies one
	AlarmInformation in AlarmList.

### 6.6.1.5 Post-condition

allUpdated OR someUpdated.

Assertion Name	Properties
allUpdated	The AlarmInformation.comment of all alarms identified by the input parameter
	AlarmInformationReferenceList has been updated.
	The input parameter commentText, commentUserId and commentSystemId are added to the
	AlarmInformation.comment. The time of the operation invocation is captured in the
	AlarmInformation.comment as well.
	To make it possible to add the new comment, the IRPAgent may remove one or more old comment
	previously held by AlarmInformation.comments.
someUpdated	The AlarmInformation.comment attribute of at least one but not all alarms identified by the input parameter AlarmInformationReferenceList has been updated.
	The input parameter commentText, commentUserId and commentSystemId are added to the
	AlarmInformation.comment. The time of the operation invocation is captured in the
	AlarmInformation.comment as well.
	To add a new Comment, it may be necessary to remove one or more old Comment instances being
	held. The commentTime of the removed Comment instances shall be older than that of the remaining
	Comment instances.

### 6.6.1.6 Exceptions

Name	Properties
operation_failed	<b>Condition:</b> the pre-condition is false or the post-condition is false. <b>Returned Information:</b> The output parameter status. <b>Exit state:</b> Entry state.

## 6.7 Interface AlarmIRPNotifications\_1

The present document does not specify methods for IRPManager to detect alarm loss. The use of alarmId to detect alarm loss is an arrangement made between IRPAgent and IRPManager. This arrangement is outside the scope of the present document. For example, IRPAgent may use integer sequence (e.g. 1, 2, 3, 4, 5, ...) as alarmId instances for its alarms. Based on this knowledge, IRPManager can detect alarm loss. This kind of arrangement may not be possible for all SS.

The present document does not specify how IRPAgent can determine if IRPManager has received alarms correctly. Not all SSs provide such capability.

The present document does not specify methods for IRPManager and IRPAgent to recover alarm loss. The only mechanism recommended to deal with alarm loss is the use of getAlarmList operation. The present document does not specify conditions under which IRPManager should invoke this operation.

### 6.7.1 notifyNewAlarm (M)

### 6.7.1.1 Definition

A new AlarmInformation has been added in the AlarmList. The subscribed IRPManager instances are notified of this fact if the added AlarmInformation satisfies the current filter constraint of their subscription.

### 6.7.1.2 Input Parameters

Parameter Name	Quali fier	Matching Information	Comment
objectClass		MonitoredEntity.objectClass where the	
objectolass	111,1	MonitoredEntity is identified by the relation-	
		AlarmedObject-AlarmInformation of the new	
		AlarmInformation.	
objectInstance	M,F	MonitoredEntity.objectInstance where the	
		MonitoredEntity is identified by the relation-	
		AlarmedObject-AlarmInformation of the new	
		AlarmInformation.	
notificationId	М	This carries the semantics of notification identifier.	
eventTime	,	AlarmInformation.alarmRaisedTime	
systemDN	C,F	IRPAgent.systemDN where the IRPAgent is related to	
		the AlarmIRP that is related to this AlarmList.	IRPAgent.
notificationType	M,F	'notifyNewAlarm'.	
probableCause	M,F	AlarmInformation.probableCause	
perceivedSeverity		AlarmInformation.perceivedSeverity	
alarmType		AlarmInformation.eventType	
specificProblem	0	AlarmInformation.specificProblem	
correlatedNotifications	0	The set of CorrelatedNotification related to this	
		AlarmInformation.	
backedUpStatus		AlarmInformation.backedUpStatus	
backUpObject	0	MonitoredEntity.objectInstance where the	It carries the DN of the
		MonitoredEntity is identified by relation-	back up object.
		BackUpObject-AlarmInformation of the new	
		AlarmInformation.	
trendIndication	0	AlarmInformation.trendIndication	
thresholdInfo	0	AlarmInformation.thresholdInfo	
stateChangeDefinition	0	AlarmInformation.stateChange	
monitoredAttributes	0	AlarmInformation.monitoredAttributes	
proposedRepairActions	0	AlarmInformaton.proposedRepairActions	
additionalText	0	AlarmInformation.additionalText	
additionalInformation	0	AlarmInformation.additionalInformation	
alarmId	М	AlarmInformation.alarmId	

### 6.7.1.3 Triggering Event

#### 6.7.1.3.1 From-state

noMatchedAlarm.

Assertion Name	Definition
	AlarmList does not contain an AlarmInformation that has the following properties: Its matching-criteria-attributes values are identical to that of the newly generated network alarm and It is involved in relation-AlarmObject-AlarmInformation with the same MonitoredEntity as the one identified by the newly generated network alarm.

### 6.7.1.3.2 To-state

newAlarmInAlarmList.

Assertion Name	Definition
newAlarmInAlarmList	AlarmList contains an AlarmInformation holding information conveyed by the newly generated network alarm. This AlarmInformation is involved in relation-AlarmObject-AlarmInformation with the same MonitoredEntity as the one identified by the newly generated network alarm. The following attributes of the AlarmInformation shall be populated with information in the newly generated alarm. alarmId, notificationId, alarmRaisedTime, eventType, probableCause, perceivedSeverity. The following attributes of the same AlarmInformation shall be populated with information in the newly generated alarm if the information is present (in the newly generated alarm) and if the attribute is supported: specificProblem, backedUpStatus, trendIndication, thresholdInfo, stateChangedDefinition, monitoredAttributes, proposedRepairActions, additionalText, additionalInformation

## 6.7.2 notifyAckStateChanged (M)

### 6.7.2.1 Definition

The subscribed IRPManager instances are notified regarding changes in alarm Acknowledgement State. The AlarmInformation carried in the notification shall satisfy the current filter constraint of the subscription.

The notification shall contain all parameters that are filterable and are present in the original (related) notifyNewAlarm notification.

The IRPManager and the IRPAgent can acknowledge and unacknowledge alarms as defined by 3GPP TS 32.111-1 [9].

### 6.7.2.2 Input Parameters

Parameter Name	Qualifier	Matching Information	Comment
objectClass	M,F	MonitoredEntity.objectClass where the MonitoredEntity is identified by the relation-AlarmedObject-AlarmInformation of the AlarmInformation.	
objectInstance	M,F	MonitoredEntity.objectInstance where the MonitoredEntity is identified by the relation-AlarmedObject-AlarmInformation of the AlarmInformation.	
notificationId	М	This carries the semantics of notification identifier.	
eventTime	M,F	AlarmInformation.ackTime	
systemDN	C,F	IRPAgent.systemDN	
notificationType	M,F	"notifyAckStateChanged"	
probableCause	M,F	AlarmInformation.probableCause	
perceived Severity	M,F	AlarmInformation.perceivedSeverity	
alarmType	M,F	AlarmInformation.eventType	
alarmId	М	AlarmInformation.alarmId	
ackTime	М	AlarmInformation.ackTime	
ackState	М	AlarmInformation.ackState	
ackUserId	Μ	AlarmInformation.ackUserId	
ackSystemId	0	AlarmInformation.ackSystemId	

### 6.7.2.3 Triggering Event

### 6.7.2.3.1 From-state

alarmInformationExists.

Assertion Name	Definition
alarmInformationExists	The AlarmInformation exists in AlarmList.

### 6.7.2.3.2 To-state

alarmAckStateHasChanged.

Assertion Name	Definition
	The AlarmInformation.ackState of the AlarmInformation identified by from-state assertion alarmInformationExists have been updated. Specifically, the following attributes of the subject AlarmInformation are updated. notificationId, ackTime, ackUserId, ackState, ackSystemId.

## 6.7.3 notifyClearedAlarm (M)

### 6.7.3.1 Definition

IRPAgent notifies The subscribed IRPManager is notified of alarm clearing if the subject AlarmInformation satisfies the optional filter constraint expressed in the subscribe operation.

The notification shall contain all parameters that are filterable and are present in the original (related) notifyNewAlarm notification.

Parameter Name	Qualifi er	Matching Information	Comment
objectClass	M,F	MonitoredEntity.objectClass where the MonitoredEntity is identified by the relation- AlarmedObject-AlarmInformation of the new AlarmInformation.	
objectInstance	M,F	MonitoredEntity.objectInstance where the MonitoredEntity is identified by the relation- AlarmedObject-AlarmInformation of the new AlarmInformation.	
notificationId	М	This carries the semantics of notification identifier.	
eventTime	M,F	AlarmInformation.alarmClearedTime	
systemDN	C,F	IRPAgent.systemDN where the IRPAgent is related to the AlarmIRP that is related to this AlarmList.	
notificationType	M,F	"notifyClearedAlarm"	
probableCause	M,F	AlarmInformation.probableCause	
perceivedSeverity	M,F	AlarmInformation.perceivedSeverity	Its value shall indicate Cleared.
alarmType	M,F	AlarmInformation.eventType	
	0	The set of CorrelatedNotification related to this AlarmInformation.	It contains references to other AlarmInformation instances whose perceivedSeverity levels are Cleared as well. In this way, perceivedSeverity level of multiple AlarmInformation instances can be Cleared by one notification.
alarmId	М	AlarmInformation.alarmId	

### 6.7.3.2 Input Parameters

### 6.7.3.3 Triggering Event

#### 6.7.3.3.1 From-state

alarmMatched AND alarmCleared.

Assertion Name	Definition
	The matching-criteria-attributes of the newly generated network alarm have values that are identical (matched) with ones in one AlarmInformation in AlarmList and the perceivedSeverity of the matched AlarmInformation is not Cleared.
alarmCleared	The perceivedSeverity of the newly generated network alarm is Cleared.

#### 6.7.3.3.2 To-state

AlarmInformationCleared\_1.

Assertion Name	Definition
AlarmInformationCleared_1	The following attributes of the subject AlarmInformation are updated.
	notificationId, perceivedSeverity (updated to Cleared),
	alarmClearedTime.

## 6.7.4 notifyAlarmListRebuilt (M)

#### 6.7.4.1 Definition

The IRPAgent or its related AlarmIRP maintains an AlarmList. They can lose confidence in the integrity of its AlarmList. Under this condition, IRPAgent or its related AlarmIRP or the related AlarmList shall invoke notifyAlarmListRebuilt notification after the AlarmList has been rebuilt.

The IRPAgent can also invoke notifyAlarmListRebuilt notification indicating that part of the AlarmList has been rebuilt. In this case, the notification carries the managed object (MO) instance indicating that the AlarmList only have been rebuilt for alarms concerning this MO and its subordinate MOs. Furthermore, this notification indicates that there is no rebuilt going on for superior MOs of this MO.

### 6.7.4.2 Input Parameters

Parameter Name	Qualifier	Matching Information	Comment
objectClass	M,F	It carries the IRPAgent.objectClass or alternatively, the object class of another MO.	If it carries the IRPAgent.objectClass, then all AlarmInformation instances in the AlarmList may have been rebuilt. If it carries the object class of another MO, then all AlarmInformation instances related to the MO and its subordinate MOs may have been rebuilt. The AlarmInformation instances not related to the subject MO and its subordinate MOs are not subject to rebuilt.
objectInstance	M,F	It carries the IRPAgent.iRPAgentId or alternatively, the id of another MO.	If objectClass carries the IRPAgent.objectClass, then this parameter carries the RDN of the IRPAgent whose AlarmList has been rebuilt. If objectClass carries the object class of another MO, then this parameter carries the RDN of the MO instance indicating that the AlarmList only have been rebuilt for alarms concerning that MO and its subordinate MOs.
notificationId	М	This carries the semantics of notification identifier.	
eventTime	M,F	It carries the time when the IRPAgent has rebuilt the AlarmList successfully.	
systemDN	C,F	IRPAgent.systemDN where the IRPAgent is related to the AlarmIRP that is related to this AlarmList.	
notificationType	M,F	"notifyAlarmListRebuilt".	
reason	М	"Agent-NE communication error", "Agent restarts", "indeterminate". Other values can be added.	It carries the reason why the IRPAgent has rebuilt the AlarmList.

### 6.7.4.3 Triggering Event

#### 6.7.4.3.1 From-state

alarmListRebuilt\_0.

Assertion Name	Definition
alarmListRebuilt	IRPAgent loses confidence in part or whole of its AlarmList. IRPAgent has initiated procedure to repair its
	AlarmList.

#### 6.7.4.3.2 To-state

alarmListRebuilt\_2.

Assertion Name	Definition
alarmListRebuilt_2	IRPAgent rebuilt the whole or part of AlarmList.

## 6.8 Interface AlarmIRPNotification\_2

## 6.8.1 notifyChangedAlarm (O)

#### 6.8.1.1 Definition

The subscribed IRPManager instances are notified regarding changes in AlarmInformation in AlarmList. This notification is only triggered by a change in perceivedSeverity attribute value (except to the value "Cleared"). The AlarmInformation carried in the notification shall satisfy the current filter constraint of the subscription.

The notification shall contain all parameters that are filterable and are present in the original (related) notifyNewAlarm notification.

#### 6.8.1.2 Input Parameters

Parameter Name	Qualifier	Matching Information	Com ment
objectClass	M,F	MonitoredEntity.objectClass where the MonitoredEntity is identified by the relation-AlarmedObject-AlarmInformation of the new AlarmInformation.	
objectInstance	M,F	MonitoredEntity.objectInstance where the MonitoredEntity is identified by the relation-AlarmedObject-AlarmInformation of the new AlarmInformation.	
notificationId	М	This carries the semantics of notification identifier.	
eventTime	M,F	AlarmInformation.alarmChangedTime	
systemDN	C,F	IRPAgent.systemDN where the IRPAgent is related to the AlarmIRP that is related to this AlarmList.	
notificationType	M,F	"notifyChangedAlarm"	
probableCause	M,F	AlarmInformation.probableCause	
perceivedSeverity	M,F	AlarmInformation.perceivedSeverity	
alarmType	M,F	AlarmInformation.eventType	
alarmId	М	AlarmInformation.alarmId	

### 6.8.1.3 Triggering Event

#### 6.8.1.3.1 From-state

alarmMatched AND alarmNotCleared AND alarmChanged.

Assertion Name	Definition
alarmMatched	The matching-criteria-attributes of the newly generated network alarm has values that are
	identical (matches) with ones in one AlarmInformation in AlarmList.
alarmNotCleared	The perceivedSeverity of the newly generated network alarm is not Cleared.
alarmChanged	The perceivedSeverity of the newly generated network alarm and of the matched AlarmInformation are different.

### 6.8.1.3.2 To-state

informationUpdate.

Assertion Name	Definition
informationUpdate	<ul> <li>The AlarmInformation identified in alarmMatched in from-state has been updated according to the following rules : perceivedSeverity is updated;</li> <li>notificationId is updated;</li> <li>alarmChangedTime is updated;</li> <li>ackTime, ackUserId and ackSystemId are updated to contain no information;</li> <li>ackState is updated to "unacknowledged";</li> </ul>

## 6.9 Interface AlarmIRPNotification\_3

## 6.9.1 notifyComments (O)

### 6.9.1.1 Definition

The subscribed IRPManager instances are notified regarding to the addition of Comment instance to an AlarmInformation instance in AlarmList. The AlarmInformation carried in the notification shall satisfy the current filter constraint of the subscription.

The notification shall contain all parameters that are filterable and are present in the original (related) notifyNewAlarm notification.

The IRPManager and the IRPAgent can add comments to instances of AlarmInformation as described in 3GPP TS 32.111-1 [9].

IRPAgent shall support this notification if it supports the operation setComment.

### 6.9.1.2 Input Parameters

Parameter Name	Qualifier	Matching Information	Comment
objectClass	M,F	MonitoredEntity.objectClass where the MonitoredEntity is identified by the	
		relation-AlarmedObject-AlarmInformation of the AlarmInformation.	
objectInstance	M,F	MonitoredEntity.objectInstance where the MonitoredEntity is identified by	
		the relation-AlarmedObject-AlarmInformation of the AlarmInformation.	
notificationId	М	This carries the semantics of notification identifier.	
eventTime	M,F	AlarmInformation.alarmChangedTime	
systemDN	C,F	IRPAgent.systemDN	
notificationType	M,F	"notifyComments"	
alarmType	M,F	AlarmInformation.eventType	
probableCause	M,F	AlarmInformation.probableCause	
perceived Severity	M,F	AlarmInformation.perceivedSeverity	
comments	М	The set of Comment instances involved in a relationship with this	
		AlarmInformation.	
alarmId	М	AlarmInformation.alarmId	

### 6.9.1.3 Triggering Events

### 6.9.1.3.1 From-state

alarmInformationExists.

Assertion Name	Definition
alarmInformationExists	The AlarmInformation is in AlarmList.

### 6.9.1.3.2 To-state

commentInserted.

Assertion Name	Definition
	One Comment has been created and it is involved in a relationship with the AlarmInformation identified by from-state assertion alarmInformationExists. The following attributes of the newly created Comment instance shall be populated:
	commentTime, commentText, commentUserId and commentSystemId.

## Annex A (normative): Event Types

This annex lists and explains event types used by the present document.

Event type is defined in TS 32.302 [5]. Table A.1 lists some of the event types referred to in the present document.

Notification IRP: Information Service [5] defines a parameter called notificationType that shall be present in all notification. The present document defines a parameter called alarmType that shall be present in all notifications carrying alarm information. Examples of the notificationType are "notification of new alarm", "notification of AlarmList rebuilt", "notification of alarm cleared", etc. Examples of the alarmType are the event types defined in table A.1.

The present document also defines an attribute of AlarmInformation called eventType. The mapping of this eventType (internal attribute and not visible to IRPManager) to notificationType or alarmType (both visible to IRPManager) is defined in relevant sections of the present document. The choice of using "eventType" is to keep the list of attributes of AlarmList unchanged (compared to Release 99). One can replace this eventType with two attributes, called notificationType and alarmType so that mapping of these two attributes to the externally visible parameters of the same name will be straight-forward.

It is noted that the AlarmInformation.eventType can capture more information than the ITU-T defined event types [2]. One example is "notification of alarm list rebuilt".

It is noted that the mapping of the IS notificationType and alarmType to CMIP"s event type or CORBA event\_name or other fields are specified in the respective SS documents.

Event Types	Explanation
	An alarm of this type is associated with the procedure and/or process required conveying
	information from one point to another (ITU-T Recommendation X.733 [2]).
5	An alarm of this type is associated with a software or processing fault (ITU-T Recommendation X.733 [2]).
Environmental Alarm	An alarm of this type is associated with a condition related to an enclosure in which the equipment resides (ITU-T Recommendation X.733 [2]).
Quality of Service	An alarm of this type is associated with degradation in the quality of a service (ITU-T
Alarm	Recommendation X.733 [2]).
Equipment Alarm	An alarm of this type is associated with an equipment fault (ITU-T Recommendation X.733 [2]).

#### Table A.1: Event Types

## Annex B (normative): Probable Causes

This annex lists probable causes and their corresponding event types.

Sources of these probable causes are ITU-T Recommendation M.3100 [11], ITU-T Recommendation X.721 [3], ITU-T Recommendation X.733 [2], ITU-T Recommendation X.736 [15] and GSM 12.11 [4].

The list may be extended in the future, e.g. with UMTS-specific probable causes.

M.3100 Probable cause	Event type
Indeterminate	Unknown
Alarm Indication Signal (AIS)	Communications
Broadcast Channel Failure	Communications
Call Setup Failure	Communications
Communications Receive Failure	Communications
Communications Transmit Failure	Communications
Connection Establishment Error	Communications
Degraded Signal	Communications
Demodulation Failure	Communications
Far End Receiver Failure (FERF)	Communications
Framing Error	Communications
Invalid Message Received	Communications
Local Node Transmission Error	Communications
Loss Of Frame (LOF)	Communications
Loss Of Pointer (LOP)	Communications
Loss Of Signal (LOS)	Communications
Modulation Failure	Communications
Payload Type Mismatch	Communications
Transmission Error	Communications
Remote Alarm Interface	Communications
Remote Node Transmission Error	Communications
Routing Failure	Communications
Excessive Bit Error Rate (EBER)	Communications
Path Trace Mismatch	Communications
Unavailable	Communications
Signal Label Mismatch	Communications
Loss Of Multi Frame	Communications
Antenna Failure	Equipment
Back Plane Failure	Equipment
Battery Charging Failure	Equipment
Data Set Problem	Equipment
Disk Failure	Equipment
Equipment Identifier Duplication	Equipment
External IF Device Problem	Equipment
Frequency Hopping Failure	Equipment
IO Device Error	Equipment
Line Card Problem	Equipment
Loss Of Redundancy	Equipment
Loss Of Synchronisation	Equipment
Multiplexer Problem	Equipment
NE Identifier Duplication	Equipment
Power Problem	Equipment
Power Supply Failure	Equipment
Processor Problem	Equipment
Protection Path Failure	Equipment
Protecting Resource Failure	Equipment
Protection Mechanism Failure	Equipment
Real Time Clock Failure	Equipment
Receiver Failure	Equipment

Table B.1: Probable Causes from ITU-T Recommendation M.3100 [11]

M.3100 Probable cause	Event type
Replaceable Unit Missing	Equipment
Replaceable Unit Type Mismatch	Equipment
Signal Quality Evaluation Failure	Equipment
Synchronisation Source Mismatch	Equipment
Terminal Problem	Equipment
Timing Problem	Equipment
Transceiver Failure	Equipment
Transmitter Failure	Equipment
Trunk Card Problem	Equipment
Replaceable Unit Problem	Equipment
Air Compressor Failure	Environmental
Air Conditioning Failure	Environmental
Air Dryer Failure	Environmental
Battery Discharging	Environmental
Battery Failure	Environmental
Commercial Power Failure	Environmental
Cooling Fan Failure	Environmental
Cooling System Failure	Environmental
Engine Failure Fire Detector Failure	Environmental Environmental
Fire Detector Failure Fuse Failure	Environmental
Generator Failure	Environmental
Low Battery Threshold	Environmental
Pump Failure	Environmental
Rectifier Failure	Environmental
Rectifier High Voltage	Environmental
Rectifier Low F Voltage	Environmental
Ventilation System Failure	Environmental
Enclosure Door Open	Environmental
Explosive Gas	Environmental
External Equipment Failure	Environmental
External Point Failure	Environmental
Fire	Environmental
Flood	Environmental
High Humidity	Environmental
High Temperature	Environmental
High Wind	Environmental
Ice Build Up	Environmental
Intrusion Detection	Environmental
Low Fuel	Environmental
Low Humidity	Environmental
Low Cable Pressure	Environmental Environmental
Low Temperature Low Water	Environmental
Smoke	Environmental
Toxic Gas	Environmental
Application Subsystem Failure	Processing Error
Configuration Or Customisation Error	Processing Error
Database Inconsistency	Processing Error
File Error	Processing Error
Storage Capacity Problem	Processing Error
Memory Mismatch	Processing Error
Corrupt Data	Processing Error
Loss of Real Time	Processing Error
Out Of CPU Cycles	Processing Error
Out Of Memory	Processing Error
Reinitialized	Processing Error
Software Environment Problem	Processing Error
Software Error	Processing Error
Software Download Failure	Processing Error
Timeout Expired	Processing Error
Underlaying Resources Unavailable	Processing Error
Version Mismatch	Processing Error Quality of service
Bandwidth Reduced	

M.3100 Probable cause	Event type
Congestion	Quality of service
Excessive Error Rate	Quality of service
Excessive Response Time	Quality of service
Excessive Retransmission Rate	Quality of service
Reduced Logging Capability	Quality of service
System Resources Overload	Quality of service

### Table B.2: Probable Causes from ITU-T Recommendation X.721 [3] / ITU-T Recommendation X.733 [2]

Adapter Error       Equipment         Application Subsystem Failure       Processing error         Bandwidth Reduction       Quality of service         Call Establishment Error       Communications         Communication Subsystem Failure       Communications         Configuration or Customizing Error       Processing error         Configuration or Customizing Error       Processing error         Corrupt Data       Processing error         CPU Cycles Limit Exceeded       Processing error         Degraded Signal       Communications         DTE-DCE Interface Error       Communications         Enclosure Door Open       Environmental         Equipment       Equipment         Excessive Vibration       Environmental         File Error       Processing error         File Error       Processing error         File Detected       Environmental         File Error       Processing error         File Detected       Environmental         Flood Detected       Environmental         Humidity Unacceptable       Environmental         Input/Output Device Error       Equipment         Loss of Signal       Communications         Loss of Signal       Communications         Loss o	X.733 Probable Cause	Event type
Application         Processing error           Bandwidth Reduction         Quality of service           Call Establishment Error         Communications           Communication Protocol Error         Communications           Configuration or Customizing Error         Processing error           Congestion         Quality of service           Corrupt Data         Processing error           Cycles Limit Exceeded         Processing error           Degraded Signal         Communications           Degraded Signal         Communications           Enclosure Door Open         Environmental           Equipment Malfunction         Equipment           Excessive Vibration         Environmental           File Error         Processing error           Fire Detected         Environmental           Framing Error         Communications           Heating or Ventilation or Cooling System Problem         Environmental           Humidity Unacceptable         Environmental           Input Output Device Error         Equipment           Losal Node Transmission Error         Communications           Losal Node Transmission Error         Communications           Losal Node Transmission Error         Equipment           Out Memory         Processing err		
Bandwidth Reduction         Quality of service           Call Establishment Error         Communications           Communication Subsystem Failure         Communications           Configuration or Customizing Error         Processing error           Congestion         Quality of service           Corrupt Data         Processing error           Cycles Limit Exceeded         Processing error           Degraded Signal         Communications           Degraded Signal         Communications           Enclosure Door Open         Environmental           Equipment Malfunction         Equipment           Equipment Malfunction         Environmental           File Detected         Environmental           Flood Detected         Environmental           Flood Detected         Environmental           Heating or Ventilation or Cooling System Problem         Environmental           Input/Output Device Error         Equipment           Local Node Transmission Error         Communications           Loss of Frame         Communications           Loss of Signal         Communications           Loss of Signal         Communications           Loss of Signal         Communications           Loss of Signal         Communications      <		Processing error
Call Establishment Error         Communications           Communication Subsystem Failure         Communications           Configuration or Customizing Error         Processing error           Congestion         Quality of service           Corrupt Data         Processing error           CPU Cycles Limit Exceeded         Processing error           Data Set or Modem Error         Equipment           Degraded Signal         Communications           DTE-DCE Interface Error         Communications           DTE-DCE Interface Error         Communications           Enclosure Door Open         Environmental           Equipment Malfunction         Equipment           Excessive Vibration         Environmental           File Error         Processing error           Fire Detected         Environmental           Flood Detected         Environmental           Humidity Unacceptable         Environmental           Input/Output Device Error         Equipment           Local Node Transmission Error         Communications           Local Node Transmission Error         Communications           Local Node Transmission Error         Equipment           Quiput Device Error         Equipment           Performance Degraded         Quality of servic		
Communication Protocol Error         Communications           Configuration or Customizing Error         Processing error           Congestion         Quality of service           Corrupt Data         Processing error           CPU Cycles Limit Exceeded         Processing error           Data Set or Modem Error         Equipment           Degraded Signal         Communications           Derload Signal         Communications           Enclosure Door Open         Environmental           Equipment Malfunction         Equipment           Excessive Vibration         Environmental           File Error         Processing error           Fire Detected         Environmental           Flood Detected         Environmental           Framing Error         Communications           Heating or Ventilation or Cooling System Problem         Environmental           Input/Output Device Error         Equipment           Lax Error         Communications           Leak Detection         Environmental           Input/Output Device Error         Equipment           Lax Error         Communications           Leak Detection         Environmental           Local Node Transmission Error         Communications           Leas of		
Communication Subsystem Failure         Communications           Configuration or Customizing Error         Processing error           Congestion         Quality of service           Corrupt Data         Processing error           CPU Cycles Limit Exceeded         Processing error           Data Set or Modem Error         Equipment           Degraded Signal         Communications           DTE-DCE Interface Error         Communications           Equipment Malfunction         Equipment           Equipment Malfunction         Equipment           Excessive Vibration         Environmental           File Error         Processing error           Fire Detected         Environmental           File Detected         Environmental           Framing Error         Communications           Heating or Ventilation or Cooling System Problem         Environmental           Input/Output Device Error         Equipment           Input/Output Device Error         Equipment           Lask of Frame         Communications           Local Node Transmission Error         Communications           Loss of Signal         Communications           Multiplexer Problem         Equipment           Processing error         Equipment		
Configuration or Customizing Error         Processing error           Corrupt Data         Processing error           CPU Cycles Limit Exceeded         Processing error           Data Set or Modem Error         Equipment           Degraded Signal         Communications           DTE-DCE Interface Error         Communications           Enclosure Door Open         Environmental           Equipment Malfunction         Equipment           Excessive Vibration         Environmental           File Error         Processing error           Fire Detected         Environmental           Faming Error         Communications           Heating or Ventilation or Cooling System Problem         Environmental           Humidity Unacceptable         Environmental           Input/Output Device Error         Equipment           Loss of Frame         Communications           Loss of Frame         Communications           Loss of Signal         Communications           Pressure Unacceptable         Environmental           Multiplexer Problem         Environmental           Out of Memory         Processing error           Out put Device Error         Equipment           Loss of Signal         Communications           Dost f		
CongestionQuality of serviceCorrupt DataProcessing errorCPU Cycles Limit ExceededProcessing errorDegraded SignalCommunicationsDTE-DCE Interface ErrorCommunicationsEnclosure Door OpenEnvironmentalEquipment MalfunctionEquipmentExcessive VibrationEnvironmentalFile ErrorProcessing errorFire DetectedEnvironmentalFlood DetectedEnvironmentalFraming ErrorCommunicationsHeating or Ventilation or Cooling System ProblemEnvironmentalInput/Output Device ErrorEquipmentInput/Output Device ErrorEquipmentLocal Node Transmission ErrorCommunicationsLocal Node Transmission ErrorCommunicationsLocal Node Transmission ErrorCommunicationsMuttiplexer ProblemEnvironmentalMuttiplexer ProblemEquipmentOut of MemoryProcessing errorOut of MemoryProcessing errorOut of MemoryProcessing errorOut of MemoryProcessing errorOut of SignalCommunicationsReceive FailureEquipmentPerformance DegradedQuality of servicePower ProblemEquipmentProcessing errorCommunicationsReceive FailureEquipmentReceive FailureEquipmentReceive FailureEquipmentReceive FailureEquipmentReceiver FailureEquipmentReceiver FailureEquipmentR		
Corrupt Data         Processing error           CPU Cycles Limit Exceeded         Processing error           Data Set or Modem Error         Equipment           Degraded Signal         Communications           DTE-DCE Interface Error         Communications           Enclosure Door Open         Environmental           Equipment Malfunction         Equipment           Excessive Vibration         Environmental           File Error         Processing error           Fire Detected         Environmental           Flood Detected         Environmental           Framing Error         Communications           Heating or Ventilation or Cooling System Problem         Environmental           Input/Output Device Error         Equipment           LAN Error         Communications           Leak Detection         Environmental           Local Node Transmission Error         Communications           Loss of Frame         Communications           Loss of Signal         Communications           Multiplexer Problem         Equipment           Out of Memory         Processing error           Output Device Error         Equipment           Pressure Unacceptable         Environmental           Precoresing error		
CPU Cycles Limit Exceeded         Processing error           Data Set or Modem Error         Equipment           Degraded Signal         Communications           DTE-DCE Interface Error         Communications           Enclosure Door Open         Environmental           Equipment Malfunction         Equipment           Excessive Vibration         Environmental           File Error         Processing error           Fire Detected         Environmental           Flace Tror         Communications           Heating or Ventilation or Cooling System Problem         Environmental           Input/Output Device Error         Equipment           Input/Output Device Error         Equipment           Lack Detection         Environmental           Local Node Transmission Error         Communications           Leak Detection         Environmental           Multiplexer Problem         Equipment           Out of Memory         Processing error           Out of Memory         Processing error           Performance Degraded         Quality of service           Power Problem         Equipment           Put Device Error         Equipment           Queue Size Exceeded         Quality of service           Power Problem </td <td></td> <td></td>		
Data Set or Modem Error         Equipment           Degraded Signal         Communications           DTE-DCE Interface Error         Communications           Enclosure Door Open         Environmental           Equipment Malfunction         Equipment           Excessive Vibration         Environmental           File Error         Processing error           Fire Detected         Environmental           Flood Detected         Environmental           Framing Error         Communications           Heating or Ventilation or Cooling System Problem         Environmental           Input/Output Device Error         Equipment           LAN Error         Communications           Leak Detection         Environmental           Local Node Transmission Error         Communications           Loss of Signal         Communications           Material Supply Exhausted         Environmental           Multiplexer Problem         Equipment           Out of Memory         Processing error           Out of Memory         Processing error           Out of Memory         Processing error           Power Problem         Equipment           Prompresure Unacceptable         Environmental           Processor Problem         <		
Degraded Signal         Communications           DTE-DCE Interface Error         Communications           Enclosure Door Open         Environmental           Equipment Malfunction         Equipment           Excessive Vibration         Environmental           File Error         Processing error           Fire Detected         Environmental           Framing Error         Communications           Heating or Ventilation or Cooling System Problem         Environmental           Humidity Unacceptable         Environmental           Input/Output Device Error         Equipment           Input/Output Device Error         Equipment           LAN Error         Communications           Leak Detection         Environmental           Loss of Frame         Communications           Loss of Signal         Communications           Material Supply Exhausted         Environmental           Multiplexer Problem         Equipment           Out of Memory         Processing error           Output Device Error         Equipment           Performance Degraded         Quality of service           Power Problem         Equipment           Performance Degraded         Quality of service           Power Problem <td< td=""><td></td><td></td></td<>		
DTÉ-DCE Interface Error         Communications           Enclosure Door Open         Environmental           Equipment Malfunction         Equipment           Excessive Vibration         Environmental           File Error         Processing error           Fire Detected         Environmental           Food Detected         Environmental           Framing Error         Communications           Heating or Ventilation or Cooling System Problem         Environmental           Input/Output Device Error         Equipment           Input/Output Device Error         Equipment           Local Node Transmission Error         Communications           Local Node Transmission Error         Communications           Locas Node Transmission Error         Communications           Loss of Frame         Communications           Loss of Signal         Communications           Multiplexer Problem         Equipment           Out of Memory         Processing error           Output Device Error         Equipment           Processor Problem         Equipment           Porcessor Problem         Equipment           Processor Problem         Equipment           Processor Problem         Equipment           Prowereroblem		
Enclosure Door Open         Environmental           Equipment Malfunction         Equipment           Excessive Vibration         Environmental           File Error         Processing error           Fire Detected         Environmental           Flood Detected         Environmental           Framing Error         Communications           Heating or Ventilation or Cooling System Problem         Environmental           Humidity Unacceptable         Environmental           Input/Output Device Error         Equipment           LAN Error         Communications           Leak Detection         Environmental           Local Node Transmission Error         Communications           Loss of Frame         Communications           Out of Memory         Processing error           Output Device Error         Equipment           Processor Problem         Equipment           Pump Failure         Environmental		
Equipment MalfunctionEquipmentExcessive VibrationEnvironmentalFile ErrorProcessing errorFire DetectedEnvironmentalFraming ErrorCommunicationsHeating or Ventilation or Cooling System ProblemEnvironmentalHumidity UnacceptableEnvironmentalInput/Output Device ErrorEquipmentInput/Output Device ErrorEquipmentLAN ErrorCommunicationsLeak DetectionEnvironmentalLocal Node Transmission ErrorCommunicationsLoss of FrameCommunicationsLoss of SignalCommunicationsMultiplexer ProblemEquipmentOutput Device ErrorEquipmentLoss of SignalCommunicationsLoss of SignalCommunicationsMaterial Supply ExhaustedEnvironmentalMultiplexer ProblemEquipmentOut of MemoryProcessing errorOutput Device ErrorEquipmentPreformance DegradedQuality of servicePower ProblemEquipmentProcessor ProblemEquipmentProcessor ProblemEquipmentPump FailureEquipmentReceive FailureEquipmentReceive FailureEquipmentReceive FailureEquipmentReceive FailureEquipmentReceiver FailureEquipmentReceiver FailureEquipmentReceiver FailureEquipmentReceiver FailureEquipmentReceiver FailureEquipmentReceiver Failure<		
Excessive VibrationEnvironmentalFile ErrorProcessing errorFire DetectedEnvironmentalFlood DetectedEnvironmentalFraming ErrorCommunicationsHeating or Ventilation or Cooling System ProblemEnvironmentalHumidity UnacceptableEnvironmentalInput/Output Device ErrorEquipmentLAN ErrorCommunicationsLeak DetectionEnvironmentalLocal Node Transmission ErrorCommunicationsLoss of FrameCommunicationsLoss of SignalCommunicationsMaterial Supply ExhaustedEnvironmentalMultiplexer ProblemEquipmentOut of MemoryProcessing errorOutput Device ErrorEquipmentPressure UnacceptableEnvironmentalMultiplexer ProblemEquipmentPressure UnacceptableEnvironmentalProcessor ProblemEquipmentProcessor ProblemEquipmentPump FailureEnvironmentalQueue Size ExceededQuality of serviceReceive FailureEquipmentReceive FailureEquipmentReceive FailureEquipmentReceive FailureEquipmentResource at or Nearing CapacityQuality of serviceResponse Time ExcessiveQuality of serviceResponse Time ExcessiveQuality of serviceSoftware Program Abnormally TerminatedProcessing errorSoftware Program ErrorProcessing error		
File ErrorProcessing errorFire DetectedEnvironmentalFlood DetectedEnvironmentalFraming ErrorCommunicationsHeating or Ventilation or Cooling System ProblemEnvironmentalHumidity UnacceptableEnvironmentalInput/Output Device ErrorEquipmentLAN ErrorCommunicationsLeak DetectionEnvironmentalLocal Node Transmission ErrorCommunicationsLoss of FrameCommunicationsLoss of SignalCommunicationsMaterial Supply ExhaustedEnvironmentalMultiplexer ProblemEquipmentOut of MemoryProcessing errorOutput Device ErrorEquipmentPerformance DegradedQuality of servicePower ProblemEquipmentProcessor ProblemEquipmentPure Saure UnacceptableEnvironmentalQueue Size ExceededQuality of serviceReceive FailureEquipmentReceive FailureEquipmentReceive FailureEquipmentRemote Node Transmission ErrorCommunicationsResource at or Nearing CapacityQuality of serviceResource at or Nearing CapacityQuality of serviceRestrore FrorProcessing errorSoftware Program Abnormally TerminatedProcessing errorSoftware Program ErrorProcessing errorSoftware Program ErrorProcessing error		
Fire DetectedEnvironmentalFlood DetectedEnvironmentalFraming ErrorCommunicationsHeating or Ventilation or Cooling System ProblemEnvironmentalHumidity UnacceptableEnvironmentalInput/Output Device ErrorEquipmentLAN ErrorCommunicationsLeak DetectionEnvironmentalLocal Node Transmission ErrorCommunicationsLoss of SignalCommunicationsMaterial Supply ExhaustedEnvironmentalMultiplexer ProblemEquipmentOut of MemoryProcessing errorOut of MemoryProcessing errorPrower ProblemEquipmentProcessor ProblemEquipmentPump FailureQuality of serviceReceive FailureEquipmentQueue Size ExceededQuality of serviceReceive FailureEquipmentReceive FailureEquipmentResource at or Nearing CapacityQuality of serviceResponse Time ExcessiveQuality of serviceResource at or Nearing CapacityQuality of serviceResource at or Nearing CapacityQuality of serviceResponse Time ExcessiveQuality of serviceSoftware Program Abnormally TerminatedProcessing errorSoftware Program ErrorProce		
Flood DetectedEnvironmentalFraming ErrorCommunicationsHeating or Ventilation or Cooling System ProblemEnvironmentalHumidity UnacceptableEnvironmentalInput/Output Device ErrorEquipmentLAN ErrorCommunicationsLeak DetectionEnvironmentalLocal Node Transmission ErrorCommunicationsLoss of FrameCommunicationsLoss of SignalCommunicationsMaterial Supply ExhaustedEnvironmentalMultiplexer ProblemEquipmentOut of MemoryProcessing errorOutput Device ErrorEquipmentPerformance DegradedQuality of servicePower ProblemEquipmentProcessor ProblemEquipmentPump FailureQuality of serviceQueue Size ExceededQuality of serviceReceiver FailureEquipmentReceiver FailureEquipmentReceiver FailureEquipmentReceiver FailureQuality of serviceResource at or Nearing CapacityQuality of serviceResponse Time ExcessiveQuality of serviceRespo		
Framing ErrorCommunicationsHeating or Ventilation or Cooling System ProblemEnvironmentalHumidity UnacceptableEnvironmentalInput/Output Device ErrorEquipmentLAN ErrorCommunicationsLeak DetectionEnvironmentalLocal Node Transmission ErrorCommunicationsLoss of FrameCommunicationsLoss of SignalCommunicationsMaterial Supply ExhaustedEnvironmentalMultiplexer ProblemEquipmentOut of MemoryProcessing errorOutput Device ErrorEquipmentPerformance DegradedQuality of servicePower ProblemEquipmentProcessor ProblemEquipmentPump FailureEnvironmentalQueue Size ExceededQuality of serviceReceive FailureEquipmentReceive FailureEquipmentResource at or Nearing CapacityQuality of serviceResponse Time ExcessiveQuality of serviceRoftware Program Abnormally TerminatedProcessing errorSoftware Program ErrorProcessing error		
Heating or Ventilation or Cooling System ProblemEnvironmentalHumidity UnacceptableEnvironmentalInput/Output Device ErrorEquipmentLand ErrorEquipmentLAN ErrorCommunicationsLeak DetectionEnvironmentalLocal Node Transmission ErrorCommunicationsLoss of FrameCommunicationsLoss of SignalCommunicationsMaterial Supply ExhaustedEnvironmentalMultiplexer ProblemEquipmentOut of MemoryProcessing errorOutput Device ErrorEquipmentProcessor ProblemEquipmentProcessor ProblemEquipmentProcessor ProblemEquipmentPump FailureEnvironmentalQueue Size ExceededQuality of serviceReceive FailureEquipmentResource at or Nearing CapacityQuality of serviceResponse Time ExcessiveQuality of serviceRoftware Program Abnormally TerminatedProcessing errorSoftware Program ErrorProcessing error		
Humidity UnacceptableEnvironmentalInput/Output Device ErrorEquipmentInput Device ErrorEquipmentLAN ErrorCommunicationsLeak DetectionEnvironmentalLocal Node Transmission ErrorCommunicationsLoss of FrameCommunicationsLoss of SignalCommunicationsMaterial Supply ExhaustedEnvironmentalMultiplexer ProblemEquipmentOut of MemoryProcessing errorOutput Device ErrorEquipmentPerformance DegradedQuality of servicePower ProblemEquipmentProcessor ProblemEquipmentQueue Size ExceededQuality of serviceReceive FailureEquipmentReceive FailureEquipmentReceive FailureEquipmentResource at or Nearing CapacityQuality of serviceResponse Time ExcessiveQuality of serviceResource at or Nearing CapacityQuality of serviceResponse Time ExcessiveQuality of serviceSoftware ErrorProcessing errorSoftware Program Abnormally TerminatedProcessing errorSoftware Program ErrorProcessing error		
Input/Output Device ErrorEquipmentInput Device ErrorEquipmentLAN ErrorCommunicationsLeak DetectionEnvironmentalLocal Node Transmission ErrorCommunicationsLoss of FrameCommunicationsLoss of SignalCommunicationsMaterial Supply ExhaustedEnvironmentalMultiplexer ProblemEquipmentOut of MemoryProcessing errorOutput Device ErrorEquipmentPerformance DegradedQuality of servicePower ProblemEquipmentProcessor ProblemEquipmentQueue Size ExceededQuality of serviceReceive FailureEquipmentReceive FailureEquipmentRemote Node Transmission ErrorCommunicationsResource at or Nearing CapacityQuality of serviceResponse Time ExcessiveQuality of serviceResponse Time ExcessiveQuality of serviceSoftware ErrorProcessing errorSoftware Program Abnormally TerminatedProcessing error		
Input Device ErrorEquipmentLAN ErrorCommunicationsLeak DetectionEnvironmentalLocal Node Transmission ErrorCommunicationsLoss of FrameCommunicationsLoss of SignalCommunicationsMaterial Supply ExhaustedEnvironmentalMultiplexer ProblemEquipmentOut of MemoryProcessing errorOutput Device ErrorEquipmentPerformance DegradedQuality of servicePower ProblemEquipmentProcessor ProblemEquipmentProcessor ProblemEquipmentProcessor ProblemEquipmentPump FailureEnvironmentalQueue Size ExceededQuality of serviceReceive FailureEquipmentReceiver FailureEquipmentResource at or Nearing CapacityQuality of serviceResponse Time ExcessiveQuality of serviceRetransmission Rate ExcessiveQuality of serviceSoftware ErrorProcessing errorSoftware Program Abnormally TerminatedProcessing errorSoftware Program ErrorProcessing error		
LAN ErrorCommunicationsLeak DetectionEnvironmentalLocal Node Transmission ErrorCommunicationsLoss of FrameCommunicationsLoss of SignalCommunicationsMaterial Supply ExhaustedEnvironmentalMultiplexer ProblemEquipmentOut of MemoryProcessing errorOutput Device ErrorEquipmentPerformance DegradedQuality of servicePower ProblemEquipmentProcessor ProblemEquipmentProcessor ProblemEquipmentPump FailureEnvironmentalQueue Size ExceededQuality of serviceReceiver FailureEquipmentReceiver FailureEquipmentResource at or Nearing CapacityQuality of serviceRe-transmission Rate ExcessiveQuality of serviceReferrorProcessing errorSoftware Program Abnormally TerminatedProcessing errorSoftware Program ErrorProcessing errorSoftware Program ErrorProcessing errorSoftware Program ErrorProcessing errorSoftware Program ErrorProcessing error		
Leak DetectionEnvironmentalLocal Node Transmission ErrorCommunicationsLoss of FrameCommunicationsLoss of SignalCommunicationsMaterial Supply ExhaustedEnvironmentalMultiplexer ProblemEquipmentOut of MemoryProcessing errorOutput Device ErrorEquipmentPerformance DegradedQuality of servicePower ProblemEquipmentProcessor ProblemEquipmentProcessor ProblemEquipmentPump FailureEnvironmentalQueue Size ExceededQuality of serviceReceive FailureEquipmentResource at or Nearing CapacityQuality of serviceResponse Time ExcessiveQuality of serviceRetransmission Rate ExcessiveQuality of serviceSoftware ErrorProcessing errorSoftware Program Abnormally TerminatedProcessing errorSoftware Program ErrorProcessing error		
Local Node Transmission ErrorCommunicationsLoss of FrameCommunicationsLoss of SignalCommunicationsMaterial Supply ExhaustedEnvironmentalMultiplexer ProblemEquipmentOut of MemoryProcessing errorOutput Device ErrorEquipmentPerformance DegradedQuality of servicePower ProblemEquipmentProcessor ProblemEquipmentProcessor ProblemEquipmentPump FailureEnvironmentalQueue Size ExceededQuality of serviceReceive FailureEquipmentResource at or Nearing CapacityQuality of serviceResponse Time ExcessiveQuality of serviceRe-transmission Rate ExcessiveQuality of serviceSoftware ErrorProcessing errorSoftware Program Abnormally TerminatedProcessing errorSoftware Program ErrorProcessing errorSoftware Program ErrorProcessing error		
Loss of FrameCommunicationsLoss of SignalCommunicationsMaterial Supply ExhaustedEnvironmentalMultiplexer ProblemEquipmentOut of MemoryProcessing errorOutput Device ErrorEquipmentPerformance DegradedQuality of servicePower ProblemEquipmentProcessor ProblemEquipmentProcessor ProblemEquipmentPump FailureEnvironmentalQueue Size ExceededQuality of serviceReceive FailureEquipmentRemote Node Transmission ErrorCommunicationsResource at or Nearing CapacityQuality of serviceRe-transmission Rate ExcessiveQuality of serviceSoftware ErrorProcessing errorSoftware Program Abnormally TerminatedProcessing errorSoftware Program ErrorProcessing errorSoftware Program ErrorProcessing errorSoftware Program ErrorProcessing error		
Loss of SignalCommunicationsMaterial Supply ExhaustedEnvironmentalMultiplexer ProblemEquipmentOut of MemoryProcessing errorOutput Device ErrorEquipmentPerformance DegradedQuality of servicePower ProblemEquipmentPressure UnacceptableEnvironmentalProcessor ProblemEquipmentPump FailureEnvironmentalQueue Size ExceededQuality of serviceReceive FailureEquipmentRemote Node Transmission ErrorCommunicationsResource at or Nearing CapacityQuality of serviceRe-transmission Rate ExcessiveQuality of serviceSoftware ErrorProcessing errorSoftware Program Abnormally TerminatedProcessing errorSoftware Program ErrorProcessing errorSoftware Program ErrorProcessing errorSoftware Program ErrorProcessing errorSoftware Program ErrorProcessing error		
Material Supply ExhaustedEnvironmentalMultiplexer ProblemEquipmentOut of MemoryProcessing errorOutput Device ErrorEquipmentPerformance DegradedQuality of servicePower ProblemEquipmentPressure UnacceptableEnvironmentalProcessor ProblemEquipmentPump FailureEnvironmentalQueue Size ExceededQuality of serviceReceive FailureEquipmentRemote Node Transmission ErrorCommunicationsResource at or Nearing CapacityQuality of serviceRe-transmission Rate ExcessiveQuality of serviceSoftware ErrorProcessing errorSoftware Program Abnormally TerminatedProcessing errorSoftware Program ErrorProcessing errorSoftware Program ErrorProcessing errorSoftware Program ErrorProcessing errorSoftware Program ErrorProcessing error		
Multiplexer ProblemEquipmentOut of MemoryProcessing errorOutput Device ErrorEquipmentPerformance DegradedQuality of servicePower ProblemEquipmentPressure UnacceptableEnvironmentalProcessor ProblemEquipmentPump FailureEnvironmentalQueue Size ExceededQuality of serviceReceive FailureEquipmentRemote Node Transmission ErrorCommunicationsResource at or Nearing CapacityQuality of serviceRe-transmission Rate ExcessiveQuality of serviceSoftware ErrorProcessing errorSoftware Program Abnormally TerminatedProcessing errorSoftware Program ErrorProcessing error		
Out of MemoryProcessing errorOutput Device ErrorEquipmentPerformance DegradedQuality of servicePower ProblemEquipmentPressure UnacceptableEnvironmentalProcessor ProblemEquipmentPump FailureEnvironmentalQueue Size ExceededQuality of serviceReceive FailureEquipmentRemote Node Transmission ErrorCommunicationsResource at or Nearing CapacityQuality of serviceRe-transmission Rate ExcessiveQuality of serviceRe-transmission Rate ExcessiveQuality of serviceSoftware ErrorProcessing errorSoftware Program Abnormally TerminatedProcessing error		
Output Device ErrorEquipmentPerformance DegradedQuality of servicePower ProblemEquipmentPressure UnacceptableEnvironmentalProcessor ProblemEquipmentPump FailureEnvironmentalQueue Size ExceededQuality of serviceReceive FailureEquipmentRemote Node Transmission ErrorCommunicationsResource at or Nearing CapacityQuality of serviceRe-transmission Rate ExcessiveQuality of serviceRe-transmission Rate ExcessiveQuality of serviceSoftware ErrorProcessing errorSoftware Program Abnormally TerminatedProcessing error		
Performance DegradedQuality of servicePower ProblemEquipmentPressure UnacceptableEnvironmentalProcessor ProblemEquipmentPump FailureEnvironmentalQueue Size ExceededQuality of serviceReceive FailureEquipmentReceiver FailureEquipmentRemote Node Transmission ErrorCommunicationsResource at or Nearing CapacityQuality of serviceResponse Time ExcessiveQuality of serviceRe-transmission Rate ExcessiveQuality of serviceSoftware ErrorProcessing errorSoftware Program Abnormally TerminatedProcessing error		
Power ProblemEquipmentPressure UnacceptableEnvironmentalProcessor ProblemEquipmentPump FailureEnvironmentalQueue Size ExceededQuality of serviceReceive FailureEquipmentReceiver FailureEquipmentRemote Node Transmission ErrorCommunicationsResource at or Nearing CapacityQuality of serviceResponse Time ExcessiveQuality of serviceRe-transmission Rate ExcessiveQuality of serviceSoftware ErrorProcessing errorSoftware Program Abnormally TerminatedProcessing errorSoftware Program ErrorProcessing error		
Pressure UnacceptableEnvironmentalProcessor ProblemEquipmentPump FailureEnvironmentalQueue Size ExceededQuality of serviceReceive FailureEquipmentReceiver FailureEquipmentRemote Node Transmission ErrorCommunicationsResource at or Nearing CapacityQuality of serviceResponse Time ExcessiveQuality of serviceRe-transmission Rate ExcessiveQuality of serviceSoftware ErrorProcessing errorSoftware Program Abnormally TerminatedProcessing errorSoftware Program ErrorProcessing error		
Processor ProblemEquipmentPump FailureEnvironmentalQueue Size ExceededQuality of serviceReceive FailureEquipmentReceiver FailureEquipmentRemote Node Transmission ErrorCommunicationsResource at or Nearing CapacityQuality of serviceResponse Time ExcessiveQuality of serviceRe-transmission Rate ExcessiveQuality of serviceSoftware ErrorProcessing errorSoftware Program Abnormally TerminatedProcessing errorSoftware Program ErrorProcessing error		
Pump FailureEnvironmentalQueue Size ExceededQuality of serviceReceive FailureEquipmentReceiver FailureEquipmentRemote Node Transmission ErrorCommunicationsResource at or Nearing CapacityQuality of serviceResponse Time ExcessiveQuality of serviceRe-transmission Rate ExcessiveQuality of serviceSoftware ErrorProcessing errorSoftware Program Abnormally TerminatedProcessing errorSoftware Program ErrorProcessing error		
Queue Size ExceededQuality of serviceReceive FailureEquipmentReceiver FailureEquipmentRemote Node Transmission ErrorCommunicationsResource at or Nearing CapacityQuality of serviceResponse Time ExcessiveQuality of serviceRe-transmission Rate ExcessiveQuality of serviceSoftware ErrorProcessing errorSoftware Program Abnormally TerminatedProcessing errorSoftware Program ErrorProcessing error		
Receive FailureEquipmentReceiver FailureEquipmentRemote Node Transmission ErrorCommunicationsResource at or Nearing CapacityQuality of serviceResponse Time ExcessiveQuality of serviceRe-transmission Rate ExcessiveQuality of serviceSoftware ErrorProcessing errorSoftware Program Abnormally TerminatedProcessing errorSoftware Program ErrorProcessing error		
Receiver FailureEquipmentRemote Node Transmission ErrorCommunicationsResource at or Nearing CapacityQuality of serviceResponse Time ExcessiveQuality of serviceRe-transmission Rate ExcessiveQuality of serviceSoftware ErrorProcessing errorSoftware Program Abnormally TerminatedProcessing errorSoftware Program ErrorProcessing error		
Remote Node Transmission ErrorCommunicationsResource at or Nearing CapacityQuality of serviceResponse Time ExcessiveQuality of serviceRe-transmission Rate ExcessiveQuality of serviceSoftware ErrorProcessing errorSoftware Program Abnormally TerminatedProcessing errorSoftware Program ErrorProcessing error		
Resource at or Nearing CapacityQuality of serviceResponse Time ExcessiveQuality of serviceRe-transmission Rate ExcessiveQuality of serviceSoftware ErrorProcessing errorSoftware Program Abnormally TerminatedProcessing errorSoftware Program ErrorProcessing error		
Response Time Excessive       Quality of service         Re-transmission Rate Excessive       Quality of service         Software Error       Processing error         Software Program Abnormally Terminated       Processing error         Software Program Error       Processing error		
Re-transmission Rate Excessive       Quality of service         Software Error       Processing error         Software Program Abnormally Terminated       Processing error         Software Program Error       Processing error		
Software ErrorProcessing errorSoftware Program Abnormally TerminatedProcessing errorSoftware Program ErrorProcessing error		
Software Program Abnormally TerminatedProcessing errorSoftware Program ErrorProcessing error		
Software Program Error Processing error		
Storage Capacity Problem Processing error		
	Storage Capacity Problem	Processing error
Temperature Unacceptable Environmental		Environmental
Threshold Crossed Quality of service	Threshold Crossed	Quality of service
Timing Problem Equipment	Timing Problem	Equipment
Toxic Leak Detected Environmental	Toxic Leak Detected	Environmental

X.733 Probable Cause	Event type
Transmit Failure	Equipment
Transmitter Failure	Equipment
Underlying Resource Unavailable	Processing error
Version Mismatch	Processing error

### Table B.3: Probable Causes from GSM 12.11 [4]

GSM 12.11 Probable Cause	Event Type
A-bis to BTS interface failure	Equipment
A-bis to TRX interface failure	Equipment
Antenna problem	Equipment
Battery breakdown	Equipment
Battery charging fault	Equipment
Clock synchronisation problem	Equipment
Combiner problem	Equipment
Disk problem	Equipment
Equipment failure	Equipment
Excessive receiver temperature	Equipment
Excessive transmitter output power	Equipment
Excessive transmitter temperature	Equipment
Frequency hopping degraded	Equipment
Frequency hopping failure	Equipment
Frequency redefinition failed	Equipment
Line interface failure	Equipment
Link failure	Equipment
Loss of synchronisation	Equipment
Loss of synchronisation	Equipment
Mains breakdown with battery back-up	Equipment
	Equipment
Mains breakdown without battery back-up Power supply failure	
	Equipment
Receiver antenna fault	Equipment
Receiver Failure	Equipment
Receiver multicoupler failure	Equipment
Reduced transmitter output power	Equipment
Signal quality evaluation fault	Equipment
Timeslot hardware failure	Equipment
Transceiver problem	Equipment
Transcoder problem	Equipment
Transcoder or rate adapter problem	Equipment
Transmitter antenna failure	Equipment
Transmitter antenna not adjusted	Equipment
Transmitter failure	Equipment
Transmitter low voltage or current	Equipment
Transmitter off frequency	Equipment
Database inconsistency	Processing error
File system call unsuccessful	Processing error
Input parameter out of range	Processing error
Invalid parameter	Processing error
Invalid pointer	Processing error
Message not expected	Processing error
Message not initialised	Processing error
Message out of sequence	Processing error
System call unsuccessful	Processing error
Timeout expired	Processing error
Variable out of range	Processing error
Watch dog timer expired	Processing error
Cooling system failure	Environmental
External equipment failure	Environmental
External power supply failure	Environmental
External transmission device failure	Environmental
Fan failure	Environmental
High humidity	Environmental
High temperature	Environmental
	Linnonnun

GSM 12.11 Probable Cause	Event Type
Intrusion detected	Environmental
Low humidity	Environmental
Low temperature	Environmental
Smoke detected	Environmental
Excessive Error Rate	Quality of service
Reduced alarm reporting	Quality of service
Reduced event reporting	Quality of service
Reduced logging capability	Quality of service
System resources overload	Quality of service
Broadcast channel failure	Communications
Connection establishment error	Communications
Invalid message received	Communications
Invalid MSU received	Communications
LAPD link protocol failure	Communications
Local alarm indication	Communications
Remote alarm indication	Communications
Routing failure	Communications
SS7 protocol failure	Communications
Transmission error	Communications

This table identifies probable causes that are defined by more than one standard. This is for information only.

#### **Table B.4: Duplicated Probable Causes**

Duplicated Probable Cause	GSM 12.11	X.721 X.733	M.3100	Event Type
Broadcast Channel Failure	Х		Х	Communications
Call Establishment Failure (X.721/X.733)		Х	Х	Communications
Call Setup Failure (M.3100)				
Connection Establishment Error	Х		Х	Communications
Degraded Signal		Х	Х	Communications
Framing Error		Х	Х	Communications
Invalid Message Received	Х		Х	Communications
Local Node Transmission Error		Х	Х	Communications
Loss of Frame		Х	Х	Communications
Loss of Signal		Х	Х	Communications
Remote Node Transmission Error		Х	Х	Communications
Routing Failure	Х		Х	Communications
Antenna Failure (M.3100)	Х		Х	Equipment
Antenna Problem (GSM 12.11)				
Battery Charging Failure (M.3100)	Х		Х	Equipment
Battery Charging Fault (GSM 12.11)				
Disk Failure (M.3100)	Х		Х	Equipment
Disk Problem (GSM 12.11)				
Equipment Failure (GSM 12.11)	Х	Х		Equipment
Equipment Malfunction (X.721/X.733)				
Frequency Hopping Failure	Х		Х	Equipment
IO Device Error (M.3100)		Х	Х	Equipment
Input/Output Device Error (X.721/X.733)				
Loss Of Redundancy (M.3100)	Х		Х	Equipment
Lost Redundancy (GSM 12.11)				
Loss Of Synchronisation	Х		Х	Equipment
Multiplexer Problem		Х	Х	Equipment
Power Problem		Х	Х	Equipment
Power Supply Failure	Х		Х	Equipment
Processor Problem		Х	Х	Equipment
Receiver Failure	Х	Х	Х	Equipment
Signal Quality Evaluation Failure (M.3100)	Х		Х	Equipment
Signal Quality Evaluation Fault (GSM 12.11)				
Timing Problem		Х	Х	Equipment
Transceiver Failure (M.3100)	Х		Х	Equipment
Transceiver Problem (GSM 12.11)				
Transmitter Failure	Х	Х	Х	Equipment
Cooling System Failure	Х		Х	Environmental

Duplicated Probable Cause	GSM 12.11	X.721 X.733	M.3100	Event Type
External Equipment Failure	Х		Х	Environmental
Enclosure Door Open		Х	Х	Environmental
Fan Failure (GSM 12.11)	Х		Х	Environmental
Cooling Fan Failure (M.3100)				
Fire Detected (X.721/X.733)		Х	Х	Environmental
Fire (M.3100)				
Flood Detected (X.721/X.733)		Х	Х	Environmental
Flood (M.3100)				
High Humidity	Х		Х	Environmental
High Temperature	Х		Х	Environmental
Intrusion Detected (GSM 12.11)	Х		Х	Environmental
Intrusion Detection (X.736/M.3100)				
Low Humidity	Х		Х	Environmental
Low Temperature	Х		Х	Environmental
Pump Failure		Х	Х	Environmental
Smoke Detected (GSM 12.11)	Х		Х	Environmental
Smoke (M.3100)				
Application Subsystem Failure		Х	Х	Processing Error
Bandwidth Reduced (M.3100)		Х	Х	Processing Error
Bandwidth Reduction (X.721/X.733)				
Configuration or Customisation Error (M.3100)		Х	Х	Processing Error
Configuration or Customizing Error (X.721/X.733)				
Database Inconsistency	Х		Х	Processing Error
File Error		Х	Х	Processing Error
Storage Capacity Problem		Х	Х	Processing Error
Excessive Bit Error Rate (M.3100)	Х		Х	Processing Error
Excessive Error Rate (GSM12.11)				
Corrupt Data		Х	Х	Processing Error
Out Of Memory		Х	Х	Processing Error
Software Error		Х	Х	Processing Error
Timeout Expired	Х		Х	Processing Error
Underlaying Resource Unavailable (M.3100)		Х	Х	Processing Error
Underlying Resource Unavailable (X.721/X.733)				
Version Mismatch		Х	Х	Processing Error
Congestion		Х	Х	Quality of Service
Reduced Logging Capability	Х		Х	Quality of Service
System Resources Overload	Х		Х	Quality of Service
Excessive Response Time (M.3100)		Х	Х	Quality of Service
Response Time Excessive (X.721/X.733)				
Excessive Retransmission Rate (M.3100)		Х	Х	Quality of Service
Re-Transmission Rate Excessive (X.721/X,733)				

## Annex C (informative): Examples of using notifyChangedAlarm

This annex describes a number of valid and invalid interactions governing the case when IRPAgent is reporting a specific fault of a particular network resource whose alarm severity level changes from, e.g. "Critical" to "Minor" and then to "Cleared".

In the following examples:

- ni is notificationId,
- moc is managedObjectClass,
- moi is managedObjectInstance,
- et is eventType,
- pc is probableCause,
- sp is specificProblem,
- ps is perceived Severity and
- ai is alarmId.
- EXAMPLE 1: Valid sequence 1 to support the hypothetical case:
  - (1) NotifyNewAlarm

(ni=1, ai=X, moc=A, moi=B, et=C, pc=D, sp=E, ps=Critical)

(2) NotifyChangedAlarm

(ni=2, ai=X, moc=A, moi=B, et=C, pc=D, sp=E, ps=Minor)

(3) NotifyClearedAlarm

(ni=3, ai=X, moc=A, moi=B, et=C, pc=D, sp=E, ps=Cleared)

EXAMPLE 2: Valid sequence 2 to support the hypothetical case (assuming that the alarm with "ai=X" is acknowledged after either (1) or (2), but before (3)):

(1) NotifyNewAlarm

(ni=1, ai=X, moc=A, moi=B, et=C, pc=D, sp=E, ps=Critical)

- (2) NotifyClearedAlarm
- (ni=2, ai=X, moc=A, moi=B, et=C, pc=D, sp=E, ps=Cleared)
  (3) NotifyNewAlarm

(ni=3, ai=Y, moc=A, moi=B, et=C, pc=D, sp=E, ps=Minor)

NotifyClearedAlarm (ni=4, ai=Y, moc=A, moi=B, et=C, pc=D, sp=E, ps=Cleared)

EXAMPLE 3: Invalid sequence 1 to support the hypothetical case:

- (1) NotifyNewAlarm
   (ni=1, ai=X, moc=A, moi=B, et=C, pc=D, sp=E, ps=Critical)
- (2) NotifyChangedAlarm

(ni=2, ai=Y, moc=A, moi=B, et=C, pc=D, sp=E, ps=Minor)

(3) NotifyClearedAlarm

(ni=3, ai=Y, moc=A, moi=B, et=C, pc=D, sp=E, ps=Cleared)

Interaction (2) is illegal since it uses a different ai for the same alarm. It should use ai=X as in interaction (1).

EXAMPLE 4: Invalid sequence 2 to support the hypothetical case:

- (1) NotifyNewAlarm
  - (ni=1, ai=X, moc=A, moi=B, et=C, pc=D, sp=E, ps=Critical)
- (2) NotifyNewAlarm

(ni=2, ai=X, moc=A, moi=B, et=C, pc=D, sp=E, ps=Minor)

Interaction (2) is illegal since it invokes notifyNewAlarm using same ai value. It should use notifyChangedAlarm with the same ai value.

# Annex D (informative): Change history

	Change history							
Date	TSG #	TSG Doc.	CR	Rev	Subject/Comment	Old	New	
Mar 2000	S_07	SP-000012			Approved at TSG SA #7 and placed under Change Control	2.0.0	3.0.0	
Mar 2000					Cosmetic		3.0.1	
Jun 2000	S_08	SP-000250	004		Split of TS - Part 2: Alarm Integration Reference Point (IRP):	3.0.1	3.1.0	
					Information Service (IS)			
Sep 2000					Cosmetic		3.1.1	
Sep 2000	S_09	SP-000438	001		Correction of qualifier for SystemDN	3.1.1	3.2.0	
Sep 2000		SP-000438	002		Addition of a missing constraint in acknowledgeAlarm operation	3.1.1	3.2.0	
Dec 2000	S_10	SP-000520	003		Incorrect modifiable attributes	3.2.0	3.3.0	
Dec 2000	S_10	SP-000520	004		Add acknowledgement information to getAlarmList result	3.2.0	3.3.0	
Dec 2000	S_10	SP-000520	005		Identification of valid Event Types and Extended Event Types within Notifications	3.2.0	3.3.0	
Dec 2000	S_10	SP-000520	006		A cleared Alarm shall be given perceived severity "Cleared" and nothing else	3.2.0	3.3.0	
Dec 2000	S_10	SP-000520	007		Inconsistent behaviour for cleared not yet acknowledged alarms		3.3.0	
Jun 2001	S_12	SP-010282	008		Alarm IRP: IS Rel4 - Addition of feature	3.3.1	4.0.0	
Sep 2001	S_13	SP-010474	009		Definition of thresholdInfo in Alarm IRP: IS	4.0.0	4.1.0	
Dec 2001		SP-010639	010		Correction of notifyChangedAlarm example #2	4.1.0	4.2.0	
Dec 2001	S_14	SP-010639	011		Update of notificationId missing in To-state of notifyClearedAlarm	4.1.0	4.2.0	
Mar 2002	S_15	SP-020028	012		Addition of "perceivedSeverity" as parameter to	4.2.0	4.3.0	
					"acknowledgeAlarms operation" (IS)			
Mar 2002	S_15	SP-020039	013		Addition of parameter in Alarm List Rebuilt notification	4.2.0	4.3.0	
Mar 2002	S_15	SP-020039	014		Addition of new notification notifyPotentialFaultyAlarmList	4.2.0	4.3.0	
Mar 2002	S_15	SP-020039	015		Additional trigger event for notifyAlarmListRebuilt	4.2.0	4.3.0	
Sep 2002	S_17	SP-020474	016		Remove functionality in the Rel-4 Information Service	4.3.0	4.4.0	
					corresponding to Rel-5 Fault Management requirements			
Dec 2002	S_18	SP-020751	019		Add additionalInformation parameter in notification in Alarm IRP: IS	4.4.0	4.5.0	
Mar 2003	S_19	SP-030062	021		Add Missing ITU-T M.3100 Probable Causes	4.5.0	4.6.0	
Mar 2003	S_19	SP-030063	023		Corrections regarding Alarm Acknowledgement and Alarm Comments - alignment with 32.111-1	4.5.0	4.6.0	
Jun 2004	S_24	SP-040241	030		Incorrect alarm interface class diagram	4.6.0	4.7.0	
				I	1			

# History

Document history					
V4.0.0	June 2001	Publication			
V4.1.0	September 2001	Publication			
V4.2.0	December 2001	Publication			
V4.3.0	March 2002	Publication			
V4.4.0	September 2002	Publication			
V4.5.0	December 2002	Publication			
V4.6.0	March 2003	Publication			
V4.7.0	June 2004	Publication			