ETSI TS 128 550 V15.7.0 (2021-09)



5G; Management and orchestration; Performance assurance (3GPP TS 28.550 version 15.7.0 Release 15)



Reference RTS/TSGS-0528550vF70 Keywords 5G

ETSI

650 Route des Lucioles F-06921 Sophia Antipolis Cedex - FRANCE

Tel.: +33 4 92 94 42 00 Fax: +33 4 93 65 47 16

Siret N° 348 623 562 00017 - APE 7112B Association à but non lucratif enregistrée à la Sous-Préfecture de Grasse (06) N° w061004871

Important notice

The present document can be downloaded from: http://www.etsi.org/standards-search

The present document may be made available in electronic versions and/or in print. The content of any electronic and/or print versions of the present document shall not be modified without the prior written authorization of ETSI. In case of any existing or perceived difference in contents between such versions and/or in print, the prevailing version of an ETSI deliverable is the one made publicly available in PDF format at www.etsi.org/deliver.

Users of the present document should be aware that the document may be subject to revision or change of status.

Information on the current status of this and other ETSI documents is available at

https://portal.etsi.org/TB/ETSIDeliverableStatus.aspx

If you find errors in the present document, please send your comment to one of the following services: https://portal.etsi.org/People/CommiteeSupportStaff.aspx

Notice of disclaimer & limitation of liability

The information provided in the present deliverable is directed solely to professionals who have the appropriate degree of experience to understand and interpret its content in accordance with generally accepted engineering or other professional standard and applicable regulations.

No recommendation as to products and services or vendors is made or should be implied.

No representation or warranty is made that this deliverable is technically accurate or sufficient or conforms to any law and/or governmental rule and/or regulation and further, no representation or warranty is made of merchantability or fitness for any particular purpose or against infringement of intellectual property rights.

In no event shall ETSI be held liable for loss of profits or any other incidental or consequential damages.

Any software contained in this deliverable is provided "AS IS" with no warranties, express or implied, including but not limited to, the warranties of merchantability, fitness for a particular purpose and non-infringement of intellectual property rights and ETSI shall not be held liable in any event for any damages whatsoever (including, without limitation, damages for loss of profits, business interruption, loss of information, or any other pecuniary loss) arising out of or related to the use of or inability to use the software.

Copyright Notification

No part may be reproduced or utilized in any form or by any means, electronic or mechanical, including photocopying and microfilm except as authorized by written permission of ETSI.

The content of the PDF version shall not be modified without the written authorization of ETSI.

The copyright and the foregoing restriction extend to reproduction in all media.

© ETSI 2021. All rights reserved.

Intellectual Property Rights

Essential patents

IPRs essential or potentially essential to normative deliverables may have been declared to ETSI. The information pertaining to these essential IPRs, if any, is publicly available for **ETSI members and non-members**, and can be found in ETSI SR 000 314: "Intellectual Property Rights (IPRs); Essential, or potentially Essential, IPRs notified to ETSI in respect of ETSI standards", which is available from the ETSI Secretariat. Latest updates are available on the ETSI Web server (https://ipr.etsi.org/).

Pursuant to the ETSI IPR Policy, no investigation, including IPR searches, has been carried out by ETSI. No guarantee can be given as to the existence of other IPRs not referenced in ETSI SR 000 314 (or the updates on the ETSI Web server) which are, or may be, or may become, essential to the present document.

Trademarks

The present document may include trademarks and/or tradenames which are asserted and/or registered by their owners. ETSI claims no ownership of these except for any which are indicated as being the property of ETSI, and conveys no right to use or reproduce any trademark and/or tradename. Mention of those trademarks in the present document does not constitute an endorsement by ETSI of products, services or organizations associated with those trademarks.

Legal Notice

This Technical Specification (TS) has been produced by ETSI 3rd Generation Partnership Project (3GPP).

The present document may refer to technical specifications or reports using their 3GPP identities. These shall be interpreted as being references to the corresponding ETSI deliverables.

The cross reference between 3GPP and ETSI identities can be found under http://webapp.etsi.org/key/queryform.asp.

Modal verbs terminology

In the present document "shall", "shall not", "should", "should not", "may", "need not", "will", "will not", "can" and "cannot" are to be interpreted as described in clause 3.2 of the <u>ETSI Drafting Rules</u> (Verbal forms for the expression of provisions).

"must" and "must not" are NOT allowed in ETSI deliverables except when used in direct citation.

Contents

Intelle	ectual Property Rights	2
Legal	Notice	2
Moda	l verbs terminology	2
Forew	vord	
1	Scope	8
2	References	8
3	Definitions and abbreviations	9
3.1 3.2	Definitions	
4	Concepts and overview	
4.1	Overview	9
4.2	Management data analytics	9
4.3	PM services	10
5	Specification level requirements	16
5.1	Use cases	
5.1.0	Introduction	
5.1.0	NF PM services	
5.1.1.1		
5.1.1.1		
5.1.1.1		
5.1.1.1		
5.1.1.2		
5.1.1.2		
5.1.1.3		
5.1.1.3		
5.1.2	NSSI PM services	
5.1.2.1	NSSI measurement job control service	14
5.1.2.1	1.1 Creation of measurement job for NSSI(s)	14
5.1.2.1	Termination of measurement job for NSSI(s)	15
5.1.2.1	(-)	
5.1.2.2	NSSI performance data file reporting service	16
5.1.2.2		
5.1.2.3		16
5.1.2.3	The performance data streaming.	16
5.1.3	NSI PM services	
5.1.3.1	3	
5.1.3.1	3	
5.1.3.1	3	
5.1.3.1		
5.1.3.2	1 0	
5.1.3.2	1 0	
5.1.3.3 5.1.3.3		
5.1.3.3	3.1 NSI performance data streaming	
5.1.4.1		
5.1.4.1		
5.1.4.1	· · · · · · · · · · · · · · · · · · ·	
5.1.4.1		
5.1.4.1		
5.1.4.2		
5.1.4.3	1 0	
5.1.4.3		
J.1.4.J	7.1 140twork/buo-network performance data sucanning	

5.1.5	Management data analytics	24
5.1.5 5.1.5.1	Management data analytics for NSIs/NSSIs	
	·	
5.1.5.2	Management data analytics for network	
5.2	Requirements	
5.2.1	Requirements for NF measurement job control service	
5.2.2	Requirements for NF performance data file reporting service	
5.2.3	Requirements for NF performance data streaming service	26
5.2.4	Requirements for NSSI measurement job control service	26
5.2.5	Requirements for NSSI performance data file reporting service	26
5.2.6	Requirements for NSSI performance data streaming service	
5.2.7	Requirements for NSI measurement job control service	
5.2.8	Requirements for NSI performance data file reporting service	
5.2.9	Requirements for NSI performance data streaming service	
5.2.10	Requirements for network/sub-network measurement job control service	
5.2.11	Requirements for network/sub-network performance data file reporting service	
5.2.12	Requirements for network/sub-network performance data streaming service	
5.2.13	Management data analytics service	28
6. F	Porformance assurance analisis apprehiums and natifications	20
	Performance assurance specific operations and notifications	20
6.1	Measurement job control related operations	
6.1.1	Operation createMeasurementJob (M)	
6.1.1.1	Definition	
6.1.1.2	Input parameters	
6.1.1.3	Output parameters	31
6.1.1.4	Exceptions	31
6.1.2	Operation stopMeasurementJob (M)	
6.1.2.1	Definition	
6.1.2.2	Input parameters	
6.1.2.3	Output parameters	
6.1.2.4	Exceptions	
6.1.3	Operation listMeasurementJobs (M)	
6.1.3.1	Definition	
6.1.3.2	Input parameters	
6.1.3.3	Output parameters	
6.1.3.4	Exceptions	33
6.2	Performance data streaming related operations	33
7 1)	22
	Performance assurance services components	
7.1	Measurement job control services	
7.2	Performance data file reporting services	
7.3	Performance data streaming services	35
7.4	Void	36
7.5	Management service components used for configurable performance measurement control	36
	RESTful HTTP-based solution set of performance measurement job control service specific	
C	operations and notifications	
8.1	Mapping of operations	38
8.1.1	Introduction	38
8.1.2	Operation createMeasurementJob	
8.1.3	Operation listMeasurementJobs	
	•	
8.1.4	Operation stopMeasurementJob	
8.2	Resources	
8.2.0	Resource structure	
8.2.1	Resource definitions	
8.2.1.1	Void	40
8.2.1.2	Resource "/measJobs"	40
8.2.1.2.		
8.2.1.2.2		
8.2.1.2.3		
8.2.1.2 8.2.1.3	Resource "/measJobs/{jobId}"	
8.2.1.3.1	1	
82133	2. URI	41

8.2.1.3		
8.3	Data type definitions	
8.3.1	General	
8.3.2 8.3.3	Void Void	
8.3.4	Structured general data types	
8.3.5	Structured general data types	
8.3.6	Query, message body and resource data types	
8.3.6.1		
8.3.6.2		
8.3.6.3	**	
8.3.6.4	71 1 71	
8.3.6.5	71	
8.3.7	Referenced structured data types	
8.3.7.1	71 71	
8.3.7.2 8.3.7.3	71 71	
8.3.7.4	71 7 71	
8.3.7.5		
8.3.8	Simple data types and enumerations	
8.3.8.1		
8.3.8.2		
8.3.8.3		
8.3.8.4	1 4 41	
8.3.8.5	1 41	
8.3.8.6	6 Enumeration dayOfWeek-Type	47
9	Void	47
Anne	ex A (informative): Void	48
Anne	ex B (informative): Procedures for performance assurance services	49
B.1	NF measurement job creation	49
B.2	NSSI measurement job creation	50
B.3	NSI measurement job creation	51
B.4	Network measurement job creation	
B.5	NF measurement job termination	54
	3	
B.6	NSSI measurement job termination	
B.7	NSI measurement job termination	
B.8	Network measurement job termination	57
Anne	ex C (normative): Performance Data Stream Unit content description	58
Anne	ex D (informative): Performance data streaming holistic sequence	59
D.1	Performance data streaming for starting measurement collection	50
D.1.1	Sequence flow	
D.1.2		
D.2	Performance data streaming for stopping measurement collection	
D.2.1 D.2.2	Sequence flow	
₽,4,4	1 Iditio WID Codes	02
Anne	ex E (normative): OpenAPI specification	64
E.1	Introduction	64
E.2 F 3	Performance assurance service	64

Anne	ex F (normative):	ASN.1 definition for performance data stream units	70
F.1	ASN.1 definition rule		70
F.2	ASN.1 definition		70
Anne	ex G (informative):	Change history	72
Histo	rv		73

Foreword

This Technical Specification has been produced by the 3rd Generation Partnership Project (3GPP).

The contents of the present document are subject to continuing work within the TSG and may change following formal TSG approval. Should the TSG modify the contents of the present document, it will be re-released by the TSG with an identifying change of release date and an increase in version number as follows:

Version x.y.z

where:

- x the first digit:
 - 1 presented to TSG for information;
 - 2 presented to TSG for approval;
 - 3 or greater indicates TSG approved document under change control.
- y the second digit is incremented for all changes of substance, i.e. technical enhancements, corrections, updates, etc.
- z the third digit is incremented when editorial only changes have been incorporated in the document.

1 Scope

The present document specifies the stage 1, 2 and 3 of performance assurance related management services for 5G networks including network slicing.

The present document does not specify the performance measurements.

2 References

The following documents contain provisions which, through reference in this text, constitute provisions of the present document.

- References are either specific (identified by date of publication, edition number, version number, etc.) or non-specific.
- For a specific reference, subsequent revisions do not apply.

8824-2).

- For a non-specific reference, the latest version applies. In the case of a reference to a 3GPP document (including a GSM document), a non-specific reference implicitly refers to the latest version of that document *in the same Release as the present document*.
- 3GPP TR 21.905: "Vocabulary for 3GPP Specifications". [1] 3GPP TS 28.552: "Management and orchestration; 5G performance measurements". [2] [3] 3GPP TS 28.541: "Management and orchestration; 5G Network Resource Model (NRM); Stage 2 and stage 3". ITU-T Recommendation X.721 (1992): "Information technology - Open Systems Interconnection -[4] Structure of management information: Definition of management information". [5] 3GPP TS 28.622: "Telecommunication management; Generic Network Resource Model (NRM) Integration Reference Point (IRP); Information Service (IS)". [6] ISO 8601:2000(E) Data elements and interchange formats – Information interchange – Representation of dates and times". 3GPP TS 28.532: "Management and orchestration; Generic management services". [7] [8] Void [9] Void [10] Void Void [11]Void [12] 3GPP TS 28.628: "Telecommunication management; Self-Organizing Networks (SON) Policy [13] Network Resource Model (NRM) Integration Reference Point (IRP); Information Service (IS)". [14] 3GPP TS 32.158: "Management and orchestration; Design rules for Representational State Transfer (REST) Solution Sets (SS)". ITU-T Recommendation X.680 (08/2015) "Information Technology - Abstract Syntax Notation [15] One (ASN.1): Specification of basic notation" (Same as the ISO/IEC International Standard 8824-[16] ITU-T Recommendation X.681 (08/2015) "Information Technology - Abstract Syntax Notation

One (ASN.1): Information object specification" (Same as the ISO/IEC International Standard

[17]	ITU-T Recommendation X.691 (08/2015) "Information technology - ASN.1 encoding rules:
	Specification of Packed Encoding Rules (PER)" (Same as the ISO/IEC International Standard
	8825-2).

- [18] Void
- [19] IETF RFC 793: "TRANSMISSION CONTROL PROTOCOL".

3 Definitions and abbreviations

3.1 Definitions

For the purposes of the present document, the terms and definitions given in 3GPP TR 21.905 [1] and the following apply. A term defined in the present document takes precedence over the definition of the same term, if any, in 3GPP TR 21.905 [1].

3.2 Abbreviations

For the purposes of the present document, the abbreviations given in 3GPP TR 21.905 [1] and the following apply. An abbreviation defined in the present document takes precedence over the definition of the same abbreviation, if any, in 3GPP TR 21.905 [1].

4 Concepts and overview

4.1 Overview

The 5G networks and network slicing are designed to support eMBB, URLLC and mIoT services. Some services have ultra-low latency, high data capacity, and strict reliability requirements, as any faults or performance issues in the networks can cause service failure which may result in property damage and body injury. Therefore, it is necessary to collect real-time performance data that can be used by analytic applications (e.g., network optimization, SON, etc.) to detect the potential issues in advance, and take appropriate actions to prevent or mitigate the issues. Also, the performance data shall be able to be consumed by multiple analytic applications with specific purposes.

4.2 Management data analytics

The raw performance data of NFs of the mobile network can be analysed, together with other management data (e.g., alarm information, configuration data), and formed into one or more management analytical data for NFs, sub-networks, NSSIs or NSIs. The management analytical data can be used to diagnose ongoing issues impacting the performance of the mobile network and predict any potential issues (e.g., potential failure and/or performance degradation). For example, the analysis of NSI/NSSI resource usage can form a management analytical data indicating whether a certain resource is deteriorating. The analysis and correlation of the overall performance data of mobile network may indicate overload situation and potential failure(s).

SON Capacity and Coverage Optimization (CCO) is one typical case that may consume the management analytical data. CCO provides optimal coverage and capacity for the E-UTRAN, see clause 4.5 of TS 28.628 [13], which may also be applicable for 5G radio networks. The management analytical data related to coverage and capacity help the SON CCO to realise the situation of coverage and capacity or interference, and to trigger corresponding optimization if needed.

NOTE: Details of the management analytical data including e.g. format, categorisation and method/algorithm of calculations are to be defined.

4.3 PM services

The PM for 5G networks and network slicing is comprised of the management services listed in the table 4.3-1 below:

Table 4.3-1: PM services for 5G networks and network slicing

Management service	Description
Measurement job control	The management service for creating, terminating and querying the
service for NF	measurement job(s) for the NF(s).
Performance data file	The management service for reporting the NF performance data file.
reporting service for NF	
Performance data	The management service for reporting the NF performance data steam.
streaming service for NF	
Measurement job control	The management service for creating, terminating and querying the
service for NSSI	measurement job(s) for the NSSI(s).
Performance data file	The management service for reporting the NSSI performance data file.
reporting service for NSSI	
Performance data	The management service for reporting the NSSI performance data stream.
streaming service for NSSI	
Measurement job control	The management service for creating, terminating and querying the
service for NSI	measurement job(s) for the NSI(s).
Performance data file	The management service for reporting the NSI performance data file.
reporting service for NSI	
Performance data	The management service for reporting the NSI performance data stream.
streaming service for NSI	
Measurement job control	The management service for creating, terminating and querying the
service for network/sub-	measurement job(s) for the network(s)/subnetwork(s). The measurement job for
network	the network(s)/subnetwork(s) is to collect the network/subnetwork performance
	data that are not specific to network slicing.
Performance data file	The management service for reporting the file of the network/subnetwork
reporting service for	performance data that is not specific to network slicing.
network/sub-network	
Performance data	The management service for reporting the stream of the network/subnetwork
streaming service for	performance data that is not specific to network slicing.
network/sub-network	

5 Specification level requirements

5.1 Use cases

5.1.0 Introduction

The steps of the use cases are logical illustration on how the management service request can be fulfilled. Depending on the deployment scenario, other steps can be used to fulfil the management service request.

5.1.1 NF PM services

5.1.1.1 NF measurement job control service

5.1.1.1.1 Creation of measurement job for NF(s)

Use case stage	Evolution/Specification	< <uses>> Related use</uses>
Goal	To enable the authorized consumer to create a measurement job for collecting the performance data of NF(s).	
Actors and Roles	An authorized consumer of NF measurement job control service.	
Telecom	NF(s);	
resources	Producer of the NF measurement job control service.	
Assumptions	N/A	
Pre-conditions	- The NF(s) have been deployed.	
	- The NF measurement job control service producer is in operation.	
Begins when	The authorized consumer needs to create measurement job for collecting the	
	performance data of NF(s).	
Step 1 (M)	The authorized consumer requests the NF measurement job control service	
	producer to create measurement job to collect the performance data of NF(s).	
	The request needs to indicate that the performance data needs to be reported by	
	performance data file or by performance data streaming.	
Step 2 (M)	The NF measurement job control service producer requests the NF(s) to collect	
	the performance data, per the received measurement job creation request.	
Ends when	All the steps identified above are successfully completed.	
Exceptions	One of the steps identified above fails.	
Post-conditions	The measurement job for NF(s) has been created, and the NF measurement job	
	control service producer generates the performance data for the NF	
	measurement job.	
Traceability	REQ-MJCS_NF-FUN-1, REQ-MJCS_NF-FUN-2, REQ-MJCS_NF-FUN-3, REQ-	
	MJCS_NF-FUN-4 and REQ-MJCS_NF-FUN-7	

5.1.1.1.2 Termination of measurement job for NF(s)

Use case stage	Evolution/Specification	< <uses>> Related use</uses>
Goal	To enable the authorized consumer to request the NF measurement job control service producer to terminate a NF measurement job.	
Actors and Roles	An authorized consumer of NF measurement job control service.	
Telecom	NF(s)	
resources	NF measurement job control service producer.	
Assumptions	N/A	
Pre-conditions	The NF measurement job has been created.	
Begins when	The authorized consumer does not need the NF measurement job that is collecting the performance data of NF(s).	
Step 1 (M)	The authorized consumer requests the NF measurement job control service producer to terminate a measurement job that is collecting the performance data of NF(s).	
Step 2 (M)	The NF measurement job control service producer terminates the measurement job and may request the NF(s) to stop collecting the measurements requested by the measurement job.	
Ends when	All the steps identified above are successfully completed.	
Exceptions	One of the steps identified above fails.	
Post-conditions	The NF measurement job is terminated, or still retained but not does not serve	
	the subject consumer anymore.	
Traceability	REQ-MJCS_NF-FUN-5	

5.1.1.1.3 Query of measurement jobs for NF(s)

Use case stage	Evolution/Specification	< <uses>> Related use</uses>
Goal	To enable the authorized consumer to query the ongoing NF measurement jobs	
	(i.e. the NF measurement jobs that have been created by the subject consumer	
	and not terminated).	
Actors and Roles	An authorized consumer of NF measurement job control service.	
Telecom	NF(s)	
resources	NF measurement job control service producer.	
Assumptions	N/A	
Pre-conditions	The NF measurement job control service producer is in operation.	
Begins when	The authorized consumer needs to query the ongoing NF measurement jobs.	
Step 1 (M)	The authorized consumer queries the information about the ongoing NF	
	measurement jobs from the NF measurement job control service producer.	
Step 2 (M)	The NF measurement job control service producer provides the information about	
	the ongoing NF measurement jobs to the consumer.	
Ends when	All the steps identified above are successfully completed.	
Exceptions	One of the steps identified above fails.	
Post-conditions	The information about the ongoing NF measurements jobs are available to the	
	consumer.	
Traceability	REQ-MJCS_NF-FUN-6	

5.1.1.2 NF performance data file reporting service

5.1.1.2.1 3GPP NF performance data file reporting

Use case stage	Evolution/Specification	< <uses>> Related use</uses>
Goal	To enable the authorized consumer to get the performance data file of 3GPP NF(s).	
Actors and Roles	An authorized consumer of NF performance data file reporting service.	
Telecom	Producer of the NF performance data file reporting service.	
resources		
Assumptions	N/A	
Pre-conditions	- The 3GPP NF has been deployed.	
	- The NF performance data file reporting service producer is in operation.	
	- The NF performance data file reporting service consumer has subscribed the	
	notification about NF performance data file ready.	
Begins when	The performance data file of 3GPP NF is ready at the NF performance data file	
	reporting service producer.	
Step 1 (M)	The NF performance data file reporting service producer sends the notification	
	about performance data file ready to the authorized consumer.	
Step 2 (M)	The authorized consumer fetches the performance data file from the NF	
	performance data file reporting service producer.	
Ends when	All the steps identified above are successfully completed.	
Exceptions	One of the steps identified above fails.	
Post-conditions	The performance data file of 3GPP NF have been reported.	
Traceability	REQ-PDFR_NF-FUN-1, REQ-PDFR_NF-FUN-2	

5.1.1.3 NF performance data streaming service

5.1.1.3.1 3GPP NF performance data streaming

Use case stage	Evolution/Specification	< <uses>> Related use</uses>
Goal	To enable the authorized consumer to receive the performance data stream of 3GPP NF(s).	
Actors and Roles	An authorized consumer of NF performance data streaming service.	
Telecom resources	Producer of the NF performance data streaming service.	
Assumptions	N/A	
Pre-conditions	 The 3GPP NF has been deployed. The NF performance data streaming service producer is in operation. The NF performance data streaming service consumer has subscribed for receiving the performance data stream from the NF performance data streaming service producer. 	
Begins when	The performance data of 3GPP NF is ready at the NF performance data streaming service producer.	
Step 1 (M)	The NF performance data streaming service producer sends the NF performance data stream to the consumer.	_
Ends when	The NF performance data streaming service consumer receives the performance data stream.	
Exceptions	One of the steps identified above fails.	
Post-conditions		
Traceability	REQ-PDS_NF-FUN-1	

5.1.2 NSSI PM services

5.1.2.1 NSSI measurement job control service

5.1.2.1.1 Creation of measurement job for NSSI(s)

Use case stage	Evolution/Specification	< <uses>> Related use</uses>
Goal	To enable the authorized consumer to create a measurement job for collecting the performance data of NSSI(s).	
Actors and Roles	An authorized consumer of NSSI measurement job control service.	
Telecom	NSSI(s);	
resources	NSSI measurement job control service producer;	
	NF measurement job control service producer;	
	NF performance data file reporting service producer and/or NF performance data	
	streaming service producer;	
	NSSI performance data file reporting service producer and/or NSSI performance	
	data streaming service producer.	
Assumptions	N/A	
Pre-conditions	- The NSSI(s) have been deployed.	
	- The NSSI measurement job control service producer is in operation.	
Begins when	The authorized consumer needs to create measurement job for collecting the	
	performance data of NSSI(s).	
Step 1 (M)	The authorized consumer requests the NSSI measurement job control service	
	producer to create a NSSI measurement job to collect the performance data of	
	NSSI(s).	
	The request needs to indicate that the performance data needs to be reported by	
Ctop 2 (M)	performance data file or by performance data streaming. The NSSI measurement job control service producer decomposes the	Creation of
Step 2 (M)	l i i	measurement
	NSSI(s) and/or NF(s). The NSSI measurement job control service producer	iob for NF
	checks whether the decomposed performance data types of the constituent	JOD TOT INF
	NSSI(s) and NF(s) can be collected by the existing measurement job(s) for	
	NSSI(s) and/or NF(s). If new measurement job(s) for the constituent NSSI(s)	
	and/or NF(s) are required, the NSSI measurement job control service producer	
	consumes the NSSI measurement job control service and/or the NF	
	measurement job control service to create the new measurement job(s) for the	
	constituent NSSI(s) and/or NF(s) respectively (according to the use case	
	"Creation of measurement job for NF" as described in clause 5.1.1.1.1).	
Ends when	All the steps identified above are successfully completed.	
Exceptions	One of the steps identified above fails.	
Post-conditions	The measurement job for NSSI has been created, and the NSSI measurement	NSSI
	job control service producer consumes the NSSI performance data file reporting	performance
	service and/or NSSI performance data streaming service to get the performance	data file
	data of the constituent NSSI(s), and/or consumes the NF performance data file	reporting;
	reporting service and/or NF performance data streaming service to get the performance data of the constituent NF(s), and generates the performance data	NSSI
	for the NSSI measurement job.	performance
	lor the Noor measurement job.	data
		streaming;
		oourmig,
		NF
		performance
		data file
		reporting;
		NF
		performance
		data streaming
Traceability	REQ-MJCS_NSSI-FUN-1, REQ-MJCS_NSSI-FUN-2, REQ-MJCS_NSSI-FUN-3,	
	REQ-MJCS_NSSI-FUN-4 and REQ-MJCS_NSSI-FUN-7	

5.1.2.1.2 Termination of measurement job for NSSI(s)

Use case stage	Evolution/Specification	< <uses>> Related use</uses>
Goal	To enable the authorized consumer to request the NSSI measurement job control service producer to terminate a NSSI measurement job.	
Actors and Roles	An authorized consumer of NSSI measurement job control service.	
Telecom	NSSI(s)	
resources	NSSI measurement job control service producer.	
	NF measurement job control service producer	
Assumptions	N/A	
Pre-conditions	The NSSI measurement job has been created.	
Begins when	The authorized consumer does not need the NSSI measurement job.	
Step 1 (M)	The authorized consumer requests the NSSI measurement job control service	
	producer to terminate a measurement job that is collecting the performance data	
	of NSSI(s).	
Step 2 (M)	The NSSI measurement job control service producer terminates the NSSI measurement job, and may - request the corresponding NSSI measurement job control service producer(s) to terminate the supporting measurement job(s) of the constituent NSSI(s), and/or - consume the NF measurement job control service to request termination of the supporting measurement job(s) of the constituent NF(s) (according to the use case "Termination of measurement job for NF(s)" as described in clause 5.1.1.1.2).	Termination of measurement job for NF(s)
Ends when	All the steps identified above are successfully completed.	
Exceptions	One of the steps identified above fails.	
Post-conditions	The NSSI measurement job is terminated.	
Traceability	REQ-MJCS_NSSI-FUN-5	

5.1.2.1.3 Query of measurement jobs for NSSI(s)

Use case stage	Evolution/Specification	< <uses>> Related use</uses>
Goal	To enable the authorized consumer to query the ongoing NSSI measurement	
	jobs (i.e. the NSSI measurement jobs that have been created by the subject	
	consumer and not terminated).	
Actors and Roles	An authorized consumer of NSSI measurement job control service.	
Telecom	NSSI measurement job control service producer.	
resources		
Assumptions	N/A	
Pre-conditions	The NSSI measurement job control service producer is in operation.	
Begins when	The authorized consumer needs to query the ongoing NSSI measurement jobs.	
Step 1 (M)	The authorized consumer queries the information about the ongoing NSSI	
	measurement jobs from the NSSI measurement job control service producer.	
Step 2 (M)	The NSSI measurement job control service producer provides the information	
	about the ongoing NSSI measurement jobs to the consumer.	
Ends when	All the steps identified above are successfully completed.	
Exceptions	One of the steps identified above fails.	
Post-conditions	The information about the ongoing NSSI measurements jobs are available to the	
	consumer.	
Traceability	REQ-MJCS_NSSI-FUN-6	

5.1.2.2 NSSI performance data file reporting service

5.1.2.2.1 NSSI performance data file reporting

Use case stage	Evolution/Specification	< <uses>> Related use</uses>
Goal	To enable the authorized consumer to get the performance data file of 3GPP NSSI(s).	
Actors and Roles	An authorized consumer of NSSI performance data file reporting service.	
Telecom	Producer of the NSSI performance data file reporting service.	
resources		
Assumptions	N/A	
Pre-conditions	- The 3GPP NSSI has been deployed.	
	 The NSSI performance data file reporting service producer is in operation. The NSSI performance data file reporting service consumer has subscribed the notification about performance data file ready. 	
Begins when	The performance data file of 3GPP NSSI(s) is ready at the NSSI performance data file reporting service producer.	
Step 1 (M)	The NSSI performance data file reporting service producer sends the notification about performance data file ready to the authorized consumer.	
Step 2 (M)	The authorized consumer fetches the performance data file from the NSSI performance data file reporting service producer.	
Ends when	All the steps identified above are successfully completed.	
Exceptions	One of the steps identified above fails.	
Post-conditions	The performance data file of 3GPP NSSI have been reported.	
Traceability	REQ-PDFR_NSSI-FUN-1, REQ-PDFR_NSSI-FUN-2	

5.1.2.3 NSSI performance data streaming service

5.1.2.3.1 NSSI performance data streaming

Use case stage	Evolution/Specification	< <uses>> Related use</uses>
Goal	To enable the authorized consumer to receive the performance data stream of NSSI(s).	
Actors and Roles	An authorized consumer of NSSI performance data streaming service.	
Telecom resources	Producer of the NSSI performance data streaming service.	
Assumptions	N/A	
Pre-conditions	 The 3GPP NSSI has been deployed. The NSSI performance data streaming service producer is in operation. The NSSI performance data streaming service consumer has subscribed for receiving the performance data stream from the NSSI performance data streaming service producer. 	
Begins when	The performance data of 3GPP NSSI is ready at the NSSI performance data streaming service producer.	
Step 1 (M)	The NSSI performance data streaming service producer sends the NSSI performance data stream to the consumer.	
Ends when	The NSSI performance data streaming service consumer receives the performance data stream.	
Exceptions	One of the steps identified above fails.	
Post-conditions		
Traceability	REQ-PDS_NSSI-FUN-1	

5.1.3 NSI PM services

5.1.3.1 NSI measurement job control service

5.1.3.1.1 Creation of measurement job for NSI(s)

Use case stage	Evolution/Specification	< <uses>> Related use</uses>
Goal	To enable the authorized consumer to create a measurement job for collecting	
	the performance data of NSI(s).	
Actors and Roles	An authorized consumer of NSI measurement job control service.	
Telecom	NSI(s);	
resources	NSI measurement job control service producer;	
	The set of	
	NSSI measurement job control service producer,	
	NSSI performance data file reporting service producer and/or NSSI performance	
	data streaming service producer; and/or	
	The set of	
	NF measurement job control service producer,	
	NF performance data file reporting service producer and/or NF performance data	
Assumptions	streaming service producer. N/A	
Pre-conditions		
Pre-conditions	- The NSI(s) have been deployed.	
Danis a colors	- The NSI measurement job control service producer is in operation.	
Begins when	The authorized consumer needs to create measurement job for collecting the	
0(4 (11)	performance data of NSI(s).	
Step 1 (M)	The authorized consumer requests the NSI measurement job control service	
	producer to create a NSI measurement job to collect the performance data of	
	NSI(s).	
	The request needs to indicate that the performance data needs to be reported by	
0(0 (84)	performance data file or by performance data streaming.	0 11 1
Step 2 (M)		Creation of
	data type of NSI(s) into performance data type(s) of the constituent NSSI(s)	measurement
	and/or of constituent NF(s).	job for NSSI;
	- The NSI measurement job control service producer checks whether the	and/or
	decomposed performance data of the constituent NSSI(s) can be collected by	Creation of
	the existing measurement job(s) for NSSI(s). If new measurement job(s) for the	measurement
	constituent NSSI(s) are required, the NSI measurement job control service	job for NF
	producer consumes the NSSI measurement job control service to create the	
	new measurement job(s) for the constituent NSSI(s) (according to the use case	
	"Creation of measurement job for NSSI(s)" as described in clause 5.1.2.1.1); or	
	- The NSI measurement job control service producer checks whether the	
	decomposed performance data of the constituent NF(s) can be collected by the	
	existing measurement job(s) for NF(s). If new measurement job(s) for the	
	constituent NF(s) are required, NSI measurement job control service producer	
	requests the NF PM measurement job control service producer to create the	
	new measurement job(s) for the constituent NF(s) (according to the use case	
Endo whon	"Creation of measurement job for NF" as described in clause 5.1.1.1.1).	
Ends when	All the steps identified above are successfully completed.	
Exceptions	One of the steps identified above fails.	

Use case stage	Evolution/Specification	< <uses>> Related use</uses>
Post-conditions	The measurement job for NSI has been created, and the NSI measurement job control service producer consumes the NSSI performance data file reporting service, NSSI performance data streaming service, the NF performance data file reporting service and/or NF performance data streaming service to get the performance data of the constituent NSSI(s) and/or NF(s), and generates the performance data for the NSI measurement job.	NSSI performance data file reporting; NSSI performance data streaming NF performance data file reporting; and/or NF performance data streaming
Traceability	REQ-MJCS_NSI-FUN-1, REQ-MJCS_NSI-FUN-2, REQ-MJCS_NSI-FUN-3, REQ-MJCS_NSI-FUN-4 and REQ-MJCS_NSI-FUN-7.	

5.1.3.1.2 Termination of measurement job for NSI(s)

Use case stage	Evolution/Specification	< <uses>> Related use</uses>
Goal	To enable the authorized consumer to request the NSI measurement job control	
15.1	service producer to terminate a NSI measurement job.	
	An authorized consumer of NSI measurement job control service.	
Telecom	NSI(s);	
resources	NSI measurement job control service producer;	
	NSSI measurement job control service producer;	
	NF measurement job control service producer.	
Assumptions	N/A	
Pre-conditions	The NSI measurement job has been created.	
Begins when	The authorized consumer does not need the NSI measurement job.	
Step 1 (M)	The authorized consumer requests the NSI measurement job control service	
	producer to terminate a NSI measurement job that is collecting the performance data of NSI(s).	
Step 2 (M)	The NSI measurement job control service producer terminates the NSI measurement job, and may - consume the NSSI measurement job control service to request termination of the supporting measurement job(s) of the constituent NSSI(s) if any (according to the use case "Termination of measurement job for NSSI(s)" as described in clause 5.1.2.1.2), and - consume the NF measurement job control service to request termination of the supporting measurement job(s) of the constituent NF(s) if any (according to the use case "Termination of measurement job for NF(s)" as described in clause 5.1.1.1.2).	Termination of measurement job for NSSI(s); Termination of measurement job for NF(s)
Ends when	All the steps identified above are successfully completed.	
Exceptions	One of the steps identified above fails.	
Post-conditions	The NSI measurement job is terminated, or still retained to serve other	
	consumers according to step 2.	
Traceability	REQ-MJCS_NSI-FUN-5	

5.1.3.1.3 Query of measurement jobs for NSI(s)

Use case stage	Evolution/Specification	< <uses>> Related use</uses>
Goal	To enable the authorized consumer to query the ongoing NSI measurement jobs	
	(i.e. the NSI measurement jobs that have been created by the subject consumer and not terminated).	
Actors and Roles	An authorized consumer of NSI measurement job control service.	
Telecom	NSI(s)	
resources	NSI measurement job control service producer.	
Assumptions	N/A	
Pre-conditions	The NSI measurement job control service producer is in operation.	
Begins when	The authorized consumer needs to query the ongoing NSI measurement jobs.	
Step 1 (M)	The authorized consumer queries the information about the ongoing NSI	
	measurement jobs from the NSI measurement job control service producer.	
Step 2 (M)	The NSI measurement job control service producer provides the information	
	about the ongoing NSI measurement jobs to the consumer.	
Ends when	All the steps identified above are successfully completed.	
Exceptions	One of the steps identified above fails.	
Post-conditions	The information about the ongoing NSI measurements jobs are available to the	
	consumer.	
Traceability	REQ-MJCS_NSI-FUN-6	

5.1.3.2 NSI performance data file reporting service

5.1.3.2.1 NSI performance data file reporting

Use case stage	Evolution/Specification	< <uses>> Related use</uses>
Goal	To enable the authorized consumer to get the performance data file of 3GPP NSI(s).	
Actors and Roles	An authorized consumer of NSI performance data file reporting service.	
Telecom	Producer of the NSI performance data file reporting service.	
resources		
Assumptions	N/A	
Pre-conditions	- The 3GPP NSI has been deployed.	
	- The NSI performance data file reporting service producer is in operation.	
	- The NSI performance data file reporting service consumer has subscribed the	
	notification about performance data file ready.	
Begins when	The performance data file of 3GPP NSI(s) is ready at the NSI performance data	
	file reporting service producer.	
Step 1 (M)	The NSI performance data file reporting service producer sends the notification	
	about performance data file ready to the authorized consumer.	
Step 2 (M)	The authorized consumer fetches the performance data file from the NSI	
	performance data file reporting service producer.	
Ends when	All the steps identified above are successfully completed.	
Exceptions	One of the steps identified above fails.	
Post-conditions	The performance data file of 3GPP NSSI have been reported.	
Traceability	REQ-PDFR_NSI-FUN-1, REQ-PDFR_NSI-FUN-2	

5.1.3.3 NSI performance data streaming service

5.1.3.3.1 NSI performance data streaming

Use case stage	Evolution/Specification	< <uses>> Related use</uses>
Goal	To enable the authorized consumer to receive the performance data stream of NSI(s).	
Actors and Roles	An authorized consumer of NSI performance data streaming service.	
Telecom resources	Producer of the NSI performance data streaming service.	
Assumptions	N/A	
Pre-conditions	 The 3GPP NSI has been deployed. The NSI performance data streaming service producer is in operation. The NSI performance data streaming service consumer has subscribed for receiving the performance data stream from the NSI performance data streaming service producer. 	
Begins when	The performance data of 3GPP NSI is ready at the NSI performance data streaming service producer.	
Step 1 (M)	The NSI performance data streaming service producer sends the NSI performance data stream to the consumer.	
Ends when	The NSI performance data streaming service consumer receives the performance data stream.	
Exceptions	One of the steps identified above fails.	<u> </u>
Post-conditions		
Traceability	REQ-PDS_NSI-FUN-1	

5.1.4 Network/Sub-network PM services

5.1.4.1 Network/Sub-network measurement job control service

5.1.4.1.1 Creation of measurement job for network(s)/sub-network(s)

Use case stage	Evolution/Specification	< <uses>> Related use</uses>
Goal	To enable the authorized consumer to create a measurement job for collecting the network/sub-network performance data that are not specific to network slicing.	
Actors and Roles	An authorized consumer of network measurement job control service.	
Telecom	Network(s)/sub-network(s);	
resources	Network measurement job control service producer;	
	NF measurement job control service producer;	
	NF performance data file reporting service producer and/or NF performance data	
	streaming service producer.	
Assumptions	N/A	
Pre-conditions	- The network(s)/sub-network(s) have been deployed;	
	- The network measurement job control service producer is in operation.	
Begins when	The authorized consumer needs to create a network measurement job for	
	collecting the network performance data that are not specific to network slicing.	
Step 1 (M)	The authorized consumer requests the network measurement job control service	
	producer to create measurement job to collect the network performance data that	
	are not specific to network slicing.	
	The request needs to indicate that the performance data needs to be reported by	
0. 0.(11)	performance data file or by performance data streaming.	
Step 2 (M)	The network measurement job control service producer decomposes the	Creation of
	performance data type of network/sub-network into performance data type(s) of	measurement
	the constituent 3GPP NF(s).	job for NF
	The network measurement job control service producer whether the decomposed	
	performance data type(s) of the constituent NF(s) can be collected by the existing measurement job(s) for NF(s). If new measurement job(s) for the constituent	
	NF(s) are required, the network measurement job control service producer	
	requests the NF measurement job control service producer to create the new	
	measurement job(s) for the constituent NF(s) (according to the use case	
	"Creation of measurement job for NF" as described in clause 5.1.1.1.1).	
Ends when	All the steps identified above are successfully completed.	
Exceptions	One of the steps identified above fails.	
Post-conditions	The measurement job for network(s)/sub-network(s) has been created, and the	NF
	network measurement job control service producer consumes the NF	performance
	performance data file reporting service and/or NF performance data streaming	data file
	service to get the performance data of the constituent NF(s), and generates the	reporting;
	performance data for the network measurement job.	-1
		NF
		performance
		data streaming
Traceability	REQ-MJCS_NW-FUN-1, REQ-MJCS_NW-FUN-2, REQ-MJCS_NW-FUN-3,	<u> </u>
	REQ-MJCS_NW-FUN-4 and REQ-MJCS_NW-FUN-7	

5.1.4.1.2 Termination of measurement job for network(s)/sub-network(s)

Use case stage	Evolution/Specification	< <uses>> Related use</uses>
Goal	To enable the authorized consumer to request the network measurement job	
	control service producer to terminate a network measurement job.	
Actors and Roles	An authorized consumer of network measurement job control service.	
Telecom	NSSI(s);	
resources	Network measurement job control service producer;	
	NF measurement job control service producer.	
Assumptions	N/A	
Pre-conditions	The network measurement job has been created.	
Begins when	The authorized consumer does not need the network measurement job.	
Step 1 (M)	The authorized consumer requests the network measurement job control service	
	producer to terminate a network measurement job that is collecting the	
	performance data of network(s)/sub-network(s).	
Step 2 (M)	The network measurement job control service producer terminates the network	Termination of
	measurement job, and may consume the NF measurement job control service to	measurement
	request termination of the supporting measurement job(s) of the constituent NF(s)	job for NF(s)
	(according to the use case "Termination of measurement job for NF(s)" as	
Endo whon	described in clause 5.1.1.1.2).	
Ends when	All the steps identified above are successfully completed.	
Exceptions	One of the steps identified above fails.	
Post-conditions	The network measurement job is terminated, or still retained to serve other	
	consumers according to step 2.	
Traceability	REQ-MJCS_NW-FUN-5	

5.1.4.1.3 Query of measurement jobs for network(s)

Use case stage	Evolution/Specification	< <uses>> Related use</uses>
Goal	To enable the authorized consumer to query the ongoing network measurement jobs (i.e. the network measurement jobs that have been created by the subject consumer and not terminated).	
Actors and Roles	An authorized consumer of network measurement job control service.	
Telecom	Network(s)/sub-network(s)	
resources	Network measurement job control service producer.	
Assumptions	N/A	
Pre-conditions	The network measurement job control service producer is in operation.	
Begins when	The authorized consumer needs to query the ongoing network measurement iobs.	
Step 1 (M)	The authorized consumer queries the information about the ongoing network measurement jobs from the network measurement job control service producer.	
Step 2 (M)	The network measurement job control service producer provides the information about the ongoing network measurement jobs to the consumer.	
Ends when	All the steps identified above are successfully completed.	
Exceptions	One of the steps identified above fails.	
Post-conditions	The information about the ongoing network measurements jobs are available to the consumer.	
Traceability	REQ-MJCS_NW-FUN-6	

5.1.4.2 Network/Sub-network performance data file reporting service

5.1.4.2.1 Network/Sub-network performance data file reporting

Use case stage	Evolution/Specification < < Use Related		
Goal	To enable the authorized consumer to get the network/sub-network performance data that are not specific to network slicing.		
Actors and Roles	An authorized consumer of network/sub-network performance data file reporting service.		
Telecom resources	Network/sub-network performance data file reporting service producer.		
Assumptions	N/A		
Pre-conditions	 The network/sub-network has been deployed. The network/sub-network performance data file reporting service producer is in operation. The network/sub-network performance data file reporting service consumer has subscribed the notification about performance data file ready. 		
Begins when	The performance data file of network/sub-network is ready at the network/sub-network performance data file reporting service producer.		
Step 1 (M)	The network/sub-network performance data file reporting service producer sends the notification about performance data file ready to the authorized consumer.		
Step 2 (M)	The authorized consumer fetches the network /sub-network performance data file from the network/sub-network performance data file reporting service producer.		
Ends when	All the steps identified above are successfully completed.		
Exceptions	One of the steps identified above fails.		
Post-conditions	The network/sub-network performance data file have been reported.		
Traceability	REQ-PDFR_NW-FUN-1, REQ-PDFR_NW-FUN-2		

5.1.4.3 Network/Sub-network performance data streaming service

5.1.4.3.1 Network/Sub-network performance data streaming

Use case stage	Evolution/Specification	< <uses>> Related use</uses>
Goal	To enable the authorized consumer to receive the stream of the network/sub- network performance data that are not specific to network slicing.	
Actors and Roles	An authorized consumer of network/sub-network performance data streaming service.	
Telecom resources	Network/Sub-network performance data streaming service producer.	
Assumptions	N/A	
Pre-conditions	The network/sub-network has been deployed. The network/sub-network performance data streaming service producer is in operation. The network/sub-network performance data streaming service consumer has subscribed for receiving the performance data stream from the network/sub-network performance data streaming service producer.	
Begins when	The performance data of network is ready at the network/sub-network performance data streaming service producer.	
Step 1 (M)	The network/sub-network performance data streaming service producer sends the network/sub-network performance data stream to the consumer.	
Ends when	The Network/sub-network performance data streaming service consumer receives the network performance data stream.	
Exceptions	One of the steps identified above fails.	
Post-conditions		
Traceability	REQ-PDS_NW-FUN-1	

5.1.5 Management data analytics

5.1.5.1 Management data analytics for NSIs/NSSIs

Use case stage	Evolution/Specification < < Uses>: Related us			
Goal	To enable the authorized consumer to collect management analytical data for NSIs/NSSIs.			
Actors and Roles	An authorized consumer of management data analytics service.			
Telecom	NSI(s), NSSI(s), NF(s);			
resources	Producer of management data analytics service;			
	Producer of measurement job control service for NSI(s);			
	Producer of measurement job control service for NSSI(s);			
	Producer of measurement job control service for NF(s);			
	Producer of performance data file reporting service for NSI(s);			
	Producer of performance data file reporting service for NSSI(s);			
_	Producer of performance data file reporting service for NF(s);			
Assumptions	N/A			
Pre-conditions	- The NSI(s) have been deployed.			
	- The management data analytics service producer is in operation.			
Begins when	The authorized consumer subscribes to the management analytical data for NSI(s)/NSSI(s).			
Step 1 (M)	The management data analytics service producer determines what performance			
	measurements of NSI(s), NSSI(s) and NF(s) are needed to generate the subject			
	management analytical data.	Creation of		
Step 2 (M)	management analytical data. The management data analytics service producer checks whether the required NSI performance measurements can be collected by the existing measurement job(s) for NSI(s), NSSI(s) and NF(s). If new measurement job(s) for the NSI(s) are required, the management data analytics service producer consumes the NSI measurement job control service to create the new measurement job(s) for the NSI(s) (according to the use case "Creation of measurement job for NSI(s)" as described in clause 5.1.3.1.1); If new measurement job(s) for the NSSI(s) are required, the management data analytics service producer consumes the NSSI measurement job control service to create the new measurement job(s) for the NSSI(s)" as described in clause 5.1.2.1.1); If new measurement job(s) for the NF(s) are required, the management data analytics service producer consumes the NF measurement job control service to create the new measurement job(s) for the NF(s) (according to the use case "Creation of measurement job(s) for the NF(s) (according to the use case "Creation of measurement job(s) for the NF(s) in the NF(s) (according to the use case "Creation of measurement job for NF(s)" as described in clause 5.1.1.1.1).			
Ends when	The consumer unsubscribes to the management analytical data for			
Everntions	NSI(s)/NSSI(s).			
Exceptions	One of the steps identified above fails.			
Post-conditions	The management data analytics service producer consumes the performance			
	data reporting related services to get the required performance measurements for			
	NSI(s), NSSI(s) and NF(s), generate the management analytical data based on			
	the collected performance measurements, and makes the management analytical			
Tropodility	data available to the management service responsible for reporting the data.			
Traceability	REQ-MDAS-FUN-1			

5.1.5.2 Management data analytics for network

Use case stage	Evolution/Specification <<\l		
Goal	To enable the authorized consumer to collect management analytical data for the network.		
Actors and Roles	An authorized consumer of network management data analytics service.		
Telecom	3GPP network(s);		
resources	Producer of network management data analytics service;		
	Producer of measurement job control service for NF(s);		
	Producer of performance data file reporting service for NF(s);		
Assumptions	N/A		
Pre-conditions	- The 3GPP network(s) have been deployed.		
	- The network management data analytics service producer is in operation.		
Begins when	The authorized consumer subscribes to the service of management analytical		
	data for network(s).		
Step 1 (M)	The network management data analytics service producer determines what		
	performance measurements of NF(s) are needed to generate the subject network		
	management analytical data.		
Step 2 (M)	The management data analytics service producer checks whether the required network performance measurements can be collected by the existing measurement job(s) for NF(s.	Creation of measurement iob for NF(s)	
	 If new measurement job(s) for the constituent NF(s) are required, the management data analytics service producer consumes the NF measurement job control service to create the new measurement job(s) for the NF(s) (according to the use case "Creation of measurement job for NF(s)" as described in clause 5.1.1.1.1). 	job ioi ivi (3)	
Step 3 (M)	The management data analytics service producer consumes the performance data reporting related services to get the required performance measurements for NF(s) and generates the management analytical KPI(s) based on the collected performance measurements.		
Ends when	The consumer unsubscribes to the management analytical data for network(s).		
Exceptions	One of the steps identified above fails.		
Post-conditions	The management analytical data is available to the management service		
	responsible for reporting the data to the consumer.		
Traceability	REQ-MDAS-FUN-2		

5.2 Requirements

5.2.1 Requirements for NF measurement job control service

REQ-MJCS_NF-FUN-1 The management service producer responsible for NF measurement job control shall have the capability allowing its authorized consumer to request creation of a measurement job to collect the performance data of NF(s).

REQ-MJCS_NF-FUN-2 The management service producer responsible for NF measurement job control shall have the capability allowing its authorized consumer to indicate the reporting method (i.e. by performance data file or by performance data streaming) for the performance data when requesting to create a measurement job for NF(s).

REQ-MJCS_NF-FUN-3 The management service producer responsible for NF measurement job control shall have the capability to fulfill the consumer's request to create a measurement job for NF(s).

REQ-MJCS_NF-FUN-4 The management service producer responsible for NF measurement job control shall have the capability to generate the performance data of NF(s) according to the measurement job.

REQ-MJCS_NF-FUN-5 The management service producer responsible for NF measurement job control shall have the capability to fulfill the request from its authorized consumer to terminate a NF measurement job.

REQ-MJCS_NF-FUN-6 The management service producer responsible for NF measurement job control shall have the capability allowing its authorized consumer to query the information about the ongoing NF measurement jobs.

REQ-MJCS_NF-FUN-7 The management service producer responsible for NF measurement job control may reject a NF measurement job creation request.

5.2.2 Requirements for NF performance data file reporting service

REQ-PDFR_NF-FUN-1 The management service producer responsible for NF performance data file reporting shall have the capability to send the notification about NF performance data file ready to its authorized consumer.

REQ-PDFR_NF-FUN-2 The management service producer responsible for NF performance data file reporting shall have the capability to allow its authorized consumer to fetch the performance data file of NF(s).

5.2.3 Requirements for NF performance data streaming service

REQ-PDS_NF-FUN-1 The management service producer responsible for NF performance data streaming shall have the capability to send the NF performance data stream to its authorized consumer.

5.2.4 Requirements for NSSI measurement job control service

REQ-MJCS_NSSI-FUN-1 The management service producer responsible for NSSI measurement job control shall have the capability allowing its authorized consumer to request creation of a measurement job to collect the performance data of NSSI(s).

REQ-MJCS_NSSI-FUN-2 The management service producer responsible for NSSI measurement job control shall have the capability allowing its authorized consumer to indicate the reporting method (i.e. by performance data file or by performance data streaming) for the performance data when requesting to create a measurement job for NSSI(s).

REQ-MJCS_NSSI-FUN-3 The management service producer responsible for NSSI measurement job control shall have the capability to generate the performance data of NSSI(s).

REQ-MJCS_NSSI-FUN-4 The management service producer responsible for NSSI measurement job control shall have the capability to fulfill the consumer's request to create a measurement job for NSSI(s).

REQ-MJCS_NSSI-FUN-5 The management service producer responsible for NSSI measurement job control shall have the capability to fulfill the request from its authorized consumer to terminate a NSSI measurement job.

REQ-MJCS_NSSI-FUN-6 The management service producer responsible for NSSI measurement job control shall have the capability to fulfil the request from its authorized consumer to query the information about the ongoing NSSI measurement jobs.

REQ-MJCS_NSSI-FUN-7 The management service producer responsible for NSSI measurement job control may reject a NSSI measurement job creation request.

5.2.5 Requirements for NSSI performance data file reporting service

REQ-PDFR_NSSI-FUN-1 The management service producer responsible for NSSI performance data file reporting shall have the capability to send the notification about NSSI performance data file ready to its authorized consumer.

REQ-PDFR_NSSI-FUN-2 The management service producer responsible for NSSI performance data file reporting shall have the capability to allow its authorized consumer to fetch the performance data file of NSSI(s).

5.2.6 Requirements for NSSI performance data streaming service

REQ-PDS_NSSI-FUN-1 The management service producer responsible for NSSI performance data streaming shall have the capability to send the NSSI performance data stream to its authorized consumer.

5.2.7 Requirements for NSI measurement job control service

REQ-MJCS_NSI-FUN-1 The management service producer responsible for NSI measurement job control shall have the capability allowing its authorized consumer to request creation of a measurement job to collect the performance data of NSI(s).

REQ-MJCS_NSI-FUN-2 The management service producer responsible for NSI measurement job control shall have the capability allowing its authorized consumer to indicate the reporting method (i.e. by performance data file or by performance data streaming) for the performance data when requesting to create a measurement job for NSI(s).

REQ-MJCS_NSI-FUN-3 The management service producer responsible for NSI measurement job control shall have the capability to generate the performance data of NSI(s).

REQ-MJCS_NSI-FUN-4 The management service producer responsible for NSI measurement job control shall have the capability to fulfill the consumer's request to create a measurement job for NSI(s).

REQ-MJCS_NSI-FUN-5 The management service producer responsible for management service producer responsible for NSI measurement job control shall have the capability to fulfill the request from its authorized consumer to terminate a NSI measurement job.

REQ-MJCS_NSI-FUN-6 The management service producer responsible for NSI measurement job control shall have the capability to fulfill the request from its authorized consumer to query the information about the ongoing NSI measurement jobs.

REQ-MJCS_NSI-FUN-7 The management service producer responsible for NSI measurement job control may reject a NSI measurement job creation request.

5.2.8 Requirements for NSI performance data file reporting service

REQ-PDFR_NSI-FUN-1 The management service producer responsible for NSI performance data file reporting shall have the capability to send the notification about NSI performance data file ready to its authorized consumer.

REQ-PDFR_NSI-FUN-2 The management service producer responsible for NSI performance data file reporting shall have the capability to allow its authorized consumer to fetch the performance data file of NSI(s).

5.2.9 Requirements for NSI performance data streaming service

REQ-PDS_NSI-FUN-1 The management service producer responsible for NSI performance data streaming shall have the capability to send the NSI performance data stream to its authorized consumer.

5.2.10 Requirements for network/sub-network measurement job control service

REQ-MJCS_NW-FUN-1 The management service producer responsible for network/sub-network measurement job control shall have the capability allowing its authorized consumer to request creation of a measurement job to collect the network/sub-network performance data that are not specific to network slicing.

REQ-MJCS_NW-FUN-2 The management service producer responsible for network/sub-network measurement job control shall have the capability allowing its authorized consumer to indicate the reporting method (i.e. by performance data file or by performance data streaming) for the performance data that are not specific to network slicing when requesting to create a measurement job for network(s)/sub-network(s).

REQ-MJCS_NW-FUN-3 The management service producer responsible for network/sub-network measurement job control shall have the capability to generate the network/sub-network performance data that are not specific to network slicing.

REQ-MJCS_NW-FUN-4 The management service producer responsible for network/sub-network measurement job control shall have the capability to fulfill the consumer's request to create a measurement job for network(s)/sub-network(s).

REQ-MJCS_NW-FUN-5 The management service producer responsible for network/sub-network measurement job control shall have the capability to fulfill the request from its authorized consumer to terminate a network/sub-network measurement job.

REQ-MJCS_NW-FUN-6 The management service producer responsible for network/sub-network measurement job control shall have the capability to fulfill the request from its authorized consumer to query the information about the ongoing network measurement jobs.

REQ-MJCS_NW-FUN-7 The management service producer responsible for network/sub-network measurement job control may reject a network/sub-network measurement job creation request.

5.2.11 Requirements for network/sub-network performance data file reporting service

REQ-PDFR_NW-FUN-1 The management service producer responsible for network/sub-network performance data file reporting shall have the capability to send the notification about network/sub-network performance data file ready to its authorized consumer.

REQ-PDFR_NW-FUN-2 The management service producer responsible for network/sub-network performance data file reporting shall have the capability to allow its authorized consumer to fetch the performance data file of network(s)/sub-network(s).

5.2.12 Requirements for network/sub-network performance data streaming service

REQ-PDS_NW-FUN-1 The management service producer responsible for network/sub-network performance data streaming shall have the capability to send the network/sub-network performance data stream to its authorized consumer.

5.2.13 Management data analytics service

REQ-MDAS-FUN-1 The management data analytics service producer shall have the capability allowing its authorized consumer to request collection of management analytical data for NSIs/NSSIs.

REQ-MDAS-FUN-2 The management data analytics service producer shall have the capability allowing its authorized consumer to request collection of management analytical data for network(s).

6. Performance assurance specific operations and notifications

6.1 Measurement job control related operations

6.1.1 Operation createMeasurementJob (M)

6.1.1.1 Definition

This operation supports the authorized consumer to request the measurement job control related service producer to create a measurement job.

One measurement job can collect the value of one or multiple measurement types. The measurement types are the performance measurements and assurance data defined in TS 28.552 [2].

When a measurement type is collected by one measurement job for a given instance (e.g., an NF instance), another measurement job creation request which wants to collect the same measurement type for the same instance with different granularity period may be rejected. This behaviour shall be consistent for a given implementation by a specific management service producer.

There are two different methods for the performance data to be reported:

- Performance data file method: In this method the performance data is accumulated for certain time before it is reported; the data will be delivered as a file.
- Performance data streaming method: In this method, the performance data streaming producer, when the performance data are ready, sends the performance data to the consumer (i.e., stream target). The volume of the performance data reported by streaming is expected to be small, and the Granularity period of the performance data stream needs to be configurable and is expected to be short.

6.1.1.2 Input parameters

Parameter Name	Qualif ier	Information type	Comment
iOCName	M	The IOC name defined of the NRMs (e.g., as defined in TS 28.541 [3]), or the class name defined locally in the performance measurements specifications (e.g., TS 28.552 [2]).	
iOCInstanceList	M	List of DN	It specifies the list of DNs of object instances whose measurements of the corresponding type(s) are to be collected. An empty list means that for all instances (including the object instances existing at the time of measurement job creation, and the instances added later) known by the management service producer the measurements will be collected.
measurementCate goryList	M	List of measurement type names (see TS 28.552 [2]).	It specifies the measurement type(s) to be measured. The elements of the measurementCategoryList shall be one of the following forms: The form "family.measurementName.subcounter" can be used in order to retrieve a specified subcounter of a measurement type. The form "family.measurementName" can be used in order to retrieve a specific measurement type. In case the measurement type includes subcounters, all subcounters will be retrieved. The form "family" can be used in order to retrieve all measurement types in this family.
reportingMethod	M	The reporting method of the collected performance data.	It specifies the method for the collected performance data to be reported. One of the following methods can be selected: - by performance data file - by performance data streaming (optional).
granularityPeri od	M	The period between generation of two successive measurements.	The management service producer will produce the value of the measurements at the end of each granularityPeriod. If the reportingMethod is performance data file reporting: - The value of granularityPeriod can be 5 minutes, 15 minutes, 30 minutes, 1 hour, 12 hours or 24 hours or other values (see Note 1 below). If the reportingMethod is performance data streaming: - The value of granularityPeriod is an integer value in seconds (see Note 1 below).
reportingPeriod	M	The period between two successive performance data reporting.	Applicable when the reportingMethod is performance data file reporting. The performance data report(s) are produced when the reporting period arrives. The reportingPeriod shall be one or multiple of granularityPeriod. The measurement value of each granularityPeriod will be made available to the performance data reporting related service producer, who will prepare the performance data file(s) for each reportingPeriod. If the consumer has subscribed to the notifyFileReady and notifyFilePreparationError notifications from the performance data reporting related service producer, the consumer will receive the notifications about the result of the performance data file preparation from that producer with the interval as defined by reportPeriod;

Parameter Name	Qualif ier	Information type	Comment
startTime	0	It specifies the begin time from which the measurement job will be active.	All values that indicate valid timestamp. Default value is "start now". If startTime is in the past, the current time will be used and the job will start immediately. When a measurement job becomes active, it does not mean that the measurement job immediately starts generation of the measurements of the given type(s). The consumer can set the detailed time frame (e.g. dailySchedule or weeklySchedule) by schedule parameter for a measurement job to generate the measurements. If there is no time
stopTime	0	It specifies the end time after which the	frame scheduled, the measurement job immediately starts generation of the measurements when it becomes active. The value indicates valid timestamp and shall be later than startTime and current time.
		measurement job will be stopped.	This attribute may carry the value "indefinitely". Default value is to run indefinitely.
schedule	0	(within the startTime and stopTime) during which the measurement job is active and monitors the measurement type(s).	Its value is only one of the following, dailyScheduling or weeklyScheduling. The legal values for them refer to ITU-T Recommendation X.721 [4]. The legal values for them are as follows. dailyScheduling: {{ intervalStart {hour 0, minute 0}, intervalEnd {hour 23, minute 59}}} weeklyScheduling: {{ daysOfWeek '1111111'B, intervalsOfDay dailyScheduling}} Default value is "daily".
streamTarget	М	It specifies the target of performance data streams carrying the performance data stream unit(s).	
priority	0	It specifies the priority of measurement job	Its value should be one of the following: Low, Medium, High Default value is "Medium"
reliability	0	It specifies the reliability of measurement job	Its value is vendor specific. See NOTE 2.

NOTE 1: The granularityPeriod defines the measurement data production rate. The supported rates are dependent on the capacity of the producer involved (e.g. the processing power of the producer, number of measurements being measured by the producer at the time, the complexity of the measurement type involved etc) and therefore, it cannot be standardized for all producers involved. The supported rates can only reflect the negotiated agreement between producer and the consumer involved.

NOTE 2: meaning of "reliability" is not defined in the present document.

6.1.1.3 Output parameters

Parameter	Quali	Matching Information	Comment
Name	fier		
jobId	M	It identifies the measurement job instance (and distinguishes it from all other ongoing and stopped measurement job instances that have been created for the subject consumer).	Unique identifier of the measurement job from all the ongoing and stopped Measurement jobs that have been created for the subject consumer.
unsupport edList	M	List of < iOC instance, measurement type name, reason >	To create a measurement job, best-effort is required. The parameter of 'unsupportedList' has to be returned if status = PartialSuccess. The reason can be any of: - Measurement type name is unknown. - Measurement type name is invalid. - Measurement type name is not supported in the specific implementation. - Measurement type name is already monitored for the IOC instance with a different granularityPeriod. - The related IOC instance is unknown (e.g. it does not exist at the time of this operation invocation). - Insufficient capacity to monitor the related IOC instance(s).
status	М	ENUM (Success, Failure, PartialSuccess)	An operation may fail because of a specified or unspecified reason.

6.1.1.4 Exceptions

Exception Name	Definition
invalidStartTime	Condition: startTime is invalid.
	Returned Information: Name of the exception; status is set to 'Failure'.
invalidStopTime	Condition: stopTime is invalid.
	Returned Information: Name of the exception; status is set to 'Failure'.
invalidSchedule	Condition: schedule is invalid.
	Returned Information: Name of the exception; status is set to 'Failure'.
invalidReportingMethod	Condition: reportingMethod is invalid.
	Returned Information: Name of the exception; status is set to 'Failure'.
invalidGranularityPeriod	Condition: granularityPeriod is invalid.
	Returned Information: Name of the exception; status is set to 'Failure'.
invalidReportingPeriod	Condition: reportingPeriod is invalid.
	Returned Information: Name of the exception; status is set to 'Failure'.
highWorkLoad	Condition: no sufficient capacity
	Returned Information: Name of the exception and the detailed reason which is one of:
	CpuBusy; DiskShortage, LowMemory, maxJobReached, otherReason; status is set to
	'Failure'.
noValidMeasurementType	Condition: all measurement type names are invalid (i.e. none of the measurement type
	names are valid).
	Returned information: output parameter status is set to 'Failure'.
invalidPriority	Condition: priority is invalid.
	Returned Information: Name of the exception; status is set to 'Failure'.
invalidReliability	Condition: reliability is invalid.
	Returned Information: Name of the exception; status is set to 'Failure'.

6.1.2 Operation stopMeasurementJob (M)

6.1.2.1 Definition

This operation supports the authorized consumer to request the measurement job control related service producer to terminate a measurement job.

Whether the measurement job is removed from the management service producer is vendor specific and out of scope of the present document.

The measurement job shall be stopped at the end of the granularityPeriod.

After the job has been stopped, the performance data reporting related notification (i.e. notifyFileReady or notifyFilePreparationError) and the performance data stream unit(s) for the last granularityPeriod shall be emitted, by the performance data reporting related service producer immediately.

6.1.2.2 Input parameters

Parameter Name	Qualifier	Information type	Comment
jobId	М	See subclause 6.1.1.3	It specifies the measurement job to be stopped.

6.1.2.3 Output parameters

Parameter Name	Qualifier	Matching Information	Comment
Status	M	ENUM (Success, Failure)	An operation may fail because of a specified or unspecified reason.

6.1.2.4 Exceptions

Exception Name	Definition
unknownJob Condition: the jobId does not exist.	
	Returned information: output parameter status is set to 'Failure'.
jobCannotBeStopped	Condition: the measurement job cannot be stopped.
	Returned information: output parameter status is set to 'Failure'.

6.1.3 Operation listMeasurementJobs (M)

6.1.3.1 Definition

This operation supports the authorized consumer to request the measurement job control related service producer to list the information of all or a set of specified ongoing measurement jobs.

6.1.3.2 Input parameters

Parameter Name	Qualifier	Information type	Comment
jobIdLis t		measurement jobs	This parameter specifies the criteria to list the measurement jobs. If the parameter specifies the list of <code>jobId</code> to be retrieved, then the corresponding information of measurement jobs will be returned. If the parameter contains no information, all the measurement jobs are retrieved.

6.1.3.3 Output parameters

Parameter	Quali	Matching Information	Comment
Name	fier		
jobInfoLi	M	List of <attributes (refer="" th="" to<=""><th>Returned information of corresponding Measurement Jobs</th></attributes>	Returned information of corresponding Measurement Jobs
st		input and output parameter of	matching the input criteria. If no match, then the length of the
		operation	jobInfolist will be 0 (with status == Success).
		createMeasurementJobin	
		clause 6.1.1.2 and clause	If the measurement job is created using non-empty
		6.1.1.3) of measurement job:	iOCInstanceList in createMeasurementJob, then
		-jobId	iOCInstanceList here shall contain the DNs of the supported IOC
		-iOCName	instances.
		-iOCInstanceList	
		-	If the measurement job is created using empty iOCInstanceList,
		measurementCategoryLis	then iOCInstanceList here shall be empty as well.
		t	
		-granularityPeriod	
		-reportingMethod	
		-reportingPeriod	
		-startTime	
		-stopTime	
		-streamTarget	
		-schedule	
		-priority	
		-reliability>	
status	М	ENUM (Success, Failure)	An operation may fail because of a specified or unspecified reason.

6.1.3.4 Exceptions

Exception Name	Definition		
invalidJobIdList	Condition: jobIdList specified in the input parameter is valid.		
	Returned information: output parameter status is set to 'Failure'.		

6.2 Performance data streaming related operations

See 3GPP TS 28.532 [7].

7. Performance assurance services components

7.1 Measurement job control services

The components of measurement job control services for NFs, NSSIs, NSIs and networks/sub-networks are listed in table 7.1-1.

Table 7.1-1: Components of measurement job control services

Management service	Management service component type A	Management service component type B	Management service component type C
Measurement job control services for NFs	createMeasurementJob stopMeasurementJob listMeasurementJobs	IOCs for 5G NFs, as defined in TS 28.541 [3]	Performance measurements and assurance data for 5G NFs, as defined in draft TS
Measurement job control services for NSSIs	createMeasurementJob stopMeasurementJob listMeasurementJobs	IOC(s) for NSSI, as defined in TS 28.541 [3].	28.552 [2]. Performance measurements and assurance data for NSSI, as defined in draft TS 28.552 [2].
Measurement job control services for NSIs	createMeasurementJob stopMeasurementJob listMeasurementJobs	IOC(s) for NSI, as defined in TS 28.541 [3]	Performance measurements and assurance data for NSI, as defined in draft TS 28.552 [2].
Measurement job control services for sub- networks	createMeasurementJob stopMeasurementJob listMeasurementJobs	IOC(s) for sub-network, as defined in TS 28.541 [3]	Performance measurements and assurance data for sub- network, as defined in draft TS 28.552 [2].

7.2 Performance data file reporting services

The components of performance data file reporting services for NFs, NSSIs, NSIs and networks/sub-networks are listed in table 7.2-1.

Table 7.2-1: Components of performance data file reporting services

Management service	Management service component type A	Management service component type B	Management service component type C
Performance data file	notifyFileReady (see TS	IOCs for 5G NFs, as	Performance
reporting services for	28.532 [7]	defined in TS 28.541 [3]	measurements for 5G NFs, as defined in draft TS 28.552 [2].
NFs	notifyFilePreparationError		
	(see TS 28.532 [7]		
	listAvailableFiles (see TS	1	
	28.532 [7]		
	subscribe (see TS 28.532		
	[7])		
	unsubscribe (see TS 28.532		
	[7])		
Performance data file	notifyFileReady (see TS	IOC(s) for NSSI, as defined in TS 28.541 [3].	Performance measurements for NSSI, as defined in draft TS
reporting services for	28.532 [7]		
NSSIs	notifyFilePreparationError		
	(see TS 28.532 [7]		28.552 [2].
	listAvailableFiles (see TS 28.532 [7]		
	subscribe (see TS 28.532	1	
	[7])		
	unsubscribe (see TS 28.532		
	[7])		
Performance data file	notifyFileReady (see TS	IOC(s) for NSI, as defined	Performance
reporting services for	28.532 [7]	in TS 28.541 [3].	measurements for NSI, as
NSIs	notifyFilePreparationError		defined in draft TS 28.552 [2].
	(see TS 28.532 [7]		
	listAvailableFiles (see TS		
	28.532 [7]	4	
	subscribe (see TS 28.532		
	[7])	4	
	unsubscribe (see TS 28.532 [7])		
Performance data file	notifyFileReady (see TS	IOC(s) for sub-network, as	Performance measurements for sub- network, as defined in draft TS 28.552 [2].
reporting services for	28.532 [7]	defined in TS 28.622 [5].	
sub-networks	notifyFilePreparationError		
	(see TS 28.532 [7]		
	listAvailableFiles (see TS		
	28.532 [7]	4	
	subscribe (see TS 28.532 [7])		
	unsubscribe (see TS 28.532	4	
	[7])		
	IL' J/		

7.3 Performance data streaming services

The components of performance data streaming services for NFs, NSSIs, NSIs and networks/sub-networks are listed in table 7.3-1.

Table 7.3-1: Components of performance data streaming services

	Management service component	Management service	Management service
Management service	type A	component type B	component type C
Performance data streaming service for NFs	The following operations defined in TS 28.532 [7]: establishStreamingConnection; terminateStreamingConnection; reportStreamData; getConnectionInfo; getStreamInfo; addStream; deleteStream	IOCs for 5G NFs, as defined in TS 28.541 [3]	Performance measurements and KPIs for 5G NFs, as defined in TS 28.552 [2] and TS 28.554 [21].
Performance data streaming service for NSSIs	The following operations defined in TS 28.532 [7]: establishStreamingConnection; terminateStreamingConnection; reportStreamData; getConnectionInfo; getStreamInfo; addStreamInfo; updateStreamInfo; deleteStreamInfo.createMeasurem entJob; stopMeasurementJob; listMeasurementJobs	IOC(s) for NSSI, as defined in TS 28.541 [3].	Performance measurements and KPIs for NSSI, as defined in TS 28.552 [2] and TS 28.554 [21].
Performance data streaming service for NSIs	The following operations defined in TS 28.532 [7]: establishStreamingConnection; terminateStreamingConnection; reportStreamData; getConnectionInfo; getStreamInfo; addStreamInfo; updateStreamInfo; deleteStreamInfo.createMeasurem entJob; stopMeasurementJob; listMeasurementJobs	IOC(s) for NSI, as defined in TS 28.541 [3].	Performance measurements and KPIs for NSI, as defined in TS 28.552 [2] and TS 28.554 [21].
Performance data streaming service for sub-networks	The following operations defined in TS 28.532 [7]: establishStreamingConnection; terminateStreamingConnection; reportStreamData; getConnectionInfo; getStreamInfo; addStreamInfo; updateStreamInfo; deleteStreamInfo.createMeasurem entJob; stopMeasurementJob; listMeasurementJobs	IOC(s) for sub- network, as defined in TS 28.541 [3].	Performance measurements and KPIs for sub-network, as defined in TS 28.552 [2] and TS 28.554 [21].

7.4 Void

7.5 Management service components used for configurable performance measurement control

The MnS components used for configurable performance measurement control are listed in table 7.5-1. The configurable performance measurement control approach and measurement job control service described in clause 7.1 are two alternative solutions used for controlling performance measurement.

Table 7.5-1: MnS components used for configurable performance measurement control

Management		
purpose	Management service component type A	Management service component type B
Configurable	Following operations/notifications defined	Following IOCs defined in performance
performance	in Clause 11.1.1 in TS 28.532[7]:	measurement control NRM fragment in TS
measurement control	Operations:	28.622 [5] /TS 28.541[3]:
for NE/NF	- createMOI	- MeasurementControl
	- getMOIAttributes	- MeasurementReader
	- modifyMOIAttributes	- ManagedElement or concrete
	- deleteMOI	ManagedFunction
	Notifications:	
	- notifyMOICreation	
	- notifyMOIAttributeValueChanges	
	- notifyMOIDeletion	
	- notifyMOIChanges	
Configurable	Following operations/notifications defined	Following IOCs defined in performance
performance	in Clause 11.1.1 in TS 28.532[7]:	measurement control NRM fragment in TS
measurement control	Operations:	28.622 [5] /TS 28.541[3]:
for Network Slice	- createMOI	- MeasurementControl
	- getMOIAttributes	- MeasurementReader - NetworkSlice
	- modifyMOIAttributes	- NetworkSiice
	- deleteMOI	
	Notifications:	
	- notifyMOICreation	
	- notifyMOIAttributeValueChanges	
	- notifyMOIDeletion	
	- notifyMOIChanges	
Configurable	Following operations/notifications defined	Following IOCs defined in performance
performance	in Clause 11.1.1 in TS 28.532[7]:	measurement control NRM fragment in TS
measurement control	Operations:	28.622 [5] / TS 28.541[3]: - MeasurementControl
for NetworkSliceSubnet	- createMOI	- MeasurementReader
NetworkSilceSubilet	- getMOIAttributes	- NetworkSliceSubnet
	- modifyMOIAttributes	Networnbridgebabilet
	- deleteMOI	
	Notifications:	
	- notifyMOICreation	
	- notifyMOIAttributeValueChanges	
	- notifyMOIDeletion	
0 (1)	- notifyMOIChanges	
Configurable	Following operations/notifications defined	Following IOCs defined in performance
performance	in Clause 11.1.1 in TS 28.532[7]:	measurement control NRM fragment in TS
measurement control for SubNetwork	Operations:	28.622 [5]:
IOI Subinetwork	- createMOI	- MeasurementControl - MeasurementReader
	- getMOIAttributes	- SubNetwork
	- modifyMOIAttributes	Sabreewern
	- deleteMOI	
	Notifications:	
	- notifyMOICreation	
	- notifyMOIAttributeValueChanges	
	- notifyMOIDeletion	
	- notifyMOIChanges	

8 RESTful HTTP-based solution set of performance measurement job control service specific operations and notifications

8.1 Mapping of operations

8.1.1 Introduction

The IS operations are mapped to SS equivalents according to table 8.1.1-1.

Table 8.1.1-1: Mapping of IS operations to SS equivalents

IS operation	HTTP Method	Resource URI	Qualifier
createMeasurementJob	POST	/measJobs	М
listMeasurementJobs	GET	/measJobs	М
		/measJobs/{jobId}	М
stopMeasurementJob	DELETE	/measJobs/{jobId}	М

8.1.2 Operation createMeasurementJob

The IS operation parameters are mapped to SS equivalents according to table 8.1.2-1 and table 8.1.2-2.

Table 8.1.2-1: Mapping of IS operation input parameters to SS equivalents (HTTP POST)

IS operation parameter name	SS parameter location	SS parameter name	SS parameter type	Qualifier
iOCName	request body	iOCName	string	M
iOCInstanceList	request body	iOCInstanceList	array(uri-Type)	M
measurementCategoryLis t	request body	measurementCategoryList	array(string)	М
reportingMethod	request body	reportingMethod	reportingMethodTy pe	M
granularityPeriod	request body	granularityPeriod	Integer	M
reportingPeriod	request body	reportingPeriod	Integer	M
startTime	request body	startTime	dateTime-Type	0
stopTime	request body	stopTime	dateTime-Type	0
schedule	request body	schedule	ScheduleType	0
streamTarget	request body	streamTarget	string	M
priority	request body	priority	PriorityType	0
reliability	request body	reliability	string	0

Table 8.1.2-2: Mapping of IS operation output parameters to SS equivalents (HTTP POST)

IS operation parameter name	SS parameter location	SS parameter name	SS parameter type	Qualifier
jobId	Location header	href	uri-Type	М
unsupportedList	response body	unsupportedList	array(unsupportedMeas-Type)	M
status	response status codes	n/a	n/a	M
	response body	error	error-ResponseType	

8.1.3 Operation listMeasurementJobs

The IS operation parameters are mapped to SS equivalents according to table 8.1.3-1 and table 8.1.3-2.

Table 8.1.3-1: Mapping of IS operation input parameters to SS equivalents (HTTP GET)

IS operation parameter name	SS parameter location	SS parameter name	SS parameter type	Qualifier
jobIdList	Path	MeasJobs/{jobId}	jobld: string	0
	Query	jobldList	array(string)	

Table 8.1.3-2: Mapping of IS operation output parameters to SS equivalents (HTTP POST)

IS operation parameter name	SS parameter location	SS parameter name	SS parameter type	Qualifier
jobInfoList	response body	data	measJobsRetrieval-	0
			ResponseType	
status	response status codes	n/a	n/a	M
	response body	error	error-ResponseType	

8.1.4 Operation stopMeasurementJob

The IS operation parameters are mapped to SS equivalents according to table 8.1.4-1 and table 8.1.4-2.

Table 8.1.4-1: Mapping of IS operation input parameters to SS equivalents (HTTP DELETE)

IS operation parameter name	SS parameter location	SS parameter name	SS parameter type	Qualifier
jobId	path	/MeasJobs/{jobId}	jobld:string	M

Table 8.1.4-2: Mapping of IS operation output parameters to SS equivalents (HTTP DELETE)

IS operation parameter name	SS parameter location	SS parameter name	SS parameter type	Qualifier
status	response status codes	n/a	n/a	М
	response body	error	error-ResponseType	

8.2 Resources

8.2.0 Resource structure

Figure 8.2.0-1 shows the resource structure of the performance measurement job control service.

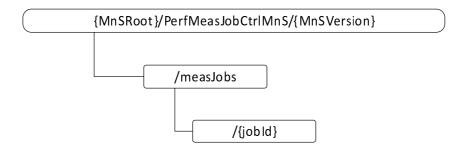


Figure 8.2.0-1: Resource URI structure of the performance measurement job control service

Table 8.2.0-1 provides an overview of the resources and applicable HTTP methods.

Table 8.2.0-1: Resources and methods overview

Resource name	Resource URI	HTTP method	Description
measJobs	/measJobs	GET	Retrieve all or a list of measurement jobs
		POST	Create a measurement job
measJob	/measJobs /{jobId}	GET	Retrieve a measurement job
		DELETE	Stop a measurement job

8.2.1 Resource definitions

8.2.1.1 Void

8.2.1.2 Resource "/measJobs"

8.2.1.2.1 Description

This resource represents a collection of measurement jobs.

8.2.1.2.2 URI

 $Resource\ URI = \{MnSRoot\}/PerfMeasJobCtrlMnS/\{MnSVersion\}/measJobs$

The resource URI variables a defined in the following table.

Table 8.2.1.2.2-1: URI variables

Name	Definition
MnSRoot	See subclause 4.4.3 of TS 32.158 [14]
MnSVersion	See subclause 4.4.3 of TS 32.158 [14]

8.2.1.2.3 HTTP methods

8.2.1.2.3.1 HTTP POST

This method shall support the URI query parameters specified in the following table.

Table 8.2.1.2.3.1-1: URI query parameters supported by the POST method on this resource

Name	Data type	Description	SQ

This method shall support the request data structures, the response data structures and response codes specified in the following table.

Table 8.2.1.2.3.1-2: Data structures supported by the POST request body on this resource

Data type	Description	SQ
measJobCreation-RequestType	The resource representation of the measurement job to be created	M

Table 8.2.1.2.3.1-3: Data structures supported by the POST Response Body on this resource

Data type	Response codes	Description	SQ
measJobCreation-ResponseType		In case of success the representation of the created measurement job is returned.	М
	202 Partially	In case of partial success the representation of the created	

	created	measurement job with unsupported list is returned.	
error-Type	4xx/5xx	Returned in case of an error	М

8.2.1.2.3.2 HTTP GET

This method shall support the URI query parameters specified in the following table.

Table 8.2.1.2.3.2-1: URI query parameters supported by the GET method on this resource

Name	Data type	Description	SQ
jobIdList	Array (string)	This parameter extends the set of targeted resources beyond the base resource identified with the path component of the URI. No scoping mechanism is specified	0
		in the present release.	

This method shall support the request data structures, the response data structures and response codes specified in the following tables.

Table 8.2.1.2.3.2-2: Data structures supported by the GET request body on this resource

Data type	Description	SQ

Table 8.2.1.2.3.2-3: Data structures supported by the GET response body on this resource

Data type	Response codes	Description	SQ
measJobsRetrieval-	200 OK	The resource representations of the measurement job list	М
ResponseType		retrieved.	
error-ResponseType	4xx/5xx	Returned in case of an error	М

8.2.1.3 Resource "/measJobs/{jobId}"

8.2.1.3.1 Description

This resource represents a measurement job.

8.2.1.3.2 URI

{MnSRoot}/PerfMeasJobCtrlMnS/{MnSVersion}/measJobs/{jobId}

The resource URI variables a defined in the following table.

Table 8.2.1.3.2-1: URI variables

Name	Definition
MnSRoot	See subclause 4.4.3 of TS 32.158 [14]
MnSVersion	See subclause 4.4.3 of TS 32.158 [14]
jobld	The id of the measurement job

8.2.1.3.3 HTTP methods

8.2.1.3.3.1 HTTP GET

This method shall support the URI query parameters specified in the following table.

Table 8.2.1.3.3.1-1: URI query parameters supported by the GET method on this resource

Name	Data type	Description	SQ

This method shall support the request data structures, the response data structures and response codes specified in the following tables.

Table 8.2.1.3.3.1-2: Data structures supported by the GET request body on this resource

Data type	Description	SQ
n/a	n/a	n/a

Table 8.2.1.3.3.1-3: Data structures supported by the GET response body on this resource

Data type	Response codes	Description	SQ
measJobsRetrieval- ResponseType	200 OK	The resource representations of the measurement job retrieved.	М
error-ResponseType	4xx/5xx	Returned in case of an error	М

8.2.1.3.3.2 HTTP DELETE

This method shall support the URI query parameters specified in the following table.

Table 8.2.1.3.3.2-1: URI query parameters supported by the DELETE method on this resource

Name	Data type	Description	SQ

This method shall support the request data structures, the response data structures and response codes specified in the following tables.

Table 8.2.1.3.3.2-2: Data structures supported by the DELETE request body on this resource

Data type	Description	SQ
n/a	n/a	n/a

Table 8.2.1.3.3.2-3: Data structures supported by the DELETE response body on this resource

Data type	Response codes	Description	SQ
	204 No Content	In case of success no message body is returned	М
error-ResponseType	4xx/5xx	Returned in case of an error	М

8.3 Data type definitions

8.3.1 General

Table 8.3.1-1: Data types defined in this specification

Data type	Reference	Description
General types		•
dataTime-Type	8.3.8.2	Data type of date and time.
uri-Type	8.3.8.2	The data type of a URI
Types used in paths		
Types used in query parts		
Types used in request bodies		
measJobCreation-RequestType	8.3.6.1	Used in the request body of HTTP POST describing the
		measurement job to be created
Types used in response bodies		
measJobCreation-ResponseType	8.3.6.2	Used in the response body of HTTP POST describing the
		measurement job created
measJobsRetrieval-	8.3.6.3	Used in the response body of HTTP GET describing the
ResponseType		measurement job(s) retrieved
error-ResponseType	8.3.6.4	Used in the response body describing the error.
Types used for resources		
measJobInfo-ResourceType	8.3.6.5	Used for representation of the measurement job information.
Types referenced by the definition	ons above	
reportingMethod-Type	8.3.8.3	This defines the data type for reporting method.
schedule-Type	8.3.7.1	This defines the data type for schedule.
priority-Type	8.3.8.4	This defines the data type for priority of the measurement job.
unsupportedMeas-Type	8.3.7.5	This defines the data type for the unsupported measurement
		types for an IOC instance.

Table 8.3.1-2: Data types imported

Data type	Reference	Description

- 8.3.2 Void
- 8.3.3 Void
- 8.3.4 Structured general data types

None.

8.3.5 Structured path data types

None.

8.3.6 Query, message body and resource data types

8.3.6.1 Type measJobCreation-RequestType

Table 8.3.6.1-1: Definition of type measJobCreation-RequestType

Attribute name	Data type	Description	SQ
iOCName	string	The IOC name of the IOC instances for which the measurement job is to be created.	М
iOCInstanceList	array(uri-Type)	The URI(s) of the IOC instances for which the measurement job is to be created.	М
measurementCategoryList	array(string)	The list of measurement type(s) to be measured.	М
reportingMethod	reportingMethod-Type	The reporting method of the measurements to be collected, i.e., by performance data file or by performance data streaming.	M
granularityPeriod	Integer	The granularity period of the measurement job.	М
reportingPeriod	Integer	The reporting period of the measurement job.	M
startTime	dateTime-Type	The begin time from which the measurement job will be active.	0
stopTime	dateTime-Type	The end time after which the measurement job will be stopped.	0
schedule	schedule-Type	The detailed time frames (within the startTime and stopTime) during which the measurement job is active and monitors the measurement type(s).	0
streamTarget	string	The target of performance data streams carrying the performance data stream unit(s).	М
priority	priority-Type	The priority of the measurement job.	0
reliability	string	The reliability of the measurement job.	0

8.3.6.2 Type measJobCreation-ResponseType

Table 8.3.6.2-1: Definition of type measJobCreation-ResponseType

Attribute name	Data type	Description	SQ
unsupportedList	array(unsupportedMeas-Type)	The list of unsupported IOC instances,	M
		unsupported measurement types and reason.	

8.3.6.3 Type measJobsRetrieval-ResponseType

Table 8.3.6.3-1: Definition of type measJobsRetrieval-ResponseType

Attribute name	Data type	Description	SQ
jobInfoList	array(measJobInfo-	The list of measurement job information.	М
	ResourceType)		

8.3.6.4 Type error-ResponseType

Table 8.3.6.4-1: Definition of type error-ResponseType

Attribute name	Data type	Description	SQ
error	object	Key indicating the response body containing an error	М
> errorInfo	string	Attribute allowing to convey error information in string format	М

8.3.6.5 Type measJobInfo-ResourceType

Table 8.3.6.3-1: Definition of type measJobsRetrieval-ResponseType

Attribute name	Data type	Description	SQ
href	uri-Type	The URI of the measurement job.	М
iOCName	string	The IOC name of the IOC instances for which the measurement job created.	М
iOCInstanceList	array(uri-Type)	The URI(s) of the IOC instances for which the measurement job is created.	М
measurementCategoryList	array(string)	The list of measurement type(s) measured.	М
reportingMethod	reportingMethod-Type	The reporting method of the measurements, i.e., by performance data file or by performance data streaming.	M
granularityPeriod	Integer	The granularity period of the measurement job.	M
reportingPeriod	Integer	The reporting period of the measurement job.	M
startTime	dateTime-Type	The begin time from which the measurement job is active.	0
stopTime	dateTime-Type	The end time after which the measurement job will be stopped.	0
schedule	schedule-Type	The detailed time frames (within the startTime and stopTime) during which the measurement job is active and monitors the measurement type(s).	0
streamTarget	string	The target of performance data streams carrying the performance data stream unit(s).	М
priority	priority-Type	The priority of the measurement job.	0
reliability	string	The reliability of the measurement job.	0

8.3.7 Referenced structured data types

8.3.7.1 Type schedule-Type

Table 8.3.7.1-1: Definition of schedule-Type

Attribute name	Data type	Description	SQ
scheduleOption	scheduleOption-Type	It indicates the schedule is daily or weekly	M
dailySchedule	array(timeInterval-Type)	It defines the daily schedule.	M
weeklySchedule	array(scheduleOfDay-Type)	It defines the weekly schedule.	M

8.3.7.2 Type timeInterval-Type

Table 8.3.7.2-1: Definition of timeInterval-Type

Attribute name	Data type	Description	SQ
intervalStart	5	It defines the start time of the schedule, by a string in Time format.	М
intervalEnd	· ·	It defines the end time of the schedule, by a string in Time format.s	М

8.3.7.3 Type scheduleOfDay-Type

Table 8.3.7.3-1: Definition of scheduleOfDay-Type

Attribute name	Data type	Description	SQ
dayOfWeek	dayOfWeek-Type	It defines the day of a week.	М
intervalsOfDay	array(timeInterval-Type)	It defines the schedule of the day.	М

8.3.7.4 Void

8.3.7.5 Type unsupportedMeas-Type

Table 8.3.7.5-1: Definition of unsupportedMeas-Type

Attribute name	Data type	Description	SQ
iOCInstance	uri-Type	The URI of the IOC instance.	M
measurementTypeName	string	It defines the measurement type name that the IOC Instance as indicated above does not support	М
reason	string	It specifies the reason that measurement type name is not supported by the IOC instance	М

8.3.8 Simple data types and enumerations

8.3.8.1 General

This subclause defines simple data types and enumerations that are used by the data structures defined in the previous subclauses.

8.3.8.2 Simple data types

Table 8.3.8.2-1: Simple data types

Type name	Type definition	Description
dataTime-Type	string	The data type for date and time in "date-time" format.
uri-Type	string	The type of a URI

8.3.8.3 Enumeration reportingMethod-Type

Table 8.3.8.3-1: Enumeration reportingMethod-Type

Enumeration value	Description
file	It indicates that the performance data are to be reported by performance data file.
streaming	It indicates that the performance data are to be reported by performance data streaming.

8.3.8.4 Enumeration priority-Type

Table 8.3.8.4-1: Enumeration priority-Type

Enumeration value	Description
Low	It indicates that the priority of the measurement job is low
medium	It indicates that the priority of the measurement job is medium
high	It indicates that the priority of the measurement job is high

8.3.8.5 Enumeration scheduleOption-Type

Table 8.3.8.5-1: Enumeration scheduleOption-Type

Enumeration value	Description
daily	It indicates the schedule of the measurement job is daily.
weekly	It indicates the schedule of the measurement job is weekly.

8.3.8.6 Enumeration dayOfWeek-Type

Table 8.3.8.6-1: Enumeration dayOfWeek-Type

Enumeration value	Description
Monday	It indicates Monday of a week.
Tuesday	It indicates Tuesday of a week.
Wednesday	It indicates Wednesday of a week.
Thursday	It indicates Thursday of a week.
Friday	It indicates Friday of a week.
Saturday	It indicates Saturday of a week.
Sunday	It indicates Sunday of a week.

9 Void

Annex A (informative): Void

Annex B (informative): Procedures for performance assurance services

B.1 NF measurement job creation

The Figure B.1-1 illustrates an example of procedure for creating a measurement job for NF(s).

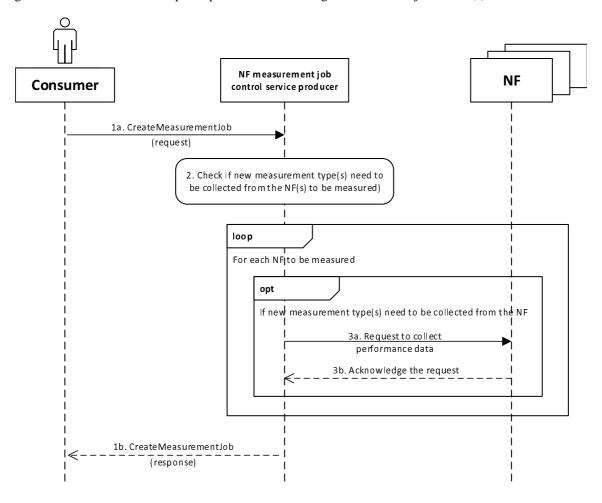


Figure B.1-1: Example of procedure for NF measurement job creation

- 1a. The authorized consumer invokes the CreateMeasurementJob operation (see clause 6.1.1) to NF measurement job control service producer to request creation of a measurement job for NF(s).
- 2. The NF measurement job control service producer checks if new measurement type(s) need to be collected from the NF(s) to be measured.
- 3. For each NF to be measured, if new measurements type(s) need to be collected:
 - 3a. the NF measurement job control service producer requests NF to collect the performance data;
 - 3b. the NF measurement job control service producer receives the acknowledgement of the request from NF.
- 1b. The NF measurement job control service producer returns the result of CreateMeasurementJob operation (see clause 6.1.1) to the consumer.

If the NF measurement job is successfully created, the NF measurement job control service producer will collect the performance data from the NF(s) accordingly, and make the measurement results available to the NF performance data reporting service producer for each reporting period.

B.2 NSSI measurement job creation

The Figure B.2-1 illustrates an example of procedure for creating a measurement job for NSSI(s).

This procedure is only applicable for the scenario where the NSSI measurement type(s) can be decomposed into the measurement data type(s) of the constituent NSSI(s) and NF(s).

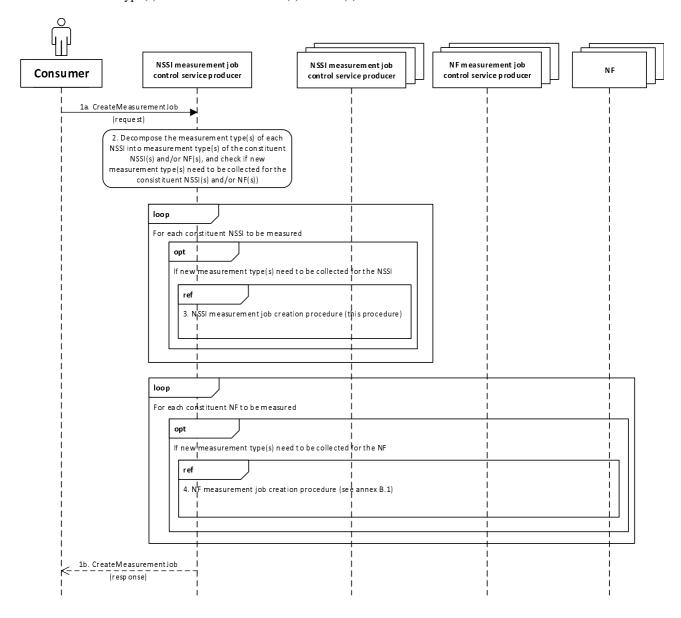


Figure B.2-1: Example of procedure for NSSI measurement job creation

- 1a. The authorized consumer invokes the CreateMeasurementJob operation (see clause 6.1.1) to NSSI measurement job control service producer to request creation of a measurement job for NSSI(s).
- 2. The NSSI measurement job control service producer decomposes the measurement type(s) of each NSSI to the measurement type(s) of the constituent NSSI(s) and/or NF(s), and checks if new measurement type(s) need to be collected for the constituent NSSI(s) and/or NF(s).

3. For each constituent NSSI to be measured, if new measurements type(s) need to be collected, the NSSI measurement job control service producer acts as consumer of another NSSI measurement job control service instance, and requests the corresponding NSSI measurement job control service producer to request creation of measurement job for the NSSI (following the same procedure as illustrated in this figure).

It is also possible to create one measurement job to collect the performance data for multiple NSSI(s).

4. For each constituent NF to be measured, if new measurements type(s) need to be collected, the NSSI measurement job control service producer acts as consumer of NF measurement job control service, and requests the corresponding NF measurement job control service producer to request creation of measurement job for the NF (according to the NF measurement job creation procedure as illustrated in clause B.1).

It is also possible to create one measurement job to collect the performance data for multiple NF(s).

1b. The NSSI measurement job control service producer returns the result of CreateMeasurementJob operation (see clause 6.1.1) to the consumer.

If the NSSI measurement job is successfully created, the NSSI measurement job control service producer will collect the performance data for the constituent NSSI(s) and/or NF(s) accordingly, generate the measurement results for the measured NSSI(s) and make the measurement results available to the NSSI performance data reporting service producer for each reporting period.

B.3 NSI measurement job creation

This Figure B.3-1 illustrates an example of procedure for creating a measurement job for NSI(s).

This procedure is only applicable for the scenario where the NSI measurement type(s) can be decomposed into the measurement data type(s) of the constituent NSSI(s) or NF(s).

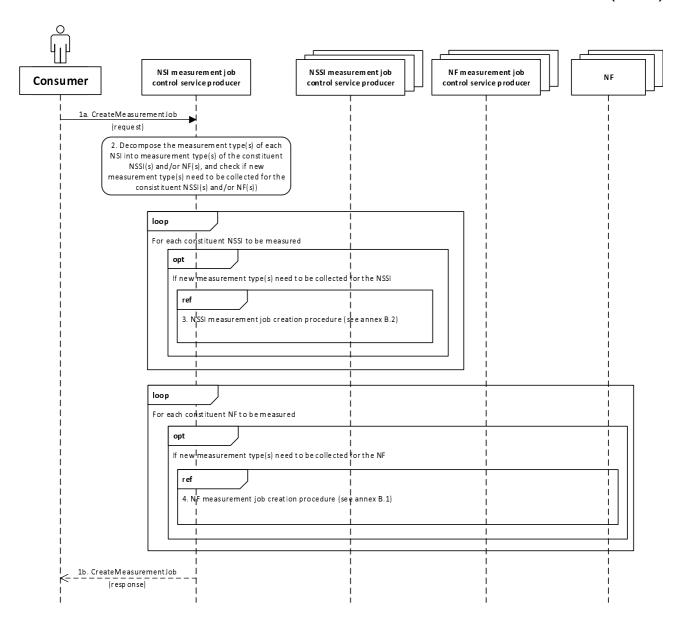


Figure B.3-1: Example of procedure for NSI measurement job creation

- 1a. The authorized consumer invokes the CreateMeasurementJob operation (see clause 6.1.1) to NSI measurement job control service producer to request creation of a measurement job for NSI(s).
- 2. The NSI measurement job control service producer decomposes the measurement type(s) of each NSI to the measurement type(s) of the constituent NSSI(s) and/or NF(s), and checks if new measurement type(s) need to be collected for the constituent NSSI(s) and/or NF(s).
- 3. For each constituent NSSI to be measured, if new measurements type(s) need to be collected, the NSI measurement job control service producer acts as consumer of the NSSI measurement job control service, and requests the corresponding NSSI measurement job control service producer to request creation of measurement job for the NSSI (according to the procedure as illustrated in clause B.2).

It is also possible to create one measurement job to collect the performance data for multiple NSSI(s).

4. For each constituent NF to be measured, if new measurements type(s) need to be collected, the NSI measurement job control service producer acts as consumer of NF measurement job control service, and requests the corresponding NF measurement job control service producer to request creation of measurement job for the NF (according to the NF measurement job creation procedure as illustrated in clause B.1).

It is also possible to create one measurement job to collect the performance data for multiple NF(s).

1b. The NSI measurement job control service producer returns the result of CreateMeasurementJob operation (see clause 6.1.1) to the consumer.

If the NSI measurement job is successfully created, the NSI measurement job control service producer will collect the performance data for the constituent NSSI(s) and/or NF(s) accordingly, generate the measurement results for the measured NSI(s) and make the measurement results available to the NSI performance data reporting service producer for each reporting period.

B.4 Network measurement job creation

This Figure B.4-1 illustrates an example of procedure for creating a measurement job for network/subnetwork(s).

This procedure is only applicable for the scenario where the network/subnetwork measurement type(s) can be decomposed into the measurement data type(s) of the constituent NF(s).

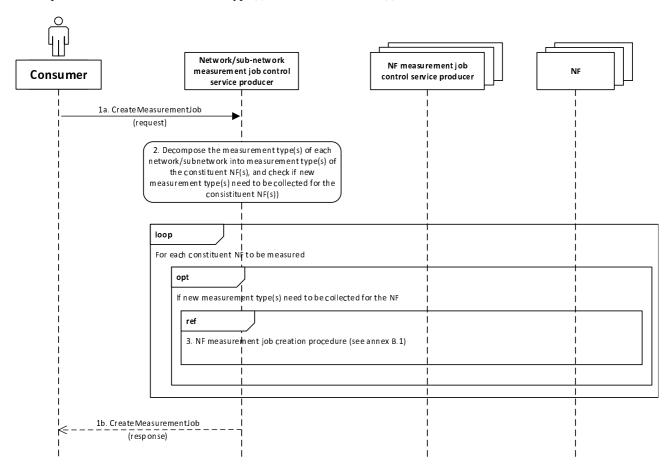


Figure B.4-1: Example of procedure for network measurement job creation

- 1a. The authorized consumer invokes the CreateMeasurementJob operation (see clause 6.1.1) to network measurement job control service producer to request creation of a measurement job for network/subnetwork(s).
- 1b. The network measurement job control service producer returns the result of CreateMeasurementJob operation (see clause 6.1.1) to the consumer.
- 2. The network measurement job control service producer decomposes the measurement type(s) of each network/subnetwork to the measurement type(s) of the constituent NF(s), and checks if new measurement type(s) need to be collected for the constituent NF(s).
- 3. For each constituent NF to be measured, if new measurements type(s) need to be collected, the network/subnetwork measurement job control service producer acts as consumer of NF measurement job control service, and

requests the corresponding NF measurement job control service producer to request creation of measurement job for the NF (according to the NF measurement job creation procedure as illustrated in annex B.1).

It is also possible to create one measurement job to collect the performance data for multiple NF(s).

If the network measurement job is successfully created, the network measurement job control service producer will collect the performance data for the constituent NF(s) accordingly, generate the measurement results for the measured network/subnetwork(s) and make the measurement results available to the network performance data reporting service producer for each reporting period.

B.5 NF measurement job termination

This Figure B.5-1 illustrates an example of procedure for stopping a measurement job for NF(s).

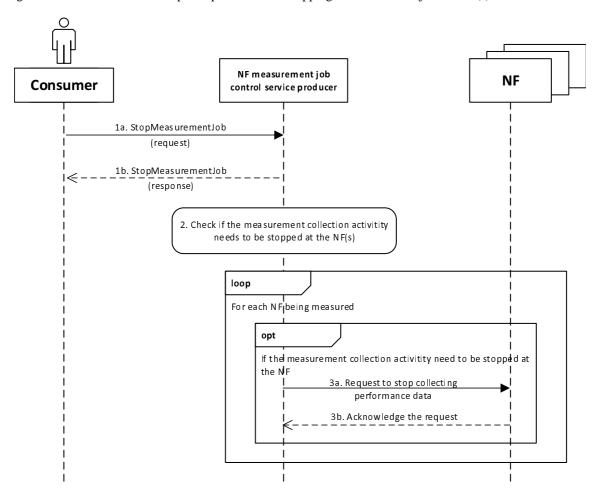


Figure B.5-1: Example of procedure for NF measurement job termination

- 1a. The authorized consumer invokes the StopMeasurementJob operation (see clause 6.1.2) to NF measurement job control service producer to request termination of a measurement job for NF(s).
- 1b. The NF measurement job control service producer returns the result of StopMeasurementJob operation (see clause 6.1.2) to the consumer.
- 2. The NF measurement job control service producer checks if the measurement collection activity needs to be stopped at the NF(s).
- 3. For each NF being measured, if the measurement collection activity needs to be stopped at the NF(s),
 - 3a. the NF measurement job control service producer requests NF to stop collecting the performance data;

3b. the NF measurement job control service producer receives the acknowledgement of the request from NF.

B.6 NSSI measurement job termination

This Figure B.6-1 illustrates an example of procedure for stopping a measurement job for NSSI(s).

This procedure is only applicable for the scenario where the NSSI measurement type(s) can be decomposed into the measurement data type(s) of the constituent NSSI(s) and NF(s).

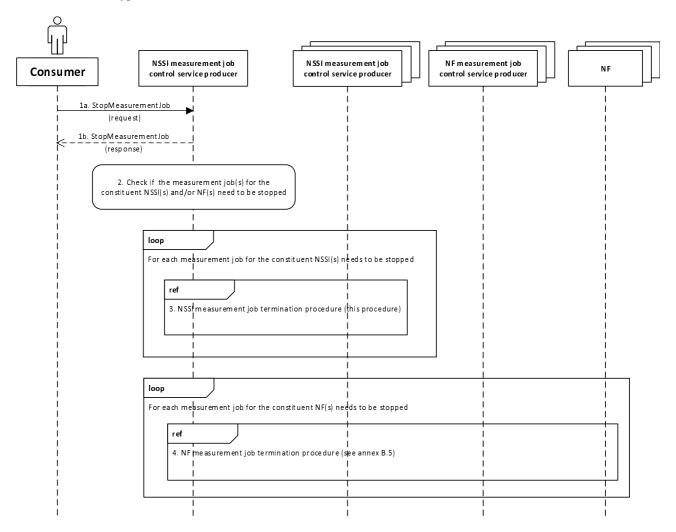


Figure B.6-1: Example of procedure for NSSI measurement job termination

- 1a. The authorized consumer invokes the StopMeasurementJob operation (see clause 6.1.2) to NSSI measurement job control service producer to request termination of a measurement job for NSSI(s).
- 1b. The NSSI measurement job control service producer returns the result of StopMeasurementJob operation (see clause 6.1.2) to the consumer.
- 2. The NSSI measurement job control service producer checks if the measurement job(s) for the constituent NSSI(s) and/or NF(s) need to be stopped.
- 3. For each measurement job for the constituent NSSI(s) needs to be stopped, the NSSI measurement job control service producer acts as consumer of another NSSI measurement job control service instance, and requests the corresponding NSSI measurement job control service producer to terminate the measurement job for the constituent NSSI(s) (following the same procedure as illustrated in this figure).

4. For each measurement job for the constituent NF(s) needs to be stopped, the NSSI measurement job control service producer acts as consumer of NF measurement job control service, and requests the corresponding NF measurement job control service producer to terminate the measurement job for the NF(s) (according to the NF measurement job termination procedure as illustrated in clause B.5).

B.7 NSI measurement job termination

This Figure B.7-1 illustrates an example of procedure for stopping a measurement job for NSI(s).

This procedure is only applicable for the scenario where the NSI measurement type(s) can be decomposed into the measurement data type(s) of the constituent NSSI(s) and NF(s).

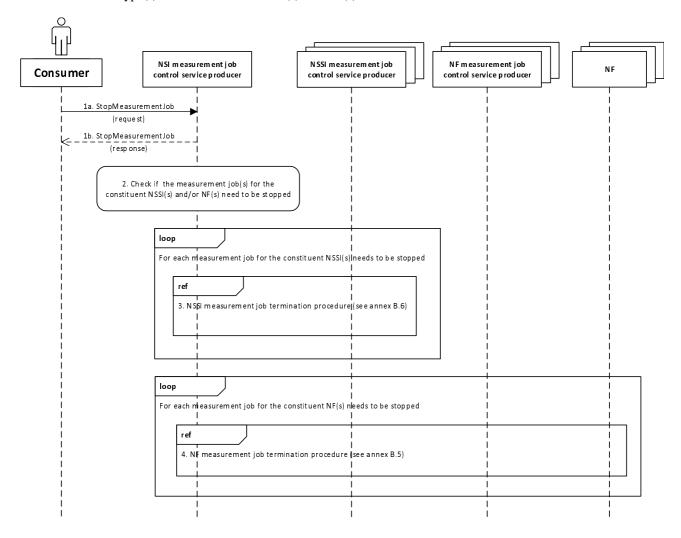


Figure B.7-1: Example of procedure for NSI measurement job termination

- 1a. The authorized consumer invokes the StopMeasurementJob operation (see clause 6.1.2) to NSI measurement job control service producer to request creation of a measurement job for NSI(s).
- 1b. The NSI measurement job control service producer returns the result of StopMeasurementJob operation (see clause 6.1.2) to the consumer.
- 2. The NSI measurement job control service producer checks if the measurement job(s) for the constituent NSSI(s) and/or NF(s) need to be stopped.
- 3. For each measurement job for the constituent NSSI(s) needs to be stopped, the NSI measurement job control service producer acts as consumer of the NSSI measurement job control service, and requests the corresponding

NSSI measurement job control service producer to terminate the measurement job for the constituent NSSI(s) (according to the NSSI measurement job termination procedure as illustrated in clause B.6).

4. For each measurement job for the constituent NF(s) needs to be stopped, the NSI measurement job control service producer acts as consumer of NF measurement job control service, and requests the corresponding NF measurement job control service producer to terminate the measurement job for the NF(s) (according to the NF measurement job termination procedure as illustrated in clause B.5).

B.8 Network measurement job termination

This Figure B.8-1 illustrates an example of procedure for stopping a measurement job for network/subnetwork(s).

This procedure is only applicable for the scenario where the network/subnetwork measurement type(s) can be decomposed into the measurement data type(s) of the constituent NF(s).

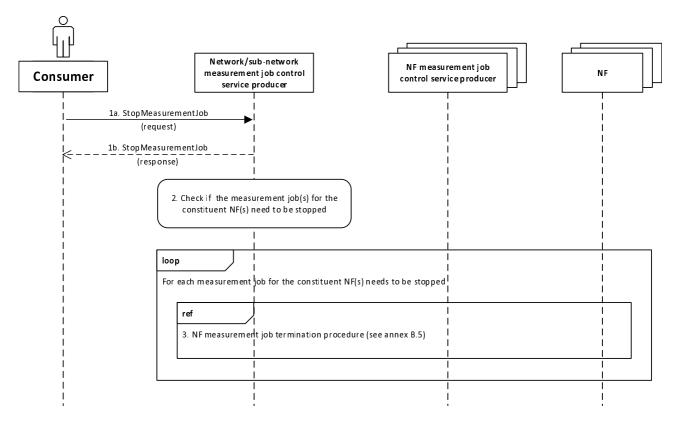


Figure B.8-1: Example of procedure for network measurement job creation

- 1a. The authorized consumer invokes the StopMeasurementJob operation (see clause 6.1.2) to network measurement job control service producer to request termination of a measurement job for network/subnetwork(s).
- 1b. The network measurement job control service producer returns the result of StopMeasurementJob operation (see clause 6.1.2) to the consumer.
- 2. The network measurement job control service producer checks if the measurement job(s) for the constituent NF(s) need to be stopped.
- 3. For each measurement job for the constituent NF(s) needs to be stopped, the network measurement job control service producer acts as consumer of NF measurement job control service, and requests the corresponding NF measurement job control service producer to terminate the measurement job for the NF(s) (according to the NF measurement job termination procedure as illustrated in clause B.5).

Annex C (normative): Performance Data Stream Unit content description

Table C-1 lists all the Performance Data Stream Unit content items. It also provides an explanation of the individual items.

Table C-1: Performance Data Stream Unit content description

Performance Data Stream Unit Content	Description
streamId	The streamld of the performance data stream.
granularityPeriodEndTime	Time stamp referring to the end of the granularity period.
measResults	This parameter contains the sequence of result values for the observed measurement types. The "measResults" sequence shall have the same number of elements, which follow the same order as the measurement types presented in "measTypes" for the subject stream in the output parameter streamInfoList of the establishStreamingConnection operation (see clause 6.2.1.2).

Annex D (informative): Performance data streaming holistic sequence

D.1 Performance data streaming for starting measurement collection

D.1.1 Sequence flow

This annex shows the holistic sequence for performance data streaming, starting from starting the measurement collection (by job or configuration) to sending the performance data to the performance data streaming consumer (stream target).

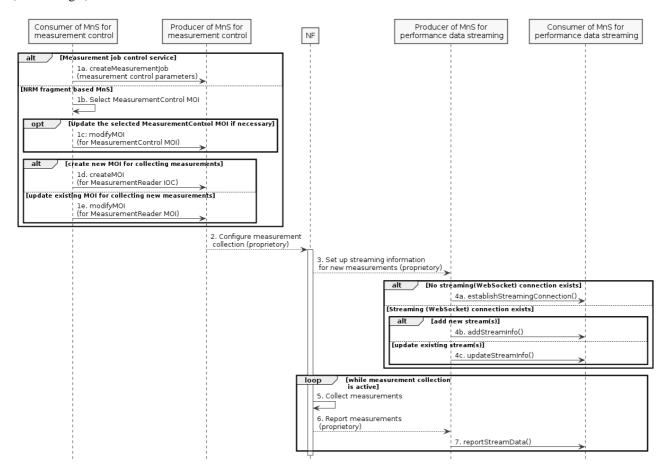


Figure D.1.1-1

- 1. The consumer of MnS for measurement control requests the MnS producer to start the measurement collection by the following two alternatives:
 - 1) by the measurement job control service
 - 1a. The MnS consumer invokes the createMeasurementJob operation towards the MnS producer;
 - 2) by the NRM fragment-based measurement control service
 - 1b. The MnS consumer selects the correct MeasurementControl MOI for new measurement collection, as a system may have multiple MeasurementControl MOIs;

- 1c. If necessary, the MnS consumer modifies the MeasurementControl MOI by invoking the modifyMOI operation towards the MnS producer;
- 1d. The MnS consumer creates a new MeasurementReader MOI under the selected MeasurementControl MOI for collecting the measurements, by invoking the createMOI operation towards the MnS producer; or
- 1e. The MnS consumer modifies an existing MeasurementReader MOI under the selected MeasurementControl MOI to add new measurements to be collected, by invoking the modifyMOI operation towards the MnS producer.
- 2. The producer of MnS for measurement control configures the NF to collect the measurements. The mechanism of this step is vendor specific. If producer of MnS for measurement control is in the NF, this step can be skipped.
- 3. The NF triggers the producer of MnS for performance data streaming to set up the streaming information for the new measurements to be collected. The mechanism of this step is vendor specific. If producer of MnS for performance data streaming is in the NF, this step can be skipped.
- 4. The producer of MnS for performance data streaming communicates with the consumer to:
 - 4a. establish the streaming (WebSocket) connection containing the stream information if it does not exist yet, by invoking the establishStreamingConnection operation;
 - 4b. add the stream information for the new measurements if they will be reported by new streams, by invoking the addStreamInfo operation;
 - 4c. update the stream information for the new measurements if they will be reported by existing streams, by invoking the updateStreamInfo operation.
- 5. The NF collects the measurements. This step is the internal behaviour of the NF.
- 6. The NF report the collected measurements to the producer of MnS for performance data streaming. The mechanism of this step is vendor specific. If producer of MnS for performance data streaming is in the NF, this step can be skipped.
- 7. The producer of MnS for performance data streaming sends the collected measurements to the consumer via performance data streams, by invoking the reportStreamData operation.

D.1.2 PlantUML codes

```
@startuml
skinparam shadowing false
skinparam monochrome true
hide footbox
participant "Consumer of MnS for\n measurement control" as MC
participant "Producer of MnS for\n measurement control" as MP
participant "NF" as NF participant "Producer of MnS for\n performance data streaming" as SP
participant "Consumer of MnS for\n performance data streaming" as SC
alt Measurement job control service
MC -> MP : la. createMeasurementJob\n(measurement control parameters)
else NRM fragment based MnS
MC -> MC: 1b. Select MeasurementControl MOI
Opt Update the selected MeasurementControl MOI if necessary
MC -> MP: 1c: modifyMOI\n(for MeasurementControl MOI)
end
alt create new MOI for collecting measurements
MC -> MP : 1d. createMOI\n(for MeasurementReader IOC)
Else update existing MOI for collecting new measurements
MC -> MP : le. modifyMOI\n(for MeasurementReader MOI)
MP --> NF: 2. Configure measurement\n collection (proprietory)
activate NF
NF --> SP: 3. Set up streaming information\n for new measurements (proprietory)
```

```
alt No streaming(WebSocket) connection exists
SP->SC: 4a. establishStreamingConnection()

else Streaming (WebSocket) connection exists
alt add new stream(s)
SP->SC: 4b. addStreamInfo()
else update existing stream(s)
SP->SC: 4c. updateStreamInfo()
end
end

Loop while measurement collection\n is active
NF->NF: 5. Collect measurements
NF --> SP: 6. Report measurements\n (proprietory)
SP -> SC: 7. reportStreamData()
end

@enduml
```

D.2 Performance data streaming for stopping measurement collection

D.2.1 Sequence flow

This annex shows the holistic sequence for performance data streaming in connection with the measurement collection termination.

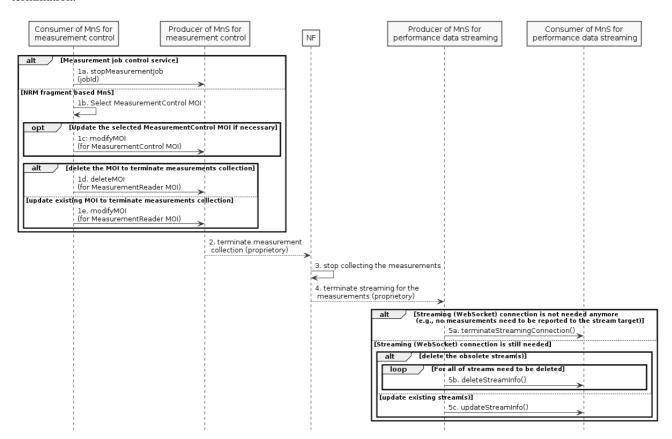


Figure D.2.1-1

- 1. The consumer of MnS for measurement control requests the MnS producer to stop the measurement collection by the following two alternatives:
 - 1) by the measurement job control service

- 1a. The MnS consumer invokes the stopMeasurementJob operation towards the MnS producer;
- 2) by the NRM fragment-based measurement control service
 - 1b. The MnS consumer selects the correct MeasurementControl MOI for terminating the measurement collection, as a system may have multiple MeasurementControl MOIs;
 - 1c. If necessary, the MnS consumer modifies the MeasurementControl MOI by invoking the modifyMOI operation towards the MnS producer;
 - 1d. The MnS consumer deletes an MeasurementReader MOI under the selected MeasurementControl MOI for terminating the measurements collection, by invoking the deleteMOI operation towards the MnS producer;
 - 1e. The MnS consumer modifies an MeasurementReader MOI with deletion of the measurements that do not need to be collected anymore, by invoking the modifyMOI operation towards the MnS producer.
- 2. The producer of MnS for measurement control requests the NF to stop collecting the measurements. The mechanism of this step is vendor specific. If producer of MnS for measurement control is in the NF, this step can be skipped.
- 3. The NF stops collecting the measurements. This step is the internal behaviour of the NF.
- 4. The NF triggers the producer of MnS for performance data streaming to terminate streaming for the measurements. The mechanism of this step is vendor specific. If producer of MnS for performance data streaming is in the NF, this step can be skipped.
- 5. The producer of MnS for performance data streaming communicates with the consumer to:
 - 5a. terminate the streaming (WebSocket) connection if no measurements need to be reported to the consumer anymore, by invoking the terminateStreamingConnection operation;
 - 5b. delete the information for the stream(s) obsoleted due to the termination of the measurements collection if the streaming connection still needs to be retained, by invoking the deleteStreamInfo operation;
 - 5c. update the information for the stream(s) partially affected by the termination of the measurements collection, by invoking the updateStreamInfo operation.

D.2.2 PlantUML codes

```
@startuml
skinparam shadowing false
skinparam monochrome true
hide footbox
participant "Consumer of MnS for\n measurement control" as MC
participant "Producer of MnS for\n measurement control" as MP
participant "NF" as NF
participant "Producer of MnS for\n performance data streaming" as SP
participant "Consumer of MnS for\n performance data streaming" as SC
alt Measurement job control service
MC -> MP : la. stopMeasurementJob\n(jobId)
else NRM fragment based MnS
MC -> MC: 1b. Select MeasurementControl MOI
Opt Update the selected MeasurementControl MOI if necessary
MC -> MP: 1c: modifyMOI\n(for MeasurementControl MOI)
end
alt delete the MOI to terminate measurements collection
MC -> MP : 1d. deleteMOI\n(for MeasurementReader MOI)
Else update existing MOI to terminate measurements collection
MC -> MP : le. modifyMOI\n(for MeasurementReader MOI)
end
MP --> NF: 2. terminate measurement\n collection (proprietory)
NF -> NF: 3. stop collecting the measurements
NF --> SP: 4. terminate streaming for the \n measurements (proprietory)
```

```
alt Streaming (WebSocket) connection is not needed anymore\n (e.g., no measurements need to be reported to the stream target)
SP->SC: 5a. terminateStreamingConnection()
else Streaming (WebSocket) connection is still needed
alt delete the obsolete stream(s)
loop For all of streams need to be deleted
SP->SC: 5b. deleteStreamInfo()
end
else update existing stream(s)
SP->SC: 5c. updateStreamInfo()
end
end
@enduml
```

Annex E (normative): OpenAPI specification

E.1 Introduction

This clause describes the capabilities of the Management Services in the structure of the OpenAPI Specification Version 3.0.1. The OpenAPI document is represented in the JSON format option.

E.2 Performance assurance service

```
"openapi": "3.0.1",
     "info": {
          "title": "TS 28.550 Performance Measurement Job Control Service",
         "version": "15.8.0",
         "description": "OAS 3.0.1 specification of the Performance Measurement Job Control Service"
     "externalDocs": {
     "description": "3GPP TS 28.550 V15.8.0; Performance assurance",
     "url": "<a href="http://www.3gpp.org/ftp/Specs/archive/28_series/28.550/" "http://www.3gpp.org/ftp/Specs/archive/28_series/28.550/" "http://www.archive/28_series/28.550/" "http://www.archive/28_series/28_series/28_series/28_series/28_series/28_series/28_series/28_series/28_series/28_series/28_series/28_series/28_series/28_series/28_series/28_series/28_
               "servers": [
               "url": "{MnSRoot}/PerfMeasJobCtrlMnS/{MnSVersion}",
               "variables":
                    "MnSRoot":
                        "description": "See subclause 4.4.2 of TS 32.158",
                        "default": "http://example.com/3GPPManagement"
                    "MnSVersion": {
  "description": "See subclause 4.4.2 of TS 32.158",
                        "default": "XXX"
              }
         }
     "paths": {
          "/measJobs": {
                    "summary": "Create a measurement job",
                   "description": "To create a measurement job the representation of the measurement job is
POSTed on the /measJobs collection resource.",
                   "requestBody": {
                         "required": true,
                        "content": {
                              "application/json": {
                                   "schema": {
                                       "$ref": "#/components/schemas/measJobCreation-RequestType"
                            }
                       }
                     "responses": {
                        "201": {
                             "description": "Success case (\"201 Created\"). The representation of the newly created
measurement job resource shall be returned.",
                              "content":
                                  "application/json": {
                                       "schema": {
                                            "$ref": "#/components/schemas/measJobCreation-ResponseType"
                                 }
                            }
                             "description": "Partial success case (\"202 Partically created\"). The representation of
the newly created measurement job resource with unsupported list shall be returned.",
                             "content": {
                                  "application/json": {
                                       "schema": {
```

```
"$ref": "#/components/schemas/measJobCreation-ResponseType"
                }
              }
            }
          "default": {
            "description": "Error case.",
            "content": {
              "application/json": {
                "schema": {
                  "$ref": "#/components/schemas/error-ResponseType"
              }
           }
         }
       }
       'get": {
        "summary": "Read resources of measurement jobs",
        "description": "With HTTP GET, resources of measurement jobs are read. The resources to be
\hbox{read are identified with the path component (base resource) and the query component (jobIdList) of \\
the URI. The fields query component allows to select the resource properties to be returned.",
        "parameters": [
            "name": "jobIdList",
            "in": "query",
"description": "This parameter identifies the list of jobId to select the resources from
the collection resources identified with the path component of the URI.",
            "required": true,
            "schema": {
              "type": "array",
"items": {
                "type": "string"
              }
            }
          },
         "responses": {
          "200": {
            "description": "Success case (\"200 OK\"). The resources identified in the request for
retrieval are returned in the response message body. In case the fields query parameter is used, the
selected resources are returned.",
            "content": {
              "application/json": {
                 "schema": {
                  "$ref": "#/components/schemas/measJobsRetrieval-ResponseType"
              }
            }
           "default": {
            "description": "Error case.",
            "content": {
              "application/json": {
                 "schema": {
                  "$ref": "#/components/schemas/error-ResponseType"
              }
      }
           }
    },
    "/measJobs/{jobId}": {
      "get": {
        "summary": "Read resource of a single measurement job",
        "description": "With HTTP GET, resource of a measurement job is read. The resource to be
read is identified with the path component of the URI.",
        "parameters": [
            "name": "jobId",
            "in": "path",
            "description": "Identifies the measurement job to be read.",
            "required": true,
              "$ref": "#/components/schemas/uri-Type"
```

```
}
        "responses": {
          "200": {
            "description": "Success case (\"200 OK\"). The resource identified in the path for
retrieval is returned in the response message body. ",
            "content": {
              "application/json": {
                "schema": {
                  "$ref": "#/components/schemas/measJobsRetrieval-ResponseType"
              }
            }
          default": {
            "description": "Error case.",
            "content": {
              "application/json": {
                "schema": {
                  "$ref": "#/components/schemas/error-ResponseType"
              }
           }
       }
        "summary": "Delete a single measurement job",
        "description": "The measurement job is deleted by deleting the corresponding measurement job
resource. The resource to be deleted is identified with the path component of the URI.",
        "parameters": [
          {
            "name": "jobId",
            "in": "path",
            "description": "Identifies the measurement job to be deleted.",
            "required": true,
            "schema": {
              "$ref": "#/components/schemas/uri-Type"
          }
        "responses": {
          "204": {
            "description": "Success case (\"204 No Content\"). The measurement job resource has been
deleted. The response message body is absent."
           default": {
            "description": "Error case.",
            "content": {
              "application/json": {
                "schema": {
    "$ref": "#/components/schemas/error-ResponseType"
    } }
   }
  },
  components": {
    "schemas": {
      "dateTime-Type": {
        "type": "string",
        "format": "date-Time"
      "uri-Type": {
        "type": "string"
      "measJobCreation-RequestType": {
        "type": "object",
        "properties": {
          "iOCName": {
            "type": "string"
          "iOCInstanceList": {
            "type": "array",
"items": {
```

```
"$ref": "#/components/schemas/uri-Type"
     }
    "measurementCategoryList": {
     "type": "array",
     "items": {
       "type": "string"
     }
    "reportingMethod": {
      "$ref": "#/components/schemas/reportingMethod-Type"
    "granularityPeriod": {
      "type": "integer"
    "reportingPeriod": {
      "type": "integer"
    "startTime": {
     "$ref": "#/components/schemas/dateTime-Type"
    "stopTime": {
      "$ref": "#/components/schemas/dateTime-Type"
    "schedule": {
     "$ref": "#/components/schemas/schedule-Type"
    "streamTarget": {
      "type": "string"
    },
    "priority": {
      "$ref": "#/components/schemas/priority-Type"
    "reliability": {
      "type": "string"
 }
},
"measJobCreation-ResponseType": {
 "type": "object",
  "properties": {
    "unsupportedList": {
     "type": "array",
      "items": {
       "$ref": "#/components/schemas/unsupportedMeas-Type"
     }
   }
 }
"measJobsRetrieval-ResponseType": {
  "type": "object",
  "properties": {
   "jobInfoList": {
      "type": "array",
     "items": {
   "$ref": "#/components/schemas/measJobInfo-ResourceType"
   }
 }
"error-ResponseType": {
 "type": "object",
  "properties": {
    "error": {
   "type": "object",
      "properties": {
        "errorInfo": {
          "type": "string"
        }
     }
   }
"measJobInfo-ResourceType": {
 "type": "object",
  "properties": {
   "href": {
      "$ref": "#/components/schemas/uri-Type"
```

```
"iOCName": {
      "type": "string"
    "iOCInstanceList": {
      "type": "array",
      "items": {
    "$ref": "#/components/schemas/uri-Type"
      }
    "measurementCategoryList": {
      "type": "array",
"items": {
       "type": \u00e4"string"
      }
    "reportingMethod": {
      "$ref": "#/components/schemas/reportingMethod-Type"
    "granularityPeriod": {
      "type": "integer"
    "reportingPeriod": {
      "type": "integer"
    },
    "startTime": {
      "$ref": "#/components/schemas/dateTime-Type"
    "stopTime": {
      "$ref": "#/components/schemas/dateTime-Type"
    "schedule": {
      "$ref": "#/components/schemas/schedule-Type"
    "streamTarget": {
      "type": "string"
    "priority": {
      "$ref": "#/components/schemas/priority-Type"
    "reliability": {
      "type": "string"
    }
 }
"schedule-Type": {
  "type": "object",
  "properties": {
    "scheduleOption": {
      "$ref": "#/components/schemas/scheduleOption-Type"
    "dailySchedule": {
      "type": "array",
      "items": {
        "$ref": "#/components/schemas/timeInterval-Type"
      }
    "weeklySchedule": {
      "type": "array",
      "items": {
        "$ref": "#/components/schemas/scheduleOfDay-Type"
   }
 }
"timeInterval-Type": {
  "type": "object",
  "properties": {
    "intervalStart": {
      "type": "string",
      "format": "Time"
    "intervalEnd": {
      "type": "string",
"format": "Time"
  }
},
```

```
"scheduleOfDay-Type": {
      "type": "object",
       "properties": {
        "dayOfWeek": {
          "$ref": "#/components/schemas/dayOfWeek-Type"
         "intervalsOfDay": {
          "type": "array",
          "items": {
             "$ref": "#/components/schemas/timeInterval-Type"
        }
      }
    },
    "unsupportedMeas-Type": {
   "type": "object",
       "properties": {
        "iOCInstance": {
            "$ref": "#/components/schemas/uri-Type"
         "measurementTypeName": {
          "type": "string"
         "reason": {
          "type": "string"
      }
    "reportingMethod-Type": {
      "type": "string",
"enum": [
        "file",
        "streaming"
      ]
     priority-Type": {
      "type": "string",
      "enum": [
        "low",
        "medium",
        "high"
      ]
    "scheduleOption-Type": {
      "type": "string",
"enum": [
        "daily",
         "weekly"
      ]
     "dayOfWeek-Type": {
      "type": "string",
"enum": [
        "Monday",
        "Tuesday",
        "Wednesday",
        "Thursday",
        "Friday",
        "Saturday",
         "Sunday"
   }
  }
}
```

E.3 Void

Annex F (normative):

ASN.1 definition for performance data stream units

F.1 ASN.1 definition rule

For performance data streaming, the type of WebSocket Data frame shall be binary (with opcode of 0x2).

This subclause specifies the abstract syntax notation one (ASN.1) definition for the Performance Data Stream Units as Payload data of WebSocket Data frame.

The Performance Data Stream Units are described using ASN.1 as specified in ITU-T Rec. X.680 [15] and X.681 [16]. Transfer syntax for Performance Data Stream Units is derived from their ASN.1 definitions by use of Packed Encoding Rules (PER), aligned as specified in ITU-T Rec. X.691 [17].

The following encoding rules apply in addition to what has been specified in ITU-T Rec. X.691 [17]:

- When a bit string value is placed in a bit-field as specified in clause 15.6 to 15.11 in ITU-T Rec X.691 [17], the leading bit of the bit string value shall be placed in the leading bit of the bit-field, and the trailing bit of the bit string value shall be placed in the trailing bit of the bit-field;
- When decoding a BIT STRING or OCTET STRING constrained with a Contents Constraint, PER decoders are required to never report an error if there are extraneous zero or non-zero bits at the end of the BIT STRING or OCTET STRING.

NOTE: The terms 'leading bit' and 'trailing bit' are defined in ITU-T Rec. X.680 [15]. When using the 'bstring' notation, the leading bit of the bit string value is on the left, and the trailing bit of the bit string value is on the right.

F.2 ASN.1 definition

```
-- ASN1START
PerformanceDataStreamUnits-Schema DEFINITIONS AUTOMATIC TAGS ::=
BEGIN
-- PDSUs-START
PDSUs ::=
                                SEQUENCE OF PDSU
PDSU ::= SEQUENCE {
   granularityPeriodEndTime DATE-TIME, standardizedMeasResults SEQUENCE OF MeasValue,
    vendorSpecificMeasResults SEQUENCE OF MeasValue OPTIONAL -- may be omitted
MeasValue ::= CHOICE {
   integerValue INTEGER,
    realValue
   stringValue VisibleString,
    subCounters SubCounterListType,
                                                      -- allow extension in futher version
 - uses recursion for the value to support multi-dimensional measurements
SubCounterListType ::= SEQUENCE
    subCounterIndex SubCounterIndexType,
    subCounterValue MeasValue OPTIONAL
                                                     -- "empty" bins are allowed
SubCounterIndexType ::= CHOICE {
            VisibleString ("SUM"),
    binIndex INTEGER,
   qOS-5QI INTEGER, qOS-QCI INTEGER,
    cause INTEGER,
```

```
stringIndex VisibleString,
plMN OCTET STRING (SIZE(3)), -- definition from TS 38.413
sNSSAI SEQUENCE { -- definition from TS 38.413
sst OCTET STRING (SIZE(1)),
sd OCTET STRING (SIZE(3))
},
... -- allow extension in futher version
}
-- PDSUs-STOP
END
-- ASN1STOP
```

Annex G (informative): Change history

	Change history						
Date	Meeting	TDoc	CR	Rev	Cat	Subject/Comment	New version
2019-03	SA#83	SP-190122	0003	1	F	Add the missing RESTFul API definitions	15.1.0
2019-03	SA#83	SP-190122	0007	1	F	Correction on MDAS	15.1.0
2019-03	SA#85	SP-190748	0011	-	F	Correction on performance data file reporting service components	15.2.0
2019-03	SA#85	SP-190748	0014	3	F	Add the missing stage 3 solutions for performance data streaming	15.2.0
2019-03	SA#85	SP-190748	0015	1	F	Remove the PM file format	15.2.0
2019-03	SA#85	SP-190748	0024	1	F	Add the missing stage 2 for performance data streaming	15.2.0
2019-12	SA#86	SP-191174	0032	2	F	Add stream information management related operations	15.3.0
2020-03	SA#87E	SP-200181	0043	1	F	Update the peformance data streaming procedure	15.4.0
2020-03	SA#87E	SP-200181	0045	1	F	Add streaming procedure for measurement collection termination	15.4.0
2020-07	SA#88-E	SP-200492	0055	1	F	Add description for MnS components used for configurable	15.5.0
						performance measurement control	
2020-09	SA#89e	SP-200731	0062	-	F	Remove the Rel-15 streaming solution from TS 28.550	15.6.0
2021-09	SA#93e	SP-210880	0067	1	F	Correction of OpenAPI	15.7.0

History

Document history				
V15.0.0	September 2019	Publication		
V15.1.0	March 2019	Publication		
V15.2.0	July 2019	Publication		
V15.3.0	January 2020	Publication		
V15.4.0	March 2020	Publication		
V15.5.0	August 2020	Publication		
V15.6.0	November 2020	Publication		
V15.7.0	September 2021	Publication		