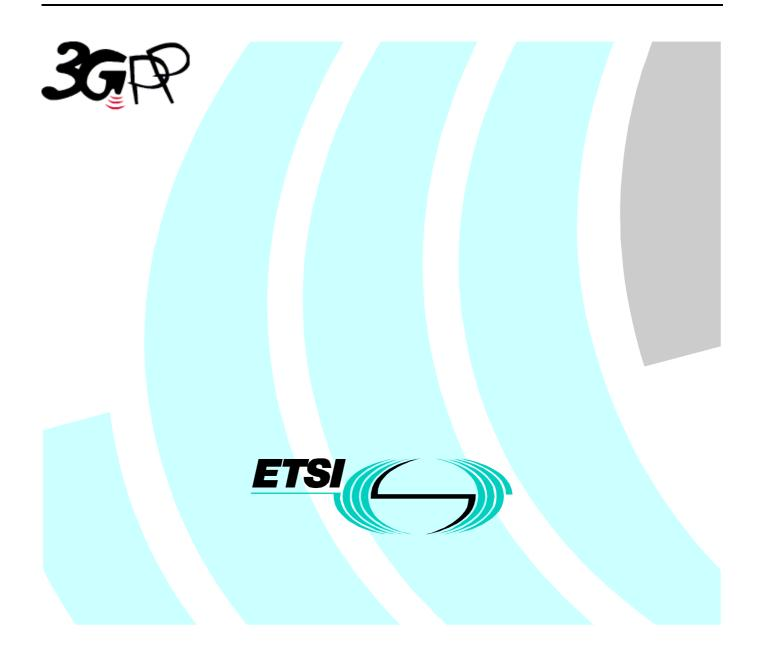
ETSI TS 126 234 V4.0.0 (2001-03)

Technical Specification

Universal Mobile Telecommunications System (UMTS); End-to-end transparent streaming service; Protocols and codecs (3GPP TS 26.234 version 4.0.0 Release 4)



Reference DTS/TSGS-0426234Uv4

> Keywords UMTS

ETSI

650 Route des Lucioles F-06921 Sophia Antipolis Cedex - FRANCE

Tel.: +33 4 92 94 42 00 Fax: +33 4 93 65 47 16

Siret N° 348 623 562 00017 - NAF 742 C Association à but non lucratif enregistrée à la Sous-Préfecture de Grasse (06) N° 7803/88

Important notice

Individual copies of the present document can be downloaded from: http://www.etsi.org

The present document may be made available in more than one electronic version or in print. In any case of existing or perceived difference in contents between such versions, the reference version is the Portable Document Format (PDF). In case of dispute, the reference shall be the printing on ETSI printers of the PDF version kept on a specific network drive within ETSI Secretariat.

Users of the present document should be aware that the document may be subject to revision or change of status. Information on the current status of this and other ETSI documents is available at http://www.etsi.org/tb/status/

If you find errors in the present document, send your comment to: editor@etsi.fr

Copyright Notification

No part may be reproduced except as authorized by written permission. The copyright and the foregoing restriction extend to reproduction in all media.

© European Telecommunications Standards Institute 2001.

All rights reserved.

Intellectual Property Rights

IPRs essential or potentially essential to the present document may have been declared to ETSI. The information pertaining to these essential IPRs, if any, is publicly available for **ETSI members and non-members**, and can be found in ETSI SR 000 314: "Intellectual Property Rights (IPRs); Essential, or potentially Essential, IPRs notified to ETSI in respect of ETSI standards", which is available from the ETSI Secretariat. Latest updates are available on the ETSI Web server (http://www.etsi.org/ipr).

Pursuant to the ETSI IPR Policy, no investigation, including IPR searches, has been carried out by ETSI. No guarantee can be given as to the existence of other IPRs not referenced in ETSI SR 000 314 (or the updates on the ETSI Web server) which are, or may be, or may become, essential to the present document.

Foreword

This Technical Specification (TS) has been produced by the ETSI 3rd Generation Partnership Project (3GPP).

The present document may refer to technical specifications or reports using their 3GPP identities, UMTS identities or GSM identities. These should be interpreted as being references to the corresponding ETSI deliverables.

The cross reference between GSM, UMTS, 3GPP and ETSI identities can be found under www.etsi.org/key .

Contents

Forev	vord	. 5
Introc	luction	. 5
1	Scope	. 6
2	References	. 6
3 3.1 3.2	Definitions and abbreviations Definitions Abbreviations	8
4	System description	. 9
5 5.1 5.2 5.3 5.3.1 5.3.2 5.3.3 5.4	Protocols Session establishment Capability exchange Session set-up and control General RTSP. SDP MIME media types	.10 .11 .11 .11 .11
6 6.1 6.2 6.3 6.4	Data transport Packet based network interface RTP over UDP/IP HTTP over TCP/IP Transport of RTSP.	.12 .12 .12
7 7.1 7.2 7.3 7.4 7.5 7.6 7.7 7.8	Codecs	.13 .13 .13 .13 .14 .14
8 8.1 8.2	Scene description General PSS SMIL module collection	.14
9 9.1 9.2 9.2.1 9.2.2 9.2.3 9.2.3	Interchange format for MMS General MPEG-4 file format guidelines Registration of non-ISO codecs Hint tracks Self-contained MP4 files MPEG-4 systems specific elements	.15 .15 .15 .15 .15

Anne	ex A (informative):	Protocols	. 17
A.1	SDP		. 17
A.2	RTSP		. 18
Anne	ex B (informative):	SMIL authoring guidelines	. 21
B .1	General		. 21
B.2	BasicLinking		. 21
B.3	BasicLayout		. 21
B.4	EventTiming		. 22
B.5	MetaInformation		. 22
B.6	XML entities		. 22
Anne	ex C (normative):	MIME media types	. 23
C.1	MIME media type H26	53-2000	. 23
C.2	MIME media type xhtr	nl+xml	. 23
Anne	ex D (normative):	Support for non-ISO code streams in MP4 files	. 24
D.1	General		. 24
D.2	Sample Description atc	om	. 24
D.3	VisualSampleEntry ato	m	. 25
D.4	AudioSampleEntry ato	m	. 26
D.5	AMRSampleEntry ator	n	. 27
D.6	H263SampleEntry ator	n	. 28
D.7	DecoderSpecificInfo fi	eld for AMRSampleEntry atom	. 29
D.8	DecoderSpecificInfo fi	eld for H263SampleEntry atom	. 30
Anne	ex E (informative):	Change history	. 32

Foreword

This Technical Specification has been produced by the 3rd Generation Partnership Project (3GPP).

The contents of the present document are subject to continuing work within the TSG and may change following formal TSG approval. Should the TSG modify the contents of the present document, it will be re-released by the TSG with an identifying change of release date and an increase in version number as follows:

Version x.y.z

where:

- x the first digit:
 - 1 presented to TSG for information;
 - 2 presented to TSG for approval;
 - 3 or greater indicates TSG approved document under change control.
- y the second digit is incremented for all changes of substance, i.e. technical enhancements, corrections, updates, etc.
- z the third digit is incremented when editorial only changes have been incorporated in the specification;

The 3GPP transparent end-to-end packet-switched streaming service (PSS) specification consists of two 3G TSs; 3GPP TS 26.233 [2] and the present document. The first TS provides an overview of the 3GPP PSS and the present document the details of protocol and codecs used by the service.

Introduction

Streaming refers to the ability of an application to play synchronised media streams like audio and video streams in a continuous way while those streams are being transmitted to the client over a data network.

Applications, which can be built on top of streaming services, can be classified into on-demand and live information delivery applications. Examples of the first category are music and news-on-demand applications. Live delivery of radio and television programs are examples of the second category.

The 3GPP PSS provides a framework for Internet Protocol (IP) based streaming applications in 3G networks.

1 Scope

The present document specifies the protocols and codecs for the PSS within the 3GPP system. Protocols for control signalling, scene description, media transport and media encapsulations are specified. Codecs for speech, audio, video, still images, bitmap graphics, and text are specified.

The present document is applicable to IP based packet switched networks.

2 References

The following documents contain provisions which, through reference in this text, constitute provisions of the present document.

- References are either specific (identified by date of publication, edition number, version number, etc.) or non-specific.
- For a specific reference, subsequent revisions do not apply.
- For a non-specific reference, the latest version applies. In the case of a reference to a 3GPP document (including a GSM document), a non-specific reference implicitly refers to the latest version of that document *in the same Release as the present document*.

This specification may contain references to pre-Release-4 GSM specifications. These references shall be taken to refer to the Release 4 version where that version exists. Conversion from the pre-Release-4 number to the Release 4 (onwards) number is given in clause 6.1 of 3GPP TR 41.001[1].

- [1] 3GPP TR 41.001: "GSM Specification set".
- [2] 3GPP TS 26.233: "End-to-end transparent streaming service; General description".
- [3] 3GPP TR 21.905: "3G Vocabulary".
- [4] IETF RFC 1738: "Uniform Resource Locators (URL)", Berners-Lee, Masinter & McCahill, December 1994.
- [5] IETF RFC 2326: "Real Time Streaming Protocol (RTSP)", Schulzrinne H., Rao A. and Lanphier R., April 1998.
- [6] IETF RFC 2327: "SDP: Session Description Protocol", Handley M. and Jacobson V., April 1998.
- [7] IETF STD 0006: "User Datagram Protocol", Postel J., August 1980.
- [8] IETF STD 0007: "Transmission Control Protocol", Postel J., September 1981.
- [9] IETF RFC 1889: "RTP: A Transport Protocol for Real-Time Applications", Schulzrinne H. et al., January 1996.
- [10] IETF RFC 1890: "RTP Profile for Audio and Video Conferences with Minimal Control", Schulzrinne H. et al., January 1996.
- [11] 3GPP TS 26.235: "Packet Switched Conversational Multimedia Applications; Default Codecs; Annex D: RTP payload format for AMR".
- [12] 3GPP TS 26.235: "Packet switched conversational multimedia applications; Default codecs; Annex B: AMR-WB RTP payload and MIME type registration".
- [13] IETF RFC 3016: "RTP Payload Format for MPEG-4 Audio/Visual Streams", Kikuchi Y. et al., November 2000.
- [14] IETF RFC 2429: "RTP Payload Format for the 1998 Version of ITU-T Rec. H.263 Video (H.263+)", Bormann C. et al., October 1998.

[15] IETF RFC 2046: "Multipurpose Internet Mail Extensions (MIME) Part Two: Media Types", N. Freed, N. Borenstein, November 1996. IETF RFC 3023: "XML Media Types", Murata, M., St.Laurent, S., Kohn, D., January 2001. [16] [17] IETF RFC 2616: "Hypertext Transfer Protocol - HTTP/1.1", Fielding R. et al., June 1999. [18] 3GPP TS 26.071: "Mandatory Speech Codec speech processing functions; AMR Speech Codec; General description". [19] 3GPP TS 26.101: "Mandatory Speech Codec speech processing functions; AMR Speech Codec; Frame Structure". [20] 3GPP TS 26.171: "AMR speech codec, wideband; General description". [21] ISO/IEC 14496-3 (1999): "Information technology - Coding of audio-visual objects - Part 3: Audio". [22] ITU-T Recommendation H.263: "Video coding for low bit rate communication". ITU-T Recommendation H.263 (annex X): "Annex X, Profiles and levels definition". [23] [24] ISO/IEC 14496-2 (1999): "Information technology - Coding of audio-visual objects - Part 2: Visual". ISO/IEC 14496-2:1999/FDAM4, ISO/IEC JTC1/SC 29/WG11 N3904, Pisa, January, 2001 [25] [26] ITU-T Recommendation T.81 (1991) | ISO/IEC 10918-1 (1992): "Information technology - Digital compression and coding of continuous-tone still images - Requirements and guidelines. "JPEG File Interchange Format", Version 1.02, September 1, 1992. [27] [28] W3C Recommendation: "XHTML Basic", http://www.w3.org/TR/2000/REC-xhtml-basic-20001219, December 2000 ISO/IEC 10646-1 (2000): "Information technology - Universal Multiple-Octet Coded Character [29] Set (UCS) - Part 1: Architecture and Basic Multilingual Plane". [30] The Unicode Consortium: "The Unicode Standard", Version 3.0 Reading, MA, Addison-Wesley Developers Press, 2000, ISBN 0-201-61633-5. [31] W3C Working Draft Recommendation: "Synchronised Multimedia Integration Language (SMIL 2.0) Specification", http://www.w3.org/TR/2001/WD-smil20-20010301/ CompuServe Incorporated: "GIF Graphics Interchange Format: A Standard defining a mechanism [32] for the storage and transmission of raster-based graphics information", Columbus, OH, USA, 1987. [33] CompuServe Incorporated: "Graphics Interchange Format: Version 89a", Columbus, OH, USA, 1990. ISO/IEC 14496-1 (2000): "Information technology - Coding of audio-visual objects - Part 1: [34] Systems". [35] 3GPP TS 23.140: "Multimedia Messaging Service (MMS), Functional description stage 2/3".

3 Definitions and abbreviations

3.1 Definitions

For the purposes of the present document, the following terms and definitions apply:

continuous media: media with an inherent notion of time, in the present document speech, audio and video

discrete media: media that itself does not contain an element of time, in the present document all media not defined as continuous media

presentation description: contains information about one or more media streams within a presentation, such as the set of encodings, network addresses and information about the content

PSS client: client for the 3GPP packet based streaming service based on the IETF RTSP/SDP and/or HTTP standards, with possible additional 3GPP requirements according to the present document

PSS server: server for the 3GPP packet based streaming service based on the IETF RTSP/SDP and/or HTTP standards, with possible additional 3GPP requirements according to the present document

scene description: description of the spatial layout and temporal behaviour of a presentation, it can also contain hyperlinks

3.2 Abbreviations

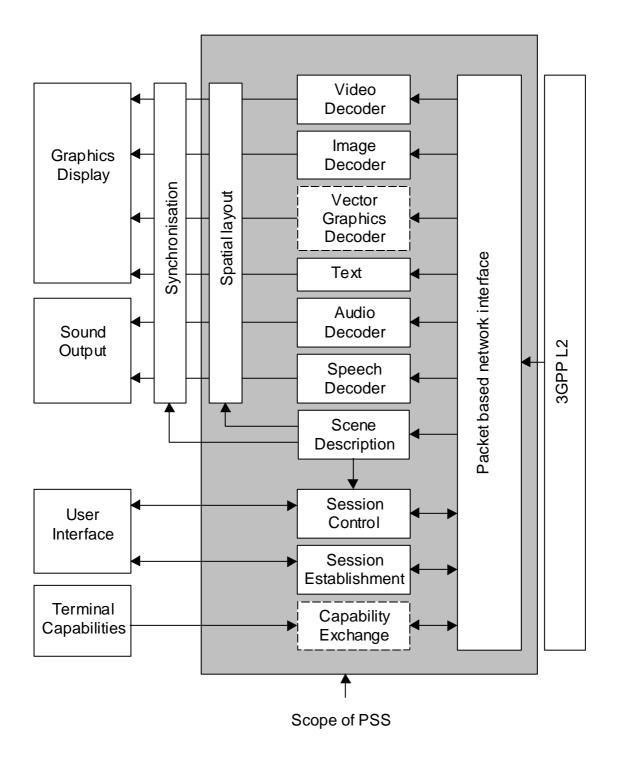
For the purposes of the present document, the abbreviations given in 3GPP TR 21.905 [3] and the following apply.

AAC	Advanced Audio Coding
BIFS	Binary Format for Scene description
DCT	Discrete Cosine Transform
GIF	Graphics Interchange Format
HTML	Hyper Text Markup Language
ITU-T	International Telecommunications Union – Telecommunications
JFIF	JPEG File Interchange Format
MIME	Multipurpose Internet Mail Extensions
MMS	Multimedia Messaging Service
MP4	MPEG-4 file format
PSS	Packet-switched Streaming Service
QCIF	Quarter Common Intermediate Format
RTCP	RTP Control Protocol
RTP	Real-time Transport Protocol
RTSP	Real-Time Streaming Protocol
SDP	Session Description Protocol
SMIL	Synchronised Multimedia Integration Language
UCS-2	Universal Character Set (the two octet form)
UTF-8	Unicode Transformation Format (the 8-bit form)
W3C	WWW Consortium
WML	Wireless Markup Language
XHTML	eXtensible Hyper Text Markup Language
XML	eXtensible Markup Language

ETSI TS 126 234 V4.0.0 (2001-03)



System description



NOTE: Dashed components are not specified for the simple PSS.

Figure 1: Functional components of a PSS client

Figure 1 shows the functional components of a PSS client. Figure 2 gives an overview of the protocol stack used in a PSS client and also shows a more detailed view of the packet based network interface. The functional components can be divided into control, scene description, media codecs and the transport of media and control data. TS 26.233 [2] defines the simple and extended PSS. Dashed functional components in figure 1 are not specified for the simple PSS.

The control related elements are session establishment, capability exchange and session control (see clause 5).

- Session establishment refers to methods to invoke a PSS session from a browser or directly by entering an URL in the terminal's user interface.
- Capability exchange enables choice or adaptation of media streams depending on different terminal capabilities.
- Session control deals with the set-up of the individual media streams between a PSS client and one or several PSS servers. It also enables control of the individual media streams by the user. It may involve VCR-like presentation control functions like start, pause, fast forward and stop of a media presentation.

The scene description consists of spatial layout and a description of the temporal relation between different media that is included in the media presentation. The first gives the layout of different media components on the screen and the latter controls the synchronisation of the different media (see clause 8).

The PSS includes media codecs for video, still images, bitmap graphics, text, audio, and speech (see clause 7).

Transport of media and control data consists of the encapsulation of the coded media and control data in a transport protocol (see clause 6). This is shown in figure 1 as the "packet based network interface" and displayed in more detail in the protocol stack of figure 2.

Video Audio Speech	Scene description Presentation description Still images Bitmap graphics Vector graphics Text		ntation ription	
Payload formats		та	.0 D	
RTP	- HTTP R		52	
UDP	ТСР		UDP	
IP				

Figure 2: Overview of the protocol stack

5 Protocols

5.1 Session establishment

Session establishment refers to the method by which a PSS client obtains the initial session description. The initial session description can e.g. be a presentation description, a scene description or just an URL to the content.

A PSS client shall support initial session descriptions specified in one of the following formats: SMIL, SDP, or plain RTSP URL.

In addition to rtsp:// the PSS client shall support URLs [4] to valid initial session descriptions starting with file:// (for locally stored files) and http:// (for presentation descriptions or scene descriptions delivered via HTTP).

Examples for valid inputs to a PSS client are: file://temp/morning_news.smil, <u>http://mediaportal/morning_news.sdp</u>, and rtsp://mediaportal/morning_news.

URLs can be made available to a PSS client in many different ways. It is out of the scope of this recommendation to mandate any specific mechanism. However, an application using the 3GPP PSS shall at least support URLs of the above type, specified or selected by the user.

The preferred way would be to embed URLs to initial session descriptions within HTML or WML pages. Browser applications that support the HTTP protocol could then download the initial session description and pass the content to the PSS client for further processing. How exactly this is done is an implementation specific issue and out of the scope of this recommendation.

5.2 Capability exchange

No explicit capability exchange protocol is specified for the simple PSS.. Instead it is assumed that the user is aware of that the content he/she is about to stream fits the capabilities, e.g. screen size, of the particular device used. Protocols for capability exchange can be specified for the extended PSS.

5.3 Session set-up and control

5.3.1 General

Continuous media is media that have an intrinsic time line. Discrete media on the other does not it self contain an element of time. In this specification speech, audio and video belongs to first category and still images and text to the latter one. Bitmap graphics can fall into both groups, but is in this specification defined to be discrete media.

Streaming of continuous media using RTP/UDP/IP (see clause 6.2) requires a session control protocol to set-up and control of the individual media streams. For the transport of discrete media this specification adopts the use of HTTP/TCP/IP (see clause 6.3). In this case there is no need for a separate session set-up and control protocol since this is built into HTTP. This clause describes session set-up and control of continuous media.

5.3.2 RTSP

RTSP [5] shall be used for session set-up and session control. PSS clients and servers shall follow the rules for minimal on-demand playback RTSP implementations in appendix D of [5]. In addition to this:

- PSS servers and clients shall implement the DESCRIBE method (see clause 10.2 in [5]);
- PSS servers and clients shall implement the Range header field (see clause 12.29 in [5]).

5.3.3 SDP

RTSP requires a presentation description. SDP shall be used as the format of the presentation description for both PSS clients and servers. PSS servers shall provide and clients interpret the SDP syntax according to the SDP specification [6] and appendix C of [5]. The SDP delivered to the PSS client shall declare the media types to be used in the session using a codec specific MIME media type for each media. MIME media types to be used in the SDP file are described in clause 5.4 of the present document.

The SDP [6] specification requires certain fields to always be included in an SDP file. Apart from this a PSS server shall always include the following fields in the SDP:

- "a=control:" according to clauses C.1.1, C.2 and C.3 in [5];
- "a=range:" according to clause C.1.5 in [5];
- "a=rtpmap:" according to clause 6 in [6];
- "a=fmtp:" according to clause 6 in [6].

The bandwidth field in SDP can be used to indicate to the PSS client the amount of bandwidth that is required for the session and the individual media in the presentation. Therefore, a PSS server should include the "b=AS:" field in the SDP (both on the session and media level) and a PSS client shall be able to interpret this field. The bandwidth value shall indicate maximum net rates of media streams without lower level packetisation overhead

5.4 MIME media types

For continuous media (speech, audio and video) the following MIME media types shall be used:

- AMR narrow band speech codec (see clause 7.2) MIME media type as defined in [11];
- AMR wide band speech codec (see clause 7.2) MIME media type as defined in [12];
- MPEG-4 AAC audio codec (see clause 7.3) MIME media type as defined in RFC 3016 [13].
- MPEG-4 video codec (see clause 7.4) MIME media type as defined in RFC 3016 [13];
- H.263 [22] video codec (see clause 7.4) MIME media type as defined in annex C, clause C.1 of the present document.

MIME media types for JPEG, GIF and XHTML can be used both in the "Content-type" field in HTTP and in the "type" attribute in SMIL 2.0. The following MIME media types shall be used for these media:

- JPEG (see clause 7.6) MIME media type as defined in [15];
- GIF (see clause 7.7) MIME media type as defined in [15];
- XHTML (see clause 7.8) MIME media type as defined in annex C clause C.2 of the present document.

MIME media type used for SMIL files shall be according to [31] and for SDP files according to [6].

6 Data transport

6.1 Packet based network interface

PSS clients and servers shall support an IP-based network interface for the transport of session control and media data. Control and media data are sent using TCP/IP [8] and UDP/IP [7]. An overview of the protocol stack can be found in figure 2 of the present document.

6.2 RTP over UDP/IP

The IETF RTP [9] and [10] provides a means for sending real-time or streaming data over UDP (see [7]). The encoded media is encapsulated in the RTP packets with media specific RTP payload formats. RTP payload formats are defined by IETF. RTP also provides a protocol called RTCP (see clause 6 in [9]) for feedback about the transmission quality.

RTP/UDP/IP transport of continuous media (speech ,audio and video) shall be supported.

For RTP/UDP/IP transport of continuous media the following RTP payload formats shall be used:

- AMR narrow band speech codec (see clause 7.2) RTP payload format according to [11];
- AMR wide band speech codec (see clause 7.2) RTP payload format according to [12];
- MPEG-4 AAC audio codec (see clause 7.3) RTP payload format according to RFC 3016 [13];
- MPEG-4 video codec (see clause 7.4) RTP payload format according to RFC 3016 [13];
- H.263 [22] video codec (see clause 7.4) RTP payload format according to RFC 2429 [14];

6.3 HTTP over TCP/IP

The IETF TCP provides reliable transport of data over IP networks, but with no delay guarantees. It is the preferred way for sending the scene description, text, bitmap graphics and still images. There is also need for an application protocol to control the transfer. The IETF HTTP [17] provides this functionality.

HTTP/TCP/IP transport shall be supported for:

- still images (see clause 7.5);
- bitmap graphics (see clause 7.6);
- text (see clause 7.8);
- scene description (see clause 8);
- presentation description (see clause 5.3.3).

6.4 Transport of RTSP

Transport of RTSP shall be supported according to RFC 2326 [5].

7 Codecs

7.1 General

For PSS offering a particular media type, media codecs are specified in the following clauses.

7.2 Speech

The AMR codec shall be supported for narrow-band speech [18]. The AMR wideband speech codec [20] shall be supported when wideband speech working at 16 kHz sampling frequency is supported.

7.3 Audio

MPEG-4 AAC Low Complexity object type should be supported. The maximum sampling rate to be supported by the decoder is 48 kHz. The channel configurations to be supported are mono (1/0) and stereo (2/0). In addition, the MPEG-4 AAC Long Term Prediction object type may be supported.

7.4 Video

ITU-T Recommendation H.263 [22] baseline shall be supported. This is the mandatory video codec for the PSS. In addition, PSS should support:

- H.263 [23] Profile 3 Level 10;
- MPEG-4 Visual Simple Profile Level 0, [24] and [25].

These two video codecs are optional to implement.

NOTE: ITU-T Recommendation H.263 [22] baseline has been mandated to ensure that video-enabled PSS support a minimum baseline video capability and interoperability can be guaranteed (an H.263 [22] baseline bitstream can be decoded by both H.263 [22] and MPEG-4 decoders). It also provides a simple upgrade path for mandating more advanced codecs in the future (from both the ITU-T and ISO MPEG).

7.5 Still images

ISO/IEC JPEG [26] together with JFIF [27] shall be supported. The support for ISO/IEC JPEG only apply to the following two modes:

- baseline DCT, non-differential, Huffman coding, as defined in table B.1, symbol 'SOF0' in [26];
- progressive DCT, non-differential, Huffman coding, as defined in table B.1, symbol 'SOF2' [26].

7.6 Bitmap graphics

The following bitmap graphics codecs should be supported:

- GIF87a, [32];
- GIF89a, [33].

7.7 Vector graphics

No vector graphics codec is specified for the simple PSS. For the extended PSS mandatory and/or optional vector graphics codecs can be specified.

7.8 Text

Text shall be formatted according to XHTML Basic [28], [29] and [30].

The following character encoding shall be supported:

- UTF-8, [29];
- UCS-2, [30].

8 Scene description

8.1 General

The 3GPP PSS use a subset of SMIL 2.0 [31] as format of the scene description. This subset, or profile, is defined in this clause through the specification of the SMIL 2.0 modules that a minimal 3GPP PSS client shall support. This profile is a subset of the SMIL 2.0 Language Profile, but a superset of the SMIL 2.0 Basic Language Profile. The present document also includes an informative Annex B that provides guidelines for SMIL content authors.

NOTE: The interpretation of this is not that all streaming sessions are required to use SMIL. For some types of sessions, e.g. consisting of one single continuous media or two media synchronised by using RTP timestamps, SMIL may not be needed.

8.2 PSS SMIL module collection

PSS clients and servers offering scene descriptions shall support the SMIL 2.0 Basic Language Profile plus the following SMIL 2.0 modules:

- EventTiming;
- MediaClipping;
- MetaInformation.

The modules in the SMIL 2.0 Basic Language Profile plus the three additional modules mentioned above constitute the PSS SMIL module collection. SMIL requires that a module collection have a unique namespace URI identifier. The namespace URI identifier for the PSS SMIL module collection shall be http://www.3gpp.org/SMIL20/PSS4/.

In addition to the modules specified above, a PSS client should support the PrefetchControl module. This module is optional.

NOTE: The SMIL 2.0 Basic Language Profile is equal to the SMIL 2.0 Host Language Conformance subset of SMIL 2.0 and consists of the modules Structure, BasicContentControl, BasicInlineTiming, BasicLayout, BasicLinking, BasicMedia, BasicTimeContainers, MinMaxTiming, RepeatTiming and SkipContentControl.

9 Interchange format for MMS

9.1 General

The MPEG-4 file format [34] is mandated in [35] to be used for continuous media along the entire delivery chain envisaged by the MMS, independent on whether the final delivery is done by streaming or download, thus enhancing interoperability.

In particular, the following stages are considered:

- upload from the originating terminal to the MMS proxy;
- file exchange between MMS servers;
- transfer of the media content to the receiving terminal, either by file download or by streaming. In the first case the self-contained file is transferred, whereas in the second case the content is extracted from the file and streamed according to open payload formats. In this case, no trace of the file format remains in the content that goes on the wire/in the air.

Additionally, the MPEG-4 file format can be used for the storage in the servers and the "hint track" mechanism can be used for the preparation for streaming.

The clause 9.2 of the present document gives the necessary requirements to follow for the MPEG-4 file format used in MMS. These requirements will guarantee PSS to interwork with MMS as well as the MPEG-4 file format to be used internally within the MMS system. For PSS servers not interworking with MMS there is no requirement to follow these guidelines.

9.2 MPEG-4 file format guidelines

9.2.1 Registration of non-ISO codecs

How to include the non-ISO code streams AMR narrow-band speech and H.263 encoded video in MP4 files is described in annex D of the present document.

9.2.2 Hint tracks

The hint tracks are a mechanism that the server implementation may choose to use in preparation for the streaming of media content contained in MP4 files. However, it should be observed that the usage of the hint tracks is an internal implementation matter for the server, and it falls outside the scope of the present document.

9.2.3 Self-contained MP4 files

All media in the MP4 file shall be self-contained, i.e. there shall not be referencing to external media data from inside the MP4 file.

9.2.4 MPEG-4 systems specific elements

Tracks relative to MPEG-4 system architectural elements (e.g. BIFS scene description tracks or OD Object descriptors) are optional and shall be ignored. The adoption of the MPEG-4 file format does not imply the usage of MPEG-4 systems architecture. The receiving terminal is not required to implement any of the specific MPEG-4 system architectural elements.

Annex A (informative): Protocols

A.1 SDP

This clause gives some background information on SDP.

Table A.1 provides an overview of the different SDP fields that can be identified in a SDP file.

Туре		Description	Requirement according to [6]	Requirement according to the present document
Session	Description			
V	Protocol version		R	R
0	Owner/creator and s	ession identifier	R	R
S	Session Name		R	R
	Session information		0	0
U	URI of description		0	0
Е	Email address		0	0
Р	Phone number		0	0
С	Connection Informat	ion	0	0
В	Bandwidth information	AS	0	R
Ζ	Time zone adjustments		0	0
K	Encryption key		0	0
А	Session attributes	control	0	R
		range	0	R
Time De	scription			
Т	Time the session is a	active	R	R
R	Repeat times		0	0
Media De	escription			•
М	Media name and trai	nsport address	R	R
	Media title	•	0	0
С	Connection informat	on	0	0
В	Bandwidth information	AS	0	R
K	Encryption Key	•	0	0
А	Attribute Lines	control	0	R
		range	0	R
		fmtp	0	R
		rtpmap	0	R
Note: R =	= Required, O = Option	al		

Table A.1: Overview of fields in SDP

The example below shows an SDP file that could be sent to a PSS client to initiate unicast streaming of a H.263 video sequence.

EXAMPLE:	v=0 o=ghost 2890844526 2890842807 IN IP4 192.168.10.10 s=3GPP Unicast SDP Example i=Example of Unicast SDP file u=http://www.infoserver.com/ae600 e=ghost@mailserver.com c=IN IP4 192.168.30.29 a=range:npt=0-45.678 b=AS:128 t=0 0 m=video 1024 RTP/AVP 96 a=rtpmap:96 H263-2000/90000
	a=rtpmap:96 H263-2000/90000
	a=fmtp:96 profile=3;level=10
	a=control:rtsp;//mediaserver.com/movie
	a=recvonly
	b=AS:128

A.2 RTSP

The example below is intended to give some more understanding of how RTSP and SDP are used within the 3GPP PSS. The example assumes that the streaming client has the RTSP URL to a presentation consisting of an H.263 video sequence and AMR speech. RTSP messages sent from the client to the server are in **bold** and messages from the server to the client in *italic*. In the example the server provides aggregate control of the two streams.

EXAMPLE:

DESCRIBE rtsp://mediaserver.com/movie.test RTSP/1.0 CSeq: 1

```
RTSP/1.0 200 OK
CSeq: 1
Content-Type: application/sdp
Content-Length: 203
v=0
o=- 950814089 950814089 IN IP4 144.132.134.67
s=Example of aggregate control of AMR speech and H.263 video
a=range:npt=0-59.3478
a=control:*
b=AS:77
t=0 0
m=audio 0 RTP/AVP 97
a=rtpmap:97 AMR/8000
a=fmtp:97 mode-set=0,2,5,7; maxframes=1a=control:streamID=0
b=AS:13
m=video 0 RTP/AVP 98
a=rtpmap:98 H263-2000/90000
a=fmtp:98 profile=3;level=10
a=control: streamID=1
b = AS:64
```

SETUP rtsp://mediaserver.com/movie.test/streamID=0 RTSP/1.0 CSeq: 2 Transport: RTP/AVP/UDP;unicast;client port=3456-3457 RTSP/1.0 200 OK CSeq: 2 Transport: RTP/AVP/UDP;unicast;client_port=3456-3457; server_port=5678-5679 Session: dfhyrio90llk

SETUP rtsp://mediaserver.com/movie.test/streamID=1 RTSP/1.0 CSeq: 3 Transport: RTP/AVP/UDP;unicast;client_port=3458-3459 Session: dfhyrio90llk

RTSP/1.0 200 OK CSeq: 3 Transport: RTP/AVP/UDP;unicast;client_port=3458-3459; server_port=5680-5681 Session: dfhyrio90llk

PLAY rtsp://mediaserver.com/movie.test RTSP/1.0 CSeq: 4 Session: dfhyrio90llk

RTSP/1.0 200 OK CSeq: 4 Session: dfhyrio90llk Range: npt=0-RTP-Info: url= rtsp://mediaserver.com/movie.test/streamID=0; seq=9900093;rtptime=4470048, url= rtsp://mediaserver.com/movie.test/streamID=1; seq=1004096;rtptime=1070549

The user watches the movie for 20 seconds and then decides to fast forward to 10 seconds before the end...

PAUSE rtsp://mediaserver.com/movie.test RTSP/1.0 CSeq: 5 Session: dfhyrio90llk

PLAY rtsp://mediaserver.com/movie.test RTSP/1.0 CSeq: 6 Range: npt=50-59.3478 Session: dfhyrio90llk

RTSP/1.0 200 OK CSeq: 5 Session: dfhyrio90llk

RTSP/1.0 200 OK CSeq: 6 Session: dfhyrio90llk Range: npt=50-59.3478 RTP-Info: url= rtsp://mediaserver.com/movie.test/streamID=0; seq=39900043;rtptime=44470648, url= rtsp://mediaserver.com/movie.test/streamID=1; seq=31004046;rtptime=41090349

After the movie is over the client issues a TEARDOWN to end the session...

TEARDOWN rtsp://mediaserver.com/movie.test RTSP/1.0 CSeq: 7 Session: dfhyrio90llk

RTSP/1.0 200 OK Cseq: 7 Session: dfhyrio90llk Connection: close

Annex B (informative): SMIL authoring guidelines

B.1 General

This is an informative annex for SMIL presentation authors. Authors can expect that PSS clients can handle the SMIL module collection defined in clause 8.2, with the restrictions defined in this Annex. When creating SMIL documents the author is recommended to consider that terminals may have small displays and simple input devices. The media types and their encoding included in the presentation should be restricted to what is described in clause 7 of the present document. Considering that many mobile devices may have limited software and hardware capabilities, the number of media to be played simultaneous should be limited. For example, many devices will not be able to handle more than one video sequence at the time.

B.2 BasicLinking

The Linking Modules define elements and attributes for navigational hyperlinking, either through user interaction or through temporal events. The BasicLinking module defines the a and area elements for basic linking:

- a Similar to the "a" element in HTML it provides a link from a media object through the href attribute (which contains the URI of the link's destination). The "a" element includes a number of attributes for defining the behaviour of the presentation when the link is followed.
- area Whereas the a element only allows a link to be associated with a complete media object, the area element allows links to be associated with spatial and/or temporal portions of a media object.

The area element may be useful for enabling services that rely on interactivity where the display size is not big enough to allow the display of links alongside a media (e.g. QCIF video) window. Instead, the user could, for example, click on a watermark logo displayed in the video window to visit the company website.

Even if the area element may be useful some mobile terminals will not be able to handle area elements that include multiple selectable regions within an area element. One reason for this could be that the terminals do not have the appropriate user interface. Such area elements should therefore be avoided. Instead it is recommended that the "a" element be used. If the "area" element is used, the SMIL presentation should also include alternative links to navigate through the presentation; i.e. the author should not create presentations that rely on that the player can handle "area elements.

B.3 BasicLayout

The "fit" attribute defines how different media should be fitted into their respective display regions.

The rendering and layout of some objects on a small display might be difficult and all mobile devices may not support features such as scroll bars; in addition, the root-layout window may represent the full screen of the display. Therefore "fit=scroll" should not be used.

Due to hardware restrictions in mobile devices, operations such that scaling of a video sequence, or even images, may be very difficult to achieve. According to the SMIL 2.0 specification SMIL players may in these situations clip the content instead. To be sure of that the presentation is displayed as the author intended, content should be encoded in a size suitable for the terminals intended and it is recommended to use "fit=hidden".

B.4 EventTiming

The two attributes "endEvent" and "repeatEvent" in the EventTiming module may cause problems for a mobile SMIL player. The end of a media element triggers the "endEvent". In the same way the "repeatEvent" occurs when the second and subsequent iterations of a repeated element begin playback. Both these events rely on that the SMIL player receives information about that the media element has ended. One example could be when the end of a video sequence initiates the event. If the player has not received explicit information about the duration of the video sequence, e.g. by the "dur" attribute in SMIL or by some external source as the "a=range" field in SDP. The player will have to rely on the RTCP BYE message to decide when the video sequence ends. If the RTCP BYE message is lost, the player will have problems initiate the event. For these reasons is recommended that the "endEvent" and "repeatEvent" attributes are used with care, and if used the player should be provided with some additional information about the duration of the media element that triggers the event. This additional information could e.g. be the "dur" attribute in SMIL or the "a=range" field in SDP.

The "inBoundsEvent" and "outOfBoundsEvent" attributes assume that the terminal has a pointer device for moving the focus to within a window (i.e. clicking within a window). Not all terminals will support this functionality since they do not have the appropriate user interface. Hence care should be taken in using these particular event triggers.

B.5 MetaInformation

Authors are encouraged to make use of meta data whenever providing such information to the mobile terminal appears to be useful. However, they should keep in mind that some mobile terminals will parse but not process the meta data.

Furthermore, authors should keep in mind that excessive use of meta data will substantially increase the file size of the SMIL presentation that needs to be transferred to the mobile terminal. This may result in longer set-up times.

B.6 XML entities

Entities are a mechanism to insert XML fragments inside an XML document. Entities can be internal, essentially a macro expansion, or external. Use of XML entities in SMIL presentations is not recommended, as many current XML parsers do not fully support them.

Annex C (normative): MIME media types

C.1 MIME media type H263-2000

MIME media type name: video MIME subtype name: H263-2000

Required parameters: None

Optional parameters:

profile: H.263 profile number, in the range 0 through 8, specifying the supported H.263 annexes/subparts. level: Level of bitstream operation, in the range 0 through 99, specifying the level of computational complexity of the decoding process. When no profile and level parameters are specified, Baseline Profile (Profile 0) level 10 are the default values.

The profile and level specifications can be found in [23]. Note that the RTP payload format for H263-2000 is the same as for H263-1998 and is defined in [14], but additional annexes/subparts are specified along with the profiles and levels.

NOTE: The above text will be replaced with a reference to the RFC describing the H263-2000 MIME media type as soon as this becomes available.

C.2 MIME media type xhtml+xml

MIME media type name: application MIME subtype name: xhtml+xml

Required parameters: none

Optional parameters:

charset: This parameter has identical semantics to the charset parameter of the "application/xml" media type as specified in [16].

NOTE: The above text will be replaced with a reference to the RFC describing the xhtml+xml MIME media type as soon as this becomes available.

Annex D (normative): Support for non-ISO code streams in MP4 files

D.1 General

The purpose of this annex is to define the necessary structure for integration of the H.263 and AMR media specific information in an MP4 file. Clauses D.2 to D.4 give some background information about the Sample Description atom, VisualSampleEntry atom and the AudioSampleEntry atom in the MPEG-4 file format. Then, the definitions of the SampleEntry atoms for AMR and H.263 are given in clauses D.5 to D.8.

AMR data is stored in the stream according to clause 8 of [11].

D.2 Sample Description atom

In an MP4 file, Sample Description Atom gives detailed information about the coding type used, and any initialisation information needed for that coding. The Sample Description Atom can be found in the MP4 Atom Structure Hierarchy shown in figure D.1.

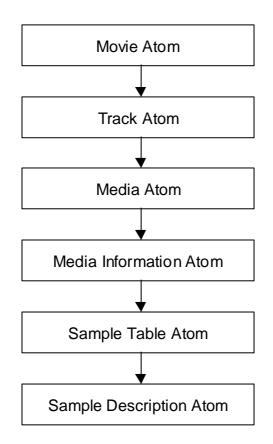


Figure D.1: MP4 Atom Structure Hierarchy

The Sample Description Atom can have one or more SampleDescriptionEntry fields. Valid Sample Description Entry atoms already defined for MP4 are AudioSampleEntry, VideoSampleEntry, HintSampleEntry and MPEGSampleEntry Atoms. The Sample DescriptionEntry Atoms for AMR and H.263 shall be AMRSampleEntry and H263SampleEntry, respectively.

The format of SampleDescriptionEntry and its fields are explained as follows:

SampleDescriptionEntry ::= VisualSampleEntry |

AudioSampleEntry |

HintSampleEntry |

MpegSampleEntry

H263SampleEntry |

AMRSampleEntry

Table D.1: SampleDescriptionEntry fields

Field	Туре	Details	Value
VisualSampleEntry		Entry type for visual samples defined in the MPEG-4 specification.	
AudioSampleEntry		Entry type for audio samples defined in the MPEG-4 specification.	
HintSampleEntry		Entry type for hint track samples defined in the MPEG-4 specification.	
MpegSampleEntry		Entry type for MPEG related stream samples defined in the MPEG-4 specification.	
H263SampleEntry		Entry type for H.263 visual samples defined in clause D.6 of the present document.	
AMRSampleEntry		Entry type for AMR speech samples defined in clause D.5 of the present document.	

From the above 5 atoms, only the VisualSampleEntry, AudioSampleEntry, H263SampleEntry and AMRSampleEntry atoms are taken into consideration, since MPEG specific streams and hint tracks are out of the scope of the present document.

D.3 VisualSampleEntry atom

The VisualSampleEntry Atom is defined as follows:

VisualSampleEntry ::= AtomHeader Reserved_6 Data-reference-index Reserved_16 Reserved_4 Reserved_4 Reserved_4 Reserved_4 Reserved_4 Reserved_2 Reserved_2 Reserved_2 Reserved_2

ESDAtom

Field	Туре	Details	Value
AtomHeader.Size	Unsigned		
	int(32)		
AtomHeader.Type	Unsigned		'mp4v'
	int(32)		
Reserved_6	Unsigned		0
	int(8)		
Data-reference-index	Unsigned	Index to a data reference that to use	
	int(16)	to retrieve the sample data. Data	
		references are stored in data	
		reference Atoms.	
Reserver_16	Const		0
	unsigned		
	int(32)		
Reserved_4	Const		0x014000f0
	unsigned		
	int(32)		
Reserved_4	Const		0x00480000
	unsigned		
	int(32)		
Reserved_4	Const		0x00480000
	unsigned		
	int(32)		
Reserved_4	Const		0
	unsigned		
	int(32)		
Reserved_2	Const		1
	unsigned		
	int(16)		
Reserved_32	Const		0
	unsigned int(8)		
Reserved_2	Const		24
	unsigned		
	int(16)		
Reserved_2	Const int(16)		-1
ESDAtom		Elementary stream descriptor for this	
		stream.	

Table D.2: VisualSampleEntry fields

The stream type specific information is in the ESDAtom structure, which will be explained later.

D.4 AudioSampleEntry atom

AudioSampleEntryAtom is defined as follows:

AudioSampleEntry ::= AtomHeader

Reserved_6 Data-reference-index Reserved_8 Reserved_2 Reserved_2 Reserved_4 TimeScale

Reserved_2

ESDAtom

Field	Туре	Details	Value
AtomHeader.Size	Unsigned int(32)		
AtomHeader.Type	Unsigned int(32)		'mp4a'
Reserved_6	Unsigned int(8)		0
Data-reference-index	Unsigned int(16)	Index to a data reference that to use to retrieve the sample data. Data references are stored in data reference Atoms.	
Reserved_8	Const unsigned int(32)		0
Reserved_2	Const unsigned int(16)		2
Reserved_2	Const unsigned int(16)		16
Reserved_4	Const unsigned int(32)		0
TimeScale	Unsigned int(16)	Copied from track	
Reserved_2	Const unsigned int(16)		0
ESDAtom		Elementary stream descriptor for this stream.	

Table D.3: AudioSampleEntry fields

The stream type specific information is in the ESDAtom structure, which will be explained later.

D.5 AMRSampleEntry atom

The atom type of the AMRSampleEntry Atom shall be 'samr'.

The AMRSampleEntry Atom is defined as follows:

AMRSampleEntry ::= AtomHeader

Reserved_6 Data-reference-index Reserved_8 Reserved_2 Reserved_2 Reserved_4 TimeScale Reserved_2 DecoderSpecificInfo

Field	Туре	Details	Value
AtomHeader.Size	Unsigned int(32)		
AtomHeader.Type	Unsigned int(32)		'samr'
Reserved_6	Unsigned int(8)		0
Data-reference-index	Unsigned int(16)	Index to a data reference that to use to retrieve the sample data. Data references are stored in data reference Atoms.	
Reserved_8	Const unsigned int(32)		0
Reserved_2	Const unsigned int(16)		2
Reserved_2	Const unsigned int(16)		16
Reserved_4	Const unsigned int(32)		0
TimeScale	Unsigned int(16)	Copied from media header atom of this media	
Reserved_2	Const unsigned int(16)		0
DecoderSpecificInfo		Information specific to the decoder.	

Table D.4: AMRSampleEntry fields

If one compares the AudioSampleEntry Atom - AMRSampleEntry Atom the main difference is in the replacement of the ESDAtom, which is specific to MPEG-4 systems, with an atom suitable for AMR. The DecoderSpecificInfo field structure for AMR is described in clause D.7.

D.6 H263SampleEntry atom

The atom type of the H263SampleEntry Atom shall be 's263'.

The AMRSampleEntry Atom is defined as follows:

H263SampleEntry ::= AtomHeader

Reserved_6 Data-reference-index Reserved_16 Reserved_4 Reserved_4 Reserved_4 Reserved_4 Reserved_2 Reserved_32 Reserved_2

Reserved_2

DecoderSpecificInfo

Table D.5:	H263SampleE	ntry fields
------------	-------------	-------------

Field	Туре	Details	Value
AtomHeader.Size	Unsigned		
<u> </u>	int(32)		
AtomHeader.Type	Unsigned int(32)		's263'
Reserved_6	Unsigned int(8)		0
Data-reference-index	Unsigned int(16)	Index to a data reference that to use to retrieve the sample data. Data references are stored in data reference Atoms.	
Reserver_16	Const unsigned int(32)		0
Reserved_4	Const unsigned int(32)		0x014000f0
Reserved_4	Const unsigned int(32)		0x00480000
Reserved_4	Const unsigned int(32)		0x00480000
Reserved_4	Const unsigned int(32)		0
Reserved_2	Const unsigned int(16)		1
Reserved_32	Const unsigned int(8)		0
Reserved_2	Const unsigned int(16)		24
Reserved_2	Const int(16)		-1
DecoderSpecificInfo		Information specific to the decoder.	

If one compares the VisualSampleEntry – H263SampleEntry Atom the main difference is in the replacement of the ESDAtom, which is specific to MPEG-4 systems, with an atom suitable for H.263. The DecoderSpecificInfo field structure for H.263 is described in clause D.8.

D.7 DecoderSpecificInfo field for AMRSampleEntry atom

The DecoderSpecificInfo fields for AMR shall be as defined in table D.6. The DecoderSpecificInfo for the AMRSampleEntry Atom shall always be included if the MP4 file contains AMR media.

Field	Туре	Details	Value
DecSpecificInfoTag	Bit(8)		0x05
SizeOfDecSpecificInfo	Unsigned int(32)		
DecSpecificInfo	AMRDecSpecStruc	Structure which holds the AMR	
		Specific information	

Table D.6: The DecoderSpecificInfo fields for AMRSampleEntry

DecSpecificInfoTag: identifies that this is a DecoderSpecificInfo Field. It must be set to 0x05.

SizeOfDecSpecificInfo: defines the size (in Bytes) of the DecSpecificInfo structure following.

DecSpecificInfo: the structure where the AMR stream specific information resides.

The AMRDecSpecStruc is defined as follows:

struct AMRDecSpecStruc{

Unsigned int (32)	vendor
Unsigned int (8)	decoder_version
Unsigned int (16)	mode_set
Unsigned int (8)	mode_change_period
Unsigned int (8)	frames_per_sample

}

The definitions of AMRDecSpecStruc members are as follows:

vendor: four character code of the manufacturer of the codec, e.g. 'VXYZ'.

decoder_version: version of the decoder which created the AMR stream being stored, the value is set to 0 if version has no importance.

mode_set: the active codec modes. A value of 0x1F means all modes are possibly present in the AMR stream. Each bit of the mode_set parameter corresponds to one mode. The bit index of the mode is calculated according to the 4 bit FT field of the AMR frame structure. The mapping of existing AMR modes to FT is given in table 1.a in [19]. The mode_set bit structure is as follows: (B15xxxxxB8B7xxxxxB0) where B0 (Least Significant Bit) corresponds to Mode 0, and B8 corresponds to Mode 8. As an example, if mode_set = 0000000110010101b, only AMR Modes 0, 2, 4, 7 and 8 are present in the AMR stream.

mode_change_period: defines a number N, which restricts the mode changes only at a multiple of N frames. If no restriction is applied, this value should be set to 0. If mode_change_period is not 0, the following restrictions apply to it according to the frames_per_sample field:

if (*mode_change_period* < *frames_per_sample*)

frames_per_sample = k x (mode_change_period)

else if (mode_change_period > frames_per_sample)

mode_change_period = k x (frames_per_sample)

where k : *integer* [2, ...]

If mode_change_period is equal to frames_per_sample, then AMR mode is the same for all frames inside one sample.

frames_per_sample: defines the number of frames to be considered as 'one sample' inside the MP4 file. This number should be greater than 0. A value of 1 means each frame is treated as one sample. A value of 10 means that 10 AMR frames (of duration 20 msec each) are put together and treated as one sample. It must be noted that, in this case, one sample duration is 20 (msec/frame) x 10 (frame) = 200 msec. For the last sample of the AMR stream, the number of frames can be smaller than frames_per_sample, if the number of remaining frames is smaller than frames_per_sample.

NOTE: The "hinter", for the creation of the hint tracks, can use the information given by the AMRDecSpecStruc members.

D.8 DecoderSpecificInfo field for H263SampleEntry atom

The DecoderSpecificInfo fields for H. 263 shall be as defined in table D.7. The DecoderSpecificInfo for the H263SampleEntry Atom shall always be included if the MP4 file contains H.263 media.

The DecoderSpecificInfo for H263 is composed of the following fields.

Field	Туре	Details	Value
DecSpecificInfoTag	Bit(8)		0x05
SizeOfDecSpecificInfo	Unsigned int(32)		
DecSpecificInfo	H263DecSpecStruc	Structure which holds the	
-		H.263 Specific information	

Table D.7: The DecoderSpecificInfo	o fields H263SampleEntry
------------------------------------	--------------------------

DecSpecificInfoTag: It identifies that this is a DecoderSpecificInfo field. It shall be set to 0x05.

SizeOfDecSpecificInfo: It defines the size (in Bytes) of the DecSpecificInfo structure following.

DecSpecificInfo: This is the structure where the H263 stream specific information resides.

H263DecSpecStruc is defined as follows:

struct H263DecSpecStruc{

Unsigned int (32)	vendor
Unsigned int (8)	decoder_version
Unsigned int (8)	H263_Level
Unsigned int (8)	H263_Profile
Unsigned int (16)	max_width
Unsigned int (16)	max_height

}

The definitions of H263DecSpecStruc members are as follows:

vendor: Four character code of the manufacturer of the codec, e.g. 'VXYZ'.

decoder_version: Version of the decoder which created the H263 stream being stored. This value is set to 0 if version has no importance.

H263_Level and H263_Profile: These two parameters define which H263 profile and level is used. These parameters are based on the MIME media type video/H263-2000. The profile and level specifications can be found in [23].

EXAMPLE 1: H.263 Baseline = {H263_Level = 10, H263_Profile = 0}

EXAMPLE 2: H.263 Profile 3 @ Level 10 = {H263_Level = 10, H263_Profile = 3}

max_width: The maximum width of encoded image.

max_height: The maximum height of encoded image.

- NOTE 1: max_width and max_height parameters together may be used to allocate the necessary memory in the playback device without need to analyse the H.263 stream.
- NOTE 2: The "hinter", for the creation of the hint tracks, can use the information given by the H263DecSpecStruc members.

Annex E (informative): Change history

	Change history						
Date	TSG #	TSG Doc.	CR	Rev	Subject/Comment	Old	New
03-2001	11	SP-010094			Version for Release 4		4.0.0

History

Document history			
V4.0.0	March 2001	Publication	