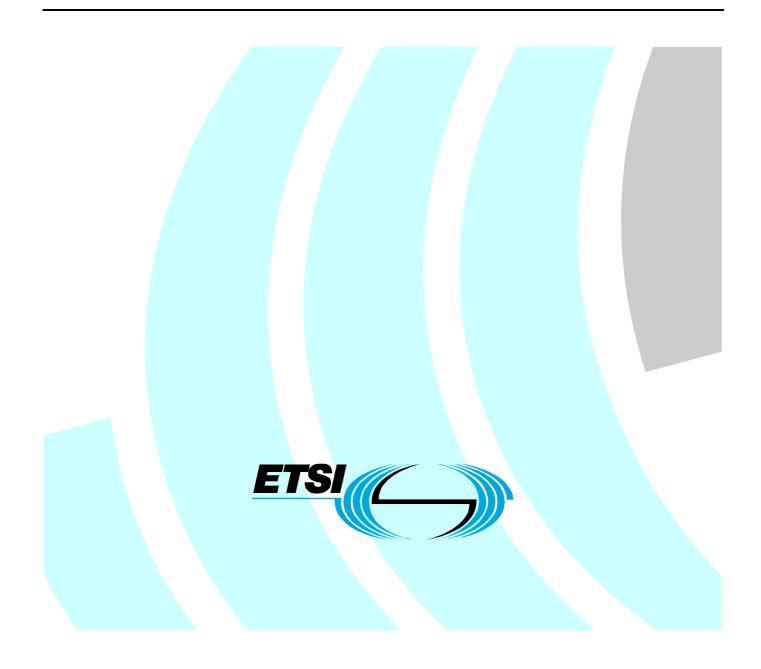
Final draft ETSI ES 202 912-7 V1.1.1 (2002-12)

ETSI Standard

Access and Terminals (AT); Short Message Service (SMS) for PSTN/ISDN; Test Suites for SMS User Based Solution; Part 7: Test Suite Structure and Test Purposes (TSS&TP) user side for functional tests using Protocol 1



Reference

2

DES/AT-030014-07

Keywords SMS, ISDN, PSTN, TSS&TP

ETSI

650 Route des Lucioles F-06921 Sophia Antipolis Cedex - FRANCE

Tel.: +33 4 92 94 42 00 Fax: +33 4 93 65 47 16

Siret N° 348 623 562 00017 - NAF 742 C Association à but non lucratif enregistrée à la Sous-Préfecture de Grasse (06) N° 7803/88

Important notice

Individual copies of the present document can be downloaded from: http://www.etsi.org

The present document may be made available in more than one electronic version or in print. In any case of existing or perceived difference in contents between such versions, the reference version is the Portable Document Format (PDF). In case of dispute, the reference shall be the printing on ETSI printers of the PDF version kept on a specific network drive within ETSI Secretariat.

Users of the present document should be aware that the document may be subject to revision or change of status. Information on the current status of this and other ETSI documents is available at http://portal.etsi.org/tb/status/status.asp

> If you find errors in the present document, send your comment to: editor@etsi.org

Copyright Notification

No part may be reproduced except as authorized by written permission. The copyright and the foregoing restriction extend to reproduction in all media.

> © European Telecommunications Standards Institute 2002. All rights reserved.

DECTTM, **PLUGTESTS**TM and **UMTS**TM are Trade Marks of ETSI registered for the benefit of its Members. **TIPHON**TM and the **TIPHON logo** are Trade Marks currently being registered by ETSI for the benefit of its Members. **3GPP**TM is a Trade Mark of ETSI registered for the benefit of its Members and of the 3GPP Organizational Partners.

Contents

| Intelle | ectual Property Rights | 5 |
|------------|---|----|
| Forev | vord | 5 |
| 1 | Scope | 6 |
| 2 | References | 6 |
| 3 | Definitions and abbreviations | |
| 3.1 3.2 | Definitions | |
| 4 | Configuration assumed for the test specification | |
| | | |
| 5 | Test purposes development | |
| 5.1 | Introduction | |
| 5.2 5.3 | Source of test purpose specifications | |
| | Restrictions and requirements not being tested | |
| 5.4 | Grouping of test purposes | |
| 5.5 | Test purpose naming convention | |
| 5.6 | | |
| 5.7 | Method used for test purpose description | 12 |
| 6 | Test purposes presentation and environment specification | |
| 6.1 | Introduction | |
| 6.2 | Test Suite Structure (TSS) | |
| 6.3 | Abstract Service Primitives | |
| 6.4 | Use of UBS1 TL messages (PDUs) | |
| 6.4.1 | UBS1 TL messages | |
| 6.4.2 | UBS1 Transfer Layer message parameters and their default values | |
| 6.4.3 | How to interpret messages, parameters and their field values | |
| 6.4.4 | Unexpected or unused TL messages | |
| 6.5 | Behaviour notation | |
| 6.6 | Parametrization and selection | |
| 6.7 | Treatment of the "Memory Full" state in the submission phase | |
| 6.8 | Preambles | |
| 6.8.1 | PRE_INIT | |
| 6.8.2 | PRE_CLEAR_MEM | |
| 6.8.3 | PRE_MEM_FULL | |
| 6.8.4 | PRE_OUTGOING | |
| 6.8.5 | PRE_DELIVER | |
| 6.8.6 | PRE_INC_DMI | |
| 6.8.7 | PRE BUSY | |
| 6.9 | Postambles | |
| 6.9.1 | General | |
| 6.9.2 | POST_TESTER_RELEASE_VB | |
| 7 | Test purpose descriptions | |
| 7.1 | Test purposes for Outgoing SMS call | |
| 7.1.1 | Test purposes for SME subaddressing and Deliver Mode Identifier | |
| 7.1.2 | Test purposes for SMS-SUBMIT message format and contents | |
| 7.1.3 | Test purposes for SM text coding | |
| 7.1.4 | Test purposes for SMS-SUBMIT-REPORT | |
| 7.2 | Test purposes for Incoming SMS call | |
| 7.2.1 | Test purposes for SME subaddressing and Deliver Mode Identifier | |
| 7.2.2 | Test purposes for SMS-STATUS-REPORT reception | 44 |
| 7.2.3 | Test purposes for SM text decoding | |
| 7.2.4 | Test purposes for more than one SM in one call | 45 |
| 7.2.5 | Test purposes for SM Replace | 46 |
| 7.2.6 | Test purposes for SMS-DELIVER-REPORT | 46 |

| Annex A (informative): | Bibliography48 |
|------------------------|----------------|
| History | |

Intellectual Property Rights

IPRs essential or potentially essential to the present document may have been declared to ETSI. The information pertaining to these essential IPRs, if any, is publicly available for **ETSI members and non-members**, and can be found in ETSI SR 000 314: "Intellectual Property Rights (IPRs); Essential, or potentially Essential, IPRs notified to ETSI in respect of ETSI standards", which is available from the ETSI Secretariat. Latest updates are available on the ETSI Web server (http://webapp.etsi.org/IPR/home.asp).

5

All published ETSI deliverables shall include information which directs the reader to the above source of information.

Foreword

This ETSI Standard (ES) has been produced by ETSI Technical Committee Access and Terminals (AT), and is now submitted for the ETSI standards Membership Approval Procedure.

The present document is part 7 of a multi-part deliverable. Full details of the entire series can be found in part 1 [9].

1 Scope

The present document provides test suite structure and test purposes for Functional tests for a Terminal Equipment implementing the Short Message Service (SMS) for PSTN/ISDN, UBS Protocol 1 according to ES 201 912 [1].

Basic ISDN or PSTN call procedures apply in order to establish a circuit-switched band connection between such Terminal Equipment and an SM-SC. Tests for these procedures are outside the scope of the present document, although some parameters related to these procedures are used (e.g. SME subaddressing). UBS1 terminals send and receive Data Link messages in the voice-band connection using the FSK signalling as defined in EN 300 659-2 [5] and ES 200 778-2 [8]. Tests for the FSK signalling are outside the scope of the present document. Tests for Data Link Layer have been treated in ES 202 912-2 [10].

Terminal Equipment implementing the Short Message Service (SMS) for PSTN/ISDN according to UBS Protocol 1 are required to implement the Transfer Layer according to ES 201 912 [1]. The Remote Single Layer Embedded Test Method (see ISO/IEC 9646-2 [13]) is used for the UBS Protocol 1 Transfer layer.

Figure 1 gives an overview of the reference architecture used for the UBS Protocol 1 operation. Figure 2 shows the configuration used for testing.

ISO/IEC 9646-1 [12] and ISO/IEC 9646-2 [13] are used as the basis for the test specification methodology.

2 References

The following documents contain provisions which, through reference in this text, constitute provisions of the present document.

- References are either specific (identified by date of publication and/or edition number or version number) or non-specific.
- For a specific reference, subsequent revisions do not apply.
- For a non-specific reference, the latest version applies.
- [1] ETSI ES 201 912 (V1.1.1): "Access and Terminals (AT); Short Message Service (SMS) for PSTN/ISDN; Short Message Communication between a fixed network Short Message Terminal Equipment and a Short Message Service Centre".
- [2] ETSI TS 100 900 (V7.2.0): "Digital cellular telecommunications system (Phase 2+) (GSM); Alphabets and language-specific information (GSM 03.38 version 7.2.0)".
- [3] ETSI TS 100 901 (V7.4.0): "Digital cellular telecommunications system (Phase 2+) (GSM); Technical realization of the Short Message Service (SMS) (GSM 03.40 version 7.4.0)".
- [4] ETSI EN 300 659-1 (V1.3.1): "Access and Terminals (AT); Analogue access to the Public Switched Telephone Network (PSTN); Subscriber line protocol over the local loop for display (and related) services; Part 1: On-hook data transmission".
- [5] ETSI EN 300 659-2 (V1.3.1): "Access and Terminals (AT); Analogue access to the Public Switched Telephone Network (PSTN); Subscriber line protocol over the local loop for display (and related) services; Part 2: Off-hook data transmission".
- [6] ETSI EN 300 659-3 (V1.3.1): "Access and Terminals (AT); Analogue access to the Public Switched Telephone Network (PSTN); Subscriber line protocol over the local loop for display (and related) services; Part 3: Data link message and parameter codings".
- [7] ETSI ES 200 778-1 (V1.2.2): "Access and Terminals (AT); Analogue access to the Public Switched Telephone Network (PSTN); Protocol over the local loop for display and related services; Terminal equipment requirements; Part 1: On-hook data transmission".

| [8] | ETSI ES 200 778-2 (V1.2.2): "Access and Terminals (AT); Analogue access to the Public Switched Telephone Network (PSTN); Protocol over the local loop for display and related services; Terminal equipment requirements; Part 2: Off-hook data transmission". |
|------|--|
| [9] | ETSI ES 202 912-1 (V1.1.1): "Access and Terminals (AT); Short Message Service (SMS) for PSTN/ISDN; Test Suites for SMS User Based Solution; Part 1: Protocol Implementation Conformance Statement (PICS) proforma specification user side for Data Link Layer Protocol 1". |
| [10] | ETSI ETSI ES 202 912-2 (V1.1.1): "Access and Terminals (AT); Short Message Service (SMS) for PSTN/ISDN; Test Suites for SMS User Based Solution; Part 2: Test Suite Structure and Test Purposes (TSS&TP) user side for Data Link Layer (DLL) Protocol 1". |
| [11] | ETSI ETSI ES 202 912-3 (2002-5): "Access and Terminals (AT); Short Message Service (SMS) for PSTN/ISDN; Test Suites for SMS User Based Solution; Part 3: Abstract Test Suite (ATS) user side for Data Link Layer (DLL) Protocol 1". |
| [12] | ISO/IEC 9646-1: "Information technology - Open Systems Interconnection - Conformance testing methodology and framework - Part 1: General concepts". |
| [13] | ISO/IEC 9646-2: "Information technology - Open systems interconnection - Conformance testing methodology and framework - Part 2: Abstract test suite specification". |

7

3 Definitions and abbreviations

3.1 Definitions

For the purposes of the present document, the following terms and definitions apply:

incoming VB-connection: VB-connection initiated by an SM-SC

Lower Test System (LTS): part of the Test System performing basic signalling procedures to establish a VBconnection and to transmit and receive FSK frames

originator (of an SM): SM-TE sending an SM to another SM-TE

outgoing VB-connection: VB-connection initiated by an SM-TE

peer (entities): SM-TE and SM-SC, for which a voice-band connection exists or is pending, are considered as peers

SMS call: an outgoing call established by the SM-TE to the SM-SC in order to submit an SM or an incoming call established by the SM-SC to the SM-TE in order to deliver an SM (in this case the CLI used to establish the call contains the address of the SM-SC stored in the SM-TE)

VB-connection: Voice-Band connection between two peers

- NOTE 1: A Voice-band connection is considered to be completed or established, when the basic call control procedures, performed according to the type of network access the SM-TE is connected to (i.e. PSTN or BRA ISDN or PRA ISDN), are completed and the voice-band connection is ready for FSK frame transfer.
- NOTE 2: In order to establish an incoming VB-connection, the CLI information has to be previously provided to the terminal equipment. The way of providing CLI (e.g. by DTMF or FSK signalling and using a data transmission associated with ringing or not, etc..., in the case of PSTN) is out of the scope of the present document.

VB-Initiator: entity (SM-TE or SM-SC) initiating a voice-band connection to the peer entity

VB-Responder: entity (SM-TE or SM-SC) having received a voice-band connection attempt from the peer entity

3.2 Abbreviations

For the purposes of the present document, the following abbreviations apply:

| ASP | Abstract Service Primitive |
|--------|--|
| ATS | Abstract Test Suite |
| CLI | Calling Line Identification (information) |
| CLIP | Calling Line Identification Presentation (supplementary service) |
| DLL | Data Link Layer |
| DTMF | Dual Tone Multi-Frequency |
| FSK | Frequency Shift Keying |
| IA5 | International Alphabet No. 5 |
| ISDN | Integrated Services Digital Network |
| ISO | International Standard Organization |
| IUT | Implementation Under Test |
| LT | Lower Tester |
| PDU | Protocol Data Unit |
| PICS | Protocol Implementation Conformance Statement |
| PIXIT | Protocol Implementation eXtra Information for Testing |
| PSTN | Public Switched Telephone Network |
| SM | Short Message(s) |
| SME | Short Message Entity |
| SMS | Short Message Service |
| SM-SC | Short Message Service Centre |
| SM-TE | Short Message Terminal Equipment |
| SUT | System Under Test |
| TL | Transfer Layer |
| TP | Test Purpose |
| TP-FCS | Transfer Protocol - Failure Cause |
| TSS | Test Suite Structure |
| TSS&TP | Test Suite Structure and Test Purposes |
| TTCN | Tree and Tabular Combined Notation |
| UBS | User Based Solution |
| UT | Upper Tester |
| VB | Voice-band |
| | |

4 Configuration assumed for the test specification

Figure 2, clause 4, ES 201 912 [1] shows the general principle of short message transfer, which consist in a SM submission phase and a SM delivery phase, which is repeated schematically in figure 1.

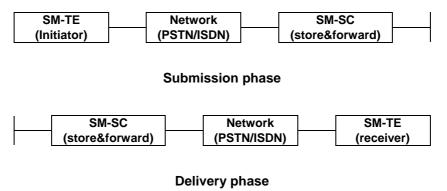


Figure 1: Short Message transfer - General Principle

In the tests specified in the present document, the SM-TE will be tested as an SM originator as well as a SM receiver. No different test configurations are defined for the two different roles the SM-TE take in the two phases. The test configuration shown in figure 2 therefore reflects each of the two phases of figure 1, with some necessary additions.

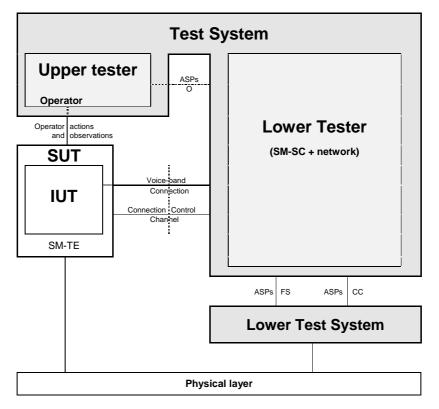


Figure 2: UBS1 test configuration

Explanations:

- 1) The SUT is an SM-TE.
- 2) The Test Method used here is the "Remote Single Layer Embedded" Test Method (see ISO/IEC 9646-1 [12]).
- 3) The IUT is the Transfer Layer implementation of the SM-TE.
- 4) The test system represents the network to which the SUT is attached, and the SM-SC. Correspondingly the SM-TE is physically connected to the test system as if it were connected to a real network.
- 5) The test system carries an Upper Tester and a Lower Tester. The Upper Tester is realized by an operator, controlling and observing the SUT. The test coordination between Lower Tester and the Upper Tester is performed via ASPs at PCO O.
- 6) Conceptually SUT and Lower Tester are connected by two channels:
 - a) the voice-band channel, and
 - b) the signalling control channel.

In most cases the voice-band channel carries a voice-band connection between the SM-TE and the SM-SC (simulated by the tester). In some cases however, where the SUT is brought into a busy state, before the tester initiates an incoming SMS call, one or more voice-band channels are established using ordinary phone calls.

9

- 7) Virtually the Lower Tester communicates with the SUT via two PCOs:
 - a) **FS**

At this PCO the Lower Tester sends and receives FSK frames conceptually exchanged between SM-TE and SM-SC (which are transported over the voice-band channel). The Lower Tester has also to implement DLL messages, timers and procedures, according to the DLL protocol. Appropriate ASPs are applied to use the DLL services for the transfer of TL messages. The DLL procedures required in each test are not explicitly mentioned in the test formulation.

b) CC

At this PCO the Lower Tester takes the actions of initiating and supervising connection control. The actions are realized by appropriate ASPs (see clause 6.3), while the actual transfer of signalling messages over the CC channel is not subject of this test specification.

Ringing signals are conceptually associated to the CC channel in this testing scheme. This is done to keep the FS PCO free from any signals except for FSK frames conceptually exchanged between SM-TE and SM-SC.

The same principle applies to the transfer of CLI: in the case where CLI has to be transported via FSK signalling, it is done via PCO CC. It is a matter for the test system to distinguish between these different ways of using FSK signalling.

5 Test purposes development

5.1 Introduction

A TP is defined for one or several conformance requirements to be tested. It is expected, that each TP will result in a test case keeping the same name, specified in an ATS based on the present document.

5.2 Source of test purpose specifications

The test purposes are based on the requirements made in ES 201 912 [1] for UBS1. As far as message structures and formats are concerned, the definitions made in TS 100 901 [3] apply.

NOTE: The conformance requirements of ES 201 912 [1], "static" and "dynamic", are collected in ES 202 912-1 [9] (UBS1 PICS), but the PICS tables items are not referred to in the present document.

5.3 Restrictions and requirements not being tested

ES 201 912 [1] contains requirements for SM-TEs by direct specification and by reference to other standards. In particular, ES 201 912 [1] refers to the standards dealing with FSK signalling: EN 300 659-1 [4], EN 300 659-2 [5], EN 300 659-3 [6], ES 200 778-1 [7] and ES 200 778-2 [8].

It is not the intention of the present document to test Physical Layer aspects of FSK signalling or DLL aspects. Appropriate ASPs are applied to use the DLL services for the transfer of TL messages. For tests of the DLL aspects, see ES 202 912-2 [10] and ES 202 912-3 [11].

According to ES 201 912 [1] SM-TEs are attached to PSTN or ISDN networks and perform basic call control procedures according to the type of the network access to establish a voice-band connection between the SM-TE and the SM-SC.

It is not within the scope of the present document to test any signalling associated with basic call control procedures. It is a matter of the test system implementing these tests to install and perform the appropriate procedures.

The initiation and supervision of these procedures is realized in the present document by specific ASPs (see clause 6.3).

According to ES 201 912 [1] the network, i.e. the tester implementing the tests specified here, has to provide the CLI of the SM-SC to the called SM-TE. When the network is a PSTN, CLI can be provided by DTMF signalling or by FSK signalling. It is also a matter of the test system to implement and use the method appropriate for the SM-TE and the network access type.

11

Only requirements that can be verified by inspection of the UBS Protocol 1 Transfer Layer messages transferred over the voice-band channel are related to test purposes, in coordination with the ASPs necessary for terminal control via an operator and ASPs controlling voice-band connections and CLI provision.

The TL message and parameter specifications in TS 100 901 [3] allow a wide variety of possibilities to provide messages with values, which are not directly related to any TPs specified in the present document. The following restrictions particularly apply for this:

- the SMS-COMMAND message is not used;
- only unformatted text is transferred in the SMS-SUBMIT, SMS-DELIVER and SMS-STATUS-REPORT messages, using the GSM default 7-bit character encoding;
- no user data are transferred in the SMS-SUBMIT-REPORT message.

5.4 Grouping of test purposes

ES 201 912 [1] specifies requirements for the SM-TE functional behaviour and for the mapping of TL messages to/from DLL messages. TS 100 901 [3] specifies format and contents of the TL messages and the TL procedures. The tests are grouped in two main categories:

- 1) Outgoing SMS call related tests, and
- 2) Incoming SMS call related tests.

Detailed information on the test groups and subgroups can be found in clause 6.2.

5.5 Test purpose naming convention

The present document is created together with other similar TSS&TP documents, dealing also with UBS Protocol 2 (UBS2) instead of UBS Protocol 1 (UBS1) and DLL instead of Functional tests (see ES 201 912 [1]).

Therefore the Test purpose naming convention refers also to protocol and layer.

TP names are composed as follows:

Identifier := <Protocol>_<Layer>_<group structure>_<nn>

Where:

<Protocol> = **UBS1**, <Layer> = **FT** and <nn> is a 2-digit sequential number, starting from **01** for each subgroup. <group structure> is composed of sub-identifiers according to the subgroup structure of the group.

EXAMPLE:

UBS1_FT_OUT_SUBMIT

In this case **OUT** refers to group "Outgoing call" and SUBMIT refers to subgroup "Submit message format and contents".

For details on groups and subgroups see table 1 in clause 6.2.

5.6 Method used for developing test purposes

Test purposes have only been performed according to the following actions:

- 1) Identify all clauses of ES 201 912 [1] containing behaviour requirements and identify these requirements.
- 2) Determine the requirements not to be tested and identify them (see clause 5.3).
- 3) Define the test purposes structure (see clause 6.2).
- 4) Regarding that the structure is based on the functional requirements defined in ES 201 912 [1] (clause 5 and annex A) and is based on the message formats and procedures defined in TS 100 901 [3], define TPs for all essential functions and procedures and verify the given message formats.
- 5) The MSCs in annex A of ES 201 912 [1] are taken into account.
- 6) The method chosen for the presentation of the test purposes is described in clause 5.7. The method should enable an easy and systematic transition from the test purposes to a TTCN ATS.

5.7 Method used for test purpose description

A TP is described using a table as shown in the following example. The item names appearing in the left column of the example table are present in each TP table.

The right column of the example table contains *descriptive text* and example entries. The descriptive text is in italics, while example entries are in **bold text**.

The rows "**Purpose**", "**Requirem. Ref.**" and "**Selection Expr.**" contain normative contents, the rows "**Preamble**", "**Test description**", "**Pass criteria**" and "**Postamble**" contain just informative contents (the same information, expressed in the TTCN formalism, appear as normative in the .GR file related to the ATS document corresponding to this TSS&TP document).

| | Test Purpose identifier like UBS1_FT_OUT_SUBMIT_01 | |
|-------------------|---|--|
| Purpose: | <textual achieved="" be="" description="" of="" purpose="" the="" to=""></textual> | |
| Requirem. ref.: | | |
| Selection Expr.: | | |
| Preamble: | Name of a preamble leading to a condition or state, where the test purpose can be verified. | |
| Test description: | | |
| Pass criteria: | Special indication of an event (or several events), an "ignore"-behaviour or specific received parameter value(s), being essential for the verification of the test purpose. This can be a copy of one or more lines of the "Test description", or can be a textual explanation. | |
| Postamble: | None or name of a postamble leading to the IDLE condition of the IUT (no VB connection exists). | |

6 Test purposes presentation and environment specification

6.1 Introduction

After the definition of the **Test Suite Structure**, a suitable environment has to be created in order to formulate the test purpose descriptions properly (i.e. referring to elements of this environment). Apart from this, the environment is specified to support a **systematic transition** from the test purposes to the TTCN ATS. This is e.g. taken into account in the naming conventions and "atomic phrases" used in the descriptions. Test parameters and other objects like Selection Expressions have been collected during the test purposes development to provide this test specification with the necessary parametrization and selection information. It is assumed that these objects will also appear in a TTCN ATS based on this test specification, with a few modifications resulting from the notation change (the Test Parameters e.g. being transformed into **Test Suite Parameters**).

13

6.2 Test Suite Structure (TSS)

Table 1 shows the structure of the UBS1 Functional tests Test Suite, as well as the TP group identifiers and the number of test purposes produced, per subgroup and in total:

| Group | Subgroup | Group Identifier | Count |
|---------------------|---|------------------------|-------|
| | SME subaddressing and Deliver Mode Identifier | UBS1_FT_OUT_SUBADDRDMI | 3 |
| Outgoing SMS call | Submit message format and contents | UBS1_FT_OUT_SUBMIT | 3 |
| Outgoing Sivis call | SM text coding | UBS1_FT_OUT_TEXTCOD | 1 |
| | Submit Report | UBS1_FT_OUT_SUBREP | 2 |
| | SME subaddressing and Deliver Mode Identifier | UBS1_FT_INC_SUBADDRDMI | 10 |
| | Status report reception | UBS1_FT_INC_STATUSREP | 1 |
| Incoming SMS call | SM text decoding | UBS1_FT_INC_TEXTDEC | 2 |
| Incoming Sivis can | More SMs in one call | UBS1_FT_INC_MORESMS | 1 |
| | SM Replace | UBS1_FT_INC_SMREPLACE | 1 |
| | Deliver report | UBS1_FT_INC_DELIVERREP | 2 |
| Total: | | | 26 |

Table 1: Test suite structure for Functional tests for UBS1

6.3 Abstract Service Primitives

Three classes of ASPs are defined, according to the PCOs at which they operate (see figure 2).

| РСО | ASP class |
|-----|---|
| 0: | ASPs related to the operator (Upper Tester), |
| FS: | ASPs related to transmission and reception of TL messages via DLL messages, and |
| CC: | ASPs related to connection control. |

Table 2 describes the general functions of the ASPs operating at the 3 PCOs. Detailed descriptions of the ASPs together with their parameters follow.

14

| PCO | ASP Name | Direction | Description |
|-----|-------------------------|-----------|--|
| 0 | OUTGOING_CALL_req | LT->UT | Make the SM-TE initiate a VB connection to the SM-SC in order to send an SM. |
| | BUSY_req | LT->UT | Make the SM-TE establish one or more phone calls in order to set the SM-TE in the "Busy" condition. (see note 1) |
| | SUBM_RESULT_VERIF_req | LT->UT | Request the user to verify if the SM-TE indicates the acceptance or rejection of the submitted SM, i.e. that the SMS-SUBMIT-REPORT message has been received without or with a failure cause. |
| | SUBM_RESULT_VERIF_conf | UT->LT | Indication by the user that the SM-TE has indicated the acceptance or rejection of the submitted SM at the SM-SC. |
| | DISPL_INF_VERIF_req | LT->UT | Request the user to verify that the indicated text is received in the latest received SM and is displayed in the indicated form. Request the user also to check if the latest SM has replaced a previously received SM (optional). |
| | DISPL_INF_VERIF_conf | UT->LT | Indication by the user whether the expected text has been received and displayed by the SM-TE. |
| | STAT_REP_INF_VERIF_req | LT->UT | Request the user to verify whether the information contained in the received SMS-STATUS-REPORT message and concerning the outcome at the recipient of an SM previously sent is made available to the user. |
| | STAT_REP_INF_VERIF_conf | UT->LT | Indication by the user that the information contained in the received SMS-STATUS-REPORT message and concerning the outcome at the recipient of an SM previously sent is made available to the user. |
| 0 | SM_Reception_req | LT->UT | Request the user to check for the next incoming SM whether has been received by the SM-TE (see note 1). |
| | SM_Reception_conf | UT->LT | Indication by the user that the latest incoming SM has been received by the SM-TE (see note 1). |
| | SM_Reception2_req | LT->UT | Request the user to check if two incoming SMs within the same SMS call have been received by the SM-TE. |
| | SM_Reception2_conf | UT->LT | Indication by the user that the two latest incoming SMs within the same SMS call have been received by the SM-TE. |
| | EMPTY_MEM_req | LT->UT | Request the user to delete the SMs stored in the SM-TE to make the SM-TE memory again available. |
| | EMPTY_MEM_ind | UT->LT | Indicates that the SM-TE does not contain anymore stored SMs (and can now accept incoming SMs). |
| СС | INC_CALL_req | LT->LTS | Make the Lower Test System initiate the basic call control procedures for an incoming SMS call, to establish a VB connection from the SM-SC to the SM-TE. |
| | INC_CALL_conf | LTS->LT | The Lower Test System confirms that the requested basic call control procedures for an incoming SMS call have been successfully completed and the VB connection to the SM-TE is established, or that the connection attempt was not successful. |
| | OUTG_CALL_ind | LTS->LT | Indication that the SM-TE has initiated the basic call control procedures for an outgoing call (i.e. the LTS has received a call from the SM-TE). (see note 2) |
| | OUTG_CALL_resp | LT->LTS | Response to the Lower Test System that the basic call control procedures for the outgoing call initiated by the SM-TE have to be completed or rejected. |
| | CALL_RELEASE_ind | LTS->LT | Indication from the Lower Test System that all existing VB connections have been released by the SM-TE. |
| | CALL_RELEASE_req | LT->LTS | Request the Lower Test System to release all VB connection(s) to the SM-TE. |

Table 2: List of ASPs

| PCO | ASP Name | Direction | Description |
|------|--|--------------|--|
| FS | TRANSFER_DATA_req | LT->LTS | Request the Lower Test System to transfer an SMS-DELIVER TL message or an SMS-STATUS-REPORT TL message, via the DLL_SMS_DATA message, to the IUT on the established VB connection. |
| | TRANSFER_ACK_req | LT->LTS | Request the Lower Test System to transfer an SMS- SUBMIT-REPORT TL message (indicating that the SM submission was successful), via the DLL_SMS_ACK message, to the IUT on the established VB connection. |
| | TRANSFER_NACK_req | LT->LTS | Request the Lower Test System to transfer an SMS- SUBMIT-REPORT TL message (indicating that the SM submission was unsuccessful), via the DLL_SMS_NACK message, to the IUT on the established VB connection. |
| | TRANSFER_SUBMIT_ind | LTS->LT | Indication that an SMS-SUBMIT TL message has been received from the SM-TE on the established VB connection (in a DLL_SMS_DATA message). |
| | TRANSFER_DELIV_REP_ind | LTS->LT | Indication that an SMS-DELIVER-REPORT TL message has been received from the SM-TE on the established VB connection (in a DLL_SMS_ACK or in a DLL_SMS_NACK message). |
| NOTE | | | nessage and the terminal implementation the received SM nange the terminal settings or state, or to make the terminal |
| NOTE | 2: For an ISDN access more than on state "Busy", where no incoming S | MS call is p | hal phone call) may be necessary to bring the SM-TE in the possible. This ASP is only applicable when the SM-TE is able to the network (see table 3, ES 201 912 [1]). |
| NOTE | | SMS calls | and to incoming non-SMS calls, the latter ones established by |

Tables 3 to 27 contain the descriptions of the ASPs used in the present document, including the ASP parameters (if any) and the kinds of values these may assume. No ASP parameter is optional.

Default values are indicated for most of the ASP parameters.

The meaning of "Default value" is:

• If the ASP is applied in a TP behaviour description and no value is indicated explicitly for an ASP parameter, then the application of the default value is assumed. Whenever a value is explicitly indicated for an ASP parameter, this value replaces the default value (at this instance of ASP application).

| ASP Name: | OUTGOING_CALL_req | |
|----------------------------|---|--|
| PCO: | 0 | |
| Direction: Description: | and DLL connection establishment and message parameters presence and con | on to the SM-SC in order to send an SM. After successful VB SMS-SUBMIT message is expected from the SM-TE, with ntents as specified by the ASP parameters. Optional message by this ASP, may be present or may be omitted. |
| Parameter | Default value | Description |
| | | |
| STATUSREPRE | Q 2 | Status Report request indication: 0: "Status report not requested" (the SM to be submitted shall not contain a status report request) 1: "Status report via SMS requested" (the SM to be submitted shall contain a status report request) 2: the SM to be submitted may contain or not a status report request |
| ТХТ | 0 | SM text to be transferred: 0: the SM to be submitted contains any unformatted |
| | | text. 1: the SM to be submitted contains the following text: "the quick brown fox jumps over the lazy dog". 2: the SM to be submitted contains the EURO symbol, i.e. a single character in the extended character set. (sse note 1) |
| SME_SEL | TRUE | Destination SME selection: TRUE : The destination SME subaddress digit (given by ASP parameter SMEID2) has to be appended to the destination SM-TE address digits in the TL parameter "Destination Address", i.e. the user has to enter this digit in some way. FALSE : No destination SME subaddress digit shall be appended to the destination SM-TE address digits in the TL parameter "Destination Address", i.e. the user shall not enter this digit. Parameter SMEID2 has no meaning in this case. |
| SMEID1 | TSPX_SUT_SUBADDR | Subaddress digit of the calling SME. This digit has to be appended to the address digits of the SM-SC to be called (see ASP parameter SCADDR). (see note 3) |
| SMEID2 | TSPX_REMOTE_SME_SUBADDR | Subaddress digit of the called SME. |
| VALPERIOD | FALSE | TRUE: The "Validity-Period" parameter shall be present in the SMS-SUBMIT message (any syntactically correct value allowed). FALSE: The "Validity-Period" parameter is not required to be present in the SMS-SUBMIT message (but still may be present). |
| SCADDR | TSPX_SC_ADDR | Address of the SM-SC to be called. (see note 2) |
| shall b NOTE 2: The "(| be present and the 7-bit GSM default en Called Party Number" digits dialled for th | ys consist of unformatted plain text only. No user data header coding of the text shall be used. e outgoing call are composed of SCADDR, SMEID1 and DMI |
| (equa | l to "0"), in this order. | |

Table 3: OUTGOING_CALL_req ASP and its parameters

Table 4: BUSY_req ASP and its parameters

| ASP Name: | BUSY | req | |
|--|------------------|--|--|
| PCO: | 0 | _:••1 | |
| Direction: | LT->L | JT | |
| Description: | Make | the SM-TE establish one or more phone ca | alls in order to set the SM-TE in the "Busy" condition. |
| Paramete | ər | Default value | Description |
| where no inco evaluate off-h | ming S ook CL | SMS call can be accepted. This ASP is only I provided by the network (see table 3, ES | y be necessary to bring the SM-TE in the "Busy" state, applicable when the SM-TE is able to receive and 201 912 [1] and Test Parameter |
| TSPC_REC_CLI_BUSY). The operator shall perform all necessary actions to initiate one or more phone calls from the SM-TE such that the SM- TE enters the "Busy" state. The tester shall be able to complete the phone calls by using appropriate signalling at its PCO CC. However it is not required that speech is actually transferred through signalled VB connection(s). | | | |

Table 5: SUBM_RESULT_VERIF_req ASP and its parameters

......

| Direction: Description: | | | |
|----------------------------|----|---------------|--|
| Paramete | ər | Default value | Description |
| SUBM_RES | | TRUE | Expected submission result indication: TRUE : "positive acknowledgement" The display or some other terminal indicator indicates that the submitted SM was accepted by the SM-SC. FALSE : "negative acknowledgement" The display or some other terminal indicator indicates that the submitted SM was rejected by the SM-SC by giving a failure cause in the SMS-SUBMIT-REPORT message. |

I his ASP is only applicable if the SM-TE supports the indication of a positive and/or negative submission result to the user, i.e. at least one of Test Parameters TSPC_INFORM_USER_POS and TSPC_INFORM_USER_NEG must have been assigned the value TRUE.

Table 6: SUBM_RESULT_VERIF_conf ASP and its parameters

| ASP Name: | SUBM_RESULT_VERIF_conf | | |
|--------------|------------------------|---|---|
| PCO: | 0 | | |
| Direction: | UT-> | LT | |
| Description: | Indica | ation by the user if the SM-TE has indi | cated the acceptance or rejection of the submitted SM. |
| Paramete | er | Default value | Description |
| SUBM_RES | | TRUE | Submission result indication (see ASP SUBM_RESULT_VERIF_req): TRUE : the display or some other terminal indicator indicates the expected SM submission result. FALSE : the display or some other terminal indicator indicates that the expected SM submission result indication has not been given by the terminal. |
| Comments: | | | |

| ASP Name: | DISPL_INF_VERIF_req | | |
|---------------|--|--|--|
| PCO: | 0 | | |
| Direction: | LT->UT | | |
| Description: | Request the user to verify that the indicated text | is received in the latest received SM and is displayed | |
| - | in the indicated form. Request the user also to ch | neck if the latest SM has replaced a previously | |
| | received SM (optional). | | |
| Parameter | Default value | Description | |
| TXT | "the quick brown fox jumps over the lazy dog" | Text expected to be displayed on the receiving | |
| | | SM-TE | |
| REPINFO | 0 | 0: do not check for any replacement | |
| | | 1: verify that the latest SM has replaced the | |
| | | previously received SM. | |
| | | 2: verify that the latest SM has not replaced the | |
| | | previously received SM. | |
| Comments: | | | |
| Parameter TXT | is passed as an IA5 String. In any case it contain | s text in quotes, as shown above for the "Default | |
| | | ndicated, the human-readable explanation of each of | |
| | | naioatoa, ino naman roadable explanation of each of | |

Table 7: DISPL_INF_VERIF_req ASP and its parameters

these characters is enclosed in "<>" characters.

E.g. to request the verification that the EURO character is displayed, TXT is passed the value "<EURO symbol>".

Table 8: DISPL_INF_VERIF_conf ASP and its parameters

| ASP Name: | DISI | PL_INF_VERIF_conf | | |
|--------------|-------|--|--|--|
| PCO: | 0 | 0 | | |
| Direction: | UT-> | >LT | | |
| Description: | Indic | cation by the user whether the text displaye | ed by the SM-TE is the expected text. | |
| Parameter | r | Default value | Description | |
| VERIF_IND | | TRUE | Text verification indication: TRUE : the SM-TE displays the expected SM text, specified in the parameter TXT of the DISPL_INF_VERIF_req ASP. FALSE : the SM-TE displays a SM text different from the expected one specified in the parameter TXT of the DISPL_INF_VERIF_req ASP. | |
| Comments: | | | | |

Table 9: STAT_REP_INF_VERIF_req ASP and its parameters

| ASP Name: PCO: Direction: Description: | STAT_REP_INF_VERIF_req O LT->UT Request the user to verify whether the information contained in the received SMS-STATUS-REPORT message and concerning the outcome at the recipient of an SM previously sent is made available to | | |
|---|--|---------------|-------------|
| | line i | user. | |
| Parameter | | Default value | Description |
| Comments: | | | |

| ASP Name: PCO: | STAT_REP_INF_VERIF_conf | | | |
|-------------------|---|---------------|--|--|
| Direction: | 0 UT->I T | | | |
| Description: | Indication by the user that the information contained in the received SMS-STATUS-REPORT message and concerning the outcome at the recipient of an SM previously sent is made available to the user. | | | |
| Parameter | | Default value | Description | |
| VERIF_IND | - | TRUE | Status report indication: TRUE: the information about the outcome at the recipient of an SM previously sent is available to the user. FALSE: the information about the outcome at the recipient of an SM previously sent is not available to the user. | |

Table 10: STAT_REP_INF_VERIF_conf ASP and its parameters

Table 11: SM_Reception_req ASP and its parameters

| ASP Name: | SM_Reception_req | | |
|--------------|---|---------------|-------------|
| PCO: | 0 | | |
| Direction: | LT->UT | | |
| Description: | Request the user to check if the latest incoming SM has been received by the SM-TE. | | |
| Parameter | | Default value | Description |
| Comments: | | | |

Table 12: SM_Reception_conf ASP and its parameters

| ASP Name: SM_R | eception_conf | |
|----------------------|---|--|
| PCO : 0 | | |
| Direction: UT->L | Т | |
| Description: Indicat | ion by the user that the latest incoming SM | has been received by the SM-TE. |
| Parameter | Default value | Description |
| RECEPT_IND | TRUE | SM reception indication: TRUE: the incoming SM has been received by the |
| | | SM-TE. |
| | | FALSE: the incoming SM has not been received by the |
| | | SM-TE. |
| Comments: | | |

Table 13: SM_Reception2_req ASP and its parameters

| Parameter | Default value Description | | | |
|--------------|---|--|--|--|
| Description: | Request the user to check if two incoming SMs within the same SMS call have been received by the SM-TE. | | | |
| Direction: | LT->UT | | | |
| PCO: | 0 | | | |
| ASP Name: | SM_Reception2_req | | | |

| ASP Name: | SM | _Reception2_conf | | |
|--------------|------|---|--|--|
| PCO: | 0 | | | |
| Direction: | UT | ->LT | | |
| Description: | Ind | ication by the user that the two latest incon | ning SMs within the same SMS call have been received | |
| | by t | the SM-TE. | | |
| Parameter | | Default value | Description | |
| RECEPT_IND | | TRUE | SM reception indication: | |
| | | | TRUE: the two incoming SMs within the same SMS call | |
| | | | have been received by the SM-TE. | |
| | | | FALSE: the two incoming SMs within the same SMS | |
| | | | call have not been received by the SM-TE. | |
| Comments: | | | | |

Table 14: SM_Reception2_conf ASP and its parameters

Table 15: EMPTY_MEM_req ASP and its parameters

| ASP Name: | EMPTY_MEM_req | | | |
|--------------|--|---------------------------|--|--|
| PCO: | 0 | | | |
| Direction: | LT->UT | | | |
| Description: | Request the user to delete the SMs stored in the SM-TE to make the SM-TE memory again available. | | | |
| Parameter | | Default value Description | | |
| Comments: | | | | |

Table 16: EMPTY_MEM_ind ASP and its parameters

| ASP Name: PCO: Direction: Description: | EMPTY_MEM_ind O UT->LT | | |
|---|--|---------------|-------------|
| Description. | Indicates that the SM-TE does not contain any more stored SMs (and can now accept new incoming SMs). | | |
| Parameter | | Default value | Description |
| Comments: | | | |

Table 17: INC_CALL_req ASP and its parameters

| ASP Name: PCO: Direction: Description: | CC LT Ma | ->LTS | c call control procedures for an incoming SMS call, to |
|---|----------------|------------------|--|
| Parameter | | Default value | Description |
| CLDTE | | TSPX_SUT_DIGITS | Address of the SUT to be called from the SM-SC (to be used as Called Party Number digits). |
| SCADDR | | TSPX_SC_ADDR | Address of the calling SM-SC. |
| SMEID | | TSPX_SUT_SUBADDR | Subaddress of the called SME inside the SM-TE. |
| DMI | | "0" | Deliver Mode Identifier. |
| Comments: | | • | |

The LTS initiates a call to the SM-TE, using CLDTE as Called Party Number digits and sending the digits contained in SCADDR, SMEID and DMI (in this order) as Calling Party Number digits.

Note that the ASP parameters CLDTE, SCADDR, SMEID and DMI are IA5 strings, and that format adaptions may be necessary to be performed according to the digits format used for the signalling protocol implemented in the LTS.

20

| ASP Name: | INC | CALL conf | |
|------------------|---------|---|--|
| PCO: | CC | | |
| Direction: | LTS->LT | | |
| Description: | The | e Lower Test System confirms that the requ | uested basic call control procedures for an incoming |
| _ | SⅣ | IS call have been successfully completed a | nd the VB connection to the SM-TE is established, or |
| | tha | t the connection attempt was not successful | ul (rejected by appropriate signalling). |
| Parameter | | Default value | Description |
| ESTCONF | | TRUE | TRUE: the requested VB connection to the |
| | | | SM-TE/SME has been successfully established and the |
| | | | DLL_SMS_EST message has been received. |
| | | | Otherwise FALSE. |
| Comments: | | | |
| This ASP will no | t be | issued by the LTS if the SM-TE does not a | nswer the incoming call attempt. |

Table 18: INC_CALL_conf ASP and its parameters

Table 19: OUTG_CALL_ind ASP and its parameters

| ASP Name: | OL | OUTG_CALL_ind | | |
|--|--|---|--|--|
| PCO: | CC | CC | | |
| Direction: | LT | LTS->LT | | |
| Description: | Inc | lication that the SM-TE has initiated the b | basic call control procedures for an outgoing call (i.e. the | |
| - | LT | S has received a call from the SM-TE). | | |
| Parameter | | Default value | Description | |
| SCADDR | | TSPX_SC_ADDR | Address of the called SM-SC. | |
| SMEID | | TSPX_SUT_SUBADDR | Subaddress of the calling SME. | |
| DMI | "0" Deliver Mode Identifier | | Deliver Mode Identifier | |
| Comments: | | | | |
| This ASP is app | SP is applicable to incoming SMS calls and to incoming non-SMS calls, the latter ones established by the SM-TE | | | |
| to get into the "Busy" state (see ASP "BUSY_req"). | | | | |
| The LTS shall distinguish SMS calls from other calls by comparing the received Called Party Number digits with | | | | |
| TSPX_SC_ADDR, which contains the unique address digits of the SM-SC. If the digits in TSPX_SC_ADDR form the | | | | |
| leading part of t | he re | eceived dialled Called Party Number digit | s and there are exactly two digits remaining, these two | |

digits shall be mapped on the SMEID and DMI parameters of the ASP, in this order and SCADDR shall be assigned the value TSPX_SC_ADDR.

In all other cases all digits in the received Called Party Number shall be mapped on the SCADDR ASP parameter and the other parameters shall get the value "OMIT". Note that the 3 ASP parameters SCADDR, SMEID and DMI are IA5 strings, so that depending on the signalling

protocol implemented in the LTS, format adaptions may be necessary.

Table 20: OUTG_CALL_resp ASP and its parameters

| ASP Name: PCO: Direction: Description: | OUTG_CALL_resp CC LT->LTS Response to the Lower Test System that the basic call control procedures for an outgoing call have to be completed or refused. If the value is TRUE the VB connection is completed and the DLL_SMS_EST message is sent. | | |
|--|--|------|---|
| Paramete | ter Default value Description | | Description |
| ESTRESP | | TRUE | TRUE if the outgoing call is to be accepted, otherwise FALSE. |
| ESTDLL | | TRUE | TRUE if the DLL_SMS_EST message has to be sent after the VB connection is established, otherwise FALSE. |
| Comments: The value "TRUE" for ESTDLL is only applicable if the ESTRESP value is also "TRUE" and the OUTG_CALL_ind ASP | | | |

leading to this response ASP indicates an SMS call.

Table 21: CALL_RELEASE_ind ASP and its parameters

| ASP Name: PCO: Direction: Description: | CALL_RELEASE_ind CC LTS->LT Indication from the Lower Test System that all existing VB connections have been released by the SM-TE. | | |
|---|---|---|--|
| Parameter | Default value | Description | |
| Comments: | | | |
| This ASP shall b | e issued by the LTS when the last VB conne | ction is released. In the case that the SM-TE is tested for | |

connection is released. In th its behaviour in the "Busy" state, more than one VB connections may exist (which are then no SMS calls), while in all other cases at most one VB connection exists during testing. No confirmation is issued by the tester. It is a matter of the test system to complete the release procedures.

The LTS shall not issue this ASP when the tester has issued a CALL_RELEASE_req before.

Table 22: CALL_RELEASE_req ASP and its parameters

| ASP Name: | CAL | L_RELEASE_req | | |
|---|------------------------------|---|--------------------------------|--|
| PCO: | CC | CC | | |
| Direction: | LT-> | LT->LTS | | |
| Description: | Req | uest the Lower Test System to release all \ | /B connection(s) to the SM-TE. | |
| Parameter | er Default value Description | | | |
| Comments: | | | | |
| In the case that the SM-TE is tested for its behaviour in the "Busy" state, more than one VB connections may exist | | | | |
| (which are then no SMS calls), while in all other cases at most one VB connection exists during testing. | | | | |
| No confirmation is expected by the LT from the LTS. The LTS shall complete the release procedures when receiving | | | | |
| this ASP. | | | | |
| When this ASP is received by the LTS after VB release has been signalled by the SM-TE (release collision), the LTS shall continue the VB release as if no CALL RELEASE req were received. | | | | |
| snall continue t | ne ve | s release as it no CALL_RELEASE_req we | re received. | |

Table 23: TRANSFER_DATA_req ASP and its parameters

| ASP Name: | TRANSFER_DATA_req | | |
|--------------|---|---|--|
| PCO: | FS | | |
| Direction: | LT->LTS | | |
| Description: | Request the Lower Test System to transfer ar | n SMS-DELIVER TL message or an | |
| - | SMS-STATUS-REPORT TL message, via the DLL_SMS_DATA message, to the IUT on the | | |
| | established VB connection. | | |
| Parameter | Default value | Description | |
| PDU | - | DLL_SMS_DATA message to be transmitted, containing an SMS-DELIVER TL message or an SMS-reiSTATUS-REPORT TL message as specified in clause 6.4. | |
| Comments: | | | |

Table 24: TRANSFER_ACK_req ASP and its parameters

| ASP Name: | TRA | NSFER_ACK_req | | |
|--------------|----------|--|---|--|
| PCO: | FS | FS | | |
| Direction: | LT-> | LTS | | |
| Description: | Req | uest the Lower Test System to transfer an | SMS-SUBMIT-REPORT TL message (indicating that the | |
| • | | SM submission was successful), via the DLL_SMS_ACK message, to the IUT on the established VB | | |
| | | nection. | | |
| Paramete | | | | |
| Paramete | r | Default value | Description | |
| PDU | r | - Default value | Description DLL_SMS_ACK message to be transmitted, containing | |
| | r | - Default value | 4 | |
| | <u>r</u> | - Default value | DLL_SMS_ACK message to be transmitted, containing | |

| ASP Name: | TRANSFER_NACK_req | | |
|--------------|--|---------------|--|
| PCO: | FS | | |
| Direction: | LT->LTS | | |
| Description: | Request the Lower Test System to transfer an SMS-SUBMIT-REPORT TL message (indicating that the SM submission was unsuccessful), via the DLL_SMS_NACK message, to the IUT on the established VB connection. | | |
| Parameter | | Default value | Description |
| PDU | - | | DLL_SMS_NACK message to be transmitted, containing a SMS-SUBMIT-REPORT TL message with a failure indication as specified in clause 6.4 |
| Comments: | | | · · · |

Table 25: TRANSFER_NACK_req ASP and its parameters

23

Table 26: TRANSFER_SUBMIT_ind ASP and its parameters

| ASP Name: PCO: Direction: Description: | TRANSFER_SUBMIT_ind FS LTS->LT Indication that an SMS-SUBMIT TL message has been received from the SM-TE on the established VB connection (in a DLL_SMS_DATA message). | | |
|---|--|---------------|-------------|
| Parameter | | Default value | Description |
| PDU | - Received TL message as specified in clause 6.4. | | |
| Comments: | · | | |

Table 27: TRANSFER_DELIV_REP_ind ASP and its parameters

| ASP Name: | TRANSFER_DELIV_REP_ind | | |
|--------------|--|---|--|
| PCO: | FS | | |
| Direction: | LTS->LT | | |
| Description: | Indication that an SMS-DELIVER-REPORT TL message has been received from the SM-TE on the | | |
| - | established VB connection (in a DLL_SMS_ | | |
| Parameter | Default value | Description | |
| PDU | - | Received SMS-DELIVER-REPORT TL message as | |
| | | specified in clause 6.4. | |
| Comments: | | | |

6.4 Use of UBS1 TL messages (PDUs)

6.4.1 UBS1 TL messages

Table 28 lists the UBS1 TL messages used in the present document:

| Table 28: List of UBS | 1 Transfer Layer messages |
|-----------------------|---------------------------|
|-----------------------|---------------------------|

| Message name | Purpose description |
|--------------------|---|
| SMS-SUBMIT | Used by the SM-TE for SM submission to the SM-SC. |
| SMS-DELIVER | Used by the SM-SC for SM delivery to the SM-TE. |
| SMS-SUBMIT-REPORT | Used by the SM-SC for reporting to the SM-TE the confirmation or the rejection of the submitted SM. |
| SMS-DELIVER-REPORT | Used by the SM-TE for reporting to the SM-SC the confirmation or the rejection of the delivered SM. |
| SMS-STATUS-REPORT | Used by the SM-SC to inform the sender of the outcome of a short message at the recipient. |

NOTE: The SMS-COMMAND message defined in TS 100 901 [3] is not used in this test specification.

These message names will be used (without abbreviation) in the TP textual descriptions and TP behaviour descriptions.

24

The UBS1 Transfer Layer messages and their parameters together with the parameters" statuses (Mandatory, Optional) are defined in clause 9 of TS 100 901 [3]. These definitions are not repeated here. When referring to these message parameter names the prefix "TP-" is omitted.

6.4.2 UBS1 Transfer Layer message parameters and their default values

In the TP behaviour descriptions UBS1 Transfer Layer messages will be transmitted and received, and an information must be given what parameters are present and what values the parameter fields have. Considering the fact that there is a large number of parameters and fields, **default values** are defined for the parameter fields in table 29 below, separately for the transmit (TX) and the receive (RX) direction, as seen from the perspective of the tester.

When a parameter is only applicable for the TX direction or only for the RX direction, the "default value" fields for the opposite direction are marked "N/A" (not applicable).

The following kinds of default value indications are possible:

- a) Test Parameter (e.g. TSPX_SUT_DIGITS; see table 30);
- b) mnemonic field code values defined in the parameter tables in clause B.2.2 in annex B of 1 [1] (e.g. value "**TP-Protocol-Identifier not present**" for the "**TP-Protocol-Identifier presence**" bit (bit 0) in the "**TP-Parameter-Indicator**" parameter;
- c) "-" or "OMIT" when a field is optional: to indicate omission of this field;
- d) "?"

to indicate any value compatible with the field definition inside the parameter definition (only RX direction);

e) "*"

when a field is optional: to indicate omission of this field or any value compatible with the field definition inside the parameter definition (only RX direction);

- f) "N/A" ("not applicable");
- g) Textual description.

Table 29: UBS1 Transfer Layer messages parameter fields and their default values

| Parameter | Field(s) | TX default value | RX default value |
|---------------------|-------------------------------|--------------------------------|------------------------------|
| Data-Coding-Scheme | Coding group (bits 76) | "00"b (General data coding) | ? |
| | General data coding values | "000000"b (uncompressed, no | ? |
| | (bits 50) | message class meaning, | |
| | | GSM 7 bit default alphabet) | |
| Destination-Address | Address length | N/A | Number(Called TE address |
| | | | digits) + 1 |
| | | | (see note 1) |
| | Type of number | N/A | TSPX_REMOTE_TE_TON |
| | Numbering plan identification | N/A | TSPX_REMOTE_TE_NPI |
| | Called TE address digits | N/A | TSPX_REMOTE_TE_DIGITS |
| | Called SME subaddress digit | N/A | TSPX_REMOTE_SME_SUBA |
| | | | DDR |
| Discharge-Time | Discharge-Time | TSPX_DISCHARGE_TIME | N/A |
| Failure-Cause | Failure-Cause | "SC system failure" | ? |
| Message-Reference | | Message-Reference value | ? |
| | | received in previous SMS- | |
| | | SUBMIT message, containing | |
| | | a status report request. | |
| Message-Type- | | According to type of message | According to type of message |
| Indicator | | to be transmitted. There is no | to be received. |
| | | "unknown" message | |
| | | transmitted. | |
| More-Messages-to- | | "No more messages are | N/A |
| Send | | waiting for the MS in this SC" | |

| Parameter | Field(s) | TX default value | RX default value |
|-------------------------------|---|---|---|
| Originating-Address | Address length | Number(Calling TE address | N/A |
| | | digits) + 1 | |
| | T () | (see note 1) | |
| | Type of number | TSPX_REMOTE_TE_TON | N/A |
| | Numbering plan identification | TSPX_REMOTE_TE_NPI | N/A |
| | Calling TE address digits | TSPX_REMOTE_TE_DIGITS | N/A |
| | Calling SME subaddress digit | TSPX_REMOTE_SME_SUBA | N/A |
| Parameter-Indicator | Protocol-Identifier presence | "TP-Protocol-Identifier not present" | ? |
| | Data-Coding-Scheme presence | "TP-Data-Coding-Scheme not present" | ? |
| | User-Data-Length and User-Data presence | "TP-User-Data-Length and TP-User-Data not present" | ? |
| Protocol-Identifier | Assignment of bits 50 | "00"b | * |
| Trotocol-Identifier | | | (presence depending on Parameter-Indicator value received) |
| | Bits 50 | "00000"b (straightforward simple SM transfer) | * (presence depending on Parameter-Indicator value received) |
| Recipient-Address | Address length | Number(Called TE address digits) + 1 (see note 1) | N/A |
| | Type of number | TSPX_REMOTE_TE_TON | N/A |
| | Numbering plan identification | TSPX_REMOTE_TE_NPI | N/A |
| | Called TE address digits | TSPX_REMOTE_TE_DIGITS | N/A |
| | Called SME subaddress digit | TSPX_REMOTE_SME_SUBA | N/A |
| | | DDR | |
| Reject-Duplicates | Reject-Duplicates indicator | N/A | ? |
| Reply-Path | Reply-Path indicator | "TP-Reply-Path parameter is not set in this SMS-DELIVER" | ? |
| Service-Centre-Time- Stamp | Service-Centre-Time-Stamp | TSPX_SC_TIME_STAMP | N/A |
| Status | Status value | "Short message received by the SME" | N/A |
| Status-Report- Indication | Status-Report-Indication value | "A status report shall not be returned to the SME" | N/A |
| | Status-Report-Qualifier value | | N/A |
| Status-Report-Request | Status-Report-Request value | N/A | ? |
| User-Data-Header- | User-Data-Header-Indicator | "The TP-UD field contains | "The TP-UD field contains |
| Indicator | value | only the short message" | only the short message" |
| User-Data-Length | User-Data-Length value | Number of characters in standard data (for SMS- DELIVER or SMS-STATUS- REPORT) | ? (SMS-SUBMIT) OMIT (SMS-DELIVER- REPORT) |
| | | OMIT (SMS-SUBMIT- REPORT) | (see note 4) |
| User-Data | User-Data contents | (see note 2) SMS-DELIVER: standardized | ? (SMS-SUBMIT) |
| Usel-Dala | USEI-Dala CONCENIS | text (the quick brown fox | |
| | | jumps over the lazy dog) | * (SMS-DELIVER-REPORT) |
| | | SMS-SUBMIT-REPORT: OMIT | (see note 4) |
| | | SMS-STATUS-REPORT: standardized text (your message was correctly delivered at the recipient) (see note 3) | |
| | <u> </u> | (300 11010 3) | l |

| Parameter | Field(s) | TX default value | RX default value |
|--|---|-------------------------------------|---|
| Validity-Period | Validity-Period value | N/A | ? |
| | | | (see note 5) |
| Validity-Period-Forma | t Validity-Period-Format | N/A | ? |
| | indicator | | (see note 5) |
| | o clause 9.1.2.5 (Address fields) | | |
| | | | i-octets containing only fill bits, and |
| | omprise the "Type-of-number" ar | | |
| | | ess value (as last digit), the leng | gth is by 1 greater than the number |
| of related T | E address digits. | | |
| NOTE 2: Since the s | Since the standard data do not make use of the character set extension, this is equal to the number of 7-bit | | |
| encoded ch | encoded characters to be transmitted. | | |
| | NOTE 3: In this test specification only uncompressed data without any special formatting are transmitted. The default | | |
| | standard text to be transferred (and to be displayed at the called SM-TE) is "the quick brown fox", for the | | |
| SMS-DELIVER message, or "your message was correctly delivered at the recipient", for the SMS-STATUS- | | | |
| REPORT n | REPORT message, where the GSM default 7-bit encoding is used in both cases. | | |
| NOTE 4: Except for | 4: Except for the test(s), where the user data encoding and display is tested, any user data and user data | | |
| length are a | length are accepted. In any case only uncompressed data without any special formatting are expected to be | | |
| received. | | | |
| NOTE 5: Any Validity | Any Validity-Period Format, including "TP-VP field not present", is accepted. | | |

6.4.3 How to interpret messages, parameters and their field values

When exchanging TL messages in the TP descriptions, information must be given on the presence and contents of parameters in these messages. The description given below is based on the following facts:

- 1) For the TL messages the parameter presence conditions (column "provision" in the message tables) are defined in clause 9.2.2 of TS 100 901 [3].
- 2) Default values for parameter fields are specified in table 29.

The following principles apply for the presentation of messages to be transmitted by the tester:

- a) When a parameter applicable to the message is not explicitly indicated, and its status is "Mandatory", it is included in the message and transmitted with its default field values.
- b) When a parameter applicable to the message is not explicitly indicated, and its status is "Optional", it is **not** included in the message. The only exception is the SMS-DELIVER message, for which the optional User-Data parameter is sent containing the default text indicated in table 29.
- c) When a parameter applicable to the message is indicated to be "**present**" (independent of the parameter's status), it is included in the message and transmitted with its default field values.
- d) When a parameter applicable to the message is indicated in some other way than "**present**", then at least one field value must be explicitly specified for this parameter. The parameter is included in the message and transmitted with the specified field value(s), all other field values (if there are any) being transmitted with their default values.

The following principle applies for the presentation of messages to be received from the IUT:

- i) When a parameter applicable to the message is not explicitly indicated, and its status is "Mandatory", it is required to be included in the message and is expected to be received with its default field values.
- ii) When a parameter applicable to the message is not explicitly indicated, and its status is "Optional", it is **not** required to be included in the message. When it is present, it is accepted with any field values being compatible with the field specifications.
- iii) When a "Mandatory" parameter applicable to the message is indicated to be "present", it is required to be included in the message and is expected to be received with its default field values.
- NOTE: It is clearly not necessary to specify the presence of a "Mandatory" parameter, but there may be reasons to emphasize it.

iv) When an "Optional" parameter applicable to the message is indicated to be "**present**", it is required to be included in the message and is expected to be received with any field values being compatible with the field specifications.

27

v) When a parameter applicable to the message is indicated in some other way than "present", then at least one field value must be explicitly specified for this parameter. The parameter is expected to be included in the message, having the specified field value(s), while all other field values (if there are any) are only accepted with their default values.

Examples can be found in clause 6.5.

6.4.4 Unexpected or unused TL messages

The SMS-COMMAND message is not used in this test specification.

All other TL messages are used and no one is ever treated as an "unexpected acceptable message", i.e the TL messages received during testing must be in order and contents as specified in the test tables of clause 7.

6.5 Behaviour notation

This clause describes the principles used when filling the "**Test description**" entry of the TP tables (see sample in clause 5.7 and the behaviour notation of preambles and postambles.

The notation used to describe the trees containing the required operations and signalling control primitives, is a TTCN-like notation, showing what is sent (symbol "!") and received (symbol "?") by the tester (playing the role of the SM-SC).

ASPs are sent as shown in the following TTCN-like form:

O!OUTGOING_CALL_req

where **O** denotes the PCO used with the ASP, **!** denotes "transmission" and the **ASP name** follows.

Since default values have been defined for the ASP parameters, parameter values are only required to be indicated when they differ from the default value.

EXAMPLE 1:

O!OUTGOING_CALL_req(SME_SEL= FALSE)

In this case an SM not containing a destination SME subaddress is requested to be transmitted by the SM-TE (instead of default SME_SEL= TRUE, indicating an SM containing a destination SME subaddress).

The same principle applies for received ASPs, the symbol ! being replaced by ?.

EXAMPLE 2:

CC?OUTG_CALL_ind

In this case the LT receives an indication from the LTS that there is an incoming call from the SM-TE (being requested at the SM-TE as in example 1).

There is one important exception for the presentation of ASPs:

To increase the readability, ASP names TRANSFER_DATA_req, TRANSFER_ACK_req, TRANSFER_SUBMIT_ind, TRANSFER_SM_TE_STA_ind and TRANSFER_DELIV_REP_ind are normally not shown. It is assumed that:

- the SMS-DELIVER and SMS-STATUS-REPORT messages are transferred using the **TRANSFER_DATA_req** ASP;
- the SMS-SUBMIT-REPORT message used to indicate a successful submission, is transferred using the **TRANSFER_ACK_req** ASP;

- the SMS-SUBMIT-REPORT message used to indicate an unsuccessful submission, is transferred using the TRANSFER_NACK_req ASP;
- the SMS-SUBMIT message is received using the TRANSFER_SUBMIT_ind ASP;
- the SMS-DELIVER-REPORT message is received using the **TRANSFER_DELIV_REP_ind** ASP;
- TL message names are directly used instead for transmission and reception.

Examples for TL message transmission and reception:

EXAMPLE 3:

FSISMS-STATUS-REPORT

The SMS-STATUS-REPORT is transmitted with all its applicable parameters set to their default values (see table 29).

EXAMPLE 4:

FS!SMS-STATUS-REPORT(Status= "Short message received by the SME")

This has the same effect as the previous example, since the "Status" parameter is indicated with value "Short message received by the SME", which is the default value.

EXAMPLE 5:

FS?SMS-SUBMIT(Status-Report-Request= "A status report is requested")

The SMS-SUBMIT message is expected to contain the Status-Report-Request parameter with value "A status report is requested". All mandatory parameters are expected with their default values. Optional parameters may be present.

Preambles and Postambles:

- The description of Preambles and Postamble starts with an **Objective** definition.
- The behaviour description ends with the preamble or postamble name. Between start and end the notation is as described above for "**Test description**".
- Each preamble shows the state from where it starts (idle or a different state reached by the execution of another preamble), then it shows the operations executed in this preamble and finally the state or configuration reached, using the notation described above.
- Each test purpose description shows the state from where it starts by identifying a preamble.

Other:

When the tester expects a reaction from the IUT following the transmission of a PDU or ASP, the start of an "**acknowledgement timer**" is assumed, but normally not indicated in the test description.

Notes are put into the behaviour descriptions whenever it appears to be necessary.

6.6 Parametrization and selection

NOTE: During the TSS&TP development Test Parameters have been collected in table 30 and 31. Test Parameter names starting with "TSPX" are used for test parametrization and will correspond to PIXIT items, TS Parameter names starting with "TSPC" are used for selection and normally correspond to PICS items. Only Test Parameters referred to in the TP description tables appear here. It is assumed that the Test Parameters defined here will be transformed into TTCN "Test Suite Parameters" in an ATS based on this TSS&TP, presumably in a one-to-one fashion.

Table 30 shows the Test Parameters that are necessary to parameterize the test descriptions to the necessary extent. They will normally appear as ASP parameter values or PDU field contents. It is also possible that they appear in [] brackets as qualifiers for different branches of behaviour (see clause 6.5).

29

Table 30 specifies the Test Parameter **name**, its **type** (normally a string, integer or Boolean type) and the **explanation** what it is used for.

| Test Parameter name | Туре | Description |
|-------------------------|----------------|--|
| TSPX_SC_ADDR | IA5STRING | Address of the SM-SC to be called by the SUT |
| | | and stored in the SUT. |
| TSPX_SME_ID_UNDEFINED | IA5STRING(1) | Subaddress value which does not correspond to an SME defined/set in the SUT. |
| TSPX_REMOTE_SME_SUBADDR | IA5STRING(1) | Subaddress of an SME defined/set in the destination SM-TE (as seen from the SUT). |
| TSPX_REMOTE_TE_DIGITS | IA5STRING | Address digits of the destination SM-TE to be called by the SUT. (see note) |
| TSPX_REMOTE_TE_NPI | BITSTRING(4) | Numbering-plan-identification the SUT sets in the Destination-Address to address the destination SM-TE. |
| TSPX_REMOTE_TE_TON | BITSTRING(3) | Type-of-number the SUT sets in the Destination-Address to address the destination SM-TE. |
| TSPX_SUT_SUBADDR | IA5STRING(1) | Subaddress of an SME defined/set in the SUT (referred to as SME1). This is the default SME subaddress. |
| TSPX_SUT_DIGITS | IA5STRING | Address of the SM-TE to be called from the SM-SC (Called Party Number digits). |
| TSPX_DISCHARGE_TIME | OCTETSTRING(7) | The Discharge-Time value the tester sends in an SMS-STATUS-REPORT message. The parameter shall be given a value according to the semi-octet representation specified in clause 9.2.3.11 of TS 100 901 [3]. |
| TSPX_SC_TIME_STAMP | OCTETSTRING(7) | The time to be indicated in an SMS-DELIVER message saying when the SM-SC has received this SM from the originating SM-TE. The time value provided for testing shall have the date of the test execution (taking into account that other information, like "hour", are not exactly correct). The parameter shall be given a value according to the semi-octet representation specified in clause 9.2.3.11 of TS 100 901 [3]. |
| TSPX_NUM_PHONE_CALLS | INTEGER | Number of phone calls initiated by the SM-TE to bring it into the "Busy" state. |
| TSPX_NUM_REATTEMPTS | INTEGER | Number of automatic reattempts the SM-TE makes to submit an SM, when the SM-SC always returns Failure cause "SC system failure" in the SMS-SUBMIT-REPORT message. The first submission attempt (started by ASP OUTGOING_CALL_req) is not counted as a "reattempt". The value shall consequently be 0, if the SM-TE does not perform an automatic reattempt at all. |

Table 30: Test Parameters used for parametrization (associated with PIXIT items)

| Test Parameter name | Туре | Description |
|---|---|--|
| TSPX_CALL_BACK_TIME | INTEGER | Time in seconds after which the SM-TE, which has not accepted a previous SMS call with DMI equal to 29, has initiated an SMS call to the SM-SC in order to collect the SM (in situations where automatic collection is required; see table 3 in clause 5.5.6 of ES 201 912 [1]). This timer parameter is used in 2 situations: to ensure that within this time the SM-TE actually collects the SM, or to ensure that the SM-TE, having not initiated collection of the SM within this time, will not perform automatic collection of the SM at all. |
| TSPX_CALL_ACCEPT_TIME | INTEGER | Time in milliseconds after which an SM-TE, having received an incoming call and not having signalled acceptance of the call, is assumed not to answer the call. |
| TSPX_NUM_SMs_MEM_FULL | INTEGER | Minimum number of SMS-DELIVER messages of 160 text characters ("the quick brown fox jumps over the lazy dog 012345678 the quick brown fox jumps over the lazy dog 012345678 the quick brown fox jumps over the lazy dog 01234567") to be sent by the tester in order to make the SM-TE enter the "Memory Full" state. |
| either as one of the IA5 characters Address fields in TL parameters en | s "0" to "9 ["] , or as one of ncode address digits in t | g requirement applies: each digit is represented the special IA5 characters "*", "#", "a", "b" or "c". the BCD code. When Test Parameters containing code transformation is assumed as specified in |

Table 31 shows the Test Parameters that are necessary to formulate the selection conditions as BOOLEAN expressions. Table 31 specifies the Test Parameter name (Boolean type), and the explanation when it is TRUE or FALSE. These Test Parameters correspond to PIXIT items.

| Test Parameter name | Description |
|----------------------|---|
| TSPC_SM_REPLACE | TRUE if the SM-TE supports the SM replace feature (see clause 9.2.3.9 of TS 100 901 [3]). |
| | Otherwise FALSE. |
| TSPC_STATUS_REP_REQ | TRUE if the SM-TE supports the status report request feature (see clauses 3.2.9 and 9.2.3.5 of TS 100 901 [3]). Otherwise FALSE. |
| TSPC_INFORM_USER_POS | TRUE if the SM-TE supports the indication of a positive submission result to the user. Otherwise FALSE. |
| TSPC_INFORM_USER_NEG | TRUE if the SM-TE supports the indication of a negative submission result (accordingly to the reception of an SMS-SUBMIT-REPORT message with failure cause) to the user. Otherwise FALSE. |
| TSPC_EXT_CHAR_SET | TRUE if the SM-TE supports the extended character set table (see TS 100 900 [2]). Otherwise FALSE. |
| TSPC_REC_CLI_BUSY | TRUE if the SM-TE supports the off-hook CLI reception (see table 3 in clause 5.5.6 of ES 201 912 [1]). Otherwise FALSE. |
| TSPC_REC_MORE_SMS | TRUE if the SM-TE can receive more than one SM within one VB connection. Otherwise FALSE. |
| TSPC_VALIDITY_PERIOD | TRUE if the SM-TE can send the "Validity-Period" parameter in the SMS-SUBMIT message (in any format). See clauses 9.2.3.3 and 9.2.3.12 of TS 100 901 [3]. Otherwise FALSE. |
| Comments: | |

Table 31: Test Parameters used for selection

Table 32 shows the selection conditions formulated as BOOLEAN expressions. Table 32 specifies the **Selection expression ID** or **name**, the Boolean Expression, and a verbal description when a TP carrying this Selection Expression is applicable for execution with an IUT or not. In its simplest form, the Boolean Expression just refers to a (Boolean) Test Parameter associated with a PICS item. Combinations using Boolean operators like **AND**, **OR** or **NOT** are also allowed.

31

| Selection expression ID | Expression | Description |
|--------------------------|----------------------|---------------------------------------|
| Sel_SMReplace | TSPC_SM_REPLACE | Selects a TP in case that the SM-TE |
| | | supports the SM replace feature. |
| Sel_StatusRepReq | TSPC_STATUS_REP_REQ | Selects a TP in case that the SM-TE |
| | | supports the status report request |
| | | feature. |
| Sel_InformUserSubmissPos | TSPC_INFORM_USER_POS | Selects a TP in case that the SM-TE |
| | | supports the indication of a positive |
| | | submission result to the user. |
| Sel_InformUserSubmissNeg | TSPC_INFORM_USER_NEG | Selects a TP in case that the SM-TE |
| | | supports the indication of a negative |
| | | submission result to the user. |
| Sel_ExtCharSet | TSPC_EXT_CHAR_SET | Selects a TP in case that the SM-TE |
| | | supports the extended character set |
| | | table. |
| Sel_ReceiveCliBusy | TSPC_REC_CLI_BUSY | Selects a TP in case that the SM-TE |
| | | supports the off-hook CLI reception. |
| Sel_ReceiveMoreSMs | TSPC_REC_MORE_SMS | Selects a TP in case that the SM-TE |
| | | can receive more than one SM within |
| | | one VB connection. |
| Sel_ValidityPeriod | TSPC_VALIDITY_PERIOD | Selects a TP in case that the SM-TE |
| | | can send the "Validity-Period" |
| | | parameter in the SMS-SUBMIT |
| | | message. |
| Comments: | | |

Table 32: Selection expressions

6.7 Treatment of the "Memory Full" state in the submission phase

In case the SM-TE does not allow the submission of an SM because the SM-TE has entered the "Memory Full" state and this state is not required/expected in the current test, the test should be run again, after having made the necessary operations to free the memory.

6.8 Preambles

6.8.1 PRE_INIT

Objective: The preamble has the formal objective to initialize the terminal and test equipment before attempting the next VB connection and DLL connection. A particular behaviour is not associated with this preamble. It is assumed however, that at the end of this preamble no VB connection exists.

6.8.2 PRE_CLEAR_MEM

Objective: To make sure that all the memory is available at the beginning of test cases.

PRE_CLEAR_MEM +PRE_INIT O!EMPTY_MEM_req O?EMPTY_MEM_ind PRE_CLEAR_MEM

6.8.3 PRE_MEM_FULL

Objective: To make the memory of the SM-TE full, such that no incoming SM can be stored, a standardized text of length 160 characters is delivered to the SM-TE repeatedly.

32

PRE_MEM_FULL +PRE_INIT Set COUNTER=0 While (COUNTER < TSPX_NUM_SMs_MEM_FULL) Set COUNTER=COUNTER+1 CC!INC_CALL_req CC?INC_CALL_conf FSISMS-DELIVER (User Data = "the quick brown fox jumps over the lazy dog 012345678 the quick brown fox jumps over the lazy dog 012345678 the quick brown fox jumps over the lazy dog 012345678 the quick brown fox jumps over the lazy dog 012345678 the quick brown fox jumps over the lazy dog 012345678 the quick brown fox jumps over the lazy dog 012345678 the quick brown fox jumps over the lazy dog 01234567") FS?SMS-DELIVER-REPORT CC!CALL_RELEASE_req Wait a while End While PRE_MEM_FULL

NOTE: both an SMS-DELIVER-REPORT indicating a successful delivery or an SMS-DELIVER-REPORT indicating a unsuccessful delivery with failure cause can be accepted.

6.8.4 PRE_OUTGOING

Objective: To let the SM-TE establish an outgoing VB connection, in order to submit a standard SM with any unformatted text.

PRE_OUTGOING +PRE_INITO!OUTGOING_CALL_req CC?OUTG_CALL_ind CC!OUTG_CALL_resp PRE_OUTGOING

6.8.5 PRE_DELIVER

Objective: To let the SM-SC deliver a standard SM.

PRE_DELIVER PRE_CLEAR_MEM CC!INC_CALL_req CC?INC_CALL_conf FS!SMS-DELIVER PRE_DELIVER

6.8.6 PRE_INC_DMI

Objective: To let the SM-SC initiate an incoming call. The Deliver Mode Identifier to be applied is parameterized as **DmiP**.

PRE_INC_DMI(DmiP: IA5String) PRE_CLEAR_MEM CC!INC_CALL_req(DMI= DmiP) PRE_INC_DMI

6.8.7 PRE_BUSY

Objective: To let the SM-TE establish outgoing phone calls, such that it gets into the "Busy" state.

PRE_BUSY +PRE_INIT O!BUSY_req Number-of-calls = 0 While Number-of-calls < TSPX_NUM_PHONE_CALLS CC?OUTG_CALL_ind(SCADDR= ?, SMEID= OMIT, DMI= OMIT) CC!OUTG_CALL_resp Increase Number-of-calls by 1 End While Wait a while PRE_BUSY

6.9 Postambles

6.9.1 General

The following postamble is used to ensure that the VB connections are released at the end of a TP. In this postamble the tester is the initiator (of the release).

In some cases the release can already occur in the TP body. In this case the use of the postamble is not intended to repeat release signalling.

6.9.2 POST_TESTER_RELEASE_VB

Objective: Release of the VB connections by the tester, independently of what the status of the DLL connection is and who is the originator of the call.

POST_TESTER_RELEASE_VB CC!CALL_RELEASE_req POST_TESTER_RELEASE_VB

7 Test purpose descriptions

7.1 Test purposes for Outgoing SMS call

7.1.1 Test purposes for SME subaddressing and Deliver Mode Identifier

| | UBS1_FT_OUT_SUBADDRDMI_01 |
|--------------------|---|
| Purpose: | Verify that in case the user enters a destination SME to which the SM is addressed, the TL parameter "Destination address" of the SM sent by the SM-TE contains the destination phone number followed by the destination SME Subaddress defined by the user. |
| Requirements refs: | 5.2.1 |
| Selection Cond.: | |
| Preamble: | PRE_INIT |
| Test description: | O!OUTGOING_CALL_req(SME_SEL= TRUE, SMEID2= TSPX_REMOTE_SME_SUBADDR) CC?OUTG_CALL_ind CC!OUTG_CALL_resp FS?SMS-SUBMIT(Destination-Address= (Address-length= Len(TSPX_REMOTE_TE_DIGITS) + 1, Address-value= TSPX_REMOTE_TE_DIGITS + TSPX_REMOTE_SME_SUBADDR)) FS!SMS-SUBMIT-REPORT |
| Pass criteria: | SMS-SUBMIT message received, where the Destination-Address parameter contains the address value composed of TSPX_REMOTE_TE_DIGITS + TSPX_REMOTE_SME_SUBADDR (destination phone number followed by the destination SME Subaddress). |
| Postamble: | POST_TESTER_RELEASE_VB |

| | UBS1_FT_OUT_SUBADDRDMI_02 |
|--------------------|---|
| Purpose: | Verify that in case the user does not enter a destination SME to which the SM is addressed, the TL parameter "Destination address" of the SM sent by the SM-TE contains only the destination phone number defined by the user. |
| Requirements refs: | 5.2.1 |
| Selection Cond.: | |
| Preamble: | PRE_INIT |
| Test description: | O!OUTGOING_CALL_req(SME_SEL= FALSE) CC?OUTG_CALL_ind CC!OUTG_CALL_resp FS?SMS-SUBMIT(Destination-Address= (Address-length= Len(TSPX_REMOTE_TE_DIGITS), Address-value= TSPX_REMOTE_TE_DIGITS)) FS!SMS-SUBMIT-REPORT |
| Pass criteria: | SMS-SUBMIT message received, where the Destination-Address parameter contains the address value given by TSPX_REMOTE_TE_DIGITS (destination phone number only, no destination SME Subaddress digit present). |
| Postamble: | POST_TESTER_RELEASE_VB |

| | UBS1 FT OUT SUBADDRDMI 03 |
|--------------------|---|
| Purpose: | Verify that in case of an outgoing SMS call established to submit an SM, the SM-TE dials the SM-SC number stored in the SM-TE, followed by its own SME Subaddress set in the SM-TE and the digit 0. |
| Requirements refs: | 5.5.7 |
| Selection Cond.: | |
| Preamble: | PRE_INIT |
| Test description: | O!OUTGOING_CALL_req(SMEID1= TSPX_SUT_SUBADDR, SCADDR= TSPX_SC_ADDR) CC?OUTG_CALL_ind(SCADDR= TSPX_SC_ADDR, SMEID= TSPX_SUT_SUBADDR, DMI= "0") CC!OUTG_CALL_resp FS?SMS-SUBMIT FS!SMS-SUBMIT-REPORT |
| Pass criteria: | OUTG_CALL_ind ASP received with parameters SCADDR= TSPX_SC_ADDR, SMEID= TSPX_SUT_SUBADDR and DMI= "0" |
| Postamble: | POST_TESTER_RELEASE_VB |

7.1.2 Test purposes for SMS-SUBMIT message format and contents

35

| | UBS1_FT_OUT_SUBMIT_01 |
|--------------------|---|
| Purpose: | Verify that the SMS-SUBMIT TL message sent by the SM-TE is compliant to |
| - | TS 100 901 [3],9.2.2.2. |
| Requirements refs: | TS 100 901 [3] 9.2.2.2 |
| Selection Cond.: | |
| Preamble: | PRE_OUTGOING |
| | FS?SMS-SUBMIT(Data-Coding-Scheme= ?, Destination-Address= (Address-length= Len(TSPX_REMOTE_TE_DIGITS) + 1, Type-of-number= TSPX_REMOTE_TE_TON, Numbering-plan-identification= TSPX_REMOTE_TE_NPI, Address-value= TSPX_REMOTE_TE_DIGITS + TSPX_REMOTE_SME_SUBADDR), Message-Reference= ?, Protocol-Identifier= ?, Reply-Path= ?, Status-Report-Request= ?, User-Data-Header-Indicator= "The TP-UD field contains only the short message", User-Data= any text without formatting and without user data header, User-Data-Length= compatible with user data contents, Validity- Period-Format= ?, Validity-Period= *) FS!SMS-SUBMIT-REPORT |
| Pass criteria: | The following checks are made with respect to the presence of the SMS-SUBMIT TL parameters and values of fields contained in these parameters: The Data-Coding-Scheme parameter must be present. The Destination-Address comprises Called TE address digits plus destination subaddress digit (if present), has a correct length value and the expected values for "Type of number" and "Numbering plan identification". The Message-Reference contains any value in the range between 0 to 255. The Reply-Path and Status-Report-Request fields contain any value (single bit). The User-Data-Header-Indicator specifies "The TP-UD field contains only the short message". The User-Data contain any text without formatting and without user data header. The Validity-Period-Format field may indicate presence or non-presence of the Validity-Period parameter. The Validity-Period parameter. The contents of the Validity-Period parameter. |
| Postamble: | any value compatible with its format specification. POST_TESTER_RELEASE_VB |

| | UBS1_FT_OUT_SUBMIT_02 |
|--------------------|--|
| Purpose: | Verify that, if the user requests, when composing the SM, a status report for the SM to be sent, |
| | the SMS-SUBMIT TL message sent by the SM-TE is compliant to TS 100 901 [3], 9.2.2.2 and |
| | contains the optional parameter Status-Report-Request with value "A status report is requested". |
| Requirements refs: | TS 100 901 [3], 9.2.2.2 |
| Selection Cond.: | Sel_StatusRepReq |
| Preamble: | PRE_INIT |
| Test description: | O!OUTGOING_CALL_req(STATUSREPREQ= 1) |
| | CC?OUTG_CALL_ind |
| | CC!OUTG_CALL_resp |
| | FS?SMS-SUBMIT(Data-Coding-Scheme= ?, Destination-Address= (Address-length= |
| | Len(TSPX_REMOTE_TE_DIGITS) + 1, Type-of-number= TSPX_REMOTE_TE_TON, |
| | Numbering-plan-identification= TSPX_REMOTE_TE_NPI, Address-value= |
| | TSPX_REMOTE_TE_DIGITS + TSPX_REMOTE_SME_SUBADDR), Message-Reference= ?, |
| | Protocol-Identifier= ?, Reply-Path= ?, Status-Report-Request= "A status report is requested", |
| | User-Data-Header-Indicator= "The TP-UD field contains only the short message", User-Data= |
| | any text without formatting and without user data header, User-Data-Length= compatible with |
| | user data contents, Validity-Period-Format= ?, Validity-Period= *) FS!SMS-SUBMIT-REPORT |
| Pass criteria: | |
| Fass cilleria. | The following checks are made with respect to the presence of the SMS-SUBMIT TL parameters and values of fields contained in these parameters: |
| | The Data-Coding-Scheme parameter must be present. |
| | The Destination-Address comprises Called TE address digits plus destination subaddress |
| | digit (if present), has a correct length value and the expected values for "Type of number" |
| | and "Numbering plan identification". |
| | 3) The Message-Reference contains any value in the range between 0 to 255. |
| | 4) The Protocol-Identifier parameter must be present. |
| | 5) The Reply-Path field contain any value (single bit). |
| | 6) The Status-Report-Request fields indicates "A status report is requested". |
| | 7) The User-Data-Header-Indicator specifies "The TP-UD field contains only the short |
| | message". |
| | 8) The User-Data contain any text without formatting and without user data header. |
| | 9) The User-Data-Length is compatible with the user data contents. |
| | 10) The Validity-Period-Format field may indicate presence or non-presence of the |
| | Validity-Period parameter. |
| | 11) The Validity-Period parameter is exactly then present, when the Validity-Period-Format |
| | field indicates its presence. The contents of the Validity-Period parameter may then be |
| Destamble: | any value compatible with its format specification. |
| Postamble: | POST_TESTER_RELEASE_VB |

| 2 | 7 |
|---|---|
| J | 1 |

| sent, the SMS-SUBMIT TL message sent by the SM-TE is compliant to TS 100 901 [3], 9.2.2.2 and contains the optional parameter Validity-Period (with a value correspondent to the value chosen by the user). Requirements refs: TS 100 901 [3], 9.2.2.2 Selection Cond.: Sel ValidityPeriod Preamble: PRE_INIT Test description: OIOUTGOING_CALL_req(VALPERIOD= TRUE) CC?OUTG_CALL_ind CCIOUTG_CALL_resp FS?SMS-SUBMIT(Data-Coding-Scheme= ?, Destination-Address= (Address-length= Len(TSPX_REMOTE_TE_DIGITS) + 1, Type-of-number= TSPX_REMOTE_TE_TON, Numbering-Plan-identification= TSPX_REMOTE_TE_NPI, Address-value= TSPX_REMOTE_TE_DIGITS + TSPX_REMOTE_SME_SUBADDR), Message-Reference= ?, Protocol-Identifier= ?, Reply-Path= ?, Status-Report-Request ?, User-Data+Header-Indicator= "The TP-UD field contains only the short message", User-Data+neader-Indicators "The TP-UP Field present - absolute format" or "TP-VP field present - enhanced format" or "TP-VP field present - absolute format" or "TP-VP field present - enhanced format" or "TP-VP field present - as correct length value and the expected values for "Type of number" and "values of fields contains as correct length value and the expected values for "Type of number" and "Numbering plan identification". 3) The Data-Coding-Scheme parameters: 1) The Data-Coding-Scheme paramet | | UBS1_FT_OUT_SUBMIT_03 |
|--|-------------------|---|
| Selection Cond.: Sel_ValidityPeriod Preamble: PRE_INIT Test description: OIOUTGOING_CALL_req(VALPERIOD= TRUE) CC?OUTG_CALL_ind CC?OUTG_CALL_resp FS?SMS-SUBMIT(Data-Coding-Scheme= ?, Destination-Address= (Address-length= Len(TSPX_REMOTE_TE_DIGITS) + 1, Type-of-number= TSPX_REMOTE_TE_TON, Numbering-plan-identification= TSPX_REMOTE_TE_IPI, Address-value= TSPX_REMOTE_TE_DIGITS + TSPX_REMOTE_SME_SUBADDR), Message-Reference= ?, Protocol-Identifier= ?, Reply-Path= ?, Status-Report-Request= ?, User-Data-Header-Indicator= "The TP-UD field contains only the short message", User-Data= any text without formatting and without user data header, User-Data-Length= compatible with user data contents, Validity- Period-Format= "TP-VP field present - relative format" or "TP-VP field present - enhanced format" or "TP-VP field present - absolute format", Validity-Period= ?) FSISMS-SUBMIT-REPORT Pass criteria: The following checks are made with respect to the presence of the SMS-SUBMIT TL parameters and values of fields contained in these parameters: 1) The Data-Coding-Scheme parameter must be present. 2) The Destination-Address comprises Called TE address digits plus destination subaddress digit (if present), has a correct length value and the expected values for "Type of number" and "Numbering plan identification". 3) The Message-Reference contains any value in the range between 0 to 255. 4) The Diser-Data-Header-Indicator specifies "The TP-UD field contains only the short message". 5) The Leser-Data-Header-Indicator specifies "The TP-UD field contains only the short message". | Purpose: | sent, the SMS-SUBMIT TL message sent by the SM-TE is compliant to TS 100 901 [3], 9.2.2.2 and contains the optional parameter Validity-Period (with a value correspondent to the value chosen by the user). |
| Preamble: PRE_INIT Test description: OIOUTGOING_CALL_req(VALPERIOD= TRUE) CC?OUTG_CALL_ind CCIOUTG_CALL_resp FS?SMS-SUBMIT(Data-Coding-Scheme= ?, Destination-Address= (Address-length= Len(TSPX_REMOTE_TE_DIGITS) + 1, Type-of-number= TSPX_REMOTE_TE_TON, Numbering-plan-identification= TSPX_REMOTE_TE_NPI, Address-value= TSPX_REMOTE_TE_DIGITS + TSPX_REMOTE_SME_SUBADDR), Message-Reference= ?, Protocol-Identifier= ?, Reply-Path= ?, Status-Report-Request= ?, User-Data-Header-Indicator= "The TP-UD field contains only the short message", User-Data= any text without formatting and without user data header, User-Data-Length= compatible with user data contents, Validity- Period-Format= "TP-VP field present - relative format" or "TP-VP field present - enhanced format" or "TP-VP field present - absolute format", Validity-Period= ?) FSISMS-SUBMIT-REPORT Pass criteria: The following checks are made with respect to the presence of the SMS-SUBMIT TL parameters and values of fields contained in these parameters: 1) The Data-Coding-Scheme parameter must be present. 2) The Destination-Address comprises Called TE address digits plus destination subaddress digit (if present), has a correct length value and the expected values for "Type of number" and "Numbering plan identification". 3) The Message-Reference contains any value in the range between 0 to 255. 4) The Data-Length and Status-Report-Request fields contain any value (single bit). 5) The Reply-Path and Status-Report-Request fields contain any value (single bit). 6) The User-Data-Length is compatible with the user data contents. 9) The Validity-Period-Format field indicates presence of the Validity-Period parameter (in any | | |
| Test description: OIOUTGOING_CALL_req(VALPERIOD= TRUE) CC?OUTG_CALL_rep FS?SMS-SUBMIT(Data-Coding-Scherme= ?, Destination-Address= (Address-length= Len(TSPX_REMOTE_TE_DIGITS) + 1, Type-of-number= TSPX_REMOTE_TE_TON, Numbering-plan-identification= TSPX_REMOTE_TE_NPI, Address-value= TSPX_REMOTE_TE_DIGITS + TSPX_REMOTE_SME_SUBADDR), Message-Reference= ?, Protocol-Identifier= ?, Reply-Path= ?, Status-Report-Request= ?, User-Data-Header-Indicator= "The TP-UD field contains only the short message", User-Data-Header-Indicator= "The TP-UP field present - relative format" or "TP-VP field present - relative format" or "TP-VP field present - absolute format", Validity-Period= ?) FSISMS-SUBMIT-REPORT Pass criteria: The following checks are made with respect to the presence of the SMS-SUBMIT TL parameters and values of fields contained in these parameters: 1) The Data-Coding-Scheme parameter must be present. 2) The Destination-Address comprises Called TE address digits plus destination subaddress digit (if present), has a correct length value and the expected values for "Type of number" and "Numbering plan identification". 3) The Message-Reference contains any value in the range between 0 to 255. 4) The Reply-Path and Status-Report-Request fields contain any value (single bit). 6) The Reply-Path and Status-Report-Request fields contain any value (single bit). 6) The User-Data-Length is compatible with the user data contents. 9) The Validity-Period-Format field indicates presence of the Validity-Period parameter (in any format). 10) The Validity-Period period-Format field indicates presence of the Validity-Period parameter (in any format). | | |
| CC?OUTG_CALL_ind CC!OUTG_CALL_resp FS?SMS-SUBMIT(Data-Coding-Scheme= ?, Destination-Address= (Address-length= Len(TSPX_REMOTE_TE_DIGITS) + 1, Type-of-number= TSPX_REMOTE_TE_TON, Numbering-plan-identification= TSPX_REMOTE_TE_NPI, Address-value= TSPX_REMOTE_TE_DIGITS + TSPX_REMOTE_SME_SUBADDR), Message-Reference= ?, Protocol-Identifier= ?, Reply-Path= ?, Status-Report-Request= ?, User-Data-Header-Indicator= "The TP-UD field contains only the short message", User-Data= any text without formatting and without user data header, User-Data-Length= compatible with user data contents, Validity- Period-Format= "TP-VP field present - relative format" or "TP-VP field present - enhanced format" or "TP-VP field present - absolute format", Validity-Period= ?) FSISMS-SUBMIT-REPORT Pass criteria: The following checks are made with respect to the presence of the SMS-SUBMIT TL parameters and values of fields contained in these parameters: 1) The Data-Coding-Scheme parameter must be present. 2) The Destination-Address comprises Called TE address digits plus destination subaddress digit (if present), has a correct length value and the expected values for "Type of number" and "Numbering plan identification". 3) The Message-Reference contains any value in the range between 0 to 255. 4) The Protocol-Identifier parameter must be present. 5) The Reply-Path and Status-Report-Request fields contain any value (single bit). 6) The User-Data-Header-Indicator specifies "The TP-UD field contains only the short message". 7) The User-Data-Length is compatible with the user data contents. 8) The Validity-Period parameter is present with contents compatible with its format specification. | | — |
| and values of fields contained in these parameters: 1) The Data-Coding-Scheme parameter must be present. 2) The Destination-Address comprises Called TE address digits plus destination subaddress digit (if present), has a correct length value and the expected values for "Type of number" and "Numbering plan identification". 3) The Message-Reference contains any value in the range between 0 to 255. 4) The Protocol-Identifier parameter must be present. 5) The Reply-Path and Status-Report-Request fields contain any value (single bit). 6) The User-Data-Header-Indicator specifies "The TP-UD field contains only the short message". 7) The User-Data contain any text without formatting and without user data header. 8) The Validity-Period-Format field indicates presence of the Validity-Period parameter (in any format). 10) The Validity-Period parameter is present with contents compatible with its format specification. | Test description: | CC?OUTG_CALL_ind CC!OUTG_CALL_resp FS?SMS-SUBMIT(Data-Coding-Scheme= ?, Destination-Address= (Address-length= Len(TSPX_REMOTE_TE_DIGITS) + 1, Type-of-number= TSPX_REMOTE_TE_TON, Numbering-plan-identification= TSPX_REMOTE_TE_NPI, Address-value= TSPX_REMOTE_TE_DIGITS + TSPX_REMOTE_SME_SUBADDR), Message-Reference= ?, Protocol-Identifier= ?, Reply-Path= ?, Status-Report-Request= ?, User-Data-Header-Indicator= "The TP-UD field contains only the short message", User-Data= any text without formatting and without user data header, User-Data-Length= compatible with user data contents, Validity- Period-Format= "TP-VP field present - relative format" or "TP-VP field present - enhanced format" or "TP-VP field present - absolute format", Validity-Period= ?) FS!SMS-SUBMIT-REPORT |
| | Pass criteria: | and values of fields contained in these parameters: 1) The Data-Coding-Scheme parameter must be present. 2) The Destination-Address comprises Called TE address digits plus destination subaddress digit (if present), has a correct length value and the expected values for "Type of number" and "Numbering plan identification". 3) The Message-Reference contains any value in the range between 0 to 255. 4) The Protocol-Identifier parameter must be present. 5) The Reply-Path and Status-Report-Request fields contain any value (single bit). 6) The User-Data-Header-Indicator specifies "The TP-UD field contains only the short message". 7) The User-Data contain any text without formatting and without user data header. 8) The Validity-Period-Format field indicates presence of the Validity-Period parameter (in any format). 10) The Validity-Period parameter is present with contents compatible with its format |
| | Postamble: | |

7.1.3 Test purposes for SM text coding

| | UBS1_FT_OUT_TEXTCOD_01 |
|--------------------|--|
| Purpose: | Verify that the text characters typed by the user when composing a message without header are coded accordingly to the reference character table and put as the User-Data parameter content into the SMS-SUBMIT TL message sent by the SM-TE (e.g. request the user to type the following text: "the quick brown fox jumps over the lazy dog" and verify that the User-Data parameter content is the series of octets: "74h 74h 19h 14h AFh A7h C7h 6Bh 90h 58h FEh BEh BBh 41h E6h 37h 1Eh A4h AEh B7h E1h 73h D0h DBh 5Eh 96h 83h E8h E8h 32h 88h 1Dh D6h E7h 41h E4h F7h 19h"). |
| Requirements refs: | TS 100 900 [2]; TS 100 901 [3], 9.2.2.2, 9.2.3.23 and 9.2.3.24 |
| Selection Cond.: | |
| Preamble: | PRE_INIT |
| Test description: | O!OUTGOING_CALL_req(TXT= 1) CC?OUTG_CALL_ind CC!OUTG_CALL_resp FS?SMS-SUBMIT(User-Data-Header-Indicator= "The TP-UD field contains only the short message", User-Data= "the quick brown fox jumps over the lazy dog", User-Data-Length= 43) NOTE: The user data are transferred in the 7-bit default GSM encoding. The sequence of octets for this text string is "74h 74h 19h 14h AFh A7h C7h 6Bh 90h 58h FEh BEh BBh 41h E6h 37h 1Eh A4h AEh B7h E1h 73h D0h DBh 5Eh 96h 83h E8h E8h 32h 88h 1Dh D6h E7h 41h E4h F7h 19h" FS!SMS-SUBMIT-REPORT |
| Pass criteria: | The SMS-SUBMIT message is received with User-Data-Header-Indicator= "The TP-UD field contains only the short message", User-Data-Length= 43 (septetts), User-Data= "the quick brown fox jumps over the lazy dog" (in the 7-bit default GSM encoding). |
| Postamble: | POST_TESTER_RELEASE_VB |

38

7.1.4 Test purposes for SMS-SUBMIT-REPORT

| | UBS1_FT_OUT_SUBREP_01 |
|--------------------|--|
| Purpose: | Verify that the SM-TE, after having established an SMS call to the SM-SC and received an |
| • | SMS-SUBMIT-REPORT (indicating a successful reception by the SM-SC) in response to an |
| | SMS-SUBMIT message, indicates to the user that the SM sent was correctly received by the |
| | SM-SC. |
| Requirements refs: | TS 100 901 [3], 9.2.2.2 and 9.2.2.2a |
| Selection Cond.: | Sel_InformUserSubmissPos |
| Preamble: | PRE_OUTGOING |
| Test description: | FS?SMS-SUBMIT |
| - | FS!SMS-SUBMIT-REPORT |
| | CC?CALL_RELEASE_ind |
| | O!SUBM_RESULT_VERIF_req(SUBM_RES= TRUE) |
| | O?SUBM_RESULT_VERIF_conf(SUBM_RES= TRUE) |
| Pass criteria: | The operator confirms that the SM-TE has provided an indication to the user that the SM sent |
| | was correctly received by the SM-SC. |
| Postamble: | None |

| | UBS1_FT_OUT_SUBREP_02 |
|--------------------|--|
| Purpose: | Verify that the SM-TE, after having established an SMS call to the SM-SC and received an SMS-SUBMIT-REPORT (indicating an unsuccessful reception by the SM-SC) in response to an SMS-SUBMIT message, indicates to the user that the SM sent was not correctly received by the SM-SC (in case the terminal makes several submission attempts, verify that the indication is given to the user at least after the end of the last attempt). |
| Requirements refs: | TS 100 901 [3], 9.2.2.2, 9.2.2.2a and 9.2.3.22 |
| Selection Cond.: | Sel_InformUserSubmissNeg |
| Preamble: | PRE_OUTGOING |
| Test description: | FS?SMS-SUBMIT FS!SMS-SUBMIT-REPORT(Failure-Cause= "SC system failure") Number-of-actual-reattempts = 0 While Number-of-actual-reattempts < TSPX_NUM_REATTEMPTS CC?CALL_RELEASE_ind CC?OUTG_CALL_ind CC!OUTG_CALL_resp FS?SMS-SUBMIT(same as received for the first time) FS!SMS-SUBMIT(same as received for the first time) FS!SMS-SUBMIT.REPORT(Failure-Cause= "SC system failure") Increase Number-of-actual-reattempts by 1 End While CC?CALL_RELEASE_ind O!SUBM_RESULT_VERIF_req(SUBM_RES= FALSE) O?SUBM_RESULT_VERIF_conf(SUBM_RES= TRUE) (see note) |
| Pass criteria: | The SM-TE sends exactly TSPX_NUM_REATTEMPTS + 1 SMS-SUBMIT messages with the same contents. After having received the (TSPX_NUM_REATTEMPTS + 1)the SMS-SUBMIT-REPORT message the SM-TE indicates to the user that the SM sent was not correctly received by the SM-SC. |
| Postamble: | None |
| | NOTE: It is acceptable that the SM-TE indicates to the user that the SM sent was not correctly received by the SM-SC after each time the SMS-SUBMIT-REPORT (Failure-Cause= "SC system failure") has been received by the SM-TE, although this is not required. |

7.2 Test purposes for Incoming SMS call

7.2.1 Test purposes for SME subaddressing and Deliver Mode Identifier

| | UBS1_FT_INC_SUBADDRDMI_01 |
|--------------------|--|
| Purpose: | Verify that, if the Called SME Subaddress value contained in the CLI information sent to establish the SMS call is different from the values of each SME defined in the receiving SM-TE, the SM-TE does not accept the SMS call. |
| Requirements refs: | 5.2.2, 5.5.6 |
| Selection Cond.: | |
| Preamble: | PRE_INIT |
| Test description: | CC!INC_CALL_req(CLDTE= TSPX_SUT_DIGITS, SCADDR= TSPX_SC_ADDR, SMEID= TSPX_SME_ID_UNDEFINED, DMI= "0") START CALL_ACCEPT_TIMER (TSPX_CALL_ACCEPT_TIME) ?TIMEOUT CALL_ACCEPT_TIMER |
| Pass criteria: | The SM-TE does not accept the SMS call |
| Postamble: | None |

| | UBS1_FT_INC_SUBADDRDMI_02 |
|--------------------|---|
| Purpose: | Verify that the SM-TE, being in idle state and having sufficient memory for at least one SM, in case the Called SME Subaddress value contained in the CLI information sent to establish the SMS call is equal to one of the SME values defined in the receiving SM-TE and the Deliver Mode Identifier value contained in the CLI information sent to establish the SMS call is equal to 0, accepts the SMS call and the incoming SM is received by the SM-TE. |
| Requirements refs: | 5.2.2, 5.5.65.2.2, 5.5.6, table 3 |
| Selection Cond.: | |
| Preamble: | PRE_INC_DMI(DmiP= "0") |
| Test description: | CC?INC_CALL_conf FSISMS-DELIVER FS?SMS-DELIVER-REPORT CC!CALL_RELEASE_req O!SM_Reception_req O?SM_Reception_conf |
| Pass criteria: | The operator confirms that the new SM has been received by the SM-TE. |
| Postamble: | None |

| | UBS1_FT_INC_SUBADDRDMI_03 |
|--------------------|---|
| Purpose: | Verify that the SM-TE, being in idle state and having sufficient memory for at least one SM, in case the Called SME Subaddress value contained in the CLI information sent to establish the SMS call is equal to one of the SME values defined in the receiving SM-TE and the Deliver Mode Identifier value contained in the CLI information sent to establish the SMS call is equal to 1, accepts the SMS call and the incoming SM is received by the SM-TE. |
| Requirements refs: | 5.2.2, 5.5.65.2.2, 5.5.6, table 3 |
| Selection Cond.: | |
| Preamble: | PRE_INC_DMI(DmiP= "1") |
| Test description: | CC?INC_CALL_conf FS!SMS-DELIVER FS?SMS-DELIVER-REPORT CC!CALL_RELEASE_req O!SM_Reception_req O?SM_Reception_conf |
| Pass criteria: | The operator confirms that the new SM has been received by the SM-TE. |
| Postamble: | None |

| | UBS1_FT_INC_SUBADDRDMI_04 |
|--------------------|--|
| Purpose: | Verify that the SM-TE, being in idle state and having sufficient memory for at least one SM, in case the Called SME Subaddress value contained in the CLI information sent to establish the SMS call is equal to one of the SME values defined in the receiving SM-TE and the Deliver Mode Identifier value contained in the CLI information sent to establish the SMS call is equal to 2 or 3 or9, does not accept the call and after some time it calls back the SM-SC. Verify also that the number dialled by the SM-TE (the SME contained in the SM-TE) is the SM-SC number extended by the respective SME Subaddress and the DMI received in the triggering SMS call. |
| Requirements refs: | 5.2.2, 5.5.65.2.2, 5.5.6, table 3, A.2.1 |
| Selection Cond.: | |
| Preamble: | PRE_INC_DMI(DmiP= "2") |
| Test description: | START CALL_ACCEPT_TIMER (TSPX_CALL_ACCEPT_TIME) ?TIMEOUT CALL_ACCEPT_TIMER START CALL_BACK_TIMER (TSPX_CALL_BACK_TIME) CC?OUTG_CALL_ind(SCADDR= TSPX_SC_ADDR, SMEID= TSPX_SUT_SUBADDR, DMI= "2") CC!OUTG_CALL_resp FS!SMS-DELIVER FS?SMS-DELIVER-REPORT |
| Pass criteria: | The SM-TE does not accept the call and after some time it calls back the SM-SC. The number dialled by the SM-TE, when calling back the SM-SC, is the SM-SC number extended by the respective SME Subaddress and the DMI received in the triggering SMS call. |
| Postamble: | POST_TESTER_RELEASE_VB |

| | UBS1_FT_INC_SUBADDRDMI_05 |
|--------------------|--|
| Purpose: | Verify that the SM-TE, being in idle state and having not sufficient memory for at least one SM, in case the Called SME Subaddress value contained in the CLI information sent to establish the SMS call is equal to one of the SME values defined in the receiving SM-TE and the Deliver Mode Identifier value contained in the CLI information sent to establish the SMS call is equal to 0, accepts the SMS call and rejects the SM sending the SMS-DELIVER-REPORT (with parameter value TP-FCS="SIM SMS storage full") TL message indicating an unsuccessful SM reception. |
| Requirements refs: | 5.2.2, 5.5.65.2.2, 5.5.6, table 3, |
| | TS 100 901 [3], 9.2.2.1a (i) and 9.2.3.22 |
| Selection Cond.: | |
| Preamble: | PRE_MEM_FULL |
| Test description: | CC!INC_CALL_req(CLDTE= TSPX_SUT_DIGITS, SCADDR= TSPX_SC_ADDR, SMEID= TSPX_SUT_SUBADDR, DMI= "0") CC?INC_CALL_conf FS!SMS-DELIVER FS?SMS-DELIVER-REPORT(Failure-Cause = SIM SMS storage full) CC?CALL_RELEASE_ind O!SM_Reception_req O?SM_Reception_conf(RECEPT_IND= FALSE) |
| Pass criteria: | The SM-TE accepts the SMS call and rejects the SM sending the SMS-DELIVER-REPORT (with parameter value TP-FCS="SIM SMS storage full") TL message indicating an unsuccessful SM reception. |
| Postamble: | None |

| | UBS1_FT_INC_SUBADDRDMI_06 |
|--------------------|--|
| Purpose: | Verify that the SM-TE, being in idle state and having not sufficient memory for at least one SM, in case the Called SME Subaddress value contained in the CLI information sent to establish the SMS call is equal to one of the SME values defined in the receiving SM-TE and the Deliver Mode Identifier value contained in the CLI information sent to establish the SMS call is equal to 1, does not accept the SMS call. |
| Requirements refs: | 5.2.2, 5.5.6, table 3 |
| Selection Cond.: | |
| Preamble: | PRE_MEM_FULL |
| Test description: | CC!INC_CALL_req(CLDTE= TSPX_SUT_DIGITS, SCADDR= TSPX_SC_ADDR, SMEID= TSPX_SUT_SUBADDR, DMI= "1") START CALL_ACCEPT_TIMER (TSPX_CALL_ACCEPT_TIME) ?TIMEOUT CALL_ACCEPT_TIMER |
| Pass criteria: | The SM-TE does not accept the SMS call. |
| Postamble: | None |

| | UBS1_FT_INC_SUBADDRDMI_07 |
|--------------------|--|
| Purpose: | Verify that the SM-TE, being in idle state and having not sufficient memory for at least one SM, in case the Called SME Subaddress value contained in the CLI information sent to establish the SMS call is equal to one of the SME values defined in the receiving SM-TE and the Deliver Mode Identifier value contained in the CLI information sent to establish the SMS call is equal to 2 or 3 or9, does not accept the SMS call. Verify also that in the optional case that the SM-TE calls back the SM-SC after some time after the user has deleted one or more SMs stored in its memory, the number dialled by the SM-TE (the SME contained in the SM-TE) is the SM-SC number extended by the respective SME Subaddress and the DMI received in the triggering SMS call. |
| Requirements refs: | 5.2.2, 5.5.6, table 3, A.2.1 |
| Selection Cond.: | |
| Preamble: | PRE_MEM_FULL |
| Test description: | CC!INC_CALL_req(CLDTE= TSPX_SUT_DIGITS, SCADDR= TSPX_SC_ADDR, SMEID= TSPX_SUT_SUBADDR, DMI= "2") START CALL_ACCEPT_TIMER (TSPX_CALL_ACCEPT_TIME) ?TIMEOUT CALL_ACCEPT_TIMER O!EMPTY_MEM_req O?EMPTY_MEM_ind START CALL_BACK_TIMER (TSPX_CALL_BACK_TIME) CC?OUTG_CALL_ind(SCADDR= TSPX_SC_ADDR, SMEID= TSPX_SUT_SUBADDR, DMI= "2") CC!OUTG_CALL_resp FS!SMS-DELIVER FS?SMS-DELIVER-REPORT CC!CALL_RELEASE_req ?TIMEOUT CALL_BACK_TIMER |
| Pass criteria: | The SM-TE does not accept the SMS call. Moreover, in the optional case that the SM-TE, after the user has deleted one or more SMs stored in its memory, calls back the SM-SC after some time, the number dialled by the SM-TE is the SM-SC number extended by the respective SME Subaddress and the DMI received in the triggering SMS call. |
| Postamble: | None |

| | UBS1_FT_INC_SUBADDRDMI_08 |
|--------------------|--|
| Purpose: | Verify that, if the SM-TE is busy and supports Off-Hook CLIP, in case the Called SME Subaddress value contained in the CLI information sent to establish the SMS call is equal to one of the SME values defined in the receiving SM-TE and the Deliver Mode Identifier value contained in the CLI information sent to establish the SMS call is equal to 0, the SM-TE does not accept the SMS call and does not call back the SM-SC later. |
| Requirements refs: | 5.2.2, 5.5.6, table 3 |
| Selection Cond.: | Sel_ReceiveCliBusy |
| Preamble: | PRE_BUSY |
| Test description: | CC!INC_CALL_req(CLDTE= TSPX_SUT_DIGITS, SCADDR= TSPX_SC_ADDR, SMEID= TSPX_SUT_SUBADDR, DMI= "0") START CALL_BACK_TIMER (TSPX_CALL_BACK_TIME) ?TIMEOUT CALL_BACK_TIMER |
| Pass criteria: | The SM-TE does not accept the SMS call and does not call back the SM-SC later. |
| Postamble: | None |

| | UBS1_FT_INC_SUBADDRDMI_09 |
|--------------------|---|
| Purpose: | Verify that, if the SM-TE is busy and supports Off-Hook CLIP, in case the Called SME Subaddress value contained in the CLI information sent to establish the SMS call is equal to one of the SME values defined in the receiving SM-TE and the Deliver Mode Identifier value contained in the CLI information sent to establish the SMS call is equal to 1, the SM-TE does not |
| | accept the SMS call and does not call back the SM-SC later. |
| Requirements refs: | 5.2.2, 5.5.6, table 3 |
| Selection Cond.: | Sel_ReceiveCliBusy |
| Preamble: | PRE_BUSY |
| Test description: | CC!INC_CALL_req(CLDTE= TSPX_SUT_DIGITS, SCADDR= TSPX_SC_ADDR, SMEID= TSPX_SUT_SUBADDR, DMI= "1") START CALL_BACK_TIMER (TSPX_CALL_BACK_TIME) ?TIMEOUT CALL_BACK_TIMER |
| Pass criteria: | The SM-TE does not accept the SMS call and does not call back the SM-SC later. |
| Postamble: | None |

| 43 | |
|----|--|
| | |

| | UBS1_FT_INC_SUBADDRDMI_10 |
|--------------------|--|
| Purpose: | Verify that, if the SM-TE is busy and supports Off-Hook CLIP, in case the Called SME |
| ruipose. | Subaddress value contained in the CLI information sent to establish the SMS call is equal to one |
| | of the SME values defined in the receiving SM-TE and the Deliver Mode Identifier value |
| | |
| | contained in the CLI information sent to establish the SMS call is equal to 2 or 3 or9, the |
| | SM-TE does not accept the SMS call. Verify also that in the optional case that the SM-TE calls |
| | back the SM-SC after some time after the SM-TE gets back to the idle state, the number dialled |
| | by the SM-TE (the SME contained in the SM-TE) is the SM-SC number extended by the |
| Dequiremente refe | respective SME Subaddress and the DMI received in the triggering SMS call. |
| Requirements refs: | 5.2.2, 5.5.6 table 3 |
| Selection Cond.: | Sel_ReceiveCliBusy |
| Preamble: | PRE_CLEAR_MEM |
| Test description: | O!BUSY_req |
| | Number-of-calls = 0 |
| | While Number-of-calls < TSPX_NUM_PHONE_CALLS |
| | CC?OUTG_CALL_ind(SCADDR= ?, SMEID= OMIT, DMI= OMIT) |
| | CC!OUTG_CALL_resp |
| | Increase Number-of-calls by 1 |
| | Wait a while |
| | End While |
| | CC!INC_CALL_req(CLDTE= TSPX_SUT_DIGITS, SCADDR= TSPX_SC_ADDR, SMEID= |
| | TSPX_SUT_SUBADDR, DMI= "2") |
| | START CALL_ACCEPT_TIMER (TSPX_CALL_ACCEPT_TIME) |
| | ?TIMEOUT CALL_ACCEPT_TIMER |
| | CC!CALL_RELEASE_req |
| | Wait a while |
| | START CALL_BACK_TIMER (TSPX_CALL_BACK_TIME) |
| | CC?OUTG_CALL_ind(SCADDR= TSPX_SC_ADDR, SMEID= TSPX_SUT_SUBADDR, DMI= |
| | "2") |
| | CC!OUTG_CALL_resp |
| | FS!SMS-DELIVER |
| | FS?SMS-DELIVER-REPORT |
| | CC!CALL_RELEASE_req |
| | ?TIMEOUT CALL_BACK_TIMER |
| Pass criteria: | The SM-TE does not accept the SMS call. Moreover, in the optional case that the SM-TE, after it |
| | gets back to the idle state, call backs the SM-SC after some time, the number dialled by the SM- |
| | TE is the SM-SC number extended by the respective SME Subaddress and the DMI received in |
| | the triggering SMS call. |
| Postamble: | None |
| | |

7.2.2 Test purposes for SMS-STATUS-REPORT reception

| | UBS1 FT INC STATUSREP 01 |
|--------------------|--|
| Purpose: | Verify that the SM-TE, after having established an SMS call and sent an SM containing a status report request (using the Status-Report-Request parameter with value "A status report is requested" in the SMS-SUBMIT TL message) and received afterwards an SMS call bearing an Status Report with the information concerning the outcome at the recipient of the SM previously sent (via the SMS-STATUS-REPORT TL message), makes this information available to the user. |
| Requirements refs: | TS 100 901 [3], 9.2.2.2, 9.2.2.3 and 9.2.3.5 |
| Selection Cond.: | Sel_StatusRepReq |
| Preamble: | PRE_INIT |
| Test description: | O!OUTGOING_CALL_req(STATUSREPREQ= 1) CC?OUTG_CALL_ind CC!OUTG_CALL_resp FS?SMS-SUBMIT(Status-Report-Request= "A status report is requested") FS!SMS-SUBMIT-REPORT CC!CALL_RELEASE_req Wait a while O!EMPTY_MEM_req O?EMPTY_MEM_ind CC!INC_CALL_req CC?INC_CALL_conf FS!SMS-STATUS-REPORT(User-Data-Header-Indicator= "The TP-UD field contains only the short message", User-Data-Length= 53, User-Data= Standardized text ("your message was correctly delivered at the recipient"), Status= "Short message received by the SME") FS?SMS-DELIVER-REPORT CC!CALL_RELEASE_req O!STAT_REP_INF_VERIF_req O?STAT_REP_INF_VERIF_conf |
| Pass criteria: | The operator confirms that the information about the outcome at the recipient of the SM previously sent is made available to the user. This information may be based on the received Status value or the received text. |
| Postamble: | None |

7.2.3 Test purposes for SM text decoding

| | UBS1_FT_INC_TEXTDEC_01 |
|--------------------|---|
| Purpose: | Verify that the SM-TE, having received an SMS-DELIVER TL message containing no user data header (i.e. with User-Data-Header-Indicator parameter value set to 0) and with the User-Data parameter containing the sequence of bytes: "74h 74h 19h 14h AFh A7h C7h 6Bh 90h 58h FEh BEh BBh 41h E6h 37h 1Eh A4h AEh B7h E1h 73h D0h DBh 5Eh 96h 83h E8h E8h 32h 88h 1Dh D6h E7h 41h E4h F7h 19h", displays to the user, when reading the SM, the following text: "the quick brown fox jumps over the lazy dog". |
| Requirements refs: | TS 100 900 [2], TS 100 901 [3], 9.2.2.1, 9.2.3.23 and 9.2.3.24 |
| Selection Cond.: | |
| Preamble: | PRE_INC_DMI(DmiP= "0") |
| Test description: | CC?INC_CALL_conf FS!SMS-DELIVER(User-Data-Header-Indicator= "The TP-UD field contains only the short message", User-Data-Length= 43, User-Data= Standardized text ("the quick brown fox")) (see note) FS?SMS-DELIVER-REPORT CC!CALL_RELEASE_req O!DISPL_INF_VERIF_req(TXT= "the quick brown fox jumps over the lazy dog") O?DISPL_INF_VERIF_conf |
| Pass criteria: | The operator confirms that the SM-TE displays to the user, when reading the latest received SM, the indicated standardized text. |
| Postamble: | None |
| | NOTE: The user data are transferred in the 7-bit default GSM encoding. The sequence of octets for this text string is "74h 74h 19h 14h AFh A7h C7h 6Bh 90h 58h FEh BEh BBh 41h E6h 37h 1Eh A4h AEh B7h E1h 73h D0h DBh 5Eh 96h 83h E8h E8h 32h 88h 1Dh D6h E7h 41h E4h F7h 19h" |

| | UBS1 FT INC TEXTDEC 02 |
|--------------------|---|
| Purpose: | Verify that the SM-TE, having received an SMS-DELIVER TL message containing no user data header (i.e. with User-Data-Header-Indicator parameter value set to 0) and with User-Data parameter containing the sequence of bytes: "9Bh 32h", displays the Euro symbol. |
| Requirements refs: | TS 100 900 [2], TS 100 901 [3], 9.2.2.1, 9.2.3.23 and 9.2.3.24 |
| Selection Cond.: | Sel_ExtCharSet |
| Preamble: | PRE_INC_DMI(DmiP= "0") |
| Test description: | CC?INC_CALL_conf FS!SMS-DELIVER(User-Data-Header-Indicator= "The TP-UD field contains only the short message", User-Data-Length= 2, User-Data= <euro symbol="">) (see note) FS?SMS-DELIVER-REPORT CC!CALL_RELEASE_req 0!DISPL_INF_VERIF_req(TXT= "<euro symbol="">") 0?DISPL_INF_VERIF_conf</euro></euro> |
| Pass criteria: | The operator confirms that the SM-TE displays to the user, when reading the latest received SM, the EURO symbol (and no other symbol or text). |
| Postamble: | None |
| | NOTE: The user data are transferred in the 7-bit default GSM encoding and using the extended character set. The sequence of octets for this text string is "9Bh 32h". |

45

7.2.4 Test purposes for more than one SM in one call

| | UBS1_FT_INC_MORESMS_01 |
|--------------------|---|
| Purpose: | Verify that the SM-TE correctly receives two straight-forward SMs within the same SMS call. |
| Requirements refs: | A.2.3 |
| Selection Cond.: | Sel_ReceiveMoreSMs |
| Preamble: | PRE_INC_DMI(DmiP= "0") |
| Test description: | CC?INC_CALL_conf FS!SMS-DELIVER (More-Messages-to Send = "More messages are waiting for the MS in this SC") FS?SMS-DELIVER-REPORT Wait a while FS!SMS-DELIVER FS?SMS-DELIVER-REPORT CC!CALL_RELEASE_req O!SM_Reception2_req |
| | O?SM_Reception2_conf |
| Pass criteria: | Indication by the operator that the two latest incoming SMs within the same SMS call have been received by the SM-TE. |
| Postamble: | None |

7.2.5 Test purposes for SM Replace

| | UBS1_FT_INC_SMREPLACE_01 |
|--------------------|--|
| Purpose: | Verify that the SM-TE, having enough memory to store at least 1 SM, replaces an SM previously received with a new SM of the same type (i.e. with the same Originating-Address parameter value as the previous SMS-DELIVER message and with Protocol Identifier parameter identifying |
| | the same Replace Short Message TypeX as the previous SMS-DELIVER message) and indicates the reception of a new message to the user. |
| Requirements refs: | TS 100 901 [3], 9.2.2.1 and 9.2.3.9 |
| Selection Cond.: | Sel_SMReplace |
| Preamble: | PRE_INC_DMI(DmiP= "0") |
| Test description: | CC?INC_CALL_conf FS!SMS-DELIVER(Protocol-Identifier= (Assignment of bits 50= "01"b, bits 50= "000001"b (Replace Short Message Type 1)), User-Data= "Short message to be replaced", User-Data- Length= 28) FS?SMS-DELIVER-REPORT CC!CALL_RELEASE_req O!DISPL_INF_VERIF_req(TXT= "Short message to be replaced") |
| | O?DISPL_INF_VERIF_conf Wait a while CC!INC_CALL_req(DMI= "0") CC?INC_CALL_conf FS!SMS-DELIVER(Protocol-Identifier= (Assignment of bits 50= "01"b, bits 50= "000001"b (Replace Short Message Type 1)), User-Data= "Replacing Short message", User-Data-Length= 23) |
| | FS?SMS-DELIVER-REPORT CC?CALL_RELEASE_ind O!DISPL_INF_VERIF_req(TXT= "Replacing Short message", REPINFO= 1) O?DISPL_INF_VERIF_conf |
| Pass criteria: | The operator confirms that the first SM has been received with the specified text, and the second SM has been received with the specified text, replacing the first SM. |
| Postamble: | None |

7.2.6 Test purposes for SMS-DELIVER-REPORT

| | UBS1_FT_INC_DELIVERREP_01 |
|--------------------|--|
| Durrage | |
| Purpose: | Verify that the SM-TE, being not in the memory full state, sends in response to a correct SMS- |
| | DELIVER TL message containing a straight-forward SM, an SMS-DELIVER-REPORT message |
| | indicating a successful SM reception. Verify also that the format of the SMS-DELIVER-REPORT |
| | is compliant to TS 100 901 [3] (V7.4.0) 9.2.2.1a (ii). |
| Requirements refs: | 5.3.3.1, TS 100 901 [3], 9.2.2.1a (ii) |
| Selection Cond.: | |
| Preamble: | PRE_DELIVER |
| Test description: | FS?SMS-DELIVER-REPORT(User-Data-Header-Indicator= ?, Parameter-Indicator= (Protocol- |
| | Identifier presence= ?, Data-Coding-Scheme presence= ?, User-Data/User-Data-Length |
| | presence= ?), Protocol-Identifier= *, Data-Coding-Scheme= *, User-Data-Length= compatible |
| | with User-Data (if present), User-Data= *) |
| Pass criteria: | The following checks are made with respect to the presence of the SMS-DELIVER-REPORT TL |
| | parameters and values of fields contained in these parameters: |
| | 1) The User-Data-Header-Indicator bit is not checked; |
| | 2) The Parameter-Indicator may indicate presence or non-presence of the Protocol-Identifier, |
| | Data-Coding-Scheme and User-Data-Length/User-Data parameters; |
| | 3) The Protocol-Identifier parameter shall be present exactly when the Protocol-Identifier |
| | parameter indicates its presence; in this case it may have any defined value; |
| | 4) The Data-Coding-Scheme parameter shall be present exactly when the Protocol-Identifier |
| | parameter indicates its presence; in this case it may have any defined value; |
| | 5) The User-Data-Length shall be present exactly when the Protocol-Identifier parameter |
| | indicates its presence; in this case it shall be compatible with the user data contents; |
| | 6) The User-Data shall be present exactly when the Protocol-Identifier parameter indicates |
| | its presence; in this case it may have any value. |
| Postamble: | POST_TESTER_RELEASE_VB |

| | UBS1_FT_INC_DELIVERREP_02 |
|--------------------|--|
| Purpose: | Verify that the SM-TE, after having established an SMS call and sent an SM containing a status report request (using the Status-Report-Request parameter with value "A status report is requested" in the SMS-SUBMIT TL message) and having received afterwards, being not in the memory full state, a Status Report (via the SMS-STATUS-REPORT TL message), acknowledges the reception of the SMS-STATUS-REPORT TL message by an SMS-DELIVER-REPORT message indicating the successful reception of the status report. Verify also that the format of the SMS-DELIVER-REPORT is compliant to TS 100 901 [3], 9.2.2.1a (ii). |
| Requirements refs: | 5.3.3.1 TS 100 901 [3], 9.2.2.1a (ii), 9.2.2.2, 9.2.2.3 and 9.2.3.5 |
| Selection Cond.: | Sel_StatusRepReq |
| Preamble: | PRE_INIT |
| Test description: | O!OUTGOING_CALL_req(STATUSREPREQ= 1) CC?OUTG_CALL_ind CC!OUTG_CALL_resp FS?SMS-SUBMIT(Status-Report-Request= "A status report is requested") FS!SMS-SUBMIT.REPORT CC?CALL_RELEASE_ind Wait a while O!EMPTY_MEM_req O?EMPTY_MEM_req CC?INC_CALL_req CC?INC_CALL_req CC?INC_CALL_conf FS!SMS-STATUS-REPORT(User-Data-Header-Indicator= "The TP-UD field contains only the short message", User-Data-Length= 53, User-Data= Standardized text ("your message was correctly delivered at the recipient"), Status= "Short message received by the SME") FS?SMS-DELIVER-REPORT(User-Data-Header-Indicator= ?, Parameter-Indicator= (Protocol- Identifier presence= ?, Data-Coding-Scheme presence= ?, User-Data/User-Data-Length presence= ?), Protocol-Identifier= (Assignment of bits 50= "00"b, bits 50= "0000"b (straightforward simple SM transfer)) if present, Data-Coding-Scheme= (General data coding, uncompressed, no message class meaning, GSM 7 bit default alphabet) if present, User-Data- Length= compatible with User-Data (if present), User-Data= *) |
| Pass criteria: | The following checks are made with respect to the presence of the SMS-DELIVER-REPORT TL parameters and values of fields contained in these parameters: The User-Data-Header-Indicator bit is not checked; The Parameter-Indicator may indicate presence or non-presence of the Protocol-Identifier, Data-Coding-Scheme and User-Data-Length/User-Data parameters; The Protocol-Identifier parameter shall be present exactly when the Protocol-Identifier parameter indicates its presence; in this case it may have any defined value; The Data-Coding-Scheme parameter shall be present exactly when the Protocol-Identifier parameter indicates its presence; in this case it may have any defined value; The User-Data-Length shall be present exactly when the Protocol-Identifier parameter indicates its presence; in this case it may have any defined value; The User-Data-Length shall be present exactly when the Protocol-Identifier parameter indicates its presence; in this case it may have any defined value; The User-Data-Length shall be present exactly when the Protocol-Identifier parameter indicates its presence; in this case it may have any defined value; The User-Data shall be present exactly when the Protocol-Identifier parameter indicates its presence; in this case it shall be compatible with the user data contents; The User-Data shall be present exactly when the Protocol-Identifier parameter indicates its presence; in this case it shall be compatible with the user data contents; |
| Postamble: | POST_TESTER_RELEASE_VB |

Annex A (informative): Bibliography

ISO/IEC 9646-7: "Information technology - Open Systems Interconnection - Conformance testing methodology and framework - Part 7: Implementation Conformance Statements".

48

History

| Document history | | |
|------------------|---------------|---|
| V1.1.1 | December 2002 | Membership Approval Procedure MV 20030207: 2002-12-10 to 2003-02-07 |
| | | |
| | | |
| | | |
| | | |

49