
# Draft EN 300 061-3 V1.2.3 (1998-02)

European Standard (Telecommunications series)

Integrated Services Digital Network (ISDN); Subaddressing (SUB) supplementary service; Digital Subscriber Signalling System No. one (DSS1) protocol; Part 3: Test Suite Structure and Test Purposes (TSS&TP) specification for the user



Reference

REN/SPS-05145-I-3 (0kcr0iq0.PDF)

Keywords

ISDN, DSS1, supplementary service, SUB, testing, TSS&TP, user

### ETSI Secretariat

Postal address F-06921 Sophia Antipolis Cedex - FRANCE

Office address

650 Route des Lucioles - Sophia Antipolis Valbonne - FRANCE Tel.: +33 4 92 94 42 00 Fax: +33 4 93 65 47 16 Siret N° 348 623 562 00017 - NAF 742 C Association à but non lucratif enregistrée à la Sous-Préfecture de Grasse (06) N° 7803/88

X.400

c= fr; a=atlas; p=etsi; s=secretariat

Internet

secretariat@etsi.fr http://www.etsi.fr

No part may be reproduced except as authorized by written permission. The copyright and the foregoing restriction extend to reproduction in all media.

> © European Telecommunications Standards Institute 1998. All rights reserved.

# Contents

Intell	lectual Property Rights	4
Forev	word	4
1	Scope	5
2	Normative references	5
3 3.1 3.2	Definitions Definitions related to conformance testing Definitions related to EN 300 061-1	6
4	Abbreviations	7
5	Test Suite Structure (TSS)	7
6 6.1 6.1.2 6.1.3 6.1.4 6.2 6.2.1 6.2.1 6.2.2 6.2.2	Source of TP definition TP structure Test strategy User TPs for SUB User (S/T) 1 Valid behaviour User (T) 1 Valid behaviour	7 7 8 8 8 8 8 8 8 8 8 8 8 8 8 8 8 8 9 9 9
7	Compliance	9
8	Requirements for a comprehensive testing service	
Anne	ex A (informative): Additional test purposes for the calling user (S/T	or T)11
Anne	ex B (informative): Changes with respect to the previous ETS 300 06	1-312
Histo	ory	

## Intellectual Property Rights

IPRs essential or potentially essential to the present document may have been declared to ETSI. The information pertaining to these essential IPRs, if any, is publicly available for **ETSI members and non-members**, and can be found in ETR 314: "Intellectual Property Rights (IPRs); Essential, or potentially Essential, IPRs notified to ETSI in respect of ETSI standards", which is available **free of charge** from the ETSI Secretariat. Latest updates are available on the ETSI Web server (http://www.etsi.fr/ipr).

Pursuant to the ETSI Interim IPR Policy, no investigation, including IPR searches, has been carried out by ETSI. No guarantee can be given as to the existence of other IPRs not referenced in ETR 314 (or the updates on http://www.etsi.fr/ipr) which are, or may be, or may become, essential to the present document.

## Foreword

This European Standard (Telecommunications series) has been produced by ETSI Technical Committee Signalling Protocols and Switching (SPS), and is now submitted for the ETSI standards One-step Approval Procedure.

The present document is part 3 of a multi-part standard covering the Digital Subscriber Signalling System No. one (DSS1) protocol specification for the Integrated Services Digital Network (ISDN) Subaddressing (SUB) supplementary service, as described below:

- Part 1: "Protocol specification";
- Part 2: "Protocol Implementation Conformance Statement (PICS) proforma specification";
- Part 3: "Test Suite Structure and Test Purposes (TSS&TP) specification for the user";
- Part 4: "Abstract Test Suite (ATS) and partial Protocol Implementation eXtra Information for Testing (PIXIT) proforma specification for the user";
- Part 5: "Test Suite Structure and Test Purposes (TSS&TP) specification for the network";
- Part 6: "Abstract Test Suite (ATS) and partial Protocol Implementation eXtra Information for Testing (PIXIT) proforma specification for the network".

The present version updates the references to the basic call specifications.

Proposed national transposition dates				
Date of latest announcement of this EN (doa):	3 months after ETSI publication			
Date of latest publication of new National Standard or endorsement of this EN (dop/e):	6 months after doa			
Date of withdrawal of any conflicting National Standard (dow):	6 months after doa			

## 1 Scope

This third part of EN 300 061 specifies the Test Suite Structure and Test Purposes (TSS&TP) for the User side of the T reference point or coincident S and T reference point (as defined in ITU-T Recommendation I.411 [6]) of implementations conforming to the stage three standard for the Subaddressing (SUB) supplementary service for the pan-European Integrated Services Digital Network (ISDN) by means of the Digital Subscriber Signalling System No. one (DSS1) protocol, EN 300 061-1 [1].

A further part of this EN specifies the Abstract Test Suite (ATS) and partial Protocol Implementation eXtra Information for Testing (PIXIT) proforma based on the present document. Other parts specify the TSS&TP and the ATS and partial PIXIT proforma for the Network side of the T reference point or coincident S and T reference point of implementations conforming to EN 300 061-1 [1].

## 2 Normative references

References may be made to:

- a) specific versions of publications (identified by date of publication, edition number, version number, etc.), in which case, subsequent revisions to the referenced document do not apply; or
- b) all versions up to and including the identified version (identified by "up to and including" before the version identity); or
- c) all versions subsequent to and including the identified version (identified by "onwards" following the version identity); or
- d) publications without mention of a specific version, in which case the latest version applies.

ISDN and the means to describe them".

A non-specific reference to an ETS shall also be taken to refer to later versions published as an EN with the same number.

[1]	EN 300 061-1 (V1.2): "Integrated Services Digital Network (ISDN); Subaddressing (SUB) supplementary service; Digital Subscriber Signalling System No. one (DSS1) protocol; Part 1: Protocol specification".
[2]	EN 300 061-2 (V1.2): "Integrated Services Digital Network (ISDN); Subaddressing (SUB) supplementary service; Digital Subscriber Signalling System No. one (DSS1) protocol; Part 2: Protocol Implementation Conformance Statement (PICS) proforma specification".
[3]	ISO/IEC 9646-1: "Information Technology - OSI Conformance Testing Methodology and Framework; Part 1: General Concepts".
[4]	ISO/IEC 9646-2: "Information Technology - OSI Conformance Testing Methodology and Framework; Part 2: Abstract Test Suite specification".
[5]	ISO/IEC 9646-3: "Information Technology - OSI Conformance Testing Methodology and Framework; Part 3: The Tree and Tabular Combined Notation".
[6]	ITU-T Recommendation I.411 (1993): "ISDN user-network interfaces - Reference configurations".
[7]	EN 300 403-1: "Integrated Services Digital Network (ISDN); Digital Subscriber Signalling System No. one (DSS1) protocol; Signalling network layer for circuit-mode basic call control; Part 1: Protocol specification [ITU-T Recommendation Q.931 (1993), modified]".
[8]	ITU-T Recommendation I.112: "Vocabulary and terms for ISDNs".
[9]	CCITT Recommendation E.164: "Numbering plan for the ISDN era".
[10]	ITU-T Recommendation I.210: "Principles of the telecommunication services supported by an

## 3 Definitions

For the purposes of the present document, the following definitions apply:

## 3.1 Definitions related to conformance testing

abstract test case: Refer to ISO/IEC 9646-1 [3].

Abstract Test Suite (ATS): Refer to ISO/IEC 9646-1 [3].

**active test:** A test case where the IUT is required to send a particular message, but not in reaction to a received message. This would usually involve the use of PIXIT information to see how this message can be generated and quite often is specified in an ATS using an implicit send event.

Implementation Under Test (IUT): Refer to ISO/IEC 9646-1 [3].

implicit send event: Refer to ISO/IEC 9646-3 [5].

lower tester: Refer to ISO/IEC 9646-1 [3].

**passive test:** A test case where the IUT is required to respond to a protocol event (e.g. received message) with another protocol event (sends message) and normally does not require any special operator intervention such as is associated with the implicit send event.

point of control and observation: Refer to ISO/IEC 9646-1 [3].

Protocol Implementation Conformance Statement (PICS): Refer to ISO/IEC 9646-1 [3].

PICS proforma: Refer to ISO/IEC 9646-1 [3].

Protocol Implementation eXtra Information for Testing (PIXIT): Refer to ISO/IEC 9646-1 [3].

PIXIT proforma: Refer to ISO/IEC 9646-1 [3].

system under test: Refer to ISO/IEC 9646-1 [3].

Test Purpose (TP): Refer to ISO/IEC 9646-1 [3].

## 3.2 Definitions related to EN 300 061-1

Integrated Services Digital Network (ISDN): See ITU-T Recommendation I.112 [8], definition 308.

**ISDN number:** A number conforming to the numbering plan and structure specified in CCITT Recommendation E.164 [9].

**served user:** The user of a particular ISDN number who has subscribed to the subaddressing information in association with incoming calls. The served user is also known as the called user.

service; telecommunication service: See ITU-T Recommendation I.112 [8], definition 201.

supplementary service: See ITU-T Recommendation I.210 [10], subclause 2.4.

**user:** The DSS1 protocol entity at the User side of the user-network interface where a T reference point or coincident S and T reference point applies.

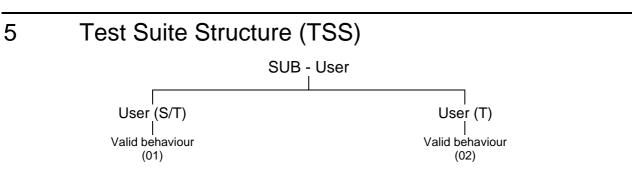
**user** (S/T): The DSS1 protocol entity at the User side of the user-network interface where a coincident S and T reference point applies.

**user (T):** The DSS1 protocol entity at the User side of the user-network interface where a T reference point applies (User is the Private ISDN).

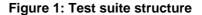
## 4 Abbreviations

For the purposes of the present document, the following abbreviations apply:

ATM	Abstract Test Method
ATS	Abstract Test Suite
BC	Bearer Capability
DSS1	Digital Subscriber Signalling System No. one
ISDN	Integrated Services Digital Network
IUT	Implementation Under Test
PICS	Protocol Implementation Conformance Statement
PIXIT	Protocol Implementation eXtra Information for Testing
SUB	Subaddressing
TP	Test Purpose
TSS	Test Suite Structure
U00	Null call state



NOTE 1: Numbers in brackets represent group numbers and are used in TP identifiers. NOTE 2: This TSS reflects only the normative part of the document.



## 6 Test Purposes (TP)

### 6.1 Introduction

For each test requirement a TP is defined.

### 6.1.1 TP naming convention

TPs are numbered, starting at 001, within each group. Groups are organized according to the TSS. Additional references are added to identify the actual test suite and whether it applies to the network or the user (see table 1).

Identifier: <ss>_<iut><group>_<nnn></nnn></group></iut></ss>					
<\$\$>	=	supplementary service: e.g. "SUB"			
<iut></iut>	=	type of IUT:	U N	User Network	
<group></group>	=	group	2 digit field	representing group reference according to TSS	
<nnn></nnn>	=	sequential number	(001-999)		

Table 1	: TP	identifier	naming	convention	scheme
---------	------	------------	--------	------------	--------

## 6.1.2 Source of TP definition

The TPs are based on EN 300 061-1 [1].

### 6.1.3 TP structure

Each TP has been written in a manner which is consistent with all other TPs. The intention of this is to make the TPs more readable and checkable. A particular structure has been used and this is illustrated in table 2. This table should be read in conjunction with any TP, i.e. use a TP as an example to fully understand the table.

TP part	Text	Example				
Header	<identifier> tab</identifier>	see table 1				
	<paragraph base="" ets="" in="" number=""> tab</paragraph>	subclause 0.0.0				
	<pics reference=""> tab</pics>	XY 0.0				
	<condition> CR</condition>	mandatory, optional, conditional				
Stimulus	Ensure that the IUT in the					
	<basic call="" state=""></basic>	U00, U10, etc.				
	<trigger> see below for message structure</trigger>	receiving a XXXX message				
	or <goal></goal>	to request a				
Reaction	<action></action>	sends, saves, does, etc.				
	<conditions></conditions>	using en bloc sending,				
	if the action is sending					
	see below for message structure					
	<next action="">, etc.</next>					
	and enters < supplementary service state>					
	and/or and remains in the same state(s)					
Message	<message type=""></message>	SETUP, FACILITY, CONNECT,				
structure	message containing a					
	a) <info element=""></info>	Bearer capability, Facility,				
	information element with					
	b) a <field name=""></field>					
	encoded as <i>or</i> including					
	<coding field="" of="" the=""> and back to a or b,</coding>					
NOTE: T	NOTE: Text in italics will not appear in TPs and text between <> is filled in for each TP and may differ from one					
TP to the next.						

Table 2: Structure of a single TP

### 6.1.4 Test strategy

As the base standard EN 300 061-1 [1] contains no explicit requirements for testing, the TPs were generated as a result of an analysis of the base standard and the PICS specification EN 300 061-2 [2]. The criteria applied include the following:

- only the requirements from the point of view of the T or coincident S and T reference point are considered;
- whether or not a test case can be built from the TP is not considered.

## 6.2 User TPs for SUB

All PICS items referred to in this subclause are as specified in EN 300 061-2 [2] unless indicated otherwise by another numbered reference.

### 6.2.1 User (S/T)

### 6.2.1.1 Valid behaviour

Selection: IUT supports coincident S and T reference point procedures.

mandatory

#### SUB U01 001 subclause 9.2.1

Ensure that the IUT in the Null call state U00, receiving a valid and compatible SETUP message containing a Called party subaddress information element with matching digits,

handles the call following the basic call procedures.

#### SUB U01 002 subclause 9.2.1

Ensure that the IUT in the Null call state U00, receiving a valid and compatible SETUP message containing a Called party subaddress information element with mismatching digits,

does not accept the call and remains in the same state.

### SUB\_U01\_003 subclause 9.2.1

Ensure that the IUT in the Null call state U00, receiving a valid and compatible SETUP message without the Called party subaddress information element,

handles the call following the basic call procedures.

### 6.2.2 User (T)

#### 6.2.2.1 Valid behaviour

Selection: IUT supports T reference point procedures.

#### SUB U02 001 subclause 9.2.1 MC 1.1 mandatory Ensure that the IUT in the Null call state U00, receiving a valid and compatible SETUP message containing a Called

party subaddress information element with the type of subaddress encoded as "NSAP", handles the call following the basic call procedures.

#### SUB U02 002 subclause 9.2.1

Ensure that the IUT in the Null call state U00, receiving a valid and compatible SETUP message containing a Called party subaddress information element with the type of subaddress encoded as "User specified", handles the call following the basic call procedures.

#### SUB U02 003 subclause 9.2.1

Ensure that the IUT in the Null call state U00, receiving a valid and compatible SETUP message containing a Called party subaddress information element with the type of subaddress encoded as a reserved value,

handles the call following the basic call procedures (and ignores the remaining information in the received Called party subaddress) and optionally sends a STATUS message containing a Cause information element with cause value #100 "invalid information element contents".

### SUB U02 004 subclause 9.2.1 MC 1.1 Ensure that the IUT in the Null call state U00, receiving a valid and compatible SETUP message containing a Called party subaddress information element with the odd/even indicator encoded as "even",

handles the call following the basic call procedures.

#### SUB U02 005 subclause 9.2.1

Ensure that the IUT in the Null call state U00, receiving a valid and compatible SETUP message containing a Called party subaddress information element with the odd/even indicator encoded as "odd",

handles the call following the basic call procedures.

### Compliance 7

An ATS which complies with this TSS&TP specification shall:

- a) consist of a set of test cases corresponding to the set or to a subset of the TPs specified in clause 6;
- b) use a TSS which is an appropriate subset of the whole of the TSS specified in clause 5;
- c) use the same naming conventions for the test groups and test cases;
- d) maintain the relationship specified in clause 6 between the test groups and TPs and the entries in the PICS proforma to be used for test case deselection;

### MC 1.1

MC 1.1

MC 1.1

MC 1.1

**MC 1.1** 

mandatory

mandatory

mandatory

mandatory

mandatory

MC 1.1

mandatory

In the case of a) or b) above, a subset shall be used only where a particular Abstract Test Method (ATM) makes some TPs untestable. All testable TPs from clause 6 shall be included in a compliant ATS.

## 8 Requirements for a comprehensive testing service

As a minimum the Remote test method, as specified in ISO/IEC 9646-2 [4], shall be used by any organization claiming to provide a comprehensive testing service for user equipment claiming conformance to EN 300 061-1 [1].

## Annex A (informative): Additional test purposes for the calling user (S/T or T)

EN 300 061-1 [1] places no requirements on the calling user on how it should code a transmitted Called party subaddress information element.

While, for conformance, only the tests in the main body of the present document need to be performed, the test purposes below may prove useful in ascertaining behaviour over and above the requirements of EN 300 061-1 [1].

### SUB\_U03\_001

Ensure that the IUT in the Null call state U00, in order to establish a call using the SUB supplementary service, sends a SETUP message containing a Called party subaddress information element with a correctly coded type of subaddress.

## Annex B (informative): Changes with respect to the previous ETS 300 061-3

The following changes have been done:

- conversion to EN layout;
- substitution of non-specific references to basic standards where the intention is to refer to the latest version.

# History

Document history					
Edition 1	September 1996	Publication as ETS 300 061-3			
V1.2.3	February 1998	One-step Approval Procedure	OAP 9824:	1998-02-13 to 1998-06-12	