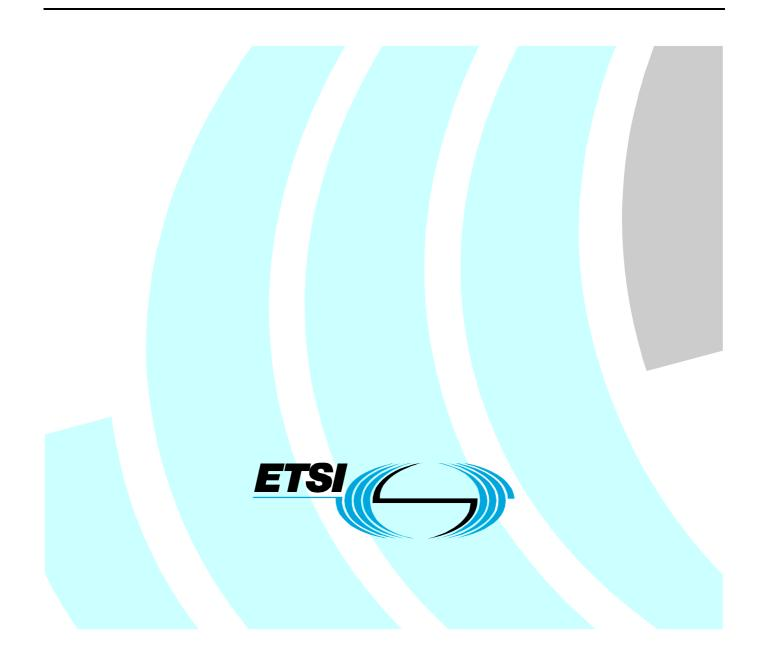
# ETSI TS 185 009 V2.1.1 (2008-07)

**Technical Specification** 

Telecommunications and Internet converged Services and Protocols for Advanced Networking (TISPAN); Architecture and reference points of a customer network device for IMS based IPTV services



Reference DTS/TISPAN-05018-NGN-R2

Keywords

architecture, IMS, IP, TV

#### ETSI

#### 650 Route des Lucioles F-06921 Sophia Antipolis Cedex - FRANCE

Tel.: +33 4 92 94 42 00 Fax: +33 4 93 65 47 16

Siret N° 348 623 562 00017 - NAF 742 C Association à but non lucratif enregistrée à la Sous-Préfecture de Grasse (06) N° 7803/88

#### Important notice

Individual copies of the present document can be downloaded from: <u>http://www.etsi.org</u>

The present document may be made available in more than one electronic version or in print. In any case of existing or perceived difference in contents between such versions, the reference version is the Portable Document Format (PDF). In case of dispute, the reference shall be the printing on ETSI printers of the PDF version kept on a specific network drive within ETSI Secretariat.

Users of the present document should be aware that the document may be subject to revision or change of status. Information on the current status of this and other ETSI documents is available at <u>http://portal.etsi.org/tb/status/status.asp</u>

If you find errors in the present document, please send your comment to one of the following services: <u>http://portal.etsi.org/chaircor/ETSI\_support.asp</u>

#### **Copyright Notification**

No part may be reproduced except as authorized by written permission. The copyright and the foregoing restriction extend to reproduction in all media.

> © European Telecommunications Standards Institute 2008. All rights reserved.

**DECT<sup>TM</sup>**, **PLUGTESTS<sup>TM</sup>**, **UMTS<sup>TM</sup>**, **TIPHON**<sup>TM</sup>, the TIPHON logo and the ETSI logo are Trade Marks of ETSI registered for the benefit of its Members.

**3GPP**<sup>™</sup> is a Trade Mark of ETSI registered for the benefit of its Members and of the 3GPP Organizational Partners.

2

# Contents

Intell	ectual Property Rights	5
Forev	word	5
Intro	duction	5
1	Scope	6
2	References	6
2.1	Normative references	
2.2	Informative references	
3	Definitions and abbreviations	7
3.1	Definitions	
3.2	Abbreviations	
4	High level functional architecture for IPTV-CNDs	
4.1	Architecture layers	
4.1.1 4.1.2	Transport layer Service layer	
4.1.2	Application and User Experience layer	
4.2	IPTV operating modes	
5	IPTV Customer Network Device Architecture	
5.1	IMS based IPTV compatible devices	
5.1.1 5.1.1.	Detailed Architecture	
5.1.1.		
5.1.1.		
5.1.1.		
5.1.1.		
5.1.1.	2.1 IPTV-CND-SIP UA : IPTV Customer Network Device SIP UA	12
5.1.1.	$\partial$	
5.1.1.		
5.1.1.		
5.1.1.		
5.1.1.		
5.1.1.		
5.1.1.		
5.1.1.		
5.1.1.		14
5.1.1.		
5.1.1.	3.4 IPTV-CND-BF: Browser Function	14
6	Reference points	15
6.1	Reference points for IMS based IPTV compatible devices	
6.1.1	Transport layer Reference points	
6.1.1.		
6.1.1.	2 Network attachment Reference points	15
6.1.2	Service layer Reference points	15
7	The IPTV - CND Data Model	16
8	Deployment's scenarios	16
8.1	Option 1	
8.2	Option 2	
9	Information Flows	17
9 9.1	Information Flows between IPTV-CND and NGN	
9.1.1	Example message flows on Xa	
	1 0	

9.1.2	Example message flows on Ut	
9.1.3	Example message flows on Gm	
9.1.3.1	Registration	
9.1.3.2	Session Initiation and Termination	
9.1.3.3	IPTV Service Action Data Delivery	
9.1.4	Example message flows on Xc and Xd	
9.1.4.1	Message flows for CoD service	
9.1.4.2	Message flows for BC service	
9.1.5	Example message flows on e <sub>3</sub>	
9.1.6	Example message flows on e <sub>1</sub>	
9.2	Information flows between IPTV-CND and CNG	
9.2.1	Example message flows on C	
9.2.1.1	Message flows for device and service information exchange	
9.2.1.2	Message flows for device control	
9.2.2	Example message flows on G <sub>m</sub> '	
9.2.2.1	Registration	
9.2.2.2	IPTV Service Action Data Delivery	
9.2.3	Example message flows on e <sub>1</sub> '	
9.2.4	Example message flows on e <sub>3</sub> '	
9.2.5	Example message flows on a <sub>u</sub>	
History.		

# Intellectual Property Rights

IPRs essential or potentially essential to the present document may have been declared to ETSI. The information pertaining to these essential IPRs, if any, is publicly available for **ETSI members and non-members**, and can be found in ETSI SR 000 314: "Intellectual Property Rights (IPRs); Essential, or potentially Essential, IPRs notified to ETSI in respect of ETSI standards", which is available from the ETSI Secretariat. Latest updates are available on the ETSI Web server (http://webapp.etsi.org/IPR/home.asp).

5

Pursuant to the ETSI IPR Policy, no investigation, including IPR searches, has been carried out by ETSI. No guarantee can be given as to the existence of other IPRs not referenced in ETSI SR 000 314 (or the updates on the ETSI Web server) which are, or may be, or may become, essential to the present document.

# Foreword

This Technical Specification (TS) has been produced by ETSI Technical Committee Telecommunications and Internet converged Services and Protocols for Advanced Networking (TISPAN).

# Introduction

The present document describes the main type of IMS based IPTV Customer Devices that take part in Customer Premises Network in terms of general architecture and in terms of reference points with the NGN and CNG.

# 1 Scope

The present document defines the stage 2 Customer Network Devices for IPTV services (IPTV-CND) specifications; It is therefore addressing the overall architecture of the customer network device (CND) enabling the IPTV service consumption. The architectural definition is covering both transport and service layer related functionalities. The reference points between the CND and the Customer Network Gateway (CNG) are also part of the specifications.

The 2 solutions elaborated specified in TS 182 027 [2] and TS 182 028 [4] are IMS based IPTV and IPTV Dedicated Subsystem solutions but only the IMS based IPTV solution is considered in the present document.

# 2 References

References are either specific (identified by date of publication and/or edition number or version number) or non-specific.

- For a specific reference, subsequent revisions do not apply.
- Non-specific reference may be made only to a complete document or a part thereof and only in the following cases:
  - if it is accepted that it will be possible to use all future changes of the referenced document for the purposes of the referring document;
  - for informative references.

Referenced documents which are not found to be publicly available in the expected location might be found at <a href="http://docbox.etsi.org/Reference">http://docbox.etsi.org/Reference</a>.

For online referenced documents, information sufficient to identify and locate the source shall be provided. Preferably, the primary source of the referenced document should be cited, in order to ensure traceability. Furthermore, the reference should, as far as possible, remain valid for the expected life of the document. The reference shall include the method of access to the referenced document and the full network address, with the same punctuation and use of upper case and lower case letters.

NOTE: While any hyperlinks included in this clause were valid at the time of publication ETSI cannot guarantee their long term validity.

### 2.1 Normative references

The following referenced documents are indispensable for the application of the present document. For dated references, only the edition cited applies. For non-specific references, the latest edition of the referenced document (including any amendments) applies.

[1]	ETSI TS 181 016: "Telecommunications and Internet converged Services and Protocols for Advanced Networking (TISPAN); Service Layer Requirements to integrate NGN services and IPTV".
[2]	ETSI TS 182 027: "Telecommunications and Internet converged Services and Protocols for Advanced Networking (TISPAN); IPTV Architecture; IPTV functions supported by the IMS subsystem".
[3]	ETSI TS 183 063: "Telecommunications and Internet converged Services and Protocols for Advanced Networking (TISPAN); IMS-based IPTV stage 3 specification;".
[4]	ETSI TS 182 028: "Telecommunications and Internet converged Services and Protocols for Advanced Networking (TISPAN); IPTV Architecture; Dedicated subsystem for IPTV functions".
[5]	ETSI TS 183 064: "Telecommunications and Internet converged Services and Protocols for Advanced Networking (TISPAN); Dedicated IPTV subsystem stage 3 specification;".

- [6] ETSI TS 185 003: "Telecommunications and Internet converged Services and Protocols for Advanced Networking (TISPAN); Customer Network Gateway Architecture and Reference Points;".
  [7] ETSI TS 185 006: "Telecommunications and Internet converged Services and Protocols for
- [7] ETSTTS 185 006: "Telecommunications and Internet converged Services and Protocols for Advanced Networking (TISPAN); Customer Devices architecture and interfaces and Reference Points".
- [8] ETSI ES 282 001: "Telecommunications and Internet converged Services and Protocols for Advanced Networking (TISPAN); NGN Functional Architecture".
- [9] ETSI TS 181 005: "Telecommunications and Internet Converged Services and Protocols for Advanced Networking (TISPAN); Service and Capability Requirements".

### 2.2 Informative references

The following referenced documents are not essential to the use of the present document but they assist the user with regard to a particular subject area. For non-specific references, the latest version of the referenced document (including any amendments) applies.

- [i.1] ETSI TR 185 004: "Telecommunications and Internet converged Services and Protocols for Advanced Networking (TISPAN); High level customer network architectures".
- [i.2] ETSI TS 185 005: "Telecommunications and Internet converged Services and Protocols for Advanced Networking (TISPAN); Services requirements and capabilities for customer networks connected to TISPAN NGN".

# 3 Definitions and abbreviations

### 3.1 Definitions

For the purposes of the present document, the following terms and definitions apply:

Customer Network Device (CND): physical device enabling service(s) usage

NOTE: CNDs can be dedicated to the internet, conversational and audio-video services, but they could be also Consumer Electronics equipment and other devices which may have nothing to do with these premium services (e.g. services performing a content sharing within a CPN, typically between a PC and a music system, through the CNG).

**Customer Network Gateway (CNG):** gateway between the Customer Premises Network (CPN) and the Access Network able to perform networking functions from physical connection to bridging and routing capabilities, but also possibly implementing functions related to the service support

**Customer Premises Network (CPN):** in-house network composed by customer network gateway, customer network devices, network segments (physical wired or wireless connections between customer network elements), network adapters (performing a L1/L2 conversion between different network segments) and nodes (network adapters with L3 routing capabilities)

IPTV services Customer Network Device (IPTV-CND): physical device enabling consumption of IPTV service(s)

NOTE: IPTV-CNDs are dedicated to the TV like audio-visual services such as live TV or On demand.

### 3.2 Abbreviations

For the purposes of the present document, the following abbreviations apply:

CND	Customer Network Device
CNG	Customer Network Gateway

CNGCF	Customer Network Gateway Configuration Function
COD	Content On Demand
CPN	Customer Premises Network
DHCP	Dynamic Host Configuration Protocol
IMS	IP Multimedia Subsystem
IPTV	Internal Protocol TeleVision
NACF	Network Access Configuration Function
NAPT	Network Address and Port Translation
NAT	Network Address Translation
NPVR	Network Personal Video recorder
NTF	NAPT Traversal Function
P-CSCF	Proxy Call Session Control Function
QoE	Quality of Experience
QoS	Quality of Service
SIP	Session Initiation Protocol
SSF	Service Selection Function
STB	Set Top Box
UA	User Agent
UE	User Equipment

# 4 High level functional architecture for IPTV-CNDs

The high level functional architecture of IPTV-CND is composed of 3 layers as represented in figure 4.1.

# 4.1 Architecture layers

CND	
Application & User Experience Layer	
	/
Service Layer	
Transport Layer	

Figure 4.1: Architecture layers

### 4.1.1 Transport layer

This layer comprises functional entities that provide relevant IPTV transport level functions such as network attachment and media processing and streaming functions.

### 4.1.2 Service layer

This layer comprises functional entities that provide relevant IPTV functionality to applications above and also include entities that are used for management and control of platform itself. Depending on the type of services, the service layer entity must communicate either with other devices in the customer network or the external network using the transport layer. Service layer entities do not have a direct user interface and may be controlled via appropriate applications layer entities.

Examples include:

- Media Management function.
- Service Discovery function.
- Platform security function.
- CA/DRM function.
- Configuration and Management function, etc.

### 4.1.3 Application and User Experience layer

This layer comprises IPTV applications that have user interface (user driven input and /or output) and use the services provided by the underlying Service Layer to drive end user experience.

Examples of applications include:

- VOD.
- Broadcast TV.
- IPTV Service Guide interface, etc.

The user may be a customer or a service operator.

For the service operator, these functions may include service specific functions such as measurement applications (e.g. user satisfaction).

### 4.2 IPTV operating modes

IPTV CNDs can be simple terminals connected to the NGN or be part of a CPN in connection with the CNG. Different configuration are discussed in TR 185 004 [i.1]. Consequently, the IPTV CND can work in different modes in relation with the CNG.

- **Bridged mode:** In this mode, the IPTV CND is working in compliance with TS 183 063 [3] and is connected to the NGN network or connects to the NGN via a CNG operating in bridged mode. In bridged mode of operation, the CNG provides only L1-L2 functionality.
- **Routed mode:** In this mode, the IPTV CND connects to the NGN via a CNG operating in routed mode and is capable to interact with other devices in the CPN with other protocols above L3. In routed mode of operation, the CNG includes routing and service layer functionality as well (L3 and above).
  - NGN mode: IPTV CND connects directly to the NGN through the CNG.
  - CPN mode: the IPTV CND is interacting only in the domain of the CPN and all interactions with the access network are under control of the CNG. The CNG works in compliance with TS 183 063 [3] and is acting as an adaptor for all above L3 protocols to the CPN.

- Intra CPN mode: At service layer, the 2 devices interact with or without the support of the CNG.
- NOTE: Specifications for the intra CPN mode are not part of the present document but in this case, for example, IPTV CND could follow DLNA (Digital Living Network Alliance) interoperability guidelines.

# 5 IPTV Customer Network Device Architecture

The present document categorizes IPTV-CNDs into two types depending on TISPAN IPTV solutions that have been developed by WG2. They are:

- Devices compatible with the IPTV dedicated subsystem solution.
- Devices compatible with the IMS based IPTV solution.

#### Devices compatible with IPTV dedicated subsystem solution:

This category of IPTV CNDs includes IPTV capable device which can be utilized in conjunction with IPTV services delivered in compliance with TISPAN specifications TS 182 028 [4] TS 183 064 [5].

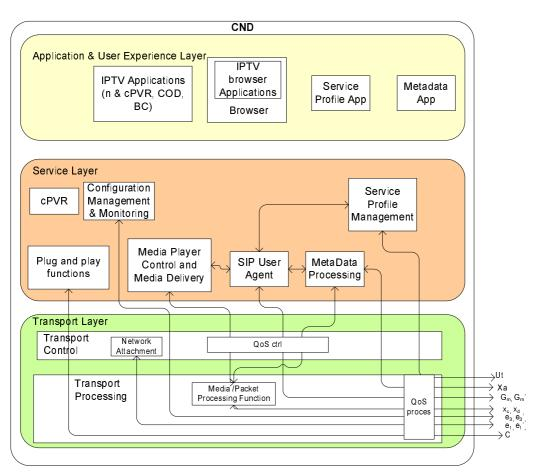
#### Devices compatible with the IMS based IPTV solution:

This category of IPTV CNDs includes IPTV capable device which can be utilized in conjunction with IPTV services delivered in compliance with TISPAN specifications TS 182 027 [2] for "IPTV functions supported by the IMS subsystem" for the architecture aspects and TS 183 063 [3] for protocols aspects.

Only IMS based IPTV compatible devices are considered for detailed description in the present document.

### 5.1 IMS based IPTV compatible devices

IMS based IPTV compatible means compliance with TS 182 027 [2].



### 5.1.1 Detailed Architecture

Figure 5.1: Detailed IPTV CND architecture

NOTE: Entities in a given layer are interfacing/interacting with one or more functional entities in layers below it in order to accomplish the given function. Figure 5.1 does not depict all these internal interfaces / interactions which are implementation specific.

### 5.1.1.1 Transport Layer Functions

### 5.1.1.1.1 Network attachment functions

IPTV CND attachment functions are compliant with the specifications for CNDs TS 185 006 [7]. They include:

- IPTV-CND-CMF: Customer Network Device Configuration and Maintenance Function.
- IPTV-CND-AtF: Customer Network Attachment Function.
- IPTV-CND-LAF: Customer Network Device Local Authentication Function.

### 5.1.1.1.2 Transfer functions

IPTV CND transfer functions are compliant with the specifications for CNDs TS 185 006 [7].

• IPTV-CND-NTF : NAPT Traversal Function.

### 5.1.1.1.3 Transport functions

5.1.1.1.3.1 IPTV-CND-MPPF: IPTV Customer Network Device-Media Packet Processing Function

The MPPF is the termination point for media flows encrypted or not encrypted, over the Dj interface connecting the UE to the NGN C-BGF as defined in ES 282 001 [8].

- NOTE 1: The handling of encrypted media flows is out of scope of this release.
- NOTE 2: This function is providing support for NAT traversal such as the media port punching mechanisms and also for the usage of IGMPv3.

#### 5.1.1.1.3.2 IPTV-CND-QOS: IPTV Customer Network Device-QoS Function

The IPTV CND should support the following set of QoS functions for egress traffic:

- 1) Traffic classification based on rules defined by the NGN service provider, access network provider or connectivity provider (business role definitions are defined in TS 181 005 [9]).
- 2) Packet marking based on the different service classes.

### 5.1.1.2 Service layer functions

NOTE: The security aspects are not specified in this release. The term security is to be taken here in a general sense covering several aspects including content protection, conditional access, privacy and parental control.

### 5.1.1.2.1 IPTV-CND-SIP UA : IPTV Customer Network Device SIP UA

This block implements the Gm, Gm' interfaces on IPTV CND compatible with the IMS based IPTV solution. This SIP UA shall perform the service authentication and manage signalling flows securely following in that what is already described in clause 6 on Authentication in TS 185 006 [7].

### 5.1.1.2.2 IPTV-CND-SPM: IPTV Service Profile Management function

This block implements the Ut interface; the Ut enables the access to an Application Sever to support the user in configuration services update.

### 5.1.1.2.3 IPTV-CND-MDP: IPTV Customer Network Device MetaData Processing

This functional entity utilizes Xa, Gm and/or Xd to receive service related metadata (e.g. IPTV services plans, EPG, VOD catalogue, customer applications).

### 5.1.1.2.4 IPTV-CND-MPC: IPTV Customer Network Device Media Player Control

This functional entity utilizes Xc for control of media delivery (e.g. RTSP set up, Play, stop, etc.).

### 5.1.1.2.5 IPTV-CND-MD IPTV Customer Network Media Delivery

This functional entity implements the Xd interface for the media streaming (e.g. RTP streams).

### 5.1.1.2.6 IPTV-CND-CMM Configuration Management and Monitoring

This function provides support for the IPTV-CND-CMF for service layer configuration, middleware management, performance monitoring (providing feedback on QoS/QoE including packet losses, packet delay and delay jitter, frame loss, pixilation) and diagnostics through the e3 reference point and e3' reference point.

### 5.1.1.2.7 IPTV-CND-PPF: IPTV Customer Network Device - Plug and Play Function

The CND-PPF in the CNG may exchange some device information (discovery, description) with other devices and allow their control. Particularly, the entity should allow a communication between many types of Customer Device within the CPN, based for instance on UPnP.

#### 5.1.1.2.7.1 IPTV CND in routed NGN operating mode

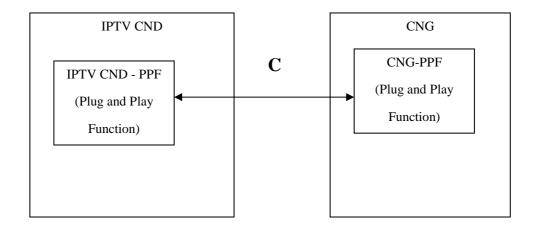
The IPTV CND shall be capable to operate the IPTV service as delivered by the IMS operator network. The CNG shall support the network attachment procedures and the transport functions. Additional functions may be present in the CNG and the IPTV CND to support multi service providers capabilities as well as local communications between the different devices of the CPN, including the CNG.

The functions supporting these capabilities are already defined in:

- TS 185 003 [6] as the CNG-PPF (CNG Plug and Play function).
- TS 185 006 [7] as the CND-PPF (Customer Network Device Plug and Play function).
- IPTV-CND-PPF : IPTV CND Plug and Play function.

And the related reference point defined in:

• TS 185 006 [7] Reference point C.



### Figure 5.2: Reference point C between CNG and IPTV CND

Specific definitions of these functions for IPTV services are described hereafter.

#### Role of IPTV CND Plug and Play function: collect and deliver information related to:

- Content availability and description: There can be different format utilized in the CPN to represent these data. The Plug and Play function may include capabilities for converting data format.
- Local user identity and related rules for content access: there may be local identity utilized only in the CPN. The Plug and Play function may include capabilities for managing local identities with IMS domain customer identities.
- User interactivity related data to get control over resources and content selection and playing. Presentation data supporting user interactivity can be in different format. The Plug and Play function may include capabilities for adaptation of these data format.
- Aggregation of content description data : content can be provided from outside by different service providers or can be stored locally.

### 5.1.1.2.8 IPTV-CND-cPVR: IPTV client PVR Function

This functional entity has a normal PVR's capabilities, i.e. it records linear TV program and plays the recorded TV program; in addition, it provides also time-shift capability.

The interface between IPTV application cPVR and the cPVR function is internal; therefore it can be proprietary.

### 5.1.1.3 Applications and user experience layer functions

The functions in this layer may be supported directly on the CND by native applications or they may be executed in a browser-based environment. Both types of applications may coexist on the CND implementing an hybrid concept.

#### 5.1.1.3.1 IPTV Applications

The IPTV Applications provide support for a variety of IPTV Services and functions. They include:

#### 5.1.1.3.1.1 IPTV-CND-CDA: The CoD Application

This application function allows a user to select and control playback of a CoD stream.

#### 5.1.1.3.1.2 IPTV-CND-BTA: Broadcast TV Application

This application function allows a user to select a broadcast channel to view live/broadcast IPTV content.

#### 5.1.1.3.1.3 IPTV-CND-NPA: N-PVR Application

This application function allows users to schedule N-PVR capture requests.

#### 5.1.1.3.1.4 IPTV-CND-CPA: client PVR Application

This application function allows end-users to schedule client PVR for recording TV program and playing the recorded TV program and time-shift TV.

#### 5.1.1.3.2 IPTV-CND-SPA: Service Profile Application

This application function allows users to manage IPTV service profile information.

#### 5.1.1.3.3 IPTV-CND-MDA: Metadata Application

This functional entity enables the user to exchange service selection data/metadata (using the IPTV-CND-MDP) that enriches IPTV service experience and may be exchanged with the SSF (EPG guide, CoD catalogue, etc.), MDF or the SCF.

Implementations of the IPTV-CND-MDA shall contain:

• EPG services as required in TS 181 016 [1].

Implementations of the IPTV-CND-MDA may contain:

- ESG services as required in TS 181 016 [1].
- Instant messaging services as required in TS 181 016 [1].
- Context aware messaging services (e.g. content recommendations) as required in TS 181 016 [1].

#### 5.1.1.3.4 IPTV-CND-BF: Browser Function

The Browser Function (BF) loads web based IPTV Application (for example, COD, Broadcast TV and NPVR) from the Service Selection Function (SSF) via the Xa reference point defined in TS 182 027 [2].

It should be able to run IPTV applications (web based) for presentation of user interface and including scripting support for interaction at the underlying service layer functions (e.g. Media Player Control and Media Delivery, Metadata Processing, etc.).

For example an application that runs in the BF can query (internally to the IPTV-CDN at the Metadata Processing Function) the Metadata-based Content Guide in order to extract any data it may contain.

### 6 Reference points

### 6.1 Reference points for IMS based IPTV compatible devices

### 6.1.1 Transport layer Reference points

### 6.1.1.1 Transport Reference points

**Dj:**This reference point is used to carry all data between the UE and the access point in the NGN. As such, in the case of IPTV CND, the Dj reference point is used to send and receive media data and media control flows to/from the NGN as specified in TS 182 027 [2]. The Dj reference point complies with the ES 282 001 [8] specifications.

### 6.1.1.2 Network attachment Reference points

**e1:** This reference point between the IPTV-CND and NACF is used by the IPTV CND for attaching itself to the IMS IPTV service provider network. The usage of the e1 reference point conforms to TS 185 006 [7].

e1': This reference point between the IPTV CND and CNG (in "routed NGN mode") provides network attachment functions and conforms to TS 185 006 [7].

**e3:** This reference point between IPTV-CND and CNGCF is used to remotely configure and manage the IPTV CND. The usage of the e3 reference point conforms to TS 185 006 [7].

e3':This reference point between the IPTV CND and CNG (in "routed NGN mode") provides device configuration functions and conforms to TS 185 006 [7].

### 6.1.2 Service layer Reference points

**C:** This reference point is between the Plug and Play function in the IPTV CND and the CNG-PPF in accordance with definition given in TS 185 006 [7] and TS 185 003 [6]. This reference point is optional and is used only in the *Routed NGN mode* and the *Routed CPN mode*. In these modes, the reference point C allows the establishing of a relationship between the CPN resources and the NGN; this relationship is based on exchange of information between CNDs and possibly the CNG in the CPN.

Gm:This reference point between the IPTV CND and the NGN (P-CSCF) and conforms to TS 185 006 [7].

Gm': This reference point between the IPTV CND and CNG (in "routed NGN mode") conforms to TS 185 006 [7].

**Xc:**This logical end-to-end reference point between the IPTV-CND and IPTV Media Control Function is used for carrying media control messages. The usage of the Xc reference points conforms to TS 182 027 [2].

**Xd:**This logical end-to-end reference point between the IPTV-CND and IPTV Media Delivery Function is used for carrying the actual media. The usage of the Xd reference points conforms to TS 182 027 [2].

Xa: This reference point between IPTV-CND and SSF is used by the IPTV-CND to make appropriate service selections.

Ut: This reference point between the IPTV-CND and IPTV Service Control is used for IPTV user profile configuration and conforms to TS 182 027 [2].

NOTE: The **Xa'** reference point between IPTV-CND and SDF used by the IPTV-CND to make appropriate service attachment is a non mandatory reference point defined in an informative annex of specifications TS 182 027 [2] and is for further study.

# 7 The IPTV - CND Data Model

The IPTV CND shall support the device data model for remote management as proposed by DSL Forum, the TR135 model for STB published December 2007.

Additionally, any relevant TR135 object extensions specified in TS 183 063 [3] required to support IPTV Service Provider / SDF Discovery as per "TR-069 Based SDF Discovery procedures" should be supported.

# 8 Deployment's scenarios

In the CPN the IPTV service can be provided in at least two deployment's scenario. Below are two such options provided:

- **Option 1:** All IPTV functionalities are implemented in the IPTV-CND.
- **Option 2:** Some IPTV functionalities are implemented in the IPTV-CND and the others in the CNG.

## 8.1 Option 1

In the deployment's scenario "Option 1" all functionalities described in the present document are implemented in the IPTV-CND.

# 8.2 Option 2

In the deployment's scenario "option 2", according to TS 185 003 [6], a subset of functionalities described in the present document are implemented in the IPTV-CND.

Table 8.1 lists the functionalities that are implemented on the CNG and on the IPTV-CND.

Table 8.1: Deployme	nt's scenario "option 2"
---------------------	--------------------------

Layer	Function	CNG	IPTV-CND
Transport	Network Attachment: <i>CMF</i> - Configuration and Maintenance <i>AtF</i> - Attachment <i>LAF</i> - Local Authentication	Х	x
	Transfer : <i>NTF</i> - NAPT Traversal	Х	
	MPPF - Media Packet Processing Function		Х
	QoS - QoS Function	Х	Х
	IPTV Function (IGMP proxy, snooping, etc.)	Х	
Service	SIP UA	Х	
	SPM - Service Profile Management		Х
	MDP - Metadata Processing	Х	Х
	MPC - Media Player Control		Х
	MD - Media Delivery		Х
	CMM - Configuration Management and Monitoring	Х	Х
	CF (PPF) - Plug&Play Function	Х	Х
	Sec - Security Function		Х
Application	IPTV Application: IPTV-CND-CDA - CoD Appl. IPTV-CND-BTA - Broadcast TV Appl.		x
	IPTV-CND-NPA - N-PVR Appl. IPTV-CND-CPA - client PVR Appl.		
	SPA - Service Profile Appl.		Х
	MDA - Metadata Appl.		Х
	IPTV-CND-BF Browser Function		Х
NOTE: X: means	where (CNG or IPTV-CND) the functionality should be implem	ented, if it is prese	ent.


The option 2 allows the IPTV-CND to use some functions present in CNG, e.g. SIP-UA, according to TS 185 003 [6].

# 9 Information Flows

The list of flows given hereafter is not exhaustive.

### 9.1 Information flows between IPTV-CND and NGN

### 9.1.1 Example message flows on Xa



### Figure 9.1: Message flows for service selection


The message flow in figure 9.1 is an example of service selection function.

With the HTTP GET, the CND asks the NGN for the program information, such as CoD catalogue, BC channels. And NGN returns the program information to the CND.

This procedure example for service selection using HTTP is compliant with the specification TS 183 063 [3].

This procedure example is applicable for the IPTV-CND in the bridged mode.

### 9.1.2 Example message flows on Ut



### Figure 9.2: Message flows for service related information configuration

The message flow in figure 9.2 is an example of service related information configuration function.

With HTTP GET and PUT methods, the CND retrieves and modifies its service related information.

NOTE: Information flows clause is non normative text reported in form of examples to better understand the relationships between the IPTV CND and the NGN, the CNG and other CNDs.

The procedure example for service related information configuration using HTTP is compliant with the specification TS 183 063 [3].

This procedure example is applicable for the IPTV-CND in the bridged mode.

### 9.1.3 Example message flows on Gm

### 9.1.3.1 Registration

The NGN registration flows are compliant with the specification TS 183 063 [3].

### 9.1.3.2 Session Initiation and Termination

The Session Initiation and Termination flows are compliant with the specification TS 183 063 [3].

### 9.1.3.3 IPTV Service Action Data Delivery

The IPTV service action data delivery flows are compliant with the specification TS 183 063 [3].

IPTV-C	ND-SIP UA	NGN-P-C	SCF
	(1) SIP INFO or MESSAGE		
	(2) 200 OK	F	

### Figure 9.3: Message flows for IPTV service action data delivery

IPTV service action data, such as BC bookmarks, Available CoD and NPVR items, are delivered to CNG-SIP via SIP INFO or MESSAGE method.

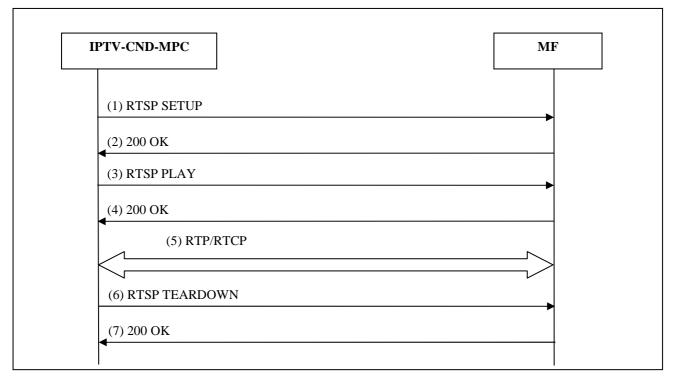
This procedure example for service action data delivery is compliant with the specification TS 183 063 [3].

This procedure example is applicable for the IPTV-CND in the bridged mode.

### 9.1.4 Example message flows on Xc and Xd

IPTV application utilizes Xc for media control, such as RTSP setup, play, teardown, and utilizes Xd for media streaming, such as RTP stream.



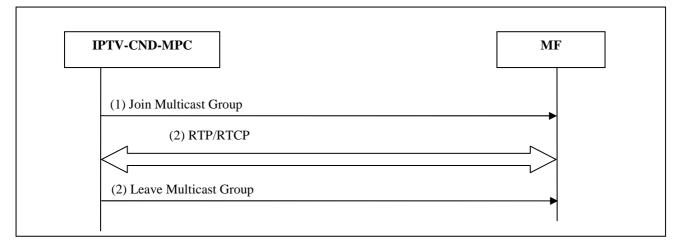


### Figure 9.4: Information flows for media content control and delivery

This procedure example for media control using RTSP is compliant with the specification TS 183 063 [3].

This procedure example is applicable for the IPTV-CND in the bridged mode.

### 9.1.4.2 Message flows for BC service




### Figure 9.5: Information flows for media content control and delivery

This procedure example for media streaming using IGMP is compliant with the specification TS 183 063 [3].

This procedure example is applicable for the IPTV-CND in the bridged mode.

### 9.1.5 Example message flows on e<sub>3</sub>




### Figure 9.6: Message flows for configuration and management

IPTV applications utilize e<sub>3</sub> for auto-configuration, software management and diagnostics.

This procedure example is applicable for the IPTV-CND in the bridged mode.

### 9.1.6 Example message flows on e<sub>1</sub>



#### Figure 9.7: Message flows for network attachment

- 1) The CND broadcasts a DHCPDISCOVER message with its client identifier and some request parameters, such as Domain name and P-CSCF address etc.
- 2) Multiple DHCP servers return DHCPOFFERs with parameters to the CND.
- 3) The CND choose one DHCPOFFER, and broadcasts DHCPREQUEST message with configuration parameters.
- 4) The DHCP server selected in the DHCPREQUEST message commits the binding and responds with a DHCPACK message containing the configuration parameters for the CND.
- 5) The CND receives the DHCPACK message with configuration parameters. At this point, it is configured. The CND may choose to relinquish its lease on a network address by sending a DHCPRELEASE message to the server.

The client identifier is unique within its subnet. It may contain a hardware address. For a UPnP device, a unique device name can be chosen as its client identifier.

This procedure example is applicable for the IPTV-CND in the bridged mode.

# 9.2 Information flows between IPTV-CND and CNG

### 9.2.1 Example message flows on C

In UPnP environment, the control point can retrieve the information of device of interest. The information includes the device description and service description describing the capabilities exposed by the device. After getting this information, control point sends suitable control message to perform control action.

This following message flow gives an example of device information exchange and device control based on UPnP enabled devices.

### 9.2.1.1 Message flows for device and service information exchange

The information includes the device description and service description describing the capabilities exposed by the device. Two cases are shown in Figures 9.8(a) and 9.8(b) respectively.

IPTV-CND-PPF	CNG-PPF
(1) NOTIFY	
(2) HTTP GET	
(3) Response	
(4) HTTP GET	
(5) Response	


### Figure 9.8(a): Message flows for device information exchange based on UPnP

In figure 9.8(a)

Г

- 1) When the CNG is added to the network, it multicasts a number of discovery message advertising itself. The interested control point IPTV-CND can listen to the standard multicast address for notifications that new capabilities are available.
- 2) IPTV-CND retrieves the device description of the CNG by issuing an HTTP GET request to the URL in the NOTIFY request from the CNG.
- 3) The CNG returns its device description in the body of the HTTP response.
- 4) The IPTV-CND retrieves the service description of the CNG by issuing an HTTP GET request to the URL in the device description of the CNG.
- 5) The CNG returns description of the service description in the body of the HTTP response.

This procedure example is applicable for the IPTV-CND in the routed mode.



### Figure 9.8(b): Message flows for device information exchange based on UPnP


In figure 9.8(b)

- 1) When the IPTV-CND is added to the network, it multicasts a discovery message searching for interesting devices.
- 2) The CNG listens to the standard multicast address for these messages and finds itself matching the search criteria in the discovery message. The CNG responds with its unique service name and location.

3) 4) 5) 6) are similar to 2) 3) 4) 5) in figure 8.8(a) respectively.

This procedure example is applicable for the IPTV-CND in the routed mode.

### 9.2.1.2 Message flows for device control



#### Figure 9.9: Message flows for device control based on UPnP

The capabilities exposed by CNG are various, such as QoS provisioning, local user identity etc, clause 6.1.3 gives the details. All these capabilities can be defined in its service description and be performed by sending control message using SOAP.

- 1) IPTV-CND-PPF invokes a POST request to the CNG-PPF and waits for the response. The SOAP message containing the value of input parameters is embedded in the HTTP request.
- 2) The CNG-PPF performs the requested control action and returns the response with SOAP message embedded to the IPTV-CND-PPF.


This procedure example is applicable for the IPTV-CND in the routed mode.

### 9.2.2 Example message flows on G<sub>m</sub>'

### 9.2.2.1 Registration

The NGN registration flow is compliant with the specifications for CNDs TS 185 006 [7] in clause 8.3.1.

### 9.2.2.2 IPTV Service Action Data Delivery



### Figure 9.10: Message flows for IPTV service action data delivery

IPTV service action data, such as BC bookmarks, Available CoD and NPVR items, are delivered to CNG-SIP via SIP INFO or MESSAGE method.

The procedure example for service action data delivery is compliant with the specification TS 183 063 [3].

This procedure example is applicable for the IPTV-CND in the routed NGN mode.


### 9.2.3 Example message flows on e<sub>1</sub>'

The message flows on  $e_1$ ' are compliant with the specifications for CNDs TS 185 006 [7] in clause 8.1.

### 9.2.4 Example message flows on $e_3'$

The message flows on  $e_3$ ' are compliant with the specifications for CNDs TS 185 006 [7] in clause 8.2.

### 9.2.5 Example message flows on a<sub>u</sub>



### Figure 9.11: Information flows for IPTV CND connecting to CPN

This procedure example is applicable for the IPTV-CND in the routed mode.

# History

Document history			
V2.1.1	July 2008	Publication	

24