# ETSI TS 145 004 V5.0.0 (2001-11)

**Technical Specification** 

### Digital cellular telecommunications system (Phase 2+); Modulation (3GPP TS 45.004 version 5.0.0 Release 5)



Reference RTS/TSGG-0145004v500

> Keywords GSM

#### ETSI

#### 650 Route des Lucioles F-06921 Sophia Antipolis Cedex - FRANCE

Tel.: +33 4 92 94 42 00 Fax: +33 4 93 65 47 16

Siret N° 348 623 562 00017 - NAF 742 C Association à but non lucratif enregistrée à la Sous-Préfecture de Grasse (06) N° 7803/88

#### Important notice

Individual copies of the present document can be downloaded from: http://www.etsi.org

The present document may be made available in more than one electronic version or in print. In any case of existing or perceived difference in contents between such versions, the reference version is the Portable Document Format (PDF). In case of dispute, the reference shall be the printing on ETSI printers of the PDF version kept on a specific network drive within ETSI Secretariat.

Users of the present document should be aware that the document may be subject to revision or change of status. Information on the current status of this and other ETSI documents is available at http://portal.etsi.org/tb/status/status.asp

> If you find errors in the present document, send your comment to: editor@etsi.fr

#### **Copyright Notification**

No part may be reproduced except as authorized by written permission. The copyright and the foregoing restriction extend to reproduction in all media.

> © European Telecommunications Standards Institute 2002. All rights reserved.

**DECT**<sup>TM</sup>, **PLUGTESTS**<sup>TM</sup> and **UMTS**<sup>TM</sup> are Trade Marks of ETSI registered for the benefit of its Members. **TIPHON**<sup>TM</sup> and the **TIPHON logo** are Trade Marks currently being registered by ETSI for the benefit of its Members. **3GPP**<sup>TM</sup> is a Trade Mark of ETSI registered for the benefit of its Members and of the 3GPP Organizational Partners.

### Intellectual Property Rights

IPRs essential or potentially essential to the present document may have been declared to ETSI. The information pertaining to these essential IPRs, if any, is publicly available for **ETSI members and non-members**, and can be found in ETSI SR 000 314: "Intellectual Property Rights (IPRs); Essential, or potentially Essential, IPRs notified to ETSI in respect of ETSI standards", which is available from the ETSI Secretariat. Latest updates are available on the ETSI Web server (http://webapp.etsi.org/IPR/home.asp).

Pursuant to the ETSI IPR Policy, no investigation, including IPR searches, has been carried out by ETSI. No guarantee can be given as to the existence of other IPRs not referenced in ETSI SR 000 314 (or the updates on the ETSI Web server) which are, or may be, or may become, essential to the present document.

#### Foreword

This Technical Specification (TS) has been produced by ETSI 3rd Generation Partnership Project (3GPP).

The present document may refer to technical specifications or reports using their 3GPP identities, UMTS identities or GSM identities. These should be interpreted as being references to the corresponding ETSI deliverables.

The cross reference between GSM, UMTS, 3GPP and ETSI identities can be found under www.etsi.org/key .

# Contents

Intell	ectual Property Rights	2
Forev	vord	2
Forev	vord	4
1	Scope	5
1.1	References	5
1.2	Abbreviations	5
2	Modulation format for GMSK	5
2.1	Modulating symbol rate	5
2.2	Start and stop of the burst	5
2.3	Differential encoding	
2.4	Filtering	
2.5	Output phase	7
2.6	Modulation	
3	Modulation format for 8PSK	7
3.1	Modulating symbol rate	7
3.2	Symbol mapping	7
3.3	Start and stop of the burst	8
3.4	Symbol rotation	9
3.5	Pulse shaping	9
3.6	Modulation	9
Anne	x A (informative): Change history	10
Histo	ry	11

### Foreword

This Technical Specification has been produced by the 3<sup>rd</sup> Generation Partnership Project (3GPP).

The contents of the present document are subject to continuing work within the TSG and may change following formal TSG approval. Should the TSG modify the contents of the present document, it will be re-released by the TSG with an identifying change of release date and an increase in version number as follows:

Version x.y.z

where:

- x the first digit:
  - 1 presented to TSG for information;
  - 2 presented to TSG for approval;
  - 3 or greater indicates TSG approved document under change control.
- y the second digit is incremented for all changes of substance, i.e. technical enhancements, corrections, updates, etc.
- z the third digit is incremented when editorial only changes have been incorporated in the document.

#### 1 Scope

The modulator receives the bits from the encryption unit, see 3GPP TS 45.001 [1], and produces an RF signal. The filtering of the Radio Frequency (RF) signal necessary to obtain the spectral purity is not defined, neither are the tolerances associated with the theoretical filter requirements specified. These are contained in 3GPP TS 45.005 [4].

### 1.1 References

The following documents contain provisions which, through reference in this text, constitute provisions of the present document.

- References are either specific (identified by date of publication, edition number, version number, etc.) or non-specific.
- For a specific reference, subsequent revisions do not apply.
- For a non-specific reference, the latest version applies. In the case of a reference to a 3GPP document (including a GSM document), a non-specific reference implicitly refers to the latest version of that document *in the same Release as the present document*.
- [1] 3GPP TR 21.905: "Technical Specification Group Services and System Aspects; Vocabulary for 3GPP Specifications ".
- [2] 3GPP TS 45.001: "Digital cellular telecommunication system (Phase 2+); Physical layer on the radio path General description".
- [3] 3GPP TS 45.002: "Digital cellular telecommunication system (Phase 2+); Multiplexing and multiple access on the radio path".
- [4] 3GPP TS 45.005: "Digital cellular telecommunication system (Phase 2+); Radio transmission and reception".

#### 1.2 Abbreviations

Abbreviations used in this specification are listed in 3GPP TR 21.905 [1]


### 2 Modulation format for GMSK

#### 2.1 Modulating symbol rate

The modulating symbol rate is 1/T = 1.625/6 ksymb/s (i.e. approximately 270.833 ksymb/s), which corresponds to 1.625/6 kbit/s (i.e. 270.833 kbit/s). T is the symbol period.

#### 2.2 Start and stop of the burst

Before the first bit of the bursts as defined in 3GPP TS 45.002 [3] enters the modulator, the modulator has an internal state as if a modulating bit stream consisting of consecutive ones ( $d_i = 1$ ) had entered the differential encoder. Also after the last bit of the time slot, the modulator has an internal state as if a modulating bit stream consisting of consecutive ones ( $d_i = 1$ ) had continued to enter the differential encoder. These bits are called dummy bits and define the start and the stop of the active and the useful part of the burst as illustrated in figure 1. Nothing is specified about the actual phase of the modulator output signal outside the useful part of the burst.



# Figure 1: Relation between active part of burst, tail bits and dummy bits. For the normal burst the useful part lasts for 147 modulating bits

#### 2.3 Differential encoding

Each data value  $d_i = [0, 1]$  is differentially encoded. The output of the differential encoder is:

$$\vec{d}_i = d_i \oplus d_{i-1} \qquad (d_i \in \{0,1\})$$

where  $\oplus$  denotes modulo 2 addition.

The modulating data value  $\alpha_i$  input to the modulator is:

$$\alpha_i = 1 - 2\hat{d}_i \quad (\alpha_i \in \{-1, +1\})$$

#### 2.4 Filtering

The modulating data values  $\alpha_i$  as represented by Dirac pulses excite a linear filter with impulse response defined by:

$$g(t) = h(t) * rect\left(\frac{t}{T}\right)$$

where the function rect(x) is defined by:

$$rect\left(\frac{t}{T}\right) = \frac{1}{T}$$
 for  $|t| < \frac{T}{2}$   
 $rect\left(\frac{t}{T}\right) = 0$  otherwise

and \* means convolution. h(t) is defined by:

$$h(t) = \frac{\exp\left(\frac{-t^2}{2\delta^2 T^2}\right)}{\sqrt{(2\pi)} \cdot \delta T}$$

#### 3GPP TS 45.004 version 5.0.0 Release 5

7

where

$$\delta = \frac{\sqrt{\ln(2)}}{2\pi BT} \qquad and \ BT = 0.3$$

where B is the 3 dB bandwidth of the filter with impulse response h(t). This theoretical filter is associated with tolerances defined in 3GPP TS 45.005 [4].

#### 2.5 Output phase

The phase of the modulated signal is:

$$\varphi(t') = \sum_{i} \alpha_{i} \pi h \int_{-\infty}^{t'-iT} g(u) du$$

where the modulating index h is 1/2 (maximum phase change in radians is  $\pi/2$  per data interval).

The time reference t' = 0 is the start of the active part of the burst as shown in figure 1. This is also the start of the bit period of bit number 0 (the first tail bit) as defined in 3GPP TS 45.002 [2].

#### 2.6 Modulation

The modulated RF carrier, except for start and stop of the TDMA burst may therefore be expressed as:

$$x(t') = \sqrt{\frac{2E_c}{T}} \cdot \cos(2\pi f_0 t' + \varphi(t') + \varphi_0)$$

where  $E_c$  is the energy per modulating bit,  $f_0$  is the centre frequency and  $\varphi_0$  is a random phase and is constant during one burst.

### 3 Modulation format for 8PSK

#### 3.1 Modulating symbol rate

The modulating symbol rate is 1/T = 1.625/6 ksymb/s (i.e. approximately 270.833 ksymb/s), which corresponds to 3\*1.625/6 kbit/s (i.e. 812.5 kbit/s). T is the symbol period.

#### 3.2 Symbol mapping

The modulating bits are Gray mapped in groups of three to 8PSK symbols by the rule

$$S_i = e^{j2\pi l/8}$$

where *l* is given by table 1.

Modulating bits	Symbol parameter <i>l</i>
$d_{3i}, d_{3i+1}, d_{3i+2}$	
(1,1,1)	0
(0,1,1)	1
(0,1,0)	2
(0,0,0)	3
(0,0,1)	4
(1,0,1)	5
(1,0,0)	6
(1,1,0)	7

Table 1: Mapping between modulating bits and the 8PSK symbol parameter *l*.

This is illustrated in figure 2.

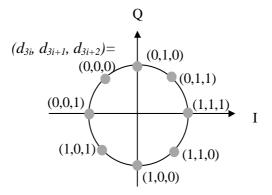
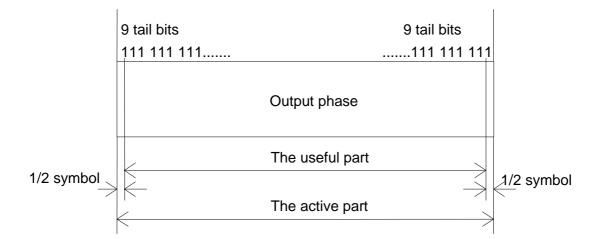
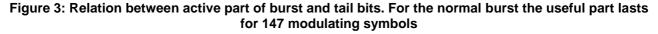


Figure 2: Symbol mapping of modulating bits into 8PSK symbols.

#### 3.3 Start and stop of the burst

Before the first bit of the bursts as defined in 3GPP TS 45.002 [3] enters the modulator, the state of the modulator is undefined. Also after the last bit of the burst, the state of the modulator is undefined. The tail bits (see 3GPP TS 45.002) define the start and the stop of the active and the useful part of the burst as illustrated in figure 3. Nothing is specified about the actual phase of the modulator output signal outside the useful part of the burst.





#### 3.4 Symbol rotation

The 8PSK symbols are continuously rotated with  $3\pi/8$  radians per symbol before pulse shaping. The rotated symbols are defined as

$$\hat{s}_i = s_i \cdot e^{ji3\pi/8}$$

#### 3.5 Pulse shaping

The modulating 8PSK symbols  $\hat{s}_i$  as represented by Dirac pulses excite a linear pulse shaping filter. This filter is a linearised GMSK pulse, i.e. the main component in a Laurant decomposition of the GMSK modulation. The impulse response is defined by:

$$c_0(t) = \begin{cases} \prod_{i=0}^{3} S(t+iT), \text{ for } 0 \le t \le 5T \\ 0, \text{ else} \end{cases}$$

where

$$S(t) = \begin{cases} \sin(\pi \int_{0}^{t} g(t')dt'), \text{ for } 0 \le t \le 4T \\ \sin(\frac{\pi}{2} - \pi \int_{0}^{0} g(t')dt'), \text{ for } 4T < t \le 8T \\ 0, \text{ else} \end{cases}$$

$$g(t) = \frac{1}{2T} \left( Q(2\pi \cdot 0.3 \frac{t - 5T/2}{T\sqrt{\log_e(2)}}) - Q(2\pi \cdot 0.3 \frac{t - 3T/2}{T\sqrt{\log_e(2)}}) \right)$$

and

$$Q(t) = \frac{1}{\sqrt{2\pi}} \int_{t}^{\infty} e^{-\frac{\tau^2}{2}} d\tau.$$

The base band signal is

$$y(t') = \sum_{i} \hat{s}_i \cdot c_0 (t' - iT + 2T)$$

The time reference t' = 0 is the start of the active part of the burst as shown in figure 3. This is also the start of the symbol period of symbol number 0 (containing the first tail bit) as defined in 3GPP TS 45.002 [2].

#### 3.6 Modulation

The modulated RF carrier during the useful part of the burst is therefore:

$$x(t') = \sqrt{\frac{2E_s}{T}} \operatorname{Re}\left[y(t') \cdot e^{j(2\pi f_0 t' + \varphi_0)}\right]$$

where  $E_s$  is the energy per modulating symbol,  $f_0$  is the centre frequency and  $\varphi_0$  is a random phase and is constant during one burst.

#### ETSI TS 145 004 V5.0.0 (2001-11)

# Annex A (informative): Change history

SMG	SPEC	VERS	NEW_VE	PHA	SUBJECT
S27	05.04	5.0.1	6.0.0	R97	Conversion to Release 97 EN
S28	05.04	6.0.0	8.0.0	R99	Introduction of 8PSK for EDGE
S30b	05.04	8.0.0	8.1.0	R99	Correction of mistake for range alpha-sub-i in Clause 2.3
		8.1.0	8.1.1		Figure 3 replaced (as it was corrupted)
G03	05.04	8.1.1	8.2.0	R99	Correction of symbol period notation
G04	45.004	8.2.0	4.0.0	Rel-4	New version for Release 4
G05	45.004	4.0.0	4.1.0	Rel-4	Correction of Timing Alignment for GMSK and 8-PSK Signals

	Change history						
Date	TSG #	TSG Doc.	CR	Rev	Subject/Comment	Old	New
2001-11	07	GP-012359	002		Correction of tail bits for 8PSK normal burst	4.1.0	4.2.0
2001-11	07	GP-012372	004		Correction of references to relevant 3GPP TSs	4.1.0	4.2.0
2001-11	07	GP-012360	003		Correction of tail bits for 8PSK normal burst	4.2.0	5.0.0

# History

Document history				
V5.0.0 November 2001 Publication				