ETSI TS 136 304 V13.4.0 (2017-02)



LTE;

Evolved Universal Terrestrial Radio Access (E-UTRA); User Equipment (UE) procedures in idle mode (3GPP TS 36.304 version 13.4.0 Release 13)





Reference RTS/TSGR-0236304vd40 Keywords LTE

ETSI

650 Route des Lucioles F-06921 Sophia Antipolis Cedex - FRANCE

Tel.: +33 4 92 94 42 00 Fax: +33 4 93 65 47 16

Siret N° 348 623 562 00017 - NAF 742 C Association à but non lucratif enregistrée à la Sous-Préfecture de Grasse (06) N° 7803/88

Important notice

The present document can be downloaded from: http://www.etsi.org/standards-search

The present document may be made available in electronic versions and/or in print. The content of any electronic and/or print versions of the present document shall not be modified without the prior written authorization of ETSI. In case of any existing or perceived difference in contents between such versions and/or in print, the only prevailing document is the print of the Portable Document Format (PDF) version kept on a specific network drive within ETSI Secretariat.

Users of the present document should be aware that the document may be subject to revision or change of status.

Information on the current status of this and other ETSI documents is available at https://portal.etsi.org/TB/ETSIDeliverableStatus.aspx

If you find errors in the present document, please send your comment to one of the following services: https://portal.etsi.org/People/CommiteeSupportStaff.aspx

Copyright Notification

No part may be reproduced or utilized in any form or by any means, electronic or mechanical, including photocopying and microfilm except as authorized by written permission of ETSI.

The content of the PDF version shall not be modified without the written authorization of ETSI.

The copyright and the foregoing restriction extend to reproduction in all media.

© European Telecommunications Standards Institute 2017.
All rights reserved.

DECTTM, **PLUGTESTS**TM, **UMTS**TM and the ETSI logo are Trade Marks of ETSI registered for the benefit of its Members. **3GPP**TM and **LTE**TM are Trade Marks of ETSI registered for the benefit of its Members and of the 3GPP Organizational Partners.

GSM® and the GSM logo are Trade Marks registered and owned by the GSM Association.

Intellectual Property Rights

IPRs essential or potentially essential to the present document may have been declared to ETSI. The information pertaining to these essential IPRs, if any, is publicly available for **ETSI members and non-members**, and can be found in ETSI SR 000 314: "Intellectual Property Rights (IPRs); Essential, or potentially Essential, IPRs notified to ETSI in respect of ETSI standards", which is available from the ETSI Secretariat. Latest updates are available on the ETSI Web server (https://ipr.etsi.org/).

Pursuant to the ETSI IPR Policy, no investigation, including IPR searches, has been carried out by ETSI. No guarantee can be given as to the existence of other IPRs not referenced in ETSI SR 000 314 (or the updates on the ETSI Web server) which are, or may be, or may become, essential to the present document.

Foreword

The present document may refer to technical specifications or reports using their 3GPP identities, UMTS identities or GSM identities. These should be interpreted as being references to the corresponding ETSI deliverables.

The cross reference between GSM, UMTS, 3GPP and ETSI identities can be found under http://webapp.etsi.org/key/queryform.asp.

Modal verbs terminology

In the present document "shall", "shall not", "should", "should not", "may", "need not", "will", "will not", "can" and "cannot" are to be interpreted as described in clause 3.2 of the <u>ETSI Drafting Rules</u> (Verbal forms for the expression of provisions).

"must" and "must not" are NOT allowed in ETSI deliverables except when used in direct citation.

Contents

| Intelle | ectual Property Rights | 2 |
|----------------|--|-----|
| Forew | vord | 2 |
| Moda | l verbs terminology | 2 |
| Forew | vord | 5 |
| 1 | Scope | e |
| 2 | References | 6 |
| 3 | Definitions and abbreviations | 7 |
| 3.1 | Definitions | |
| 3.2 | Symbols | 9 |
| 3.3 | Abbreviations | 9 |
| 4 | General description of Idle mode | 10 |
| 4.1 | Overview | |
| 4.2 | Functional division between AS and NAS in Idle mode | |
| 4.3 | Service types in Idle Mode | |
| 4.4 | NB-IoT functionality in Idle Mode | |
| 5 | Process and procedure descriptions | 16 |
| 5.1 | PLMN selection | |
| 5.1.1 | Void | |
| 5.1.2 | Support for PLMN selection | |
| 5.1.2.1 | | |
| 5.1.2.2 | | |
| 5.1.2.3 | | |
| 5.1.2.4 | | |
| 5.1.2.5 | | |
| 5.1.2.3 5.2 | Cell selection and reselection | |
| 5.2.1 | Introduction. | |
| 5.2.2 | States and state transitions in Idle Mode | |
| 5.2.3 | Cell Selection process | |
| 5.2.3.1 | | |
| 5.2.3.2 | * | |
| 5.2.3.2 | | |
| 5.2.3.3 | | |
| 5.2.3.4 | | |
| 5.2.3.5 | | |
| 5.2.4 | Cell Reselection evaluation process | 21 |
| 5.2.4.1 | • | |
| 5.2.4.2 | | |
| 5.2.4.2 | 2a Measurement rules for cell re-selection for NB-IoT | 23 |
| 5.2.4.3 | | |
| 5.2.4.3 | | |
| 5.2.4.4 | Cells with cell reservations, access restrictions or unsuitable for normal camping | 25 |
| 5.2.4.5 | E-UTRAN Inter-frequency and inter-RAT Cell Reselection criteria | 25 |
| 5.2.4.6 | | |
| 5.2.4.6 | | |
| 5.2.4.7 | Cell reselection parameters in system information broadcasts | 27 |
| 5.2.4.7 | | |
| 5.2.4.8 | Cell reselection with CSG cells | 30 |
| 5.2.4.8 | 3.1 Cell reselection from a non-CSG cell to a CSG cell | 30 |
| 5.2.4.8 | | |
| 5.2.4.9 | | |
| 5.2.4.1 | · · · · · · · · · · · · · · · · · · · | |
| 5.2.4.1 | | 2.1 |

| Histor | V | 47 | |
|----------------|---|----|--|
| Annex | x B (informative): Change history | 44 | |
| Annex | x A (informative): Void | 43 | |
| 11.4.1 | Parameters used for cell selection and reselection triggered for sidelink | 42 | |
| 11.4 | Cell selection and reselection for sidelink | | |
| 11.3 | Sidelink synchronisation | | |
| 11.2 | Sidelink discovery | | |
| 11.1 | Sidelink communication | | |
| 11 | Sidelink operation | | |
| 10 | Mobility History Information | 41 | |
| 9 | Accessibility measurements | 41 | |
| 8 | Logged measurements | 41 | |
| 7.3 | Paging in extended DRX | 40 | |
| 7.2 | Subframe Patterns | 39 | |
| 7.1 | Discontinuous Reception for paging | | |
| 7 | Paging | 38 | |
| 6.2 | Reception of MBMS | | |
| 6.1 | Reception of system information | | |
| | Reception of broadcast information | | |
| 5.6.2 5.6.3 | RAN assistance parameters definition | | |
| 5.6.2 | Access network selection and traffic steering rules | | |
| 5.6.1 | RAN-assisted wLAN interworking | | |
| 5.5.2 5.6 | UTRA caseRAN-assisted WLAN interworking | | |
| 5.5.1 5.5.2 | E-UTRA case | | |
| 5.5 | Support for manual CSG selection | | |
| 5.4 | Tracking Area registration | | |
| 5.3.3 | Emergency call | | |
| 5.3.2 | Access control | | |
| 5.3.1 | Cell status and cell reservations | | |
| 5.3 | Cell Reservations and Access Restrictions | | |
| 5.2.9 | Camped on Any Cell state | | |
| 5.2.8a | Any Cell Selection state for NB-IoT | | |
| 5.2.8 | Any Cell Selection state | | |
| 5.2.7a | Cell Selection when leaving RRC_CONNECTED state for NB-IoT | 33 | |
| 5.2.7 | Cell Selection when leaving RRC_CONNECTED state | 32 | |
| 5.2.6 | Camped Normally state | | |
| 5.2.5 | Void | | |
| 5.2.4.1 | 1 Cell reselection when storing UE AS context | 32 | |

Foreword

This Technical Specification (TS) has been produced by ETSI 3rd Generation Partnership Project (3GPP).

The contents of the present document are subject to continuing work within the TSG and may change following formal TSG approval. Should the TSG modify the contents of the present document, it will be re-released by the TSG with an identifying change of release date and an increase in version number as follows:

Version x.y.z

where:

- x the first digit:
 - 1 presented to TSG for information;
 - 2 presented to TSG for approval;
 - 3 or greater indicates TSG approved document under change control.
- y the second digit is incremented for all changes of substance, i.e. technical enhancements, corrections, updates, etc.
- z the third digit is incremented when editorial only changes have been incorporated in the document.

1 Scope

The present document specifies the Access Stratum (AS) part of the Idle Mode procedures applicable to a UE. The non-access stratum (NAS) part of Idle mode procedures and processes is specified in [5].

The present document specifies the model for the functional division between the NAS and AS in a UE.

The present document applies to all UEs that support at least E-UTRA, including multi-RAT UEs as described in 3GPP specifications, in the following cases:

- When the UE is camped on an E-UTRA cell;
- When the UE is searching for a cell to camp on;

NOTE: When the UE is camped on or searching for a cell to camp on belonging to other RATs, the UE behaviour is described in the specifications of the other RAT.

2 References

The following documents contain provisions which, through reference in this text, constitute provisions of the present document.

- References are either specific (identified by date of publication, edition number, version number, etc.) or non-specific.
- For a specific reference, subsequent revisions do not apply.
- For a non-specific reference, the latest version applies. In the case of a reference to a 3GPP document (including a GSM document), a non-specific reference implicitly refers to the latest version of that document *in the same Release as the present document*.

| [1] | 3GPP TR 25.990: "Vocabulary for UTRAN". |
|------|---|
| [2] | 3GPP TS 36.300: "E-UTRA and E-UTRAN Overall Description; Stage 2". |
| [3] | 3GPP TS 36.331: "E-UTRA; Radio Resource Control (RRC) - Protocol Specification". |
| [4] | 3GPP TS 22.011: "Service accessibility". |
| [5] | 3GPP TS 23.122: "NAS functions related to Mobile Station (MS) in idle mode". |
| [6] | 3GPP TS 36.213: "E-UTRA; Physical layer procedures". |
| [7] | 3GPP TS 36.214: "E-UTRA; Physical layer; Measurements". |
| [8] | 3GPP TS 25.304: "User Equipment (UE) procedures in idle mode and procedures for cell reselection in connected mode" |
| [9] | 3GPP TS 43.022: "Functions related to Mobile Station in idle mode and group receive mode". |
| [10] | 3GPP TS 36.133: "Requirements for Support of Radio Resource Management". |
| [11] | void |
| [12] | void |
| [13] | void |
| [14] | void |
| [15] | void |

| [16] | 3GPP TS 24.301: "Non-Access-Stratum (NAS) protocol for Evolved Packet System (EPS); Stage 3" |
|------|--|
| [17] | 3GPP2 C.S0024-C v2.0: "cdma2000 High Rate Packet Data Air Interface Specification". |
| [18] | 3GPP2 C.S0005-F v1.0: "Upper Layer (Layer 3) Signalling Standard for cdma2000 Spread Spectrum Systems". |
| [19] | 3GPP TS 25.304: "User Equipment (UE) procedures in idle mode and procedures for cell reselection in connected mode". |
| [20] | 3GPP TS 24.008: "Mobile Radio Interface Layer 3 specification; Core Network Protocols; Stage 3" |
| [21] | 3GPP TS 37.320: "Universal Terrestrial Radio Access (UTRA) and Evolved Universal Terrestrial Radio Access (E-UTRA); Radio measurement collection for Minimization of Drive Tests (MDT); Overall description; Stage 2". |
| [22] | 3GPP TS 26.346: "Multimedia Broadcast/Multicast Service (MBMS); Protocols and codecs". |
| [23] | 3GPP TS 23.401: "Evolved Universal Terrestrial Radio Access Network (E-UTRAN) access". |
| [24] | 3GPP TS 23.682: "Architecture enhancements to facilitate communications with packet data networks and applications". |
| [25] | 3GPP TS 23.402: "Architecture enhancements for non-3GPP accesses". |
| [26] | IEEE 802.11, Part 11: "Wireless LAN Medium Access Control (MAC) and Physical Layer (PHY) specifications, IEEE Std.". |
| [27] | Wi-Fi Alliance Technical Committee, Hotspot 2.0 Technical Task Group: "Hotspot 2.0 (Release 2) Technical Specification". |
| [28] | 3GPP TS 24.302: "Access to the 3GPP Evolved Packet Core (EPC) via non-3GPP access networks". |
| [29] | 3GPP TS 23.303: "Proximity-based services (ProSe); Stage 2". |
| [30] | 3GPP TS 36.321: "E-UTRA; Medium Access Control (MAC) protocol specification". |
| [31] | 3GPP TS 24.105: "Application specific Congestion control for Data Communication (ACDC) Management Object (MO)". |
| [32] | 3GPP TS 31.102: "Characteristics of the Universal Subscriber Identity Module (USIM) application". |
| [33] | 3GPP TS 36.101: "Evolved Universal Terrestrial Radio Access (E-UTRA); User Equipment (UE) radio transmission and reception". |
| [34] | ITU-T Recommendation V.42 (03/2002) "Error-correcting procedures for DCEs using asynchronous-to-synchronous conversion". |
| [35] | 3GPP TS 23.003: "Numbering, addressing and identification". |
| | |

3 Definitions and abbreviations

3.1 Definitions

For the purposes of the present document, the following terms and definitions apply:

Acceptable Cell: A cell that satisfies certain conditions as specified in 4.3. A UE can always attempt emergency calls on an acceptable cell, but restriction as in 5.3.3 apply.

CSG Whitelist: A list provided by NAS containing all the CSG identities and their associated PLMN IDs of the CSGs to which the subscriber belongs.

NOTE: This list is known as Allowed CSG List in Rel-8 Access Stratum specifications.

Available PLMN(s): One or more PLMN(s) for which the UE has found at least one cell and read its PLMN identity(ies).

Barred Cell: A cell a UE is not allowed to camp on.

Camped on a cell: UE has completed the cell selection/reselection process and has chosen a cell. The UE monitors system information and (in most cases) paging information.

Camped on any cell: UE is in idle mode and has completed the cell selection/reselection process and has chosen a cell irrespective of PLMN identity.

Closed Subscriber Group (CSG): A Closed Subscriber Group identifies subscribers of an operator who are permitted to access one or more cells of the PLMN but which have restricted access (CSG cells).

Commercial Mobile Alert System: Public Warning System that delivers *Warning Notifications* provided by *Warning Notification Providers* to CMAS capable UEs.

CSG cell: A cell broadcasting a CSG indication that is set to TRUE and a specific CSG identity.

CSG identity: An identifier broadcast by a CSG or hybrid cell/cells and used by the UE to facilitate access for authorised members of the associated Closed Subscriber Group.

CSG member cell: a cell broadcasting the identity of the selected PLMN, registered PLMN or equivalent PLMN and for which the CSG whitelist of the UE includes an entry comprising cell"s CSG ID and the respective PLMN identity.

DRX cycle: Individual time interval between monitoring Paging Occasion for a specific UE.

eDRX cycle: Time interval between the first Paging Occasions occurring after successive extended DRX periods.

EHPLMN: Any of the PLMN entries contained in the Equivalent HPLMN list [5].

Equivalent PLMN list: List of PLMNs considered as equivalent by the UE for cell selection, cell reselection, and handover according to the information provided by the NAS.

EU-Alert: Public Warning System that delivers Warning Notifications provided by Warning Notification Providers using the same AS mechanisms as defined for CMAS.

Home PLMN: A PLMN where the Mobile Country Code (MCC) and Mobile Network Code (MNC) of the PLMN identity are the same as the MCC and MNC of the IMSI.

HNB Name: The Home eNodeB Name is a broadcast string in free text format that provides a human readable name for the Home eNodeB CSG identity and any broadcasted PLMN identity.

Hybrid cell: A cell broadcasting a CSG Indicator that is set to FALSE and a specific CSG identity.

Hyper SFN: Index broadcast in System Information that increments at every SFN wrap around (i.e every 10.24s).

Korean Public Alert System (KPAS): Public Warning System that delivers Warning Notifications provided by Warning Notification Providers using the same AS mechanisms as defined for CMAS.

Location Registration (**LR**): UE registers its presence in a registration area, for instance regularly or when entering a new tracking area.

NB-IoT allows access to network services via E-UTRA with a channel bandwidth limited to 180 kHz.

Paging Time Window: The period configured for a UE in extended DRX, during which the UE monitors Paging Occasions following DRX cycle.

Power saving mode: Mode allowing the UE to reduce its power consumption, as defined in TS 24.301 [16], TS 23.401 [23], TS 23.682 [24].

Process: A local action in the UE invoked by a RRC procedure or an Idle Mode procedure.

Radio Access Technology: Type of technology used for radio access, for instance E-UTRA, UTRA, GSM, CDMA2000 1xEV-DO (HRPD) or CDMA2000 1x (1xRTT).

Registered PLMN: This is the PLMN on which certain Location Registration outcomes have occurred [5].

Registration Area: (NAS) registration area is an area in which the UE may roam without a need to perform location registration, which is a NAS procedure.

Reserved Cell: A cell on which camping is not allowed, except for particular UEs, if so indicated in the system information.

Restricted Cell: A cell on which camping is allowed, but access attempts are disallowed for UEs whose access classes are indicated as barred.

Selected PLMN: This is the PLMN that has been selected by the NAS, either manually or automatically.

Serving cell: The cell on which the UE is camped.

Sidelink: UE to UE interface for sidelink communication and sidelink discovery. The Sidelink corresponds to the PC5 interface as defined in TS 23.303 [29].

Sidelink communication: AS functionality enabling ProSe Direct Communication as defined in TS 23.303 [29], between two or more nearby UEs, using E-UTRA technology but not traversing any network node.

Sidelink discovery: AS functionality enabling ProSe Direct Discovery as defined in TS 23.303 [29], using E-UTRA technology but not traversing any network node.

Strongest cell: The cell on a particular carrier that is considered strongest according to the layer 1 cell search procedure [6], [7].

Suitable Cell: This is a cell on which an UE may camp. For a E-UTRA cell, the criteria are defined in subclause 4.3, for a UTRA cell in [8], and for a GSM cell the criteria are defined in [9].

3.2 Symbols

For the purposes of the present document, the following symbols apply:

<symbol> <Explanation>

3.3 Abbreviations

For the purposes of the present document, the following abbreviations apply:

1xRTT CDMA2000 1x Radio Transmission Technology

AS Access Stratum

AC Access Class (of the USIM)

ACDC Application specific Congestion control for Data Communication

BCCH Broadcast Control Channel

BR-BCCH Bandwidth Reduced Broadcast Control Channel

BSS Basic Service Set

CMAS Commercial Mobile Altert System

CSG Closed Subscriber Group
DRX Discontinuous Reception
DL-SCH Downlink Shared Channel
EHPLMN Equivalent Home PLMN
EPC Evolved Packet Core
EPS Evolved Packet System

ETWS Earthquake and Tsunami Warning System
E-UTRA Evolved UMTS Terrestrial Radio Access

E-UTRAN Evolved UMTS Terrestrial Radio Access Network

FDD Frequency Division Duplex

GERAN GSM/EDGE Radio Access Network

HPLMN Home PLMN

H-SFN Hyper System Frame Number

HRPD High Rate Packet Data

IMSI International Mobile Subscriber Identity
MBMS Multimedia Broadcast-Multicast Service

MBSFN Multimedia Broadcast multicast service Single Frequency Network

MCC Mobile Country Code
MCCH Multicast Control Channel
MDT Minimization of Drive Tests
MM Mobility Management
MNC Mobile Network Code

MPDCCH MTC Physical Downlink Control Channel

MTCH Multicast Traffic Channel NAS Non-Access Stratum

NB-IoT NarrowBand Internet of Things **PLMN** Public Land Mobile Network **Proximity-based Services** ProSe PSM Power Saving Mode PTW Paging Time Window **PWS** Public Warning System Radio Access Technology RAT **RRC** Radio Resource Control SAP Service Access Point

SIBX SystemInformationBlockTypeX

TDD Time Division Duplex UE User Equipment

UMTS Universal Mobile Telecommunications System

USIM Universal Subscriber Identity Module UTRA UMTS Terrestrial Radio Access

UTRAN UMTS Terrestrial Radio Access Network

4 General description of Idle mode

4.1 Overview

The idle mode tasks can be subdivided into four processes:

- PLMN selection;
- Cell selection and reselection;
- Location registration;
- Support for manual CSG selection.

The relationship between these processes is illustrated in Figure 4.1-1.

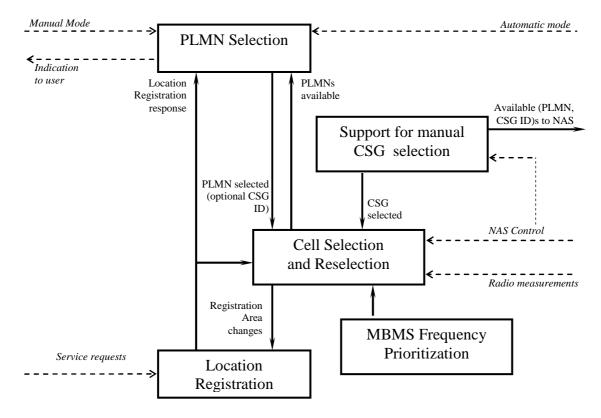


Figure 4.1-1: Overall Idle Mode process

When a UE is switched on, a public land mobile network (PLMN) is selected by NAS. For the selected PLMN, associated RAT(s) may be set [5]. The NAS shall provide a list of equivalent PLMNs, if available, that the AS shall use for cell selection and cell reselection.

With the cell selection, the UE searches for a suitable cell of the selected PLMN and chooses that cell to provide available services, further the UE shall tune to its control channel. This choosing is known as "camping on the cell".

The UE shall, if necessary, then register its presence, by means of a NAS registration procedure, in the tracking area of the chosen cell and as outcome of a successful Location Registration the selected PLMN becomes the registered PLMN [5].

If the UE finds a more suitable cell, according to the cell reselection criteria, it reselects onto that cell and camps on it. If the new cell does not belong to at least one tracking area to which the UE is registered, location registration is performed.

If necessary, the UE shall search for higher priority PLMNs at regular time intervals as described in [4] and search for a suitable cell if another PLMN has been selected by NAS.

Search of available CSGs may be triggered by NAS to support manual CSG selection.

If the UE loses coverage of the registered PLMN, either a new PLMN is selected automatically (automatic mode), or an indication of which PLMNs are available is given to the user, so that a manual selection can be made (manual mode).

Registration is not performed by UEs only capable of services that need no registration.

The UE may perform sidelink communication or sidelink discovery while in-coverage or out-of-coverage for sidelink, as specified in section 11.

The purpose of camping on a cell in idle mode is fivefold:

- a) It enables the UE to receive system information from the PLMN.
- b) When registered and if the UE wishes to establish an RRC connection, it can do this by initially accessing the network on the control channel of the cell on which it is camped.

- c) If the PLMN receives a call for the registered UE, it knows (in most cases) the set of tracking areas in which the UE is camped. It can then send a "paging" message for the UE on the control channels of all the cells in this set of tracking areas. The UE will then receive the paging message because it is tuned to the control channel of a cell in one of the registered tracking areas and the UE can respond on that control channel.
- d) It enables the UE to receive ETWS and CMAS notifications.
- e) It enables the UE to receive MBMS services.

If the UE is unable to find a suitable cell to camp on or if the location registration failed (except for LR rejected with cause #12, cause #14, cause #15 or cause #25, see [5] and [16]), it attempts to camp on a cell irrespective of the PLMN identity, and enters a "limited service" state.

When NAS indicates that PSM starts, the AS configuration (e.g. priorities provided by dedicated signalling and logged measurements) is kept, all running timers continue to run but the UE need not perform any idle mode tasks. If a timer expires while the UE is in PSM it is up to UE implementation whether it performs the corresponding action immediately or the latest when PSM ends. When NAS indicates that PSM ends, the UE shall perform all idle mode tasks.

4.2 Functional division between AS and NAS in Idle mode

Table 1 presents the functional division between UE non-access stratum (NAS) and UE access stratum (AS) in idle mode. The NAS part is specified in [5] and the AS part in the present document.

| Idle Mode Process | UE Non-Access Stratum | UE Access Stratum |
|-----------------------|--|---|
| PLMN Selection | Maintain a list of PLMNs in priority order according to [5]. Select a PLMN using automatic or manual mode as specified in [5] and request AS to select a cell belonging to this PLMN. For each PLMN, associated RAT(s) may be set. Evaluate reports of available PLMNs from AS for PLMN selection. Maintain a list of equivalent PLMN identities. | Search for available PLMNs. If associated RAT(s) is (are) set for the PLMN, search in this (these) RAT(s) and other RAT(s) for that PLMN as specified in [5]. Perform measurements to support PLMN selection. Synchronise to a broadcast channel to identify found PLMNs. Report available PLMNs with associated |
| | | RAT(s) to NAS on request from NAS or autonomously. |
| Cell Selection | Control cell selection for example by indicating RAT(s) associated with the selected PLMN to be used initially in the search of a cell in the cell selection. NAS is also maintaining lists of forbidden registration areas and a list of CSG IDs and their associated PLMN ID on which the UE is allowed (CSG whitelist) and provide these lists to AS. | Perform measurements needed to support cell selection. Detect and synchronise to a broadcast channel. Receive and handle broadcast information. Forward NAS system information to NAS. Search for a suitable cell. The cells broadcast one or more 'PLMN identity' in the system information. Respond to NAS whether such cell is found or not. If associated RATs is (are) set for the PLMN, perform the search in this (these) RAT(s) and other RATs for that PLMN as specified in [5]. If such a cell is found, the cell is selected to camp on. Perform measurements needed to support |
| Reselection | maintaining lists of forbidden registration areas. Maintain a list of equivalent PLMN identities and provide the list to AS. Maintain a list of forbidden registration areas and provide the list to AS. Maintain a list of CSG IDs and their associated PLMN ID on which the UE is allowed (CSG whitelist) to camp and provide the list to AS. | cell reselection. Detect and synchronise to a broadcast channel. Receive and handle broadcast information. Forward NAS system information to NAS. Change cell if a more suitable cell is found. |
| Location registration | Register the UE as active after power on. Register the UE's presence in a registration area, for instance regularly or when entering a new tracking area. Maintain lists of forbidden registration areas. Deregister UE when shutting down. | Report registration area information to NAS. |

| Idle Mode Process | UE Non-Access Stratum | UE Access Stratum |
|----------------------------------|---|---|
| Support for manual CSG selection | Provide request to search for available CSGs. Evaluate reports of available CSGs from AS for CSG selection. Select a CSG and request AS to select a cell belonging to this CSG. | Search for cells with a CSG ID. Read the HNB name from BCCH on SIB9 if a cell with a CSG ID is found. Report CSG ID of the found cell broadcasting a CSG ID together with the HNB name and PLMN(s) to NAS. On selection of a CSG by NAS, select any cell belonging to the selected CSG fulfilling the cell selection criteria and not barred or reserved for operator use for UEs not belonging to AC 11 or 15 and give an indication to NAS that access is possible (for the registration procedure). |

Table 4.2-1: Functional division between AS and NAS in idle mode

4.3 Service types in Idle Mode

This clause defines the level of service that may be provided by the network to a UE in Idle mode.

The action of camping on a cell is necessary to get access to some services. Three levels of services are defined for UE:

- Limited service (emergency calls, ETWS and CMAS on an acceptable cell)
- Normal service (for public use on a suitable cell)
- Operator service (for operators only on a reserved cell)

Furthermore, the cells are categorised according to which services they offer:

acceptable cell:

An "acceptable cell" is a cell on which the UE may camp to obtain limited service (originate emergency calls and receive ETWS and CMAS notifications). Such a cell shall fulfil the following requirements, which is the minimum set of requirements to initiate an emergency call and to receive ETWS and CMAS notification in a E-UTRAN network:

- The cell is not barred, see subclause 5.3.1;
- The cell selection criteria are fulfilled, see subclause 5.2.3.2;

suitable cell:

A "suitable cell" is a cell on which the UE may camp on to obtain normal service. The UE shall have a valid USIM and such a cell shall fulfil all the following requirements.

- The cell is part of either:
 - the selected PLMN, or:
 - the registered PLMN, or:
 - a PLMN of the Equivalent PLMN list
- For a CSG cell, the cell is a CSG member cell for the UE;

According to the latest information provided by NAS:

- The cell is not barred, see subclause 5.3.1;
- The cell is part of at least one TA that is not part of the list of "forbidden tracking areas for roaming" [4], which belongs to a PLMN that fulfils the first bullet above;
- The cell selection criteria are fulfilled, see subclause 5.2.3.2;

If more than one PLMN identity is broadcast in the cell, the cell is considered to be part of all TAs with TAIs constructed from the PLMN identities and the TAC broadcast in the cell.

barred cell:

A cell is barred if it is so indicated in the system information [3].

reserved cell:

A cell is reserved if it is so indicated in system information [3].

Following exceptions to these definitions are applicable for UEs:

- camped on a cell that belongs to a registration area that is forbidden for regional provision of service; a cell that belongs to a registration area that is forbidden for regional provision service ([5], [16]) is suitable but provides only limited service.
- as an outcome of the manual CSG selection procedure the UE is allowed to access an acceptable cell which fulfils the cell selection criteria and is not barred or reserved for operator use for UEs not belonging to AC 11 or 15 and inform NAS that access is possible (for location registration procedure).

NOTE: UE is not required to support manual search and selection of PLMN or CSGs while in RRC CONNECTED state. The UE may use local release of RRC connection to perform manual search if it is not possible to perform the search while RRC connected.

- if a UE has an ongoing emergency call, all acceptable cells of that PLMN are treated as suitable for the duration of the emergency call.
- if the UE in RRC_IDLE fulfils the conditions to support sidelink communication or PS related sidelink discovery in limited service state as specified in TS 23.303 [29, 4.5.6], the UE may perform sidelink communication or PS-related sidelink discovery.

4.4 NB-IoT functionality in Idle Mode

This specification is applicable to NB-IoT, except for the following functionality which is not applicable to NB-IoT:

- Acceptable cell
- Accessibility measurements
- Access Control based on ACDC categories
- Camped on Any cell state
- CSG, including support for manual CSG selection and CSG or Hybrid cell related functionality in PLMN selection, or HNB name (SIB9), Cell selection and Cell reselection.
- Emergency call
- E-UTRAN Inter-frequency Redistribution procedure
- Inter-RAT Cell Selection and Reselection including measurements in other RATs
- Logged measurements
- MBMS, including support for MBMS frequency prioritization- Mobility History Information
- Mobility states of a UE
- Priority based reselection
- Public warning system including CMAS, ETWS, PWS.
- RAN-assisted WLAN interworking
- Sidelink operation

5 Process and procedure descriptions

5.1 PLMN selection

In the UE, the AS shall report available PLMNs to the NAS on request from the NAS or autonomously.

During PLMN selection, based on the list of PLMN identities in priority order, the particular PLMN may be selected either automatically or manually. Each PLMN in the list of PLMN identities is identified by a 'PLMN identity'. In the system information on the broadcast channel, the UE can receive one or multiple 'PLMN identity' in a given cell. The result of the PLMN selection performed by NAS (see 3GPP TS 23.122 [5]) is an identifier of the selected PLMN.

5.1.1 Void

5.1.2 Support for PLMN selection

5.1.2.1 General

On request of the NAS the AS shall perform a search for available PLMNs and report them to NAS.

5.1.2.2 E-UTRA and NB-IoT case

The UE shall scan all RF channels in the E-UTRA bands according to its capabilities to find available PLMNs. On each carrier, the UE shall search for the strongest cell and read its system information, in order to find out which PLMN(s) the cell belongs to. If the UE can read one or several PLMN identities in the strongest cell, each found PLMN (see the PLMN reading in [3]) shall be reported to the NAS as a high quality PLMN (but without the RSRP value), provided that the following high quality criterion is fulfilled:

1. For an E-UTRAN and NB-IoT cell, the measured RSRP value shall be greater than or equal to -110 dBm.

Found PLMNs that do not satisfy the high quality criterion, but for which the UE has been able to read the PLMN identities are reported to the NAS together with the RSRP value. The quality measure reported by the UE to NAS shall be the same for each PLMN found in one cell.

The search for PLMNs may be stopped on request of the NAS. The UE may optimise PLMN search by using stored information e.g. carrier frequencies and optionally also information on cell parameters from previously received measurement control information elements.

Once the UE has selected a PLMN, the cell selection procedure shall be performed in order to select a suitable cell of that PLMN to camp on.

If a CSG ID is provided by NAS as part of PLMN selection, the UE shall search for an acceptable or suitable cell belonging to the provided CSG ID to camp on. When the UE is no longer camped on a cell with the provided CSG ID, AS shall inform NAS.

5.1.2.3 UTRA case

Support for PLMN selection in UTRA is described in [8].

5.1.2.4 GSM case

Support for PLMN selection in GERAN is described in [9].

5.1.2.5 CDMA2000 case

For CDMA2000 the network determination for HRPD and 1xRTT is described in [17] and [18] respectively.

5.2 Cell selection and reselection

5.2.1 Introduction

UE shall perform measurements for cell selection and reselection purposes as specified in [10].

The NAS can control the RAT(s) in which the cell selection should be performed, for instance by indicating RAT(s) associated with the selected PLMN, and by maintaining a list of forbidden registration area(s) and a list of equivalent PLMNs. The UE shall select a suitable cell based on idle mode measurements and cell selection criteria.

In order to speed up the cell selection process, stored information for several RATs may be available in the UE.

When camped on a cell, the UE shall regularly search for a better cell according to the cell reselection criteria. If a better cell is found, that cell is selected. The change of cell may imply a change of RAT. Details on performance requirements for cell reselection can be found in [10].

The NAS is informed if the cell selection and reselection results in changes in the received system information relevant for NAS.

For normal service, the UE shall camp on a suitable cell, tune to that cell's control channel(s) so that the UE can:

- Receive system information from the PLMN; and
 - receive registration area information from the PLMN, e.g., tracking area information; and
 - receive other AS and NAS Information; and
- if registered:
 - receive paging and notification messages from the PLMN; and
 - initiate transfer to connected mode.

5.2.2 States and state transitions in Idle Mode

Except for NB-IoT, figure 5.2.2-1 shows the states and state transitions and procedures in RRC_IDLE. Whenever a new PLMN selection is performed, it causes an exit to number 1.

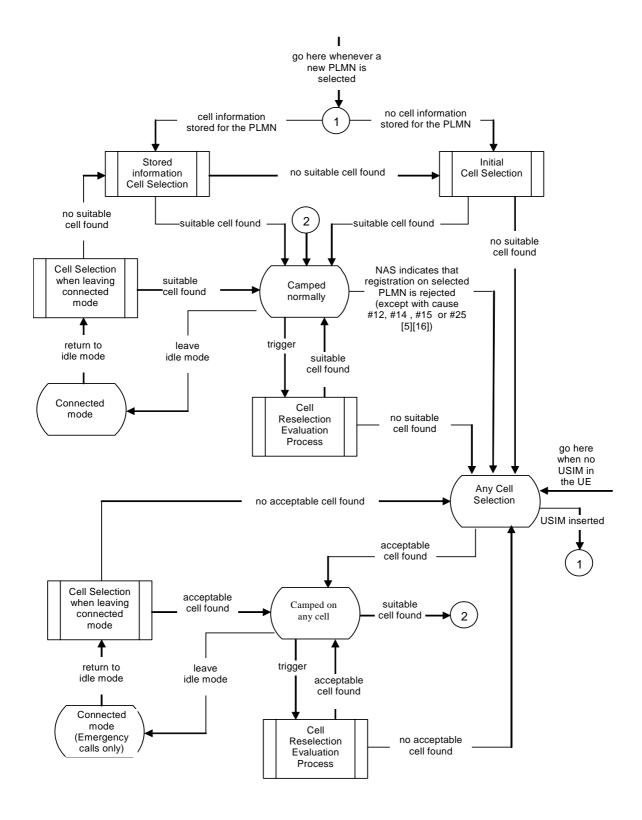


Figure 5.2.2-1: RRC_IDLE Cell Selection and Reselection

For NB-IoT, figure 5.2.2-2 shows the states and state transitions and procedures in RRC_IDLE. Whenever a new PLMN selection is performed, it causes an exit to number 1.

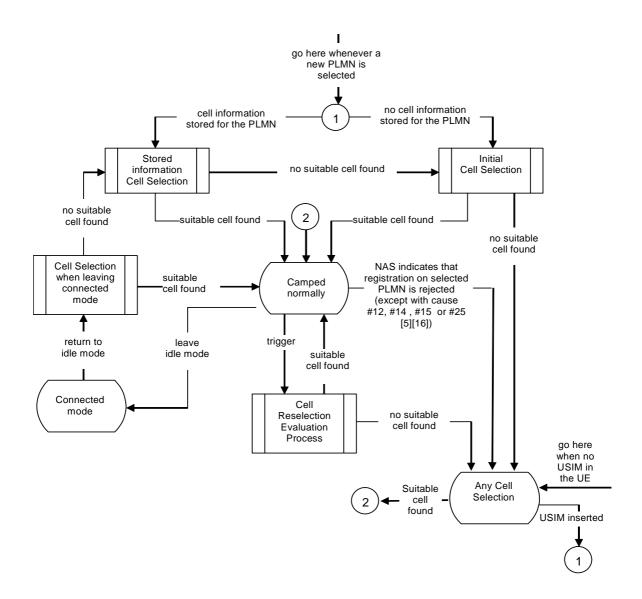


Figure 5.2.2-2: RRC_IDLE Cell Selection and Reselection for NB-IoT

5.2.3 Cell Selection process

5.2.3.1 Description

The UE shall use one of the following two cell selection procedures:

a) Initial Cell Selection

This procedure requires no prior knowledge of which RF channels are E-UTRA or NB-IoT carriers. The UE shall scan all RF channels in the E-UTRA bands according to its capabilities to find a suitable cell. On each carrier frequency, the UE need only search for the strongest cell. Once a suitable cell is found this cell shall be selected.

b) Stored Information Cell Selection

This procedure requires stored information of carrier frequencies and optionally also information on cell parameters, from previously received measurement control information elements or from previously detected

cells. Once the UE has found a suitable cell the UE shall select it. If no suitable cell is found the Initial Cell Selection procedure shall be started.

NOTE: Priorities between different frequencies or RATs provided to the UE by system information or dedicated signalling are not used in the cell selection process.

5.2.3.2 Cell Selection Criterion

For NB-IoT the cell selection criterion is defined in sub-clause 5.2.3.2a.

The cell selection criterion S in normal coverage is fulfilled when:

$$Srxlev > 0$$
 AND $Squal > 0$

where:

$$Srxlev = Q_{rxlevmeas} - (Q_{rxlevmin} + Q_{rxlevminoffset}) - Pcompensation - Qoffset_{temp}$$

$$Squal = Q_{qualmeas} - (Q_{qualmin} + Q_{qualminoffset}) - Qoffset_{temp}$$

where:

| Srxlev | Cell selection RX level value (dB) |
|---|---|
| Squal | Cell selection quality value (dB) |
| Qoffset _{temp} | Offset temporarily applied to a cell as specified in [3] (dB) |
| Q _{rxlevmeas} | Measured cell RX level value (RSRP) |
| Q _{qualmeas} | Measured cell quality value (RSRQ) |
| Q _{rxlevmin} | Minimum required RX level in the cell (dBm) |
| Q _{qualmin} | Minimum required quality level in the cell (dB) |
| Q _{rxlevminoffset} | Offset to the signalled Q _{rxlevmin} taken into account in the Srxlev |
| | evaluation as a result of a periodic search for a higher priority PLMN |
| | while camped normally in a VPLMN [5] |
| Q _{qualminoffset} | Offset to the signalled Q _{qualmin} taken into account in the Squal |
| | evaluation as a result of a periodic search for a higher priority PLMN |
| | while camped normally in a VPLMN [5] |
| Pcompensation | If the UE supports the additionalPmax in the NS-PmaxList, if present, |
| | in SIB1, SIB3 and SIB5: |
| | max(P _{EMAX1} -P _{PowerClass} , 0) - (min(P _{EMAX2} , P _{PowerClass}) - min(P _{EMAX1} , |
| | P _{PowerClass})) (dB); |
| | else: |
| | max(P _{EMAX1} -P _{PowerClass} , 0) (dB) |
| P _{EMAX1} , P _{EMAX2} | Maximum TX power level an UE may use when transmitting on the |
| | uplink in the cell (dBm) defined as P _{EMAX} in TS 36.101 [33]. P _{EMAX1} and |
| | P _{EMAX2} are obtained from the <i>p-Max</i> and the <i>NS-PmaxList</i> respectively |
| | in SIB1, SIB3 and SIB5 as specified in TS 36.331 [3]. |
| P _{PowerClass} | Maximum RF output power of the UE (dBm) according to the UE |
| | power class as defined in TS 36.101 [33] |
| | , , , , , , , , , , , , , , , , , , , |

The signalled values $Q_{\text{rxlevminoffset}}$ and $Q_{\text{qualminoffset}}$ are only applied when a cell is evaluated for cell selection as a result of a periodic search for a higher priority PLMN while camped normally in a VPLMN [5]. During this periodic search for higher priority PLMN the UE may check the S criteria of a cell using parameter values stored from a different cell of this higher priority PLMN.

If cell selection criterion S in normal coverage is not fulfilled for a cell, UE shall consider itself to be in enhanced coverage if the cell selection criterion S for enhanced coverage is fulfilled, where:

| Q _{rxlevmin} | UE applies coverage specific value Q _{rxlevmin_CE} (dBm) |
|-----------------------|---|
| Q _{qualmin} | UE applies coverage specific value Q _{qualmin_CE} (dB) |

For the UE in enhanced coverage, coverage specific values $Q_{rxlevmin_CE}$ and $Q_{qualmin_CE}$ are only applied for the suitability check in enhanced coverage (i.e. not used for measurement and reselection thresholds).

5.2.3.2a Cell Selection Criterion for NB-IoT

The cell selection criterion S is fulfilled when:

Srxlev > 0 AND Squal > 0

where:

 $Srxlev = Q_{rxlevmeas} - Q_{rxlevmin} - Pcompensation - Qoffset_{temp}$

 $Squal = Q_{qualmeas} - Q_{qualmin} - Qoffset_{temp}$

where:

| Srxlev | Cell selection RX level value (dB) |
|---|---|
| Squal | Cell selection quality value (dB) |
| Qoffset _{temp} | Offset temporarily applied to a cell as specified in [3] (dB) |
| Q _{rxlevmeas} | Measured cell RX level value (RSRP) |
| Q _{qualmeas} | Measured cell quality value (RSRQ) |
| Q _{rxlevmin} | Minimum required RX level in the cell (dBm) |
| Q _{qualmin} | Minimum required quality level in the cell (dB) |
| Pcompensation | If the UE supports the additionalPmax in the NS-PmaxList-NB, if present, in SIB1-NB, SIB3-NB and SIB5-NB: max(P _{EMAX1} -P _{PowerClass} , 0) - (min(P _{EMAX2} , P _{PowerClass}) - min(P _{EMAX1} , P _{PowerClass})) (dB); else: max(P _{EMAX1} -P _{PowerClass} , 0) (dB) |
| P _{EMAX1} , P _{EMAX2} | Maximum TX power level an UE may use when transmitting on the uplink in the cell (dBm) defined as P _{EMAX} in TS 36.101 [33]. P _{EMAX1} and P _{EMAX2} are obtained from the <i>p-Max</i> and the <i>NS-PmaxList-NB</i> respectively in SIB1-NB, SIB3-NB and SIB5-NB as specified in TS 36.331 [3]. |
| P _{PowerClass} | Maximum RF output power of the UE (dBm) according to the UE power class as defined in TS 36.101 [33] |

5.2.3.3 CSG cells and Hybrid cells in Cell Selection

In addition to normal cell selection rules a manual selection of CSGs shall be supported by the UE upon request from higher layers as defined in subclause 5.5.

5.2.3.4 GSM case in Cell Selection

The cell selection criteria and procedures in GSM are specified in [9].

5.2.3.5 UTRAN case in Cell Selection

The cell selection criteria and procedures in UTRAN are specified in [8].

5.2.4 Cell Reselection evaluation process

5.2.4.1 Reselection priorities handling

Absolute priorities of different E-UTRAN frequencies or inter-RAT frequencies may be provided to the UE in the system information, in the *RRCConnectionRelease* message, or by inheriting from another RAT at inter-RAT cell (re)selection. In the case of system information, an E-UTRAN frequency or inter-RAT frequency may be listed without providing a priority (i.e. the field *cellReselectionPriority* is absent for that frequency). If priorities are provided in dedicated signalling, the UE shall ignore all the priorities provided in system information. If UE is in *camped on any cell* state, UE shall only apply the priorities provided by system information from current cell, and the UE preserves priorities provided by dedicated signalling and *deprioritisationReq* received in *RRCConnectionReject* unless specified otherwise. When the UE in *camped normally* state, has only dedicated priorities other than for the current frequency, the UE shall consider the current frequency to be the lowest priority frequency (i.e. lower than any of the network

configured values). While the UE is camped on a suitable CSG cell and that cell can be accessed in normal coverage, the UE shall always consider the current frequency to be the highest priority frequency (i.e. higher than any of the network configured values), irrespective of any other priority value allocated to this frequency. If the UE capable of sidelink communication is configured to perform sidelink communication and can only perform the sidelink communication while camping on a frequency, the UE may consider that frequency to be the highest priority. If the UE capable of sidelink discovery is configured to perform Public Safety related sidelink discovery and can only perform the Public Safety related sidelink discovery while camping on a frequency, the UE may consider that frequency to be the highest priority.

NOTE: The prioritization among the frequencies which UE considers to be the highest priority frequency is left to UE implementation.

If the UE is capable either of MBMS Service Continuity or of SC-PTM reception and is receiving or interested to receive an MBMS service and can only receive this MBMS service while camping on a frequency on which it is provided, the UE may consider that frequency to be the highest priority during the MBMS session [2] as long as the two following conditions are fulfilled:

1) Either:

- the UE is capable of MBMS service continuity and the reselected cell is broadcasting SIB13; or
- the UE is capable of SC-PTM reception and the reselected cell is broadcasting SIB20;

2) Either:

- SIB15 of the serving cell indicates for that frequency one or more MBMS SAIs included in the MBMS User Service Description (USD) [22] of this service; or
- SIB15 is not broadcast in the serving cell and that frequency is included in the USD of this service.

If the UE is capable either of MBMS Service Continuity or of SC-PTM reception and is receiving or interested to receive an MBMS service provided on a downlink only MBMS frequency, the UE may consider cell reselection candidate frequencies at which it can not receive the MBMS service to be of the lowest priority during the MBMS session [2], as long as the above mentioned condition 1) is fulfilled for the cell on the MBMS frequency which the UE monitors and as long as the above mentioned condition 2) is fulfilled for the serving cell.

NOTE: An example scenario in which the previous down-prioritisation may be needed concerns the case the MBMS frequency is a downlink only carrier on which camping is not possible, while the UE can only receive this MBMS frequency when camping on a subset of cell reselection candidate frequencies.

If the UE is not capable of MBMS Service Continuity but has knowledge on which frequency an MBMS service of interest is provided, it may consider that frequency to be the highest priority during the MBMS session [2] as long as the reselected cell is broadcasting SIB13.

If the UE is not capable of MBMS Service Continuity but has knowledge on which downlink only frequency an MBMS service of interest is provided, it may consider cell reselection candidate frequencies at which it can not receive the MBMS service to be of the lowest priority during the MBMS session [2] as long as the cell on the MBMS frequency which the UE monitors is broadcasting SIB13.

NOTE: The UE considers that the MBMS session is ongoing using the session start and end times as provided by upper layers in the USD i.e. the UE does not verify if the session is indicated on MCCH.

In case UE receives *RRCConnectionReject* with *deprioritisationReq*, UE shall consider current carrier frequency and stored frequencies due to the previously received *RRCConnectionReject* with *deprioritisationReq* or all the frequencies of EUTRA to be the lowest priority frequency (i.e. lower than any of the network configured values) while T325 is running irrespective of camped RAT. The UE shall delete the stored deprioritisation request(s) when a PLMN selection is performed on request by NAS [5].

NOTE: Connecting to CDMA2000 does not imply PLMN selection.

NOTE: UE should search for a higher priority layer for cell reselection as soon as possible after the change of priority. The minimum related performance requirements specified in TS 36.133 [10] are still applicable.

The UE shall delete priorities provided by dedicated signalling when:

- the UE enters RRC_CONNECTED state; or

- the optional validity time of dedicated priorities (T320) expires; or
- a PLMN selection is performed on request by NAS [5].

NOTE: Equal priorities between RATs are not supported.

The UE shall only perform cell reselection evaluation for E-UTRAN frequencies and inter-RAT frequencies that are given in system information and for which the UE has a priority provided.

The UE shall not consider any black listed cells as candidate for cell reselection.

The UE shall inherit the priorities provided by dedicated signalling and the remaining validity time (i.e., T320 in E-UTRA, T322 in UTRA and T3230 in GERAN), if configured, at inter-RAT cell (re)selection.

NOTE: The network may assign dedicated cell reselection priorities for frequencies not configured by system information.

While T360 is running, redistribution target is considered to be the highest priority (i.e. higher than any of the network configured values). UE shall continue to consider the serving frequency as the highest priority until completion of E-UTRAN Inter-frequency Redistribution procedure specified in 5.2.4.10 if triggered on T360 expiry/ stop.

5.2.4.2 Measurement rules for cell re-selection

For NB-IoT measurement rules for cell re-selection is defined in sub-clause 5.2.4.2.a.

When evaluating Srxlev and Squal of non-serving cells for reselection purposes, the UE shall use parameters provided by the serving cell.

Following rules are used by the UE to limit needed measurements:

- If the serving cell fulfils $Srxlev > S_{IntraSearchP}$ and $Squal > S_{IntraSearchQ}$, the UE may choose not to perform intrafrequency measurements.
- Otherwise, the UE shall perform intra-frequency measurements.
- The UE shall apply the following rules for E-UTRAN inter-frequencies and inter-RAT frequencies which are indicated in system information and for which the UE has priority provided as defined in 5.2.4.1:
 - For an E-UTRAN inter-frequency or inter-RAT frequency with a reselection priority higher than the reselection priority of the current E-UTRA frequency the UE shall perform measurements of higher priority E-UTRAN inter-frequency or inter-RAT frequencies according to [10].
 - For an E-UTRAN inter-frequency with an equal or lower reselection priority than the reselection priority of the current E-UTRA frequency and for inter-RAT frequency with lower reselection priority than the reselection priority of the current E-UTRAN frequency:
 - If the serving cell fulfils Srxlev > S_{nonIntraSearchP} and Squal > S_{nonIntraSearchQ}, the UE may choose not to perform measurements of E-UTRAN inter-frequencies or inter-RAT frequency cells of equal or lower priority unless the UE is triggered to measure an E-UTRAN inter-frequency which is configured with redistributionInterFreqInfo.
 - Otherwise, the UE shall perform measurements of E-UTRAN inter-frequencies or inter-RAT frequency cells of equal or lower priority according to [10].

5.2.4.2a Measurement rules for cell re-selection for NB-IoT

When evaluating Srxlev and Squal of non-serving cells for reselection purposes, the UE shall use parameters provided by the serving cell.

Following rules are used by the UE to limit needed measurements:

- If the serving cell fulfils Srxlev > S_{IntraSearchP}, the UE may choose not to perform intra-frequency measurements.
- Otherwise, the UE shall perform intra-frequency measurements.

- The UE shall apply the following rules for NB-IoT inter-frequencies which are indicated in system information:
 - If the serving cell fulfils Srxlev > S_{nonIntraSearchP}, the UE may choose not to perform inter-frequency measurements.
 - Otherwise, the UE shall perform inter-frequency measurements.

5.2.4.3 Mobility states of a UE

Besides Normal-mobility state a High-mobility and a Medium-mobility state are applicable if the parameters (T_{CRmax} , N_{CR_H} , N_{CR_M} and $T_{CRmaxHyst}$) are sent in the system information broadcast of the serving cell.

State detection criteria:

Medium-mobility state criteria:

If number of cell reselections during time period T_{CRmax} exceeds N_{CR M} and not exceeds N_{CR H}

High-mobility state criteria:

- If number of cell reselections during time period T_{CRmax} exceeds $N_{CR\ H}$

The UE shall not count consecutive reselections between same two cells into mobility state detection criteria if same cell is reselected just after one other reselection.

State transitions:

The UE shall:

- if the criteria for High-mobility state is detected:
 - enter High-mobility state.
- else if the criteria for Medium-mobility state is detected:
 - enter Medium-mobility state.
- else if criteria for either Medium- or High-mobility state is not detected during time period T_{CRmaxHvst}:
 - enter Normal-mobility state.

If the UE is in High- or Medium-mobility state, the UE shall apply the speed dependent scaling rules as defined in subclause 5.2.4.3.1.

5.2.4.3.1 Scaling rules

UE shall apply the following scaling rules:

- If neither Medium- nor Highmobility state is detected:
 - no scaling is applied.
- If High-mobility state is detected:
 - Add the sf-High of "Speed dependent ScalingFactor for Q_{hyst} to Q_{hyst} if sent on system information
 - For E-UTRAN cells multiply Treselection_{EUTRA} by the *sf-High* of "Speed dependent ScalingFactor for Treselection_{EUTRA}' if sent on system information
 - For UTRAN cells multiply Treselection_{UTRA} by the *sf-High* of "Speed dependent ScalingFactor for Treselection_{UTRA}' if sent on system information
 - For GERAN cells multiply Treselection_{GERA} by the sf-High of "Speed dependent ScalingFactor for Treselection_{GERA} state' if sent on system information

- For CDMA2000 HRPD cells Multiply Treselection_{CDMA_HRPD} by the *sf-High* of "Speed dependent ScalingFactor for Treselection_{CDMA_HRPD}' if sent on system information
- For CDMA2000 1xRTT cells Multiply Treselection_{CDMA_1xRTT} by the *sf-High* of "Speed dependent ScalingFactor for Treselection_{CDMA_1xRTT}' if sent on system information
- If Medium-mobility state is detected:
 - Add the *sf-Medium* of "Speed dependent ScalingFactor for Q_{hyst} for medium mobility state" to Q_{hyst} if sent on system information
 - For E-UTRAN cells multiply Treselection_{EUTRA} by the *sf-Medium* of "Speed dependent ScalingFactor for Treselection_{EUTRA}" if sent on system information
 - For UTRAN cells multiply Treselection_{UTRA} by the *sf-Medium* of "Speed dependent ScalingFactor for Treselection_{UTRA}" if sent on system information
 - For GERAN cells multiply Treselection_{GERA} by the *sf-Medium* of "Speed dependent ScalingFactor for Treselection_{GERA}" if sent on system information
 - For CDMA2000 HRPD cells Multiply Treselection_{CDMA_HRPD} by the *sf-Medium* of "Speed dependent ScalingFactor for Treselection_{CDMA_HRPD}" if sent on system information
 - For CDMA2000 1xRTT cells Multiply Treselection_{CDMA_1xRTT} by the *sf-Medium* of "Speed dependent ScalingFactor for Treselection_{CDMA_1xRTT}" if sent on system information

In case scaling is applied to any $Treselection_{RAT}$ parameter the UE shall round up the result after all scalings to the nearest second.

5.2.4.4 Cells with cell reservations, access restrictions or unsuitable for normal camping

For the highest ranked cell (including serving cell) according to cell reselection criteria specified in subclause 5.2.4.6, for the best cell according to absolute priority reselection criteria specified in subclause 5.2.4.5, the UE shall check if the access is restricted according to the rules in subclause 5.3.1.

If that cell and other cells have to be excluded from the candidate list, as stated in subclause 5.3.1, the UE shall not consider these as candidates for cell reselection. This limitation shall be removed when the highest ranked cell changes.

If the highest ranked cell or best cell according to absolute priority reselection rules is an intra-frequency or inter-frequency cell which is not suitable due to being part of the "list of forbidden TAs for roaming" or belonging to a PLMN which is not indicated as being equivalent to the registered PLMN, the UE shall not consider this cell and other cells on the same frequency, as candidates for reselection for a maximum of 300s. If the UE enters into state *any cell selection*, any limitation shall be removed. If the UE is redirected under E-UTRAN control to a frequency for which the timer is running, any limitation on that frequency shall be removed.

If the highest ranked cell or best cell according to absolute priority reselection rules is an inter-RAT cell which is not suitable due to being part of the "list of forbidden TAs for roaming" or belonging to a PLMN which is not indicated as being equivalent to the registered PLMN, the UE shall not consider this cell as a candidate for reselection for a maximum of 300s. In case of UTRA further requirements are defined in the [8]. If the UE enters into state *any cell selection*, any limitation shall be removed. If the UE is redirected under E-UTRAN control to a frequency for which the timer is running, any limitation on that frequency shall be removed.

If the highest ranked cell or best cell according to absolute priority reselection rules is a CSG cell which is not suitable due to not being a CSG member cell, the UE shall not consider this cell as candidate for cell reselection but shall continue considering other cells on the same frequency for cell reselection.

5.2.4.5 E-UTRAN Inter-frequency and inter-RAT Cell Reselection criteria

For NB-IoT inter-frequency cell reselection shall be based on ranking as defined in sub-clause 5.2.4.6.

If *threshServingLowQ* is provided in *SystemInformationBlockType3* and more than 1 second has elapsed since the UE camped on the current serving cell, cell reselection to a cell on a higher priority E-UTRAN frequency or inter-RAT frequency than the serving frequency shall be performed if:

- A cell of a higher priority EUTRAN or UTRAN FDD RAT/ frequency fulfils Squal > Thresh_{X, HighQ} during a time interval Treselection_{RAT}; or
- A cell of a higher priority UTRAN TDD, GERAN or CDMA2000 RAT/ frequency fulfils Srxlev > Thresh_{X, HighP} during a time interval Treselection_{RAT}.

Otherwise, cell reselection to a cell on a higher priority E-UTRAN frequency or inter-RAT frequency than the serving frequency shall be performed if:

- A cell of a higher priority RAT/ frequency fulfils Srxlev > Thresh_{X, HighP} during a time interval Treselection_{RAT};
 and
- More than 1 second has elapsed since the UE camped on the current serving cell.

Cell reselection to a cell on an equal priority E-UTRAN frequency shall be based on ranking for Intra-frequency cell reselection as defined in sub-clause 5.2.4.6.

If *threshServingLowQ* is provided in *SystemInformationBlockType3* and more than 1 second has elapsed since the UE camped on the current serving cell, cell reselection to a cell on a lower priority E-UTRAN frequency or inter-RAT frequency than the serving frequency shall be performed if:

- The serving cell fulfils Squal < Thresh_{Serving, LowQ} and a cell of a lower priority EUTRAN or UTRAN FDD RAT/ frequency fulfils Squal > Thresh_{X, LowQ} during a time interval Treselection_{RAT}; or
- The serving cell fulfils Squal < Thresh_{Serving, LowQ} and a cell of a lower priority UTRAN TDD, GERAN or CDMA2000 RAT/ frequency fulfils Srxlev > Thresh_{X, LowP} during a time interval Treselection_{RAT}.

Otherwise, cell reselection to a cell on a lower priority E-UTRAN frequency or inter-RAT frequency than the serving frequency shall be performed if:

- The serving cell fulfils Srxlev < Thresh_{Serving, LowP} and a cell of a lower priority RAT/ frequency fulfils Srxlev > Thresh_{X, LowP} during a time interval Treselection_{RAT}; and
- More than 1 second has elapsed since the UE camped on the current serving cell.

Cell reselection to a higher priority RAT/ frequency shall take precedence over a lower priority RAT/ frequency, if multiple cells of different priorities fulfil the cell reselection criteria.

The UE shall not perform cell reselection to UTRAN FDD cells for which the cell selection criterion S is not fulfilled.

For cdma2000 RATs, Srxlev is equal to -FLOOR(-2 x 10 x log10 Ec/Io) in units of 0.5 dB, as defined in [18], with Ec/Io referring to the value measured from the evaluated cell.

For cdma2000 RATs, Thresh_{X, HighP} and Thresh_{X, LowP} are equal to -1 times the values signalled for the corresponding parameters in the system information.

In all the above criteria the value of $Treselection_{RAT}$ is scaled when the UE is in the medium or high mobility state as defined in subclause 5.2.4.3.1. If more than one cell meets the above criteria, the UE shall reselect a cell as follows:

- If the highest-priority frequency is an E-UTRAN frequency, a cell ranked as the best cell among the cells on the highest priority frequency(ies) meeting the criteria according to section 5.2.4.6;
- If the highest-priority frequency is from another RAT, a cell ranked as the best cell among the cells on the highest priority frequency(ies) meeting the criteria of that RAT.

Cell reselection to another RAT, for which Squal based cell reselection parameters are broadcast in system information, shall be performed based on the Squal criteria if the UE supports Squal (RSRQ) based cell reselection to E-UTRAN from all the other RATs provided by system information which UE supports. Otherwise, cell reselection to another RAT shall be performed based on Srxlev criteria.

5.2.4.6 Intra-frequency and equal priority inter-frequency Cell Reselection criteria

The cell-ranking criterion R_s for serving cell and R_n for neighbouring cells is defined by:

$$R_s = Q_{meas,s} + Q_{Hyst} - Qoffset_{temp}$$

$$R_n = Q_{meas,n} - Qoffset - Qoffset_{temp}$$

where:

| Q _{meas} | RSRP measurement quantity used in cell reselections. |
|-------------------------|--|
| Qoffset | For intra-frequency: Equals to Qoffset _{s,n} , if Qoffset _{s,n} is valid, otherwise this equals to zero. |
| | For inter-frequency: Equals to Qoffset _{s,n} plus Qoffset _{frequency} , if Qoffset _{s,n} is valid, otherwise and for NB-IoT this equals to Qoffset _{frequency} . |
| Qoffset _{temp} | Offset temporarily applied to a cell as specified in [3] |

The UE shall perform ranking of all cells that fulfil the cell selection criterion S, which is defined in 5.2.3.2 (5.2.3.2a for NB-IoT), but may exclude all CSG cells that are known by the UE not to be CSG member cells.

The cells shall be ranked according to the R criteria specified above, deriving $Q_{meas,n}$ and $Q_{meas,s}$ and calculating the R values using averaged RSRP results.

If a cell is ranked as the best cell the UE shall perform cell reselection to that cell. If this cell is found to be not-suitable, the UE shall behave according to subclause 5.2.4.4.

In all cases, the UE shall reselect the new cell, only if the following conditions are met:

- the new cell is better ranked than the serving cell during a time interval Treselection_{RAT};
- more than 1 second has elapsed since the UE camped on the current serving cell.

5.2.4.6a Reselection for enhanced coverage

Ranking with cell selection criterion S for enhanced coverage is applied for intra-frequency and inter-frequency cell reselection when the current serving cell can only be accessed using enhanced coverage.

5.2.4.7 Cell reselection parameters in system information broadcasts

Cell reselection parameters are broadcast in system information and are read from the serving cell as follows:

cellReselectionPriority

This specifies the absolute priority for E-UTRAN frequency or UTRAN frequency or group of GERAN frequencies or band class of CDMA2000 HRPD or band class of CDMA2000 1xRTT.

cellReselectionSubPriority

This specifies the fractional priority value added to cellReselectionPriority for E-UTRAN frequency.

Qoffset_{s,n}

This specifies the offset between the two cells.

Qoffset_{frequency}

Frequency specific offset for equal priority E-UTRAN frequencies.

$Qoffset_{temp} \\$

This specifies the additional offset to be used for cell selection and re-selection. It is temporarily used in case the RRC Connection Establishment fails on the cell as specified in [3].

Q_{hyst}

This specifies the hysteresis value for ranking criteria.

Qqualmin

This specifies the minimum required quality level in the cell in dB.

Q_{qualmin_CE}

This specifies the coverage specific minimum required quality level in the cell in dB.

Qrxlevmin

This specifies the minimum required Rx level in the cell in dBm.

Qrxlevmin CE

This specifies the coverage specific minimum required Rx level in the cell in dBm.

RedistributionFactorFreq

This specifies the redistribution factor for a neighbour E-UTRAN frequency.

RedistributionFactorCell

This specifies the redistribution factor for a neighbour E-UTRAN cell.

RedistributionFactorServing

This specifies the redistribution factor for serving cell or serving frequency.

Treselection_{RAT}

This specifies the cell reselection timer value. For each target E-UTRA frequency and for each RAT (other than E-UTRA) a specific value for the cell reselection timer is defined, which is applicable when evaluating reselection within E-UTRAN or towards other RAT (i.e. $Treselection_{RAT}$ for E-UTRAN is $Treselection_{EUTRA}$, for UTRAN Treselection_{UTRA} for GERAN $Treselection_{GERA}$, for $Treselection_{CDMA_HRPD}$, and for $Treselection_{CDMA_IRTT}$). For $Treselection_{CDMA_IRTT}$ intra-frequency and inter-frequency specific values for the cell reselection timer are defined, which are applicable when evaluating reselection within $Treselection_{CDMA_IRTT}$ in $Treselection_{CDMA_IRTT}$ intra-frequency and inter-frequency specific values for the cell reselection timer are defined, which are applicable when evaluating reselection within $Treselection_{CDMA_IRTT}$ in $Treselection_{CDMA_I$

Note: Treselection_{RAT} is not sent on system information, but used in reselection rules by the UE for each RAT.

$Treselection_{EUTRA_CE}$

This specifies the cell reselection timer value $Treselection_{RAT}$ for E-UTRAN when a neighbour cell is evaluated for camping in enhanced coverage. The parameter can be set per E-UTRAN frequency.

Treselection_{EUTRA}

This specifies the cell reselection timer value $Treselection_{RAT}$ for E-UTRAN. The parameter can be set per E-UTRAN frequency [3].

$Treselection_{NB\text{-}IoT_Intra}$

This specifies the intra-frequency cell reselection timer value Treselection_{RAT} for NB-IoT. Treselection_{NB-IoT} Inter

This specifies the inter-frequency cell reselection timer value Treselection_{RAT} for NB-IoT.

Treselection_{UTRA}

This specifies the cell reselection timer value $Treselection_{RAT}$ for UTRAN.

Treselection_{GERA}

This specifies the cell reselection timer value $Treselection_{RAT}$ for GERAN.

$Treselection_{CDMA_HRPD}$

This specifies the cell reselection timer value Treselection_{RAT} for CDMA HRPD.

$Treselection_{CDMA_1xRTT}$

This specifies the cell reselection timer value Treselection_{RAT} for CDMA 1xRTT.

Thresh_{X, HighP}

This specifies the Srxlev threshold (in dB) used by the UE when reselecting towards a higher priority RAT/ frequency than the current serving frequency. Each frequency of E-UTRAN and UTRAN, each group of GERAN frequencies, each band class of CDMA2000 HRPD and CDMA2000 1xRTT might have a specific threshold.

Thresh_{X, HighO}

This specifies the Squal threshold (in dB) used by the UE when reselecting towards a higher priority RAT/ frequency than the current serving frequency. Each frequency of E-UTRAN and UTRAN FDD might have a specific threshold.

$Thresh_{X,\ LowP}$

This specifies the Srxlev threshold (in dB) used by the UE when reselecting towards a lower priority RAT/ frequency than the current serving frequency. Each frequency of E-UTRAN and UTRAN, each group of GERAN frequencies, each band class of CDMA2000 HRPD and CDMA2000 1xRTT might have a specific threshold.

$Thresh_{X,\;LowQ}$

This specifies the Squal threshold (in dB) used by the UE when reselecting towards a lower priority RAT/ frequency than the current serving frequency. Each frequency of E-UTRAN and UTRAN FDD might have a specific threshold.

$Thresh_{Serving,\;LowP}$

This specifies the Srxlev threshold (in dB) used by the UE on the serving cell when reselecting towards a lower priority RAT/ frequency.

Thresh_{Serving, LowQ}

This specifies the Squal threshold (in dB) used by the UE on the serving cell when reselecting towards a lower priority RAT/ frequency.

S_{IntraSearchP}

This specifies the Srxlev threshold (in dB) for intra-frequency measurements.

S_{IntraSearchO}

This specifies the Squal threshold (in dB) for intra-frequency measurements.

$S_{nonIntraSearchP} \\$

This specifies the Srxlev threshold (in dB) for E-UTRAN inter-frequency and inter-RAT measurements.

S_{nonIntraSearchQ}

This specifies the Squal threshold (in dB) for E-UTRAN inter-frequency and inter-RAT measurements.

5.2.4.7.1 Speed dependant reselection parameters

T_{CRmax}

This specifies the duration for evaluating allowed amount of cell reselection(s).

$N_{CR\ M}$

This specifies the maximum number of cell reselections to enter Medium-mobility state.

N_{CR_H}

This specifies the maximum number of cell reselections to enter High-mobility state.

T_{CRmaxHyst}

This specifies the additional time period before the UE can enter Normal-mobility state.

Speed dependent ScalingFactor for Qhyst

This specifies scaling factor for Qhyst in sf-High for High-mobility state and sf-Medium for Medium-mobility state

Speed dependent ScalingFactor for Treselection_{EUTRA}

This specifies scaling factor for Treselection_{EUTRA} in *sf-High* for High-mobility state and *sf-Medium* for Medium-mobility state

Speed dependent ScalingFactor for Treselection_{UTRA}

This specifies scaling factor for Treselection_{UTRA} in *sf-High* for High-mobility state and *sf-Medium* for Medium-mobility state

Speed dependent ScalingFactor for Treselection_{GERA}

This specifies scaling factor for Treselection_{GERA} in H sf-High for High-mobility state and sf-Medium for Medium-mobility state

Speed dependent ScalingFactor for Treselection_{CDMA HRPD}

This specifies scaling factor for Treselection_{CDMA_HRPD} in *sf-High* for High mobility state and *sf-Medium* for Medium-mobility state

Speed dependent ScalingFactor for Treselection_{CDMA_1xRTT}

This specifies scaling factor for Treselection_{CDMA_lxRTT} in *sf-High* for High mobility state and *sf-Medium* for Medium-mobility state

5.2.4.8 Cell reselection with CSG cells

5.2.4.8.1 Cell reselection from a non-CSG cell to a CSG cell

In addition to normal cell reselection, the UE shall use an autonomous search function to detect at least previously visited CSG member cells on non-serving frequencies, including inter-RAT frequencies, according to the performance requirements specified in [10], when at least one CSG ID with associated PLMN identity is included in the UE"s CSG whitelist. The UE may also use autonomous search on the serving frequency. The UE shall disable the autonomous search function for CSG cells if the UE"s CSG whitelist is empty.

NOTE: The UE autonomous search function, per UE implementation, determines when and/or where to search for CSG member cells.

If the UE detects one or more suitable CSG cells on different frequencies, then the UE shall reselect to one of the detected cells irrespective of the frequency priority of the cell the UE is currently camped on, if the concerned CSG cell is the highest ranked cell on that frequency.

If the UE detects a suitable CSG cell on the same frequency, it shall reselect to this cell as per normal reselection rules (5.2.4.6.).

If the UE detects one or more suitable CSG cells on another RAT, the UE shall reselect to one of them according to [19].

5.2.4.8.2 Cell reselection from a CSG cell

While camped on a suitable CSG cell, the UE shall apply the normal cell reselection rules as defined in subclause 5.2.4.

To search for suitable CSG cells on non-serving frequencies, the UE may use an autonomous search function. If the UE detects a CSG cell on a non-serving frequency, the UE may reselect to the detected CSG cell if it is the highest ranked cell on its frequency.

If the UE detects one or more suitable CSG cells on another RAT, the UE may reselect to one of them if allowed according to [19].

5.2.4.9 Cell reselection with Hybrid cells

In addition to normal cell reselection rules, the UE shall use an autonomous search function to detect at least previously visited hybrid cells whose CSG ID and associated PLMN identity is in the UE's CSG whitelist according to the performance requirements specified in [10]. The UE shall treat detected hybrid cells as CSG cells if the CSG ID and associated PLMN identity of the hybrid cell is in the UE's CSG whitelist and as normal cells otherwise.

5.2.4.10 E-UTRAN Inter-frequency Redistribution procedure

If a UE is redistribution capable and *redistributionServingInfo* is included in *SystemInformationBlockType3* and *redistributionInterFreqInfo* is included in *SystemInformationBlockType5* and the UE is not configured with dedicated priorities and

- if T360 is not running and if redistrOnPagingOnly is not present in SystemInformationBlockType3; or
- if T360 expires and if redistrOnPagingOnly is not present in SystemInformationBlockType3; or
- if *Paging* message is received and the *redistributionIndication* is included:
 - Perform inter-frequency measurement as specified in 5.2.4.2;
 - Once measurement results are available perform redistribution target selection as specified in 5.2.4.10.1;
 - Start T360.

The UE shall stop T360 and cease to consider a frequency or cell to be redistribution target when:

- the UE enters RRC_CONNECTED state; or
- T360 expires; or
- if Paging message is received and the redistributionIndication is included while T360 is running; or
- the UE reselects a cell not belonging to redistribution target.

5.2.4.10.1 Redistribution target selection

The UE shall compile a sorted list of one or more candidate redistribution targets, and for each candidate entry [j] a valid *redistrFactor*[j], in which entries are added in increasing index order starting with index 0 as follows:

- for the serving frequency (*redistributionFactorServing* is included in *SystemInformationBlockType3* whenever redistribution is configured):
 - the serving cell if *redistributionFactorCell* is included;
 - otherwise the serving frequency;
 - In both cases, *redistrFactor*[0] is set to *redistributionFactorServing*;
- for each entry in InterFreqCarrierFreqList and subsequent for each entry in InterFreqCarrierFreqListExt:
 - the cell ranked as the best cell on this frequency according to section 5.2.4.6 if *redistributionNeighCellList* is configured and includes this cell;
 - otherwise, the concerned frequency if *redistributionFactorFreq* is configured and if at least one cell on the frequency fullfills the cell selection criterion S defined in 5.2.3.2;
 - If the cell is included, *redistrFactor*[j] is set to the corresponding *redistributionFactorCell*; If the frequency is included, *redistrFactor*[j] is set to the corresponding *redistributionFactorFreq*;

The UE shall choose a redistribution target as follows:

- If $uelD \le 200 \cdot redistrRange[0]$, the UE shall choose the frequency or the cell corresponding to redistrFactor[0] as its redistribution target or;

- If $200 \cdot \sum_{j=0}^{j=i-1} redistrRange[j] < ueID \le 200 \cdot \sum_{j=0}^{j=i} redistrRange[j]$, then the UE shall choose the frequency or cell corresponding to redistrFactor[i] as its redistribution target;
- $ueID = (IMSI \ mod \ 100) \cdot 2 + 1;$

If there are no redistribution candidates apart from the serving frequency or cell, the redistrRange[0] = 1.

Otherwise, the redistrRange[i] of E-UTRAN frequency or cell is defined by:

$$redistrRange[i] = \frac{redistrFactor[i]}{\sum_{j=0}^{j=(maxCandidates-1)} redistrFactor[j]}$$

Where: maxCandidates is the total number of frequencies/cells with valid redistrFactor[i].

5.2.4.11 Cell reselection when storing UE AS context

For UEs storing UE AS context and *resumeIdentity* as specified in TS 36.331 [3], upon cell reselection to another RAT, the UE shall discard the stored UE AS context and *resumeIdentity*.

5.2.5 Void

5.2.6 Camped Normally state

When camped normally, the UE shall perform the following tasks:

- select and monitor the indicated Paging Channels of the cell as specified in clause 7 according to information sent in system information;
- monitor relevant System Information as specified in [3];
- perform necessary measurements for the cell reselection evaluation procedure;
- execute the cell reselection evaluation process on the following occasions/triggers:
 - 1) UE internal triggers, so as to meet performance as specified in [10];
 - When information on the BCCH or BR-BCCH used for the cell reselection evaluation procedure has been modified.

5.2.7 Cell Selection when leaving RRC_CONNECTED state

For NB-IoT cell Selection when leaving RRC_CONNECTED state is defined in sub-clause 5.2.7a.

On transition from RRC_CONNECTED to RRC_IDLE, UE shall attempt to camp on a suitable cell according to redirectedCarrierInfo, if included in the RRCConnectionRelease message. If the UE cannot find a suitable cell, the UE is allowed to camp on any suitable cell of the indicated RAT. If the RRCConnectionRelease message does not contain the redirectedCarrierInfo UE shall attempt to select a suitable cell on an EUTRA carrier. If no suitable cell is found according to the above, the UE shall perform a cell selection starting with Stored Information Cell Selection procedure in order to find a suitable cell to camp on.

When returning to RRC_IDLE after UE moved to RRC_CONNECTED state from *camped on any cell* state, UE shall attempt to camp on an acceptable cell according to *redirectedCarrierInfo*, if included in the *RRCConnectionRelease* message. If the UE cannot find an acceptable cell, the UE is allowed to camp on any acceptable cell of the indicated RAT. If the *RRCConnectionRelease* message does not contain *redirectedCarrierInfo* UE shall attempt to select an

acceptable cell on an EUTRA carrier. If no acceptable cell is found according to the above, the UE shall continue to search for an acceptable cell of any PLMN in state *any cell selection*.

5.2.7a Cell Selection when leaving RRC_CONNECTED state for NB-IoT

On transition from RRC_CONNECTED to RRC_IDLE, UE shall attempt to camp on a suitable cell according to *redirectedCarrierInfo*, if included in the *RRCConnectionRelease-NB* message. If the UE cannot find a suitable cell, the UE is allowed to camp on a suitable cell of any NB-IoT carrier. If the *RRCConnectionRelease-NB* message does not contain the *redirectedCarrierInfo* UE shall attempt to select a suitable cell on a NB-IoT carrier.

5.2.8 Any Cell Selection state

For NB-IoT Any Cell Selection state is defined in sub-clause 5.2.8a.

In this state, the UE shall attempt to find an acceptable cell of any PLMN to camp on, trying all RATs that are supported by the UE and searching first for a high quality cell, as defined in subclause 5.1.2.2.

The UE, which is not camped on any cell, shall stay in this state until an acceptable cell is found.

5.2.8a Any Cell Selection state for NB-IoT

In this state, the UE shall attempt to find a suitable cell of any PLMN to camp on and searching first for a high quality cell, as defined in subclause 5.1.2.2.

The UE, which is not camped on any cell, shall stay in this state until a suitable cell is found.

5.2.9 Camped on Any Cell state

In this state, the UE shall perform the following tasks:

- select and monitor the indicated paging channels of the cell as specified in clause 7;
- monitor relevant System Information as specified in [3];
- perform necessary measurements for the cell reselection evaluation procedure;
- execute the cell reselection evaluation process on the following occasions/triggers:
 - 1) UE internal triggers, so as to meet performance as specified in [10];
 - 2) When information on the BCCH or BR-BCCH used for the cell reselection evaluation procedure has been modified;
- regularly attempt to find a suitable cell trying all frequencies of all RATs that are supported by the UE. If a suitable cell is found, UE shall move to *camped normally* state;
- if the UE supports voice services and the current cell does not support emergency call as indicated in System
 information specified in [3], the UE should perform cell selection/ reselection to an acceptable cell of any
 supported RAT regardless of priorities provided in system information from current cell, if no suitable cell is
 found.

NOTE1: The UE is allowed to not perform reselection to an inter-frequency E-UTRAN cell in order to prevent camping on a cell on which it cannot initiate an IMS emergency call.

5.3 Cell Reservations and Access Restrictions

There are two mechanisms which allow an operator to impose cell reservations or access restrictions. The first mechanism uses indication of cell status and special reservations for control of cell selection and reselection procedures. The second mechanism, referred to as Access Control, shall allow preventing selected classes of users or ACDC categories from sending initial access messages for load control reasons. For Access Control based on Access Classes, at subscription, one or more Access Classes are allocated to the subscriber and stored in the USIM [4]. For Access

Control based on ACDC categories, at subscription at least four ACDC categories are allocated to the subscriber and stored in the ACDC MO [31] or USIM [32].

5.3.1 Cell status and cell reservations

Cell status and cell reservations are indicated in the *SystemInformationBlockType1* message (or *SystemInformationBlockType1-NB* message) [3] by means of two fields:

- *cellBarred* (IE type: "barred" or "not barred")
 In case of multiple PLMNs indicated in SIB1, this field is common for all PLMNs
- *cellReservedForOperatorUse* (IE type: "reserved" or "not reserved")
 In case of multiple PLMNs indicated in SIB1, this field is specified per PLMN.

When cell status is indicated as "not barred" and "not reserved" for operator use,

- All UEs shall treat this cell as candidate during the cell selection and cell reselection procedures.

When cell status is indicated as "not barred" and "reserved" for operator use for any PLMN,

- UEs assigned to Access Class 11 or 15 operating in their HPLMN/EHPLMN shall treat this cell as candidate during the cell selection and reselection procedures if the field *cellReservedForOperatorUse* for that PLMN set to 'reserved'.
- UEs assigned to an Access Class in the range of 0 to 9, 12 to 14 shall behave as if the cell status is "barred" in case the cell is "reserved for operator use" for the registered PLMN or the selected PLMN.

NOTE 1: ACs 11, 15 are only valid for use in the HPLMN/ EHPLMN; ACs 12, 13, 14 are only valid for use in the home country [4].

When cell status "barred" is indicated or to be treated as if the cell status is "barred",

- The UE is not permitted to select/reselect this cell, not even for emergency calls.
- The UE shall select another cell according to the following rule:
- If the cell is to be treated as if the cell status is 'barred' due to being unable to acquire the MasterInformationBlock (or MasterInformationBlock-NB), the SystemInformationBlockType1 (or SystemInformationBlockType1-NB), or the SystemInformationBlockType2 (or SystemInformationBlockType2-NB):
 - the UE may exclude the barred cell as a candidate for cell selection/reselection for up to 300 seconds.
 - the UE may select another cell on the same frequency if the selection criteria are fulfilled.
- else
 - If the cell is a CSG cell:
 - the UE may select another cell on the same frequency if the selection/reselection criteria are fulfilled.
 - else
 - If the field <code>intraFreqReselection</code> in field <code>cellAccessRelatedInfo</code> in <code>SystemInformationBlockType1</code> (or <code>SystemInformationBlockType1-NB</code>) message is set to "allowed", the UE may select another cell on the same frequency if re-selection criteria are fulfilled.
 - The UE shall exclude the barred cell as a candidate for cell selection/reselection for 300 seconds.
 - If the field <code>intraFreqReselection</code> in field <code>cellAccessRelatedInfo</code> in <code>SystemInformationBlockType1</code> (or <code>SystemInformationBlockType1-NB</code>) message is set to "not allowed" the UE shall not re-select a cell on the same frequency as the barred cell;
 - The UE shall exclude the barred cell and the cells on the same frequency as a candidate for cell selection/reselection for 300 seconds.

The cell selection of another cell may also include a change of RAT.

5.3.2 Access control

Information on cell access restrictions associated with the Access Classes or ACDC categories is broadcast as system information, [3].

The UE shall ignore Access Class or ACDC category related cell access restrictions when selecting a cell to camp on, i.e. it shall not reject a cell for camping on because access on that cell is not allowed for any of the Access Classes or ACDC categories of the UE. A change of the indicated access restriction shall not trigger cell reselection by the UE.

Access Class or ACDC category related cell access restrictions shall be checked by the UE when starting RRC connection establishment procedure as specified in [3].

5.3.3 Emergency call

A restriction on emergency calls, if needed, is indicated by the field *ac-BarringForEmergency* [3]. If access class 10 is indicated as barred in a cell, UEs with access class 0 to 9 or without an IMSI are not allowed to initiate emergency calls in this cell. For UEs with access classes 11 to 15, emergency calls are not allowed if both access class 10 and the relevant access class (11 to 15) are barred. Otherwise, emergency calls are allowed for those UEs.

Full details of operation under "Access class barred list" are described in [4].

5.4 Tracking Area registration

In the UE, the AS shall report tracking area information to the NAS.

If the UE reads more than one PLMN identity in the current cell, the UE shall report the found PLMN identities that make the cell suitable in the tracking area information to NAS.

The NAS part of the location registration process is specified in [5].

Actions for the UE AS upon reception of Location Registration reject are specified in [4] and [16].

5.5 Support for manual CSG selection

5.5.1 E-UTRA case

In the UE on request of NAS, the AS shall scan all RF channels in the E-UTRA bands according to its capabilities to find available CSGs. On each carrier, the UE shall at least search for the strongest cell, read its system information and report available CSG ID(s) together with their 'HNB name' (if broadcast) and PLMN(s) to the NAS. The search for available CSGs may be stopped on request of the NAS.

If NAS has selected a CSG and provided this selection to AS, the UE shall search for an acceptable or suitable cell belonging to the selected CSG to camp on.

5.5.2 UTRA case

Support for manual CSG selection in UTRA is described in [8].

5.6 RAN-assisted WLAN interworking

The purpose of this procedure is to facilitate RAN-assisted WLAN interworking.

5.6.1 RAN assistance parameter handling in RRC_IDLE

RAN assistance parameters may be provided to the UE in *SystemInformationBlockType17* or in the *RRCConnectionReconfiguration* message. RAN assistance parameters are used only if the UE is camped normally.

5.6.2 Access network selection and traffic steering rules

The rules in this sub-clause are only applicable for WLANs for which identifiers has been signaled to the UE by E-UTRAN and the UE is capable of RAN-assisted WLAN interworking based on access network selection and traffic steering rules. Coexistence with ANDSF based WLAN selection and traffic steering methods on the UE is based on mechanism described in TS 23.402 [25]. The rules refer to the following quantities:

| ChannelUtilizationWLAN | WLAN channel utilization as defined in subclause 8.4.2.30 in [26]. |
|------------------------|--|
| BackhaulRateDIWLAN | WLAN DLBandwidth as defined in subclause 9.1.2 in [27]. |
| BackhaulRateUlWLAN | WLAN ULBandwidth as defined in subclause 9.1.2 in [27]. |
| WLANRSSI | WLAN RSSI as defined in [7]. |
| RSRPmeas | Qrxlevmeas in RRC_IDLE, and PCell RSRP in RRC_CONNECTED as defined in TS 36.331 [3]. |
| RSRQmeas | Qqualmeas in RRC_IDLE, and PCell RSRQ in RRC_CONNECTED as defined in TS 36.331 [3]. |

The upper layers in the UE shall be notified (see TS 24.302 [28]) when and for which WLAN(s), that matches all the provided identifiers (in subclause 5.6.3) for a specific entry in the list, the following conditions 1 and 2 for steering traffic from E-UTRAN to WLAN are satisfied for a time interval Tsteering_{WLAN}:

1. In the E-UTRAN serving cell:

RSRPmeas < Thresh_{ServingOffloadWLAN, LowP}; or

 $RSRQmeas < Thresh_{ServingOffloadWLAN,\ LowQ;}$

2. In the target WLAN:

 $Channel Utilization WLAN < Thresh_{ChUtilWLAN,\;Low}; \; and \;$

BackhaulRateDlWLAN > Thresh_{BackhRateDLWLAN, High}; and

BackhaulRateUlWLAN > Thresh_{BackhRateULWLAN, High}; and

 $WLANRSSI > Thresh_{WLANRSSI, \ High};$

The UE shall not consider the metrics for which a threshold has not been provided. The UE shall evaluate the E-UTRAN conditions on PCell only. If not all metrics related to the provided thresholds can be acquired for a WLAN BSS, the UE shall exclude that WLAN BSS from the evaluation of the above rule.

The upper layers in the UE shall be notified (see TS 24.302 [28]) when the following conditions 3 or 4 for steering traffic from WLAN to E-UTRAN are satisfied for a time interval Tsteering_{WLAN}:

3. In the source WLAN:

 $Channel Utilization WLAN > Thresh_{ChUtilWLAN, \ High}; \ or \\$

 $BackhaulRateDlWLAN < Thresh_{BackhRateDLWLAN,\;Low};\; or \;$

 $BackhaulRateUlWLAN < Thresh_{BackhRateULWLAN, Low}$; or

WLANRSSI < Thresh_{WLANRSSI, Low};

4. In the target E-UTRAN cell:

 $RSRPmeas > Thresh_{ServingOffloadWLAN, HighP;}$ and

 $RSRQmeas > Thresh_{ServingOffloadWLAN, \, HighQ;}$

The UE shall not consider the metrics for which a threshold has not been provided. The UE shall evaluate the E-UTRAN conditions on PCell only.

5.6.3 RAN assistance parameters definition

The following RAN assistance parameters for RAN-assisted WLAN interworking may be provided:

Thresh_{ServingOffloadWLAN, LowP}

This specifies the RSRP threshold (in dBm) used by the UE for traffic steering to from E-UTRAN to WLAN.

$Thresh_{ServingOffloadWLAN,\ HighP}$

This specifies the RSRP threshold (in dBm) used by the UE for traffic steering from WLAN to E-UTRAN.

Thresh_{ServingOffloadWLAN}, LowQ

This specifies the RSRQ threshold (in dB) used by the UE for traffic steering from E-UTRAN to WLAN.

Thresh_{ServingOffloadWLAN}, HighQ

This specifies the RSRQ threshold (in dB) used by the UE for traffic steering from WLAN to E-UTRAN.

Thresh_{ChUtilWLAN}, Low

This specifies the WLAN channel utilization (BSS load) threshold used by the UE for traffic steering from E-UTRAN to WLAN.

$Thresh_{ChUtilWLAN,\,High}$

This specifies the WLAN channel utilization (BSS load) threshold used by the UE for traffic steering from WLAN to E-UTRAN.

$Thresh_{BackhRateDLWLAN,\ Low}$

This specifies the backhaul available downlink bandwidth threshold used by the UE for traffic steering from WLAN to E-UTRAN.

Thresh_{BackhRateDLWLAN, High}

This specifies the backhaul available downlink bandwidth threshold used by the UE for traffic steering from E-UTRAN to WLAN.

Thresh_{BackhRateULWLAN}, Low

This specifies the backhaul available uplink bandwidth threshold used by the UE for traffic steering from WLAN to E-UTRAN.

$Thresh_{BackhRateULWLAN, High}$

This specifies the backhaul available uplink bandwidth threshold used by the UE for traffic steering from E-UTRAN to WLAN.

Thresh_{WLANRSSI, Low}

This specifies the WLAN RSSI threshold used by the UE for traffic steering from WLAN to E-UTRAN.

Thresh_{WLANRSSI, High}

This specifies the Beacon RSSI threshold used by the UE for traffic steering from E-UTRAN to WLAN.

Tsteering_{WLAN}

This specifies the timer value Tsteering_{WLAN} during which the rules should be fulfilled before starting traffic steering between E-UTRAN and WLAN.

WLAN identifiers

Only the SSIDs, BSSIDs and HESSIDs which are provided in this parameter shall be considered for traffic steering between E-UTRAN and WLAN based on the rules in this subclause.

6 Reception of broadcast information

6.1 Reception of system information

The NAS is informed if the cell selection and reselection results in changes in the received NAS system information.

The UE shall monitor the Paging Occasions (POs) as described in chapter 7.1 to receive System Information change notifications in RRC_IDLE. Changes in the system information are indicated by the network using a *Paging* message or Direct Indication information on MPDCCH and NPDCCH respectively. When the *Paging* message or Direct Indication information indicates system information changes then the UE shall re-acquire the concerned system information, as specified in [3].

6.2 Reception of MBMS

A UE interested to receive MBMS services provided using MBSFN transmission shall apply the MCCH information acquision procedure as specified in [3] to receive the MCCH information upon entering the corresponding MBSFN area and upon receiving a notification that the MCCH information has changed. A UE interested to receive MBMS services provided using MBSFN transmission identifies if a service that it is interested to receive is started or ongoing by receiving the MCCH information, and then receives a MTCH corresponding to the identified service.

A UE interested to receive MBMS services provided using SC-PTM transmission shall apply the SC-MCCH information acquisition procedure as specified in [3] to receive the SC-MCCH information upon entering a new cell and upon receiving a notification that the SC-MCCH information has changed. A UE interested to receive MBMS services provided using SC-PTM transmission identifies if a service that it is interested to receive is started or ongoing by receiving the SC-MCCH information, and then receives a SC-MTCH configured using the SC-MRB establishment procedure in [3] and using the DL-SCH reception and SC-PTM DRX procedure as specified in [30].

7 Paging

7.1 Discontinuous Reception for paging

The UE may use Discontinuous Reception (DRX) in idle mode in order to reduce power consumption. One Paging Occasion (PO) is a subframe where there may be P-RNTI transmitted on PDCCH or MPDCCH or, for NB-IoT on NPDCCH addressing the paging message. In P-RNTI transmitted on MPDCCH case, PO refers to the starting subframe of MPDCCH repetitions. In case of P-RNTI transmitted on NPDCCH, PO refers to the starting subframe of NPDCCH repetitions unless subframe determined by PO is not a valid NB-IoT downlink subframe then the first valid NB-IoT downlink subframe after PO is the starting subframe of the NPDCCH repetitions.

One Paging Frame (PF) is one Radio Frame, which may contain one or multiple Paging Occasion(s). When DRX is used the UE needs only to monitor one PO per DRX cycle.

One Paging Narrowband (PNB) is one narrowband, on which the UE performs the paging message reception.

PF, PO, and PNB are determined by following formulae using the DRX parameters provided in System Information:

PF is given by following equation:

SFN mod $T = (T \text{ div } N)*(UE_ID \text{ mod } N)$

Index i_s pointing to PO from subframe pattern defined in 7.2 will be derived from following calculation:

 $i_s = floor(UE_ID/N) \mod Ns$

If P-RNTI is monitored on MPDCCH, the PNB is determined by the following equation:

 $PNB = floor(UE_ID/(N*Ns)) \mod Nn$

System Information DRX parameters stored in the UE shall be updated locally in the UE whenever the DRX parameter values are changed in SI. If the UE has no IMSI, for instance when making an emergency call without USIM, the UE shall use as default identity UE_ID = 0 in the PF, i_s, and PNB formulas above.

The following Parameters are used for the calculation of the PF, i_s, and PNB:

- T: DRX cycle of the UE. Except for NB-IoT, if a UE specific extended DRX value of 512 radio frames is configured by upper layers according to 7.3, T =512. Otherwise, T is determined by the shortest of the UE specific DRX value, if allocated by upper layers, and a default DRX value broadcast in system information. If UE specific DRX is not configured by upper layers, the default value is applied. UE specific DRX is not applicable for NB-IoT.
- nB: 4T, 2T, T, T/2, T/4, T/8, T/16, T/32, T/64, T/128, and T/256, and for NB-IoT also T/512, and T/1024.
- N: min(T,nB)
- Ns: max(1,nB/T)
- Nn: number of paging narrowbands provided in system information
- UE_ID:

IMSI mod 1024, if P-RNTI is monitored on PDCCH.

IMSI mod 4096, if P-RNTI is monitored on NPDCCH.

IMSI mod 16384, if P-RNTI is monitored on MPDCCH.

IMSI is given as sequence of digits of type Integer (0..9), IMSI shall in the formulae above be interpreted as a decimal integer number, where the first digit given in the sequence represents the highest order digit.

For example:

$$IMSI = 12$$
 (digit1=1, digit2=2)

In the calculations, this shall be interpreted as the decimal integer "12", not "1x16+2=18".

7.2 Subframe Patterns

FDD:

- If P-RNTI is transmitted on PDCCH or NPDCCH, or if P-RNTI is transmitted on MPDCCH with system bandwidth > 3MHz:

| Ns | PO when i_s=0 | PO when i_s=1 | PO when i_s=2 | PO when i_s=3 |
|----|---------------|---------------|---------------|---------------|
| 1 | 9 | N/A | N/A | N/A |
| 2 | 4 | 9 | N/A | N/A |
| 4 | 0 | 4 | 5 | 9 |

- If P-RNTI is transmitted on MPDCCH with system bandwidth of 1.4MHz and 3MHz:

| Ns | PO when i_s=0 | PO when i_s=1 | PO when i_s=2 | PO when i_s=3 |
|----|---------------|---------------|---------------|---------------|
| 1 | 5 | N/A | N/A | N/A |
| 2 | 5 | 5 | N/A | N/A |
| 4 | 5 | 5 | 5 | 5 |

TDD (all UL/DL configurations):

- If P-RNTI is transmitted on PDCCH, or if P-RNTI is transmitted on MPDCCH with system bandwidth > 3MHz:

| Ns | PO when i_s=0 | PO when i_s=1 | PO when i_s=2 | PO when i_s=3 |
|----|---------------|---------------|---------------|---------------|
| 1 | 0 | N/A | N/A | N/A |
| 2 | 0 | 5 | N/A | N/A |
| 4 | 0 | 1 | 5 | 6 |

- If P-RNTI is transmitted on MPDCCH with system bandwidth of 1.4MHz and 3MHz:

| Ns | PO when i_s=0 | PO when i_s=1 | PO when i_s=2 | PO when i_s=3 |
|----|---------------|---------------|---------------|---------------|
| 1 | 1 | N/A | N/A | N/A |
| 2 | 1 | 6 | N/A | N/A |
| 4 | 1 | 1 | 6 | 6 |

7.3 Paging in extended DRX

The UE may be configured by upper layers with an extended DRX (eDRX) cycle T_{eDRX} . The UE may operate in extended DRX only if the cell indicates support for eDRX in System Information.

If the UE is configured with a T_{eDRX} cycle of 512 radio frames, it monitors POs as defined in 7.1 with parameter T=512. Otherwise, a UE configured with eDRX monitors POs as defined in 7.1 (i.e, based on the upper layer configured DRX value and a default DRX value determined in 7.1), during a periodic Paging Time Window (PTW) configured for the UE or until a paging message including the UE"s NAS identity is received for the UE during the PTW, whichever is earlier. The PTW is UE-specific and is determined by a Paging Hyperframe (PH), a starting position within the PH (PTW_start) and an ending position (PTW_end). PH, PTW_start and PTW_end are given by the following formulae:

The PH is the H-SFN satisfying the following equation:

H-SFN mod $T_{eDRX,H}$ = (UE_ID_H mod $T_{eDRX,H}$), where

- UE ID H:
 - 10 most significant bits of the Hashed ID, if P-RNTI is monitored on PDCCH or MPDCCH
 - 12 most significant bits of the Hashed ID, if P-RNTI is monitored on NPDCCH
- T_{eDRX,H} : eDRX cycle of the UE in Hyper-frames, (T_{eDRX,H} =1, 2, ..., 256 Hyper-frames) (for NB-IoT, T_{eDRX,H} =2, ..., 1024 Hyper-frames) and configured by upper layers.

PTW_start denotes the first radio frame of the PH that is part of the PTW and has SFN satisfying the following equation:

SFN = $256* i_{eDRX}$, where

- $i_{eDRX} = floor(UE_ID_H/T_{eDRX,H}) \mod 4$

PTW_end is the last radio frame of the PTW and has SFN satisfying the following equation:

 $SFN = (PTW_start + L*100 - 1) \mod 1024$, where

- L = Paging Time Window length (in seconds) configured by upper layers

Hashed ID is defined as follows:

Hashed_ID is the Cyclic Redundancy Check value of b31, b30..., b0 of S-TMSI, computed according to CRC-32 algorithm in [34], and

S-TMSI = <b39, b38, ..., b0> as defined in [35]

8 Logged measurements

The UE may be configured to perform logging of measurement results in RRC_IDLE mode with the *LoggedMeasurementsConfiguration* message as specified in TS 36.331 [3]. This configuration is valid while the logging duration timer is running.

If the configuration of logged measurements is valid, the UE shall perform logging of measurement results if all of the following conditions are met:

- The UE is in *camped normally* state in RRC_IDLE mode;
- The RPLMN of the UE is the same as the RPLMN at the point of time of *LoggedMeasurementConfiguration* message reception, or is present in the *plmn-IdentityList* (see TS 36.331 [3]) if configured;
- The UE is camped on a cell belonging to the areaConfiguration (see TS 36.331 [3]), if configured;
- The UE is camped on the RAT where the logged measurement configuration was received;
- The UE receives MBMS service from MBSFN area(s) belonging to *targetMBSFN-AreaList*, if included in the logged measurement configuration;
- The IDC capable UE does not detect the presence of in-device coexistence interference.

If the configuration of logged MBSFN measurements is valid, the UE shall perform logging of measurement results in RRC_CONNECTED in addition to RRC_IDLE, as described in TS 36.331 [3].

Otherwise, the logging of measurement results shall be suspended.

NOTE: Even if logging of measurement results is suspended, the logging duration timer and time stamp will continue, and the logged measurement configuration and corresponding log are kept.

9 Accessibility measurements

The UE logs failure information when the RRC connection establishment procedure fails as specified in TS 36.331 [3].

10 Mobility History Information

The UE stores the history of serving cells as specified in TS 36.331[3].

11 Sidelink operation

11.1 Sidelink communication

The UE may transmit or receive sidelink communication if it fulfils the condition(s) defined in TS 36.331 [3, 5.10.1a]. When UE is in-coverage for sidelink operation as defined in section 11.4, the UE may perform the sidelink communication according to *SystemInformationBlockType18*, and when out-of-coverage for sidelink, the UE may perform the sidelink communication according to *SL-Preconfiguration*, as specified in [3].

11.2 Sidelink discovery

The UE may transmit sidelink discovery if it fulfils the condition(s) defined in TS 36.331 [3, 5.10.1b and 5.10.1c]. When UE is in-coverage for sidelink as defined in section 11.4, the UE may perform the sidelink discovery according to

SystemInformationBlockType19, and when out-of-coverage for sidelink as defined in section 11.4, the UE may perform the sidelink discovery according to *SL-Preconfiguration*, as specified in [3].

NOTE: Sidelink discovery reception in idle mode is up to UE implementation.

11.3 Sidelink synchronisation

The UE may perform sidelink synchronisation according to *SystemInformationBlockType18* for sidelink communication or *SystemInformationBlockType19* for sidelink discovery, as specified in [3].

11.4 Cell selection and reselection for sidelink

The requirements defined in this section for sidelink operation apply for UEs in RRC_IDLE and in RRC_CONNECTED.

When UE is interested to perform sidelink communication or sidelink discovery announcement on non-serving frequency, it shall perform measurements on that frequency for cell selection and intra-frequency reselection purpose in accordance with [10].

If the UE detects at least one cell on the frequency which UE is configured to perform sidelink operation on fulfilling the S criterion in accordance with section 11.4.1, it shall consider itself to be in-coverage for sidelink operation on that frequency. If the UE cannot detect any cell on that frequency meeting the S criterion, it shall consider itself to be out-of-coverage for sidelink operation on that frequency.

If the UE has selected a cell on a non-serving frequency for sidelink communication or sidelink discovery announcement, it shall perform additional intra-frequency reselection process to select a better cell for sidelink operation on that frequency in accordance with section 11.4.1.

NOTE1: The UE may consider the carrier pre-configured for sidelink communication to have the highest cell reselection priority in accordance with section 5.2.4.1.

NOTE2: If the frequency the UE is configured to perform sidelink communication on is a serving frequency, the UE uses the serving cell on that frequency for the sidelink operation.

11.4.1 Parameters used for cell selection and reselection triggered for sidelink

When evaluating S criterion or R criterion (ranking), as defined in section 5.2.3.2 and section 5.2.4.6 respectively, for cell selection/reselection triggered for sidelink communication or sidelink discovery announcement on a non-serving frequency, UE shall perform the evaluation as follows:

- if the UE intends to perform sidelink discovery announcement and it is configured with *discCellSelectionInfo* applicable for that frequency as specified in [3], the UE shall use cell selection/reselection parameters included in the *discCellSelectionInfo* for the evaluation, and for a parameter used in the evaluation but not included in the *discCellSelectionInfo* applicable for that frequency, UE shall apply zero value.
- else, the UE shall use cell selection/reselection parameters broadcast by the concerned cell (i.e. selected cell for the sidelink operation) for the evaluation.

Annex A (informative): Void

Annex B (informative): Change history

| | _ | _ | _ | _ | Change history | _ | _ |
|---------|--------|-------------|------|----------------|--|-------|-------|
| Date | TSG# | TSG Doc. | CR | Rev | Subject/Comment | Old | New |
| 2007-06 | | | | | Agreed text proposals from TSG RAN2#58bis meeting | 0.0.0 | 0.0.1 |
| 2007-09 | RP-37 | RP-070687 | | | Presented for information at TSG RAN-37 | 0.1.0 | 1.0.0 |
| 2007-11 | RP-38 | RP-070915 | | | Presented for approval at TSG RAN-38 | 1.2.0 | 2.0.0 |
| | RP-38 | - | | | Approved at TSG RAN-38 and placed under change control | 2.0.0 | 8.0.0 |
| 2008-03 | RP-39 | RP-080193 | 0001 | 1 | CR to 36.304 on Miscellaneous corrections | 8.0.0 | 8.1.0 |
| 2008-05 | RP-40 | RP-080408 | 0002 | - | Add RAT specific Treselection parameters for CDMA HRPD and 1xRTT | 8.1.0 | 8.2.0 |
| | RP-40 | RP-080408 | 0003 | 1 | Paging Subframe Patterns for FDD and TDD and paging parameters clarification | 8.1.0 | 8.2.0 |
| | RP-40 | RP-080408 | 0004 | 1 | Editorial corrections to 36.304 | 8.1.0 | 8.2.0 |
| | RP-40 | RP-080408 | 0005 | 1: | PLMN selection ping-pong control | 8.1.0 | 8.2.0 |
| 2008-09 | RP-41 | RP-080689 | 0006 | 1 | CR on Considerations on various open items in 36.304 | 8.2.0 | 8.3.0 |
| 2000 00 | RP-41 | RP-080689 | 0007 | 1 | CSG related correction to 36.304 | 8.2.0 | 8.3.0 |
| | RP-41 | RP-080689 | 0008 | 1 | Clarification of the medium mobility state criteria | 8.2.0 | 8.3.0 |
| | RP-41 | RP-080689 | 0009 | - | Support for Manual CSG ID Selection | 8.2.0 | 8.3.0 |
| | RP-41 | RP-080689 | 0010 | 1_ | USIM less paging occasion calculation | 8.2.0 | 8.3.0 |
| | RP-41 | RP-080689 | 0013 | 1 | Definition of Qoffset in cell reselection criteria | 8.2.0 | 8.3.0 |
| | RP-41 | RP-080689 | 0017 | - | Correction to Discontinuous Reception for paging | 8.2.0 | 8.3.0 |
| | RP-41 | RP-080689 | 0017 | 1- | Lifetime of dedicated cell reselection priorities | 8.2.0 | 8.3.0 |
| | RP-41 | RP-080689 | 0019 | 1- | Clarification on cell reselection parameters | 8.2.0 | 8.3.0 |
| 2008-12 | RP-42 | RP-081017 | 0020 | 1 | Correcting the UE behaviour when Sintrasearch and | 8.3.0 | 8.4.0 |
| 2000 12 | 111 42 | 141 -001017 | 0020 | ' | Snonintrasearch are not provided | 0.5.0 | 0.4.0 |
| | RP-42 | RP-081017 | 0021 | 1- | Proposed CR to 36.304 [Rel-8] on Definition of | 8.3.0 | 8.4.0 |
| | RP-42 | RP-081017 | 0022 | 1 | Proposed CR to 36.304 [Rel-8] on Intra-frequency reselection | 8.3.0 | 8.4.0 |
| | | | | | allowed/not-allowed concept | | |
| | RP-42 | RP-081017 | 0023 | - | Proposed CR to 36.304 [Rel-8] on Introduction of Pcompensation | 8.3.0 | 8.4.0 |
| | RP-42 | RP-081017 | 0024 | - | Proposed CR to 36.304 [Rel-8] on Support of UE autonomous search for E-UTRAN CSG cells when camped on other RAT than E-UTRAN | 8.3.0 | 8.4.0 |
| | RP-42 | RP-081017 | 0025 | 1_ | Correction to range of nB in TS 36.304 | 8.3.0 | 8.4.0 |
| | RP-42 | RP-081017 | 0026 | 2 | Miscellaneous corrections to 36.304 | 8.3.0 | 8.4.0 |
| | RP-42 | RP-081017 | 0027 | 1 | Proposed CR to 36.304 [Rel-8] on Support of registration procedures as outcome of a manual CSG ID selection | 8.3.0 | 8.4.0 |
| | RP-42 | RP-081017 | 0029 | 2 | Implicit priority for CSG cells | 8.3.0 | 8.4.0 |
| | RP-42 | RP-081017 | 0032 | - | Correction of the reselection formula for offset used for PLMN selection | 8.3.0 | 8.4.0 |
| | RP-42 | RP-081017 | 0036 | - | Clarification of definition of SnonServingCell,x for cdma2000 RATs in TS 36.304 | 8.3.0 | 8.4.0 |
| | RP-42 | RP-081017 | 0038 | 1 | Support of emergency calls in LTE Rel-8 | 8.3.0 | 8.4.0 |
| | RP-42 | RP-081017 | 0036 | +- | CR to 36.304 on Removal of cellReservationExtension | 8.3.0 | 8.4.0 |
| | RP-42 | RP-081017 | 0042 | 1 | Idle mode agreements related to 36.304 | 8.3.0 | 8.4.0 |
| 2009-03 | RP-43 | RP-090125 | 0044 | +- | CR to 36.304 on correction of definition of Pmax | 8.4.0 | 8.5.0 |
| _000 00 | RP-43 | RP-090125 | 0045 | 1 | Emergency call in camped on any cell state in LTE Rel8 | 8.4.0 | 8.5.0 |
| | RP-43 | RP-090125 | 0040 | +- | Handling of Priority of Camping Frequency | 8.4.0 | 8.5.0 |
| | RP-43 | RP-090125 | 0047 | 2 | Correction to implementation of CR0009 to 36.304 | 8.4.0 | 8.5.0 |
| | RP-43 | RP-090125 | 0048 | ' | UE Behaviour on Registration Failure to CSG | 8.4.0 | 8.5.0 |
| | RP-43 | RP-090125 | 0050 | 2 | CR to 36.304 to capture several editorial corrections | 8.4.0 | 8.5.0 |
| | RP-43 | RP-090125 | 0050 | 1 | CR to 36.304 on Update of Figure 4.1-1 Overall Idle Mode Process | 8.4.0 | 8.5.0 |
| | RP-43 | RP-090125 | 0053 | 2 | Correction to priority based reselection handling | 8.4.0 | 8.5.0 |
| | RP-43 | RP-090125 | 0053 | 3 | CR on UE behaviour in absence of reselection priorities in | 8.4.0 | 8.5.0 |
| | | | | 3 | system information | | |
| | RP-43 | RP-090125 | 0058 | 3 | Cell reselection for CSG | 8.4.0 | 8.5.0 |
| | RP-43 | RP-090125 | 0060 | | Corrections to Inter-RAT Cell Reselection Criteria | 8.4.0 | 8.5.0 |
| | RP-43 | RP-090125 | 0062 | | Manual selection | 8.4.0 | 8.5.0 |
| | RP-43 | RP-090145 | 0063 | 1 | Reception of ETWS notification without verifying digital signature | 8.4.0 | 8.5.0 |
| | RP-43 | RP-090125 | 0066 | - | Draft CR to 36.304 on Inheriting of dedicated priorities at inter- RAT reselection | 8.4.0 | 8.5.0 |
| | | | | | 10.11 1000100001 | | |

| | RP-43 | RP-090125 | 0070 | - | Draft CR to 36.304 on Correction to UE behaviour if dedicated cell reselection priority is assigned but frequency is not configured by system information | 8.4.0 | 8.5.0 |
|---------|-------|-----------|------|--------------|---|--------|--------|
| | RP-43 | RP-090125 | 0071 | 1 | Clarification to the best non-allowed CSG cell | 8.4.0 | 8.5.0 |
| 2009-06 | RP-44 | RP-090510 | 0072 | 2 | CR on correction of sign in SnonServingCell,x for CDMA2000 RATs | 8.5.0 | 8.6.0 |
| | RP-44 | RP-090510 | 0073 | - | Correction to UE behaviour while 300s frequency barring timer is running | 8.5.0 | 8.6.0 |
| | RP-44 | RP-090510 | 0074 | 1 | Correction to any cell selection procedure | 8.5.0 | 8.6.0 |
| | RP-44 | RP-090510 | 0075 | 1 | Correction to reselection in case IFRI is not allowed | 8.5.0 | 8.6.0 |
| | RP-44 | RP-090510 | 0076 | 1 | Clarification when no candidate cells on serving frequency | 8.5.0 | 8.6.0 |
| | RP-44 | RP-090510 | 0077 | 1 | Clarification of the Priority Handling in CSG Cell | 8.5.0 | 8.6.0 |
| | RP-44 | RP-090510 | 0079 | - | Correction to cell selection when leaving RRC connected mode | 8.5.0 | 8.6.0 |
| | RP-44 | RP-090510 | 0080 | - | CR for Removing FFS for T3230 | 8.5.0 | 8.6.0 |
| | RP-44 | RP-090510 | 0082 | 1- | Correction on the Lower Priority Cell Reselection Rule | 8.5.0 | 8.6.0 |
| | RP-44 | RP-090510 | 0084 | - | Clarification on disabling E-UTRA capabilities with a USIM | 8.5.0 | 8.6.0 |
| 2009-09 | RP-45 | RP-090906 | 0085 | - | Clarification on cell status and cell reservations | 8.6.0 | 8.7.0 |
| | RP-45 | RP-090906 | 0089 | - | Correction on Cell reserved for operators use | 8.6.0 | 8.7.0 |
| | RP-45 | RP-090906 | 0094 | - | clarifications for manual CSG ID selection | 8.6.0 | 8.7.0 |
| 2009-09 | RP-45 | RP-090934 | 0086 | 1 | Some clarifications on TS 36.304 | 8.7.0 | 9.0.0 |
| | RP-45 | RP-090926 | 0091 | 1 | IMS emergency call when UE camps on acceptable cell | 8.7.0 | 9.0.0 |
| | RP-45 | RP-090933 | 0096 | - | Reception of CMAS notifications in limited service state | 8.7.0 | 9.0.0 |
| 2009-12 | RP-46 | RP-091314 | 0098 | - | Clarification on Parameters for Cell Selection | 9.0.0 | 9.1.0 |
| | RP-46 | RP-091346 | 0099 | 1 - | Clarifications on autonomous search function for CSG | 9.0.0 | 9.1.0 |
| | RP-46 | RP-091346 | 0100 | 1 | Correction of Treselection inconsistency regarding frequency groups | 9.0.0 | 9.1.0 |
| | RP-46 | RP-091346 | 0102 | - | CR to 36.304 - Handling of barring in case of priority based reselection | 9.0.0 | 9.1.0 |
| | RP-46 | RP-091346 | 0103 | 1- | Functions supported for the UE "limited service state" | 9.0.0 | 9.1.0 |
| | RP-46 | RP-091334 | 0104 | 3 | UE's behaviour when camping on cell supporting emergency call | 9.0.0 | 9.1.0 |
| | RP-46 | RP-091343 | 0106 | 2 | Stage3 CR for LTE hybrid cell Idle Mode Mobility | 9.0.0 | 9.1.0 |
| | RP-46 | RP-091314 | 0109 | 1- | Correction related to Location Registration in manual CSG ID | 9.0.0 | 9.1.0 |
| | RP-46 | RP-091343 | 0114 | <u> </u> - | selection procedure. Access Stratum support for manual CSG selection across | 9.0.0 | 9.1.0 |
| | RP-46 | RP-091343 | 0117 | <u> </u> | PLMN (CR 36.304 Rel-9) Renaming Allowed CSG List (36.304 Rel-9) | 9.0.0 | 9.1.0 |
| | RP-46 | RP-091341 | 0119 | 1 | Proposed CR to 36.304 on Introduction of MBMS | 9.0.0 | 9.1.0 |
| 2010-03 | RP-47 | RP-100296 | 0122 | - | Clarification on RRC connection re-establishment for emergency calls | 9.1.0 | 9.2.0 |
| | RP-47 | RP-100308 | 0123 | 1 | Correction on reselection from non-CSG cell to CSG inter-RAT cell | 9.1.0 | 9.2.0 |
| | RP-47 | RP-100308 | 0124 | 1 | Miscellaneous correction on 36.304 | 9.1.0 | 9.2.0 |
| | RP-47 | RP-100305 | 0125 | - | Proposed CR to 36.304 on Addition of missing abbreviations related with MBMS | 9.1.0 | 9.2.0 |
| | RP-47 | RP-100308 | 0129 | - | Cell reselection enhancements CR for 36.304 | 9.1.0 | 9.2.0 |
| 2010-06 | RP-48 | RP-100556 | 0133 | - | Correction to CSG autonomous search function | 9.2.0 | 9.3.0 |
| 2010-09 | RP-49 | RP-100855 | 0134 | - | Clarification on CSG autonomous search | 9.3.0 | 9.4.0 |
| | RP-49 | RP-100851 | 0136 | 1 | Clarifications Regarding Redirection from LTE | 9.3.0 | 9.4.0 |
| | RP-49 | RP-100845 | 0138 | - | Correct the PEMAX_H to PEMAX | 9.3.0 | 9.4.0 |
| | RP-49 | RP-100851 | 0139 | 1 | Clarification on the use of RSRQ for cell reselection towards GERAN or CDMA | 9.3.0 | 9.4.0 |
| 2010-12 | RP-50 | RP-101210 | 0142 | Ŀ | Cell selection in case of redirection based CSFB procedure | 9.4.0 | 9.5.0 |
| 2010-12 | RP-50 | RP-101221 | 0140 | 2 | 36.304 CR on MDT | 9.5.0 | 10.0.0 |
| 2011-03 | RP-51 | RP-110271 | 0151 | - | 36.304 correction on manual CSG selection | 10.0.0 | |
| 2011-06 | RP-52 | RP-110835 | 0154 | Ī- | CR to align NAS and AS for handling of CSG cells | 10.1.0 | |
| | RP-52 | RP-110843 | 0155 | 1 | Clean up of MDT section | 10.1.0 | |
| 2011-09 | RP-53 | RP-111281 | 0160 | - | Correction of inter-frequency or inter-RAT cell reselection criteria for UTRA TDD case | 10.2.0 | |
| 2011-12 | RP-54 | RP-111710 | 0167 | 1 | Clarification of inter-RAT cell reselection enhancements | 10.3.0 | 10.4.0 |
| 2012-03 | RP-55 | RP-120325 | 0175 | Ī- | MBMS Multibands Cell Selection and Reselection | 10.4.0 | |
| 2012-06 | RP-56 | RP-120813 | 0183 | 1 | Korean Public Alert System (KPAS) in relation to CMAS | 10.5.0 | |
| | RP-56 | RP-120807 | 0187 | 1 | Avoiding unexpected UE prioritization for MBMS where MBMS is not deployed | 10.5.0 | 10.6.0 |
| | RP-56 | RP-120813 | 0188 | 1 | EU-Alert in relation to CMAS | 10.5.0 | 11.0.0 |
| 2012-09 | RP-57 | RP-121370 | 0192 | 1 | Introduction of MDT multi-PLMN | 11.0.0 | |
| | RP-57 | RP-121375 | 0195 | Ŀ | Introducing MBMS enhancements | 11.0.0 | |
| 2012-12 | RP-58 | RP-121940 | 0196 | [- | Clarification of MBMS Prioritisation | 11.1.0 | |
| | RP-58 | RP-121957 | 0197 | Ĭ- | Correction to absolute priority cell reselection | 11.1.0 | |
| | RP-58 | RP-121946 | 0198 | [- | Introduction of MDT accessibility measurements | 11.1.0 | 11.2.0 |
| | RP-58 | RP-121958 | 0199 | 1 | RAN overload handling using RRC Reject | 11.1.0 | |
| 2013-03 | RP-59 | RP-130241 | 0209 | - | Clarification on MBMS Service Continuity | 11.2.0 | 11.3.0 |
| | | | | | | | |

| RP-59 | | T== | T== | | | Ta | T | |
|--|---------|-------|-----------|------|------------|---|--------|--------|
| RP-59 RP-130248 0214 1 Clarification on handling of deprioritsation information upon 11.2.0 11.3.1 | | RP-59 | RP-130248 | 0210 | - | Clarification of De-prioritization in idle mode | | |
| PLNN selection | | | | | ļ- | | | |
| RP-60 RP-130909 0222 | | RP-59 | RP-130248 | 0214 | 1 | PLMN selection | | 11.3.0 |
| 2013-10 RP-61 RP-131311 0223 1 Cell reselection orteria with threshServingLowQ provided 11.4.0 11.6.1 | 2013-06 | RP-60 | RP-130808 | 0221 | - | Correction of MBMS prioritisation | 11.3.0 | 11.4.0 |
| 2013-12 RP-63 RP-140359 D233 Introduction of UE mobility history reporting (option 2) 11.6.0 11.6.0 11.6.0 11.6.0 12.0.1 1 | | RP-60 | RP-130809 | 0222 | - | Updating 3GPP2 specification references | 11.3.0 | 11.4.0 |
| 2014-03 RP-64 RP-140891 0233 - | 2013-09 | RP-61 | RP-131311 | 0223 | 1 | Cell reselection criteria with threshServingLowQ provided | 11.4.0 | 11.5.0 |
| Introduction of support for UE power saving mode | 2013-12 | RP-62 | RP-131987 | 0227 | 1 | Correction of MBMS prioritisation for DL only carrier | 11.5.0 | 11.6.0 |
| RP-64 RP-140892 Q238 1 Introduction of RRC Connection Establishment failure 12.0.0 12.1.1 | 2014-03 | RP-63 | RP-140359 | 0233 | - | Introduction of UE mobility history reporting (option 2) | 11.6.0 | 12.0.0 |
| Improrary Coffset handling | 2014-06 | RP-64 | RP-140881 | 0235 | - | Introduction of support for UE power saving mode | 12.0.0 | 12.1.0 |
| 2014-12 RP-65 RP-141504 0244 | | RP-64 | | | 1 | Introduction of RRC Connection Establishment failure | 12.0.0 | 12.1.0 |
| RP-66 RP-141504 0243 Procedures of WLAN/3GPP Radio Interworking for LTE 12.1.0 12.2.0 12.3.1 | 2014-09 | RP-65 | RP-141507 | 0244 | 1- | | 12.1.0 | 12.2.0 |
| RP-66 RP-142122 Q251 Sclarification on handling of dedicated parameters upon cell 12.2.0 12.3.1 | | RP-65 | | | 1 | | | |
| 2015-03 RP-67 RP-150373 0266 UE capability signaling for WLAN/3GPP radio interworking 12.3.0 12.4.0 RP-67 RP-150373 0266 Correction on WLAN interworking 12.3.0 12.4.0 RP-67 RP-150373 0266 Correction on WLAN interworking 12.3.0 12.4.0 12.4.0 12.5.0 RP-67 RP-150374 0264 1 Introduction of ProSe 12.3.0 12.4.0 12.4.0 12.5.0 RP-68 RP-150921 0267 Correction in limited service state conditions 12.4.0 12.5.0 RP-68 RP-150923 0272 1 Correction in limited service state conditions 12.4.0 12.5.0 12.6.0 12.7.0 12.5.0 RP-69 RP-151441 0273 1 Sidelink terminology alignment in TS 36.304 12.5.0 12.6.0 12.7.0 12.5.1 12.5.0 12.6.0 12.7.0 12.5.1 1 | 2014-12 | | RP-142122 | | - | Clarification on handling of dedicated parameters upon cell | | 12.3.0 |
| 2015-03 RP-67 RP-150373 0266 UE capability signaling for WLAN/3GPP radio interworking 12.3.0 12.4.0 RP-67 RP-150373 0266 Correction on WLAN interworking 12.3.0 12.4.0 RP-67 RP-150373 0266 Correction on WLAN interworking 12.3.0 12.4.0 12.4.0 12.5.0 RP-67 RP-150374 0264 1 Introduction of ProSe 12.3.0 12.4.0 12.4.0 12.5.0 RP-68 RP-150921 0267 Correction in limited service state conditions 12.4.0 12.5.0 RP-68 RP-150923 0272 1 Correction in limited service state conditions 12.4.0 12.5.0 12.6.0 12.7.0 12.5.0 RP-69 RP-151441 0273 1 Sidelink terminology alignment in TS 36.304 12.5.0 12.6.0 12.7.0 12.5.1 12.5.0 12.6.0 12.7.0 12.5.1 1 | | RP-66 | RP-142122 | 0253 | 1- | UE behavior when the cell temporarily becomes unsuitable. | 12.2.0 | 12.3.0 |
| RP-67 RP-150373 0266 Correction on WLAN interworking 12.3.0 12.4.0 RP-67 RP-150374 0264 1 Introduction of ProSe 12.3.0 12.4.0 12.5.0 12.5.0 12.4.0 12.5 | 2015-03 | RP-67 | | 0260 | - | | | |
| RP-67 RP-150374 0264 1 | | RP-67 | RP-150373 | 0265 | 1 | | 12.3.0 | 12.4.0 |
| RP-67 RP-150374 0264 1 | | RP-67 | RP-150373 | 0266 | 1- | Correction on WLAN identifiers | 12.3.0 | 12.4.0 |
| RP-68 | | RP-67 | | 0264 | 1 | | 12.3.0 | |
| RP-68 | 2015-06 | RP-68 | RP-150921 | | - | Correction on limited service state conditions | 12.4.0 | |
| 2015-12 RP-70 RP-152048 0277 2 Enabling multiple NS and P-Max per cell 12.6.0 12.7.0 12.6.1 12.7.0 | | RP-68 | RP-150923 | 0272 | 1 | | 12.4.0 | 12.5.0 |
| 2015-12 RP-70 RP-152048 0277 2 Enabling multiple NS and P-Max per cell 12.6.0 12.7.1 | 2015-09 | RP-69 | RP-151441 | 0273 | 1 | | | |
| RP-70 | | | | | 2 | | | |
| RP-70 | | | | | 1 | | | |
| RP-70 | 2010 12 | | | | 1 | | | |
| RP-70 | | | | | † <u>-</u> | | | |
| RP-70 | | | | | 2 | | | |
| RP-70 | | | | | _ | | | |
| RP-70 | | | | | Ĭ- | | | |
| 2016-03 RP-71 RP-160456 0289 1 Correction on PO monitoring during paing window in eDRX 13.0.0 13.1.0 RP-71 RP-160470 0290 1 Clarification of idle mode load distribution 13.0.0 13.1.0 13.1.0 RP-71 RP-160456 0291 1 Miscellaneous corrections 13.0.0 13.1.0 13.1.0 RP-71 RP-160456 0293 1 PTW terminology alignment 13.0.0 13.1.0 13.1.0 13.1.0 RP-71 RP-160450 0295 1 Correction to E-UTRAN Inter-frequency Redistribution procedure_all2 RP-71 RP-160457 0300 1 Introduction of the Idle procedure for eMTC UE 13.0.0 13.1.0 13.1.0 13.1.0 RP-71 RP-160457 0300 - Introduction of WLAN RSSI measurements 13.0.0 13.1.0 13.1.0 13.1.0 RP-72 RP-161080 0302 - Corrections on IB extension 13.1.0 13.2.0 RP-72 RP-161080 0313 - Corrections on B extension 13.1.0 13.2.0 RP-72 RP-161080 0315 - Corrections on eMTC message classes and logical channels 13.1.0 13.2.0 RP-72 RP-161080 0312 - Renaming UE_ID used for MCLD purposes 13.1.0 13.2.0 RP-72 RP-161080 0304 1 Corrections on carrier frequency prioritization for PS sidelink discovery RR-72 RP-161080 0305 1 Corrections on TS 36.304 for eMTC 13.1.0 13.2.0 RRC_IDLE for MTCe RP-72 RP-161080 0314 1 Corrections on TS 36.304 for eMTC 13.1.0 13.2.0 RRC_IDLE for MTCe RP-72 RP-161080 0314 1 Corrections on TS 36.304 for eMTC 13.1.0 13.2.0 13.3.0 RR-73 RP-161762 0321 The field name is not highlighted with italic 13.2.0 13.3.0 RP-73 RP-161765 0325 1 Corrections to NB-IoT 13.2.0 13.3.0 RP-73 RP-161762 0329 PH and PTW_Start calculation for eDRX paging 13.2.0 13.3.0 13.4.0 13.2.0 13.3.0 13.4.0 13.2.0 13.3.0 13.4.0 13.2.0 13.3.0 13.4.0 13.2.0 13.3.0 13.4.0 13.2.0 13.3.0 13.4.0 13.2.0 13.3.0 13.4.0 13.2.0 13.3.0 13.4.0 13.2.0 13.3.0 13.4.0 13.2.0 13.3.0 13.4.0 13.2.0 13.3.0 13.4.0 13.2.0 13.3.0 13.4.0 13.2.0 13.3.0 13.4.0 | | | | | 1_ | | | |
| RP-71 | 2016-03 | | | | 1 | | | |
| RP-71 | 2010 00 | | | | 1 | | | |
| RP-71 | | | | | 1 | | | |
| RP-71 | | | | | 1 | | | |
| RP-71 | | | | | 1 | Correction to E-UTRAN Inter-frequency Redistribution | | |
| RP-71 | | RP-71 | RP-160453 | 0299 | 3 | | 13,0.0 | 13.1.0 |
| 2016-06 RP-72 RP-161080 0302 - Correction for conditions of sidelink operation | | | | | 1- | | | 13.1.0 |
| RP-72 | 2016-06 | | | | 1 - | | | |
| RP-72 | | | | | 1- | | | |
| RP-72 | | | | | 1- | | | |
| RP-72 | | | | | 1- | | | |
| RP-72 | | | | | 1 | Corrections on carrier frequency prioritization for PS sidelink | | |
| RP-72 RP-161080 0314 1 Corrections on TS 36.304 for eMTC 13.1.0 13.2.0 RP-72 RP-161080 0307 1 Clarification of UE behaviour immediately after T360 expiry 13.1.0 13.2.0 RP-72 RP-161195 0311 2 Introduction of NB-IoT in 36.304 13.1.0 13.2.0 2016-09 RP-73 RP-161762 0321 - The field name is not highlighted with italic 13.2.0 13.3.0 RP-73 RP-161759 0322 2 Idle mode UE behaviour on user plane CloT EPS optimisation 13.2.0 13.3.0 RP-73 RP-161758 0325 1 Corrections to NB-IoT 13.2.0 13.3.0 RP-73 RP-161762 0328 - Clarification of UE redistribution target selection 13.2.0 13.3.0 RP-73 RP-161762 0329 - PH and PTW_Start calculation for eDRX paging 13.2.0 13.3.0 2016-12 RP-74 RP-162314 0330 1 Editorial corrections to TS 36.304 13.3.0 13.4.0 | | RP-72 | RP-161080 | 0305 | 1 | Correction to System Information change notifications in | 13.1.0 | 13.2.0 |
| RP-72 RP-161080 0307 1 Clarification of UE behaviour immediately after T360 expiry 13.1.0 13.2.0 RP-72 RP-161195 0311 2 Introduction of NB-IoT in 36.304 13.1.0 13.2.0 2016-09 RP-73 RP-161762 0321 - The field name is not highlighted with italic 13.2.0 13.3.0 RP-73 RP-161759 0322 2 Idle mode UE behaviour on user plane CloT EPS optimisation 13.2.0 13.3.0 RP-73 RP-161758 0325 1 Corrections to NB-IoT 13.2.0 13.3.0 RP-73 RP-161762 0328 - Clarification of UE redistribution target selection 13.2.0 13.3.0 RP-73 RP-161762 0329 - PH and PTW_Start calculation for eDRX paging 13.2.0 13.3.0 2016-12 RP-74 RP-162314 0330 1 Editorial corrections to TS 36.304 13.3.0 13.4.0 | | RP-72 | RP-161080 | 0314 | 1 | | 13.1.0 | 13.2.0 |
| RP-72 | | | | | | | | |
| 2016-09 RP-73 RP-161762 0321 - The field name is not highlighted with italic 13.2.0 13.3.0 RP-73 RP-161759 0322 2 Idle mode UE behaviour on user plane CloT EPS optimisation 13.2.0 13.3.0 RP-73 RP-161758 0325 1 Corrections to NB-IoT 13.2.0 13.2.0 13.3.0 RP-73 RP-161762 0328 - Clarification of UE redistribution target selection 13.2.0 13.3.0 RP-73 RP-161762 0329 - PH and PTW_Start calculation for eDRX paging 13.2.0 13.3.0 2016-12 RP-74 RP-162314 0330 1 Editorial corrections to TS 36.304 13.3.0 13.4.0 | | | | | 2 | , , , | | |
| RP-73 RP-161759 0322 2 Idle mode UE behaviour on user plane CloT EPS optimisation 13.2.0 13.3.0 RP-73 RP-161758 0325 1 Corrections to NB-IoT 13.2.0 13.2.0 13.3.0 RP-73 RP-161762 0328 - Clarification of UE redistribution target selection 13.2.0 13.2.0 13.3.0 RP-73 RP-161762 0329 - PH and PTW_Start calculation for eDRX paging 13.2.0 13.3.0 2016-12 RP-74 RP-162314 0330 1 Editorial corrections to TS 36.304 13.3.0 13.4.0 | 2016-09 | | | - | T- | | | |
| RP-73 RP-161758 0325 1 Corrections to NB-IoT 13.2.0 13.3.0 RP-73 RP-161762 0328 - Clarification of UE redistribution target selection 13.2.0 13.3.0 RP-73 RP-161762 0329 - PH and PTW_Start calculation for eDRX paging 13.2.0 13.3.0 2016-12 RP-74 RP-162314 0330 1 Editorial corrections to TS 36.304 13.3.0 13.4.0 | 12.500 | | | | 2 | | | |
| RP-73 RP-161762 0328 - Clarification of UE redistribution target selection 13.2.0 13.3.0 RP-73 RP-161762 0329 - PH and PTW_Start calculation for eDRX paging 13.2.0 13.3.0 2016-12 RP-74 RP-162314 0330 1 Editorial corrections to TS 36.304 13.3.0 13.4.0 | | | | | 1 | | | |
| RP-73 RP-161762 0329 - PH and PTW_Start calculation for eDRX paging 13.2.0 13.3.0 2016-12 RP-74 RP-162314 0330 1 Editorial corrections to TS 36.304 13.3.0 13.3.0 13.4.0 | | | | | 1- | | | |
| 2016-12 RP-74 RP-162314 0330 1 Editorial corrections to TS 36.304 13.3.0 13.4.0 | | | | | 1- | | | |
| | 2016-12 | | | | 1 | | | |
| I IRP-74 IRP-162313 10339 I- ICIARIFICATION ON TRESEIECTIONEUTRA CE 113.3.0.113.4.0 | T | RP-74 | RP-162313 | 0339 | † <u> </u> | Clarification on TreselectionEUTRA_CE | 13.3.0 | |

History

| | Document history | | | | | | |
|---------|------------------|-------------|--|--|--|--|--|
| V13.0.0 | February 2016 | Publication | | | | | |
| V13.1.0 | April 2016 | Publication | | | | | |
| V13.2.0 | August 2016 | Publication | | | | | |
| V13.3.0 | October 2016 | Publication | | | | | |
| V13.4.0 | February 2017 | Publication | | | | | |