
ETSI TS 132 296 V6.0.0 (2004-12)

Technical Specification

Digital cellular telecommunications system (Phase 2+); Universal Mobile Telecommunications System (UMTS); Telecommunication management; Charging management; Online Charging System (OCS): Applications and interfaces (3GPP TS 32.296 version 6.0.0 Release 6)



Reference DTS/TSGS-0532296v600

> Keywords GSM, UMTS

ETSI

650 Route des Lucioles F-06921 Sophia Antipolis Cedex - FRANCE

Tel.: +33 4 92 94 42 00 Fax: +33 4 93 65 47 16

Siret N° 348 623 562 00017 - NAF 742 C Association à but non lucratif enregistrée à la Sous-Préfecture de Grasse (06) N° 7803/88

Important notice

Individual copies of the present document can be downloaded from: http://www.etsi.org

The present document may be made available in more than one electronic version or in print. In any case of existing or perceived difference in contents between such versions, the reference version is the Portable Document Format (PDF). In case of dispute, the reference shall be the printing on ETSI printers of the PDF version kept on a specific network drive within ETSI Secretariat.

Users of the present document should be aware that the document may be subject to revision or change of status. Information on the current status of this and other ETSI documents is available at <u>http://portal.etsi.org/tb/status/status.asp</u>

If you find errors in the present document, please send your comment to one of the following services: http://portal.etsi.org/chaircor/ETSI_support.asp

Copyright Notification

No part may be reproduced except as authorized by written permission. The copyright and the foregoing restriction extend to reproduction in all media.

> © European Telecommunications Standards Institute 2004. All rights reserved.

DECTTM, **PLUGTESTS**TM and **UMTS**TM are Trade Marks of ETSI registered for the benefit of its Members. **TIPHON**TM and the **TIPHON logo** are Trade Marks currently being registered by ETSI for the benefit of its Members. **3GPP**TM is a Trade Mark of ETSI registered for the benefit of its Members and of the 3GPP Organizational Partners.

Intellectual Property Rights

IPRs essential or potentially essential to the present document may have been declared to ETSI. The information pertaining to these essential IPRs, if any, is publicly available for **ETSI members and non-members**, and can be found in ETSI SR 000 314: "Intellectual Property Rights (IPRs); Essential, or potentially Essential, IPRs notified to ETSI in respect of ETSI standards", which is available from the ETSI Secretariat. Latest updates are available on the ETSI Web server (http://webapp.etsi.org/IPR/home.asp).

Pursuant to the ETSI IPR Policy, no investigation, including IPR searches, has been carried out by ETSI. No guarantee can be given as to the existence of other IPRs not referenced in ETSI SR 000 314 (or the updates on the ETSI Web server) which are, or may be, or may become, essential to the present document.

Foreword

This Technical Specification (TS) has been produced by ETSI 3rd Generation Partnership Project (3GPP).

The present document may refer to technical specifications or reports using their 3GPP identities, UMTS identities or GSM identities. These should be interpreted as being references to the corresponding ETSI deliverables.

The cross reference between GSM, UMTS, 3GPP and ETSI identities can be found under <u>http://webapp.etsi.org/key/queryform.asp</u>.

Contents

Intellectual Property Rights		
Foreword2		
Forew	ord	6
1	Scope	7
2	References	7
3	Definitions, symbols and abbreviations	9
3.1	Definitions	
3.2	Symbols	9
3.3	Abbreviations	10
4	Required functionality of the OCS	11
5	Architectural concept	12
5.1	Architecture reference model for online charging	
5.2	Functions within the OCS	
5.2.1	Online Charging Functions	13
5.2.1.1		
5.2.1.2	~ - ~ ~ - ~ - ~	
5.2.2	Rating Function	14
5.2.3	Account Balance Management Function	14
6	Functionalities and Message Flows	
6.1	Reference Point Required Functionality	
6.1.1	Re Reference Point (EBCF, SBCF - Rating Function)	
6.1.1.1		
6.1.1.1		
6.1.1.2		
6.1.2	Rc Reference Point (EBCF, SBCF - Account Balance Management Function)	
6.2	Re Message Flows	
6.2.1	Class "A" Rating Function Message Flows	
6.2.1.1	PriceRequest method	
6.2.1.1	.1 PriceRequest scenario with Immediate Charging	
6.2.1.1	.2 PriceRequest scenario with Unit Reservation	
6.2.1.2	TariffRequest method	
6.2.1.2	.1 Basic TariffRequest scenario	
6.2.1.2		
6.2.1.2	.3 TariffRequest Scenario with limited validity	
6.2.1.2		
6.2.2	Class "B" Rating Function Message Flows	
6.2.2.1		
6.2.2.1		
6.2.2.1	1	
6.2.2.2	1	
6.2.2.2		
6.2.2.2	1	
6.2.2.3	ServiceUsageRequest with reservation method	
7	Definition of charging information	
7.1	Re Message Types and Formats	
7.1.1	General guidelines	
7.1.1.1		
7.1.1.2		
7.1.2	Methods	
7.1.2.1	PriceRequest Method	
7.1.2.2	TariffRequest Method	40

7.1.2.3	ServiceUsageRequest Method	42
7.1.3	Parameter Definitions	
7.1.3.1	Common Parameters	
7.1.3.2	Class 'A' specific Parameters	
7.1.3.3	Class 'B' specific Parameters	
7.1.4	Diameter protocol specification	
7.1.4	Diameter protocol specification Diameter Rating messages on the Re interface	
7.1.4.1.1	PriceRequest message	
7.1.4.1.1		
7.1.4.1.2	PriceResponse message	
	TariffRequest message	
7.1.4.1.4	TariffResponse message	
7.1.4.1.5	ServiceUsageRequest message	
7.1.4.1.6	ServiceUsageResponse message	
7.1.4.2	AVPs for Rating on the Re interface	
7.1.4.2.1	ActualTime AVP	
7.1.4.2.2	AllowedUnits AVP	
7.1.4.2.3	BasicPrice AVP	
7.1.4.2.4	BasicPriceTimeStamp AVP	
7.1.4.2.5	BeginTime AVP	
7.1.4.2.6	BillingInfo AVP	
7.1.4.2.7	ConsumedUnits AVP	
7.1.4.2.8	ConsumedUnitsAfterTariffSwitch AVP	53
7.1.4.2.9	Counter AVP	
7.1.4.2.10	CounterChange AVP	53
7.1.4.2.11	CounterChangeForFirstChargeableTimeUnit AVP	53
7.1.4.2.12	CounterChangeForFirstChargeableTimeUnitAfterSwitch AVP	53
7.1.4.2.13	CounterChangePerChargeableVolumeUnit AVP	53
7.1.4.2.14	CounterChangePerChargeableVolumeUnitAfterSwitch AVP	54
7.1.4.2.15	CounterChangePerConsumedServiceUnit AVP	
7.1.4.2.16	CounterChangePerSession AVP	
7.1.4.2.17	CounterChangePerSubsequentChargeableTimeUnit AVP	
7.1.4.2.18		
7.1.4.2.18	CounterChangePerSubsequentChargeableTimeUnitAfterSwitch AVP	54
7.1.4.2.18 7.1.4.2.19	CounterChangePerSubsequentChargeableTimeUnitAfterSwitch AVP CounterExpiryDate AVP	54 54
7.1.4.2.18 7.1.4.2.19 7.1.4.2.20	CounterChangePerSubsequentChargeableTimeUnitAfterSwitch AVP CounterExpiryDate AVP CounterID AVP	54 54 54
7.1.4.2.18 7.1.4.2.19 7.1.4.2.20 7.1.4.2.21	CounterChangePerSubsequentChargeableTimeUnitAfterSwitch AVP CounterExpiryDate AVP CounterID AVP CounterPrice AVP	
7.1.4.2.18 7.1.4.2.19 7.1.4.2.20 7.1.4.2.21 7.1.4.2.22	CounterChangePerSubsequentChargeableTimeUnitAfterSwitch AVP CounterExpiryDate AVP CounterID AVP CounterPrice AVP CounterTariff AVP	
7.1.4.2.18 7.1.4.2.19 7.1.4.2.20 7.1.4.2.21 7.1.4.2.22 7.1.4.2.23	CounterChangePerSubsequentChargeableTimeUnitAfterSwitch AVP CounterExpiryDate AVP CounterID AVP CounterPrice AVP CounterTariff AVP CounterThreshold AVP	
7.1.4.2.18 7.1.4.2.19 7.1.4.2.20 7.1.4.2.21 7.1.4.2.22 7.1.4.2.23 7.1.4.2.23 7.1.4.2.24	CounterChangePerSubsequentChargeableTimeUnitAfterSwitch AVP CounterExpiryDate AVP CounterID AVP CounterPrice AVP CounterTariff AVP CounterTariff AVP CounterThreshold AVP CounterType AVP	
7.1.4.2.18 7.1.4.2.19 7.1.4.2.20 7.1.4.2.21 7.1.4.2.22 7.1.4.2.23 7.1.4.2.23 7.1.4.2.24 7.1.4.2.25	CounterChangePerSubsequentChargeableTimeUnitAfterSwitch AVP CounterExpiryDate AVP CounterID AVP CounterPrice AVP CounterTariff AVP CounterThreshold AVP CounterThreshold AVP CounterType AVP CounterValue AVP	
7.1.4.2.18 7.1.4.2.19 7.1.4.2.20 7.1.4.2.21 7.1.4.2.22 7.1.4.2.23 7.1.4.2.23 7.1.4.2.24 7.1.4.2.25 7.1.4.2.26	CounterChangePerSubsequentChargeableTimeUnitAfterSwitch AVP CounterExpiryDate AVP CounterID AVP CounterPrice AVP CounterTariff AVP CounterThreshold AVP CounterThreshold AVP CounterType AVP CounterValue AVP CounterValueBegin AVP	
7.1.4.2.18 7.1.4.2.19 7.1.4.2.20 7.1.4.2.21 7.1.4.2.22 7.1.4.2.23 7.1.4.2.23 7.1.4.2.24 7.1.4.2.25 7.1.4.2.26 7.1.4.2.27	CounterChangePerSubsequentChargeableTimeUnitAfterSwitch AVP CounterExpiryDate AVP CounterID AVP CounterPrice AVP CounterTariff AVP CounterThreshold AVP CounterType AVP CounterType AVP CounterValue AVP CounterValueBegin AVP CounterValueChange AVP	
7.1.4.2.18 7.1.4.2.19 7.1.4.2.20 7.1.4.2.21 7.1.4.2.22 7.1.4.2.23 7.1.4.2.23 7.1.4.2.24 7.1.4.2.25 7.1.4.2.26 7.1.4.2.27 7.1.4.2.28	CounterChangePerSubsequentChargeableTimeUnitAfterSwitch AVP CounterExpiryDate AVP CounterID AVP CounterPrice AVP CounterTariff AVP CounterThreshold AVP CounterType AVP CounterType AVP CounterValue AVP CounterValueBegin AVP CounterValueBegin AVP CounterValueChange AVP CounterValueEnd AVP.	
7.1.4.2.18 7.1.4.2.19 7.1.4.2.20 7.1.4.2.21 7.1.4.2.22 7.1.4.2.23 7.1.4.2.23 7.1.4.2.24 7.1.4.2.25 7.1.4.2.25 7.1.4.2.26 7.1.4.2.28 7.1.4.2.28 7.1.4.2.29	CounterChangePerSubsequentChargeableTimeUnitAfterSwitch AVP CounterExpiryDate AVP CounterID AVP CounterPrice AVP CounterTariff AVP CounterThreshold AVP CounterType AVP CounterType AVP CounterValue AVP CounterValueBegin AVP CounterValueBegin AVP CounterValueChange AVP CounterValueEnd AVP DestinationID AVP.	
7.1.4.2.18 7.1.4.2.19 7.1.4.2.20 7.1.4.2.21 7.1.4.2.22 7.1.4.2.23 7.1.4.2.23 7.1.4.2.24 7.1.4.2.25 7.1.4.2.25 7.1.4.2.26 7.1.4.2.27 7.1.4.2.28 7.1.4.2.29 7.1.4.2.30	CounterChangePerSubsequentChargeableTimeUnitAfterSwitch AVP CounterExpiryDate AVP CounterID AVP CounterPrice AVP CounterTariff AVP CounterThreshold AVP CounterType AVP CounterType AVP CounterValue AVP CounterValueBegin AVP CounterValueBegin AVP CounterValueEnd AVP DestinationID AVP DestinationIDData AVP	
7.1.4.2.18 7.1.4.2.19 7.1.4.2.20 7.1.4.2.21 7.1.4.2.22 7.1.4.2.23 7.1.4.2.24 7.1.4.2.25 7.1.4.2.26 7.1.4.2.26 7.1.4.2.27 7.1.4.2.28 7.1.4.2.29 7.1.4.2.30 7.1.4.2.31	CounterChangePerSubsequentChargeableTimeUnitAfterSwitch AVP CounterExpiryDate AVP CounterID AVP CounterPrice AVP CounterTariff AVP CounterThreshold AVP CounterType AVP CounterValue AVP CounterValueBegin AVP CounterValueBegin AVP CounterValueEnd AVP DestinationID AVP DestinationIDData AVP DestinationIDType AVP	
7.1.4.2.18 7.1.4.2.19 7.1.4.2.20 7.1.4.2.21 7.1.4.2.22 7.1.4.2.23 7.1.4.2.24 7.1.4.2.25 7.1.4.2.26 7.1.4.2.26 7.1.4.2.27 7.1.4.2.28 7.1.4.2.29 7.1.4.2.30 7.1.4.2.31 7.1.4.2.31	CounterChangePerSubsequentChargeableTimeUnitAfterSwitch AVP CounterExpiryDate AVP CounterID AVP CounterPrice AVP CounterTariff AVP CounterThreshold AVP CounterThreshold AVP CounterValue AVP CounterValueBegin AVP CounterValueBegin AVP CounterValueChange AVP CounterValueEnd AVP DestinationID AVP DestinationIDData AVP DestinationIDType AVP EParameterE1 AVP	
$\begin{array}{c} 7.1.4.2.18\\ 7.1.4.2.19\\ 7.1.4.2.20\\ 7.1.4.2.21\\ 7.1.4.2.22\\ 7.1.4.2.23\\ 7.1.4.2.23\\ 7.1.4.2.25\\ 7.1.4.2.26\\ 7.1.4.2.26\\ 7.1.4.2.26\\ 7.1.4.2.27\\ 7.1.4.2.28\\ 7.1.4.2.29\\ 7.1.4.2.30\\ 7.1.4.2.31\\ 7.1.4.2.32\\ 7.1.4.2.32\\ 7.1.4.2.33\end{array}$	CounterChangePerSubsequentChargeableTimeUnitAfterSwitch AVP CounterExpiryDate AVP CounterID AVP CounterPrice AVP CounterTariff AVP CounterThreshold AVP CounterThreshold AVP CounterValue AVP CounterValueBegin AVP CounterValueBegin AVP CounterValueChange AVP CounterValueEnd AVP DestinationID AVP DestinationIDData AVP DestinationIDType AVP EParameterE1 AVP EParameterE2 AVP	54 54 54 54 55 56 56 56
7.1.4.2.18 7.1.4.2.19 7.1.4.2.20 7.1.4.2.21 7.1.4.2.22 7.1.4.2.23 7.1.4.2.24 7.1.4.2.25 7.1.4.2.26 7.1.4.2.26 7.1.4.2.27 7.1.4.2.28 7.1.4.2.29 7.1.4.2.30 7.1.4.2.31 7.1.4.2.32 7.1.4.2.33 7.1.4.2.34	CounterChangePerSubsequentChargeableTimeUnitAfterSwitch AVP CounterExpiryDate AVP CounterID AVP CounterPrice AVP CounterTariff AVP CounterThreshold AVP CounterThreshold AVP CounterValue AVP CounterValueBegin AVP CounterValueBegin AVP CounterValueChange AVP CounterValueEnd AVP DestinationID AVP. DestinationIDData AVP DestinationIDType AVP EParameterE1 AVP EParameterE2 AVP EParameterE3 AVP	54 54 54 54 55 56 56 56 56 56 56 56 56
7.1.4.2.18 7.1.4.2.19 7.1.4.2.20 7.1.4.2.21 7.1.4.2.22 7.1.4.2.23 7.1.4.2.24 7.1.4.2.25 7.1.4.2.26 7.1.4.2.26 7.1.4.2.27 7.1.4.2.28 7.1.4.2.29 7.1.4.2.30 7.1.4.2.31 7.1.4.2.32 7.1.4.2.32 7.1.4.2.33 7.1.4.2.34 7.1.4.2.35	CounterChangePerSubsequentChargeableTimeUnitAfterSwitch AVP CounterExpiryDate AVP CounterID AVP CounterPrice AVP CounterTariff AVP CounterThreshold AVP CounterThreshold AVP CounterValue AVP CounterValueBegin AVP CounterValueBegin AVP CounterValueChange AVP CounterValueEnd AVP DestinationID AVP DestinationID Data AVP DestinationIDType AVP EParameterE1 AVP EParameterE2 AVP EParameterE3 AVP EParameterE4 AVP	54 54 54 54 55 56
7.1.4.2.18 7.1.4.2.19 7.1.4.2.20 7.1.4.2.21 7.1.4.2.22 7.1.4.2.23 7.1.4.2.24 7.1.4.2.25 7.1.4.2.26 7.1.4.2.26 7.1.4.2.28 7.1.4.2.29 7.1.4.2.29 7.1.4.2.30 7.1.4.2.31 7.1.4.2.32 7.1.4.2.33 7.1.4.2.34 7.1.4.2.35 7.1.4.2.36	CounterChangePerSubsequentChargeableTimeUnitAfterSwitch AVP CounterExpiryDate AVP CounterID AVP CounterPrice AVP CounterTariff AVP CounterThreshold AVP CounterType AVP CounterValue AVP CounterValueBegin AVP CounterValueBegin AVP CounterValueEnd aVP CounterValueEnd AVP DestinationID AVP DestinationID pata AVP DestinationIDType AVP EParameterE1 AVP EParameterE2 AVP EParameterE3 AVP EParameterE4 AVP EParameterE4 AVP EParameterE5 AVP	54 54 54 54 55 56
7.1.4.2.18 7.1.4.2.19 7.1.4.2.20 7.1.4.2.21 7.1.4.2.22 7.1.4.2.23 7.1.4.2.24 7.1.4.2.25 7.1.4.2.26 7.1.4.2.26 7.1.4.2.28 7.1.4.2.29 7.1.4.2.29 7.1.4.2.30 7.1.4.2.31 7.1.4.2.32 7.1.4.2.32 7.1.4.2.33 7.1.4.2.34 7.1.4.2.35 7.1.4.2.36 7.1.4.2.37	CounterChangePerSubsequentChargeableTimeUnitAfterSwitch AVP CounterExpiryDate AVP CounterID AVP CounterPrice AVP CounterTariff AVP CounterThreshold AVP CounterType AVP CounterValue AVP CounterValueBegin AVP CounterValueBegin AVP CounterValueChange AVP CounterValueEnd AVP DestinationID AVP DestinationID Data AVP DestinationIDData AVP EParameterE1 AVP EParameterE2 AVP EParameterE3 AVP EParameterE4 AVP EParameterE5 AVP EParameterE5 AVP EParameterE6 AVP	54 54 54 54 55 56
7.1.4.2.18 7.1.4.2.19 7.1.4.2.20 7.1.4.2.21 7.1.4.2.22 7.1.4.2.23 7.1.4.2.24 7.1.4.2.25 7.1.4.2.26 7.1.4.2.26 7.1.4.2.26 7.1.4.2.29 7.1.4.2.29 7.1.4.2.30 7.1.4.2.31 7.1.4.2.32 7.1.4.2.33 7.1.4.2.34 7.1.4.2.35 7.1.4.2.36 7.1.4.2.37 7.1.4.2.38	CounterChangePerSubsequentChargeableTimeUnitAfterSwitch AVP CounterExpiryDate AVP CounterID AVP CounterPrice AVP CounterTariff AVP CounterThreshold AVP CounterType AVP CounterValue AVP CounterValueBegin AVP CounterValueBegin AVP CounterValueChange AVP CounterValueEnd AVP DestinationID AVP DestinationID Data AVP DestinationIDData AVP EParameterE1 AVP EParameterE2 AVP EParameterE3 AVP EParameterE4 AVP EParameterE5 AVP EParameterE6 AVP EParameterE6 AVP EParameterE7 AVP	54 54 54 54 55 56 57
7.1.4.2.18 7.1.4.2.19 7.1.4.2.20 7.1.4.2.21 7.1.4.2.22 7.1.4.2.23 7.1.4.2.24 7.1.4.2.25 7.1.4.2.26 7.1.4.2.26 7.1.4.2.26 7.1.4.2.27 7.1.4.2.28 7.1.4.2.30 7.1.4.2.31 7.1.4.2.32 7.1.4.2.32 7.1.4.2.33 7.1.4.2.34 7.1.4.2.35 7.1.4.2.36 7.1.4.2.36 7.1.4.2.37 7.1.4.2.38 7.1.4.2.38 7.1.4.2.39	CounterChangePerSubsequentChargeableTimeUnitAfterSwitch AVP CounterExpiryDate AVP CounterID AVP CounterPrice AVP CounterTariff AVP CounterThreshold AVP CounterType AVP CounterValue AVP CounterValueBegin AVP CounterValueBegin AVP CounterValueChange AVP CounterValueEnd AVP DestinationID AVP DestinationID AVP DestinationIDData AVP EParameterE1 AVP EParameterE2 AVP EParameterE3 AVP EParameterE3 AVP EParameterE4 AVP EParameterE5 AVP EParameterE6 AVP EParameterE7 AVP EParameterE7 AVP EParameterE7 AVP EParameterE7 AVP EParameterE7 AVP EParameterE7 AVP EparameterE7 AVP ExpiryTime AVP	54 54 54 54 55 56 57 57 57 57 57 57 57 57 57 57 57 57
7.1.4.2.18 7.1.4.2.19 7.1.4.2.20 7.1.4.2.21 7.1.4.2.22 7.1.4.2.23 7.1.4.2.24 7.1.4.2.25 7.1.4.2.26 7.1.4.2.26 7.1.4.2.26 7.1.4.2.27 7.1.4.2.28 7.1.4.2.30 7.1.4.2.31 7.1.4.2.32 7.1.4.2.33 7.1.4.2.34 7.1.4.2.35 7.1.4.2.36 7.1.4.2.37 7.1.4.2.38 7.1.4.2.39 7.1.4.2.39 7.1.4.2.40	CounterChangePerSubsequentChargeableTimeUnitAfterSwitch AVP CounterExpiryDate AVP CounterID AVP CounterPrice AVP CounterTariff AVP CounterThreshold AVP CounterType AVP CounterValue AVP CounterValueBegin AVP CounterValueBegin AVP CounterValueEnd AVP CounterValueEnd AVP DestinationID AVP DestinationIDData AVP DestinationIDType AVP EParameterE1 AVP EParameterE3 AVP EParameterE3 AVP EParameterE4 AVP EParameterE5 AVP EParameterE6 AVP EParameterE7 AVP EParameterE7 AVP EParameterE7 AVP ExpiryTime AVP Extension AVP	54 54 54 54 55 56 57 57 57 57 57 57 57 57 57 57 57 57 57 57
7.1.4.2.18 7.1.4.2.19 7.1.4.2.20 7.1.4.2.21 7.1.4.2.22 7.1.4.2.23 7.1.4.2.24 7.1.4.2.25 7.1.4.2.26 7.1.4.2.26 7.1.4.2.26 7.1.4.2.27 7.1.4.2.28 7.1.4.2.30 7.1.4.2.31 7.1.4.2.32 7.1.4.2.32 7.1.4.2.33 7.1.4.2.34 7.1.4.2.35 7.1.4.2.36 7.1.4.2.36 7.1.4.2.37 7.1.4.2.38 7.1.4.2.38 7.1.4.2.39	CounterChangePerSubsequentChargeableTimeUnitAfterSwitch AVP CounterExpiryDate AVP CounterID AVP CounterPrice AVP CounterTariff AVP CounterThreshold AVP. CounterThreshold AVP. CounterValue AVP. CounterValueBegin AVP. CounterValueBegin AVP. CounterValueEnd AVP. DestinationID AVP. DestinationIDData AVP. DestinationIDType AVP. EParameterE1 AVP. EParameterE3 AVP. EParameterE4 AVP. EParameterE4 AVP. EParameterE5 AVP. EParameterE6 AVP. EParameterE7 AVP. EParameterE7 AVP. EParameterE7 AVP. EParameterE7 AVP. EParameterE7 AVP. EParameterE7 AVP. EparameterE7 AVP. EparameterE7 AVP. EparameterE7 AVP. ExpiryTime AVP. Extension AVP. Extension AVP.	54 54 54 54 55 56 57
7.1.4.2.18 7.1.4.2.19 7.1.4.2.20 7.1.4.2.21 7.1.4.2.22 7.1.4.2.23 7.1.4.2.24 7.1.4.2.25 7.1.4.2.26 7.1.4.2.26 7.1.4.2.26 7.1.4.2.27 7.1.4.2.28 7.1.4.2.30 7.1.4.2.31 7.1.4.2.32 7.1.4.2.33 7.1.4.2.34 7.1.4.2.35 7.1.4.2.36 7.1.4.2.37 7.1.4.2.38 7.1.4.2.39 7.1.4.2.39 7.1.4.2.40	CounterChangePerSubsequentChargeableTimeUnitAfterSwitch AVP CounterExpiryDate AVP CounterID AVP CounterPrice AVP CounterTariff AVP CounterThreshold AVP CounterType AVP. CounterValue AVP CounterValueBegin AVP CounterValueBegin AVP CounterValueBegin AVP CounterValueBegin AVP DostinationID AVP DestinationID Data AVP DestinationIDData AVP EParameterE1 AVP EParameterE2 AVP. EParameterE3 AVP. EParameterE4 AVP. EParameterE5 AVP. EParameterE7 AVP. EParameterE7 AVP. EParameterE7 AVP. ExpiryTime AVP Extension AVP	54 54 54 54 54 55 55 55
7.1.4.2.18 7.1.4.2.19 7.1.4.2.20 7.1.4.2.21 7.1.4.2.22 7.1.4.2.23 7.1.4.2.24 7.1.4.2.25 7.1.4.2.26 7.1.4.2.26 7.1.4.2.26 7.1.4.2.27 7.1.4.2.28 7.1.4.2.29 7.1.4.2.30 7.1.4.2.31 7.1.4.2.32 7.1.4.2.33 7.1.4.2.34 7.1.4.2.35 7.1.4.2.35 7.1.4.2.36 7.1.4.2.37 7.1.4.2.38 7.1.4.2.39 7.1.4.2.40 7.1.4.2.41	CounterChangePerSubsequentChargeableTimeUnitAfterSwitch AVP CounterExpiryDate AVP CounterID AVP CounterPrice AVP CounterTariff AVP CounterTariff AVP CounterThreshold AVP CounterType AVP CounterValue AVP CounterValueBegin AVP CounterValueBegin AVP CounterValueChange AVP CounterValueChange AVP CounterValueAd AVP DestinationID AVP DestinationID Data AVP DestinationIDType AVP EParameterE1 AVP EParameterE2 AVP. EParameterE3 AVP. EParameterE3 AVP. EParameterE5 AVP. EParameterE5 AVP. EParameterE7 AVP. EParameterE7 AVP. EParameterE7 AVP. EParameterE7 AVP. ExpiryTime AVP. Extension AVP. FirstRequest AVP ImpactOnCounter AVP MinimalRequestedUnits AVP.	54 54 54 54 54 55 55 55
7.1.4.2.18 7.1.4.2.19 7.1.4.2.20 7.1.4.2.21 7.1.4.2.22 7.1.4.2.23 7.1.4.2.24 7.1.4.2.25 7.1.4.2.26 7.1.4.2.26 7.1.4.2.27 7.1.4.2.28 7.1.4.2.29 7.1.4.2.30 7.1.4.2.31 7.1.4.2.32 7.1.4.2.33 7.1.4.2.34 7.1.4.2.35 7.1.4.2.35 7.1.4.2.36 7.1.4.2.36 7.1.4.2.37 7.1.4.2.38 7.1.4.2.38 7.1.4.2.39 7.1.4.2.38 7.1.4.2.39 7.1.4.2.39 7.1.4.2.39 7.1.4.2.41 7.1.4.2.41	CounterChangePerSubsequentChargeableTimeUnitAfterSwitch AVP CounterExpiryDate AVP CounterID AVP CounterPrice AVP CounterTariff AVP CounterThreshold AVP CounterType AVP. CounterValue AVP CounterValueBegin AVP CounterValueBegin AVP CounterValueBegin AVP CounterValueBegin AVP DostinationID AVP DestinationID Data AVP DestinationIDData AVP EParameterE1 AVP EParameterE2 AVP. EParameterE3 AVP. EParameterE4 AVP. EParameterE5 AVP. EParameterE7 AVP. EParameterE7 AVP. EParameterE7 AVP. ExpiryTime AVP Extension AVP	54 54 54 54 54 55 55 55
7.1.4.2.18 7.1.4.2.19 7.1.4.2.20 7.1.4.2.21 7.1.4.2.22 7.1.4.2.23 7.1.4.2.24 7.1.4.2.25 7.1.4.2.26 7.1.4.2.26 7.1.4.2.27 7.1.4.2.28 7.1.4.2.29 7.1.4.2.30 7.1.4.2.31 7.1.4.2.32 7.1.4.2.33 7.1.4.2.34 7.1.4.2.35 7.1.4.2.35 7.1.4.2.36 7.1.4.2.38 7.1.4.2.38 7.1.4.2.38 7.1.4.2.38 7.1.4.2.38 7.1.4.2.39 7.1.4.2.38 7.1.4.2.39 7.1.4.2.39 7.1.4.2.40 7.1.4.2.41 7.1.4.2.42 7.1.4.2.43	CounterChangePerSubsequentChargeableTimeUnitAfterSwitch AVP CounterExpiryDate AVP CounterID AVP CounterPrice AVP CounterTariff AVP CounterTariff AVP CounterThreshold AVP CounterType AVP CounterValue AVP CounterValueBegin AVP CounterValueBegin AVP CounterValueChange AVP CounterValueChange AVP CounterValueAd AVP DestinationID AVP DestinationID Data AVP DestinationIDType AVP EParameterE1 AVP EParameterE2 AVP. EParameterE3 AVP. EParameterE3 AVP. EParameterE5 AVP. EParameterE5 AVP. EParameterE7 AVP. EParameterE7 AVP. EParameterE7 AVP. EParameterE7 AVP. ExpiryTime AVP. Extension AVP. FirstRequest AVP ImpactOnCounter AVP MinimalRequestedUnits AVP.	54 54 54 54 54 55 55 55
7.1.4.2.18 7.1.4.2.19 7.1.4.2.20 7.1.4.2.21 7.1.4.2.22 7.1.4.2.23 7.1.4.2.24 7.1.4.2.25 7.1.4.2.26 7.1.4.2.26 7.1.4.2.27 7.1.4.2.28 7.1.4.2.29 7.1.4.2.30 7.1.4.2.31 7.1.4.2.32 7.1.4.2.33 7.1.4.2.34 7.1.4.2.35 7.1.4.2.35 7.1.4.2.36 7.1.4.2.37 7.1.4.2.38 7.1.4.2.38 7.1.4.2.39 7.1.4.2.38 7.1.4.2.39 7.1.4.2.38 7.1.4.2.39 7.1.4.2.41 7.1.4.2.41 7.1.4.2.41	CounterChangePerSubsequentChargeableTimeUnitAfterSwitch AVP CounterExpiryDate AVP CounterID AVP CounterPrice AVP CounterTariff AVP CounterThreshold AVP CounterType AVP CounterValue AVP CounterValueBegin AVP CounterValueBegin AVP CounterValueChange AVP CounterValueEnd AVP DestinationID AVP DestinationIDData AVP DestinationIDType AVP EParameterE1 AVP EParameterE2 AVP EParameterE3 AVP EParameterE5 AVP EParameterE5 AVP EParameterE7 AVP EParameterE7 AVP EParameterE7 AVP EparameterE7 AVP Extension AVP Extension AVP FirstRequest AVP ImpactOnCounter AVP MinimalRequestedUnits AVP MonetaryTariff AVP	$\begin{array}{cccccccccccccccccccccccccccccccccccc$
7.1.4.2.18 7.1.4.2.19 7.1.4.2.20 7.1.4.2.21 7.1.4.2.22 7.1.4.2.23 7.1.4.2.24 7.1.4.2.25 7.1.4.2.26 7.1.4.2.26 7.1.4.2.29 7.1.4.2.29 7.1.4.2.30 7.1.4.2.30 7.1.4.2.32 7.1.4.2.32 7.1.4.2.33 7.1.4.2.34 7.1.4.2.35 7.1.4.2.36 7.1.4.2.37 7.1.4.2.38 7.1.4.2.38 7.1.4.2.38 7.1.4.2.39 7.1.4.2.39 7.1.4.2.40 7.1.4.2.41 7.1.4.2.42 7.1.4.2.43 7.1.4.2.44 7.1.4.2.45	CounterChangePerSubsequentChargeableTimeUnitAfterSwitch AVP CounterExpiryDate AVP CounterID AVP CounterPrice AVP CounterTariff AVP CounterThreshold AVP CounterType AVP CounterValue AVP CounterValueBegin AVP CounterValueBegin AVP CounterValueChange AVP CounterValueEnd AVP DestinationID AVP DestinationID AVP DestinationIDType AVP EParameterE1 AVP EParameterE2 AVP EParameterE3 AVP EParameterE4 AVP EParameterE5 AVP EParameterE5 AVP EParameterE7 AVP EParameterE7 AVP EParameterE7 AVP EParameterE7 AVP EparameterE7 AVP EParameterE7 AVP EParameterE7 AVP Extension AVP FirstRequest AVP ImpactOnCounter AVP MinimalRequestedUnits AVP MonetaryTariff AVP	$\begin{array}{cccccccccccccccccccccccccccccccccccc$

7.1.4.2.49	RequestedCounter AVP	
7.1.4.2.50	RequestedCounter AVP RequestedUnits AVP	
7.1.4.2.51	RequestSubType AVP	
7.1.4.2.52	Service-Identifier AVP	
7.1.4.2.53	ServiceInformation AVP	
7.1.4.2.54	SetCounterTo AVP	
7.1.4.2.55	Subscription-Id AVP	
7.1.4.2.56	Subscription-Id-Data AVP	
7.1.4.2.57	Subscription-Id-Type AVP	
7.1.4.2.58	TariffSwitchTime AVP	
7.1.4.2.59	ValidUnits AVP	
7.2 OCS Ch	arging data records	
7.2.1 Gene	eral description	60
Annex A (inform	native): Change history	62
History		

Foreword

This Technical Specification has been produced by the 3rd Generation Partnership Project (3GPP).

The contents of the present document are subject to continuing work within the TSG and may change following formal TSG approval. Should the TSG modify the contents of the present document, it will be re-released by the TSG with an identifying change of release date and an increase in version number as follows:

Version x.y.z

where:

- x the first digit:
 - 1 presented to TSG for information;
 - 2 presented to TSG for approval;
 - 3 or greater indicates TSG approved document under change control.
- y the second digit is incremented for all changes of substance, i.e. technical enhancements, corrections, updates, etc.
- z the third digit is incremented when editorial only changes have been incorporated in the document.

1 Scope

The present document is part of a series of documents that specify charging functionality and charging management in GSM/UMTS networks. The GSM/UMTS core network charging architecture and principles are specified in 3GPP TS 32.240 [1], which provides an umbrella for other charging management documents that specify

- the content of the CDRs per domain and subsystem (offline charging);
- the content of real-time charging messages per domain / subsystem (online charging);
- the functionality of online and offline charging for those domains and subsystems;
- the interfaces that are used in the charging framework to transfer the charging information (i.e. CDRs or charging events).

The complete document structure for these TSs is defined in 3GPP TS 32.240 [1].

The present document covers all internal aspects of the Online Charging System (OCS). The document contains the architecture and functions of the OCS logical components and thereby derives the functionality of the OCS interfaces. A detailed specification of interfaces between the logical OCS components is also included. The functionality of the OCS, as described in the present document, applies to all charging domains (bearer, session and service).

The interfaces connecting to the OCS (e.g. Ro, CAP) are out of the scope of the present document.

NOTE: In the current release the present document is limited to the interface between the charging function and the Rating Function, namely Re.

All references, abbreviations, definitions, descriptions, principles and requirements, used in the present document, that are common across 3GPP TSs, are defined in 3GPP TR 21.905 [100]. Those that are common across charging management in GSM/UMTS domains or subsystems are provided in the umbrella document 3GPP TS 32.240 [1]. Finally, those items that are specific to the present document are defined exclusively in the present document.

2 References

The following documents contain provisions which, through reference in this text, constitute provisions of the present document.

- References are either specific (identified by date of publication, edition number, version number, etc.) or non-specific.
- For a specific reference, subsequent revisions do not apply.
- For a non-specific reference, the latest version applies. In the case of a reference to a 3GPP document (including a GSM document), a non-specific reference implicitly refers to the latest version of that document *in the same Release as the present document*.

a)	3GPP charging	specifications
----	----------------------	----------------

- [1] 3GPP TS 32.240: "Telecommunication management; Charging management; Charging Architecture and Principles".
- [2]-[9] Void.
- [10] 3GPP TS 32.250: "Telecommunication management; Charging management; Circuit Switched (CS) domain charging".
- [11] 3GPP TS 32.251: "Telecommunication management; Charging management; Packet Switched (PS) domain charging".
- [12] 3GPP TS 32.252: "Telecommunication management; Charging management; Wireless Local Area Network (WLAN) charging".

[13]-[19]	Void.
[20]	3GPP TS 32.260: "Telecommunication management; Charging management; IP Multimedia Subsystem (IMS) charging".
[21]-[29]	Void.
[30]	3GPP TS 32.270: "Telecommunication management; Charging management; Multimedia Messaging Service (MMS) charging".
[31]	3GPP TS 32.271: "Telecommunication management; Charging management; Location Services (LCS) charging".
[32]-[49]	Void.
[50]	3GPP TS 32.299: "Telecommunication management; Charging management; Diameter charging application".
[51]	3GPP TS 32.298: "Telecommunication management; Charging management; Charging Data Record (CDR) parameter description".
[52]	3GPP TS 32.297: "Telecommunication management; Charging management; Charging Data Records (CDR) file format and transfer".
[53]-[99]	Void.
b)	Common 3GPP specifications
[100]	3GPP TR 21.905: "Vocabulary for 3GPP Specifications".
[101]-[109]	Void.
c)	Other Domain and Service specific 3GPP / ETSI specifications
[200]	3GPP TR 32.815: "Online Charging System (OCS) architecture study".
[201]	3GPP TS 22.024: "Description of Charge Advice Information (CAI)".
[202]	3GPP TS 23.078: "Customized Applications for Mobile network Enhanced Logic (CAMEL) Phase 4 - Stage 2".
[203]	3GPP TS 23.003: "Numbering, addressing and identification".
[204]	3GPP TS 29.002: "Mobile Application Part (MAP) specification".
[205]-[299]	Void.
[203]-[277]	volu.
d)	Relevant ITU Recommendations
d)	Relevant ITU Recommendations
d) [300]-[399]	Relevant ITU Recommendations Void.
d) [300]-[399] e)	Relevant ITU Recommendations Void. Relevant IETF RFCs

3 Definitions, symbols and abbreviations

3.1 Definitions

For the purposes of the present document, the terms and definitions given in 3GPP TR 21.905 [100], 3GPP TS 32.240 [1] and the following apply:

account: structure residing in the OCS for holding dynamic subscriber data with monetary equivalence. Accounts may have a currency or a unit type. As opposed to bank accounts, transaction history is not necessarily kept in the OCS account data structure.

account balance: the current value of an account of service usage.

chargeable event: activity utilizing telecommunications network resources and related services for:

- user to user communication (e.g. a single call, a data communication session or a short message); or
- user to network communication (e.g. service profile administration); or
- inter-network communication (e.g. transferring calls, signalling, or short messages); or
- mobility (e.g. roaming or inter-system handover); and
- that the network operator may want to charge for.

As a minimum, a chargeable event characterises the resource / service usage and indicates the identity of the involved end user(s).

charging: a function within the telecommunications network and the associated OCS/BD components whereby information related to a chargeable event is collected, formatted, transferred and evaluated in order to make it possible to determine usage for which the charged party may be billed (offline charging) or the subscribers account balance may be debited (online charging).

counter: temporary aggregation of units of service usage or monetary units, which may be in relation to subscriber contractual terms (e.g. number of used SMS per day or number of free minutes per month). These form the basis for any type of loyalty program like discounts or bonus.

domain: part of a communication network that provides services using a certain technology

offline charging: charging mechanism where charging information does not affect, in real-time, the service rendered

online charging: charging mechanism where charging information can affect, in real-time, the service rendered and therefore a direct interaction of the charging mechanism with session/service control is required

tariff: set of parameters defining the network utilization charges for the use of a particular bearer / session / service

3.2 Symbols

For the purposes of the present document, the following symbols apply:

- Bo Offline Charging Reference Point towards the operator's post-processing system
- Ga Reference point for CDR transfer between a CDF and the CGF
- Rc Online Charging Reference Point towards the Account Balance Management Function
- Re Online Charging Reference Point towards the Rating Function
- Ro Online Charging Reference Point towards the online charging functions (EBCF, SBCF)
- Rr Online Charging Reference Point towards an external account recharging server

3.3 Abbreviations

For the purposes of the present document, the following abbreviations apply:

APN	Access Point Name
AoC	Advice of Charge
CAMEL	Customized Applications for Mobile network Enhanced Logic
CAP	CAMEL Application Part
CCA	Credit Control Answer
CCR	Credit Control Request
CDF	Charging Data Function
CDR	Charging Data Record
CGF	Charging Gateway Function
CS	Circuit Switched
CSCF	Call Session Control Function
EBCF	Event Based Charging Function
ECUR	Event Charging with Unit Reservation
GGSN	Gateway GPRS Support Node
GMLC	Gateway Mobile Location Center
GPRS	General Packet Radio Service
HTTP	HyperText Transfer Protocol
IEC	Immediate Event Charging
IMS	IP Multimedia core network Subsystem
IMSI	International Mobile Subscriber Identity
IP	Internet Protocol
ISC	IMS Service Control
ISDN	Integrated Services Digital Network
LCS	LoCation Services
MAP	Mobile Application Part
MMS	Multimedia Messaging Service
MSC	Mobile Services Switching Centre
MSISDN	Mobile Station ISDN number
MVNO	Mobile Virtual Network Operator
OCF	Online Charging Function
OCS	Online Charging System
PRQ	PriceRequest
PRS	PriceResponse
PS	Packet-Switched
QoS	Quality of Service
RF	Rating Function
SBCF	Session Based Charging Function
SGSN	Serving GPRS Support Node
SIP	Session Initiation Protocol
SMS	Short Message Service
SUQ	ServiceUsageRequest
SUS	ServiceUsageResponse
TPF	Traffic Plane Function
TRQ	TariffRequest
TRS	TariffResponse
URL	Uniform Resource Locator
WLAN	Wireless Local Area Network

4 Required functionality of the OCS

The Online Charging System (OCS) shall support mechanisms for:

- online bearer charging towards access / core network entities (e.g. SGSN, GGSN, IP Flow Handler, WLAN). Online charging interfaces to be supported are Ro and CAP;
- online charging of applications/services that are provided to subscribers via service nodes (outside the core network) e.g. MMS and LCS. The online charging interface to be supported is Ro;
- IMS online charging. Online charging interface to be supported is Ro;
- correlation of bearer, service and IMS charging;
- account balance management towards external account management servers e.g. recharge server, hot billing server;
- generation of Charging Data Records (CDRs) and their transfer to the operator's post-processing system.

To support these requirements, the functions listed below are necessary in the OCS:

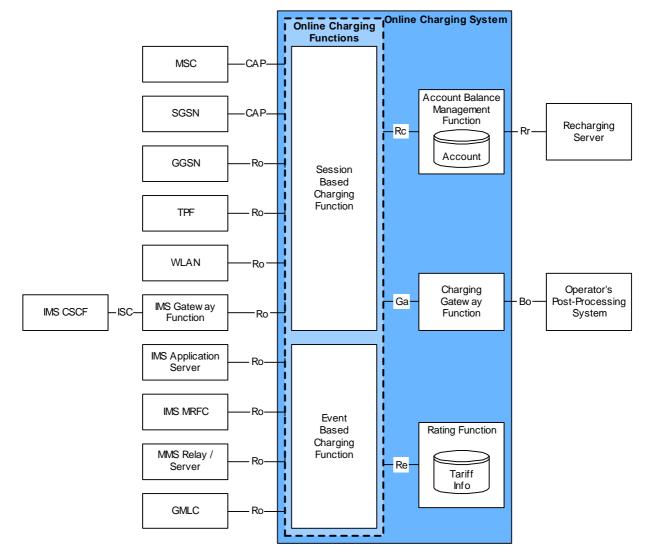
- 1. rating (before and/or after service consumption):
 - unit determination: calculation and reservation of a number of session-related non-monetary units (service units, data volume, time and events);
 - price determination: calculation of monetary units (price) for a given number of non-monetary units;
 - tariff determination: determination of tariff information based on the subscribers contractual terms and service being requested (e.g. e-parameters for AoC);
 - get/set counters applicable for rating (alternatively these counters can be here or in the subscriber account balance management; for further details refer to subclause 5.2.2).
- 2. subscriber account balance management:
 - check account balance;
 - account balance update (credit/debit);
 - account balance reservation;
 - get/set counters;
 - get/set expiry date of the (prepaid) account (optional).
- 3. charging transaction control:
 - perform charging control on request basis for bearer and events/services;
 - immediate charging and charging with reservation;
 - generation of charging information/CDR per charging transaction.
- 4. correlation function: for further study in later releases.

5 Architectural concept

5.1 Architecture reference model for online charging

The reference architecture model below (see figure 5-1) is based on 3GPP TR 32.815 [200]. The architecture is designed to support online charging mechanisms for bearer charging, service charging and IMS charging.

Figure 5-1 shows the OCS in the framework of the overall charging architecture as defined in 3GPP TS 32.240 [1]. The present document covers only the OCS internal architecture (i.e. the blue box in figure 5-1).



- NOTE 1: The Rc, Re and Ga reference points connect both Online Charging Functions (i.e. the Session Based Charging Function and the Event Based Charging Function) with the Account Balance Management Function, the Rating Function and the Charging Gateway Function.
- NOTE 2: The support of ISC as charging interface towards IMS CSCF requires additional functionality to be provided by the OCS. The support of Ro as charging interface towards OCS requires additional functionality to be provided by the IMS CSCF.
- NOTE 3: Only network entities covered in 3GPP Rel. 6 are depicted. Other network entities may be connected to the OCS, but these are out of scope for the current release.

Figure 5-1: Online charging system

Towards the SGSN, the OCS or a separate function could provide a translation between CAP and Ro. This is beyond the scope of the present document.

The GGSN may have an integrated TPF. In this case, the TPF may be used for all interactions between GGSN and OCS, for details refer to TS 32.251 [11].

For architectural details on the Ro reference point between WLAN and OCS, refer to TS 32.252 [12].

The Session Based Charging Function (SBCF) performs session based charging on the bearer level using the CAP interface towards MSC and SGSN, and the Ro reference point towards other network elements. The Session Based Charging Function (SBCF) also performs session based charging on the subsystem level (i.e. IMS session charging) using the Ro reference point towards the IMS CSCF. Whether the CSCF is directly connected to the OCS or via a gateway (IMS Gateway Function) is beyond the scope of the present document.

The Event Based Charging Function (EBCF) performs event-based charging using the CAP interface towards MSC and SGSN (e.g. for charging of SMS), and the Ro reference point towards other network elements.

The Rating Function and the Account Balance Management Function are described in clause 4. The Re reference point allows the interaction between the Online Charging Functions (SBCF, EBCF) and the Rating Function.

The Rc reference point allows the interaction between the Online Charging Functions (SBCF, EBCF) and the Account Balance Management Function to access the subscribers account balance.

The Ga reference point allows the collection and transfer of charging information from the Charging Data Functions (CDF) to the Charging Gateway Function (CGF). In the context of online charging, the CDFs are always integrated into the Online Charging Functions (SBCF, EBCF). Whether the CGF is also integrated into the Online Charging Functions, or whether it is a separate function inside the OCS, or whether it is an external function outside the OCS is not defined in this 3GPP release.

The Bo reference point allows the transfer of charging information from the Charging Gateway Function to the operator's post-processing system as the OCS variant of the Bx interface description in 3GPP TS 32.297 [52].

The Rr reference point allows the interaction between the Account Balance Management Function and an external recharging server.

There may be other external systems connected to the OCS (e.g. hot billing server). These systems are not considered in the present document.

5.2 Functions within the OCS

5.2.1 Online Charging Functions

5.2.1.1 Event Based Charging Function

The Event Based Charging Function (EBCF) performs event based charging and credit control (e.g. content charging):

- on the bearer level, based on bearer usage requests received from the network. It controls the bearer usage in the network, e.g. SMS;
- on a subsystem level, based on session resource usage requests received from the network (e.g. the IMS MRFC). It controls the resource availability in network, e.g. it has the ability to grant or deny the resource usage;
- on service level, based on application server requests received from the network (e.g. an IMS application server or MMS relay server). It controls the application service availability in the network, e.g. it has the ability to grant or deny the service usage in the network.

It communicates with the Rating Function in order to determine the value of the requested service usage. It communicates with the Account Balance Management Function to query and update the subscribers' account and counters status (counters are not applicable if a class "B" Rating Function is used).

5.2.1.2 Session Based Charging Function

The Session Based Charging Function (SBCF) performs session based charging and credit control:

- on the bearer level, based on bearer usage requests received from the network. It controls the bearer usage in the network, e.g. in terms of time or volume granted;
- on the subsystem level, based on session resource usage requests received from the network (e.g. the IMS CSCF). It controls sessions in the network, e.g. it has the ability to grant or deny a session setup request and to terminate an existing session;
- on the service level, based on service usage requests received from the network. It controls service availability in the network, e.g. it has the ability to grant or deny a usage of a service.

It communicates with the Rating Function in order to determine the value of the requested bearer resources or the requested session. It communicates with the Account Balance Management Function to query and update the subscribers' account and counters status (counters are not applicable if a class "B" Rating Function is used).

5.2.2 Rating Function

The Rating Function performs both monetary and non-monetary unit determination (rating). It provides the following functionalities:

- Rating for network- and external services and applications (session, service, event) before and after service delivery;
- Cross-product and cross-channel discounts, benefits and allowances.

The Rating Function must be able to handle a wide variety of rateable instances, such as:

- Rating of volume (in terms of granted units or money, e.g. based on charging initiated by an access network entity);
- Rating of time (in terms of granted units or money, e.g. based on charging initiated by a SIP application);
- Rating of events (e.g. based on charging of web content or MMS).

The Rating Function includes the determination of the tariff or the price of a chargeable event; examples include the price of a call minute, data volume, multimedia session, Web content, etc.

Upon receipt of a rate request (price or tariff request) from the Charging Function, the Rating Function:

- Evaluates the request. Rate requests include various rating parameters such as service identifier, subscriber reference, network identification, user location, service usage time, transferred data volume, etc.
- Determines the applicable price or tariff model and returns it to the Charging Function.

To support the online rating process, the Rating Function needs counters. The counters may be maintained by the Rating Function or by the Account Balance Management function. A Rating Function that does not maintain counters will be marked as class "A" Rating Function. A Rating Function that maintains counters will be marked as class "B" Rating Function.

5.2.3 Account Balance Management Function

Not specified in the present document.

6 Functionalities and Message Flows

6.1 Reference Point Required Functionality

6.1.1 Re Reference Point (EBCF, SBCF - Rating Function)

6.1.1.1 Functionality for class "A" Rating Function

The following applies with respect to the Rating Interface:

- The Rating Function will potentially cover all rating scenarios for all charging levels (bearer, session and service) and all payment channels (prepaid and postpaid).
- The Rating Function will cover the methods **PriceRequest** and **TariffRequest**.
- The Rating Function will operate in a stateless way on a per request basis. No context or state is stored internally.
- The Rating Function will not modify accounts or bonus counters directly. Instead it passes the corresponding information (instruction how to modify counters) as part of the response. Details are explained in the next subsection.
- The Rating Interface is an interface in a trusted environment. Session handling, transaction control or authentication / authorization are not required.
- No records are written by the Rating Function. Thus billing relevant information is part of the response.

Resulting from these requirements following functionality of Re reference point is proposed:

- Basic methods:
 - Price Request (to calculate a price for given service usage);
 - Tariff Request (to request a tariff that is applicable, e.g. e-parameters).
- Additional supported functionalities:
 - Discounts by use of consumer specific counters;
 - Loyalty programs;
 - Taxes;
 - Detailed information for use during invoice generation.

Depending on the service or product offered and on the customer's contract, the Rating Function supports the following methods:

- **PriceRequest**: Determination of a price for the execution of a service or the delivery of a good. From the rating perspective this is the same method if run before delivery (e.g. for balance check or AoC), after delivery (postrating for charging) or even later in a rerating process. The same method applies for one-time or recurrent charges. The PriceRequest is used by the EBCF.
- **TariffRequest**: Determination of a tariff for a given service. This method is used, e.g., for voice calls, where eparameters are returned by the Rating Function. Based on the tariff (e-parameters) the charging function calculates either the amount of units for a given price or the price for a given number of units. The method can also be used for various other services. The TariffRequest is used by the SBCF.

Input for Rating:

• Rating Request Type: Price Request, Tariff Request.

- Service-specific data: Service-ID, Time/Date of Service usage, QoS, etc.
- Subscriber-specific static data: Subscriber-ID, Partner-ID (e.g. MVNO, merchant), additional tariff information (e.g. "Friends & Family" list), other static data.
- Subscriber specific dynamic data: Account Balances incl. units/currency (money, loyalty), Subscriber Counters (e.g. Service-Type (SMS/MMS/Volume/Time) used per time-unit (day/week/month/year), other dynamic data).

Output of Rating:

- Rating Request Type Response: Price or Service units or Tariff incl. tariff switch information (e-parameters, Tariff Switch Time (absolute time/duration), etc.);
- Charge and Recharge Information: Value for accounts and Subscriber Counters (e.g. charge money, recharge loyalty accounts);
- Tax information;
- Detailed information to be used for invoice generation.

6.1.1.1.1 Class "A" Counter Handling

As defined in subsection 5.2.2, if a class "A" Rating Function is used, counters reside in the Account Balance Management Function. The Charging Functions fetch the counters from the Account Balance Management Function over the Rc Reference Point at the beginning of an online charging session, together with the account balance. The counter values are passed on to the Rating Function in the PriceRequest or TariffRequest method over the Re Reference Point. On the Re Reference Point, counters have to be supported in a very generic way in order to support the use of counters in the largest possible variety of call scenarios. The structure of counter elements on the Re interface is defined in section 7 of this document.

In the Rating Request, the Charging Function will inform the Rating Function about the current value and the expiry date of all applicable counters.

In the Rating Response, the Rating Function may instruct the Charging Function to modify counters. The following kinds of counter manipulation are supported:

- increase or decrease one or more specified counters with a specified value, once for this online charging session;
- increase or decrease one or more specified counters with a specified value per consumed service unit;
- increase or decrease one or more specified counters with a specified value per charged unit (i.e. a charged unit as defined by the e-parameters E2, E6, or E7); the specified value and the e-parameters may change due to a tariff switch;
- set one or more specified counters explicitly to a specified value; this instruction can be used to reset counters; if the specified counter does not exist, the Charging Function shall create this counter in the Account Balance Management Function; hence, using this instruction, the Rating Function can trigger the creation of new counters;
- set a counter threshold for one or more specified counters; when a threshold is reached, the tariff information from the Rating Response message expires, and the Charging Function shall send a new Rating Request message towards the Rating Function;
- set the expiry date of one or more specified counters.

Additionally, the Rating Function may give the following information to the Charging Function:

• a list of counters, which are applicable to the present online charging session; the Charging Function shall include only these counters in subsequent rating requests within this session; the list of applicable counters can be modified by the Rating Function in each Rating Response; the purpose of this information is to reduce load on the Re-interface.

Note that from a principal point of view, in class "A" the account balance can be considered as a special kind of counter: It resides in the Account Balance Management Function, it has a current value and an expiry date, and it will

be modified during an online charging session by the Charging Function according to resource usage and according to information received from the Rating Function.

6.1.1.2 Functionality for class "B" Rating Function

If class "B" Rating Function is chosen, i.e. counters are maintained in the Rating Function, then the Re Reference Point is modified with respect to the previous clause in the following way:

- the Rating Function has to become statefull;
- the Rating Function has to modify counters directly;
- the Rating Function has to handle sessions / has to support transaction control;
- the PriceRequest and TariffRequest have to support reservations;
- **TariffRequest**: Determination of a tariff and price for a given session oriented service. This method is used, e.g., for voice calls, where e-parameters are returned by the Rating Function. At the beginning or during the session, the Rating Function receives requested service units and returns the tariff information (e-parameters). The charging function can grant the requested units or recalculate the granted units based on the returned tariff and the account balance. At the end of the session, the Rating Function returns the conclusive price of the consumed service. The method can also be used for various other services. The TariffRequest is used by the SBCF.

Scenarios involving granted units may be covered via a TariffRequest or by the Class "B" Rating Function directly. The handling of the first case is part of the charging function. For the latter case the Re interface offers a special request type:

• ServiceUsageRequest: This type of request, also called backward rating, determines the amount of units of a given service given the price. The ServiceUsageRequest is useful (but not limited) in the case where the subscriber's price plan is formed in usage per monetary units amount (e.g. 45 seconds per 100 Yen). Since the basic requirements are covered by the former requests, this request is optional.

6.1.2 Rc Reference Point (EBCF, SBCF - Account Balance Management Function)

To be defined in a later release.

6.2 Re Message Flows

This subclause describes message flows for the Re Reference Point by explaining example online charging sessions (i.e. credit control sessions on the Ro interface or CAP dialogues).

On the interface towards the serving network nodes (i.e. Ro, CAP) the generic message names "online charging request" and "online charging response" are used. These generic names should be mapped to real messages depending on the type of interface as indicated in the following table.

generic name	Ro Interface	CAP Interface
online charging	Credit Control Request	first message, initiating the charging dialogue:
request	(CCR)	Initial DP,
		Initial DP GPRS,
		Initial DP SMS
		subsequent messages:
		 Apply Charging Report, Event Report BCSM,
		 Apply Charging Report GPRS, Event Report GPRS,
		Event Report SMS
online charging	Credit Control Answer	 Apply Charging, Request Report BCSM Event (+ Connect /
response	(CCA)	Continue),
		 Apply Charging GPRS, Request Report GPRS Event (+ Connect GPRS /
		Continue GPRS),
		Request Report SMS Event, Connect SMS, Continue SMS

For details on the CAP messages and message flows, refer to 3GPP TS 23.078 [202].

In addition to the differences between a class "A" and a class "B" Rating Function as described in the previous subclause, the Re message flows of both classes differ from a principal point of view as follows:

- In class "A", a TariffRequest is sent by the ChargingFunction only when an online charging request is received from the network, *and* no valid tariff is known (i.e. at the beginning of an online charging session or after tariff expiry). Therefore, distinction between different scenarios in the following description is necessary.
- In class "B", a TariffRequest is sent by the ChargingFunction after every online charging request received from the network. Therefore, no distinction between different TariffRequest scenarios is necessary.

6.2.1 Class "A" Rating Function Message Flows

6.2.1.1 PriceRequest method

The PriceRequest method is used only for event based charging, i.e. only the EBCF uses this method.

According to 3GPP TS 32.299 [50], two different scenarios need to be distinguished, the Immediate Event Charging (IEC) and the Event Charging with Unit Reservation (ECUR).

Both scenarios in this section describe the case where the EBCF invokes the PriceRequest method for charging or Advice of Charge.

6.2.1.1.1 PriceRequest scenario with Immediate Charging

Figure 6-1 describes the case where the EBCF invokes the PriceRequest method in an Immediate Event Charging (IEC) scenario.

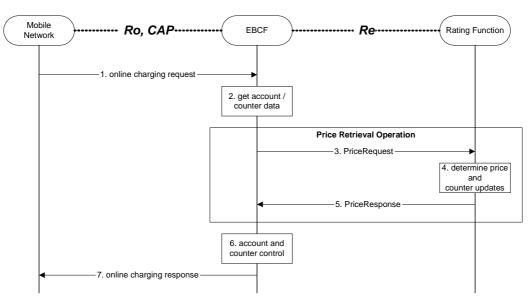


Figure 6-1 : Price Request Method with immediate charging

- Step 1: The EBCF receives an online charging request for a certain event/service.
 Step 2: The EBCF requests account and counter information for the subscriber from the Account Balance Management Function.
 Step 3: Upon receipt of this data, the EBCF sends a price request to the Rating Function in order to determine the price of the desired service. Note that this scenario assumes that the EBCF has not received any service cost information in the online charging request.
 Step 4: The Rating Function calculates the price and counter updates for the given service according to the service and subscriber specific information included in the request.
- Step 5: The calculated price and counter updates are returned to the EBCF.
- Step 6: The EBCF continues event charging and performs account and counter control (i.e. it checks and adjusts the account and counter values).

3GPP TS 32.296 version 6.0.0 Release 6

19

Step 7: The EBCF sends the appropriate online charging response.

If the Price Request Method with immediate charging is used, the service delivery may occur before or after the online charging dialogue.

In addition to the price, the PriceResponse may also include "Basic Price". This may be used e.g. to realize a basic fee, that is applicable once per day/week/month, if a certain service is used. Note that the Basic Price may be service specific. The EBCF has to include the timestamp of the last charging of the Basic Price in the PriceRequest, if the Basic Price is applicable. This handling applies also for the PriceRequest scenario with Unit Reservation as described in the following subsection.

6.2.1.1.2 PriceRequest scenario with Unit Reservation

Figure 6-2 describes the case where the EBCF invokes the PriceRequest method in an Event Charging with Unit Reservation (ECUR) scenario.

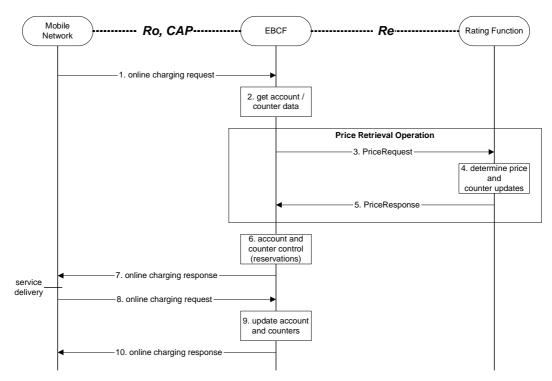


Figure 6-2: Price Request Method with unit reservation

Step 1:	The EBCF receives an online charging request for a certain event/service.
Step 2:	The EBCF requests account and counter information for the subscriber from the Account Balance
	Management Function.
Step 3:	Upon receipt of this data, the EBCF sends a price request to the Rating Function in order to
	determine the price of the desired service. Note that this scenario assumes that the EBCF has not
	received any service cost information in the online charging request.
Step 4:	The Rating Function calculates the price and counter updates for the given service according to the
	service and subscriber specific information included in the request.
Step 5:	The calculated price and counter updates are returned to the EBCF.
Step 6:	The EBCF continues event charging and performs account and counter control (i.e. it makes
-	reservations for the requested service).
Step 7:	The EBCF sends the appropriate online charging response (i.e. it grants or denies service delivery).
Step 8:	After service delivery, the serving network node sends an indication of successful (or
-	unsuccessful) service delivery to the EBCF.
Step 9:	The EBCF performs account and counter control (i.e. it adjusts the account and counter values
	accordingly).
Step 10:	Finally, the EBCF sends an acknowledgment message to the serving network node in order to
*	terminate the online charging dialogue.

If the second online charging request (step 8) contains updated information about the consumed service, a second Price Retrieval Operation may occur between step 8 and step 9, i.e. the EBCF may send a second PriceRequest containing the updated information to the Rating Function. The Rating Function will send an appropriate PriceResponse, and the information contained in this second PriceResponse may be used by the EBCF for account and counter control (step 9).

6.2.1.2 TariffRequest method

The TariffRequest method is used for bearer charging and IMS session charging, i.e. only the SBCF uses this method.

All scenarios in this section describe the case where the SBCF invokes the tariffRequest method for charging or Advice of Charge. All scenarios are valid independent of the type of applicable "units" (i.e. for both, time or volume).

In the context of bearer charging or session charging, only the Event Charging with Unit Reservation (ECUR) (3GPP 32.299 [50]) is relevant. Therefore, only ECUR is considered in this section.

6.2.1.2.1 Basic TariffRequest scenario

Figure 6-3 shows a basic message flow for the tariff request method.

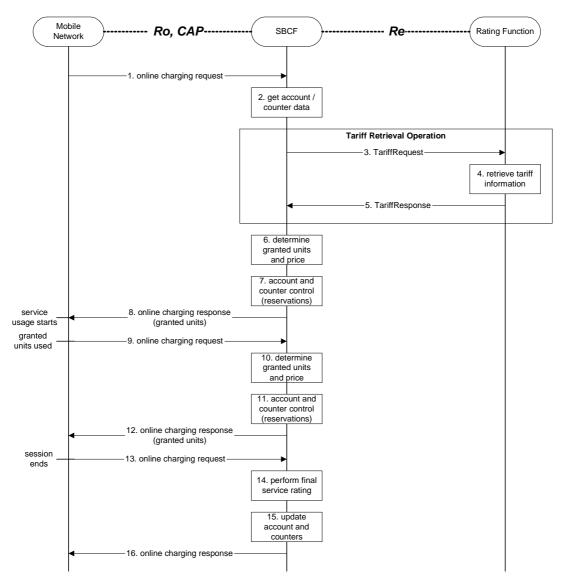


Figure 6-3: Basic Tariff request method

Step 1:The SBCF receives an online charging request referring to an MS's bearer/session resource usage.Step 2:The SBCF requests account and counter information for the subscriber from the Account Balance
Management Function.

3GPP TS 32.296 version 6.0.0 Release 6

Step 3:	Upon receipt of this data, the SBCF requests tariff information applicable for this bearer/session.
Step 4:	The Rating Function retrieves the appropriate tariff to be applied for the bearer/session.
Step 5:	The Rating Function returns the tariff information to the SBCF.
Step 6:	Based on the received tariff information, the SBCF determines the granted units and the price.
Step 7:	The SBCF continues bearer/session charging and performs account and counters control (i.e. it makes reservations).
Step 8:	Assuming successful account control, the SBCF returns the granted units to the requesting network
	element. Service usage can start immediately or later.
Step 9:	When the granted units have been used, a new request is send from the serving network element to the SBCF.
Step 10:	This time the SBCF can directly determine the granted units and the price.
Step 11:	The SBCF performs account and counter control (i.e. it makes reservations).
Step 12:	Again, assuming successful account control, a positive acknowledgment (including granted units) is returned to the network entity.
Step 13:	The MS terminates bearer/session usage. The used units are sent to the SBCF.
Step 14:	The SBCF performs final rating for the consumed bearer/session resources.
Step 15:	The SBCF adjusts the account and counters accordingly.
Step 16:	Finally, the SBCF sends an acknowledgment message to the serving network node in order to terminate the online charging dialogue.

In this basic scenario only one request to the Rating Function is needed during the whole online charging session.

The message flow in figure 6-3 is an example of an online charging session to illustrate the usage of the basic Tariff Request method on the Re interface. The sequence of steps 6-9 can be repeated multiple times (or they can be missing completely, if the session ends before the first quota of granted units is consumed).

If the SBCF detects that the account balance is not sufficient for a minimum number of granted units (in step 6 in the example), there will be no reservation (step 7 will be skipped), and the SBCF will deny the online charging request (in step 8), i.e. the service usage request will be rejected by the mobile network. The same handling applies if the account reservation fails (in step 7, 11). Note that this can only occur, if the account is modified independently of the current online charging session, e.g. due to several parallel online charging sessions. This handling of insufficient account balances applies for all class "A" TariffRequest scenarios, i.e. also for the following subsections.

This basic scenario assumes, that the tariff information is valid for the whole online charging session (i.e. the tariff is not affected by the amount of resources used, the time of day, etc.).

In addition to the tariff information, the TariffResponse may also include "Basic Price", that is deducted directly from the subscriber's account balance. This may be used e.g. to realize a basic fee, that is applicable once per day/week/month, if a certain service is used. Note that the Basic Price may be service specific. The SBCF has to include the timestamp of the last charging of the Basic Price in the TariffRequest, if the Basic Price is applicable. This handling applies for all class "A" TariffRequest scenarios, i.e. also for the following subsections.

6.2.1.2.2 TariffRequest Scenario with multiple Tariff Switches and Expiry Time

Figure 6-4 shows a message flow for the tariff request method with multiple tariff switches, i.e. the tariff will change at specified times, multiple times during the online charging session.

To allow for correct charging of this kind of scenarios, the rating function needs to make sure that all tariff information contained in a TariffResponse message expires between the next two tariff switches, i.e. between the tariff switch time that is defined within this TariffResponse message and the next subsequent tariff switch time. For this purpose, a parameter ExpiryTime is used. The ExpiryTime defines, how long the tariff information contained in the TariffResponse message is valid after the timestamp of the TariffRequest that triggered this response. For the handling of multiple tariff switches, it is recommended to set the ExpiryTime to the difference between the next two tariff switch times.

It should be noted that the ExpiryTime may also be used when *no* tariff switch is foreseen, to ensure a subsequent tariff retrieval operation after a specified time period has passed.

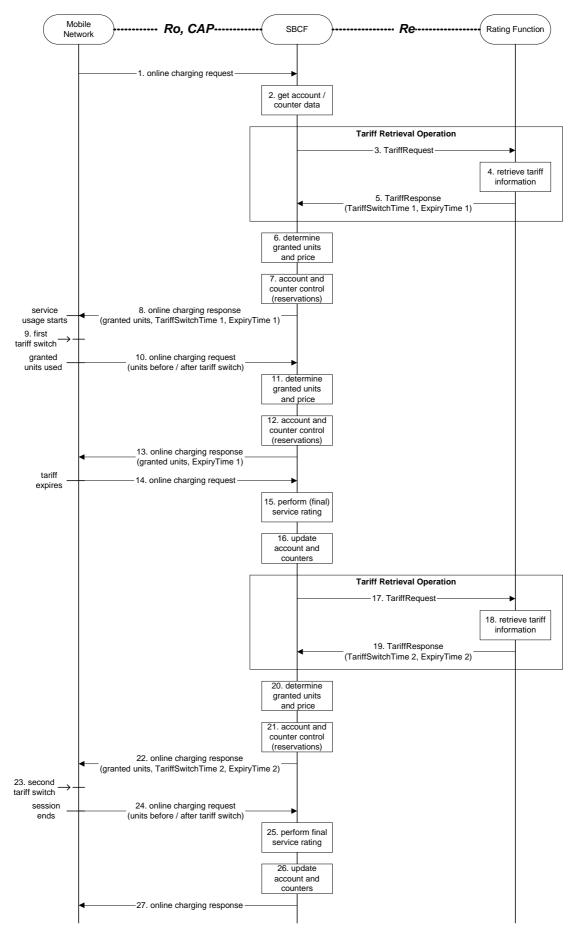


Figure 6-4: Tariff request method with multiple tariff switches

Step 1:	The SBCF receives an online charging request referring to an MS's bearer usage/session resource usage.
Step 2:	The SBCF requests account and counter information for the subscriber from the Account Balance Management Function.
Step 3:	Upon receipt of this data, the SBCF requests tariff information applicable for this bearer/session.
Step 4:	The Rating Function retrieves the appropriate tariff to be applied for the bearer/session.
Step 5:	The Rating Function returns the tariff information to the SBCF, including indication of an
Stop of	upcoming tariff switch and the appropriate expiry time.
Step 6:	Based on the received tariff information, the SBCF determines the granted units and the price.
Step 7:	The SBCF continues bearer/session charging and performs account and counter control (i.e. it
	makes reservations).
Step 8:	It returns the granted units, an indication of the upcoming tariff switch, and the expiry time to the
	requesting network element. Service usage can start immediately or later.
	If supported by the online charging response message, the SBCF may return two quota of granted
	units, one valid before the tariff switch, the other valid after the tariff switch.
Step 9:	The (first) tariff switch occurs in the network.
Step 10:	When the granted units have been used, a new request is send from the serving network element to
	the SBCF. The units used before and after the tariff switch are sent to the SBCF as separate values
	in this request.
Step 11:	Since the tariff information from the last TariffResponse (step 5) has not expired, the SBCF can
G. 10	directly determine the next granted units and the price.
Step 12:	The SBCF continues bearer/session charging and performs account and counter control (i.e. it
0, 10	makes reservations).
Step 13:	Again, assuming successful account control, a positive acknowledgment (including granted units and an indication of the expiry time) is returned to the requesting network element.
Step 14:	When the tariff expires (i.e. the expiry time is reached), a new request is send from the serving
	network element to the SBCF immediately. This request includes the number of units consumed so
	far.
Step 15:	The SBCF performs (final) rating for the bearer/session resources consumed so far.
Step 16:	The SBCF adjusts the account and counters accordingly.
Step 17:	The SBCF again requests tariff information applicable for the bearer/session.
Step 18:	The Rating Function retrieves the appropriate tariff to be applied for the bearer/session.
Step 19:	The Rating Function returns the tariff information to the SBCF, including indication of the next
St	upcoming tariff switch and the appropriate expiry time.
Step 20:	Based on the received tariff information, the SBCF determines the granted units and the price.
Step 21:	The SBCF continues bearer/session charging and performs account and counter control (i.e. it makes reservations).
Step 22:	It returns the granted units, an indication of the next upcoming tariff switch, and the expiry time to
5tep 22.	the requesting network element.
Step 23:	The (second) tariff switch occurs in the network.
Step 23: Step 24:	The MS terminates bearer/session usage. The units used before and after the (second) tariff switch
step 2 fr	are sent to the SBCF as separate values.
Step 25:	The SBCF performs final rating for the consumed bearer/session resources.
Step 26:	The SBCF adjusts the account and counters accordingly.
Step 27:	Finally, the SBCF sends an acknowledgment message to the serving network node in order to
T	terminate the online charging dialogue.

In this scenario one request to the Rating Function is needed for every tariff switch. No messages are sent at the time when a tariff switch occurs. The SBCF is informed about the units used before and after the tariff switch in the *first* online charging request, that is sent after the tariff switch has occurred (steps 10 and 24 in the example scenario). The handling when the tariff expires due to the parameter ExpiryTime is similar to the closing of one online charging session and the immediate starting of a new online charging session.

The message flow in figure 6-4 is an example of an online charging session to illustrate the usage of the Tariff Request method on the Re interface if handling of multiple tariff switches is required. Variations of this message flow will occur, depending on the exact times when the tariff switches occur, on the number of tariff switches during the online charging session, etc. Of course, it is also possible that the granted units are used in the network or that the session ends without the occurrence of a tariff switch.

If only *one* tariff switch is foreseen, the ExpiryTime parameter is not needed. In this case, the message flow will be identical to the basic scenario as described in subclause 6.2.1.2.1. A single tariff switch does not lead to any additional messages, nor does it require any additional handling in the SBCF.

6.2.1.2.3 TariffRequest Scenario with limited validity

Figure 6-5 shows a message flow for the tariff request method with limited validity, i.e. the tariff is only valid for a limited number of used service units (e.g. seconds, kbytes) or until a counter threshold is reached. This scenario applies e.g. for regressive tariffs or for the usage of free / discounted service units.

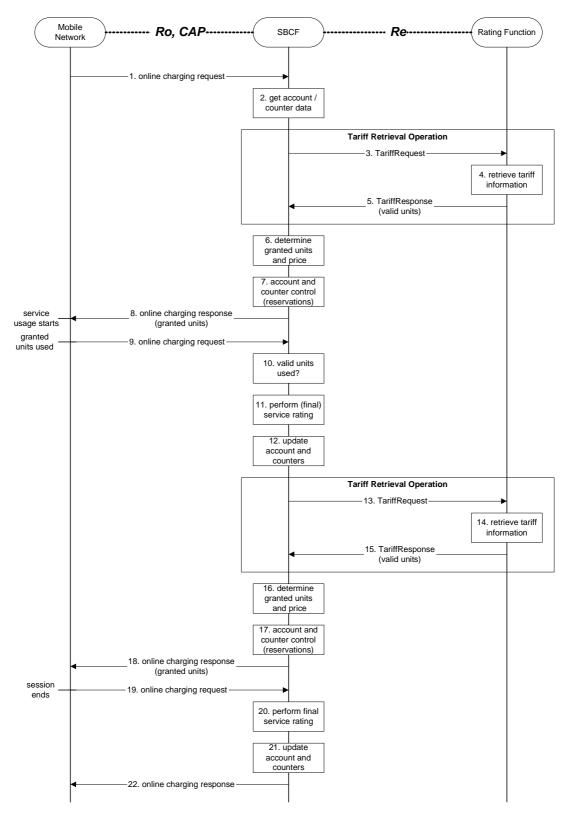


Figure 6-5: Tariff request method with valid units

Step 1:	The SBCF receives an online charging request referring to an MS's bearer usage/session resource
Stor 2.	usage.
Step 2:	The SBCF requests account and counter information for the subscriber from the Account Balance Management Function.
Step 3:	Upon receipt of this data, the SBCF requests tariff information applicable for this bearer/session.
Step 4:	The Rating Function retrieves the appropriate tariff to be applied for the bearer/session.
Step 5:	The Rating Function returns the tariff information to the SBCF, including indication of the number
1	of units for which this tariff is valid.
Step 6:	Based on the received tariff information, the SBCF determines the granted units and the price.
Step 7:	The SBCF continues bearer/session charging and performs account and counter control (i.e. it
	makes reservations).
Step 8:	It returns the granted units to the requesting network element. Service usage can start immediately
	or later. Note that the number of granted units is in general different from the number of "valid
	units" received from the Rating Function (i.e. the number of granted units can be smaller than the
Stop 0.	number of valid units). When the granted units have been used a new request is send from the serving network element to
Step 9:	When the granted units have been used, a new request is send from the serving network element to the SBCF.
Step 10:	The SBCF checks, whether all valid units have been used. If there are valid units left, the scenario
5100 10.	continues with step 6 again.
Step 11:	If all valid units have been used, the SBCF performs (final) rating for the bearer/session resources
1	consumed so far.
Step 12:	The SBCF adjusts the account and counters accordingly.
Step 13:	The SBCF again requests tariff information applicable for the bearer/session.
Step 14:	The Rating Function retrieves the appropriate tariff to be applied for the bearer/session.
Step 15:	The Rating Function returns the tariff information to the SBCF, including indication of the number
	of units for which this tariff is valid.
Step 16:	Based on the received tariff information, the SBCF determines the granted units and the price.
Step 17:	The SBCF continues bearer/session charging and performs account and counter control (i.e. it
Step 18:	makes reservations). It returns the granted units to the requesting network element.
Step 18: Step 19:	The MS terminates bearer/session usage. The used units are sent to the SBCF.
Step 19. Step 20:	The SBCF performs final rating for the consumed bearer/session resources.
Step 20: Step 21:	The SBCF adjusts the account and counters accordingly.
Step 22:	Finally, the SBCF sends an acknowledgment message to the serving network node in order to
1	terminate the online charging dialogue.

In this scenario two requests to the Rating Function are needed during the online charging session. In general, one additional request is needed, whenever a tariff expires (i.e. whenever the number of valid units has been consumed or whenever a counter threshold is reached). The handling when the number of valid units has been consumed is similar to the closing of one online charging session and the immediate starting of a new online charging session.

The message flow in figure 6-5 is an example of an online charging session to illustrate the usage of the Tariff Request method on the Re interface, if the tariff is valid only for a limited number of service units. The sequence of steps 6-10 can be repeated multiple times (as already indicated in step 6), and also the sequence of steps 6-15 can be repeated multiple times (i.e. including the complete consumption of valid units and a new request towards the Rating Function).

An optional optimization of the message flow with respect to service availability is as follows: If the Charging Function is informed about the tariff that is valid *after* all valid units have been used, the SBCF can send an online charging response and grant the usage of a limited amount of units based on the new tariff *immediately* after all valid units have been used (i.e. after step 10); in parallel, the SBCF requests new tariff information from the Rating Function as described above (steps 11 - 15); when the granted units have been used, the mobile network will send an online charging request to the SBCF, and processing continues in step 16 as described above.

A TariffRequest scenario with limited validity, where the tariff is only valid for a limited number of used service units, may also be combined with a tariff switch scenario (ref. subclause 6.2.1.2.2). Operators should take care, that proper interworking is ensured. In general it is recommended, that the first condition that leads to tariff expiry (i.e. expiry time or consumption of all valid units) shall lead to an account and counters update and trigger a new TariffRequest towards the RatingFunction if interworking between these scenarios needs to be ensured.

6.2.1.2.4 TariffRequest Scenario with unsolicited changes of session parameters

Figure 6-6 shows a message flow for the tariff request method in a scenario, where the tariff depends on the Quality of Service (QoS). In this case, a new tariff applies whenever the QualityOfService in the network changes. The QoS change is an example of an unsolicited change of charging relevant session parameters in the network.

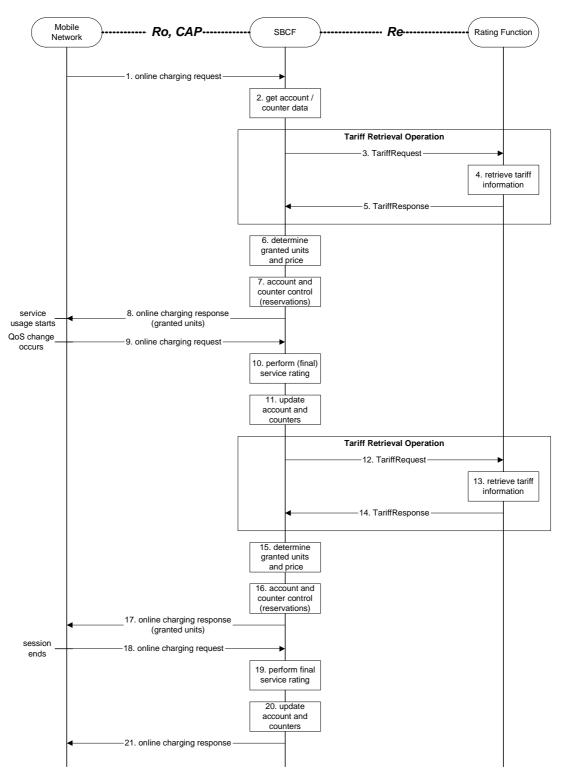


Figure 6-6: Tariff request method with charging based on QoS

Step 1: The SBCF receives an online charging request referring to an MS's bearer usage/session resource usage.

Step 2: The SBCF requests account and counter information for the subscriber from the Account Balance Management Function.

3GPP TS 32.296 version 6.0.0 Release 6

Step 3:	Upon receipt of this data, the SBCF requests tariff information applicable for this bearer/session.
Step 4:	The Rating Function retrieves the appropriate tariff to be applied for the bearer/session.
Step 5:	The Rating Function returns the tariff information to the SBCF.
Step 6:	Based on the received tariff information, the SBCF determines the granted units and the price.
Step 7:	The SBCF continues bearer/session charging and performs account and counter control (i.e. it makes reservations).
Step 8:	It returns the granted units to the requesting network element. Service usage can start immediately or later.
Step 9:	When a QoS change occurs in the network, a new request is send from the serving network
	element to the SBCF immediately. This request includes the number of units consumed so far.
Step 10:	The SBCF performs (final) rating for the bearer/session resources consumed so far.
Step 11:	The SBCF adjusts the account and counters accordingly.
Step 12:	The SBCF again requests tariff information applicable for the bearer/session. Note that the new
	(changed) QoS is included in this request.
Step 13:	The Rating Function retrieves the appropriate tariff to be applied for the bearer/session.
Step 14:	The Rating Function returns the tariff information to the SBCF.
Step 15:	Based on the received tariff information, the SBCF determines the granted units and the price.
Step 16:	The SBCF continues bearer/session charging and performs account and counter control (i.e. it
	makes reservations).
Step 17:	It returns the granted units to the requesting network element.
Step 18:	The MS terminates bearer/session usage. The used units are sent to the SBCF.
Step 19:	The SBCF performs final rating for the consumed bearer/session resources.
Step 20:	The SBCF adjusts the account and counters accordingly.
Step 21:	Finally, the SBCF sends an acknowledgment message to the serving network node in order to terminate the online charging dialogue.

In this scenario two requests to the Rating Function are needed during the online charging session. In general, one additional request is needed, whenever the QualityOfService changes in the network. A change in the QualityOfService is handled similar to the closing of one online charging session and the immediate starting of a new online charging session.

The message flow in figure 6-6 is an example of an online charging session to illustrate the usage of the Tariff Request method on the Re interface, if the tariff expires due to an unsolicited change of charging relevant session parameters in the mobile network. Besides a QualityOfService change, other events in the network that could cause a tariff expiry include e.g. a location change, an SGSN change, etc. Also, e.g. the sequence of steps 6-9 can be repeated multiple times (if no QoS change occurs and the granted units have been used in step 9), and also the sequence of steps 6-14 can be repeated multiple times (if multiple QoS changes occur).

6.2.2 Class "B" Rating Function Message Flows

6.2.2.1 PriceRequest method

The PriceRequest method is used only for event based charging, i.e. only the EBCF uses this method.

According to 3GPP TS 32.299 [50], two different scenarios need to be distinguished, the Immediate Event Charging (IEC) and the Event Charging with Unit Reservation (ECUR).

6.2.2.1.1 PriceRequest scenario with Immediate Charging

Figure 6-7 describes the case where the EBCF invokes the PriceRequest method in an Immediate Event Charging (IEC) scenario.

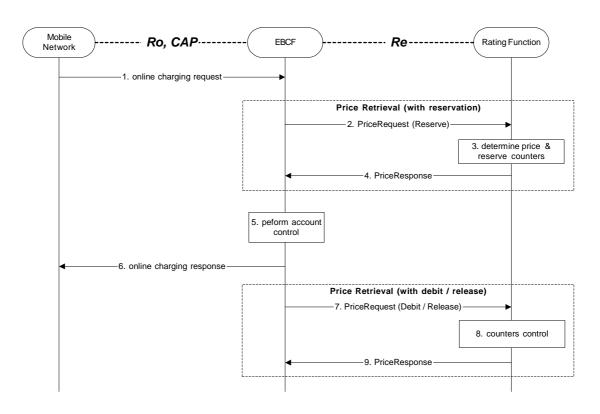


Figure 6-7: PriceRequest method with Immediate Charging

Step 1:	The EBCF receives an online charging request for a certain event/service.
Step 2:	The EBCF sends a price request with a reserve instruction to the Rating Function to determine the price of the desired service. Please note that this scenario assumes that the EBCF has not received any service cost information in the online charging request.
Step 3:	The Rating Function calculates the price and reserves the counters related to the given service according to the service and subscriber specific information included in the request.
Step 4:	The calculated price is returned to the EBCF.
Step 5:	The EBCF continues event charging and performs account control (i.e. it checks and adjusts the account balance).
Step 6:	The EBCF sends the appropriate online charging response (i.e. service granted or denied, based on the account control result).
Step 7:	Assuming a successful account control, the EBCF sends a price request with a debit instruction to the Rating Function. Otherwise, the EBCF sends a price request with a release instruction.
Step 8:	The Rating Function updates or releases counters as appropriate.
Step 9:	The Rating Function acknowledges the operation to the EBCF.

Note that from the network perspective there is immediate charging as described in 3GPP TS 32.299 [50], i.e. there is no reservation on the account balance. Nevertheless, internal reservations in the OCS on the counters may be involved as shown here.

6.2.2.1.2 PriceRequest scenario with Unit Reservation

Figure 6-8 describes the case where the EBCF invokes the PriceRequest method to make reservation but debits after service delivery. Two PriceRequests are always issued (Reserve & Debit).

The service parameters may be changed in the second request.

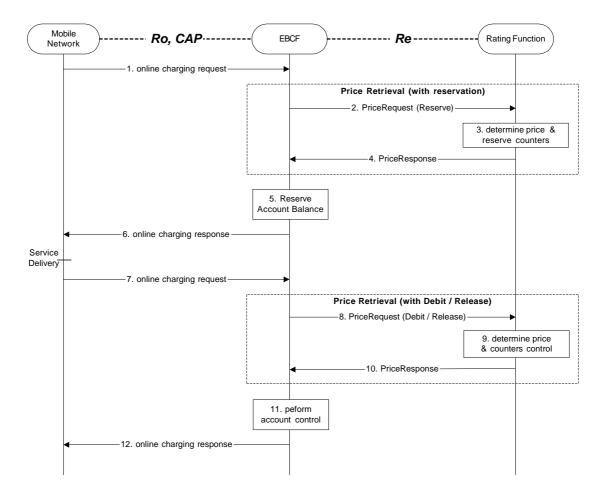


Figure 6-8: PriceRequest method with Unit Reservation

Step 1:	The EBCF receives an online charging request for a certain event/service.
Step 2:	The EBCF sends a price request with a reserve instruction to the Rating Function in order to
	determine the price of the desired service. Please note that this scenario assumes that the EBCF
	has not received any service cost information in the online charging request.
Step 3:	The Rating Function calculates the price and reserves the counters related to the given service
	according to the service and subscriber specific information included in the request and
Step 4:	the calculated price is returned to the EBCF.
Step 5:	The EBCF reserves the calculated price from the subscriber's account.
Step 6:	Upon successful reservation it grants the service usage or rejects the service if there is insufficient
	balance or if the reservation fails.
Step 7:	After service delivery, the serving network node sends an indication of successful (or
	unsuccessful) service delivery to the EBCF. (This step is omitted if the service was rejected in the
	previous step.)
Step 8:	Assuming a successful service delivery, the EBCF sends a price request with a debit instruction to
	the Rating Function. Please note that the request may contain updated information about the
	consumed service. If the service was rejected in step 6 or was not successfully delivered, the
	EBCF sends a price request with a release instruction instead.
Step 9:	The Rating Function re-calculates the price if needed and updates or releases the counters as
	necessary.
Step 10:	The final calculated price is returned to the EBCF if the service was delivered successfully.
	Otherwise a release acknowledgment is sent.
Step 11:	The EBCF performs account control, if applicable.
Step 12:	Finally, the EBCF sends an acknowledgment message to the serving network node in order to
	terminate the online charging dialogue, if the service was delivered successfully.

ETSI

6.2.2.2 TariffRequest method

The TariffRequest method is used for bearer charging and IMS session charging, i.e. only the SBCF uses this method.

All scenarios in this section describe the case where the SBCF invokes the tariffRequest method for charging or Advice of Charge. All scenarios are valid independent of the type of applicable "units" (i.e. for both, time or volume).

In the context of bearer charging or session charging, only the Session Charging with Unit Reservation (SCUR) (3GPP 32.299 [50]) is relevant. Therefore, only SCUR is considered in this section.

6.2.2.2.1 TariffRequest scenario with successful service delivery

Figure 6-9 describes the message flow for the tariff request method. The scenario describes the case where the SBCF invokes the tariffRequest method for charging several times during the same session, with successful reservation and service delivery.

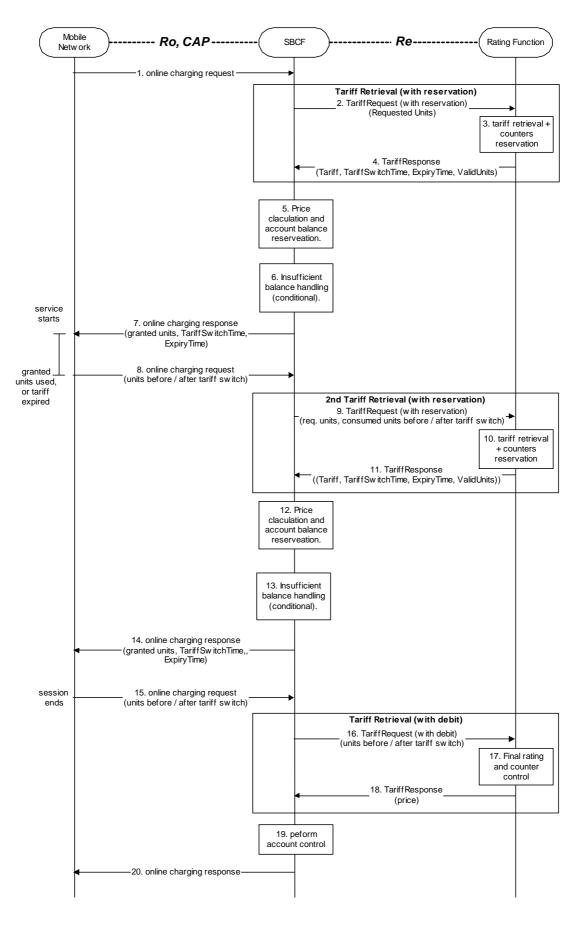


Figure 6-9: Tariff request scenario with successful service delivery

Step 1: Step 2:	The SBCF receives an online charging request referring to an MS's bearer/session usage. The SBCF requests tariff information applicable for this bearer/session. The initial amount of requested units is predetermined according to the operator policy. Note that the requested units are
	required for counters reservation in the Rating Function.
Step 3:	The Rating Function retrieves the appropriate tariff to be applied for the bearer/session and reserves counter values if needed.
Step 4:	The Rating Function returns the tariff information to the SBCF.
Step 5:	Based on the received tariff, the SBCF calculates the price. The SBCF performs account balance reservation.
Step 6:	If the reservation fails due to insufficient account balance, the SBCF recalculates the granted units and price based on the received tariff information and the available account balance. Note that the granted units are limited by the amount of requested units and the amount of valid units. The SBCF performs an adjusted account balance reservation.
Step 7:	Assuming a successful account balance reservation, the SBCF returns the granted units to the requesting network element. Otherwise, the service is being denied (see subclause 6.2.2.2.2 for details).
Step 8:	When the granted units have been used or the tariff has expired, a new request is send from the network element to the SBCF.
Step 9:	The SBCF requests another quota of requested units for the service. The amount of requested units can be optimized, based on the tariff information and account balance.
Step 10-14:	Repeat steps 3-7.
Step 15:	The session ends and a final charging request is issued with updated session details (e.g. exact session length).
Step 16:	The SBCF sends a final rating request with a debit instruction.
Step 17:	The Rating Function performs final rating for the consumed resources and adjusts the counters accordingly.
Step 18:	The Rating Function returns the final price to the SBCF.
Step 19:	Based on the received price, the SBCF performs final account control.
Step 20:	Finally, the SBCF sends an acknowledgment message to the serving network node in order to terminate the online charging dialogue.

In this scenario a tariff request message is send whenever an online charging request is received from the mobile network. The first tariff request message at the beginning of the session is marked "with reservation". The last tariff request at the end of the session is marked "with debit". Any number (0 or more) of tariff requests (marked "with reservation") can appear during the session. During the session steps 7-12 can be repeated multiple times. Between any repetitions of those sequences, the charging session parameters that are relevant for rating may change. The change can be solicited (e.g. tariff switch) or unsolicited (e.g. QoS change). The network element issues another charging request in those cases i.e. on expiry time if tariff switch occurred, when granted units are consumed or QoS is changed.

To allow for correct charging of this kind of scenarios, the rating function needs to make sure that all tariff information contained in a TariffResponse message expires between the next two tariff switches, i.e. between the tariff switch time that is defined within this TariffResponse message and the next subsequent tariff switch time. For this purpose, a parameter ExpiryTime is used. The ExpiryTime defines, how long the tariff information contained in the TariffResponse message is valid after the timestamp of the TariffRequest that triggered this response. For the handling of multiple tariff switches, it is recommended to set the ExpiryTime to the difference between the next two tariff switch times.

It should be noted that the ExpiryTime may also be used when *no* tariff switch is foreseen, to ensure a subsequent tariff retrieval operation after a specified time period has passed.

The tariff request message contains session, subscriber and service information, the number of the requested units (quota) from the service and information about the previously consumed service quota, as applicable.

In the first tariff request message, the number of the requested units is predetermined in the SBCF (e.g. according to the service; 15 Minutes for a data service as an example). The rating function retrieves the appropriate tariff, makes counters reservations and returns the tariff.

In subsequent tariff request messages, the charging function can take into account the account balance and the applied tariff and try to optimize the number of the requested units in order to minimize the number of tariff retrievals. The charging function sends information on both, the passed quota and the new quota. Specifically, when a tariff switch occurred, the charging function shall pass the consumed units before and after the tariff switch in the following tariff request message. The rating function, adjusts the reserved counters if needed as a result from the updated information. The rating function makes new counters reservations for the next quota and returns the tariff for the next quota.

In the response to the tariff request message with reservation indication the rating function returns the applicable tariff. The charging function is responsible to calculate the price and to keep the account balance reservation accordingly.

If the calculated price is higher than the account balance, the charging function shall re-calculate the price and the number of the granted service units based on the received tariff information and the account balance. The rating function will adjust the counter reservation based on the actual number of service units consumed in a subsequent Tariff Request message.

In response to a TariffRequest message with debit indication, the TariffResponse message contains the final service price.

6.2.2.2.2 TariffRequest scenario with service denial or unsuccessful delivery

Figure 6-10 describes the message flow for the tariff request method. The scenario describes the case where the SBCF invokes the tariffRequest method and the service delivery is denied (e.g. due to insufficient account balance) or where the service is not delivered (e.g. party didn't answer).

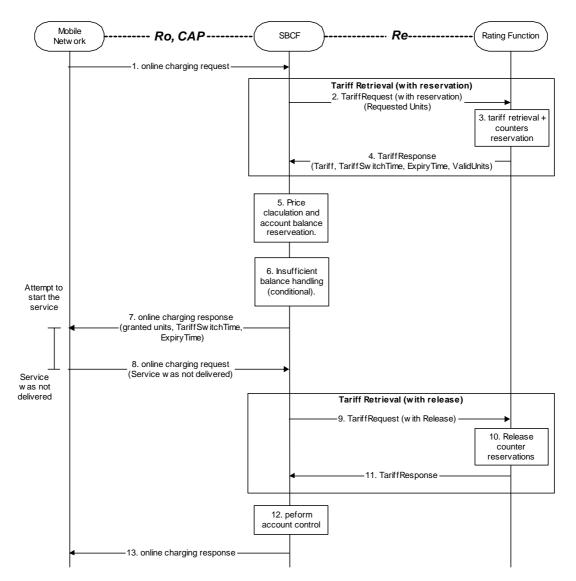


Figure 6-10: Tariff request scenario with service denial or unsuccessful delivery

- Step 1-6: Repeat the same scenario in figure 6-9 in subclause 6.2.2.2.1.
- Step 7: Assuming a successful account balance reservation, the SBCF returns the granted units to the requesting network element. Otherwise, the service is being denied.
- Step 8: The service is not delivered (e.g. the called party doesn't answer) and the network element informs the SBCF about the unsuccessful delivery. (If the service was denied on step 7, this step is omitted.)

- Step 9: The SBCF sends a Tariff Request with a release instruction.
- Step 10: The Rating Function releases the counters accordingly.
- Step 11: The Rating Function acknowledges the operation to the SBCF.
- Step 12: The SBCF performs final account control (i.e. releases account balance reservations). If the reservation failed already in step 6, this step is omitted.
- Step 13: Finally, the SBCF sends an acknowledgment message to the serving network node in order to terminate the online charging dialogue.

In this scenario the service was not delivered in one of the following cases:

- Service denied –e.g. in the case of insufficient account balance.
- Service delivery unsuccessful -e.g. network failure or destination party doesn't answer.

Reservations made to the account balance and to counters are fully released. The charging function is using a tariff request message with a release request subtype to explicitly denote that the service was not delivered.

6.2.2.3 ServiceUsageRequest with reservation method

All message flows described in this section are applicable for the SBCF.

In the context of bearer charging or session charging, only the Session Charging with Unit Reservation (SCUR) [50] is relevant. Therefore, only SCUR is considered in this section.

In the ServiceUsageRequest, a monetary quota is passed to the Rating Function and the response contains the allowed service units for this monetary quota.

Figure 6-11 describes the message flow for the service usage request method. The scenario describes the case where the SBCF invokes the ServiceUsageRequest method for charging several times during the same session, with reservation.

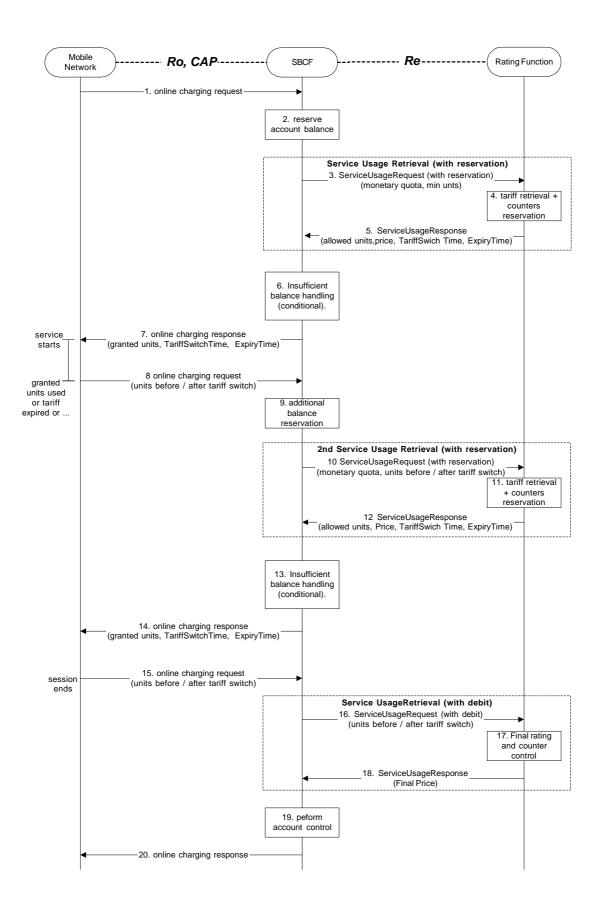


Figure 6-11: Service usage request method with reservation

Step 1: Step 2:	The SBCF receives an online charging request referring to an MS's bearer/session usage. The SBCF performs account balance reservation, based on the operator policy (typically the reservation will be service dependent). If there is insufficient balance, the available amount in the
	account balance is reserved.
Step 3:	The SBCF requests the allowed usage of this service (service units) for the given monetary quota (i.e. the amount reserved from the account balance). The SBCF provides also a minimal number of requested service units.
Step 4:	The Rating Function retrieves the appropriate tariff to be applied for the bearer/session. It calculates the number of service units that are allowed for the given monetary quota. If the calculated number of service units is lower than the minimal number of requested units for this service, the minimal requested units will be used. The Rating Function reserves counter values if needed and calculates the price. Note that the price may be different than the given monetary units (e.g. the user has free units from this service).
Step 5:	The Rating Function returns the allowed usage, price and tariff information to the SBCF.
Step 6:	If the Rating Function has returned a price which is higher than the initial account balance
	reservation (e.g. for a premium service), the charging function makes another reservation to meet the returned price.
Step 7:	Assuming a successful account balance reservation, the SBCF returns the granted units to the requesting network element. Otherwise the service is denied.
Step 8:	When the granted units have been used, a new request is send from the network element to the SBCF.
Step 9:	Based on the tariff information and the price received in step 5 and the amount already reserved (either in step 2 or 6), the SBCF performs another account balance reservation.
Step 10-14:	Repeat steps 3-7.
Step 15:	The session ends and a final charging request is issued with updated session details (e.g. exact session length).
Step 16:	The SBCF sends a final service usage request with a debit instruction.
Step 17:	The Rating Function performs final rating for the consumed resources and adjusts the counters accordingly.
Step 18:	The Rating Function returns the final price to the SBCF.
Step 19:	Based on the received price, the SBCF performs final account control.
Step 20:	Finally, the SBCF sends an acknowledgment message to the serving network node in order to terminate the online charging dialogue.

In this scenario a service usage message request is send for every online charging request. The sequence of steps 8-13 can be repeated multiple times. Between any repetitions of those sequences, the charging session parameters that are relevant for rating may change. The change can be solicited (e.g. tariff switch) or unsolicited (e.g. QoS change). The network element shall issue another charging request in those cases i.e. on expiry time if tariff switch occurred, when granted units are consumed or when the QoS is changed. In all those cases, the charging function, sends information on both, the passed quota and the new quota. Specifically, when a tariff switch occurred, the charging function shall pass the consumed units before and after to the tariff switch in the following tariff request method. The rating function adjusts the reserved counters if needed as a result from the new information from the SBCF. The rating function makes new counters reservations for the next quota and returns the allowed number of service units for the next quota.

To allow for correct charging of this kind of scenarios, the rating function needs to make sure that all tariff information contained in a TariffResponse message expires between the next two tariff switches, i.e. between the tariff switch time that is defined within this TariffResponse message and the next subsequent tariff switch time. For this purpose, a parameter ExpiryTime is used. The ExpiryTime defines, how long the tariff information contained in the TariffResponse message is valid after the timestamp of the TariffRequest that triggered this response. For the handling of multiple tariff switches, it is recommended to set the ExpiryTime to the difference between the next two tariff switch times.

It should be noted that the ExpiryTime may also be used when *no* tariff switch is foreseen, to ensure a subsequent tariff retrieval operation after a specified time period has passed.

The service usage request message contains the reserved monetary quota for the service. The monetary quota in the first service usage request message is predetermined in the SBCF (e.g. according to the service). The predetermined monetary quota shall be designed to be sufficient for a minimal service usage. In some cases (e.g. premium services), setting the monetary quota to meet a minimal service usage can not be guaranteed. Hence, the first service usage request contains also a minimal number of service units required. The Rating Function retrieves the appropriate tariff and calculates the allowed number of service units. The number of service units is calculated as the maximum of the minimal requested units and the number of units that can be consumed for the given monetary quota.

If the service is free of charge (e.g. the user has some free service units), the Rating Function may not allow the whole quantity at once. If the free service units are shared between several users, the rating function may break the allowed units to smaller quotas to enable sharing of the free service units between the users, based on the operators policy. The Rating Function returns also the accumulated price for the consumed service and the requested service in the current quota. The price is used by the Charging Function to determine if additional account balance reservation is needed.

Service denial is being handled in the same manner as in the tariff request scenario (see subclause 6.2.2.2.2 for details). If the service was not delivered at all for any reason, an explicit service usage request with a release request subtype is send from the charging function to the rating function.

After the first service usage request, subsequent service usage request messages can take into account the account balance and the applied tariff and try to optimize the monetary quota in order to minimize the number of service usage requests. The monetary quota is bounded by the account balance. Requesting service usage for a very low monetary quota can result in a small amount of granted service units. In this case, the SBCF may decide to deny the service and close the session with the actual number of service units consumed.

The allowed units are calculated as if consumed in the highest tariff available for the subscriber (e.g. if the volume tariff is time dependent, the price will be calculated as if the volume was consumed solely during the higher rate period). If the tariff is not time dependent, but volume dependent, the tariff steps will be taken into account in advance.

At the final service usage request message (with the debit indication), the counters are updated and the final service price is returned. The charging function is responsible to free any extra reservations made.

7 Definition of charging information

7.1 Re Message Types and Formats

7.1.1 General guidelines

7.1.1.1 General Description of Data types and Message Formats

The messages and data types used on the Re interface are defined based on the Diameter base protocol [401]. The contents of the messages is defined in subclause 7.1.2. Primitive data types are used as defined in the specification of the Diameter base protocol [401]. The structure of more complex data types is defined in subclause 7.1.3. Details on the Diameter implementation of the Re interface are described in subclause 7.1.4.

7.1.1.2 Rating Function Class selection

Although the contents of the messages are almost identical, the handling of the messages in the Rating Function will be different depending on the class of Rating Function used in a network. To distinguish between both classes of Rating Functions, the parameter RequestSubType is used.

If a "Class A" Rating Function is used, the parameter RequestSubType will not be present, because there are no subtypes in this case.

If a "Class B" Rating Function is used, the parameter RequestSubType will always be present.

7.1.2 Methods

7.1.2.1 PriceRequest Method

This request type is used to determine the price for a given event.

The following tables indicate the contents of the PriceRequest and PriceResponse messages.

The column "Status" denotes, whether the field is 'mandatory' (M), 'optional' (O) or "not applicable" (-). Optional means that this parameter shall in general be included if available; if special conditions apply in addition, then these conditions are described in the "Description" column.

The body of the **PriceRequest** message consists of the following fields.

Name	Statu cla		Description	Example
	'A' 'B'		-	
SessionID	М	М	Session identification, used to match the request / response.	
ActualTime	М	М	Actual timestamp of the current request.	
Subscription-Id	M	M	Identifies the Charged Party. This element contains one of the following; - MSISDN (E.164 format) - IMSI (E.212 format) - SIP-URL - NAI - private ID (i.e. operator specific). The Subscription-Id is described in subclause 7.1.4.2.53. The definition is taken from Diameter Credit Control [402]. Editor''s Note: Applicability of NAI for 3GPP needs to be checked.	
Service- Identifier	М	М	Identifies the service for which the online charging request was sent.	"MMS"
DestinationID	0	0	The structure of an individual DestinationID element is described in subclause 7.1.3.1. Multiple occurrences of this element are possible.	
Service- Information	0	0	The structure of a ServiceInformation element is defined in the middle-tier documents and formally specified in TS 32.299 [50]. The content of this parameter corresponds to the service indicated by the ServiceIdentifier.	
Extension	0	0	Subscriber or operator-specific information, e.g. contract parameters. The format and content is out of scope for 3GPP standards.	
Counter	0	-	One or multiple Counter elements. The structure of an individual Counter element is described in subclause 7.1.3.2	{2,17,20031212}, {5,500,NULL}
BasicPrice- TimeStamp	0	-	The timestamp of the last charging of the Basic Price, if applicable for the service indicated by the ServiceID.	
RequestSub- Type	-	М	Request sub type as described in subclause 7.1.3.3.	Reservation

Name	Status in		Description	Example
	cla	ISS		
	'A'	'B'		
SessionID	Μ	Μ	Session identification, used to match the request / response.	
Price	Μ	Μ	Price for the requested service.	
BillingInfo	0	0	Textual description for bill presentation.	"normal / Moonshine"
			Editor"s Note: Alternative: some ID to be mapped to text	
Extension	0	0	Subscriber or operator-specific information, e.g. contract parameters. The format and content is out of scope for 3GPP standards.	
BasicPrice	0	-	Basic Price for the requested service, e.g. basic fee once per day.	
Counter- Price	0	-	One or multiple CounterPrice elements. The structure of an individual CounterPrice element is described in subclause 7.1.3.2.	
ImpactOn Counter	-	0	Description of the impacted counters. This parameter is being used only in the result of a request with a debit request subtype. The structure of an individual impact on counter element is described in subclause 7.1.3.3. Multiple occurrences of this element might be used.	{17,12,-1,11}

The body of the **PriceResponse** message from the Rating Engine consists of the following fields:

7.1.2.2 TariffRequest Method

The following tables indicate the contents of the TariffRequest and TariffResponse messages.

The column "Status" denotes, whether the field is 'mandatory' (M), 'optional' (O) or "not applicable" (-).Optional means that this parameter shall in general be included if available; if special conditions apply in addition, then these conditions are described in the "Description" column.

The body of the TariffRequest message consists of the following fields:

Name	Status in class		Description	Example
	'A'	' B'		
SessionID	М	М	Session identification, used to match the request / response.	
FirstRequest	0	0	Indicates that this is the first TariffRequest within this rating dialogue.	
BeginTime	0	0	Event-timestamp of service activation request.	
ActualTime	М	Μ	Actual timestamp of the current request.	
Subscription-Id	M	M	Identifies the Charged Party. This element contains one of the following; - MSISDN (E.164 format) - IMSI (E.212 format) - SIP-URL - NAI - private ID (i.e. operator specific). The Subscription-Id is described in subclause 7.1.4.2.53. The definition is taken from Diameter Credit Control [402]. Editor"s Note: Applicability of NAI for 3GPP needs to be checked.	
Service-Identifier	М	М	Identifies the service for which the online charging request was sent.	"MMS"
DestinationID	0	0	The structure of an individual DestinationID element is described in subclause 7.1.3.1. Multiple occurrences of this element are possible.	
Service- Information	0	0	The structure of a ServiceInformation element is defined in the middle-tier documents and formally specified in TS 32.299 [50]. The content of this parameter corresponds to the service indicated by the ServiceIdentifier.	
Extension	0	0	Subscriber or operator-specific information, e.g. contract parameters. The format and content is out of scope for 3GPP standards.	
Counter	0	-	One or multiple Counter elements. The structure of an individual Counter element is described in subclause 7.1.3.2.	{2,17, 20031212}, { 5,500, NULL}
BasicPriceTime- Stamp	0	-	The timestamp of the last charging of the Basic Price, if applicable for the service indicated by the ServiceID.	
RequestSubType	-	Μ	Request sub type as described in subclause 7.1.3.3.	AoC
RequestedUnits	-	0	The number of requested units from the service. This parameter is mandatory in a request with reservation request subtype.	
ConsumedUnits	-	0	The total number of consumed units of the service since previous request.	
ConsumedUnits AfterTariffSwitch	-	0	The number of consumed units of the service since previous request after tariff switch occurred. This parameter is mandatory if the tariff switch occurred since the previous request.	

The body of the **TariffResponse** message from the Rating Engine consists of the following fields:

Name	Status in class				
	'A'	'B'			
SessionID	М	М	Session identification, used to match the request / response.		
TariffSwitchTime	0	0	Time in Seconds from the time in parameter ActualTime of the TariffRequest until a tariff switch occurs. '0' means immediately (the second set of e-parameters is valid).		
MonetaryTariff	M	0	E-parameters that are currently valid. Eparm type is defined in subclause 7.1.3.1. Class "B": This parameter is mandatory in the response message after a request with reservation subtype.		
NextMonetary-	0	0	E-parameters after the next TariffSwitch		
Tariff			Eparm type is defined in subclause 7.1.3.1.		
ExpiryTime	0	0	Time period in seconds from the time in parameter ActualTime of the TariffRequest until the expiration of all tariff information contained in this TariffResponse message. This field may be used e.g. if multiple TariffSwitches are foreseen, or if interworking between limited valid units and TariffSwitches needs to be ensured.	3600	
ValidUnits	0	0	Defines for how many units the tariff is valid.	4	
MonetaryTariff- AfterValidUnits	0	0	E-parameters after all valid units have been used. Eparm type is defined in subclause 7.1.3.1. This field may be used to optimize service availability in scenarios with limited valid units.		
BillingInfo	0	0	Textual description for bill presentation. (Alternative: some ID to be mapped to text)	"normal / Moonshine"	
Extension	0	0	Subscriber or operator-specific information, e.g. contract parameters. The format and content is out of scope for 3GPP standards.		
CounterTariff	0	-	One or multiple CounterTariff elements. The structure of an individual CounterTariff element is described in subclause 7.1.3.2.		
Requested- Counter	0	-	One or multiple CounterIDs. Only the counters identified in this list shall be included by the SBCF in subsequent TariffRequest messages within this session. The list is valid until a modified list is received by the SBCF or until the session ends.	1,5,6	
BasicPrice	0	-	Basic Price for the requested service, e.g. basic fee once per day.		
Price	-	0	Price for the requested service. This parameter is mandatory in the response to a debit request subtype.		
ImpactOn Counter	-	0	Description of the impacted counters. This parameter is being used only in the result of a request with a debit request subtype. The structure of an individual impact on counter element is described in subclause 7.1.3.3. Multiple occurrences of this element might be used.	{17,12,-3,9}	

7.1.2.3 ServiceUsageRequest Method

The ServiceUsageRequest Method is implemented only if Class B rating function is used.

The following tables indicate the contents of the ServiceUsageRequest and ServiceUsageResponse messages.

The column "Status" denotes, whether the field is 'mandatory' (M), 'optional' (O) or "not applicable" (-). Optional means that this parameter shall in general be included if available; if special conditions apply in addition, then these conditions are described in the "Description" column.

The body of the ServiceUsageRequest message consists of the following fields:

Name	Status in class		Description	Example
	'A'	'B'		
SessionID	-	М	Session identification, used to match the request / response.	
BeginTime	-	0	Event-timestamp of service activation request.	
ActualTime	-	М	Actual timestamp of the current request.	
Subscription-Id	-	M	Identifies the Charged Party. This element contains one of the following; - MSISDN (E.164 format) - IMSI (E.212 format) - SIP-URL - NAI - private ID (i.e. operator specific). The Subscription-Id is described in subclause 7.1.4.2.53. The definition is taken from Diameter Credit Control [402]. Editor''s Note: Applicability of NAI for 3GPP needs to be checked.	
Service-Identifier	-	м	Service Name	"MMS-MO"
DestinationID	-	0	The structure of an individual DestinationID element is described in subclause 7.1.3.1. Multiple occurrences of this element are possible.	
Service- Information	-	0	The structure of a ServiceInformation element is defined in the middle-tier documents and formally specified in TS 32.299 [50]. The content of this parameter corresponds to the service indicated by the ServiceIdentifier.	
MonetaryQuota	-	0	Number of monetary units reserved for the service usage. Mandatory in a reservation request subtype.	
Minimal RequestedUnits	-	0	The minimal number of requested units from the service. This parameter is mandatory in the first request with reservation request subtype.	
Extension	-	0	Subscriber or operator-specific information, e.g. contract parameters. The format and content is out of scope for 3GPP standards.	
RequestSubType	-	Μ	Request sub type as described above.	Reservation
ConsumedUnits	-	0	The total number of consumed units of the service since previous request.	
ConsumedUnits AfterTariffSwitch	-	0	The number of consumed units of the service since previous request after tariff switch occurred. This parameter is mandatory if the tariff switch occurred since the previous request.	

The body of the ServiceUsageResponse message from the Rating Engine consists of the following fields:

Name	Statu cla		Description	Example
	'A'	'B'		
SessionID	-	М	Session identification, used to match the request / response.	
TariffSwitch-	-	0	Time in Seconds from the time in parameter ActualTime of the	
Time			TariffRequest until a tariff switch occurs.	
			'0' means immediately (the second set of e-parameters is valid).	
MonetaryTariff	-	0	E-parameters that are currently valid. Eparm type is defined below. Returning the MonetaryTariff is mandatory in the AoC request subtypes.	
NextMonetary-	-	0	E-parameters after the next TariffSwitch	
Tariff			Eparm type is defined in subclause 7.1.3.1.	
ExpiryTime	-	0	Time period in seconds from the time in parameter ActualTime of the ServiceUsageRequest until the expiration of all tariff information contained in this ServiceUsageResponse message. This field may be used e.g. if multiple TariffSwitches are foreseen, or if	3600
			interworking between limited valid units and TariffSwitches needs to be ensured.	
AllowedUnits	-	0	Defines how many units can be granted for this monetary quota. Returning the AllowedUnits is mandatory in the reservation and AoC request subtypes.	4
Price	-	0	Price for the consumed service so far. Returning the price is mandatory for all request subtypes besides Release.	
BillingInfo	-	0	Textual description for bill presentation. (Alternative: some ID to be mapped to text)	"normal / Moonshine"
ImpactOn Counter	-	0	Description of the impacted counters. This parameter is being used only in the result of a request with a debit request subtype. The structure of an individual impact on counter element is described in subclause 7.1.3.3. Multiple occurrences of this element might be used.	{17,12,-3,9}
Extension	-	0	Operator- or vendor-specific information. The format and content is out of scope for 3GPP standards.	

7.1.3 Parameter Definitions

7.1.3.1 Common Parameters

The **DestinationID** type has the following structure:

Name	Status	Description	Example
DestinationIDType	M	Type of Subscriber information contained in the DestinationIDData element. Supported are the following types: MSISDN, APN, URL, e-mail address,	
		Editor"s note: Further types are TBD.	
DestinationIDData	M	Identifies the destination, to which the requested service is directed. This element contains one of the following; - Number (E.164 format, e.g. MSISDN) - APN - URL - e-mail address - private ID (i.e. operator specific).	

The **EParm** type has the following structure:

Name	Status	Description	Example
E-parameter_E1	Μ	Refer to 3GPP TS 22.024 [201].	
E-parameter_E2	Μ	Refer to 3GPP TS 22.024 [201].	
E-parameter_E3	Μ	Refer to 3GPP TS 22.024 [201].	
E-parameter_E4	Μ	Refer to 3GPP TS 22.024 [201].	
E-parameter_E5	Μ	Refer to 3GPP TS 22.024 [201].	
E-parameter_E6	Μ	Refer to 3GPP TS 22.024 [201].	
E-parameter_E7	Μ	Refer to 3GPP TS 22.024 [201].	

7.1.3.2 Class 'A' specific Parameters

The **Counter** type has the following structure:

Name	Status	Description	Example
CounterID	Μ	Identifies the Counter (i.e. used to address the counter).	
CounterValue	0	The actual current value of the Counter.	17
CounterExpiryDate	0	Timestamp for the expiration date of the current counter value.	

The **CounterPrice** type has the following structure:

Name	Status	Description	Example
CounterID	Μ	Identifies the Counter (i.e. used to address the counter).	
CounterType	0	Operator specific value, for descriptive purposes.	
CounterChange	0	Value with which the counter shall be incremented or decremented.	-2
SetCounterTo	0	Value, to which the counter shall be set.	50
CounterExpiryDate	0	Timestamp for the expiration date of the current counter value.	

The **CounterTariff** type has the following structure:

Name	Status	Description	Example
CounterID	Μ	Identifies the Counter (i.e. used to address the counter).	
CounterType	0	Operator specific value, for descriptive purposes.	
CounterChangePerSession	0	Value, with which the counter shall be incremented or decremented for the whole session.	4
CounterChange- PerConsumedServiceUnit	0	Value, with which the counter shall be incremented or decremented per consumed service unit.	-1
CounterChangeForFirst- ChargeableTimeUnit	0	Value, with which the counter shall be incremented or decremented for the first chargeable unit (as defined by E-parameter E7 from MonetaryTariff).	-2
CounterChange- PerSubsequentChargeable- TimeUnit	0	Value, with which the counter shall be incremented or decremented per chargeable unit (as defined by E-parameter E2 from MonetaryTariff, i.e. except for the first unit).	-1
CounterChange- PerChargeableVolumeUnit	0	Value, with which the counter shall be incremented or decremented per chargeable unit (as defined by E-parameter E6 from MonetaryTariff).	3
CounterChangeForFirst- ChargeableTimeUnitAfter- Switch	0	Value, with which the counter shall be incremented or decremented for the first chargeable unit after a Tariff Switch has occured (as defined by E-parameter E7 from NextMonetaryTariff).	-4
CounterChange- PerSubsequentChargeable- TimeUnitAfterSwitch	0	Value, with which the counter shall be incremented or decremented per chargeable unit after a Tariff Switch has occured (as defined by E-parameter E2 from NextMonetaryTariff, i.e. except for the first unit).	-1
CounterChange- PerChargeable- VolumeUnitAfterSwitch	0	Value, with which the counter shall be incremented or decremented per chargeable unit after a Tariff Switch has occured (as defined by E-parameter E6 from NextMonetaryTariff).	5
CounterThreshold	0	Threshold value for this counter. If this threshold is reached, all tariff information contained in this TariffResponse message expires, and the Charging Function shall sent a new TariffRequest message.	30
SetCounterTo	0	Value, to which the counter shall be set.	50
CounterExpiryDate	0	Timestamp for the expiration date of the current counter value.	

7.1.3.3 Class 'B' specific Parameters

The parameter RequestSubType can have the following values:

- AoC Advice of Charge. In this sub-type, there is no counter reservation and no counter updates by the Rating Function.
- Reservation This Price Request sub-type is used at event authorization time, prior to granting a service to a user. The Rating Function will reserve counters as needed according to the request. A Price Request with a Debit sub-type should follow after a service successful delivery or a Release sub-type in case the delivery failed.
- Debit This Price Request sub-type is issued when a session ends or a service was granted successfully to a user, in order to debit a previously reservation request. The Rating Function will free any unused portion of an outstanding counter reservation. Note that multiple Price Requests with a Debit sub-type can be sent during a session for partial charging.
- Release This Price Request sub-type is issued when a service delivery failed to release a previously reserved amount. The Rating Function will free any outstanding counter reservation.

The following tables summarize the parameters' presence in the various methods and messages. For each request subtype, the column denotes, whether the field is 'mandatory' (M), 'optional' (O) or "not applicable" (-).

Parameter presence in the **PriceRequest** message:

Name	Reservation	Debit	Release
SessionID	М	Μ	М
ActualTime	М	Μ	0
Subscription-Id	М	-	-
Service-Identifier	М	-	-
DestinationID	0	0	-
ServiceInformation	0	0	-
Extension	0	0	0
RequestSubType	М	Μ	М

Parameter presence in the **PriceResponse** message:

Name	Reservation	Debit	Release
SessionID	М	Μ	М
Price	М	Μ	М
BillingInfo	-	0	0
Extension	0	0	0
BasicPrice	-	-	-
CounterPrice	-	-	-
ImpactOn	-	0	-
Counter			

Parameter presence in the TariffRequest message:

Name	Reservation	Debit	Release
SessionID	М	М	М
FirstRequest	-	-	-
BeginTime	0	-	-
ActualTime	М	Μ	М
Subscription-Id	М	-	-
Service-Identifier	М	-	-
DestinationID	0	0	-
ServiceInformation	0	0	-
Extension	0	0	0
Counter	-	-	-
BasicPriceTimeStamp	-	-	-
RequestSubType	М	Μ	М
RequestedUnits	М	-	-
ConsumedUnits	0	Μ	-
ConsumedUnits AfterTariffSwitch	Ō	0	-

Parameter presence in the **TariffResponse** message:

Name	Reservation	Debit	Release
SessionID	М	Μ	М
TariffSwitchTime	0	-	-
MonetaryTariff	М	-	-
NextMonetaryTariff	0	-	-
ExpiryTime	0	-	-
ValidUnits	0	-	-
MonetaryTariffAfterValidUnits	-	-	-
BillingInfo	-	0	-
Extension	0	0	0
CounterTariff	-	-	-
RequestedCounter	-	-	-
BasicPrice	-	-	-
Price	-	Μ	-
ImpactOn	-	0	-
Counter			

Parameter presence in the **ServiceUsageRequest** message:

Name	Reservation	Debit	Release
SessionID	М	Μ	М
BeginTime	0	-	-
ActualTime	М	-	-
Subscription-Id	М	Μ	М
Service-Identifier	М	-	-
DestinationID	0	0	-
ServiceInformation	0	0	-
MonetaryQuota	0	0	-
Minimal	0	-	-
RequestedUnits			
Extension	0	0	0
RequestSubType	М	Μ	М
ConsumedUnits	0	Μ	-
ConsumedUnits AfterTariffSwitch	0	0	-

Name	Reservation	Debit	Release
SessionID	М	Μ	М
TariffSwitchTime	0	-	-
MonetaryTariff	М	-	-
NextMonetaryTariff	0	-	-
ExpiryTime	0	-	-
AllowedUnits	0	-	-
Price	М	Μ	-
BillingInfo	-	0	-
ImpactOn	-	0	-
Counter			
Extension	-	0	0

The ImpactOnCounter type has the following structure:

Name	Status	Description	Example
CounterID	М	Identifies the Counter (i.e. used to address the counter).	
CounterValueBegin	0	The counter value at the beginning of the online charging session.	17
CounterValueChange		The change in the counter value as result of the current online charging session.	-4
CounterValueEnd		The counter value at the end of the online charging session. Note that this value may be different from the value at the beginning of the online charging session plus the value change in case of concurrent service consumption.	11

7.1.4 Diameter protocol specification

The messages for the Re interface, their formats and their contents are defined in terms of the Diameter Rating Application, a new 3GPP specific Diameter application based on the Diameter base protocol [401]. The application ID for the Diameter Rating Application is *tbd*.

Editor's Note: The application ID shall be defined by CN4, and shall be included in 3GPP TS 29.230.

The messages for the Re interface are defined in the following subclause 7.1.4.1. These are new messages that are not included in the Diameter base protocol, however, relevant AVPs from the Diameter base protocol are included in the definition of these messages. Additional AVPs which are required for the functionality of the Re interface are also included. These additional AVPs are explained in detail in subclause 7.1.4.2.

Editor's Note: We have to define Finite State Machines (for class "A" only for the OCFs, for class "B" for both, OCFs and RF)?

Editor's Note: Error handling needs to be defined (separate subclause).

7.1.4.1 Diameter Rating messages on the Re interface

The table below describes the use of messages on the Re interface. Details on the use of these messages can be found in subclause 6.2 of this document.

Command-Name	Source	Destination	Abbreviation	Command-Code
PriceRequest	EBCF	RF	PRQ	
PriceResponse	RF	EBCF	PRS	
TariffRequest	SBCF	RF	TRQ	
TariffResponse	RF	SBCF	TRS	
ServiceUsageRequest	SBCF	RF	SUQ	
ServiceUsageResponse	RF	SBCF	SUS	

Editor's Note: Command codes shall be defined by CN4, and shall be included in 3GPP TS 29.230.

Editor's Note: Do we have to include (some of the) other messages defined in the Diameter base protocol?

The following subclauses describe the structure of the individual messages on the Re interface. The descriptions are based directly on the format of the *Accounting-Request* and *Accounting-Answer* messages defined in the base Diameter protocol specification [401].

The following symbols are used in the tables:

- <AVP> indicates a mandatory AVP with a fixed position in the message.
- {AVP} indicates a mandatory AVP in the message.
- [AVP] indicates an optional AVP in the message.
- *AVP indicates that multiple occurrences of an AVP are possible.

7.1.4.1.1 PriceRequest message

The Diameter PriceRequest message as used on the Re interface has the following structure.

<PRQ> :: = <Diameter Header: xxx, REQ, PXY> <Session-Id> {Origin-Host} {Origin-Realm} {Destination-Realm} [Destination-Host] [Vendor-Specific-Application-Id] [User-Name] [Event-Timestamp] {ActualTime} {Subscription-Id} {Service-Identifier} * [DestinationID] [ServiceInformation] [Counter] [BasicPriceTimeStamp] [RequestSubType] [Extension]

Editor's Note: Check if all included AVPs from the Diameter base protocol are needed. Check if additional AVPs from the Diameter base protocol must be included.

7.1.4.1.2 PriceResponse message

The Diameter PriceResponse message as used on the Re interface has the following structure.

<PRS> :: = <Diameter Header: xxx, PXY> <Session-Id> {Origin-Host} {Origin-Realm} [Vendor-Specific-Application-Id] [User-Name] [Event-Timestamp] {Price} [BillingInfo] [BasicPrice] * [CounterPrice] * [ImpactOnCounter] [Extension]

Editor's Note: Check if all included AVPs from the Diameter base protocol are needed. Check if additional AVPs from the Diameter base protocol must be included.

7.1.4.1.3 TariffRequest message

The Diameter *TariffRequest* message as used on the Re interface has the following structure.

<TRQ> :: = <Diameter Header: xxx, REQ, PXY> <Session-Id> {Origin-Host} {Origin-Realm} {Destination-Realm} [Destination-Host] [Vendor-Specific-Application-Id] [User-Name] [Event-Timestamp] [FirstRequest] [BeginTime] {ActualTime} {Subscription-Id} {Service-Identifier} [DestinationID] [ServiceInformation] [Counter] [BasicPriceTimeStamp] [RequestSubType] [RequestedUnits] [ConsumedUnits] [ConsumedUnitsAfterTariffSwitch] [Extension]

Editor's Note: Check if all included AVPs from the Diameter base protocol are needed. Check if additional AVPs from the Diameter base protocol must be included.

7.1.4.1.4 TariffResponse message

The Diameter TariffResponse message as used on the Re interface has the following structure.

<TRS> :: = <Diameter Header: xxx, PXY> <Session-Id> {Origin-Host} {Origin-Realm} [Vendor-Specific-Application-Id] [User-Name] [Event-Timestamp] [TariffSwitchTime] {MonetaryTariff} [NextMonetaryTariff] [ExpiryTime] [ValidUnits] [MonetaryTariffAfterValidUnits] [BillingInfo] [CounterTariff] * [RequestedCounter] [BasicPrice] [Price] * [ImpactOnCounter] [Extension]

Editor's Note: Check if all included AVPs from the Diameter base protocol are needed. Check if additional AVPs from the Diameter base protocol must be included.

7.1.4.1.5 ServiceUsageRequest message

The Diameter ServiceUsageRequest message as used on the Re interface has the following structure.

<SUQ> :: = <Diameter Header: xxx, REQ, PXY> <Session-Id> {Origin-Host} {Origin-Realm} {Destination-Realm} [Destination-Host] [Vendor-Specific-Application-Id] [User-Name] [Event-Timestamp] [BeginTime] {ActualTime} {Subscription-Id} {Service-Identifier} * [DestinationID] [ServiceInformation] {RequestSubType} [MonetaryQuota] [MinimalRequestedUnits] [ConsumedUnits] [ConsumedUnitsAfterTariffSwitch] [Extension]

Editor's Note: Check if all included AVPs from the Diameter base protocol are needed. Check if additional AVPs from the Diameter base protocol must be included.

Editor's Note: Check if the order of the AVPs is aligned with the tariff request.

7.1.4.1.6 ServiceUsageResponse message

The Diameter ServiceUsageResponse message as used on the Re interface has the following structure.

<SUS> :: = <Diameter Header: xxx, PXY> <Session-Id> {Origin-Host} {Origin-Realm} [Vendor-Specific-Application-Id] [User-Name] [Event-Timestamp] [TariffSwitchTime] {MonetaryTariff} [ExpiryTime] [NextMonetaryTariff] [AllowedUnits] [BillingInfo] [Price] [ImpactOnCounter] [Extension]

Editor's Note: Check if all included AVPs from the Diameter base protocol are needed. Check if additional AVPs from the Diameter base protocol must be included.

Editor's Note: Check if the order of the AVPs is aligned with the tariff response.

7.1.4.2 AVPs for Rating on the Re interface

The use of the Attribute Value Pairs (AVPs) that are defined in the Diameter Base Protocol [401] is specified in subclause 7.1.4.1 for the Re interface. Detailed specification of these AVPs is available in the Diameter base protocol specification.

Editor"s Note: 'The 3GPP Rating Application uses the value xxx (3GPP) as Vendor-Id.' - Do we need this ?

Additional AVPs which are not included in the Diameter base protocol are used for rating purposes in all messages on the Re interface. The use of these AVPs is described in subclause 7.1.4.1.

Detailed descriptions of AVPs that are used specifically for online rating are provided in the subclauses below the table. The table contains all AVPs used for the Diameter Rating application, in alphabetical order. For AVPs that are just borrowed from other applications only the reference is provided in the table below, and the detailed description is not repeated.

Ī				
AVP Name		AVP Code	Data Type	Description / Reference
	AVPs from Diameter b		col	
[Destination-Host]		•		[401]
{Destination-Realm}				[401]
[Event-Timestamp]				[401]
{Origin-Host}				[401]
{Origin-Realm}				[401]
<session-id></session-id>				[401]
[User-Name]				[401]
[Vendor-Specific-Application-Id]				[401]
	General Diameter Ra	ating AVP	S	
{ActualTime}		TBD	Time	subclause 7.1.4.2.1
[BeginTime]		TBD	Time	subclause 7.1.4.2.5
[BillingInfo]		TBD	UTF8String	subclause 7.1.4.2.6
* [DestinationID]		TBD	Grouped	subclause 7.1.4.2.29
{DestinationIDType}		TBD	Enumerated	subclause 7.1.4.2.31
{DestinationIDData}		TBD	UTF8String	subclause 7.1.4.2.30
[ExpiryTime]		TBD	Unsigned32	subclause 7.1.4.2.39
[Extension]		TBD	Grouped	subclause 7.1.4.2.40
[FirstRequest]		TBD	Enumerated	subclause 7.1.4.2.41
{MonetaryTariff}		TBD	Grouped	subclause 7.1.4.2.44
{EParameterE1}		TBD	Integer32	subclause 7.1.4.2.32
{EParameterE2}		TBD	Integer32	subclause 7.1.4.2.33
{EParameterE3}		TBD	Integer32	subclause 7.1.4.2.34
{EParameterE4}		TBD	Integer32	subclause 7.1.4.2.35
{EParameterE5}		TBD TBD	Integer32	subclause 7.1.4.2.36
{EParameterE6}		TBD	Integer32	subclause 7.1.4.2.37 subclause 7.1.4.2.38
{EParameterE7} [MonetaryTariffAfterValidUnits]		TBD	Integer32	subclause 7.1.4.2.45
{EParameterE1}		TBD	Grouped Integer32	subclause 7.1.4.2.32
{EParameterE2}		TBD	-	subclause 7.1.4.2.32
{EParameterE3}		TBD	Integer32 Integer32	subclause 7.1.4.2.34
{EParameterE4}		TBD	Integer32	subclause 7.1.4.2.35
{EParameterE5}		TBD	Integer32	subclause 7.1.4.2.36
{EParameterE6}		TBD	Integer32	subclause 7.1.4.2.37
{EParameterE7}		TBD	Integer32	subclause 7.1.4.2.38
[NextMonetaryTariff]		TBD	Grouped	subclause 7.1.4.2.47
{EParameterE1}		TBD	Integer32	subclause 7.1.4.2.32
{EParameterE2}		TBD	Integer32	subclause 7.1.4.2.33
{EParameterE3}		TBD	Integer32	subclause 7.1.4.2.34
{EParameterE4}		TBD	Integer32	subclause 7.1.4.2.35
{EParameterE5}		TBD	Integer32	subclause 7.1.4.2.36
{EParameterE6}		TBD	Integer32	subclause 7.1.4.2.37
{EParameterE7}		TBD	Integer32	subclause 7.1.4.2.38
[Price]		TBD	Unsigned32	subclause 7.1.4.2.48;
				mandatory in PRS, optional
				in TRS
{Service-Identifier}		TBD	UTF8String	subclause 7.1.4.2.52; [402]
[ServiceInformation]		TBD	Grouped	subclause 7.1.4.2.53
			- ·	
{Subscription-Id}		TBD	Grouped	subclause 7.1.4.2.55
{Subscription-Id-Type}		TBD	Enumerated	subclause 7.1.4.2.57
{Subscription-Id-Data}		TBD	UTF8String	subclause 7.1.4.2.56; [402]
[TariffSwitchTime]		TBD	Unsigned32	subclause 7.1.4.2.58
[ValidUnits]		TBD	Unsigned32	subclause 7.1.4.2.59
	Class A specific Diameter	-		
[BasicPrice]		TBD	Unsigned32	subclause 7.1.4.2.3
[BasicPriceTimeStamp]		TBD	Time	subclause 7.1.4.2.4
* [Counter]		TBD	Grouped	subclause 7.1.4.2.9
{CounterID}		TBD	Unsigned32	subclause 7.1.4.2.20
[CounterValue]		TBD	Integer32	subclause 7.1.4.2.25
[CounterExpiryDate]		TBD	Time	subclause 7.1.4.2.19

	TOO	O	
* [CounterPrice]	TBD	Grouped	subclause 7.1.4.2.21
{CounterID}	TBD	Unsigned32	subclause 7.1.4.2.20
[CounterType]	TBD	Unsigned32	subclause 7.1.4.2.24
[CounterChange]	TBD	Integer32	subclause 7.1.4.2.10
[SetCounterTo]	TBD	Integer32	subclause 7.1.4.2.54
[CounterExpiryDate]	TBD	Time	subclause 7.1.4.2.19
* [CounterTariff]	TBD	Grouped	subclause 7.1.4.2.22
{CounterID}	TBD	Unsigned32	subclause 7.1.4.2.20
[CounterType]	TBD	Unsigned32	subclause 7.1.4.2.24
[CounterChangePerSession]	TBD	Integer32	subclause 7.1.4.2.16
[CounterChangePerConsumed ServiceUnit]	TBD	Integer32	subclause 7.1.4.2.15
[CounterChangeForFirst ChargeableTimeUnit]	TBD	Integer32	subclause 7.1.4.2.11
[CounterChangePerSubsequent ChargeableTimeUnit]	TBD	Integer32	subclause 7.1.4.2.17
[CounterChangePerChargeable VolumeUnit]	TBD	Integer32	subclause 7.1.4.2.13
[CounterChangeForFirst ChargeableTimeUnitAfterSwitch]	TBD	Integer32	subclause 7.1.4.2.12
CounterChangePerSubsequent	TBD	Integer32	subclause 7.1.4.2.18
ChargeableTimeUnitAfterSwitch]		U	
[CounterChangePerChargeable VolumeUnitAfterSwitch]	TBD	Integer32	subclause 7.1.4.2.14
[CounterThreshold]	TBD	Integer32	subclause 7.1.4.2.23
[SetCounterTo]	TBD	Integer32	subclause 7.1.4.2.54
[CounterExpiryDate]	TBD	Time	subclause 7.1.4.2.19
* [RequestedCounters]	TBD	Unsigned32	subclause 7.1.4.2.49
Class B specific Diam	eter Rating		
[AllowedUnits]	TBD	Unsigned32	subclause 7.1.4.2.2
[ConsumedUnits]	TBD	Unsigned32	subclause 7.1.4.2.7
[ConsumedUnitsAfterTariffSwitch]	TBD	Unsigned32	subclause 7.1.4.2.8
* [ImpactonCounter]	TBD	Grouped	subclause 7.1.4.2.42
{CounterID}	TBD	Unsigned32	subclause 7.1.4.2.20
[CounterValueBegin]	TBD	Integer32	subclause 7.1.4.2.26
[CounterValueChange]	TBD	Integer32	subclause 7.1.4.2.27
[CounterValueEnd]	TBD	Integer32	subclause 7.1.4.2.28
[MinimalRequestedUnits]	TBD	Unsigned32	subclause 7.1.4.2.43
[MonetaryQuota]	TBD	Unsigned32	subclause 7.1.4.2.46
[RequestedUnits]	TBD	Unsigned32	subclause 7.1.4.2.50
[RequestSubType]	TBD	Enumerated	subclause 7.1.4.2.51
[inodaooroap i }bo]			000000007.1.4.2.01

Editor's Note: AVP codes shall be defined by CN4, and shall be included in 3GPP TS 29.230.

Editor's Note: Check if definitions of some AVPs can be replaced by reference to [402].

7.1.4.2.1 ActualTime AVP

The ActualTime AVP is of type Time. It contains the actual timestamp of the current rating request message (i.e. PRQ or TRQ).

Editor's Note: Is this AVP necessary, or is the content equal to the Event-Timestamp AVP from Diameter base?

7.1.4.2.2 AllowedUnits AVP

The AllowedUnits AVP is of type Unsigned32. It defines how many service units the charging function can grant for the MonetaryQuota reserved.

7.1.4.2.3 BasicPrice AVP

The BasicPrice AVP is of type Unsigned32. It contains a basic fee, that is applicable e.g. only once per day. If the BasicPrice AVP is received by an online charging function, the charging function will deduct this price from the subscriber's Account Balance, and it will store the current system time internally as timestamp for the last charging of the Basic Price.

7.1.4.2.4 BasicPriceTimeStamp AVP

The BasicPriceTimeStamp AVP is of type Time. It contains the timestamp of the last charging of the Basic Price which is applicable for the service indicated in the current request.

7.1.4.2.5 BeginTime AVP

The BeginTime AVP is of type Time. It contains the timestamp of the service activation request from the network.

7.1.4.2.6 BillingInfo AVP

The BillingInfo AVP is of type UTF8String. It contains billing relevant information. The content of this AVP is operator specific and out of scope for 3GPP standards.

7.1.4.2.7 ConsumedUnits AVP

The ConsumedUnits AVP is of type Unsigned32. It defines how many service units were totally consumed since the previous TRQ or SUQ message. This information is being used by the RF to update counters and track the price.

7.1.4.2.8 ConsumedUnitsAfterTariffSwitch AVP

The ConsumedUnitsAfterTariffSwitch AVP is of type Unsigned32. It defines how many service units were totally consumed after tariff switch since the previous TRQ or SUQ message. If no tariff switch occurred, the value 0 shall be used. This information is being used by the RF to update counters and track the price.

7.1.4.2.9 Counter AVP

The Counter AVP is of type Grouped. It contains information related to a specified counter of the subscriber, as stored in the Account Balance Management Function. Multiple Counter AVPs can be included in one rating request message (i.e. PRQ or TRQ).

The Counter AVP has the following format:

Counter :: = < AVP Header: *TBD*> {CounterID} [CounterValue] [CounterExpiryDate]

7.1.4.2.10 CounterChange AVP

The CounterChange AVP is of type Integer32. It contains the value, with which the addressed counter (as identified by the associated CounterID AVP) shall be incremented or decremented.

7.1.4.2.11 CounterChangeForFirstChargeableTimeUnit AVP

The CounterChangeForFirstChargeableTimeUnit AVP is of type Integer32. It contains the value, with which the addressed counter (as identified by the associated CounterID AVP) shall be incremented or decremented for the first chargeable time unit is defined by the EParameterE7 AVP in the MonetaryTariff AVP.

7.1.4.2.12 CounterChangeForFirstChargeableTimeUnitAfterSwitch AVP

The CounterChangeForFirstChargeableTimeUnitAfterSwitch AVP is of type Integer32. It contains the value, with which the addressed counter (as identified by the associated CounterID AVP) shall be incremented or decremented for the first chargeable time unit, if a tariff switch has occured immediately at the beginning of the online charging session. In this case, the first chargeable time unit is defined by the EParameterE7 AVP in the NextMonetaryTariff AVP.

7.1.4.2.13 CounterChangePerChargeableVolumeUnit AVP

The CounterChangePerChargeableVolumeUnit AVP is of type Integer32. It contains the value, with which the addressed counter (as identified by the associated CounterID AVP) shall be incremented or decremented per chargeable volume unit. The chargeable volume unit is defined by the EParameterE6 AVP in the MonetaryTariff AVP.

7.1.4.2.14 CounterChangePerChargeableVolumeUnitAfterSwitch AVP

The CounterChangePerChargeableVolumeUnitAfterSwitch AVP is of type Integer32. It contains the value, with which the addressed counter (as identified by the associated CounterID AVP) shall be incremented or decremented per chargeable volume unit after a tariff switch has occured. The chargeable volume unit is defined by the EParameterE6 AVP in the NextMonetaryTariff AVP.

7.1.4.2.15 CounterChangePerConsumedServiceUnit AVP

The CounterChangePerConsumedServiceUnit AVP is of type Integer32. It contains the value, with which the addressed counter (as identified by the associated CounterID AVP) shall be incremented or decremented per consumed service unit.

7.1.4.2.16 CounterChangePerSession AVP

The CounterChangePerSession AVP is of type Integer32. It contains the value, with which the addressed counter (as identified by the associated CounterID AVP) shall be incremented or decremented once for the whole online charging session.

7.1.4.2.17 CounterChangePerSubsequentChargeableTimeUnit AVP

The CounterChangePerSubsequentChargeableTimeUnit AVP is of type Integer32. It contains the value, with which the addressed counter (as identified by the associated CounterID AVP) shall be incremented or decremented per chargeable time unit, except for the first chargeable time unit. The chargeable time unit is defined by the EParameterE2 AVP in the MonetaryTariff AVP.

7.1.4.2.18 CounterChangePerSubsequentChargeableTimeUnitAfterSwitch AVP

The CounterChangePerSubsequentChargeableTimeUnitAfterSwitch AVP is of type Integer32. It contains the value, with which the addressed counter (as identified by the associated CounterID AVP) shall be incremented or decremented per chargeable time unit (except for the first chargeable time unit) after a tariff switch has occured. In this case, the chargeable time unit is defined by the EParameterE2 AVP in the NextMonetaryTariff AVP.

7.1.4.2.19 CounterExpiryDate AVP

The CounterExpiryDate AVP is of type Time. It contains the timestamp, at which the current value of the addressed counter (as identified by the associated CounterID AVP) expires.

7.1.4.2.20 CounterID AVP

The CounterID AVP is of type Unsigned32. It is used to address a specific counter, i.e. it identifies the counter. Therefore, the CounterID must be unique for each subscriber.

7.1.4.2.21 CounterPrice AVP

The CounterPrice AVP is of type Grouped. It is used in the PriceResponse message, and it contains information on how the online charging function shall modify a specified counter of the subscriber in the Account Balance Management Function.

The CounterPrice AVP has the following format:

CounterPrice :: = < AVP Header: TBD> {CounterID} [CounterType] [CounterChange] [SetCounterTo] [CounterExpiryDate]

7.1.4.2.22 CounterTariff AVP

The CounterTariff AVP is of type Grouped. It is used in the TariffResponse message, and it contains information on how the online charging function shall modify a specified counter of the subscriber in the Account Balance Management Function.

The CounterTariff AVP has the following format:

CounterTariff :: = < AVP Header: TBD> {CounterID} [CounterChangePerSession] [CounterChangePerConsumedServiceUnit] [CounterChangeForFirstChargeableTimeUnit] [CounterChangePerSubsequentChargeableTimeUnit] [CounterChangePerChargeableVolumeUnit] [CounterChangeForFirstChargeableTimeUnitAfterSwitch] [CounterChangePerSubsequentChargeableTimeUnitAfterSwitch] [CounterChangePerSubsequentChargeableTimeUnitAfterSwitch] [CounterChangePerChargeableVolumeUnitAfterSwitch] [CounterChangePerChargeableVolumeUnitAfterSwitch] [CounterChangePerChargeableVolumeUnitAfterSwitch] [CounterThreshold] [SetCounterTo] [CounterExpiryDate]

7.1.4.2.23 CounterThreshold AVP

The CounterThreshold AVP is of type Integer32. It contains a threshold value for the addressed counter (identified by the associated CounterID AVP). If the value of the specified counter reaches this threshold value, all tariff information contained in the TRS message expires, and the Online Charging Function shall sent a new TRQ message to the Rating Function.

7.1.4.2.24 CounterType AVP

The CounterType AVP is of type Unsigned32. It contains an operator specific value which characterizes the addressed counter (identified by the associated CounterID AVP). The CounterType AVP is used only for descriptive purposes. In contrast to the CounterID AVP, the CounterType AVP may be not unique.

7.1.4.2.25 CounterValue AVP

The CounterValue AVP is of type Integer32. It contains the actual current value for the addressed counter (identified by the associated CounterID AVP) as stored in the Account Balance Management Function.

7.1.4.2.26 CounterValueBegin AVP

The CounterValueBegin AVP is of type Integer32. It contains the value for the addressed counter (identified by the associated CounterID AVP) at the beginning of the current online charging session.

7.1.4.2.27 CounterValueChange AVP

The CounterValueChange AVP is of type Integer32. It contains the change of the value for the addressed counter (identified by the associated CounterID AVP) as result of the current online charging session.

7.1.4.2.28 CounterValueEnd AVP

The CounterValueEnd AVP is of type Integer32. It contains the value for the addressed counter (identified by the associated CounterID AVP) at the end of the current online charging session.

7.1.4.2.29 DestinationID AVP

The DestinationID AVP is of type Grouped. It contains information about the destination of the service usage in the network (e.g. the called party in a telephony scenario). Multiple Destination AVPs can be included in one rating request

message (i.e. PRQ or TRQ), if the service is directed towards multiple destinations (e.g. one SMS to multiple recipients).

The DestinationID AVP has the following format:

DestinationID :: = < AVP Header: TBD> {DestinationIDType} {DestinationIDData}

7.1.4.2.30 DestinationIDData AVP

The DestinationIDData AVP is of type UTF8String. Its contents identify the destination to which the requested service is directed (e.g. the called party in a telephony scenario, the recipient of an SMS, ...). The DestinationIDType AVP defines which type of identifier is used.

If an APN is included in the DestinationIDData AVP, it should be noted that 3GPP TS 23.003 [203] defines the APN with a maximum length of 100 octets, but 3GPP TS 29.002 [204] uses a length of 63.

7.1.4.2.31 DestinationIDType AVP

The DestinationIDType AVP is of type Enumerated. It is used inside the DestinationID AVP, and it indicates which kind of destination information is contained in this DestinationIDData AVP.

The following values are currently defined for the DestinationIDType AVP:

- 0: Destination_Number
- 1: Destination_APN
- 2: Destination_URL
- 3: Destination_EmailAddress
- 4: Destination_PrivateID

7.1.4.2.32 EParameterE1 AVP

The EParameterE1 AVP is of type Integer32. It contains the Charge Advice Information Element e1 ("e-parameter e1") as defined in 3GPP TS 22.024 [201].

7.1.4.2.33 EParameterE2 AVP

The EParameterE2 AVP is of type Integer32. It contains the Charge Advice Information Element e2 ("e-parameter e2") as defined in 3GPP TS 22.024 [201].

7.1.4.2.34 EParameterE3 AVP

The EParameterE3 AVP is of type Integer32. It contains the Charge Advice Information Element e3 ("e-parameter e3") as defined in 3GPP TS 22.024 [201].

7.1.4.2.35 EParameterE4 AVP

The EParameterE4 AVP is of type Integer32. It contains the Charge Advice Information Element e4 ("e-parameter e4") as defined in 3GPP TS 22.024 [201].

7.1.4.2.36 EParameterE5 AVP

The EParameterE5 AVP is of type Integer32. It contains the Charge Advice Information Element e5 ("e-parameter e5") as defined in 3GPP TS 22.024 [201].

7.1.4.2.37 EParameterE6 AVP

The EParameterE6 AVP is of type Integer32. It contains the Charge Advice Information Element e6 ("e-parameter e6") as defined in 3GPP TS 22.024 [201].

7.1.4.2.38 EParameterE7 AVP

The EParameterE7 AVP is of type Integer32. It contains the Charge Advice Information Element e7 ("e-parameter e7") as defined in 3GPP TS 22.024 [201].

7.1.4.2.39 ExpiryTime AVP

The ExpiryTime AVP is of type Unsigned32. It is used in the TRS message. It contains the time period in seconds from the time included in the ActualTime AVP of the corresponding TRQ message until all tariff information contained in this TRS message expires.

The online charging function shall start a timer whenever a TRQ message is sent (i.e. at the timestamp indicated in the ActualTime AVP of the TRQ message). When this timer reaches the value indicated in the ExpiryTime AVP of the TRS message that is received in response, the online charging function shall send a new TRQ message to the Rating Function.

7.1.4.2.40 Extension AVP

The Extension AVP is of type Grouped. Its purpose is to allow transmission of additional information elements not covered by this document, in order to meet operator-specific requirements.

The format and the contents of this AVP are vendor- and/or operator-specific. The definition of this AVP is out of scope for 3GPP standards.

Note that the format of the Extension AVP may be different in the various messages of the Diameter Rating Application (i.e. PRQ, PRS, TRQ, TRS).

Editor's Note: Check if the notation "* [AVP]" can be used alternatively.

7.1.4.2.41 FirstRequest AVP

The FirstRequest AVP is of type Enumerated. Its purpose is to indicate, whether this TariffRequest message is the first Tariff Request message within this rating dialogue, i.e. this message "initiates" the rating dialogue.

The following values are defined for the FirstRequest AVP:

- 0: Subsequent Request:
- this is not the first Tariff Request message within this rating dialogue
- 1: First Request:
 - this is the first Tariff Request message in this rating dialogue

If the FirstRequest AVP is not included in a TariffRequest message, this shall be interpreted as a FirstRequest AVP set to "0", i.e. the TariffRequest is not the first request in this rating dialogue.

7.1.4.2.42 ImpactOnCounter AVP

The ImpactOnCounter AVP is of type Grouped. It contains information on how the counter has been modified as a result of the current online session. It is used by the Charging Data Function for inclusion in the CDRs (refer to subclause 7.2).

The ImpactOnCounter AVP has the following format:

ImpactOnCounter:: = < AVP Header: TBD> {CounterID} [CounterValueBegin] {CounterValueChange} [CounterValueEnd]

7.1.4.2.43 MinimalRequestedUnits AVP

The MinimalRequestedUnits AVP is of type Unsigned32. It defines the minimal number of service units the charging function intends to grant. This information is being used by the RF to calculate the allowed units and to reserve counters.

7.1.4.2.44 MonetaryTariff AVP

The MonetaryTariff AVP is of type Grouped. It is used in the TariffResponse message, and it contains the currently valid tariff information (i.e. the e-parameters that are valid at the time, when the TRS message is sent).

The MonetaryTariff AVP has the following format:

MonetaryTariff :: = < AVP Header: *TBD*> {EParameterE1} {EParameterE2} {EParameterE3} {EParameterE4} {EParameterE5} {EParameterE6} {EParameterE7}

7.1.4.2.45 MonetaryTariffAfterValidUnits AVP

The MonetaryTariffAfterValidUnits AVP is of type Grouped. It is used in the TariffResponse message, and it contains the tariff information (i.e. the e-parameters) that is valid after all valid units (as indicated in the ValidUnits AVP) have been used. This AVP may be used to optimize service availability in call scenarios involving a limited number of valid units (ref. to subsection 6.2.1.2.3 for details).

The MonetaryTariffAfterValidUnits AVP may only be included in a TRS message, if the ValidUnits AVP is also included in the same message.

The MonetaryTariffAfterValidUnits AVP has the following format:

```
MonetaryTariffAfterValidUnits :: = < AVP Header: TBD>
{EParameterE1}
{EParameterE2}
{EParameterE3}
{EParameterE4}
{EParameterE5}
{EParameterE6}
{EParameterE7}
```

7.1.4.2.46 MonetaryQuota AVP

The MonetaryQuota AVP is of type Unsigned32. It defines the amount of monetary units reserved by the charging function. The rating function calculates the amount of service units that can be consumed with this amount.

7.1.4.2.48 NextMonetaryTariff AVP

The NextMonetaryTariff AVP is of type Grouped. It is used in the TariffResponse message, and it contains the tariff information (i.e. the e-parameters) that is valid after a tariff switch has occured (as indicated in the TariffSwitchTime AVP).

The NextMonetaryTariff AVP may only be included in a TRS message, if the TariffSwitchTime AVP is also included in the same message.

The NextMonetaryTariff AVP has the following format:

```
NextMonetaryTariff :: = < AVP Header: TBD>
{EParameterE1}
{EParameterE2}
{EParameterE3}
{EParameterE4}
{EParameterE5}
{EParameterE6}
{EParameterE7}
```

7.1.4.2.48 Price AVP

The Price AVP is of type Unsigned32. It contains the price of the requested service.

7.1.4.2.49 RequestedCounter AVP

The RequestedCounter AVP is of type Unsigned32. An individual RequestedCounter AVP contains the ID of a counter (ref. 7.1.4.2.19). Multiple RequestedCounter AVPs may be included in one TRS message.

Only counters with CounterIDs included as a RequestedCounter AVP in a TRS message shall be included by the online charging function in subsequent TRQ messages within this session. The list of RequestedCounters is valid until a modified list is received by the online charging function in a subsequent TRS message or until the online charging session ends (i.e. if the list of requested counters does not change during the online charging session, the RequesedCounter AVPs must only be included in the first TRS message during this online charging session).

7.1.4.2.50 RequestedUnits AVP

The RequestedUnits AVP is of type Unsigned32. It defines how many service units the charging function intends to grant. This information is being used by the RF to reserve counters.

7.1.4.2.51 RequestSubType AVP

The RequestSubType AVP is of type Enumerated. It is used when class "B" rating function is used (for details see subclause 7.1.3.3).

The following values are currently defined for the RequestSubType AVP:

0: REQ_SUBTYPE_AOC

- 1: REQ_SUBTYPE_RESERVE
- 2: REQ_SUBTYPE_DEBIT
- 3: REQ_SUBTYPE_RELEASE

7.1.4.2.52 Service-Identifier AVP

Refer to [402] for details.

7.1.4.2.53 ServiceInformation AVP

The ServiceInformation AVP is defined in 3GPP TS 32.299.

Note that the Location Information is included inside the Service Information AVP.

7.1.4.2.54 SetCounterTo AVP

The SetCounterTo AVP is of type Integer32. It contains a value, to which the addressed counter (as identified by the associated CounterID AVP) shall be set. This AVP may be used, e.g., to reset counters.

Using the SetCounterTo AVP, the Rating Function can also trigger the creation of new counters: if the addressed counter does not exist, the Charging Function shall create this counter in the Account Balance Management Function and initialize it with the value contained in the SetCounterTo AVP.

7.1.4.2.55 Subscription-Id AVP

The Subscription-Id AVP is of type Grouped. It contains information which identifies the subscriber, to which the online charging session applies (i.e. the charged party).

The SubscriberID AVP has the following format:

Subscription-ID :: = < AVP Header: TBD> {Subscription-Id-Type} {Subscription-Id-Data}

3GPP TS 32.296 version 6.0.0 Release 6

60

Refer to [402] for details.

7.1.4.2.56 Subscription-Id-Data AVP

Refer to [402] for details.

7.1.4.2.57 Subscription-Id-Type AVP

The Subscription-Id-Type AVP is of type Enumerated. It is used inside the Subscription-Id AVP, and it indicates which kind of subscriber information is contained in this Subscription-Id AVP.

The following values are currently defined for the Subscription-Id-Type AVP:

- 0: END_USER_E164
- 1: END_USER_IMSI
- 2: END_USER_SIP_URI
- 3: END_USER_NAI
- 4: END_USER_PRIVATE

Refer to [402] for details.

7.1.4.2.58 TariffSwitchTime AVP

The TariffSwitchTime AVP is of type Unsigned32. It is used in the TRS message. It contains the time period in seconds from the time included in the ActualTime AVP of the corresponding TRQ message until the next tariff switch occurs. A value "0" of the TariffSwitchTime AVP means, that the tariff switch occurs immediately, i.e. the tariff information contained in the NextMonetaryTariff AVP is valid immediately.

7.1.4.2.59 ValidUnits AVP

The ValidUnits AVP is of type Unsigned32. It is used in the TRS message. It defines, for how many consumed service units the tariff information in this TRS message is valid. After the number of units defined in the ValidUnits AVP has been consumed by the subscriber, the online charging function shall sent a new TRQ message to the Rating Function. If available, the online charging function may use the MonetaryTariffAfterValidUnits AVP to charge service consumption after all valid units have been consumed (ref. to subsection 6.2.1.2.3 for details).

7.2 OCS Charging data records

Only general requirements on the generation and the contents of OCS CDRs are described in the present document. The detailed implementation is vendor specific and may be standardized in a later release.

7.2.1 General description

OCS charging data records (CDRs) are created in the Charging Data Function (CDF), which is always integrated in the Online Charging Functions (i.e. EBCF, SBCF). The generation of an OCS CDR is triggered by the first incoming online charging request from the network. The record remains open during the complete online charging session. It is closed after the final online charging response is sent from the OCF to the network (refer to subsection 6.2 for a definition of online charging request and online charging response). Partial records may be supported for some scenarios, e.g. for packet switched bearer charging.

OCS CDRs are transferred immediately from the CDF to the Charging Gateway Function (CGF) via the Ga reference point. The CGF forwards CDRs via the Bo reference point to the operator's post-processing systems.

The following types of OCS charging data records shall be supported:

- 1. in the scope of bearer level charging:
 - OCS CDR(s) for CS Charging
 - OCS CDR(s) for PS Charging

• OCS CDR(s) for WLAN Charging

Note that bearer level charging also covers SMS.

- 2. in the scope of subsystem level charging:
 - OCS CDR(s) for IMS Charging
- 3. in the scope of service (event) level charging:
 - OCS CDR(s) for MMS Charging
 - OCS CDR(s) for LCS Charging

Additional CDRs may be supported for further services.

OCS records include only data from the incoming online charging requests and internal data from the OCS. The following charging data are required in CDRs (if applicable for the online charging session):

- data relevant for charging from CAP messages (InitialDP, ApplyChargingReport, ...)
- data relevant for charging from Ro messages (Credit Control Request)
- tariff information received from the Rating Function
- call / session charges
- account balance at the end of the online charging session
- counter values at the beginning and at the end of the online charging session; optionally also the change of counter values that occured due to the specific online charging session.
 Note that inclusion of the change of counter values is especially important, when multiple online charging sessions can occur in parallel (e.g. when counters are shared among several subscribers).

It is not required that the OCS collects further information from systems outside the OCS just for inclusion in the records.

The Charging Gateway Function can be integrated with each of the Charging Functions (SBCF, EBCF), because all data necessary for the generation of OCS CDRs is already available in the Charging Functions.

OCS CDR files are transferred from the Charging Gateway Function to the operator's post-processing systems via the Bo reference point (see [1], [52] for details).

Annex A (informative): Change history

	Change history						
Date	TSG #	TSG Doc.	CR	Rev	Subject/Comment	Old	New
Mar 2004	S_23	SP-040141			Submitted to TSG SA#23 for Information	1.0.0	
Sep 2004	S_25	SP-040551			Submitted to TSG SA#25 for the 2 nd time for Information	1.8.0	1.8.1
Dec 2004	S_26	SP-040774			Submitted to TSG SA#26 for Approval	2.0.0	6.0.0

History

Document history		
V6.0.0	December 2004	Publication