ETSI TS 129 274 V9.9.0 (2012-01)



Universal Mobile Telecommunications System (UMTS); LTE; 3GPP Evolved Packet System (EPS); Evolved General Packet Radio Service (GPRS) Tunnelling Protocol for Control plane (GTPv2-C); Stage 3 (3GPP TS 29.274 version 9.9.0 Release 9)



Reference RTS/TSGC-0429274v990

> Keywords LTE.UMTS

ETSI

650 Route des Lucioles F-06921 Sophia Antipolis Cedex - FRANCE

Tel.: +33 4 92 94 42 00 Fax: +33 4 93 65 47 16

Siret N° 348 623 562 00017 - NAF 742 C Association à but non lucratif enregistrée à la Sous-Préfecture de Grasse (06) N° 7803/88

Important notice

Individual copies of the present document can be downloaded from: http://www.etsi.org

The present document may be made available in more than one electronic version or in print. In any case of existing or perceived difference in contents between such versions, the reference version is the Portable Document Format (PDF). In case of dispute, the reference shall be the printing on ETSI printers of the PDF version kept on a specific network drive within ETSI Secretariat.

Users of the present document should be aware that the document may be subject to revision or change of status. Information on the current status of this and other ETSI documents is available at http://portal.etsi.org/tb/status/status.asp

If you find errors in the present document, please send your comment to one of the following services: http://portal.etsi.org/chaircor/ETSI_support.asp

Copyright Notification

No part may be reproduced except as authorized by written permission. The copyright and the foregoing restriction extend to reproduction in all media.

> © European Telecommunications Standards Institute 2012. All rights reserved.

DECTTM, PLUGTESTSTM, UMTSTM and the ETSI logo are Trade Marks of ETSI registered for the benefit of its Members. **3GPP**[™] and **LTE**[™] are Trade Marks of ETSI registered for the benefit of its Members and of the 3GPP Organizational Partners.

GSM® and the GSM logo are Trade Marks registered and owned by the GSM Association.

Intellectual Property Rights

IPRs essential or potentially essential to the present document may have been declared to ETSI. The information pertaining to these essential IPRs, if any, is publicly available for **ETSI members and non-members**, and can be found in ETSI SR 000 314: "Intellectual Property Rights (IPRs); Essential, or potentially Essential, IPRs notified to ETSI in respect of ETSI standards", which is available from the ETSI Secretariat. Latest updates are available on the ETSI Web server (http://ipr.etsi.org).

Pursuant to the ETSI IPR Policy, no investigation, including IPR searches, has been carried out by ETSI. No guarantee can be given as to the existence of other IPRs not referenced in ETSI SR 000 314 (or the updates on the ETSI Web server) which are, or may be, or may become, essential to the present document.

Foreword

This Technical Specification (TS) has been produced by ETSI 3rd Generation Partnership Project (3GPP).

The present document may refer to technical specifications or reports using their 3GPP identities, UMTS identities or GSM identities. These should be interpreted as being references to the corresponding ETSI deliverables.

The cross reference between GSM, UMTS, 3GPP and ETSI identities can be found under <u>http://webapp.etsi.org/key/queryform.asp</u>.

Contents

Intelle	ectual Property Rights	2
Forew	/ord	2
Forew	vord	8
1	Scope	9
2	References	9
3	Definitions, symbols and abbreviations	11
3.1	Definitions	
3.2 3.3	Symbols Abbreviations	
4	General	13
4.1	GTP Tunnel	13
4.2	Protocol stack	13
4.2.0	General	
4.2.1	UDP header and port numbers	14
4.2.1.0		
4.2.1.1		
4.2.1.2		
4.2.1.3	06,	
4.2.2	IP header and IP addresses	
4.2.2.1		
4.2.2.2		
4.2.2.3		
4.2.3	Layer 2	
4.2.4	Layer 1	
4.2.5	Messages with GTPv2 defined replies: Classification of Initial and Triggered Messages	
4.3	Transmission Order and Bit Definitions	
5	GTP Header for Control Plane	
5.1	General format	
5.2	Control Plane GTP Extension Header	
5.3	GTP-C header for Echo and Version Not Supported messages	
5.4	EPC specific GTP-C header	
5.5	Usage of the GTPv2-C Header	
5.6	Format of the GTPv2-C Message	20
	GTP-C Message Types and Message Formats	21
6.1 6.1.1	Message Format and Type values	
6.1.2	Presence requirements of Information Elements Grouped Information Elements	
6.1.3	Information Element instance	
6.2	Message Granularity	
0.2 7	GTP-C messages	
7.1	Path Management Messages	
7.1.0	General	
7.1.1	Echo Request	
7.1.2	Echo Response	
7.1.2	Version Not Supported Indication	
7.2	Tunnel Management Messages	
7.2.1	Create Session Request	
7.2.1	Create Session Request	
7.2.3	Create Bearer Request	
7.2.4	Create Bearer Response	
7.2.5	Bearer Resource Command	
7.2.6	Bearer Resource Failure Indication	

7.2.7	Modify Bearer Request	11
7.2.8	Modify Bearer Response	
7.2.9	Delete Session Request and Delete Bearer Request	
7.2.9.1	Delete Session Request and Delete Dealer Request	
7.2.9.2	Delete Bearer Request	
7.2.10	Delete Session Response and Delete Bearer Response	
7.2.10.1	Delete Session Response and Delete Dearer Response	
7.2.10.1	Delete Bearer Response	
7.2.10.2	Downlink Data Notification messages	
7.2.11.1	Downlink Data Notification	
7.2.11.2	Downlink Data Notification Acknowledge	
7.2.11.3	Downlink Data Notification Failure Indication.	
7.2.12	Delete Indirect Data Forwarding Tunnel Request	
7.2.13	Delete Indirect Data Forwarding Tunnel Response	
7.2.14	Modify Bearer Command and Failure Indication	
7.2.14.1	Modify Bearer Command	
7.2.14.2	Modify Bearer Failure Indication	
7.2.15	Update Bearer Request	
7.2.16	Update Bearer Response	
7.2.17	Delete Bearer Command and Failure Indication	
7.2.17.1	Delete Bearer Command	
7.2.17.2	Delete Bearer Failure Indication	
7.2.18	Create Indirect Data Forwarding Tunnel Request	
7.2.19	Create Indirect Data Forwarding Tunnel Response	
7.2.20	(void)	
7.2.21	Release Access Bearers Request	77
7.2.22	Release Access Bearers Response	
7.2.23	Stop Paging Indication	79
7.3	Mobility Management Messages	79
7.3.1	Forward Relocation Request	79
7.3.2	Forward Relocation Response	83
7.3.3	Forward Relocation Complete Notification	85
7.3.4	Forward Relocation Complete Acknowledge	86
7.3.5	Context Request	86
7.3.6	Context Response	
7.3.7	Context Acknowledge	
7.3.8	Identification Request	
7.3.9	Identification Response	95
7.3.10	Forward Access Context Notification	96
7.3.11	Forward Access Context Acknowledge	
7.3.12	Detach Notification	
7.3.13	Detach Acknowledge	
7.3.14	Change Notification Request	
7.3.15	Change Notification Response	
7.3.16	Relocation Cancel Request	
7.3.17	Relocation Cancel Response	
7.3.18	Configuration Transfer Tunnel	
7.3.19	RAN Information Relay	
7.4	CS Fallback and SRVCC related messages	
7.4.1	Suspend Notification	
7.4.2	Suspend Acknowledge	
7.4.3	Resume Notification	
7.4.4	Resume Acknowledge	
7.4.5	CS Paging Indication	
7.4.6	Alert MME Notification	
7.4.7	Alert MME Acknowledge	
7.4.8	UE Activity Notification	
7.4.9 7.5	UE Activity Acknowledge	
7.5 7.5.1	Non-3GPP access related messages	
7.5.1	Create Forwarding Tunnel Request Create Forwarding Tunnel Response	
7.5.2	Reliable Delivery of Signalling Messages	
	Remute Denvery of Dignaming messages	

7.7	Error Handling	109
7.7.0	Handling Piggybacked Messages	
7.7.1	Protocol Errors	
7.7.2	Different GTP Versions	
7.7.3	GTP Message of Invalid Length	
7.7.4	Unknown GTP Message	
7.7.5	Unexpected GTP Message	
7.7.6	Missing Information Elements	
7.7.7	Invalid Length Information Element	
7.7.8	Semantically incorrect Information Element	
7.7.9	Unknown or unexpected Information Element	
7.7.10	I	
7.7.11	TFT Error Handling	
7.8	Path Failure	
7.9	Restoration and Recovery	
7.9.1	Delete PDN Connection Set Request	
7.9.2	Delete PDN Connection Set Response	
7.9.3	Update PDN Connection Set Request	
7.9.4	Update PDN Connection Set Response	
7.10	Fallback to GTPv1 mechanism	
7.11	Fallback to GTPv0	
7.12	Trace Management Messages	
7.12.1		
7.12.2		
7.13	MBMS Messages	
7.13.1		
7.13.2		
7.13.3		
7.13.4	1 1	
7.13.5		
8	GTP-C Information Elements	
8 8.1	GTP-C Information Elements Information Element Types	
8 8.1 8.2	GTP-C Information Elements Information Element Types Information Element Format	
8 8.1 8.2 8.3	GTP-C Information Elements Information Element Types Information Element Format International Mobile Subscriber Identity (IMSI)	
8 8.1 8.2 8.3 8.4	GTP-C Information Elements Information Element Types Information Element Format International Mobile Subscriber Identity (IMSI) Cause	
8 8.1 8.2 8.3 8.4 8.5	GTP-C Information Elements Information Element Types Information Element Format International Mobile Subscriber Identity (IMSI) Cause Recovery (Restart Counter)	
8 8.1 8.2 8.3 8.4 8.5 8.6	GTP-C Information Elements Information Element Types Information Element Format International Mobile Subscriber Identity (IMSI) Cause Recovery (Restart Counter) Access Point Name (APN)	
8 8.1 8.2 8.3 8.4 8.5 8.6 8.7	GTP-C Information Elements Information Element Types Information Element Format International Mobile Subscriber Identity (IMSI) Cause Recovery (Restart Counter) Access Point Name (APN) Aggregate Maximum Bit Rate (AMBR)	120 120 122 123 123 123 126 126 126 127
8 8.1 8.2 8.3 8.4 8.5 8.6 8.7 8.8	GTP-C Information Elements Information Element Types Information Element Format International Mobile Subscriber Identity (IMSI) Cause Recovery (Restart Counter) Access Point Name (APN) Aggregate Maximum Bit Rate (AMBR) EPS Bearer ID (EBI)	120 120 122 123 123 123 126 126 126 127 127
8 8.1 8.2 8.3 8.4 8.5 8.6 8.7 8.8 8.9	GTP-C Information Elements Information Element Types Information Element Format International Mobile Subscriber Identity (IMSI) Cause Recovery (Restart Counter) Access Point Name (APN) Aggregate Maximum Bit Rate (AMBR) EPS Bearer ID (EBI) IP Address	120 120 122 123 123 123 123 126 126 126 127 127
8 8.1 8.2 8.3 8.4 8.5 8.6 8.7 8.8 8.9 8.10	GTP-C Information Elements Information Element Types Information Element Format International Mobile Subscriber Identity (IMSI) Cause Recovery (Restart Counter) Access Point Name (APN) Aggregate Maximum Bit Rate (AMBR) EPS Bearer ID (EBI) IP Address Mobile Equipment Identity (MEI)	120 120 122 123 123 123 123 126 126 127 127 127 127
8 8.1 8.2 8.3 8.4 8.5 8.6 8.7 8.8 8.9 8.10 8.11	GTP-C Information Elements Information Element Types Information Element Format International Mobile Subscriber Identity (IMSI) Cause Recovery (Restart Counter) Access Point Name (APN) Aggregate Maximum Bit Rate (AMBR) EPS Bearer ID (EBI) IP Address Mobile Equipment Identity (MEI) MSISDN	120 120 122 123 123 123 123 123 126 126 127 127 127 127 127 127
8 8.1 8.2 8.3 8.4 8.5 8.6 8.7 8.8 8.9 8.10 8.11 8.12	GTP-C Information Elements Information Element Types Information Element Format International Mobile Subscriber Identity (IMSI) Cause Recovery (Restart Counter) Access Point Name (APN) Aggregate Maximum Bit Rate (AMBR) EPS Bearer ID (EBI) IP Address Mobile Equipment Identity (MEI) MSISDN Indication	
8 8.1 8.2 8.3 8.4 8.5 8.6 8.7 8.8 8.9 8.10 8.11 8.12 8.13	GTP-C Information Elements Information Element Types Information Element Format International Mobile Subscriber Identity (IMSI) Cause Recovery (Restart Counter) Access Point Name (APN) Aggregate Maximum Bit Rate (AMBR) EPS Bearer ID (EBI) IP Address Mobile Equipment Identity (MEI) MSISDN Indication Protocol Configuration Options (PCO)	120 120 122 123 123 123 126 126 126 126 127 127 127 127 127 127 128 128 130
8 8.1 8.2 8.3 8.4 8.5 8.6 8.7 8.8 8.9 8.10 8.11 8.12 8.13 8.14	GTP-C Information Elements Information Element Types Information Element Format International Mobile Subscriber Identity (IMSI) Cause Recovery (Restart Counter) Access Point Name (APN) Aggregate Maximum Bit Rate (AMBR) EPS Bearer ID (EBI) IP Address Mobile Equipment Identity (MEI) MSISDN Indication Protocol Configuration Options (PCO) PDN Address Allocation (PAA)	120 120 122 123 123 123 126 126 126 127 127 127 127 127 127 127 128 128 130 130
8 8.1 8.2 8.3 8.4 8.5 8.6 8.7 8.8 8.9 8.10 8.11 8.12 8.13 8.14 8.15	GTP-C Information Elements Information Element Types Information Element Format International Mobile Subscriber Identity (IMSI) Cause Recovery (Restart Counter) Access Point Name (APN) Aggregate Maximum Bit Rate (AMBR) EPS Bearer ID (EBI) IP Address Mobile Equipment Identity (MEI) MSISDN Indication Protocol Configuration Options (PCO) PDN Address Allocation (PAA) Bearer Quality of Service (Bearer QoS)	120 120 122 123 123 123 126 126 126 127 127 127 127 127 127 127 127
8 8.1 8.2 8.3 8.4 8.5 8.6 8.7 8.8 8.9 8.10 8.11 8.12 8.13 8.14 8.15 8.16	GTP-C Information Elements Information Element Types Information Element Format International Mobile Subscriber Identity (IMSI) Cause Recovery (Restart Counter) Access Point Name (APN) Aggregate Maximum Bit Rate (AMBR) EPS Bearer ID (EBI) IP Address Mobile Equipment Identity (MEI) MSISDN Indication Protocol Configuration Options (PCO) PDN Address Allocation (PAA) Bearer Quality of Service (Bearer QoS) Flow Quality of Service (Flow QoS)	120 120 122 123 123 123 126 126 126 127 127 127 127 127 127 127 127
8 8.1 8.2 8.3 8.4 8.5 8.6 8.7 8.8 8.9 8.10 8.11 8.12 8.13 8.14 8.15 8.16 8.17	GTP-C Information Elements Information Element Types Information Element Format International Mobile Subscriber Identity (IMSI) Cause Recovery (Restart Counter) Access Point Name (APN) Aggregate Maximum Bit Rate (AMBR) EPS Bearer ID (EBI) IP Address Mobile Equipment Identity (MEI) MSISDN Indication Protocol Configuration Options (PCO) PDN Address Allocation (PAA) Bearer Quality of Service (Bearer QoS) Flow Quality of Service (Flow QoS) RAT Type	120 120 122 123 123 123 123 124 126 126 127 127 127 127 127 127 127 127
8 8.1 8.2 8.3 8.4 8.5 8.6 8.7 8.8 8.9 8.10 8.11 8.12 8.13 8.14 8.15 8.16 8.17 8.18	GTP-C Information Elements Information Element Types Information Element Format International Mobile Subscriber Identity (IMSI) Cause Recovery (Restart Counter) Access Point Name (APN) Aggregate Maximum Bit Rate (AMBR) EPS Bearer ID (EBI) IP Address Mobile Equipment Identity (MEI) MSISDN Indication Protocol Configuration Options (PCO) PDN Address Allocation (PAA) Bearer Quality of Service (Bearer QoS) Flow Quality of Service (Flow QoS) RAT Type Serving Network	120 120 122 123 123 123 123 124 126 126 127 127 127 127 127 127 127 127
8 8.1 8.2 8.3 8.4 8.5 8.6 8.7 8.8 8.9 8.10 8.11 8.12 8.13 8.14 8.15 8.16 8.17 8.18 8.19	GTP-C Information Elements Information Element Types Information Element Format International Mobile Subscriber Identity (IMSI) Cause Recovery (Restart Counter) Access Point Name (APN) Aggregate Maximum Bit Rate (AMBR) EPS Bearer ID (EBI) IP Address Mobile Equipment Identity (MEI) MSISDN Indication Protocol Configuration Options (PCO) PDN Address Allocation (PAA) Bearer Quality of Service (Bearer QoS) Flow Quality of Service (Flow QoS) RAT Type Serving Network EPS Bearer Level Traffic Flow Template (Bearer TFT)	120 120 122 123 123 123 126 126 127 127 127 127 127 127 127 127
8 8.1 8.2 8.3 8.4 8.5 8.6 8.7 8.8 8.9 8.10 8.11 8.12 8.13 8.14 8.15 8.16 8.17 8.18 8.19 8.20	GTP-C Information Elements Information Element Types Information Element Format International Mobile Subscriber Identity (IMSI) Cause Recovery (Restart Counter) Access Point Name (APN) Aggregate Maximum Bit Rate (AMBR) EPS Bearer ID (EBI) IP Address Mobile Equipment Identity (MEI) MSISDN Indication Protocol Configuration Options (PCO) PDN Address Allocation (PAA) Bearer Quality of Service (Bearer QoS) Flow Quality of Service (Flow QoS) RAT Type Serving Network EPS Bearer Level Traffic Flow Template (Bearer TFT) Traffic Aggregate Description (TAD)	120 120 122 123 123 123 126 126 127 127 127 127 127 127 127 127
8 8.1 8.2 8.3 8.4 8.5 8.6 8.7 8.8 8.9 8.10 8.11 8.12 8.13 8.14 8.15 8.16 8.17 8.18 8.19	GTP-C Information Elements Information Element Types Information Element Format International Mobile Subscriber Identity (IMSI) Cause Recovery (Restart Counter) Access Point Name (APN) Aggregate Maximum Bit Rate (AMBR) EPS Bearer ID (EBI). IP Address Mobile Equipment Identity (MEI) MSISDN Indication Protocol Configuration Options (PCO) PDN Address Allocation (PAA) Bearer Quality of Service (Bearer QoS) Flow Quality of Service (Flow QoS) RAT Type Serving Network EPS Bearer Level Traffic Flow Template (Bearer TFT) Traffic Aggregate Description (TAD) User Location Information (ULI)	120 120 121 123 123 123 123 123 123 123 123 123 124 125 126 127 127 127 127 127 127 127 127 127 127 127 127 127 127 127 127 128 130 131 132 133 133 133 133
8 8.1 8.2 8.3 8.4 8.5 8.6 8.7 8.8 8.9 8.10 8.11 8.12 8.13 8.14 8.15 8.16 8.17 8.18 8.19 8.20 8.21 8.21 8.21 8.21 8.22 8.3 8.4 8.5 8.5 8.6 8.7 8.8 8.9 8.10 8.11 8.12 8.13 8.14 8.15 8.16 8.17 8.12 8.13 8.14 8.15 8.16 8.11 8.12 8.13 8.14 8.15 8.16 8.11 8.12 8.13 8.14 8.15 8.16 8.11 8.12 8.13 8.14 8.15 8.16 8.17 8.12 8.10 8.11 8.12 8.10 8.11 8.12 8.13 8.14 8.15 8.16 8.17 8.20 8.20 8.21 8.21 8.12 8.20 8.21 8.20 8.21 8.20 8.21 8.20 8.21 8.20 8.21 8.20 8.21 8.21 8.21 8.20 8.21 8.	GTP-C Information Elements Information Element Types Information Element Format International Mobile Subscriber Identity (IMSI) Cause Recovery (Restart Counter) Access Point Name (APN) Aggregate Maximum Bit Rate (AMBR) EPS Bearer ID (EBI) IP Address Mobile Equipment Identity (MEI) MSISDN Indication Protocol Configuration Options (PCO) PDN Address Allocation (PAA) Bearer Quality of Service (Bearer QoS) Flow Quality of Service (Flow QoS) RAT Type Serving Network EPS Bearer Level Traffic Flow Template (Bearer TFT) Traffic Aggregate Description (TAD) User Location Information (ULI) CGI field	120 120 121 123 123 123 123 123 123 123 123 123 124 125 126 127 127 127 127 127 127 128 130 131 132 133 133 133 133 133 133 133 133 133 134
8 8.1 8.2 8.3 8.4 8.5 8.6 8.7 8.8 8.9 8.10 8.11 8.12 8.13 8.14 8.15 8.16 8.17 8.18 8.19 8.20 8.21 8.21.1 8.21.2	GTP-C Information Elements Information Element Types Information Element Format International Mobile Subscriber Identity (IMSI) Cause Recovery (Restart Counter) Access Point Name (APN) Aggregate Maximum Bit Rate (AMBR) EPS Bearer ID (EBI) IP Address Mobile Equipment Identity (MEI) MSISDN Indication Protocol Configuration Options (PCO) PDN Address Allocation (PAA) Bearer Quality of Service (Bearer QoS) Flow Quality of Service (Flow QoS) RAT Type Serving Network EPS Bearer Level Traffic Flow Template (Bearer TFT) Traffic Aggregate Description (TAD) User Location Information (ULI) CGI field	120 120 121 123 123 123 123 123 123 123 123 123 124 125 126 127 127 127 127 128 128 130 131 132 133 133 133 133 133 134
8 8.1 8.2 8.3 8.4 8.5 8.6 8.7 8.8 8.9 8.10 8.11 8.12 8.13 8.14 8.15 8.16 8.17 8.18 8.19 8.20 8.21 8.21.1 8.21.2 8.21.3	GTP-C Information Elements Information Element Types Information Element Format International Mobile Subscriber Identity (IMSI) Cause Recovery (Restart Counter) Access Point Name (APN) Aggregate Maximum Bit Rate (AMBR) EPS Bearer ID (EBI) IP Address Mobile Equipment Identity (MEI) MSISDN Indication Protocol Configuration Options (PCO) PDN Address Allocation (PAA) Bearer Quality of Service (Bearer QoS) Flow Quality of Service (Flow QoS) RAT Type Serving Network EPS Bearer Level Traffic Flow Template (Bearer TFT) Traffic Aggregate Description (TAD) User Location Information (ULI) CGI field SAI field RAI field	120 120 121 123 123 123 123 123 123 123 123 123 124 125 126 127 127 127 127 128 128 130 131 132 133 133 133 133 134 135
8 8.1 8.2 8.3 8.4 8.5 8.6 8.7 8.8 8.9 8.10 8.11 8.12 8.13 8.14 8.15 8.16 8.17 8.18 8.19 8.20 8.21 8.21.1 8.21.2	GTP-C Information Element Types Information Element Types Information Element Format International Mobile Subscriber Identity (IMSI) Cause Recovery (Restart Counter) Access Point Name (APN) Aggregate Maximum Bit Rate (AMBR) EPS Bearer ID (EBI) IP Address Mobile Equipment Identity (MEI) MSISDN Indication Protocol Configuration Options (PCO) PDN Address Allocation (PAA) Bearer Quality of Service (Bearer QoS) Flow Quality of Service (Flow QoS) RAT Type Serving Network EPS Bearer Level Traffic Flow Template (Bearer TFT). Traffic Aggregate Description (TAD) User Location Information (ULI) CGI field SAI field RAI field RAI field TAI field	120 120 121 123 123 123 123 123 123 123 123 123 124 125 126 127 127 127 127 128 128 130 131 132 133 133 133 133 134 135
	GTP-C Information Elements Information Element Types Information Element Format International Mobile Subscriber Identity (IMSI) Cause Recovery (Restart Counter) Access Point Name (APN) Access Point Name (APN) Aggregate Maximum Bit Rate (AMBR) EPS Bearer ID (EBI) IP Address Mobile Equipment Identity (MEI) MSISDN Indication Protocol Configuration Options (PCO) PDN Address Allocation (PAA) Bearer Quality of Service (Bearer QoS) Flow Quality of Service (Flow QoS) RAT Type Serving Network EPS Bearer Level Traffic Flow Template (Bearer TFT) Traffic Aggregate Description (TAD) User Location Information (ULI) CGI field SAI field RAI field TAI field TAI field TAI field TAI field TAI field	$\begin{array}{c} 120 \\ 120 \\ 120 \\ 122 \\ 123 \\ 123 \\ 123 \\ 123 \\ 123 \\ 123 \\ 124 \\ 125 \\ 126 \\ 127 \\$
8 8.1 8.2 8.3 8.4 8.5 8.6 8.7 8.8 8.9 8.10 8.11 8.12 8.13 8.14 8.15 8.16 8.17 8.18 8.19 8.20 8.21 8.21.1 8.21.2 8.21.3 8.21.4 8.21.5	GTP-C Information Elements Information Element Types Information Element Format International Mobile Subscriber Identity (IMSI) Cause Recovery (Restart Counter) Access Point Name (APN) Access Point Name (APN) Aggregate Maximum Bit Rate (AMBR) EPS Bearer ID (EBI) IP Address Mobile Equipment Identity (MEI) MSISDN Indication Protocol Configuration Options (PCO) PDN Address Allocation (PAA) Bearer Quality of Service (Bearer QoS) Flow Quality of Service (Flow QoS) RAT Type Serving Network EPS Bearer Level Traffic Flow Template (Bearer TFT) Traffic Aggregate Description (TAD) User Location Information (ULI) CGI field SAI field RAI field TAI field TAI field TAI field TAI field TAI field	$\begin{array}{c} 120 \\ 120 \\ 120 \\ 122 \\ 123 \\ 123 \\ 123 \\ 123 \\ 126 \\ 126 \\ 126 \\ 127 \\ 127 \\ 127 \\ 127 \\ 127 \\ 127 \\ 127 \\ 127 \\ 128 \\ 130 \\ 130 \\ 130 \\ 130 \\ 131 \\ 132 \\ 133 \\ 133 \\ 133 \\ 133 \\ 133 \\ 133 \\ 134 \\ 134 \\ 135 \\ 135 \\ 135 \\ 135 \\ 135 \\ 136 \\ 136 \\ 136 \\ 120 \\$

24	Global CN-Id	
25	S103 PDN Data Forwarding Info (S103PDF)	
26	S1-U Data Forwarding (S1UDF)	
27	Delay Value	
28	Bearer Context	
9	Charging ID	
)	Charging Characteristics	
	Trace Information	
	Bearer Flags	
	(void)	
	PDN Type	
	Procedure Transaction ID (PTI)	141
	DRX Parameter	
	UE Network Capability	
	MM Context	142
	PDN Connection	150
	PDU Numbers	150
	Packet TMSI (P-TMSI)	150
	P-TMSI Signature	151
	Hop Counter	151
	UE Time Zone	151
	Trace Reference	152
	Complete Request Message	152
	GUTI	152
	Fully Qualified Container (F-Container)	153
	Fully Qualified Cause (F-Cause)	154
	Selected PLMN ID	154
	Target Identification	155
	(void)	156
	Packet Flow ID	156
	RAB Context	157
	Source RNC PDCP context info	157
	UDP Source Port Number	157
	APN Restriction	158
	Selection Mode	158
	Source Identification	
	(void)	
	Change Reporting Action	
	Fully qualified PDN Connection Set Identifier (FQ-CSID)	160
	Channel needed	
	eMLPP Priority	
	Node Type	
	Fully Qualified Domain Name (FQDN)	
	Private Extension	
	Transaction Identifier (TI)	
	MBMS Session Duration	
	MBMS Service Area	
	MBMS Session Identifier	
	MBMS Flow Identifier	
	MBMS IP Multicast Distribution	
	MBMS Distribution Acknowledge	
	User CSG Information (UCI)	
	CSG Information Reporting Action	
	RFSP Index	166
	CSG ID	
	CSG Membership Indication (CMI)	
	Service indicator	167
	Detach Type	
	Local Distinguished Name (LDN)	167
	(void)	168
	MBMS Time to Data Transfer	
	(void)	168

8.86	5 (void)	
8.87		
8.88	8 (void)	
8.89	P Temporary Mobile Group Identity (TMGI)	
8.90		
8.91	Additional flags for SRVCC	
8.92	2 (void)	
8.93	3 (void)	
9	Security	
10	IP - The Networking Technology used by GTP	
10.1		
10.2		
Anne	nex A (Informative): Backward Compatibility Guidelines for I	nformation Elements171
Anne	nex B (informative): Change History	
Histo	tory	

Foreword

This Technical Specification has been produced by the 3rd Generation Partnership Project (3GPP).

The contents of the present document are subject to continuing work within the TSG and may change following formal TSG approval. Should the TSG modify the contents of the present document, it will be re-released by the TSG with an identifying change of release date and an increase in version number as follows:

Version x.y.z

where:

- x the first digit:
 - 1 presented to TSG for information;
 - 2 presented to TSG for approval;
 - 3 or greater indicates TSG approved document under change control.
- y the second digit is incremented for all changes of substance, i.e. technical enhancements, corrections, updates, etc.
- z the third digit is incremented when editorial only changes have been incorporated in the document.

1 Scope

The present document specifies the stage 3 of the control plane of the GPRS Tunnelling Protocol, Version 2 for Evolved Packet System interfaces (GTPv2-C).

In this document, unless otherwise specified the S5 interface refers always to "GTP-based S5" and S8 interface refers always to "GTP-based S8" interface.

GTPv2-C shall be used across the following EPC signalling interfaces: S3, S4, S5, S8, S10, S11 and S16.

GTPv2-C shall be used across the Sm and Sn interfaces for MBMS in EPS.

GTPv2-C based protocols shall also be used across Sv (3GPP TS 29.280 [15]) and S101 (3GPP TS 29.276 [14]) interfaces.

2 References

The following documents contain provisions which, through reference in this text, constitute provisions of the present document.

- References are either specific (identified by date of publication, edition number, version number, etc.) or non-specific.
- For a specific reference, subsequent revisions do not apply.
- For a non-specific reference, the latest version applies. In the case of a reference to a 3GPP document (including a GSM document), a non-specific reference implicitly refers to the latest version of that document *in the same Release as the present document*.
- [1] 3GPP TR 21.905: "Vocabulary for 3GPP Specifications".
- [2] 3GPP TS 23.003: "Numbering, addressing and identification".
- [3] 3GPP TS 23.401: "General Packet Radio Service (GPRS) enhancements for Evolved Universal Terrestrial Radio Access Network (E-UTRAN) access".
- [4] 3GPP TS 29.060: "General Packet Radio Service (GPRS); GPRS Tunnelling Protocol (GTP) across the Gn and Gp interface".
- [5] 3GPP TS 24.008: "Mobile radio interface Layer 3 specification; Core network protocols; Stage 3".
- [6] IETF RFC 791 (STD 0005): "Internet Protocol", J. Postel.
- [7] IETF RFC 768 (STD 0006): "User Datagram Protocol", J. Postel.
- [8] 3GPP TS 32.251: "Telecommunication Management; Charging Management; Packet Switched (PS) domain charging.
- [9] 3GPP TS 32.298: "Telecommunication Management; Charging Management; Charging Data Record (CDR) parameter classification.
- [10] 3GPP TS 36.413: "Evolved Universal Terrestrial Radio Access Network (E-UTRAN); S1 Application Protocol (S1AP)".
- [11] 3GPP TS 33.102: "3G security; Security architecture".
- [12] 3GPP TS 33.401: "3GPP System Architecture Evolution (SAE); Security architecture".
- [13] 3GPP TS 29.281: "GPRS Tunnelling Protocol User Plane (GTPv1-U)".
- [14] 3GPP TS 29.276: "Optimized Handover Procedures and Protocols between E-UTRAN Access and cdma2000 HRPD Access Stage 3".

- [15] 3GPP TS 29.280: "3GPP EPS Sv interface (MME to MSC) for SRVCC".
- [16] IETF RFC 2460: "Internet Protocol, Version 6 (IPv6) Specification".
- [17] 3GPP TS 23.007: "Restoration procedures".
- [18] 3GPP TS 32.422: "Telecommunication management; Subscriber and equipment trace; Trace control and configuration management ".
- [19] 3GPP TS 36.300: "Evolved Universal Terrestrial Radio Access (E-UTRA) and Evolved Universal Terrestrial Radio Access Network (E-UTRAN); Overall description; Stage 2".
- [20] 3GPP TS 36.414: "Evolved Universal Terrestrial Radio Access Network (E-UTRAN); S1 data transport".
- [21] 3GPP TS 23.272: "Circuit switched fallback in Evolved Packet System; Stage 2".
- [22] 3GPP TS 29.118: "Mobility Management Entity (MME) Visitor Location Register (VLR) SGs interface specification".
- [23] 3GPP TS 24.301: "Non-Access-Stratum (NAS) protocol for Evolved Packet".
- [24] void
- [25] ITU-T Recommendation E.164: "The international public telecommunication numbering plan".
- [26] 3GPP TS 29.275: "Proxy Mobile IPv6 (PMIPv6) based Mobility and Tunnelling protocols; Stage 3".
- [27] 3GPP TS 44.018: "Mobile radio interface layer 3 specification; Radio Resource Control Protocol".
- [28] 3GPP TS 48.008: "Mobile-services Switching Centre Base Station System (MSC-BSS) interface; Layer 3 specification".
- [29] 3GPP TS 29.212: "Policy and charging control over Gx reference point".
- [30] 3GPP TS 24.007: "Mobile radio interface signalling layer 3; General aspects".
- [31] IETF RFC 1035:"Domain Names Implementation and Specification".
- [32] 3GPP TS 29.303: "Domain Name System Procedures; Stage 3".
- [33] 3GPP TS 25.413: "UTRAN Iu Interface RANAP Signalling".
- [34] 3GPP TS 48.018: "General Packet Radio Service (GPRS); Base Station System (BSS) Serving GPRS Support Node (SGSN); BSS GPRS Protocol (BSSGP)".
- [35] 3GPP TS 23.060: "General Packet Radio Service (GPRS); Service description; Stage 2".
- [36] 3GPP TS 32.295: "Charging management; Charging Data Record (CDR) transfer".
- [37] 3GPP TS 23.246: "Multimedia Broadcast Multicast Service (MBMS); Architecture and functional description".
- [38] 3GPP TS 29.061: "Interworking beween the Public Land Mobile Network (PLMN) supporting Packet Based Services and Packet Data Networks (PDN) ".
- [39] IETF RFC 3588: "Diameter Base Protocol ".
- [40] IETF RFC 4607: "Source-Specific Multicast for IP".
- [41] 3GPP TS 29.002: "Mobile Application Part (MAP) specification".
- [42] 3GPP TS 29.010: "Information element mapping between Mobile Station Base Station System and BSS - Mobile-services Switching Centre (MS - BSS - MSC) Signalling procedures and the Mobile Application Part (MAP)".
- [43] 3GPP TS 23.216: "Single Radio Voice Call Continuity (SRVCC); Stage 2".

- [44] 3GPP TS 32.423: "Telecommunication management; Subscriber and equipment trace: Trace data definition and management".
- [45] 3GPP TS 23.292: "IP Multimedia Subsystem (IMS) centralized services".

3 Definitions, symbols and abbreviations

3.1 Definitions

For the purposes of the present document, the terms and definitions given in TR 21.905 [1] and the following apply. A term defined in the present document takes precedence over the definition of the same term, if any, in TR 21.905 [1].

GTP-PDU: GTP Protocol Data Unit is either a GTP-C Message or a GTP-U Message. GTP-U Message may be either a signalling message across the user plane tunnel, or a G-PDU (see clause 6).

- Signalling Message: any GTP-PDU (GTP-C or GTP-U) except the G-PDU.
- **G-PDU:** GTP user plane message, which carries the original packet (payload). G-PDU consists of GTP-U header and a T-PDU.
- **T-PDU:** original packet, for example an IP datagram, from an UE or a network node in an external packet data network. A T-PDU is the payload that is tunnelled in the GTP-U tunnel.
- **GTP-C Message:** GTP control plane message type of a GTP-PDU. GTP-C message consists of GTP-C header, which is followed by zero or more information elements.
- **GTP-U Message:** GTP user plane message. The user plane messages are used to carry user data packets, and also signalling messages e.g. for path management and error indication. Therefore, GTP-U message consists of GTP-U header, which is followed by either a T-PDU, or zero or more information elements.

GTP Tunnel: A GTP tunnel is a communication tunnel between two GTP nodes (see subclause 4.1 "GTP Tunnel").

Tunnel Endpoint: A tunnel endpoint is identified with a TEID, an IP address and a UDP port number (see subclause 4.1 "GTP Tunnel").

Tunnel Endpoint Identifier (TEID): unambiguously identifies a tunnel endpoint in scope of a path (see subclause 4.1 "GTP Tunnel").

3.2 Symbols

For the purposes of the present document, the following symbols apply:

S1-U	Interface between SGW and eNodeB
X2	Interface between eNodeBs

3.3 Abbreviations

For the purposes of the present document, the abbreviations given in TR 21.905 [1] and the following apply. An abbreviation defined in the present document takes precedence over the definition of the same abbreviation, if any, in TR 21.905 [1].

AMBR	Aggregate Maximum Bit Rate
APN	Access Point Name
APN-NI	Access Point Name Network Identifier
APN-OI	Access Point Name Operator Identifier
C-MSISDN	Correlation MSISDN
EBI	EPS Bearer ID
eNodeB	Evolved Node B
EPC	Evolved Packet Core
EPS	Evolved Packet System

F-TEID G-PDU GPRS GTP GTP-PDU	Fully Qualified Tunnel Endpoint Identifier GTP-U non-signalling PDU General Packet Radio Service GPRS Tunnelling Protocol GTP-C PDU or GTP-U PDU
GTPv2-C	GTP version 2, control plane
GTPv2-U	GTP version 2, user plane
IMSI	International Mobile Subscriber Identity
IP	Internet Protocol
LBI	Linked Bearer identity
L1	Layer 1
L2	Layer 2
MBMS	Multimedia Broadcast/Multicast Service
MEI	Mobile Equipment Identity
MSISDN	Mobile Subscriber ISDN Number
PAA	PDN Address Allocation
PCO	Protocol Configuration Options
PDU	Protocol Data Unit
PDN	Packet Data Network or Public Data Network
PGW	PDN Gateway
PTI	Procedure Transaction Id
QoS	Quality of Service
RAT	Radio Access Type
RIM	RAN Information Management
SGW	Serving Gateway
STN-SR	Session Transfer Number for SRVCC
TEID	Tunnel Endpoint Identifier
TEID-C	Tunnel Endpoint Identifier, control plane
TEID-U	Tunnel Endpoint Identifier, user plane
TFT	Traffic Flow Template
TLIV	Type Length Instance Value
UDP	User Datagram Protocol
ULI	User Location Information

4 General

4.1 GTP Tunnel

GTP tunnels are used between two nodes communicating over a GTP based interface, to separate traffic into different communication flows.

A GTP tunnel is identified in each node with a TEID, an IP address and a UDP port number. The receiving end side of a GTP tunnel locally assigns the TEID value the transmitting side has to use. The TEID values are exchanged between tunnel endpoints using GTP-C or S1-MME messages.

The criteria defining when the same or different GTP tunnels shall be used between the two nodes differs between the control and the user plane, and also between interfaces.

For the control plane, for each end-point of a GTP-C tunnel:

- The TEID-C shall be unique per PDN-Connection on GTP based S5 and S8 interfaces. The same tunnel shall be shared for the control messages related to all bearers associated to the PDN-Connection. A TEID-C on the S5/S8 interface shall be released after all its associated EPS bearers are deleted.
- There shall be only one pair of TEID-Cs per UE on each of the S3, S10 and the S16 interfaces. The same tunnel shall be shared for the control messages related to the same UE operation. A TEID-C on the S3/S10/S16 interface shall be released after its associated UE context is removed or the UE is detached.
- There shall be only one pair of TEID-C per UE over the S11 and the S4 interfaces. The same tunnel shall be shared for the control messages related to the same UE operation. A TEID-C on the S11/S4 interface shall be released after all its associated EPS bearers are deleted.
- There shall be only one pair of TEID-C per MBMS Bearer Service (i.e. per TMGI and, if provided, MBMS Flow Identifier) over the Sm and Sn interfaces respectively. The same tunnel shall be shared for the control messages related to the same MBMS Bearer Service. A TEID-C on the Sm/Sn interface shall be released after the MBMS Bearer Session is stopped.

For GTP-U, a TEID-U is used according to 3GPP TS 29.281 [13].

NOTE: GTP-U is based on GTP version 1 (GTPv1).

4.2 Protocol stack

4.2.0 General

The protocol stack for GTPv2 shall be as depicted in Figure 4.2.0-1.

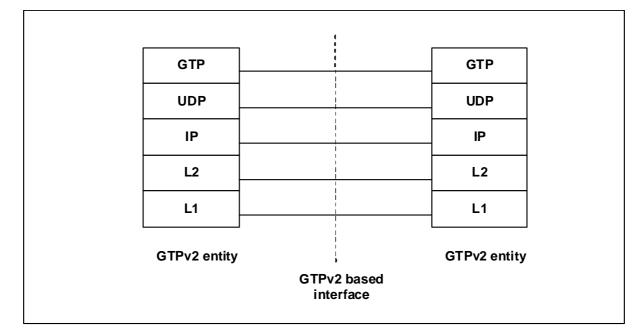


Figure 4.2.0-1: GTPv2 stack

The GTPv2 headers are specified in the respective clauses of this specification.

The source and destination IP addresses and UDP ports used for each GTP-C message depend on the role that the message plays in a message exchange. A message can be an Initial message, or a Triggered message, or a Triggered message to Triggered message. An Initial message is sent to a peer GTP entity with a sequence number chosen by the sending entity (see subclause 7.6). A Triggered message is sent in response to an Initial message. Triggered Reply message may be sent in response to a Triggered message. See subclause 7.6 for the sequence number usage.

Typically, a Request message is an Initial message, but a Request message may be a Triggered messages in certain procedures where they are triggered by an Initial Command message. See subclause 4.2.5 for classification of the Initial messages and their possible Triggered messages, as well as cases where there are Triggered Reply messages to the Triggered messages.

Piggybacking is an optional feature. If the feature is supported, then the piggybacking of the initial messages on triggered response messages for EUTRAN Initial Attach and UE-requested PDN Connectivity procedures shall be implemented as per Annex F of 3GPP TS 23.401 [3]. When piggybacking is used, a common IP header and a common UDP header shall be used for the triggered response message and the piggybacked initial message as depicted in Figure 4.2.0-2. Immediately following the triggered response message is the piggybacked initial message, following which no additional information shall be present. The subclause 5.5 specifies the usage of piggybacking-specific fields in the GTP-C header.

IP header	UDP header	Triggered response message (P=1)	Piggybacked initial message (P=0)	
-----------	------------	-------------------------------------	--------------------------------------	--

Figure 4.2.0-2: Packet Format for the Piggybacking of messages

4.2.1 UDP header and port numbers

4.2.1.0 General

A User Datagram Protocol (UDP) compliant with IETF RFC 768 [7] shall be used.

4.2.1.1 Initial Messages

The UDP Destination Port number for GTPv2 Initial messages shall be 2123. It is the registered port number for GTP-C.

The UDP Source Port for a GTPv2 Initial message is a locally allocated port number at the sending GTP entity.

If GTPv2 and GTP' v2 modules are using the same IP address for sending messages, the implementation shall ensure that while some source port number is used by GTPv2 messages, the same source port number shall not be used by GTP' v2 messages. Otherwise, the IP interface may have difficulty to delivering a response message to the right protocol entity.

4.2.1.2 Triggered Messages

The UDP Destination Port value of a GTPv2 Triggered message and for a Triggered Reply message shall be the value of the UDP Source Port of the corresponding message to which this GTPv2 entity is replying, except in the case of the SGSN pool scenario.

The UDP Source Port of a GTPv2 Triggered message and for a Triggered Reply message shall be the value from the UDP Destination Port of the corresponding message to which this GTPv2 entity is replying, except in the case of the SGSN pool scenario.

In the SGSN pool scenario, if the Identification Request or the Context Request messages have been forwarded by another SGSN in the pool, the UDP Destination Port for the Identification Response or the Context Response message shall be determined in the following way. The value from the information element "UDP Source Port Number", which was sent in the corresponding forwarded request, shall be copied into the UDP Destination Port field. The UDP Source Port for the Identification Response or the Context Response message may be a locally allocated port number at the sending GTP entity.

4.2.1.3 Piggybacked Messages

A piggybacked initial message is carried as a concatenation after a triggered response message and they share a common UDP header (see Figure 4.2.0-2).

The UDP Destination port for the IP packet containing both the triggered response message and the piggybacked initial message shall be the same as the port number used for the triggered response message.

The UDP Source port for the IP packet containing both the triggered response message and the piggybacked initial message shall be the same as the port number used for the triggered response message.

4.2.2 IP header and IP addresses

4.2.2.1 Initial Messages

The IP Destination Address of a GTPv2 Initial message shall be an IP address of the destination GTPv2 entity.

The IP Source Address of a GTPv2 Initial message shall be an IP address of the source GTPv2 entity from which the Initial message is originating.

4.2.2.2 Triggered Messages

The IP Destination Address of a GTPv2 Triggered message and for a Triggered Reply message shall be copied from the IP Source Address of the message to which this GTPv2 entity is replying, except in the case of the SGSN pool scenario.

The IP Source Address of a GTPv2 Triggered message and for a Triggered Reply message shall be copied from the IP destination address of the message to which this GTPv2 entity is replying, except in the case of SGSN pool scenario.

In the SGSN pool scenario, if the Identification Request or the Context Request messages have been forwarded by another SGSN in the pool, the IP Source address for the Identification Response or the Context Response messages shall be locally allocated by the sending GTP entity. The IP Destination Address for the Identification Response or Context Response messages shall be determined in the following way. The value from the information element "Address for Control Plane", which was sent in the corresponding Identification Request message; or the value from the

information element "S3/S16/S10 Address and TEID for Control Plane", which was sent in the corresponding Context Request message, shall be copied into the IP Destination Address field.

4.2.2.3 Piggybacked Messages

A piggybacked initial message is carried as a concatenation after a triggered response message and they share a common IP header (see Figure 4.2.0-2).

The IP Source Address for the IP packet containing both the triggered response message and the piggybacked initial message shall be the same as the IP Address used for the triggered response message.

The IP Destination Address for the IP packet containing both the triggered response message and the piggybacked initial message shall be the same as the IP Address used for the triggered response message.

4.2.3 Layer 2

Typically Ethernet should be used as a Layer 2 protocol, but operators may use any other technology.

4.2.4 Layer 1

Operators may use any appropriate Layer 1 technology.

4.2.5 Messages with GTPv2 defined replies: Classification of Initial and Triggered Messages

NOTE1: Other clauses of this specification and Stage 2 documents define in detail when a reply message is expected in an end-to-end procedure. Reply messages are triggered messages.

The expected reply to a Request message is a Triggered message and the reply has the same message name as the Request but with "Response" replacing "Request". If a Request message is a reply to a Command message, then the Request message is a Triggered message; otherwise the Request message is an Initial message. Responses do not have replies except when a "Context Acknowledge" is required as a reply to "Context Response" message as specified in relevant Stage 2 procedures. Context Acknowledge is always triggered message and does not have a reply.

NOTE2: The "Context Acknowledge" message is sent only if the "Context Response" message is received with the acceptance cause.

A message whose name ends in "Command" is always an initial message. If a "Command" message fails, the name of the reply message is constructed by replacing "Command" with "Failure Indication". Apart from "Downlink Data Notification Failure Indication" message, a "Failure Indication" is a Triggered message. The "Failure Indication" message does not have a reply. If a "Command" message is successful, its reply will be a Request as specified in relevant Stage 2 procedures.

A message whose name ends in "Notification" is always an Initial message, The expected Triggered message in reply has the same message name but with "Acknowledge" replacing "Notification", except for the case of the message "Downlink Data Notification" which has the reply "Downlink Data Notification Acknowledge". An "Acknowledge" message does not have a reply.

CS Paging Indication, Stop Paging Indication, RAN Information Relay, Configuration Transfer Tunnel, Trace Session Activation, Trace Session Deactivation, and Downlink Data Notification Failure Indication messages are Initial messages that do not have a reply.

A Version Not Supported Indication message is a Triggered message.

4.3 Transmission Order and Bit Definitions

The messages in this document shall be transmitted in network octet order starting with octet 1 with the Most Significant Bit sent first.

The most significant bit of an octet in a GTP message is bit 8. If a value in a GTP message spans several octets and nothing else is stated, the most significant bit is bit 8 of the octet with the lowest number.

5 GTP Header for Control Plane

5.1 General format

Control Plane GTP uses a variable length header. Control Plane GTP header length shall be a multiple of 4 octets. Figure 5.1-1 illustrates the format of the GTPv2-C Header.

				Bi	ts			
Octets	8	7	6	5	4	3	2	1
1	,	Version	1	Р	Т	Spare	Spare	Spare
2				Messag	је Туре	•		
3			Mess	age Len	gth (1 st	Octet)		
4		Message Length (2 nd Octet)						
m to	If T flag	If T flag is set to 1, then TEID shall be placed into octets 5-						
k(m+3)	+3) 8. Otherwise, TEID field is not present at all.							
n to (n+2)		Sequence Number						
(n+3)				Spa	are			

Figure 5.1-1: General format of GTPv2 Header for Control Plane

Where:

- if T = 0, TEID field is not present, k = 0, m = 0 and n = 5;
- if T = 1, TEID field is present, k = 1, m = 5 and n = 9.

The usage of GTPv2-C header across the EPC specific interfaces is defined in the subclause 5.5 "Usage of the GTPv2-C Header". Octet 1 bits shall be coded as follows:

- Bits 6-8 represent the Version field.
- Bit 5 represents the Piggybacking flag (P).
- Bit 4 represents the TEID flag (T).
- Bits 3-1 are spare, the sender shall set them to "0" and the receiving entity shall ignore them.

5.2 Control Plane GTP Extension Header

The legacy Extension Header mechanism is not used for the GTP version 2 control plane (GTPv2-C). Future extensions will be implemented by adding Information Elements in the message body if new parameters are needed.

5.3 GTP-C header for Echo and Version Not Supported messages

The GTPv2-C message header for the Echo Request, Echo Response and Version Not Supported Indication messages shall not contain the TEID field, but shall contain the Sequence Number fields, followed by one spare octet as depicted in figure 5.3-1. The spare bits shall be set to zero by the sender and ignored by the receiver.

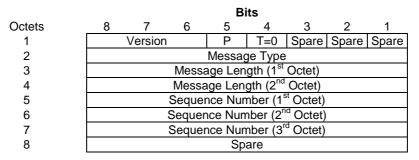


Figure 5.3-1: The format of Echo and Version Not Supported messages Header

5.4 EPC specific GTP-C header

Apart from the Echo Request, Echo Response and Version Not Supported Indication messages, the GTP-C message header shall contain the TEID and Sequence Number fields followed by one spare octet. A typical GTP-C header is depicted in figure 5.4-1. The spare bits shall be set to zero by the sender and ignored by the receiver.

	Bits							
Octets	8	7	6	5	4	3	2	1
1	١	Version		Р	T=1	Spare	Spare	Spare
2				Messag	де Туре	•		
3			Messa	age Len	ngth (1 st	Octet)		
4			Messa	age Len	gth (2 nd	Octet)		
5		Tunnel Endpoint Identifier (1 st Octet)						
6		Tunnel Endpoint Identifier (2 nd Octet)						
7	Tunnel Endpoint Identifier (3 rd Octet)							
8	Tunnel Endpoint Identifier (4 th Octet)							
9	Sequence Number (1 st Octet)							
10	Sequence Number (2 nd Octet)							
11	Sequence Number (3 rd Octet)							
12		Spare						

Figure 5.4-1: The format of EPC specific GTPv2 Control Plane message Header

5.5 Usage of the GTPv2-C Header

The format of the GTPv2-C header is specified in subclause 5.1 "General format". The usage of the GTP-C header across e.g. S101 (3GPP TS 29.276 [14]) and Sv (3GPP TS 29.280 [15]) interfaces are defined in their respective specifications.

The usage of the GTPv2-C header for EPC specific interfaces shall be as defined below.

The first octet of the header shall be used is the following way:

- Bits 8 to 6, which represent the GTP-C version, shall be set to decimal 2 ("010").
- Bit 5 represents a "P" flag. If the "P" flag is set to "0", no piggybacked message shall be present. If the "P" flag is set to "1", then another GTPv2-C message with its own header and body shall be present at the end of the current message.

When present, a piggybacked message shall have its "P" flag set to "0" in its own header. If Create Session Response message (as part of EUTRAN initial attach or UE-requested PDN connectivity procedure) has the "P" flag set to "1", then a Create Bearer Request message shall be present as the piggybacked message. As a response to the Create Bearer Request message, if the Create Bearer Response has the "P" flag set to "1", then a Modify Bearer Request (as part of EUTRAN initial attach or UE-requested PDN connectivity procedure) shall be present as the piggybacked message. A Create Bearer Response with "P" flag set to "1" shall not be sent unless a Create Session Response with "P" flag set to "1" has been received for the same procedure. Apart from Create Session Response and Create Bearer Response messages, all the EPC specific messages shall have the "P" flag set to "0".

- Bit 4 represents a "T" flag, which indicates if TEID field is present in the GTP-C header or not. If the "T" flag is set to 0, then the TEID field shall not be present in the GTP-C header. If the "T" flag is set to 1, then the TEID field shall immediately follow the Length field, in octets 5 to 8. Apart from the Echo Request, Echo Response and Version Not Supported Indication messages, in all EPC specific messages the value of the "T" flag shall be set to "1".
- Bit 3 is a spare bit. The sending entity shall set it to "0" and the receiving entity shall ignore it.
- Bit 2 is a spare bit. The sending entity shall set it to "0" and the receiving entity shall ignore it.
- Bit 1 is a spare bit. The sending entity shall set it to "0" and the receiving entity shall ignore it.

The usage of the fields in octets 2 - n of the header shall be as specified below.

- Octet 2 represents the Message type field, which shall be set to the unique value for each type of control plane message. Message type values are specified in Table 6.1-1 "Message types for GTPv2".
- Octets 3 to 4 represent the Length field. This field shall indicate the length of the message in octets excluding the mandatory part of the GTP-C header (the first 4 octets). The TEID (if present) and the Sequence Number shall be included in the length count. The format of the Length field is specified in subclause 8.2 "Information Element Format".
- A piggybacked initial message and the preceeding triggered response message present in the common IP/UDP packet shall have their own length and sequence number in their respective GTP-C headers. The overall length of the IP/UDP packet shall indicate the total length of the two GTP-C messages.
- For EPC specific interfaces, T=1, and therefore octets 5 to 8 represent the Tunnel Endpoint Identifier (TEID) field. This field shall unambiguously identify a tunnel endpoint in the receiving GTP-C entity. The Tunnel Endpoint Identifier is set by the sending entity to the value provided by the corresponding receiving entity. When a peer's TEID is not available, as in the following cases, the TEID field shall be present in a GTPv2-C header, but its value shall be set to "0":
 - Create Session Request message on S5/S8
 - Create Session Request message on S4/S11, if for a given UE, the SGSN/MME has not yet obtained the Control TEID of the SGW.
 - Create Indirect Data Forwarding Tunnel Request message on S4/S11, if the SGW selected by the MME/S4-SGSN for indirect data forwarding is different from the SGW used as anchor.
 - Identification Request/Response messages.
 - Forward Relocation Request message.
 - Context Request message.
 - Relocation Cancel Request message except for the case where the old SGSN/MME has already been assigned the Tunnel Endpoint Identifier Control Plane of the new SGSN/MME.
 - Delete PDN Connection Set Request/Response messages.
 - Configuration Transfer Tunnel message.
 - RAN Information Relay message.
 - If a node receives a message for which it has no context, it shall respond with "Context not found" Cause in the corresponding response message to the sender. The TEID used in the GTPv2-C header in the response message shall be set to zero.
 - MBMS Session Start Request message.
 - Suspend Notification and Suspend Acknowledge messages: over S16 interface; over S3 interface when ISR is not active.
- NOTE: The Change Notification Request/Response messages are also sent on the TEID zero. These messages are not listed in the procedures above because the peer"s node TEID is available.

- Octets 9 to 11 represent GTP Sequence Number field.

5.6 Format of the GTPv2-C Message

The GTP-C header may be followed by subsequent information elements dependent on the type of control plane message.

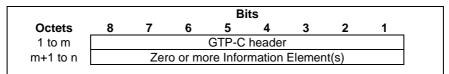


Figure 5.6-1: GTP-C Header followed by subsequent Information Elements

6 GTP-C Message Types and Message Formats

A GTP-C message is sent across a GTP control plane tunnel. In a message, the GTP-C header is followed by zero or more information elements. The GTP-C messages are used for the control plane path management, for the control plane tunnel management and for mobility management.

A T-PDU is an original packet, for example an IP datagram, from an UE, or from a network node in an external packet data network.

6.1 Message Format and Type values

GTP defines a set of messages between two associated EPC network elements. The messages to be used shall be as defined in Table 6.1-1.

Reserved Echo Request Echo Response			
Echo Response	1	Х	Х
		Х	Х
Version Not Supported Indication		Х	
Reserved for S101 interface	TS 29.276 [14]		
Reserved for Sv interface	TS 29.280 [15]		
SGSN/MME to PGW (S4/S11, S5/S8)			
		Х	
		X	
		×	
		X	
		Х	
		Х	
		Х	
		Х	
(PGW to MME/SGSN – S5/S8, S11/S4)			
Delete Bearer Command		Х	
(MME/SGSN to PGW – S11/S4, S5/S8)			
Delete Bearer Failure Indication		Х	
		Х	
		~	
		Х	
		~	
		X	
		~	
		Y	
		×	
		X	
Create Bearer Response		Х	
Update Bearer Request			
Update Bearer Response		Х	
Delete Bearer Request		Х	
Delete Bearer Response			
		Х	
		X	
		~	
SGSN (S3/S10/S16)			
		Х	
Identification Response		Х	
Context Request		Х	
Context Response		Х	
		X	
		X	
		X	
		X	
Forward Access Context Notification Forward Access Context Acknowledge		X	
	Delete Bearer Command (MME/SGSN to PGW – S11/S4, S5/S8) Delete Bearer Failure Indication (PGW to MME/SGSN – S5/S8, S11/S4)) Bearer Resource Command (MME/SGSN to PGW – S11/S4, S5/S8) Bearer Resource Failure Indication (PGW to MME/SGSN – S5/S8, S11/S4) Downlink Data Notification Failure Indication (SGSN/MME to SGW – S4/S11) Trace Session Activation Trace Session Deactivation Stop Paging Indication For future use PGW to SGSN/MME (S5/S8, S4/S11) Create Bearer Request Create Bearer Request Update Bearer Request Update Bearer Request Delete Bearer Request Delete Bearer Response Delete Bearer Response PGW to MME, MME to PGW, SGW to PGW, SGW to MME (S5/S8, S11) Delete PDN Connection Set Request Delete PDN Connection Set Response For future use MME to MME, SGSN to MME, MME to SGSN, SGSN to SGSN (S3/S10/S16) Identification Request Identification Response Context Request	Create Session Response Modify Bearer Response Delete Session Request Delete Session Request Delete Session Response Change Notification Response Change Notification Response Resume Notification Request Resume Notification Response Resume Notification Resume Acknowledge Messages without explicit response Modify Bearer Command (MME/SGSN to PGW – S11/S4, S5/S8) Modify Bearer Failure Indication (PGW to MME/SGSN – S5/S8, S11/S4) Delete Bearer Command (MME/SGSN to PGW – S11/S4, S5/S8) Delete Bearer Failure Indication (PGW to MME/SGSN – S5/S8, S11/S4)) Bearer Resource Command (MME/SGSN to PGW – S11/S4, S5/S8) Bearer Resource Failure Indication (PGW to MME/SGSN – S5/S8, S11/S4) Downlink Data Notification Failure Indication (SGSN/MME to SGW – S4/S11) Trace Session Deactivation Trace Session Deactivation Trace Session Deactivation Stop Paging Indication FOF Wut wse PGW to SGN/MME (S5/S8, S4/S11) Create Bearer Request Dupdate Bearer Response Update Bearer Response Delete Bearer Response Delete Bearer Request Connection Set Response Delete Bearer Response Delete P	Create Session Response X Modify Bearer Response X Modify Bearer Response X Delete Session Request X Change Notification Request X Change Notification Response X For future use X Resume Notification Request X Messages without explicit response X Modify Bearer Command X Messages without explicit response X Modify Bearer Command X MME/SGSN to PGW - S11/S4, S5/S8) X Modify Bearer Command X (MME/SGSN to PGW - S11/S4, S5/S8) X Delete Bearer Command X (MME/SGSN to PGW - S11/S4, S5/S8) X Modify Bearer Resource Command X (MME/SGSN to PGW - S11/S4, S5/S8) X Delete Bearer Resource Command X (MME/SGSN to PGW - S11/S4, S5/S8) X Earer Resource Command X (MME/SGSN to PGW - S1/S4, S5/S8) X Delete Bearer Response X (PGW to MME/SGSN - S5/S8, S11/S4)

Table 6.1-1: Message types for GTPv2

Message Type value (Decimal)	Message	Reference	GTP-C	GTP-U
139	Relocation Cancel Request		X	
140	Relocation Cancel Response		X	
141	Configuration Transfer Tunnel		X	
142 to 148	For future use			
152	RAN Information Relay		Х	
102	SGSN to MME, MME to SGSN (S3)			
149	Detach Notification		Х	
150	Detach Acknowledge		Х	
151	CS Paging Indication		Х	
153	Alert MME Notification		Х	
154	Alert MME Acknowledge		Х	
155	UE Activity Notification		X	
156	UE Activity Acknowledge		X	
157 to 159	For future use			
	SGSN/MME to SGW, SGSN to MME (S4/S11/S3)			
	SGSN to SGSN (S16), SGW to PGW (S5/S8)			
162	Suspend Notification		Х	
163	Suspend Acknowledge		Х	
	SGSN/MME to SGW (S4/S11)			
160	Create Forwarding Tunnel Request		Х	
161	Create Forwarding Tunnel Response		Х	
166	Create Indirect Data Forwarding Tunnel Request		Х	
167	Create Indirect Data Forwarding Tunnel Response		Х	
168	Delete Indirect Data Forwarding Tunnel Request		Х	
169	Delete Indirect Data Forwarding Tunnel Response		Х	
170	Release Access Bearers Request		Х	
171	Release Access Bearers Response		Х	
172 to 175	For future use			
	SGW to SGSN/MME (S4/S11)			
176	Downlink Data Notification		Х	
177	Downlink Data Notification Acknowledge		Х	
	SGW to SGSN (S4)			
178	Reserved. Allocated in earlier version of the specification.			
179 to 199	For future use			
	SGW to PGW, PGW to SGW (S5/S8)			
200	Update PDN Connection Set Request		Х	
201	Update PDN Connection Set Response		Х	
202 to 230	For future use			
	MBMS GW to MME/SGSN (Sm/Sn)			
231	MBMS Session Start Request		Х	
232	MBMS Session Start Response		X X	
233	MBMS Session Update Request		Х	
234	MBMS Session Update Response		Х	
235	MBMS Session Stop Request		Х	
236	MBMS Session Stop Response		Х	
237 to 239	For future use			
	Other			
240 to 255	For future use			

6.1.1 Presence requirements of Information Elements

There are four different presence requirements (Mandatory, Conditional, Optional, or Conditional-Optional) for an IE within a given GTP-PDU:

- Mandatory means that the IE shall be included by the sending side, and that the receiver diagnoses a "Mandatory IE missing" error, when detecting that the IE is not present. A response including a "Mandatory IE missing" cause, shall include the type of the missing IE.
- Conditional means:
 - that the IE shall be included by sending entity if the conditions specified in the relevant protocol specification are met;

- the receiver shall check the conditions as specified in the corresponding message type description, based on the parameter combination in the message and/or on the state of the receiving node, to infer if a conditional IE shall be expected. Only if a receiver has sufficient information the following applies. A conditional IE, which is absolutely necessary for the receiving entity to complete the procedure, is missing, then the receiver shall abort the procedure.
- Conditional-Optional means:
 - that the IE shall be included by the up-to-date sending entity, if the conditions specified in the relevant protocol specification are met. An entity, which is at an earlier version of the protocol and therefore is not up-to-date, obviously cannot send such new IE.
 - the receiver need not check the presence of the IE in the message. If the receiver checks the presence of the Conditional-Optional IE, then the IE's absence shall not trigger any of the error handling procedures. The handling of an absence or erroneous such IEs shall be treated as Optional IEs as specified in subclause 7.7 "Error Handling".
- Optional means:
 - that the IE shall be included as a service option. Therefore, the IE may be included or not in a message. The handling of an absent optional IE, or an erroneous optional IE is specified in subclause 7.7 "Error Handling".

For conditional IEs, the clause describing the GTP-PDU explicitly defines the conditions under which the inclusion of each IE becomes mandatory or optional for that particular GTP-PDU. These conditions shall be defined so that the presence of a conditional IE only becomes mandatory if it is critical for the receiving entity. The definition might reference other protocol specifications for final terms used as part of the condition.

For grouped IEs, the presence requirement of the embedded IE shall follow the rules:

- The grouped IE is Mandatory within a given message: the presence requirements of individual embedded IEs are as stated within the Mandatory grouped IE for the given message.
- The grouped IE is Conditional within a given message: if the embedded IE in the grouped IE is Mandatory or Conditional, this embedded IE is viewed as Conditional IE by the receiver. If the embedded IE in the grouped IE is Conditional-Optional, this embedded IE is viewed as Optional IE by the receiver. If the embedded IE in the grouped IE is Optional, this embedded IE is viewed as Optional IE by the receiver.
- The grouped IE is Conditional-Optional within a given message: if the embedded IE in the grouped IE is Mandatory or Conditional, this embedded IE is viewed as Conditional-Optional IE by the receiver. If the embedded IE in the grouped IE is Conditional-Optional, this embedded IE is viewed as Optional IE by the receiver. If the embedded IE in the grouped IE is Optional, this embedded IE is viewed as Optional IE by the receiver. If the embedded IE in the grouped IE is Optional, this embedded IE is viewed as Optional IE by the receiver.
- The grouped IE is Optional within a given message: all embedded IEs in the grouped IE are viewed as Optional IEs by the receiver.

In all of the above cases, appropriate error handling as described in subclause 7.7 shall be applied for protocol errors of the embedded IEs.

Only the Cause information element shall be included in the response if the Cause contains a value that indicates that the request is not accepted. Optionally, the Protocol Configuration Options, Recovery and Local Distinguished Name (LDN) information elements may be included. For the rejection response of a Forward Relocation Request, the Forward Relocation Response message may also include an F-Cause IE as specified in clause 7.3.2. Failure Indication type messages do not have "Accept" types of cause values, therefore the proceeding rules do not apply. For Failure Indication type of messages, some of the Mandatory information elements may not be included if they are not available.

6.1.2 Grouped Information Elements

Information elements can contain other IEs. This type of IE is called "Grouped IEs".

Grouped IEs have a length value in the TLIV encoding, which includes the added length of all the embedded IEs. Overall coding of a grouped information element with 4 octets long IE header is defined in subclause 8.2 "Information Element Format". Each information element within a grouped IE also shall also contain 4 octets long IE header.

Grouped IEs are not marked by any flag or limited to a specific range of IE type values. The clause describing an IE in this specification shall explicitly state if it is grouped.

NOTE 1: Each entry into each Grouped IE creates a new scope level. Exit from the grouped IE closes the scope level. The GTPv2 message level is the top most scope. This is analogous to the local scope of a subroutine/function.

If more than one grouped information elements of the same type, but for a different purpose are sent with a message, these IEs shall have different Instance values.

If more than one grouped information elements of the same type and for the same purpose are sent with a message, these IEs shall have exactly the same Instance value to represent a list.

NOTE 2: For instance, all "Bearer Contexts Modified" IEs of the type "Bearer Context" in a "Modify Bearer Response" message shall have the Instance value of 0, while all "Bearer Contexts Marked for Removal" IEs of the type "Bearer Context" in the same message shall have the Instance value of 1.

6.1.3 Information Element instance

Every GTPv2 message and grouped IE within a message in this specification has a column documenting the instance value of each IE.

When a GTPv2 message is encoded for use the instance value of each included IE is encoded in the Instance field of the IE for the message scope. See clause 7 and subclause 8.2 for details of that encoding.

An Information Element in an encoded GTPv2 message or encoded grouped IE is identified by the pair of IE Type and Instance values and described by a specific row in the corresponding tables in subclauses of 7 in the present document.

If several Information Elements with the same Type and Instance values are included in an encoded GTPv2 message, they represent a list for the corresponding IE name and row identified in the message grammar in subclauses of clause 7.

If several Information Elements with the same Type and Instance values are included in an encoded grouped IE, they represent a list for the corresponding IE name and row identified in the grouped IE grammar in subclauses of clause 7.

In tables in this document the instance value for "Private Extension" is marked as VS (Vendor Specific). While an instance value must be encoded by the sender the value can be Vendor and even Private Extension specific.

The same IE name might be used in different messages (on the top level or within grouped IEs) in this specification. The instance value and name of an IE is only meaningful within the scope of the message definition. The combination of Type value and Instance value uniquely identifies a specific row in a message description table.

6.2 Message Granularity

The GTPv2-C messages shall be sent per UE on the S3, S10 and S16 interfaces.

The GTPv2-C messages shall be sent per PDN-Connection on the S4, S11, S5 and S8 interfaces apart from the following exclusion.

The following GTPv2-C messages are sent per UE on the S4 and S11 interfaces:

- Downlink Data Notification / Acknowledge / Failure Indication.
- Stop Paging Indication.
- Delete Indirect Data Forwarding Tunnel Request/Response.
- Delete Session Request during TAU/RAU/Handover/SRNS Relocation Cancel Using S4/Inter RAT handover Cancel procedure with SGW change/S1 based handover cancel procedure with SGW change.
- Release Access Bearers Request/Response.
- Create Indirect Data Forwarding Tunnel Request/Response.

- Trace Session Activation.
- Trace Session Deactivation.
- Create Forwarding Tunnel Request/Response.

7 GTP-C messages

7.1 Path Management Messages

7.1.0 General

Three path management messages are specified for GTP-C: Echo Request, Echo Response and Version Not Supported Indication.

The usage of Echo Request / Response procedure is specified in 3GPP TS 23.007 [17].

7.1.1 Echo Request

Table 7.1.1-1 specifies the information elements included in the Echo Request message.

The Recovery information element contains the local Restart Counter, which is specified in 3GPP TS 23.007 [17])

The optional Private Extension contains vendor or operator specific information.

Information elements	Ρ	Condition / Comment	ІЕ Туре	Ins.
Recovery	Μ		Recovery	0
Private Extension	0		Private Extension	VS

7.1.2 Echo Response

Table 7.1.2-1 specifies the information elements included in the Echo Response message.

The Recovery information element contains the local Restart Counter, which is specified in 3GPP TS 23.007 [17])

The optional Private Extension contains vendor or operator specific information.

Possible Cause values are:

- "System failure"
- "Mandatory IE incorrect"
- "Mandatory IE missing"
- "Invalid Message format"

Information elements	Р	Condition / Comment	ІЕ Туре	Ins.
Recovery	Μ		Recovery	0
Cause		IE may be included if recovery IE in the Echo Request or the message itself is malformed.	Cause	0
Private Extension	0		Private Extension	VS

 Table 7.1.2-1: Information Elements in Echo Response

NOTE: If the Cause value is not a successful value this does not indicate the node sending the Echo Response is unable to accept GTPv2 messages.

7.1.3 Version Not Supported Indication

This message contains only the GTPv2 header and indicates the latest GTP version that the sending entity supports.

7.2 Tunnel Management Messages

A node shall include the Recovery information element if it is in contact with the peer for the first time or the node has restarted recently and the new Restart Counter value has not yet been indicated to the peer. The peer receiving the Recovery information element shall handle it as when an Echo Response message is received but shall consider the rest of the message in accordance with the message semantics and parameters.

7.2.1 Create Session Request

The direction of this message shall be from MME/S4-SGSN to SGW and from SGW to PGW (see Table 6.1-1).

The Create Session Request message shall be sent on the S11 interface by the MME to the SGW, and on the S5/S8 interface by the SGW to the PGW as part of the procedures:

- E-UTRAN Initial Attach
- UE requested PDN connectivity

The message shall also be sent on S4 interface by the SGSN to the SGW, and on the S5/S8 interface by the SGW to the PGW as part of the procedures:

- PDP Context Activation

The message shall also be sent on the S11 interface by the MME to the SGW as part of the procedures:

- Tracking Area Update procedure with Serving GW change
- S1/X2-based handover with SGW change
- UTRAN Iu mode to E-UTRAN Inter RAT handover with SGW change
- GERAN A/Gb mode to E-UTRAN Inter RAT handover with SGW change
- 3G Gn/Gp SGSN to MME combined hard handover and SRNS relocation procedure
- Gn/Gp SGSN to MME Tracking Area Update procedure

and on the S4 interface by the SGSN to the SGW as part of the procedures:

- Routing Area Update with MME interaction and with SGW change
- Gn/Gp SGSN to S4 SGSN Routing Area Update
- Inter SGSN Routeing Area Update Procedure and Combined Inter SGSN RA / LA Update using S4 with SGW change
- Iu mode RA Update Procedure using S4 with SGW change
- E-UTRAN to UTRAN Iu mode Inter RAT handover with SGW change
- E-UTRAN to GERAN A/Gb mode Inter RAT handover with SGW change
- Serving RNS relocation using S4 with SGW change
- Combined hard handover and SRNS relocation using S4 with SGW change
- Combined Cell / URA update and SRNS relocation using S4 with SGW change

- Enhanced serving RNS relocation with SGW relocation

If the new Create Session Request message is received with TEID 0 in the header for an existing active PDN connection context, this Create Session Request message shall be treated as a request for a new session. The existing PDN connection context should be deleted locally, before a new session is created.

Information elements	Р	Condition / Comment	ІЕ Туре	Ins.
IMSI	С	The IMSI shall be included in the message except for the case:	IMSI	0
		 If the UE is emergency attached and the UE is UICCless. 		
		The IMSI shall be included in the message but not used as an identifier		
		 if UE is emergency attached but IMSI is not authenticated. 		
MSISDN	С	For an E-UTRAN Initial Attach the IE shall be included when used on the S11 interface, if provided in the	MSISDN	0
		subscription data from the HSS. For a PDP Context Activation procedure the IE shall be included when used on the S4 interface, if provided in the		
		subscription data from the HSS. The IE shall be included for the case of a UE Requested		
		PDN Connectivity, it shall be included if the MME has it stored for that UE.		
ME Identity (MEI)	С	It shall be included when used on the S5/S8 interfaces if provided by the MME/SGSN. The MME shall include the ME Identity (MEI) IE:	MEI	0
		 If the UE is emergency attached and the UE is UICCless 		Ū
		- If the UE is emergency attached and the IMSI is not authenticated		
		For all other cases the MME shall include the ME Identity (MEI) IE if it is available.		
	С	This IE shall be included for E-UTRAN Initial Attach and UE-requested PDN Connectivity procedures. It shall		
		include ECGI&TAI. The MME/SGSN shall also include it for TAU/RAU/X2-Handover/Enhanced SRNS Relocation procedure if the PGW has requested location information		
User Location Information (ULI)		change reporting and MME/SGSN support location information change reporting. The SGW shall include this	ULI	0
	со	IE on S5/S8 if it receives the ULI from MME/SGSN. This IE shall also be included on the S4 and S5/S8 interfaces for PDP Context Activation procedure. It shall		
	С	include either the CGI or SAI or RAI. This IE shall be included on S4/S11 and S5/S8 interfaces		
Serving Network		for an E-UTRAN initial attach, a PDP Context Activation and for a UE requested PDN connectivity.	Serving Network	0
	CO	This IE shall be included on S4/S11 for RAU/TAU/Handover with SGW relocation procedures.		
RAT Type	Μ		RAT Type	0
Indication Flags	С	This IE shall be included if any one of the applicable flags is set to 1.	Indication	0
		 Applicable flags are: S5/S8 Protocol Type: This flag shall be used on the S11/S4 interfaces and set according to the protocol chosen to be used on the S5/S8 interfaces. 		
		 Dual Address Bearer Flag: This flag shall be used on S11/S4 and S5/S8 and shall be set to 1 when the PDN Type, determined based on UE request 		
		and subscription record, is set to IPv4v6 and all SGSNs which the UE may be handed over to support dual addressing. This shall be determined based on node pre-configuration by the operator.		
		- Handover Indication: If the UE comes from non-		

Table 7.2.1-1: Information Elements in a Create Session Request

3GPP access, this flag shall be set in an E-UTRAN Initial Attach or in a UE Requested PDN Connectivity.
 Operation Indication: This flag shall be set for a TAU/RAU procedure with SGW relocation, Enhanced SRNS Relocation with SGW relocation and X2-based handovers with SGW relocation.
 Direct Tunnel Flag: This flag shall be used on the S4 interface and set to 1 if Direct Tunnel is used.
 Piggybacking Supported: This flag shall be set to 1 only if the MME/SGW supports the piggybacking feature as described in Annex F of 3GPP TS 23.401 [3]. This flag shall be set to 1 on S5/S8 only when both the MME and the SGW support piggybacking.
 Change Reporting support Indication: shall be used on S4/S11, S5/S8 and set if the SGSN/MME supports location Info Change Reporting. See NOTE2.
 CSG Change Reporting Support Indication: shall be used on S4/S11, S5/S8 and set if the SGSN/MME supports CSG Information Change Reporting. See NOTE2.
- Unauthenticated IMSI: This flag shall be set to 1 if the IMSI present in the message is not authenticated and is for an emergency attached UE.

Sender F-TEID for	М		F-TEID	0
Control Plane	-			
PGW S5/S8 Address	С	This IE shall be sent on the S11 / S4 interfaces. The TEID	F-TEID	1
for Control Plane or PMIP		or GRE Key is set to "0" in the E-UTRAN initial attach, the		
PIVIP		PDP Context Activation and the UE requested PDN connectivity procedures.		
Access Point Name	М		APN	0
(APN)	111		74 1	U
	С	This IE shall be included for an E-UTRAN initial attach, a		
		PDP Context Activation and a UE requested PDN		
		connectivity.		
Selection Mode		It shall indicate whether a subscribed APN or a non	Selection Mode	0
	~~~	subscribed APN chosen by the MME/SGSN was selected.		-
		When available, this IE shall be sent by the MME/SGSN on S11/S4 interface during TAU/RAU/HO with SGW		
		relocation.		
PDN Type	С	This IE shall be included for an E-UTRAN initial attach, a	PDN Type	0
, , , , ,	-	PDP Context Activation and a UE requested PDN	, , , , , , , , , , , , , , ,	•
		connectivity.		
		This IE shall be set to IPv4, IPv6 or IPv4v6. This is based		
		on the UE request and the subscription record retrieved		
		from the HSS (for MME see 3GPP TS 23.401 [3], clause		
		5.3.1.1, and for SGSN see 3GPP TS 23.060 [35], clause		
	С	9.2.1). See NOTE1. This IE shall be included for an E-UTRAN initial attach, a		
		PDP Context Activation and a UE requested PDN		
		connectivity. For PMIP-based S5/S8, this IE shall also be		
		included for TAU/RAU/Handover cases involving SGW		
		relocation.		
		The PDN type field in the PAA shall be set to IPv4, or IPv6		
		or IPv4v6 by MME, based on the UE request and the		
		subscription record retrieved from the HSS.		
		For static IP address assignment (for MME see 3GPP TS		
		23.401 [3], clause 5.3.1.1, and for SGSN see 3GPP TS		
PDN Address Allocation (PAA)		23.060 [35], clause 9.2.1), the MME/SGSN shall set the IPv4 address and/or IPv6 prefix length and IPv6 prefix and	PAA	0
		Interface Identifier based on the subscribed values		
		received from HSS, if available. The value of PDN Type		
		field shall be consistent with the value of the PDN Type IE,		
		if present in this message.		
		If static IP address assignment is not used, the IPv4		
		address shall be set to 0.0.0, and/or the IPv6 Prefix		
		Length and IPv6 prefix and Interface Identifier shall all be		
	~~	set to zero.		
		This IE shall be sent by the MME/SGSN on S11/S4 interface during TAU/RAU/HO with SGW relocation.		
Maximum APN	С	This IE shall be included in the E-UTRAN initial attach,	APN Restriction	0
Restriction	U	PDP Context Activation and UE Requested PDN	AINTESHOUOH	0
		connectivity procedures.		
		This IE denotes the most stringent restriction as required		
		by any already active bearer context. If there are no		
		already active bearer contexts, this value is set to the least		
	_	restrictive type.		
Aggregate Maximum	С	This IE represents the APN-AMBR. It shall be included for	AMBR	0
Bit Rate (APN-AMBR)		an E-UTRAN initial attach, UE requested PDN connectivity, the PDP Context Activation procedure using		
		S4 and the PS mobility from the Gn/Gp SGSN to the S4		
		SGSN/MME procedures.		
Linked EPS Bearer ID	С	This IE shall be included on S4/S11 in RAU/TAU/HO	EBI	0
		except in the Gn/Gp SGSN to MME/S4-SGSN		
		RAU/TAU/HO procedures with SGW change to identify the		
		default bearer of the PDN Connection		
Protocol	С	This IE is not applicable to TAU/RAU/Handover. If MME	PCO	0
Configuration Options		receives PCO from UE (during the attach procedures), the		
(PCO)		MME shall forward the PCO IE to SGW. The SGW shall		
Booror Contouto to La	N.4	also forward it to PGW. Several IEs with the same type and instance value shall be	Boaror Contaut	0
Bearer Contexts to be created	М		Bearer Context	0
created		included as necessary to represent a list of Bearers.		

		One bearer shall be included for an "eUTRAN Initial		
		Attach", a "PDP Context Activation" or a "UE requested		
		PDN Connectivity".		
		One or more bearers shall be included for a		
Deerer Centevite to be	<u> </u>	Handover/TAU/RAU with an SGW change. This IE shall be included on the S4/S11 interfaces for the	Deerer Context	4
Bearer Contexts to be	С		Bearer Context	1
removed		TAU/RAU/Handover cases where any of the bearers existing before the TAU/RAU/Handover procedure will be		
		deactivated as consequence of the TAU/RAU/Handover		
		procedure.		
		For each of those bearers, an IE with the same type and		
		instance value shall be included.		
Trace Information	С	This IE shall be included if an SGW and/or a PGW is	Trace Information	0
	-	activated. See 3GPP TS 32.422 [18].		-
Recovery	С	This IE shall be included if contacting the peer node for the	Recovery	0
,	_	first time.		-
MME-FQ-CSID	С	This IE shall be included by the MME on the S11 interface	FQ-CSID	0
		and shall be forwarded by an SGW on the S5/S8 interfaces		
		according to the requirements in 3GPP TS 23.007 [17].		
SGW-FQ-CSID	С	This IE shall included by the SGW on the S5/S8 interfaces	FQ-CSID	1
		according to the requirements in 3GPP TS 23.007 [17].		
UE Time Zone	CO	This IE shall be included by the MME over S11 during	UE Time Zone	0
		Initial Attach, UE Requested PDN Connectivity procedure.		
		This IE shall be included by the SGSN over S4 during PDP		
		Context Activation procedure.		
		This IE shall be included by the MME/SGSN over S11/S4		
		TAU/RAU/Handover with SGW relocation.		
	~	If COM receives this IF, COM shall forward it to DOM		
	C	If SGW receives this IE, SGW shall forward it to PGW		
User CSG	<u> </u>	across S5/S8 interface. This IE shall be included for E-UTRAN Initial Attach, UE-	UCI	0
Information (UCI)		requested PDN Connectivity and PDP Context Activation	001	0
		using S4 procedures if the UE is accessed via CSG cell or		
		hybrid cell. The MME/SGSN shall also include it for		
		Handover procedures if the PGW has requested CSG info		
		reporting and MME/SGSN support CSG info reporting.		
		In TAU/RAU procedure with the SGW change, the		
		MME/SGSN shall also include this IE if the PGW has		
		requested CSG info reporting and MME support CSG info		
		reporting and UE requested to active E-RAB for all the		
		active EPS bearers in TAU procedure or to keep the lu		
		connection after the completion of the RAU procedure.		
		The SGW shall include this IE on S5/S8 if it receives the		
		User CSG information from MME/SGSN.		
Charging	С	This IE shall be included according to 3GPP TS 32.251 [8]	Charging	0
Characteristics	-		Characteristics	
MME/S4-SGSN LDN	0	This IE is optionally sent by the MME to the SGW on the	Local Distinguished	0
		S11 interface and by the S4-SGSN to the SGW on the S4	Distinguished	
		interface (see 3GPP TS 32.423 [44]), when communicating the LDN to the peer node for the first time.	Name (LDN)	
SGW LDN	0	This IE is optionally sent by the SGW to the PGW on the	Local	1
	0	S5/S8 interfaces (see 3GPP TS 32.423 [44]), when	Distinguished	1
		communicating the LDN to the peer node for the first time.	Name (LDN)	
Private Extension	0	communicating the LDN to the peer hode for the mat time.	Private Extension	VS
		PDN Type IE is redundant (as the PAA IE contains exactly th		0
receiver ma				
		1 [3] (e.g. subclause 5.3.2.1) and 3GPP TS 23.060 [35] (e.g.	subclause 9 2 2 1)	
		E/SGSN shall send the MS Info Change Reporting Support Ir		
		SGSN shall use the Change Reporting Support Indication a		
		ort Indication (whichever is applicable), even if stage 2 refers		
		ort Indication.		,

Octet 1	Bearer Context IE Type = 93 (decimal)					
Octets 2 and 3		Length = n				
Octet 4		Spare and Instance fields				
Information elements	Ρ	Condition / Comment	IE Type	Ins.		
EPS Bearer ID	Μ		EBI	0		
TFT	0		Bearer TFT	0		
S1-U eNodeB F-TEID	С	This IE shall be included on the S11 interface for X2-based handover with SGW relocation.	F-TEID	0		
S4-U SGSN F-TEID	С	This IE shall be included on the S4 interface if the S4-U interface is used.	F-TEID	1		
S5/S8-U SGW F- TEID	С	This IE shall be included on the S5/S8 interface for an "eUTRAN Initial Attach", a "PDP Context Activation" or a "UE Requested PDN Connectivity".	F-TEID	2		
S5/S8-U PGW F- TEID	С	This IE shall be included on the S4 and S11 interfaces for the TAU/RAU/Handover cases when the GTP-based S5/S8 is used.	F-TEID	3		
S12 RNC F-TEID	СО	This IE shall be included on the S4 interface if the S12 interface is used in the Enhanced serving RNS relocation with SGW relocation procedure.	F-TEID	4		
Bearer Level QoS	Μ		Bearer QoS	0		

Table 7.2.1-2: Bearer Context to be created within Create Session Request

Table 7.2.1-3: Bearer Context to be removed within Create Sea	ssion Request
---------------------------------------------------------------	---------------

Octet 1		Bearer Context IE Type = 93 (decimal)				
Octets 2 and 3		Length = n				
Octet 4		Spare and Instance fields				
Information	Ρ	Condition / Comment	IE Type	Ins.		
elements						
EPS Bearer ID	Μ		EBI	0		
S4-U SGSN F-TEID	С	This IE shall be sent on the S4 interface if the S4-U	F-TEID	0		
		interface is used. See NOTE 1.				
NOTE 1: The conditional S4-U SGSN F-TEID IE is redundant.						

## 7.2.2 Create Session Response

The Create Session Response message shall be sent on the S11 interface by the SGW to the MME, and on the S5/S8 interface by the PGW to the SGW as part of the procedures:

- E-UTRAN Initial Attach
- UE requested PDN connectivity

The message shall also be sent on S4 interface by the SGW to the SGSN, and on the S5/S8 interface by the PGW to the SGW as part of the procedures:

- PDP Context Activation

The message shall also be sent on the S11 interface by the SGW to the MME as part of the procedures:

- Tracking Area Update procedure with SGW change
- S1/X2-based handover with SGW change
- UTRAN Iu mode to E-UTRAN Inter RAT handover with SGW change
- GERAN A/Gb mode to E-UTRAN Inter RAT handover with SGW change
- 3G Gn/Gp SGSN to MME combined hard handover and SRNS relocation procedure
- Gn/Gp SGSN to MME Tracking Area Update procedure

and on the S4 interface by the SGW to the SGSN as part of the procedures:

- Routing Area Update with MME interaction and with SGW change
- Gn/Gp SGSN to S4 SGSN Routing Area Update
- Inter SGSN Routeing Area Update Procedure and Combined Inter SGSN RA / LA Update using S4 with SGW change
- Iu mode RA Update Procedure using S4 with SGW change
- E-UTRAN to UTRAN Iu mode Inter RAT handover with SGW change
- E-UTRAN to GERAN A/Gb mode Inter RAT handover with SGW change
- Serving RNS relocation using S4 with SGW change
- Combined hard handover and SRNS relocation using S4 with SGW change
- Combined Cell / URA update and SRNS relocation using S4 with SGW change
- Enhanced serving RNS relocation with SGW relocation

If handling of default bearer fails, then cause at the message level shall be a failure cause.

Possible Cause values are:

- "Request accepted".
- "Request accepted partially".
- "New PDN type due to network preference".
- "New PDN type due to single address bearer only".
- "Request rejected".
- "Missing or unknown APN".
- "GRE key not found".
- "Preferred PDN type not supported".
- "All dynamic addresses are occupied".
- "UE context without TFT already activated".
- "No memory available".
- "Remote peer not responding".
- "Mandatory IE incorrect".
- "Mandatory IE missing".
- "Conditional IE missing".
- "System failure".
- "Semantic error in the TFT operation".
- "Syntactic error in the TFT operation".
- "Semantic errors in packet filter(s)".
- "Syntactic errors in packet filter(s)".
- "Invalid message format".

- "No resources available".
- "User authentication failed".
- "APN access denied no subscription".
- "APN Restriction type incompatibility with currently active PDN Connection".
- "Version not supported by next peer".
- "Invalid length".
- "Denied in RAT".
- "Protocol type not supported".
- "Multiple PDN connections for a given APN not allowed".

Information elements	Ρ	Condition / Comment	ІЕ Туре	Ins.
Cause	Μ	See NOTE2.	Cause	0
Change Reporting Action	С	This IE shall be included with the appropriate Action field if the location Change Reporting mechanism is to be started or stopped for this subscriber in the SGSN/MME.	Change Reporting Action	0
CSG Information	CO	This IE shall be included with the appropriate Action field if	CSG Information	0
Reporting Action	00	the CSG Info reporting mechanism is to be started or stopped for this subscriber in the SGSN/MME.	Reporting Action	0
Sender F-TEID for Control Plane	С	This IE shall be sent on the S11/S4 interfaces. For the S5/S8 interfaces it is not needed because its content would be identical to the IE PGW S5/S8 F-TEID for PMIP based interface or for GTP based Control Plane interface.	F-TEID	0
PGW S5/S8 F-TEID for PMIP based interface or for GTP based Control Plane interface	С	PGW shall include this IE on S5/S8 during the Initial Attach, UE requested PDN connectivity and PDP Context Activation procedures. If SGW receives this IE it shall forward the IE to MME/S4- SGSN on S11/S4 interaface. This IE shall include the TEID in the GTP based S5/S8 case and the GRE key in the PMIP based S5/S8 case. In PMIP based S5/S8 case, same IP address is used for both control plane and the user plane communication.	F-TEID	1
PDN Address Allocation (PAA)	С	This IE shall be included for the E-UTRAN initial attach, the PDP Context Activation and the UE requested PDN connectivity. The PDN type field in the PAA shall be set to IPv4, or IPv6 or IPv4v6 by the PGW. If the DHCPv4 is used for IPv4 address allocation, the IPv4 address field shall be set to 0.0.0.		0
APN Restriction	С	This IE shall be included in the E-UTRAN initial attach, PDP Context Activation and UE Requested PDN connectivity procedures. This IE shall also be included on S4/S11 during the Gn/Gp SGSN to S4 SGSN/MME RAU/TAU procedures. This IE denotes the restriction on the combination of types of APN for the APN associated with this EPS bearer Context.	APN Restriction	0
Aggregate Maximum Bit Rate (APN-AMBR)	С	This IE represents the APN-AMBR. It shall be included if the received APN-AMBR has been modified by the PCRF.	AMBR	0
Linked EPS Bearer ID	С	This IE shall be sent on S4, S11 interfaces during Gn/Gp SGSN to S4-SGSN/MME RAU/TAU procedure to identify the default bearer the PGW selects for the PDN Connection.	EBI	0
Protocol Configuration Options (PCO)	С	This IE is not applicable for TAU/RAU/Handover. If PGW decides to return PCO to the UE, PGW shall send PCO to SGW. If SGW receives the PCO IE, SGW shall forward it to MME/SGSN.	PCO	0
Bearer Contexts created		EPS bearers corresponding to Bearer Contexts sent in request message. Several IEs with the same type and instance value may be included as necessary to represent a list of Bearers. One bearer shall be included for "eUTRAN Initial Attach", "PDP Context Activation" or "UE Requested PDN Connectivity ". One or more created bearers shall be included for a Handover/TAU/RAU with an SGW change. See NOTE2.	Bearer Context	0
Bearer Contexts marked for removal	С	EPS bearers corresponding to Bearer Contexts to be removed that were sent in the Create Session Request message. For each of those bearers an IE with the same type and instance value shall be included.	Bearer Context	1
Recovery	С	This IE shall be included if contacting the peer for the first time	Recovery	0
Charging Gateway Name	С	When Charging Gateway Function (CGF) Address is configured, the PGW shall include this IE on the S5 interface.	FQDN	0

Table 7.2.2-1: Information Elements in a Create Session Response

		See NOTE1.		
Charging Gateway Address	С	When Charging Gateway Function (CGF) Address is configured, the PGW shall include this IE on the S5 interface. See NOTE1.	IP Address	0
PGW-FQ-CSID	С	This IE shall be included by the PGW on the S5/S8 interfacesand shall be forwarded by the SGW on the S11 interface according to the requirements in 3GPP TS 23.007 [17].	FQ-CSID	0
SGW-FQ-CSID	С	This IE shall be included by the SGW on the S11 interface according to the requirements in 3GPP TS 23.007 [17].	FQ-CSID	1
SGW LDN	0	This IE is optionally sent by the SGW to the MME/SGSN on the S11/S4 interfaces (see 3GPP TS 32.423 [44]), when communicating the LDN to the peer node for the first time.	Local Distinguished Name (LDN)	0
PGW LDN	0	This IE is optionally included by the PGW on the S5/S8 interfaces (see 3GPP TS 32.423 [44]), when communicating the LDN to the peer node for the first time.	Local Distinguished Name (LDN)	1
Private Extension	0		Private Extension	VS
<ul> <li>NOTE1: Both Charging Gateway Name and Charging Gateway Address shall not be included at the same time. When both are available, the operator configures a preferred value.</li> <li>NOTE2: If the SGW cannot accept any of the "Bearer Context Created" IEs within Create Session Request message, the SGW shall send the Create Session Response with appropriate reject Cause value.</li> </ul>				est

Octets 1		Bearer Context IE Type = 93 (decimal)		
Octets 2 and 3		Length = n		
Octets 4		Spare and Instance fields		
Information elements	Ρ	Condition / Comment	IE Type	Ins.
EPS Bearer ID	Μ		EBI	0
Cause	М	This IE shall indicate if the bearer handling was successful, and if not, it gives information on the reason. (NOTE1, NOTE2)	Cause	0
TFT	0		Bearer TFT	0
S1-U SGW F-TEID	С	This IE shall be included on the S11 interface if the S1-U interface is used.	F-TEID	0
S4-U SGW F-TEID	С	This IE shall be included on the S4 interface if the S4-U interface is used.	F-TEID	1
S5/S8-U PGW F- TEID	С	For GTP-based S5/S8, this User Plane IE shall be included on S11 interface and also on S5/S8 interfaces during the "eUTRAN Initial Attach", a "PDP Context Activation" or a "UE Requested PDN Connectivity".	F-TEID	2
S12 SGW F-TEID	С	This IE shall be included on the S4 interface if the S12 interface is used.	F-TEID	3
Bearer Level QoS	С	This IE shall be included if the received QoS parameters have been modified.	Bearer QoS	0
	С	This IE shall be included on the S5/S8 interface for an E- UTRAN initial attach, a PDP Context Activation and a UE requested PDN connectivity.		
Charging Id	0	If the S5/S8 interface is GTP, this IE may be included on the S4 interface, in order to support CAMEL charging at the SGSN, for a PDP Context Activation, inter S4-SGSN RAU with SGW change and Gn/Gp to S4-SGSN RAU.	Charging Id	0
Bearer Flags	0	Applicable flags are: - PPC (Prohibit Payload Compression)	Bearer Flags	0
TS 23.060 handover, t Bearer Rec Created" IE bearers. Th Create Ses not accepte MME/S4-S to be remov allocate the remove all Dedicated NOTE2: According t relocation", initiate only (including t Response t	[35], he ta juest is with e SC sion ed by GSN ved" e DL of the Beam o 3G duri the hose hall h	PP TS 23.401 [3] e.g. subclause 5.5.1.2.2 "S1-based handood uring the handover procedure with an SGW change, exceptinget MME/S4-SGSN initiates the Create Session Request/R (Response procedures one after the other. After receiving the chin Create Session Request message, the SGW may not ac SW however shall return all bearers with the "Bearer Context Response message (this table), but with different Cause value the SGW shall have an appropriate rejection value in the Cas shall send these non-accepted bearers to the target SGW will in a subsequent Modify Bearer Request message. Therefore, S5/S8 SGW F-TEIDs also for the non-accepted bearers. MM enon-accepted bearers by separate procedures (e.g. an MM er Deactivation procedure). PP TS 23.401 [3] subclause 5.5.1.1.3, "X2-based handover on the target SGW with a "Bearer Context Created" age (this table), but with different Cause values. Bearers that are an appropriate rejection values. Bearers that are an appropriate rejection value in the Cause IE, The MM on-accepted bearers by separate procedures.	t in the case of X2- esponse and Modir e "Bearer Context cept some of these Created" IEs within use. Bearers that we ause IE. The target rithin the "Bearer Core, the SGW shall IE/S4-SGSN should IE/S4-SGSN should IE/S4-SGSN initiate with Serving GW get MME/S4-SGSN all return all bearer IE within Create Set t were not accepte	fy n rere ontext d ed I shall s ession d by

 Table 7.2.2-2: Bearer Context Created within Create Session Response

Octet 1	Bearer Context IE Type = 93 (decimal)
Octets 2 and 3	Length = n

Table 7.2.2-3: Bearer Context marked for removal within a Create Session Response

Octets 2 and 3		Length = n		
Octet 4		Spare and Instance fields		
Information	Ρ	Condition / Comment	IE Type	Ins.
elements				
EPS Bearer ID	Μ		EBI	0
Cause	Μ	This IE shall indicate if the bearer handling was successful,	Cause	0
		and if not, gives the information on the reason.		

# 7.2.3 Create Bearer Request

The direction of this message shall be from PGW to SGW and from SGW to MME/S4-SGSN (see Table 6.1-1).

The Create Bearer Request message shall be sent on the S5/S8 interface by the PGW to the SGW and on the S11 interface by the SGW to the MME as part of the Dedicated Bearer Activation procedure.

The message shall also be sent on the S5/S8 interface by the PGW to the SGW and on the S4 interface by the SGW to the SGSN as part of the Secondary PDP Context Activation procedure or the Network Requested Secondary PDP Context Activation procedure.

Information elements	Ρ	Condition / Comment	ІЕ Туре	Ins.
Procedure Transaction Id (PTI)	С	This IE shall be sent when the procedure was initiated by a UE Requested Bearer Resource Modification Procedure or Secondary PDP Context Activation Procedure. The PTI shall be the same as the one used in the corresponding Bearer Resource Command.	PTI	0
Linked Bearer Identity (LBI)	М	This IE shall be included to indicate the default bearer associated with the PDN connection.	EBI	0
Protocol Configuration Options (PCO)	0		PCO	0
Bearer Contexts	М	Several IEs with this type and instance values shall be included as necessary to represent a list of Bearers.	Bearer Context	0
PGW-FQ-CSID	С	This IE shall be included by the PGW on the S5/S8 interfacesand shall be forwarded by the SGW on the S11 interface according to the requirements in 3GPP TS 23.007 [17].	FQ-CSID	0
SGW-FQ-CSID	С	This IE shall be included by the SGW on the S11 interface according to the requirements in 3GPP TS 23.007 [17].	FQ-CSID	1
Change Reporting Action	С	This IE shall be included with the appropriate Action field If the location Change Reporting mechanism is to be started or stopped for this subscriber in the SGSN/MME.	Change Reporting Action	0
CSG Information Reporting Action	СО	This IE shall be included with the appropriate Action field if the CSG Info reporting mechanism is to be started or stopped for this subscriber in the SGSN/MME.	CSG Information Reporting Action	0
Private Extension	0		Private Extension	VS

 Table 7.2.3-1: Information Elements in a Create Bearer Request

NOTE: In the case that the procedure was initiated by a UE Requested Bearer Resource Modification Procedure or Secondary PDP Context Activation Procedure, then there will be only one instance of the Bearer Contexts IE in the Create Bearer Request.

Octets 1		Bearer Context IE Type = 93 (decimal)				
Octets 2 and 3		Length = n				
Octets 4		Spare and Instance fields				
Information elements	Ρ	Condition / Comment	IE Type	Ins.		
EPS Bearer ID	Μ	This IE shall be set to 0.	EBI	0		
TFT	Μ	This IE can contain both uplink and downlink packet filters to be sent to the UE. Downlink packet filters are also used by SGW for PMIP based S5/8 interfaces.	Bearer TFT	0		
S1-U SGW F-TEID	С	This IE shall be sent on the S11 interface if the S1-U interface is used.	F-TEID	0		
S5/8-U PGW F-TEID	С	This IE shall be sent on the S4, S5/S8 and S11 interfaces for GTP-based S5/S8 interface. The MME/SGSN shall ignore the IE on S11/S4 for PMIP-based S5/S8 interface.	F-TEID	1		
S12 SGW F-TEID	С	This IE shall be sent on the S4 interface if the S12 interface is used.	F-TEID	2		
S4-U SGW F-TEID	С	This IE shall be sent on the S4 interface if the S4-U interface is used.	F-TEID	3		
Bearer Level QoS	Μ		Bearer QoS	0		
Charging Id	0 0	This IE shall be sent on the S5/S8 interface. If the S5/S8 interface is GTP, this IE may be sent on the S4 interface, in order to support CAMEL charging at the SGSN.	Charging Id	0		
Bearer Flags	0	Applicable flags are: - PPC (Prohibit Payload Compression)	Bearer Flags	0		
Protocol Configuration Options (PCO)	0	This bearer level IE takes precedence over the PCO IE in the message body if they both exist.	PCO	0		

Table 7.2.3-2: Bearer Context within Create Bearer Request

## 7.2.4 Create Bearer Response

The Create Bearer Response message shall be sent on the S5/S8 interface by the SGW to the PGW, and on the S11 interface by the MME to the SGW as part of the Dedicated Bearer Activation procedure.

The message shall also be sent on the S5/S8 interface by the SGW to the PGW and on the S4 interface by the SGSN to the SGW as part of Secondary PDP Context Activation procedure or the Network Requested Secondary PDP Context Activation procedure.

Possible Cause values are:

- "Request accepted".
- "Request accepted partially".
- "Request rejected".
- "Context not found".
- "Mandatory IE incorrect".
- "Mandatory IE missing".
- "Conditional IE missing".
- "System failure".
- "No memory available".
- "Semantic error in the TFT operation".
- "Syntactic error in the TFT operation".
- "Semantic errors in packet filter(s)".

41

- "Syntactic errors in packet filter(s)".
- "Invalid message format".
- "No resources available".
- "Service not supported".
- "Unable to page UE".
- "UE not responding".
- "Unable to page UE due to Suspension".
- "UE refuses".
- "Invalid length".
- "Denied in RAT".
- "UE context without TFT already activated".

#### Table 7.2.4-1: Information Elements in a Create Bearer Response

Information elements	Ρ	Condition / Comment	ІЕ Туре	Ins.
Cause	Μ		Cause	0
Bearer Contexts	М	Several IEs with this type and instance value shall be included as necessary to represent a list of Bearers.	Bearer Context	0
Recovery	С	This IE shall be included if contacting the peer for the first time	Recovery	0
MME-FQ-CSID	С	This IE shall be included by the MME on the S11 interfaceand shall be forwarded by the SGW on the S5/S8 interfaces according to the requirements in 3GPP TS 23.007 [17].	FQ-CSID	0
SGW-FQ-CSID	С	This IE shall be included by the MME on the S11 interfaceand shall be forwarded by the SGW on the S5/S8 interfaces according to the requirements in 3GPP TS 23.007 [17].	FQ-CSID	1
Protocol Configuration Options (PCO)	С	If the UE includes the PCO IE, then the MME/SGSN shall copy the content of this IE transparently from the PCO IE included by the UE. If the SGW receives PCO from MME/SGSN, SGW shall forward it to the PGW.	PCO	0
UE Time Zone	0 CO	This IE is optionally included by the MME on the S11 interface or by the SGSN on the S4 interface. The SGW shall forward this IE on the S5/S8 interface if the SGW supports this IE and it receives it from the MME/SGSN.	UE Time Zone	0
User Location Information (ULI)	0 CO	This IE is optionally included by the MME on the S11 interface or by the SGSN on the S4 interface. The SGW shall forward this IE on the S5/S8 interface if the SGW supports this IE and it receives it from the MME/SGSN.	ULI	0
Private Extension	0		Private Extension	VS

Octet 1		Bearer Context IE Type = 93 (decimal)		
Octets 2 and 3		Length = n		
Octet 4		Spare and Instance fields		
Information elements	Ρ	Condition / Comment	IE Type	Ins.
EPS Bearer ID	Μ		EBI	0
Cause	М	This IE shall indicate if the bearer handling was successful, and if not, it gives information on the reason.	Cause	0
S1-U eNodeB F-TEID	С	This IE shall be sent on the S11 interface if the S1-U interface is used.	F-TEID	0
S1-U SGW F-TEID	С	This IE shall be sent on the S11 interface. It shall be used to correlate the bearers with those in the Create Bearer Request.	F-TEID	1
S5/8-U SGW F-TEID	С	This IE shall be sent on the S5/S8 interfaces.	F-TEID	2
S5/8-U PGW F-TEID	С	This IE shall be sent on the S5/S8 interfaces. It shall be used to correlate the bearers with those in the Create Bearer Request.	F-TEID	3
S12 RNC F-TEID	С	This IE shall be sent on the S4 interface if the S12 interface is used. See NOTE 1.	F-TEID	4
S12 SGW F-TEID	С	This IE shall be sent on the S4 interface. It shall be used to correlate the bearers with those in the Create Bearer Request. See NOTE 1.	F-TEID	5
S4-U SGSN F-TEID	С	This IE shall be sent on the S4 interface if the S4-U interface is used. See NOTE 1.	F-TEID	6
S4-U SGW F-TEID	С	This IE shall be sent on the S4 interface. It shall be used to correlate the bearers with those in the Create Bearer Request. See NOTE 1.	F-TEID	7
Protocol Configuration Options (PCO)	CO	If the UE includes the PCO IE in the corresponding Activate dedicated EPS bearer context accept message, then the MME/SGSN shall copy the content of this IE transparently from the PCO IE included by the UE. If the SGW receives PCO from MME/SGSN, SGW shall forward it to the PGW. This bearer level IE takes precedence over the PCO IE in the message body if they both exist.	PCO	0
can not kno the SGW. T Create Bear tunnel or no Create Bear the interface SGW F-TEI Tunnelling,	w wh he S rer R at and rer R e typ D in the S	Create Bearer Request message to an S4-SGSN for a UE in the ther the S4-SGSN will establish a direct user plane tunnel GW may include either the S4-U SGW F-TEID IE or the S12 tequest message. The S4-SGSN will decide whether to estal d will provide accordingly either a S12 RNC F-TEID or a S4-U tesponse message, where the interface type of the provided e of the SGW F-TEID used for bearer correlation, e.g. if the the Create Bearer Request message, and if the SGSN decide S4-SGSN shall provide the S12 RNC F-TEID in the Create B her with S4-U SGW F-TEID. The SGW should not treat this a	between the RNC a 2 SGW F-TEID IE ir blish a direct user p U SGSN F-TEID in F-TEID may differ t SGW includes the s des to use Direct earer Response	and the blane the from

# 7.2.5 Bearer Resource Command

A Bearer Resource Command message shall be sent from a MME to a SGW and forwarded to PGW as a part of the UE requested bearer resource allocation procedure or UE requested bearer resource modification procedure (which is used also for a dedicated bearer deactivation).

The message shall also be sent on the S4 interface by a SGSN to a SGW and on the S5/S8 interface by a SGW to a PGW as part of the MS initiated PDP Context modification procedure, or secondary PDP context activation procedure.

Table 7.2.5-1 specifies the presence of the IEs in the message.

Information	Ρ	Condition / Comment	ІЕ Туре	Ins.
elements Linked EPS Bearer ID	М		EBI	0
(LBI) Procedure	М		PTI	0
Transaction Id (PTI)	_			
Flow Quality of Service (Flow QoS)	С	This IE shall be included on the S4/S11 interface if the "Requested New QoS"/"Required QoS" is included in the corresponding NAS message (see section 9.5.10 and section 9.5.15a in 3GPP TS 24.008 [5]) or the "Required traffic flow QoS" is included in the corresponding NAS message (see section 8.3.8 and section 8.3.10 in 3GPP TS 24.301 [23]). If SGW receives this IE, SGW shall forward it to PGW across S5/S8 interface.	Flow QoS	0
Traffic Aggregate		The TAD consists of the description of the packet filter(s) for a traffic flow aggregate. MME shall include this IE over S11 interface.		
Description (TAD)		If S4-SGSN receives this IE from the UE, it shall include it over S4 interface. If SGW receives this IE, the SGW shall forward it to PGW over S5/S8 interface.	TAD	0
RAT Туре	С	This IE shall be included for MS initiated PDP Context modification procedure and Secondary PDP context activation procedure.	RAT Type	0
Serving Network	0	This IE may be included in the MS initiated PDP Context modification procedure.	Serving Network	0
User Location Information (ULI)	0	This IE may be included in the MS initiated PDP Context modification procedure.	ULI	0
EPS Bearer ID	С	This IE indicates the EPS Bearer that needs to be modified. It shall be included for MS initiated PDP Context modification procedure. For EUTRAN this IE shall be present if it is triggered by the NAS Bearer Resource Modification Request message and its value shall be set to the value of the "EPS bearer identity for packet filter" IE received in that NAS message.	EBI	1
Indication Flags	0	<ul> <li>This IE shall be included if any one of the applicable flags is set to 1.</li> <li>Applicable flags: <ul> <li>Change Reporting Support Indication: this flag may be included in the MS initiated PDP Context modification procedure.</li> <li>Direct Tunnel Flag: this flag may be included in the MS initiated PDP Context Modification procedure.</li> </ul> </li> </ul>	Indication	0
S4-U SGSN F-TEID	С	This IE shall be included on the S4 interface when direct tunnel is not established in the MS initiated PDP Context modification procedure	F-TEID	0
S12 RNC F-TEID	С	This IE shall be included on the S4 interface when direct tunnel flag is set to 1 in the MS initiated PDP Context modification procedure.	F-TEID	1
Protocol Configuration Options (PCO)	0		PCO	0
Private Extension	0		Private Extension	VS

Table 7.2.5-1: Information Elements in a Bearer Resource Command

NOTE: Depending on the protocol type on the S5/S8 interface, the SGW or the PGW will determine if the UE is requesting an Allocation/Modification operation of bearer resources for a traffic flow aggregate based on the TFT operation code and the packet filter ID value in the Traffic Aggregate (TAD) IE and/or the presence of the EPS Bearer ID IE.

# 7.2.6 Bearer Resource Failure Indication

A Bearer Resource Failure Indication shall be sent by the PGW to an SGW and forwarded to the MME to indicate failure of the UE requested bearer resource allocation procedure or UE requested bearer resource modification procedure.

The message shall also be sent by a PGW to an SGW and forwarded to an SGSN as part of the failure of an MS initiated PDP Context modification procedure or secondary PDP context activation procedure.

Table 7.2.6-1 specifies the presence of the IEs in the message.

Possible Cause values are:

- "No resources available".
- "No memory available".
- "User authentication failed".
- "System failure".
- "Semantic error in the TAD operation".
- "Syntactic error in the TAD operation".
- "Semantic errors in packet filter(s)".
- "Syntactic errors in packet filter(s)".
- "Mandatory IE incorrect".
- "Mandatory IE missing".
- "Conditional IE missing".
- "Invalid message format".
- "Collision with network initiated request".
- "Invalid length".
- "Service denied".

#### Table 7.2.6-1: Information Elements in a Bearer Resource Failure Indication

Information elements	Ρ	Condition / Comment IE Type	Ins.
Cause	Μ	Cause	0
Linked EPS Bearer ID	Μ	EBI	0
Procedure Transaction ID (PTI)	Μ	PTI	0
Recovery	0	Recovery	0
Private Extension	0	Private Extension	VS

### 7.2.7 Modify Bearer Request

The direction of this message shall be from MME/S4-SGSN to SGW and/or from SGW to PGW (see Table 6.1-1).

The Modify Bearer Request message shall only be sent on the S11 interface by the MME to the SGW and on the S5/S8 interfaces by the SGW to the PGW as part of the procedures:

- E-UTRAN Tracking Area Update without SGW Change
- UE triggered Service Request

45

- S1-based Handover
- UTRAN Iu mode to E-UTRAN Inter RAT handover
- GERAN A/Gb mode to E-UTRAN Inter RAT handover
- E-UTRAN Initial Attach
- UE requested PDN connectivity
- 3G SGSN to MME combined hard handover and SRNS relocation procedure
- X2-based handover without SGW relocation

It shall also only be sent on the S4 interface by the SGSN to the SGW and on the S5/S8 interfaces by the SGW to the PGW as part of the procedures:

- Routeing Area Update with MME interaction and without SGW change
- E-UTRAN to UTRAN Iu mode Inter RAT handover
- E-UTRAN to GERAN A/Gb mode Inter RAT handover
- Inter SGSN Routeing Area Update Procedure and Combined Inter SGSN RA / LA Update to S4 SGSNs without SGW change
- Iu mode RA Update Procedure without SGW change
- Serving RNS Relocation Procedure
- Combined Hard Handover and SRNS Relocation Procedure
- Combined Cell / URA Update and SRNS Relocation Procedure
- Enhanced Serving RNS Relocation without SGW relocation
- UE Initiated Service Request Procedure
- Iu mode to A/Gb mode Intra SGSN Change
- A/Gb mode to Iu mode Intra SGSN Change
- Iu mode to A/Gb mode Inter-SGSN Change
- A/Gb mode to Iu mode Inter-SGSN Change
- Paging Response with no established user plane on S4
- PDP Context Activation Procedure

only on the S4 interface by the SGSN to the SGW as part of the procedures:

- RAB Assignment Procedure
- SRVCC from E-UTRAN to UTRAN or GERAN with DTM HO support procedures and SRVCC from UTRAN (HSPA) to UTRAN or GERAN with DTM HO support.

and only on the S5/S8 interfaces by the SGW to the PGW as part of the procedures:

- Tracking Area Update procedure with SGW change
- Gn/Gp SGSN to S4 SGSN Routing Area Update
- X2 based handover with SGW relocation
- Gn/Gp SGSN to MME Tracking Area Update
- Enhanced Serving RNS Relocation with SGW relocation

- Routeing Area Update with MME interaction and with SGW change
- Inter SGSN Routeing Area Update Procedure and Combined Inter SGSN RA / LA Update using S4 with SGW change
- Iu mode RA Update Procedure using S4 with SGW change

This message can be used as an implicit resume of the suspended bearers in the SGW and in the PGW (see 3GPP TS 23.216 [43] sections 6.2.2.1 and 6.3.2.1, 3GPP TS 23.272 [21] sections 6.3, 6.5 and 7.4). A Modify Bearer Request used as an implicit resume may contain zero or more IE(s), depending on the conditions of presence of the IEs specified in table 7.2.7-1. The PGW should not consider a Modify Bearer Request with zero IE as an error.

Information elements	Ρ	Condition / Comment	ІЕ Туре	Ins.
ME Identity (MEI)	С	This IE shall be sent on the S5/S8 interfaces for the Gn/Gp SGSN to MME TAU.	MEI	0
User Location Information (ULI)	С	The MME/SGSN shall include this IE for TAU/RAU/Handover procedures if the PGW has requested location information change reporting and MME/SGSN support location information change reporting. See NOTE 5.	ULI	0
		An MME/SGSN which supports location information change shall include this IE for UE-initiated Service Request procedure if the PGW has requested location information change reporting and the UE's location info		
		has changed. The SGW shall include this IE on S5/S8 if it receives the ULI from MME/SGSN.		
	CO	This IE shall also be included on the S4/S11 interface for a TAU/RAU/Handover with MME/SGSN change without SGW change procedure, if the level of support (User Location Change Reporting and/or CSG Information Change Reporting) changes the MME shall include the		
		ECGI/TAI in the ULI, the SGSN shall include the CGI/SAI in the ULI. The SGW shall include this IE on S5/S8 if it receives the ULI from MME/SGSN.		
Serving Network		This IE shall be sent on S5/S8 for a TAU with an associated MME change and the SGW change.	Serving Network	0
	00	This IE shall be included on S5/S8 for a RAU/Handover with an associated SGSN/MME change and SGW change	C C	
RAT Type	С	This IE shall be sent on the S11 interface for a TAU with an SGSN interaction, UE triggered Service Request or an I-RAT Handover.	RAT Type	0
		This IE shall be sent on the S4 interface for a RAU with MME interaction, a RAU with an SGSN change, a UE Initiated Service Request or an I-RAT Handover.		
	00	This IE shall be sent on the S5/S8 interface if the RAT type changes.		
	0	If SGW receives this IE from MME/SGSN during a TAU/RAU/Handover with SGW change procedure, the SGW shall forward it across S5/S8 interface to PGW.		
	CO	The IE shall be sent on the S11/S4 interface for an inter MME TAU or Inter SGSN RAU when UE was ISR activated which is indicated by the ISRAU flag. If ISR is active, this IE shall also be included on the S11		
		interface in the S1-U GTP-U tunnel setup procedure during an intra-MME intra-SGW TAU procedure.		
Indication Flags	С	This IE shall be included if any one of the applicable flags is set to 1. Applicable flags are: - ISRAI: This flag shall be used on S4/S11 interface and set to 1 if the ISR is established between the	Indication	0
		<ul> <li>MME and the S4 SGSN.</li> <li>Handover Indication: This flag shall be set for an E-UTRAN Initial Attach or for a UE Requested PDN Connectivity, if the UE comes from a non-3GPP access.</li> </ul>		
		<ul> <li>Direct Tunnel Flag: This flag shall be used on the S4 interface and set to 1 if Direct Tunnel is used.</li> </ul>		
		<ul> <li>Change Reporting support Indication: shall be used on S4/S11, S5/S8 and set if the SGSN/MME supports location Info Change Reporting. This flag should be ignored by SGW if no message is sent</li> </ul>		

Table 7.2.7-1: Information Elements in a Modify Bearer Request

on S5/S8. See NOTE 4.	
<ul> <li>CSG Change Reporting Support Indication: shall be used on S4/S11, S5/S8 and set if the SGSN/MME supports CSG Information Change Reporting. This flag shall be ignored by SGW if no message is sent on S5/S8. See NOTE 4.</li> </ul>	
<ul> <li>Change F-TEID support Indication: This flag shall be used on S4/S11 for an IDLE state UE initiated TAU/RAU procedure and set to 1 to allow the SGW changing the GTP-U F-TEID.</li> </ul>	

Conder E TEID for	0	This IF shall be part on the S11 and S1 interfaces for a		
Sender F-TEID for Control Plane	С	This IE shall be sent on the S11 and S4 interfaces for a TAU/RAU/ Handover with MME/SGSN change and without	F-TEID	0
		any SGW change.		
		This IE shall be sent on the S5 and S8 interfaces for a		
A	0	TAU/RAU/Handover with a SGW change.		
Aggregate Maximum Bit Rate (APN-AMBR)	С	The APN-AMBR shall be sent for the PS mobility from the Gn/Gp SGSN to the S4 SGSN/MME procedures	AMBR	0
Delay Downlink		This IE shall be sent on the S11 interface for a UE	Delay Value	0
Packet Notification	•	triggered Service Request.		Ŭ
Request				
Bearer Contexts to be	С	This IE shall not be sent on the S5/S8 interface for a UE	Bearer Context	0
modified		triggered Service Request.		
		When Handover Indication flag is set to 1 (i.e., for EUTRAN Initial Attach or UE Requested PDN Connectivity		
		when the UE comes from non-3GPP access), the PGW		
		shall ignore this IE. See NOTE 1.		
		Several IEs with the same type and instance value may be		
		included as necessary to represent a list of Bearers to be		
		modified. During a TAU/RAU/Handover procedure with an SGW		
		change, the SGW includes all bearers it received from the		
		MME/SGSN (Bearer Contexts to be created, or Bearer		
		Contexts to be modified and also Bearer Contexts to be		
		removed) into the list of 'Bearer Contexts to be modified'		
		IEs, which are then sent on the S5/S8 interface to the		
Bearer Contexts to be	С	PGW (see NOTE 2). This IE shall be included on the S4 and S11 interfaces for	Bearer Context	1
removed	U	the TAU/RAU/Handover and Service Request procedures	Dealer Context	'
		where any of the bearers existing before the		
		TAU/RAU/Handover procedure and Service Request		
		procedures will be deactivated as consequence of the		
		TAU/RAU/Handover procedure and Service Request procedures. (NOTE 3)		
		For each of those bearers, an IE with the same type and		
		instance value, shall be included.		
Recovery	С	This IE shall be included if contacting the peer for the first	Recovery	0
UE Time Zone	0	time This IE shall be included by the MME/SGSN on the S11/S4	UE Time Zone	0
	00	interfaces if the UE Time Zone has changed in the case of		0
		TAU/RAU/Handover or UE initiated Service Request		
		procedure. See NOTE 5.		
	С	If SGW receives this IE, SGW shall forward it to PGW		
	0	across S5/S8 interface.		
MME-FQ-CSID	С	This IE shall be included by MME on S11 and shall be forwarded by SGW on S5/S8 according to the	FQ-CSID	0
		requirements in 3GPP TS 23.007 [17].		
SGW-FQ-CSID	С	This IE shall be included by SGW on S5/S8 according to	FQ-CSID	1
		the requirements in 3GPP TS 23.007 [17].		
User CSG	со	The MME/SGSN shall include this IE for Handover	UCI	0
Information (UCI)		procedures and UE-initiated Service Request procedure if		
		the PGW has requested CSG Info reporting and the MME/SGSN support the CSG information reporting and		
		the User CSG information has changed.		
		In TAU/RAU procedure without SGW change, this IE shall		
		also be sent if the PGW has requested CSG info reporting		
		and MME support CSG info reporting and the User CSG		
		information has changed when UE requested to active E- RAB for all the active EPS bearers in TAU procedure or to		
		keep the lu connection after the completion of the RAU		
		procedure. See NOTE 5.		
		The SGW shall include this IE on S5/S8 if it receives the		
	_	User CSG Information from MME/SGSN.		
MME/S4-SGSN LDN	0	This IE is optionally sent by the MME to the SGW on the S11 interface and by the SGSN to the SGW on the S4	Local Distinguished	0
		IST TIDIED ACE AND BY THE SUSNI TO THE SUVY ON THE SA	LISTINGLISNA	
		interface (see 3GPP TS 32.423 [44]), when communicating	Name (LDN)	
SGW LDN	0			1

			SGW mobity, when communicating the LDN to the peer node for the first time.	Name (LDN)			
Private Ex	tension	0		Private Extension	VS		
NOTE1:	This require	men	t is introduced for backwards compatibility reasons. If Beare	r Contexts to be mo	odified		
	IE(s) is received in the Modify Bearer Request message, the PGW shall include corre						
			modified IE(s) in the Modify Bearer Response message.				
NOTE2:			description in 3GPP TS 23.401 [3] e.g. subclause 5.3.3.1 "		ite		
			Serving GW change" and 3GPP TS 23.060 [35], during a TA				
			an SGW change, if the SGW receives 'Bearer Context to be		GW		
			e S5/8-U SGW F-TEID for those bearers and include also the				
	the PGW.	lexis	to be modified' IE, which is then sent within this message of	n the SS/S6 Internat	e lo		
NOTE3:		Cor	ntexts to be removed' IE signals to the SGW that these bear	are will be removed	by		
NOTES.			later on by separate procedures (e.g. MME/S4-SGSN initial				
			cedure). Therefore, the SGW will not delete these bearers d		0.		
			over procedure (without an SGW change), a Handover proce		/		
			or an X2-Handover) and a Service Request procedure.				
NOTE 4:			1 [3] (e.g. subclause 5.3.2.1) and 3GPP TS 23.060 [35] (e.g.				
			E/SGSN shall send the MS Info Change Reporting Support I				
			/SGSN shall use the Change Reporting Support Indication a				
			ort Indication (whichever is applicable), even if stage 2 refers	s to MS Info Change	e		
NOTE 6			ort Indication.	500 · · · ·			
NOTE 5:			cedure, if the UE requested to active E-RAB for all the active				
			keep the Iu connection after the completion of the RAU proc nformation/UE Time Zone shall not be sent in S1-U GTP-U t				
			procedure (see 3GPP TS 24.301 [23]) or in the Service Req				
			e RAU procedure.	dest procedure alle			
L	completion	er a1					

Octets 1	Bearer Co	ntext IE Type = 93 (decimal)		
Octets 2 and 3		Length = n		
Octets 4		re and Instance fields		
Information elements	Co	ondition / Comment	IE Type	Ins.
EPS Bearer ID			EBI	0
S1 eNodeB F-TEID	being used: - for an eUTR/ - a UE triggere - in all S1-U G TAU procedu	on the S11 interface if the S1-U is AN initial attach ed Service Request TP-U tunnel setup procedure during a ure (see 3GPP TS 24.301 [23])	F-TEID	0
S5/8-U SGW F-TEID	address types, the M within an F-TEID IE. then the SGW shall a support the other IP a	hat the eNodeB supports both IP IME shall send both IP addresses If only one IP address is included, assume that the eNodeB does not	F-TFID	1
	Handover or a TAU/F	RAU with a SGW change.		I
S12 RNC F-TEID	on the S4 interface if SGSN is aware that t types, the S4-SGSN an F-TEID IE. If only SGW shall assume the other IP address type		F-TEID	2
S4-U SGSN F-TEID	on the S4 interface, i supports both IP add both IP addresses wi address is included, S4-SGSN does not s	hall be included if the message is sent f S4-U is being used. If an S4-SGSN ress types, the S4-SGSN shall send thin an F-TEID IE. If only one IP then the SGW shall assume that the support the other IP address type.	F-TEID	3
	arer ID IE is included in	the Bearer Context to be modified IE of SGW shall remove the stored SGSN/RN		

Table 7.2.7-2: Bearer Context to be modified within Modify Bearer Request

Table 7.2.7-3: Bearer Context to be removed within Modify Bearer Request

Octets 1		Bearer Context IE Type = 93 (decimal)		
Octets 2 and 3		Length = n		
Octets 4		Spare and Instance fields		
Information	Ρ	Condition / Comment	IE Type	Ins.
elements				
EPS Bearer ID	Μ		EBI	0

# 7.2.8 Modify Bearer Response

The Modify Bearer Response message shall be sent on the S11 interface by the SGW to the MME and on the S5/S8 interfaces by the PGW to the SGW as part of the procedures:

- E-UTRAN Tracking Area Update without SGW Change
- UE triggered Service Request
- S1-based Handover
- UTRAN Iu mode to E-UTRAN Inter RAT handover
- GERAN A/Gb mode to E-UTRAN Inter RAT handover

- E-UTRAN Initial Attach
- UE requested PDN connectivity
- 3G SGSN to MME combined hard handover and SRNS relocation procedure
- X2-based handover without SGW relocation

It shall also be sent on the S4 interface by the SGW to the SGSN and on the S5/S8 interfaces by the PGW to the SGW as part of the procedures:

- Routeing Area Update with MME interaction and without SGW change
- E-UTRAN to UTRAN Iu mode Inter RAT handover
- E-UTRAN to GERAN A/Gb mode Inter RAT handover
- Inter SGSN Routeing Area Update Procedure and Combined Inter SGSN RA / LA Update to S4 SGSNs without SGW change
- Iu mode RA Update Procedure without SGW change
- Serving RNS Relocation Procedure
- Combined Hard Handover and SRNS Relocation Procedure
- Combined Cell / URA Update and SRNS Relocation Procedure
- Enhanced Serving RNS Relocation without SGW relocation
- UE Initiated Service Request Procedure
- Iu mode to A/Gb mode Intra SGSN Change
- A/Gb mode to Iu mode Intra SGSN Change
- Iu mode to A/Gb mode Inter-SGSN Change
- A/Gb mode to Iu mode Inter-SGSN Change
- Paging Response with no established user plane on S4
- PDP Context Activation Procedure
- on the S4 interface by the SGSN to the SGW as part of:
  - RAB Assignment Procedure
- and on the S5/S8 interfaces by the PGW to the SGW as part of:
  - Tracking Area Update procedure with SGW change
  - Gn/Gp SGSN to S4 SGSN Routing Area Update
  - X2 based handover with SGW relocation
  - Gn/Gp SGSN to MME Tracking Area Update
  - Enhanced Serving RNS Relocation with SGW relocation
  - Routeing Area Update with MME interaction and with SGW change
  - Inter SGSN Routeing Area Update Procedure and Combined Inter SGSN RA / LA Update using S4 with SGW change
  - Iu mode RA Update Procedure using S4 with SGW change

If handling of default bearer fails, then Cause at the message level shall be a failure cause.

#### 3GPP TS 29.274 version 9.9.0 Release 9

53

Possible Cause values are:

- "Request accepted".
- "Request accepted partially".
- "Request rejected".
- "Context not found".
- "Mandatory IE incorrect".
- "Mandatory IE missing".
- "Conditional IE missing".
- "System failure".
- "No memory available"
- "Invalid message format".
- "Service not supported".

Information elements	Ρ	Condition / Comment	IE Туре	Ins.
Cause	Μ		Cause	0
MSISDN	С	This IE shall be included on S5/S8 interfaces by the PGW if it is stored in its UE context and if this message is	MSISDN	0
Linked EPS Bearer ID	С	triggered due to TAU/RAU/HO with SGW relocation. This IE shall be sent on S5/S8 when the UE moves from a	EBI	0
LINKED EPS Dearer ID	C	Gn/Gp SGSN to the S4 SGSN or MME to identify the default bearer the PGW selects for the PDN Connection.	EDI	0
		This IE shall also be sent by SGW on S11, S4 during Gn/Gp SGSN to S4-SGSN/MME HO procedures to identify the default bearer the PGW selects for the PDN Connection.		
Aggregate Maximum	С	This IE shall be included in the PS mobility from Gn/Gp	AMBR	0
Bit Rate (APN-AMBR)	)	SGSN to the S4 SGSN/MME procedures if the received APN-AMBR has been modified by the PCRF.		•
APN Restriction	С	This IE denotes the restriction on the combination of types of APN for the APN associated with this EPS bearer Context. This IE shall be included over S5/S8 interfaces, and shall be forwarded over S11/S4 interfaces during	APN Restriction	0
		Gn/Gp SGSN to MME/S4-SGSN handover procedures. This IE shall also be included on S5/S8 interfaces during the Gn/Gp SGSN to S4 SGSN/MME RAU/TAU		
		procedures. The target MME or SGSN determines the Maximum APN Restriction using the APN Restriction.		
Protocol	С	If SGW receives this IE from PGW on GTP or PMIP based	PCO	0
Configuration Options		S5/S8, the SGW shall forward PCO to MME/S4-SGSN		
(PCO)		during Inter RAT handover from the UTRAN or from the		
		GERAN to the E-UTRAN. See NOTE 2.		
Bearer Contexts	С	EPS bearers corresponding to Bearer Contexts to be	Bearer Context	0
modified		modified that were sent in Modify Bearer Request		
		message. Several IEs with the same type and instance value may be included as necessary to represent a list of		
		the Bearers which are modified.		
Bearer Contexts	С	EPS bearers corresponding to Bearer Contexts to be	Bearer Context	1
marked for removal	Ŭ	removed sent in the Modify Bearer Request message.	Douron Contox	
		Shall be included if request message contained Bearer		
		Contexts to be removed.		
		For each of those bearers an IE with the same type and instance value shall be included.		
Change Reporting	С	This IE shall be included with the appropriate Action field If	Change Reporting	0
Action		the location Change Reporting mechanism is to be started or stopped for this subscriber in the SGSN/MME.	Action	
CSG Information	co	This IE shall be included with the appropriate Action field if	CSG Information	0
Reporting Action		the location CSG Info change reporting mechanism is to be started or stopped for this subscriber in the SGSN/MME.		
Charging Gateway Name	С	When Charging Gateway Function (CGF) Address is configured, the PGW shall include this IE on the S5	FQDN	0
Name		interface during SGW relocation and when the UE moves		
Charging Gateway	С	from Gn/Gp SGSN to S4-SGSN/MME. See NOTE 1. When Charging Gateway Function (CGF) Address is	IP Address	0
Address	U	configured, the PGW shall include this IE on the S5	II Address	0
		interface during SGW relocation and when the UE moves		
		from Gn/Gp SGSN to S4-SGSN/MME. See NOTE 1.		
PGW-FQ-CSID	С	This IE shall be included by PGW on S5/S8and shall be	FQ-CSID	0
		forwarded by SGW on S11 according to the requirements in 3GPP TS 23.007 [17].		
SGW-FQ-CSID	С	This IE shall be included by SGW on S11 according to the	FQ-CSID	1
Recovery	С	requirements in 3GPP TS 23.007 [17]. This IE shall be included if contacting the peer for the first	Recovery	0
···· ,		time.		Ĩ
SGW LDN	0	This IE is optionally sent by the SGW to the MME/SGSN on the S11/S4 interfaces (see 3GPP TS 32.423 [44]),	Local Distinguished	0
		when communicating the LDN to the peer node for the first	Name (LDN)	
		time.		

Table 7.2.8-1: Information Elements in a Modify Bearer Response

PGW LDN	0	This IE is optionally sent by the PGW to the SGW on the S5/S8 interfaces (see 3GPP TS 32.423 [44]), when communicating the LDN to the peer node for the first time.	Local Distinguished Name	1
			(LDN)Name	
Private Extension	0			VS
Private Extension	0		Private Extension	vo
NOTE 1: Both Chargi	NOTE 1: Both Charging Gateway Name and Charging Gateway Address shall not be included at the same			
time. When	both	are available, the operator configures a preferred value.		
NOTE 2: If MME rece	ives	the IE, but no NAS message is sent, MME discards the IE.		

Octets 1		Bearer Context IE Type = 93 (decimal)				
Octets 2 and 3		Length = n				
Octets 4		Spare and Instance fields				
Information elements	Ρ	Condition / Comment	ІЕ Туре	Ins.		
EPS Bearer ID	Μ		EBI	0		
Cause	М	This IE shall indicate if the bearer handling was successful, and if not, gives information on the reason.	Cause	0		
S1 SGW F-TEID	С	This IE shall be used on the S11 interface, if the S1 interface is used. See NOTE 1	F-TEID	0		
S12 SGW F-TEID	С	This IE shall be included on the S4 interface if the S12 interface is being used. See NOTE 1	F-TEID	1		
S4-U SGW F-TEID	С	This IE shall be present if used on the S4 interface if the S4-U interface is being used. See NOTE 1	F-TEID	2		
Charging ID		<ul> <li>This IE shall be present on the S5/S8 interface if this message is triggered due to one of the following procedures: <ul> <li>TAU/RAU/HO with SGW relocation</li> <li>TAU/RAU/HO from Gn/Gp SGSN to MME/S4-SGSN</li> </ul> </li> <li>If S5/S8 interface is GTP, this IE may be sent on the S4 interface, in order to support CAMEL charging at the SGSN, for the following procedures: <ul> <li>inter-SGSN RAU/Handover/SRNS Relocation without SGW change.</li> <li>inter-SGSN Handover/SRNS Relocation with SGW change.</li> </ul> </li> </ul>	Charging ID	0		
Bearer Flags		<ul> <li>Applicable flags are:</li> <li>PPC (Prohibit Payload Compression): This flag shall be sent on the S5/S8 and the S4 interfaces at S4-SGSN relocation.</li> </ul>	Bearer Flags	0		
UTRAN Init SGW F-TEI During Han than the on	ial At ID sh dove e use	not change its F-TEID for a given interface during the Hando ttach, UE Requested PDN connectivity and PDP Context Act hall be same for S1-U, S4-U and S12. For and Service Request the target eNodeB/RNC/SGSN may to ed by the source eNodeB/RNC/SGSN. In order to support su contain both an IPv4 address and an IPv6 address (see also	tivation procedures use a different IP ty ich a scenario, the	. The /pe SGW		

### Table 7.2.8-3: Bearer Context marked for removal within Modify Bearer Response

Octet 1		Bearer Context IE Type = 93 (decimal)					
Octets 2 and 3		Length = n					
Octet 4		Spare and Instance fields					
Information elements	Р	Condition / Comment	ІЕ Туре	Ins.			
EPS Bearer ID	Μ		EBI	0			
Cause		This IE shall indicate if the bearer handling was successful, and if not, gives information on the reason.	Cause	0			

### 7.2.9 Delete Session Request and Delete Bearer Request

#### 7.2.9.1 Delete Session Request

The direction of this message shall be from MME/S4-SGSN to SGW and from SGW to PGW (see Table 6.1-1).

A Delete Session Request message shall be sent on the S11 interface by the MME to the SGW and on the S5/S8 interface by the SGW to the PGW as part of the procedures:

- EUTRAN Initial Attach
- UE, HSS or MME Initiated Detach
- UE or MME Requested PDN Disconnection

It shall also be sent on the S4 interface by the SGSN to the SGW, and on the S5/S8 interface by the SGW to the PGW as part of

- MS, HLR or SGSN initiated detach procedure
- Combined GPRS/IMSI Attach
- MS and SGSN Initiated PDN connection Deactivation Procedure using S4

On the S11 interface by the MME to the SGW as part of the procedures:

- Tracking Area Update with SGW Change
- S1 Based Handover with SGW Change
- X2 Based Handover with SGW Relocation
- E-UTRAN to UTRAN Iu mode Inter RAT handover with SGW change
- E-UTRAN to GERAN A/Gb mode Inter RAT handover with SGW change
- Inter RAT handover cancel with SGW change
- MME to 3G Gn/Gp SGSN combined hard handover and SRNS relocation procedure
- MME to SGSN Routing Area Update
- E-UTRAN to Gn/Gp SGSN Inter RAT handover
- S1 Based handover cancel with SGW change
- Optimised Active Handover: E-UTRAN Access to CDMA2000 HRPD Access

And on the S4 interface by the SGSN to the SGW as part of

- Enhanced Serving RNS Relocation with SGW relocation using S4
- Routing Area Update with SGW change
- SGSN to MME Tracking Area Update with SGW change
- SRNS Relocation Cancel Procedure Using S4
- Inter RAT with SGW change handover cancel
- Serving RNS relocation with SGW change
- UTRAN Iu mode to E-UTRAN Inter RAT handover with SGW change
- GERAN A/Gb mode to E-UTRAN Inter RAT handover with SGW change
- S4 SGSN to Gn/Gp SGSN Routeing Area Update

- S4 SGSN to Gn/Gp SGSN Serving RNS Relocation Procedures
- S4 SGSN to Gn/Gp SGSN PS handover Procedures

If there are any procedure collisions, the Delete Session Request shall have precedence over any other Tunnel Management message.

During the handover procedure the Delete Session Request message shall not release the indirect data forwarding tunnels.

Possible Cause values are:

- "ISR deactivation ".

Table 7.2.9.1-1 specifies the presence of the IEs in the message.

Information elements	Ρ	Condition / Comment	ІЕ Туре	Ins.
Cause	С	If ISR is being de-activated, the Cause IE shall be included and its value shall indicate that the SGW shall delete the bearer resources by sending Delete Bearer Request to the MME/SGSN on which ISR was activated with Cause value "ISR deactivation". See NOTE 3.	Cause	0
Linked EPS Bearer ID (LBI)	С	This IE shall be included to indicate the default bearer associated with the PDN being disconnected unless in the handover/TAU/RAU with SGW relocation procedures.	EBI	0
User Location Information (ULI)	С	The MME/SGSN shall include this IE for the Detach procedure if the PGW has requested location information change reporting and MME/SGSN support location information change reporting. The SGW shall include this IE on S5/S8 if it receives the ULI from MME/SGSN.	ULI	0
	СО	The MME shall include this IE for the UE or MME Requested PDN Disconnection procedure if the PGW has requested location information change reporting and the MME support location information change reporting. The SGW shall include this IE on S5/S8 if it receives the ULI from the MME.		
Indication Flags	C	<ul> <li>This IE shall be included if any one of the applicable flags is set to 1.</li> <li>Applicable flags: <ul> <li>Operation Indication: This flag shall be set over S4/S11 interface if the SGW needs to forward the Delete Session Request message to the PGW. This flag shall not be set if the ISR associated GTP entity sends this message to the SGW in the Detach procedure. This flag shall also not be set to 1 in the SRNS Relocation Cancel Using S4 (6.9.2.2.4a in 3GPP TS 23.060 [4]), Inter RAT handover Cancel procedure with SGW change TAU with Serving GW change, Gn/Gb based RAU (see 5.5.2.5, 5.3.3.1, D.3.5 in 3GPP TS 23.401 [3], respectively), S1 Based handover Cancel procedure with SGW change.</li> <li>Scope Indication: if request corresponds to TAU/RAU/Handover/SRNS Relocation Cancel procedure with SGW change, S1 Based handover Cancel procedure with SGW change, S1 Based handover Cancel procedure with SGW change, then this bit is set.</li> </ul> </li> </ul>	Indication	0
Protocol Configuration Options (PCO)	С	See NOTE 1. If the UE includes the PCO IE, then the MME/SGSN shall copy the content of this IE transparently from the PCO IE included by the UE. If SGW receives the PCO IE, SGW shall forward it to PGW.	PCO	0
Originating Node	C	This IE shall be included if the ISR associated GTP entities send this message to SGW in Detach procedure to denote the type of the node originating the message. If this IE is included in the Delete Session Request message, the SGW in ISR activated state deactivates ISR after receiving the first Delete Session Request message from the MME/SGSN, releases the Originating Node related EPS Bearer contexts information in the PDN Connection identified by the LBI. The SGW shall forward the Delete Session Request message to the PGW after receiving both of the messages sent from the MME and the SGSN for the same PDN Connection. This IE shall be included if the ISR associated GTP entity sends this message to SGW in TAU/RAU/HO with SGW	Node Type	0

Table 7.2.9.1-1: Information Elements in a Delete Session Request

0					
ne 0					
sion VS					
ll be					
implicit					
detach procedure while the UE is managed by the other MME/SGSN. In this case, the SGW will					
reject the Delete Session Request message with the cause "Invalid peer".					
ard the					
f the					

#### 7.2.9.2 Delete Bearer Request

The direction of this message shall be from PGW to SGW and from SGW to MME/S4-SGSN (see Table 6.1-1).

A Delete Bearer Request message shall be sent as part of the following procedures:

- PGW or MME initiated bearer deactivation procedures,
- UE requested Bearer Resource Modification,
- MS and SGSN Initiated Bearer Deactivation procedure using S4 or
- PGW initiated bearer deactivation procedure using S4.

In the above cases, this Request is sent by the PGW to the SGW and shall be forwarded to the MME or S4-SGSN.

The message shall also be sent on the S4/S11 interface by the SGW to the SGSN/MME to delete the bearer resources on the other ISR associated CN node if the ISRAI flag is not set in the Modify Bearer Request message.

The message shall also be sent on the S4/S11 interface by the SGW to the SGSN/MME to delete the bearer resources on the other ISR associated CN node in the TAU/RAU/Handover procedures if the ISR related Cause IE is included in the Delete Session Request message.

Possible Cause values are:

- "RAT changed from 3GPP to Non-3GPP",
- "ISR deactivation".

Table 7.2.9.2-1 specifies the presence of IEs in this message.

Information elements	Ρ	Condition / Comment	ІЕ Туре	Ins.
Linked EPS Bearer ID (LBI)	С	If the request corresponds to the bearer deactivation procedure in case all bearers belonging to a PDN connection shall be released, then this IE shall be included to indicate the default bearer associated with the PDN being disconnected. This IE shall be included only when the EPS Bearer ID is not present in the message.	EBI	0
EPS Bearer IDs	С	This IE shall be used for bearers different from the default one, i.e., for dedicated bearers. In this case at least one dedicated bearer shall be included. Several IEs with this type and instance values shall be included as necessary to represent a list of Bearers.	EBI	1
Failed Bearer Contexts	0	This IE may be included if the request corresponds to MME initiated bearer deactivation procedure. This IE shall contain the list of failed bearers if partial Bearer Contexts included in the Delete Bearer Command message could not be deleted.	Bearer Context	0
Procedure Transaction Id (PTI)	С	If the request corresponds to UE requested bearer resource modification procedure for an E-UTRAN, this IE shall be included.	PTI	0
Protocol Configuration Options (PCO)	С	PGW shall include Protocol Configuration Options (PCO) IE, if available. If SGW receives this IE, SGW shall forward it to SGSN/MME on the S4/S11 interface.	PCO	0
PGW-FQ-CSID	С	This IE shall be included by the PGW on the S5/S8 interface and shall be forwarded by the SGW on the S11 interface according to the requirements in 3GPP TS 23.007 [17].	FQ-CSID	0
SGW-FQ-CSID	С	This IE shall be included by the SGW on the S11 interface according to the requirements in 3GPP TS 23.007 [17].	FQ-CSID	1
Cause	C	This IE shall be sent on S5/S8 and S11/S4 interfaces if the message is caused by handover with or without optimization from 3GPP to non-3GPP (see subclause 9.3.2 in 3GPP TS 23.402 [45] and subclause 5.4.4.1 in 3GPP TS 23.401 [3], respectively). In this case the Cause value shall be set to "RAT changed from 3GPP to Non-3GPP". This IE shall also be sent on S11/S4 interfaces when the SGW requests to delete all bearer contexts in an MME or S4-SGSN due to ISR deactivation, and its Cause value shall then be set to "ISR deactivation".	Cause	0
Private Extension	0		Private Extension	VS

Table 7.2.9.2-1: Information Elements in a Delete Bearer Request

NOTE: In the case that the procedure was initiated by a UE Requested Bearer Resource Modification Procedure for an E-UTRAN, then there will be only one instance of the EPS Bearer IDs IE in the Delete Bearer Request.

Octet 1		Bearer Context IE Type = 93 (decimal)						
Octets 2 and 3		Length = n						
Octet 4		Spare and Instance fields						
Information	Ρ	Condition / Comment	IE Type	Ins.				
elements								
EPS Bearer ID	Μ		EBI	0				
Cause	Μ	This IE shall indicate the reason of the unsuccessful	Cause	0				
		handling of the bearer.	1					
Protocol		PGW shall include Protocol Configuration Options (PCO)	PCO	0				
Configuration Options		IE, if available. This bearer level IE takes precedence over	1					
(PCO)		the PCO IE in the message body if they both exist.						

Table 7.2.9.2-2: Bearer Context within Delete Bearer Request

### 7.2.10 Delete Session Response and Delete Bearer Response

#### 7.2.10.1 Delete Session Response

A Delete Session Response message shall be sent on the S11 interface by the SGW to the MME and on the S5/S8 interface by the PGW to the SGW as part of the following procedures:

- EUTRAN Initial Attach
- UE, HSS or MME Initiated Detach
- UE or MME Requested PDN Disconnection

It shall also be sent on the S4 interface by the SGW to the SGSN and on the S5/S8 interface by the PGW to the SGW as part of the procedures:

- MS, HLR or SGSN initiated detach procedure
- Combined GPRS/IMSI Attach
- MS and SGSN Initiated Default Bearer Deactivation Procedure using S4

On the S11 interface by the SGW to the MME as part of the procedures:

- Tracking Area Update with SGW Change
- S1 Based Handover with SGW Change
- X2 Based Handover with SGW Relocation
- E-UTRAN to UTRAN Iu mode Inter RAT handover with SGW change
- E-UTRAN to GERAN A/Gb mode Inter RAT handover with SGW change
- Inter RAT handover cancel with SGW change
- MME to 3G Gn/Gp SGSN combined hard handover and SRNS relocation procedure
- MME to SGSN Routing Area Update
- E-UTRAN to Gn/Gp SGSN Inter RAT handover
- S1 Based handover cancel with SGW change
- Optimised Active Handover: E-UTRAN Access to CDMA2000 HRPD Access

And on the S4 interface by the SGW to the SGSN as part of the procedures:

- Enhanced Serving RNS Relocation with SGW relocation using S4
- Routing Area Update with SGW change
- SGSN to MME Tracking Area Update with SGW change
- Serving RNS relocation with SGW change
- UTRAN Iu mode to E-UTRAN Inter RAT handover with SGW change
- GERAN A/Gb mode to E-UTRAN Inter RAT handover with SGW change
- S4 SGSN to Gn/Gp SGSN Routeing Area Update
- S4 SGSN to Gn/Gp SGSN Serving RNS Relocation Procedures
- S4 SGSN to Gn/Gp SGSN PS handover Procedures

62

The sending entity shall include Cause IE in the Delete Session Response message. The IE indicates if the peer has deleted the bearer, or not.

Possible Cause values are:

- "Request accepted".
- "Context not found".
- "Mandatory IE incorrect".
- "Conditional IE missing".
- "Invalid message format".
- "Invalid peer".

Table 7.2.10.1-1 specifies the presence of the IEs in the message.

Information elements	Ρ	Condition / Comment	IE Type	Ins.
Cause	Μ		Cause	0
Recovery	С	This IE shall be included If contacting the peer for the first time	Recovery	0
Protocol Configuration Options (PCO)		PGW shall include Protocol Configuration Options (PCO) IE, if available. If SGW receives this IE, SGW shall forward it to SGSN/MME on the S4/S11 interface.	PCO	0
Private Extension	0		Private Extension	VS

#### 7.2.10.2 Delete Bearer Response

The Delete Bearer Response shall be sent as a response of Delete Bearer Request.

Possible Cause values are:

- "Request accepted".
- "Request accepted partially".
- "Request rejected".
- "Context not found".
- "Mandatory IE incorrect".
- "Conditional IE missing".
- "System failure".
- "Invalid message format".

Information elements	Ρ	Condition / Comment	ІЕ Туре	Ins.
Cause	М		Cause	0
Linked EPS Bearer ID		If the response corresponds to the bearer deactivation	EBI	0
(LBI)	U	procedure in case all the bearers associated with the	LDI	U
(LDI)		default bearer of a PDN connection shall be released, this		
		IE shall be included to indicate the default bearer		
		associated with the PDN being disconnected.		
Bearer Contexts	С	It shall be used for bearers different from default one. In	Bearer Context	0
Dealer Contexts	U	this case at least one bearer shall be included.	Dealer Context	0
		Several IEs with this type and instance values shall be		
		included as necessary to represent a list of Bearers.		
		Used for dedicated bearers. When used, at least one		
		dedicated bearer shall be present.		
Pagayan/	С	This IE shall be included if contacting the peer for the first	Boowery	0
Recovery	C	time	Recovery	0
MME-FQ-CSID	С	This IE shall be included by MME the on S11 interface and	FQ-CSID	0
	_	shall be forwarded by the SGW on S5/S8 interface		_
		according to the requirements in 3GPP TS 23.007 [17].		
SGW-FQ-CSID	С	This IE shall be included by the SGW on the S5/S8	FQ-CSID	1
		interface according to the requirements in 3GPP TS		
		23.007 [17].		
Protocol	CO	An MME/SGSN shall include the PCO IE if such	PCO	0
Configuration Options		information was received from the UE.		
(PCO)		If the SGW receives this IE, the SGW shall forward it to		
		PGW on the S5/S8 interface.		
	0	This IE is optionally included by the MME on the S11		
		interface or by the SGSN on the S4 interface.		
UE Time Zone	CO	The SGW shall forward this IE on the S5/S8 interface if the	UE Time Zone	0
		SGW supports this IE and it receives it from the		
		MME/SGSN.		
	0	This IE is optionally included by the MME on the S11		
l la cal a catica		interface or by the SGSN on the S4 interface.		
User Location	CO	The SGW shall forward this IE on the S5/S8 interface if the	ULI	0
Information (ULI)		SGW supports this IE and it receives it from the		
		MME/SGSN.		
Private Extension	0		Private Extension	VS

Table 7.2.10.2-1: Information Elements in Delete Bearer Response

#### Table 7.2.10.2-2: Bearer Context within Delete Bearer Response

Octet 1		Bearer Context IE Type = 93 (decimal)					
Octets 2 and 3		Length = n					
Octet 4		Spare and Instance fields					
Information	Ρ	Condition / Comment	IE Type	Ins.			
elements							
EPS Bearer ID	Μ		EBI	0			
Cause	Μ	This IE shall indicate if the bearer handling was successful,	Cause	0			
		and if not, gives information on the reason.					
Protocol	CO	An MME/SGSN shall include the PCO IE if such	PCO	0			
<b>Configuration Options</b>		information was received from the UE. This bearer level IE					
(PCO)		takes precedence over the PCO IE in the message body if					
		they both exist.					

# 7.2.11 Downlink Data Notification messages

### 7.2.11.1 Downlink Data Notification

A Downlink Data Notification message shall be sent:

- on the S11 interface by the SGW to the MME as a part of the network triggered service request procedure;

- on the S4 interface by the SGW to the S4-SGSN as part of Paging with no established user plane on S4, SGW triggered paging with S4;
- on the S4 interface by the SGW to the S4-SGSN to re-establish all previous released bearer(s) for a UE, upon receipt of downlink data for a UE in connected mode but without corresponding downlink bearer available;
- NOTE: This may occur e.g. if the S4-SGSN releases some but not all the bearers of the UE as specified in subclause 12.7.2.2 of 3GPP TS 23.060 [35].
- on S11/S4 interface by SGW to MME/S4-SGSN if the SGW has received an Error Indication (see 3GPP TS 29.281 [13]) from eNodeB/RNC across S1-U/S12 interface. Respective SGW and MME/S4-SGSN functionality is specified in 3GPP TS 23.007 [17].

A Downlink Data Notification message may be sent:

- on the S4 interface by the SGW to the S4-SGSN if the SGW has received an Error Indication from S4-SGSN across S4-U interface.

Table 7.2.11.1-1 specifies the presence of the IEs in the message.

### Table 7.2.11.1-1: Information Elements in a Downlink Data Notification

Information elements	Ρ	Condition / Comment	ІЕ Туре	Ins.
Cause		If SGW receives an Error Indication from eNodeB/RNC/S4- SGSN, the SGW shall send the Cause IE with value "Error Indication received from RNC/eNodeB/S4-SGSN" to MME/S4-SGSN as specified in 3GPP TS 23.007 [17].	Cause	0
Private Extension	0		Private Extension	VS

### 7.2.11.2 Downlink Data Notification Acknowledge

A Downlink Data Notification Acknowledge shall be sent from a MME/SGSN to a SGW in response to Downlink Data Notification with an indication of success, or failure when MME/SGSN has reachability or abnormal conditions.

Possible Cause values are:

- "Request accepted".
- "Unable to page UE".
- "Invalid message format".
- "Context not found".
- "Unable to page UE due to Suspension".

Table 7.2.11.2-1 specifies the presence of the IEs in the message.

#### Table 7.2.11.2-1: Information Elements in a Downlink Data Notification Acknowledge

Information elements	Р	Condition / Comment	ІЕ Туре	Ins.
Cause	Μ		Cause	0
Data Notification Delay		The MME/SGSN shall include an adaptive delay indication to the SGW to delay the number of Data Notification indications, if the rate of Downlink Data Notification event occurrence in the MME/SGSN becomes significant (as configured by the operator) and the MME/SGSN's load exceeds an operator configured value.	Delay Value	0
Recovery	С	This IE shall be included if contacting the peer for the first time	Recovery	0
Private Extension	0		Private Extension	VS

### 7.2.11.3 Downlink Data Notification Failure Indication

A Downlink Data Notification Failure indication shall be sent from an MME/SGSN to a SGW indicating that the UE did not respond to paging. It shall also be sent in the case that the UE responded to the page with a Service Request but that the MME has rejected the request by sending a Service Reject to the UE. It may happen, for example, because the requested service is not supported or there is a bearer context mismatch.

This message should not be used after an MME/SGSN successfully receives the Service Request message from the UE in the Network Triggered Service Request procedure as defined in the 3GPP TS 23.401 [3].

NOTE: Either the Modify Bearer Request message or the Delete Bearer Command message is used by the MME/SGSN to indicate a possible failure case after an MME/SGSN successfully receives the Service Request message from the UE.

Possible Cause values are:

- "UE not responding".
- "Service denied".

Table 7.2.11.3-1 specifies the presence of the IEs in the message.

#### Table 7.2.11.3-1: Information Elements in a Downlink Data Notification Failure Indication

Information elements	Ρ	Condition / Comment IE Type	Ins.
Cause	Μ	Cause	0
Private Extension	0	Private Extension	VS

### 7.2.12 Delete Indirect Data Forwarding Tunnel Request

The Delete Indirect Data Forwarding Tunnel Request message is sent on the S4/S11 interface by the SGSN/MME to the SGW to delete the Indirect Forwarding Tunnels in the Source SGW/Target SGW as part of the following procedures:

- S1-based handover
- UTRAN Iu mode to E-UTRAN Inter RAT handover
- GERAN A/Gb mode to E-UTRAN Inter RAT handover
- E-UTRAN to UTRAN Iu mode Inter RAT handover
- E-UTRAN to GERAN A/Gb mode Inter RAT handover
- MME to 3G SGSN combined hard handover and SRNS relocation procedure
- 3G SGSN to MME combined hard handover and SRNS relocation procedure
- Inter RAT handover Cancel
- S1-based handover Cancel
- Optimised Active Handover: E-UTRAN Access to CDMA2000 HRPD Access

#### Table 7.2.12-1: Information Element in Delete Indirect Data Forwarding Tunnel Request

Information elements	Ρ	Condition / Comment	ІЕ Туре	Ins.
Private Extension	0	Vendor or operator specific information	Private Extension	VS

# 7.2.13 Delete Indirect Data Forwarding Tunnel Response

The Delete Indirect Data Forwarding Tunnel Response message is sent on the S4/S11 interface by the SGW to the SGSN/MME as part of the following procedures:

- S1-based handover
- UTRAN Iu mode to E-UTRAN Inter RAT handover
- GERAN A/Gb mode to E-UTRAN Inter RAT handover
- E-UTRAN to UTRAN Iu mode Inter RAT handover
- E-UTRAN to GERAN A/Gb mode Inter RAT handover
- MME to 3G SGSN combined hard handover and SRNS relocation procedure
- 3G SGSN to MME combined hard handover and SRNS relocation procedure
- Inter RAT handover Cancel
- S1-based handover Cancel
- Optimised Active Handover: E-UTRAN Access to CDMA2000 HRPD Access

Possible Cause values are:

- "Request accepted".
- "Request accepted partially"
- "Request rejected"
- "No memory available"
- "System failure".
- "Invalid message format".
- "Context not found".

#### Table 7.2.13-1: Information Element in Delete Indirect Data Forwarding Tunnel Response

Information elements	Р	Condition / Comment	ІЕ Туре	Ins.
Cause		This IE shall indicate if the deletion of indirect tunnel is successful, and if not, gives information on the reason.	Cause	0
Recovery	С	This IE shall be included if contacting the peer for the first time.	Recovery	0
Private Extension	0		Private Extension	VS

### 7.2.14 Modify Bearer Command and Failure Indication

#### 7.2.14.1 Modify Bearer Command

The Modify Bearer Command shall be sent on the S11 interface by the MME to the SGW and on the S5/S8 interface by the SGW to the PGW as part of the HSS Initiated Subscribed QoS Modification procedure or SQCI flag is set to 1 in the Context Response message.

It shall also be sent on the S4 interface by the SGSN to the SGW and on the S5/S8 interface by the SGW to the PGW as part of the HSS Initiated subscribed QoS modification procedure or SQCI flag is set to 1 in the Context Response message.

Information elements	Ρ	Condition / Comment	ІЕ Туре	Ins.
APN-Aggregate Maximum Bit Rate (APN-AMBR)	М	This IE shall contain the APN-AMBR value received by the MME/SGSN from the HSS.	AMBR	0
Bearer Context		Only one IE with this type and instance value shall be included and this shall represent the Default Bearer.	Bearer Context	0
Private Extension	0		Private Extension	VS

Table 7.2.14.1-1: Information Elements in a Modify Bearer Command

### Table 7.2.14.1-2: Bearer Context within Modify Bearer Command

Octet 1		Bearer Context IE Type = 93 (decimal)				
Octets 2 and 3		Length = n				
Octet 4		Spare and Instance fields				
Information elements	Ρ	Condition / Comment	IE Type	Ins.		
EPS Bearer ID	Μ	This IE shall contain the default bearer ID.	EBI	0		
Bearer Level QoS	С	Mandatory if other parameters than the APN-AMBR have been changed	Bearer QoS	0		
		This IE shall also be included when QCI and ARP have not been changed and if the SQCI flag is set to 1 in the Context Response message.				

### 7.2.14.2 Modify Bearer Failure Indication

The Modify Bearer Failure Indication shall be sent on the S5/S8 interface by the PGW to the SGW and on the S11 interface by the SGW to the MME as part of failure of HSS Initiated Subscribed QoS Modification procedure.

It shall also be sent on the S5/S8 interface by the PGW to the SGW and on the S4 interface by the SGW to the SGSN as part of failure of HSS Initiated subscribed QoS modification.

Cause IE indicates that an EPS bearer has not been updated in the PGW.

Possible Cause values are:

- "Context not found"
- "No resources available".
- "No memory available".
- "System failure".
- "Mandatory IE incorrect".
- "Mandatory IE missing".
- "Conditional IE missing".
- "Invalid message format".
- "Invalid length".
- "Service denied".

Information elements	Ρ	Condition / Comment	ІЕ Туре	Ins.
Cause	Μ		Cause	0
Recovery	С	This IE shall be included if contacting the peer for the first time	Recovery	0
Private Extension	0		Private Extension	VS

Table 7.2.14.2-1: Information Elements in a Modify Bearer Failure Indication

## 7.2.15 Update Bearer Request

The direction of this message shall be from PGW to SGW and/or from SGW to MME/S4-SGSN (see Table 6.1-1).

For GTP based S5/S8, the Update Bearer Request shall be sent by the PGW to the SGW and forwarded to the MME as part of the following procedures:

- PGW Initiated Bearer Modification with Bearer QoS Update
- HSS Initiated Subscribed QoS Modification
- PGW Initiated Bearer Modification without Bearer QoS Update
- UE Request Bearer Resource Modification procedure

The message shall also be sent on the S5/S8 interface by the PGW to the SGW and on the S4 interface by the SGW to the SGSN as part of the following procedures:

- PGW Initiated EPS Bearer Modification
- Execution part of MS-Initiated EPS Bearer Modification
- SGSN-Initiated EPS Bearer Modification Procedure using S4

For PMIP based S5/S8, the Update Bearer Request shall be sent on the S11 interface by the SGW to the MME and on the S4 interface by the SGW to the SGSN.

Table 7.2.15-1 specifies the presence requirements and the conditions of the IEs in the message.

Information elements	Ρ	Condition / Comment	ІЕ Туре	Ins.
Bearer Contexts	М	This IE shall contain contexts related to bearers that need QoS/TFT modification. Several IEs with this type and instance values shall be included as necessary to represent a list of Bearers. If there is no QoS/TFT modification, only one IE with this type and instance value shall be included.	Bearer Context	0
Procedure Transaction Id (PTI)	С	If the request corresponds to UE requested bearer resource modification procedure for an E-UTRAN or MS initiated EPS bearer modification procedure, this IE shall be included. PTI shall be the same as the one used in the corresponding Bearer Resource Command	PTI	0
Protocol Configuration Options (PCO)		PGW shall include Protocol Configuration Options (PCO) IE, if available. If SGW receives this IE, SGW shall forward it to SGSN/MME on the S4/S11 interface.	PCO	0
Aggregate Maximum Bit Rate (APN-AMBR)		APN-AMBR	AMBR	0
Change Reporting Action	С	This IE shall be included with the appropriate Action field If the location Change Reporting mechanism is to be started or stopped for this subscriber in the SGSN/MME.	Change Reporting Action	0
CSG Information Reporting Action	со	This IE shall be included with the appropriate Action field if the CSG Info reporting mechanism is to be started or stopped for this subscriber in the SGSN/MME.	CSG Information Reporting Action	0
PGW-FQ-CSID	С	This IE shall be by PGW on S5/S8 and shall be forwarded by SGW on S11 according to the requirements in 3GPP TS 23.007 [17].	FQ-CSID	0
SGW-FQ-CSID	С	This IE shall be included by SGW on S11 according to the requirements in 3GPP TS 23.007 [17].	FQ-CSID	1
Private Extension	0		Private Extension	VS

Table 7.2.15-1: Information Elements in an Update Bearer Request

NOTE: In the case that the procedure was initiated by a UE Requested Bearer Resource Modification Procedure for an E-UTRAN or MS initiated EPS bearer modification procedure, then there will be only one instance of the Bearer Contexts IE in the Update Bearer Request.

Table 7.2.15-2: Bearer Context within Update Bearer Request	Table 7.2.15-2	: Bearer Contex	t within Update	Bearer Request
-------------------------------------------------------------	----------------	-----------------	-----------------	----------------

Octet 1		Bearer Context IE Type = 93 (decimal)				
Octets 2 and 3		Length = n				
Octet 4		Spare and Instance fields				
Information	Ρ	Condition / Comment	IE Type	Ins.		
elements						
EPS Bearer ID	Μ		EBI	0		
TFT	С	This IE shall be included if message relates to Bearer	Bearer TFT	0		
		Modification and TFT change.				
Bearer Level QoS	С	This IE shall be included if QoS modification is requested	Bearer QoS	0		
Bearer Flags	0	Applicable flags:	Bearer Flags	0		
		PPC (Prohibit Payload Compression)	-			
Protocol	CO	PGW shall include Protocol Configuration Options (PCO)	PCO	0		
Configuration Options		IE, if available. This bearer level IE takes precedence over				
(PCO)		the PCO IE in the message body if they both exist.				

## 7.2.16 Update Bearer Response

An Update Bearer Response shall be sent from a MME/SGSN to a SGW and forwarded to the PGW as a response to an Update Bearer Request message.

Table 7.2.16-1 specifies the presence requirements and the conditions of the IEs in the message.

Cause IE indicates if an EPS bearer has been modified in the MME/SGSN or not. The EPS Bearer has not been modified in the MME if the Cause IE value differs from "Request accepted" or "Request accepted partially". Possible Cause values are:

- "Request accepted".
- "Request accepted partially"
- "Request rejected"
- "Context not found"
- "Mandatory IE incorrect".
- "Mandatory IE missing".
- "Conditional IE missing".
- "System failure".
- "Semantic error in the TFT operation".
- "Syntactic error in the TFT operation".
- "Semantic errors in packet filter(s)".
- "Syntactic errors in packet filter(s)".
- "Invalid message format".
- "Invalid length".
- "Denied in RAT".
- "UE refuses".
- "UE context without TFT already activated".
- "No resources available".
- "Unable to page UE".
- "UE not responding".
- "Unable to page UE due to Suspension".

Information elements	Ρ	Condition / Comment	ІЕ Туре	Ins.
Cause	Μ		Cause	0
Bearer Contexts	Μ	This IE shall contain contexts related to bearers for which QoS/TFT modification was requested. Several IEs with this type and instance values shall be included as necessary to represent a list of Bearers	Bearer Context	0
Protocol Configuration Options (PCO)	CO	An MME/SGSN shall include the PCO IE if such information was received from the UE. If the SGW receives this IE, the SGW shall forward it to PGW on the S5/S8 interface.	PCO	0
Recovery	С	This IE shall be included if contacting the peer for the first time	Recovery	0
MME-FQ-CSID	С	This IE shall be included by MME on S11and shall be forwarded by SGW on S5/S8 according to the requirements in 3GPP TS 23.007 [17].	FQ-CSID	0
SGW-FQ-CSID	С	This IE shall be included by SGW on S11 according to the requirements in 3GPP TS 23.007 [17].	FQ-CSID	1
Indication Flags	0	This IE shall be included if any one of the applicable flags is set to 1. Applicable flags: Direct Tunnel Flag: this flag may be included if the Direct Tunnel is used.	Indication	0
	0	This IE is optionally included by the MME on the S11 interface or by the SGSN on the S4 interface.		
UE Time Zone	СО	The SGW shall forward this IE on the S5/S8 interface if the SGW supports this IE and it receives it from the MME/SGSN.	UE Time Zone	0
User Location	0	This IE is optionally included by the MME on the S11 interface or by the SGSN on the S4 interface.		
Information (ULI)	CO	The SGW shall forward this IE on the S5/S8 interface if the SGW supports this IE and it receives it from the MME/SGSN.	ULI	0
Private Extension	0		Private Extension	VS

Table 7.2.16-1: Information Elements in an Update Bearer Response

### Table 7.2.16-2: Bearer Context within Update Bearer Response

Octet 1		Bearer Context IE Type = 93 (decimal)				
Octets 2 and 3		Length = n				
Octet 4		Spare and Instance fields				
Information elements	Ρ	Condition / Comment	ІЕ Туре	Ins.		
EPS Bearer ID	Μ		EBI	0		
Cause	М	This IE Indicates if the bearer handling was successful, and if not, gives information on the reason.	Cause	0		
S4-U SGSN F-TEID	С	This IE shall be included on the S4 interface when direct tunnel is not established.	F-TEID	0		
S12 RNC F-TEID	С	This IE shall be included on the S4 interface when direct tunnel flag is set to 1.	F-TEID	1		
Protocol Configuration Options (PCO)		An MME/SGSN shall include the PCO IE if such information was received from the UE. This bearer level IE takes precedence over the PCO IE in the message body if they both exist.	PCO	0		

# 7.2.17 Delete Bearer Command and Failure Indication

#### 7.2.17.1 Delete Bearer Command

A Delete Bearer Command message shall be sent on the S11 interface by the MME to the SGW and on the S5/S8 interface by the SGW to the PGW as a part of the eNodeB requested bearer release or MME-Initiated Dedicated Bearer Deactivation procedure.

The message shall also be sent on the S4 interface by the SGSN to the SGW and on the S5/S8 interface by the SGW to the PGW as part of the MS and SGSN Initiated Bearer Deactivation procedure using S4.

Information elements	Р	Condition / Comment	ІЕ Туре	Ins.
Bearer Contexts		This IE shall be used to indicate dedicated bearers. When used, at least one dedicated bearer shall be present. Several IEs with this type and instance values shall be included as necessary to represent a list of Bearers	Bearer Context	0
Private Extension	0		Private Extension	VS

#### Table 7.2.17.1-1: Information Elements in Delete Bearer Command

#### Table 7.2.17.1-2: Bearer Context within Delete Bearer Command

Octet 1		Bearer Context IE Type = 93 (decimal)				
Octets 2 and 3		Length = n				
Octet 4		Spare and Instance fields				
Information elements	Р	Condition / Comment	ІЕ Туре	Ins.		
EPS Bearer ID	Μ		EBI	0		
Bearer Flags	СО	Applicable flags are: - VB (Voice Bearer) indicator shall be set to indicate a voice bearer for PS-to-CS SRVCC handover.	Bearer Flags	0		

#### 7.2.17.2 Delete Bearer Failure Indication

A Delete Bearer Failure Indication shall be sent on the S5/S8 interface by the PGW to the SGW and on the S11 interface by the SGW to the MME as part of failure of eNodeB requested bearer release or MME Initiated Dedicated Bearer Deactivation procedure.

The message shall also be sent on the S5/S8 interface by the PGW to the SGW and on the S4 interface by the SGW to the SGSN as part of failure of MS and SGSN Initiated Bearer Deactivation procedure using S4.

This message shall be sent back if all the bearers included in the Delete Bearer Command message could not be deleted.

Cause IE indicates that an EPS bearer has not been deleted in the PGW.

Possible Cause values are:

- "Context not found"
- "Mandatory IE incorrect".
- "Mandatory IE missing".
- "System failure".
- "Invalid message format".

Information elements	Ρ	Condition / Comment	ІЕ Туре	Ins.
Cause	Μ		Cause	0
Bearer Context	Μ	This IE shall contain the list of failed bearers.	Bearer Context	0
Recovery		This IE shall be included If contacting the peer for the first time.	Recovery	0
Private Extension	0		Private Extension	VS

Table 7.2.17.2-1: Information Elements in a Delete Bearer Failure Indication

#### Table 7.2.17.2-2: Bearer Context within Delete Bearer Failure Indication

Octet 1		Bearer Context IE Type = 93 (decimal)				
Octets 2 and 3		Length = n				
Octet 4		Spare and Instance fields				
Information elements	Р	Condition / Comment	IE Type	Ins.		
EPS Bearer ID	Μ		EBI	0		
Cause		This IE shall indicate the reason of the unsuccessful handling of the bearer.	Cause	0		

### 7.2.18 Create Indirect Data Forwarding Tunnel Request

The Create Indirect Data Forwarding Tunnel Request message shall be sent on the S11/S4 interface by the MME/SGSN to the SGW as part of the Handover procedures.

Table 7.2.18-1 specifies the presence requirements and the conditions of the IEs in the message.

Information elements	Р	Condition / Comment	ІЕ Туре	Ins.
IMSI	С	This IE shall be included by the MME/SGSN if the SGW that the MME/SGSN selects for indirect data forwarding is different from the SGW already in use for the UE as the anchor point except for the case: - If the UE is emergency attached and the UE is UICCless When the IMSI is included in the message, it is not used as	IMSI	0
		<ul> <li>an identifier</li> <li>if UE is emergency attached but IMSI is not authenticated.</li> <li>See NOTE1.</li> </ul>		
ME Identity (MEI)	С	This IE shall be included by the MME/SGSN if the SGW that the MME/SGSN selects for indirect data forwarding is different from the SGW already in use for the UE as the anchor point and if one of the following condition satisfies: - If the UE is emergency attached and the UE is UICCless	MEI	0
		<ul> <li>If the UE is emergency attached and the IMSI is not authenticated</li> </ul>		
Indication Flags	СО	<ul> <li>This IE shall be included if any one of the applicable flags is set to 1.</li> <li>Applicable flags are: <ul> <li>Unauthenticated IMSI: This flag shall be set to 1 if the IMSI present in the message is not authenticated and is for an emergency attached UE.</li> </ul> </li> </ul>	Indication	0
Sender F-TEID for Control Plane	С	This IE shall be included by the MME/SGSN if the SGW that the MME/SGSN selects for indirect data forwarding is different from the SGW already in use for the UE as the anchor point. See NOTE1.	F-TEID	0
Bearer Contexts	М	Several IEs with this type and instance value may be included as necessary to represent a list of Bearers	Bearer Context	0
Recovery	СО	This IE shall be included if contacting the peer for the first time.	Recovery	0
Private Extension	0		Private Extension	VS
NOTE 1: The SGW v PGW, the S supported v moved, beo data forwar	SGW with S come ding	is hosting the UE's bearer(s) is considered as the (local) an may change due to mobility between eNodeBs, or E-UTRAN S4 based architecture. In these cases the new SGW where t s the new local anchor point. A source MME/SGSN may sel which is different than the source (anchor) SGW. Similarly, a for indirect data forwarding which is different than the target	chor point. Unlike th N and GERAN/UTR he UE's bearer(s) a ect an SGW for indi a target MME/SGSN	he AN ire irect

Table 7.2.18-1: Information Elements in a Create Indirect Data Forwarding Tunnel Request

Octet 1		Bearer Context IE Type = 93 (decimal)		
Octets 2 and 3		Length = n		
Octet 4		Spare and Instance fields		
Information elements	P	Condition / Comment	ІЕ Туре	Ins.
EPS Bearer ID	Μ		EBI	0
eNodeB F-TEID for	С	Target eNodeB F-TEID.	F-TEID	0
DL data forwarding		This IE shall be present in the message sent from the		
		target MME to the target SGW, or shall be included in the		
		message sent from the source SGSN/MME to the source		
		SGW if the eNodeB F-TEID for DL data forwarding is		
		included in the Forward Relocation Response message.		
SGW F-TEID for DL	С	Target SGW F-TEID	F-TEID	1
data forwarding		This IE shall be present in the message sent from the source MME/SGSN to the source SGW if SGW F-TEID for		
		DL data forwarding is included in the Forward Relocation Response message. This F-TEID is assigned by the SGW		
		that the target MME/SGSN selects for indirect data		
		forwarding.		
SGSN F-TEID for DL	С	Target SGSN F-TEID	F-TEID	2
data forwarding	-	This IE shall be present in the message sent from the		
5		target SGSN to the target SGW in E-UTRAN to		
		GERAN/UTRAN inter RAT handover with SGW relocation		
		procedure, or shall be included in the message sent from		
		the source MME to the source SGW if the SGSN F-TEID		
		for DL data forwarding is included in the Forwarding		
		Relocation Response message.		
	co	This IE shall also be present in the message sent from the		
		source MME to the source SGW if the SGSN Address for		
		User Traffic and the Tunnel Endpoint Identifier Data II are		
		included in the GTPv1 Forward Relocation Response message as specified in D.3.7 of 3GPP TS 23.401 [3].		
RNC F-TEID for DL	С	Target RNC F-TEID	F-TEID	3
data forwarding	C	This IE shall be present in the message sent from the		5
data forwarding		target SGSN to the target SGW in E-UTRAN to UTRAN		
		inter RAT handover with SGW relocation procedure, or		
		shall be included in the message sent from the source		
		MME to the source SGW if the RNC F-TEID for DL data		
		forwarding is included in the Forwarding Relocation		
		Response message.		
	со	This IE shall also be present in the message sent from the		
		source MME to the source SGW if the RNC IP address		
		and TEID are included in the RAB Setup Information		
		and/or the Additional RAB Setup Information in the GTPv1		
		Forwarding Relocation Response message as specified in D.3.3 of 3GPP TS 23.401 [3].		
eNodeB F-TEID for	0	Target eNodeB F-TEID.	F-TEID	4
UL data forwarding	Ŭ	If available this IE may be present in the message, which is	I ILID	-
		sent during the intra-EUTRAN HO from the target MME to		
		the target SGW, or may be included in the message sent		
		from the source MME to the source SGW if the eNodeB F-		
		TEID for data UL forwarding is included in the Forward		
		Relocation Response message.		
SGW F-TEID for UL	0	Target SGW F-TEID	F-TEID	5
data forwarding		If available this IE may be present in the message, which is		
	1	sent during the intra-EUTRAN HO from the source MME to		
		the source SGW if SGW F-TEID for UL data forwarding is		
		included in the Forward Relocation Response message.		
	1	This F-TEID is assigned by the SGW that the target MME selects for indirect data forwarding.		
L	I	selects for multer data forwarding.		

Table 7.2.18-2: Bearer Context within Create Indirect Data Forwarding Tunnel Request

# 7.2.19 Create Indirect Data Forwarding Tunnel Response

A Create Indirect Data Forwarding Tunnel Response message shall be sent by the SGW to the MME/SGSN as a response to a Create Indirect Data Forwarding Tunnel Request message.

Table 7.2.19-1 specifies the presence requirements and the conditions of the IEs in the message.

The Cause value indicates if the Indirect Data Forwarding Tunnels has been created in the SGW or not. No Indirect Data Forwarding Tunnels have been created in the SGW if the Cause differs from "Request accepted" or "Request accepted partially". Possible Cause values are:

- "Request accepted".
- "Request accepted partially".
- "Data forwarding not supported".
- "No resources available".
- "System failure".
- "Mandatory IE incorrect".
- "Mandatory IE missing".
- "Conditional IE missing".
- "Invalid message format".
- "Context not found".

#### Table 7.2.19-1: Information Elements in a Create Indirect Data Forwarding Tunnel Response

Information elements	Р	Condition / Comment	ІЕ Туре	Ins.
Cause	Μ		Cause	0
Sender F-TEID for Control Plane	С	This IE shall be included by an SGW if the SGW receives a Sender F-TEID for Control Plane IE from an MME/SGSN in a Create Indirect Data Forwarding Tunnel Request message. See also NOTE 1 in Table 7.2.18-1.		0
Bearer Contexts	М	Several IEs with this type and instance value may be included as necessary to represent a list of Bearers	Bearer Context	0
Recovery	СО	This IE shall be included if contacting the peer for the first time	Recovery	0
Private Extension	0		Private Extension	VS

Octet 1		Bearer Context IE Type = 93 (decimal)		
Octets 2 and 3		Length = n		
Octet 4		Spare and Instance fields		
Information	Ρ	Condition / Comment	ІЕ Туре	Ins.
elements				
EPS Bearer ID	Μ		EBI	0
Cause	М	This IE shall indicate if the tunnel setup was successful, and if not, gives information on the reason.	Cause	0
S1-U SGW F-TEID for DL data forwarding	С	This IE shall be included in the response sent from the source SGW to the source MME.	F-TEID	0
S12 SGW F-TEID for DL data forwarding	С	S12 usage only. This IE shall be included in the response sent from the source SGW to the source SGSN.	F-TEID	1
S4-U SGW F-TEID for DL data forwarding	С	S4-U usage only. This IE shall be included in the response sent from the source SGW to the source SGSN.	F-TEID	2
SGW F-TEID for DL data forwarding	С	This IE shall be included in the response message sent from the target SGW to the target MME/SGSN.	F-TEID	3
S1-U SGW F-TEID for UL data forwarding	0	If available this IE may be included in the response sent during the intra-EUTRAN HO from the source SGW to the source MME.	F-TEID	4
SGW F-TEID for UL data forwarding	0	If available this IE may be included in the response message sent during the intra-EUTRAN HO from the target SGW to the target MME.	F-TEID	5
<ul> <li>NOTE 1: For DL data forwarding if the SGW does not have enough information to decide which of the F-TEID instance from S1-U, S12, S4-U and SGW to include in the message, it may include all of them.</li> <li>NOTE 2: For UL data forwarding if the SGW does not have enough information to decide which of the F-TEID instance from S1-U and SGW to include in the message, it may include both of them.</li> </ul>				

Table 7.2.19-2: Bearer Context within Create Indirect Data Forwarding Tunnel Response

### 7.2.20 (void)

#### 7.2.21 Release Access Bearers Request

The Release Access Bearers Request message shall sent on the S11 interface by the MME to the SGW as part of the S1 release procedure.

The message shall also be sent on the S4 interface by the SGSN to the SGW as part of the procedures:

- RAB release using S4
- Iu Release using S4
- READY to STANDBY transition within the network

Information elements	Ρ	Condition / Comment	IE Type	Ins.
List of RABs	С	Shall be present on S4 interface when this message is used to release a subset of all active RABs according to the RAB release procedure. Several IEs with this type and instance values shall be included as necessary to represent a list of RABs to be released.	EBI	0
Originating Node	СО	This IE shall be sent on S11 interface, if ISR is active in the MME. This IE shall be sent on S4 interface, if ISR is active in the SGSN. See NOTE 1.	Node Type	0
Private Extension	0	Vendor or operator specific information	Private Extension	VS
the SGW s	hall r s the alue "	S1-U F-TEIDs for the UE, but the Originating Node IE contain not release the user plane and shall send a positive response S12 RNC TEIDs or S4-U SGSN TEIDs for the UE, but the O MME", then the SGW shall not release the user plane and shame.	e to the SGSN. riginating Node IE	hen

Table 7.2.21-1: Information Element in Release Access Bearers Request

### 7.2.22 Release Access Bearers Response

The Release Access Bearers Response message is sent on the S11 interface by the SGW to the MME as part of the S1 release procedure.

The message shall also be sent on the S4 interface by the SGW to the SGSN as part of the procedures:

- RAB release using S4
- Iu Release using S4
- READY to STANDBY transition within the network

Possible Cause values are:

- "Request accepted".
- "Request accepted partially".
- "Request rejected".
- "Context not found".
- "System failure".
- "Invalid message format".
- "Mandatory IE incorrect".
- "Conditional IE missing".

#### Table 7.2.22-1: Information Element in Release Access Bearers Response

Information elements	Р	Condition / Comment	IE Type	Ins.
Cause	Μ	None	Cause	0
Recovery	0	This IE shall be included if contacting the peer for the first time	Recovery	0
Private Extension	0	Vendor or operator specific information	Private Extension	VS

# 7.2.23 Stop Paging Indication

A Stop Paging Indication message shall be sent on the S11/S4 interface by the SGW to the MME/SGSN as a part of the network triggered service request procedure.

Table 7.2.23-1 specifies the presence of the IEs in the message.

#### Table 7.2.23-1: Information Elements in a Stop Paging Indication

Information elements	Ρ	Condition / Comment	ІЕ Туре	Ins.
Private Extension	0		Private Extension	VS

# 7.3 Mobility Management Messages

### 7.3.1 Forward Relocation Request

A Forward Relocation Request message shall be sent from the source MME to the target MME over S10 interface as part of S1-based handover relocation procedure from the source MME to the target SGSN, or from the source SGSN to the target MME over S3 interface as part of Inter RAT handover and combined hard handover and SRNS relocation procedures, or from source SGSN to the target SGSN over S16 interface as part of SRNS Relocation and PS handover procedures.

A Forward Relocation Request message shall also be sent from the source MME to the target SGSN over S3 interface as part of SRVCC from E-UTRAN to UTRAN or GERAN with DTM HO support procedures and from source SGSN to the target SGSN over S16 interface as part of SRVCC from UTRAN (HSPA) to UTRAN or GERAN with DTM HO support.

Forward Relocation procedure across S10 interface (when  $K_{ASME}$  is taken into use) shall be performed according to the Rules on Concurrent Running of Security Procedures, which are specified in 3GPP TS 33.401 [12].

Table 7.3.1-1 specifies the presence requirements and conditions of the IEs in the message.

Information elements	Ρ	Condition / Comment	ІЕ Туре	Ins.
IMSI	С	The IMSI shall be included in the message except for the case: - If the UE is emergency attached and the UE is UICCless.	IMSI	0
		The IMSI shall be included in the message but not used as an identifier - if UE is emergency attached but IMSI is not authenticated.		
Sender's F-TEID for Control Plane	M	This IE specifies the address and the TEID for control plane message which is chosen by the source MME/SGSN. This information shall be used by the target MME/SGSN to the source MME/SGSN when sending subsequent contol plane Initial messages related to the GTP tunnel for this UE.	F-TEID	0
MME/SGSN UE EPS PDN Connections	М	Several IEs with this type and instance values shall be included as necessary to represent a list of PDN Connections	PDN Connection	0
SGW S11/S4 IP Address and TEID for Control Plane	М		F-TEID	1
SGW node name	С	This IE shall be included if the source MME or SGSN has the source SGW FQDN.	FQDN	0
MME/SGSN UE MM Context	М		MM Context	0
Indication Flags	C	<ul> <li>This IE shall be included if any of the flags are set to 1.</li> <li>Direct Forwarding Indication: This flag shall be set to 1 if direct forwarding is supported in the S1 based handover procedure. This flag shall not be set to 1 if the message is used for other handover procedures.</li> <li>Idle mode Signalling Reduction Supported Indication flag: This flag shall be set to 1 if the source MME/SGSN and associated SGW are capable to establish ISR for the UE.</li> <li>Unauthenticated IMSI: This flag shall be set to 1 if the IMSI present in the message is not authenticated and is for an emergency attached UE.</li> <li>Change Reporting support indication flag: This flag shall be set to 1 if the Source S4-SGSN/MME supports Location Change Reporting mechanism. See NOTE1.</li> <li>CSG Change Reporting Support Indication flag: This flag shall be set to 1 if the Source S4-SGSN/MME supports CSG Information Change Reporting mechanism. See NOTE1.</li> </ul>	Indication	0
E-UTRAN Transparent Container	С	This IE shall be included if the message is used for UTRAN/GERAN to E-UTRAN inter RAT handover procedure, intra RAT handover procedure and 3G SGSN to MME combined hard handover and SRNS relocation procedure.	F-Container	0
UTRAN Transparent Container	С	This IE shall be included if the message is used for PS handover to UTRAN Iu mode procedures, SRNS relocation procedure and E-TURAN to UTRAN inter RAT handover procedure.		1
Target Identification	С	This IE shall be included if the message is used for SRNS	Target	0

 Table 7.3.1-1: Information Elements in a Forward Relocation Request

		relocation procedure and handover to UTRAN/E-UTRAN	Identification	
HRPD access node S101 IP address	С	procedures. This IE shall be included only if the HRPD pre registration was performed at the source MME	IP-Address	0
1xIWS S102 IP address	С	This IE shall be included only if the 1xRTT CS fallback pre registration was performed at the source MME	IP-Address	1
RAN Cause	С	This IE is the information from the source eNodeB, the source MME shall include this IE in the message. Refer to the 3GPP TS 29.010 [42] for the mapping of cause values between S1AP, RANAP and BSSGP.	F-Cause	0
RANAP Cause	С	This IE is the information from the source RNC, the source SGSN shall include this IE in the message. Refer to the 3GPP TS 29.010 [42] for the mapping of cause values between S1AP, RANAP and BSSGP.	F-Cause	1
BSS Container	С	This IE shall be included if the message is used for PS handover to GERAN A/Gb mode and E-UTRAN to GERAN A/Gb mode inter RAT handover procedure.	F-Container	2
Source Identification	С	This IE shall be included on the S16 interface if the message is used for PS handover from GERAN/UTRAN to GERAN A/Gb mode.	Source Identification	0
BSSGP Cause	С	This IE is the information from source BSS, the source SGSN shall include this IE in the message. Refer to the 3GPP TS 29.010 [42] for the mapping of cause values between S1AP, RANAP and BSSGP.	F-Cause	2
Selected PLMN ID	С	The old MME/SGSN shall include this IE if the selected PLMN identity is available. The Selected PLMN ID IE indicates the core network operator selected for the UE in a shared network.	Selected PLMN ID	0
Recovery	С	If contacting the peer for the first time	Recovery	0
Trace Information	С	This IE shall be included when session trace is active for this IMSI/IMEI.	Trace Information	0
Subscribed RFSP Index	со	This IE shall be included during inter-MME/SGSN mobility procedures, if the source MME/SGSN receives it from an HSS.	RFSP Index	0
RFSP Index in Use	СО	This IE shall be included only during inter-MME/SGSN mobility procedures, if the source MME/SGSN supports the feature.	RFSP Index	1
CSG ID	CO	This IE shall be included if the source MME/SGSN receives it from the source eNodeB/RNC	CSG ID	0
CSG Membership Indication	со	This IE shall be included if the source MME/SGSN when the CSG access mode received from the source eNodeB/RNC indicates the target cell is a hybrid cell	CMI	0
UE Time Zone	СО	When available, this IE shall be included by the source MME/S4-SGSN.	UE Time Zone	0
MME/S4-SGSN LDN		This IE is optionally sent by the MME/S4-SGSN to the peer MME/S4-SGSN on the S3/S10/S16 interfaces (see 3GPP TS 32.423 [44]), when communicating the LDN to the peer node for the first time.	Local Distinguished Name (LDN)	0
Additional MM context for SRVCC	со	This IE shall be sent by the source MME/S4-SGSN to the target MME/S4-SGSN on the S3/S10/S16 interfaces if MS Classmark2, MS Classmark3 and the Supported Codec are available in the source MME/S4-SGSN.	Additional MM context for SRVCC	0
Additional flags for SRVCC	CO	This IE shall be sent by the source MME/S4-SGSN to the target MME/S4-SGSN on the S3/S10/S16 interfaces if ICS Indicator is available in the source MME/S4-SGSN.	Additional flags for SRVCC	0
STN-SR	со	This IE shall be sent by the source MME/S4-SGSN to the target MME/S4-SGSN on the S3/S10/S16 interfaces if STN-SR is available in the source MME/S4-SGSN.	STN-SR	0
C-MSISDN	СО	This IE shall be sent by the source MME/S4-SGSN to the target MME/S4-SGSN on the S3/S10/S16 interfaces if C-MSISDN is available in the source MME/S4-SGSN. The C-MSISDN is defined in 3GPP TS 23.003 [2].	MSISDN	0
Private Extension	0		Private Extension	VS
defines the such case I	MME MME	1 [3] (e.g. subclause 5.3.2.1) and 3GPP TS 23.060 [35] (e.g. E/SGSN shall send the MS Info Change Reporting Support In /SGSN shall use the Change Reporting Support Indication a	ndication to the PG	
Reporting S	Suppo	ort Indication (whichever is applicable), even if stage 2 refers	to MS Info Change	;

#### 82

Reporting Support Indication.

The PDN Connection grouped IE shall be coded as depicted in Table 7.3.1-2.

#### Table 7.3.1-2: MME/SGSN UE EPS PDN Connections within Forward Relocation Request

Octet 1		PDN Connection IE Type = 109 (decimal)		
Octets 2 and 3		Length = n		
Octet 4		Spare and Instance fields		
Information	Ρ	Condition / Comment	ІЕ Туре	Ins.
elements				
APN	Μ		APN	0
APN Restriction	С	This IE denotes the restriction on the combination of types	APN Restriction	0
		of APN for the APN associated with this EPS bearer		
		Context. The target MME or SGSN determines the		
		Maximum APN Restriction using the APN Restriction.		
		If available, the source MME/S4SGSN shall include this IE.		
Selection Mode	CO	When available, this IE shall be included by the source	Selection Mode	0
		MME/S4-SGSN		
IPv4 Address	С	This IE shall not be included if no IPv4 Address is	IP Address	0
		assigned. See NOTE 1.		
IPv6 Address	С	This IE shall not be included if no IPv6 Address is	IP Address	1
		assigned.		
Linked EPS Bearer ID	Μ	This IE identifies the default bearer of the PDN	EBI	0
		Connection.		
PGW S5/S8 IP	Μ	This IE shall include the TEID in the GTP based S5/S8	F-TEID	0
Address for Control		case and the GRE key in the PMIP based S5/S8 case.		
Plane or PMIP				
PGW node name	С	This IE shall be included if the source MME or SGSN has	FQDN	0
		the PGW FQDN.		
Bearer Contexts	С	Several IEs with this type and instance values may be	Bearer Context	0
		included as necessary to represent a list of Bearers.		
Aggregate Maximum	Μ		AMBR	0
Bit Rate (APN-AMBR)				
Charging	С	This IE shall be present if charging characteristics was	Charging	0
characteristics		supplied by the HSS to the MME/SGSN as a part of	characteristics	
		subscription information.		
Change Reporting	С	This IE shall be included whenever available at the source	Change Reporting	0
Action		MME/SGSN.	Action	
CSG Information	CO	This IE shall be included whenever available at the source	CSG Information	0
Reporting Action		MME/SGSN.	<b>Reporting Action</b>	
		4 address allocation, if the MME/S4-SGSN receives the PD		
		JTRAN Initial Attach", "PDP Context Activation", "UE request	ted PDN Connectivi	ty",
then the MN	<u>/IE/S</u>	4-SGSN shall include this IPv4 address "0.0.0.0".		

The Bearer Context grouped IE shall be coded as depicted in Table 7.3.1-3.

Octet 1		Bearer Context IE Type = 93 (decimal)					
Octets 2 and 3		Length = n					
Octet 4		Spare and Instance fields	Spare and Instance fields				
Information	Ρ	Condition / Comment	IE Type	Ins.			
elements							
EPS Bearer ID	Μ		EBI	0			
TFT	С	This IE shall be present if a TFT is defined for this bearer.	Bearer TFT	0			
SGW S1/S4/S12 IP	Μ		F-TEID	0			
Address and TEID for							
user plane							
PGW S5/S8 IP	С	This IE shall be present for GTP based S5/S8	F-TEID	1			
Address and TEID for							
user plane							
Bearer Level QoS	Μ		Bearer Level QoS	0			
BSS Container	CO	The MME/S4 SGSN shall include the Packet Flow ID,	F-Container	0			
		Radio Priority, SAPI, PS Handover XID parameters in the					
		TAU/RAU/Handover procedure, if available.					
Transaction Identifier	С	This IE shall be sent over S3/S10/S16 if the UE supports	TI	0			
		A/Gb and/or lu mode.					

# Table 7.3.1-3: Bearer Context within MME/SGSN UE EPS PDN Connections within Forward Relocation Request

# 7.3.2 Forward Relocation Response

A Forward Relocation Response message shall be sent as a response to Forward Relocation Request during S1-based handover procedure, Inter RAT handover procedures, SRNS Relocation procedure and PS handover procedures.

Table 7.3.2-1 specifies the presence requirements and conditions of the IEs in the message.

Cause IE indicates if the relocation has been accepted, or not. The relocation has not been accepted by the target MME/SGSN if the Cause IE value differs from "Request accepted". Possible Cause values are:

- "Request accepted".
- "System failure".
- "Mandatory IE incorrect".
- "Mandatory IE missing".
- "Conditional IE missing".
- "No resources available".
- "Invalid message format".
- "Relocation failure".

Information elements	Ρ	Condition / Comment	ІЕ Туре	Ins.
Cause	Μ		Cause	0
Sender's F-TEID for Control Plane		If the Cause IE contains the value "Request accepted", the target MME/SGSN shall include this IE in Forward Relocation Response message. This information shall be used by the source MME/SGSN to the target MME/SGSN when sending Forward Relocation Complete Acknowledge message and Forward Access Context Notification message.	F-TEID	0
Indication Flags	С	This IE shall be included if any of the flags are set to 1. SGW Change Indication: - This flag shall be set to 1 if the target MME/SGSN has selected a new SGW.	Indication	0
List of Set-up Bearers	С	The list of set-up Bearers IE contains the EPS bearer Identifiers of the Bearers that were successfully allocated in the target system during a handover procedure. This IE shall be included if the source and target access type is EUTRAN and the Cause IE contains the value "Request accepted". See NOTE 1. Several IEs with this type and instance values shall be included as necessary to represent a list of Bearers.	Bearer Context	0
List of Set-up RABs	С	The list of set-up RABs IE contains the RAB Identifiers of the RABs that were successfully allocated in the target system. This IE shall be included if the Cause IE contains the value "Request accepted" and - If the source access type is UTRAN and the target access type is E-UTRAN/UTRAN - If the source access type is E-UTRAN and the target access type is UTRAN See NOTE 1. Several IEs with this type and instance values shall be included as necessary to represent a list of Bearers.	Bearer Context	1
List of Set-up PFCs	0	The list of set-up PFCs IE contains the Packet Flow Identifies of the PFCs that were successfully allocated in the target system during a PS handover to/from GERAN or inter RAT handover to/from GERAN. If the Cause IE contains the value "Request accepted", this IE may be included. See NOTE 1. Several IEs with this type and instance values shall be included as necessary to represent a list of Bearers.	Bearer Context	2
eNodeB Cause	С	This IE is included if cause value is contained in S1-AP message. Refer to the 3GPP TS 29.010 [42] for the mapping of cause values between S1AP, RANAP and BSSGP.	F-Cause	0
RANAP Cause	С	This IE is included if cause value is contained in RANAP message. Refer to the 3GPP TS 29.010 [42] for the mapping of cause values between S1AP, RANAP and BSSGP.	F-Cause	1
E-UTRAN Transparent Container	С	This IE is conditionally included only during a handover to E-UTRAN and contains the radio-related and core network information. If the Cause IE contains the value "Request accepted", this IE shall be included.	F-Container	0
UTRAN Transparent Container	С	This IE is conditionally included only during a handover to UTRAN and contains the radio-related and core network information. If the Cause IE contains the value "Request accepted", this IE shall be included.	F-Container	1
BSS Container		This IE is conditionally included only during a handover to GERAN and contains the radio-related and core network information. If the Cause IE contains the value "Request accepted", this IE shall be included.	F-Container	2
BSSGP Cause	С	For handover to GERAN, if a cause value is received from the Target BSC, the BSSGP Cause IE shall be included	F-Cause	2

Table 7.3.2-1: Information Elements in a Forward Relocation Response

		and shall be sent to the cause value received from the target BSC. Refer to the 3GPP TS 29.010 [42] for the mapping of cause values between S1AP, RANAP and BSSGP.		
MME/S4-SGSN LDN	0	This IE is optionally sent by the MME/S4-SGSN to the peer MME/S4-SGSN on the S3/S10/S16 interfaces (see 3GPP TS 32.423 [44]), when communicating the LDN to the peer node for the first time.	Local Distinguished Name (LDN)	0
Private Extension	0		Private Extension	VS
NOTE 1: In the Forward Relocation Request message, the inclusion of "RAN Cause" indicates that the source access type is E-UTRAN. In the Forward Relocation Request message, the inclusion of "RANAP Cause" indicates that the source access type is UTRAN. In the Forward Relocation Request message, the inclusion of "BSSGP Cause" indicates that the source access type is GERAN.				

Bearer Context IE in this message is specified in Table 7.3.2-2, the source system shall use this IE for data forwarding in handover.

Octet 1		Bearer Context IE Type = 93 (decimal)	Bearer Context IE Type = 93 (decimal)				
Octets 2 and 3		Length = n					
Octet 4		Spare and Instance fields					
Information	Ρ	Condition / Comment	IE Туре	Ins.			
elements							
EPS Bearer ID	С	This IE shall be included if the message is used for S1-	EBI	0			
		Based handover procedure.					
		This IE shall be included if the message is used for SRNS					
		relocation procedure and Inter RAT handover to/from lu					
		mode procedures.					
Packet Flow ID	С	This IE shall be included if the message is used for PS	Packet Flow ID	0			
		handover and Inter RAT handover to/from A/Gb mode					
	-	procedures.					
eNodeB F-TEID for	С	This IE shall be included for the message sent from the	F-TEID	0			
DL data forwarding		target MME, if the DL Transport Layer Address and DL					
		GTP TEID are included in the "SAE Bearers Admitted List"					
		of the S1AP: HANDOVER REQUEST ACKNOWLEDGE					
		and direct forwarding or indirect forwarding without SGW					
	~	change is applied.					
eNodeB F-TEID for	0	This IE may be included for the message sent from the	F-TEID	1			
UL data forwarding		target MME during the intra-EUTRAN HO, if the UL					
		Transport Layer Address and UL GTP TEID are included in the "SAE Bearers Admitted List" of the S1AP: HANDOVER					
		REQUEST ACKNOWLEDGE and direct forwarding or					
		indirect forwarding without SGW change is applied.					
SGW F-TEID for DL	С	This SGW F-TEID shall be included for indirect data	F-TEID	2			
data forwarding	C	forwarding.	FILID	2			
RNC F-TEID for DL	С	This RNC F-TEID shall be included in the message sent	F-TEID	3			
data forwarding		from SGSN, if the target system decides using RNC F-		Ŭ			
data for warding		TEID for data forwarding.					
SGSN F-TEID for DL	С	This SGSN F-TEID shall be included in the message sent	F-TEID	4			
data forwarding	-	from SGSN, if the target system decides using SGSN F-					
		TEID for data forwarding.					
SGW F-TEID for UL	0	If available this SGW F-TEID may be included for indirect	F-TEID	5			
data forwarding		data forwarding during the intra-ÉUTRAN HO.					

#### Table 7.3.2-2: Bearer Context

# 7.3.3 Forward Relocation Complete Notification

A Forward Relocation Complete Notification message shall be sent to the source MME/SGSN to indicate the handover has been successfully finished.

Table 7.3.3-1 specifies the presence requirements and conditions of the IEs in the message.

Information elements	Ρ	Condition / Comment	ІЕ Туре	Ins.
Indication Flags		This IE shall be included if any of the flags are set to 1. Idle mode Signalling Reduction Activation Indication: This flag shall be set to 1 if the message is used for inter RAT handover and the UE has ISR capability. This flag is set to indicate to the source MME/SGSN whether it shall maintain the UE's context and whether it shall activate ISR.	Indication	0
Private Extension	0		Private Extension	VS

 Table 7.3.3-1: Information Elements in a Forward Relocation Complete Notification

### 7.3.4 Forward Relocation Complete Acknowledge

A Forward Relocation Complete Acknowledge message shall be sent as a response to Forward Relocation Complete Notification during inter eNodeB handover with MME relocation procedure, SRNS Relocation with SGSN change procedures using S4 or Inter RAT Handover with MME/S4 SGSN interaction procedures.

Table 7.3.4-1 specifies the presence requirements and conditions of the IEs in the message.

Possible Cause values are:

- "Request accepted".
- "Request rejected"
- "System failure".
- "Invalid message format".
- "Mandatory IE incorrect".
- "Conditional IE missing".

#### Table 7.3.4-1: Information Elements in a Forward Relocation Complete Acknowledge

Information elements	Ρ	Condition / Comment	ІЕ Туре	Ins.
Cause	Μ		Cause	0
Recovery	0		Recovery	0
Private Extension	0		Private Extension	VS

#### 7.3.5 Context Request

The new MME/SGSN shall send the Context Request message to the old MME/SGSN on S3/S16/S10 interface as a part of TAU/RAU procedure to get the MM and EPS bearer Contexts for the UE.

If the sending/new node is a MME, it shall include in the Context Request message:

- the GUTI IE and Complete TAU Request Message IE if the GUTI received from UE indicates the old node is a MME.
- the RAI IE and the P-TMSI IE, which are derived from the GUTI received from UE, and the P-TMSI Signature that was received intact from the UE, if the GUTI indicates the old node is an SGSN.

If the sending/new node is an SGSN, it shall include RAI IE, P-TMSI IE and P-TMSI Signature IE in the Context Request message. If the receiving/old node is an MME, it shall construct GUTI according to the RAI IE, P-TMSI IE and P-TMSI Signature IE (see the mapping relationship between RAI, P-TMSI, P-TMSI signature and GUTI defined in 3GPP TS23.003[2]), and find UE context via this GUTI.

The new MME differentiates the type of the old node from the most significant bit of the MME group id in GUTI. The value 0 indicates that the old node is an SGSN, the GUTI shall be mapped to RAI and P-TMSI by the new MME; and

the value 1 indicates the old node is a MME, the new MME include GUTI IE and Complete TAU Request Message IE in the Context Request message. The Mapping between temporary and area identities is defined in 3GPP TS 23.003 [2].

NOTE: In networks where this definition is not applied (e.g. in networks already configured with LAC with the most significant bit set to 1 before LTE deployment), specific network implementations still satisfying 3GPP standard interfaces can be used to distinguish the node type. See subclause 2.8.2.2.2 of 3GPP TS 23.003 [2].

The Target PLMN ID IE shall be used in old SGSN/MME in order to decide whether un-used authentication vectors to be distributed to new SGSN/MME or not. Distribution and use of authentication vectors between different serving network domains are specified in 3GPP TS 33.401 [12].

Table 7.3.5-1 specifies the presence requirements and conditions of the IEs in the message.

Information elements	Ρ	Condition / Comment	ІЕ Туре	Ins.
IMSI	С	IMSI shall be included if the UE has been successfully authenticated.	IMSI	0
GUTI	С	The New MME shall include this IE over S10 interface.	GUTI	0
Routeing Area Identity(RAI)	С	This IE shall be included over S3/S16 interface, if the GUTI indicates the old node is an SGSN, the new MME maps this IE from GUTI.	ULI for RAI	0
Packet TMSI(P-TMSI)	С	This IE shall be included over S3/S16 interface. For the S3 interface, if sent by the MME, this IE is derived by the MME from the GUTI received from the UE.	P-TMSI	0
P-TMSI Signature	С	This IE shall be included over S3/S16 interface if it is received from the.	P-TMSI Signature	0
Complete TAU request message	С	The new MME shall include this IE, and the old MME may use this IE for integrity check.	Complete Request Message	0
S3/S16/S10 Address and TEID for Control Plane	С	This IE specifies the address and the TEID for control plane message which is chosen by the new MME/SGSN. In case of SGSN pool, the IPv4 or the IPv6 address field shall be set to the same value of the Source IP address of the IP packet carrying this message, and the relaying SGSN shall not change the content of this IE when sending it to the old SGSN. See NOTE 1.	F-TEID	0
UDP Source Port Number	С	If an SGSN within the same SGSN pool as the old SGSN receives this message, the SGSN shall include the UDP Source Port number of the received message in this parameter if this IE is not present and relay the message to the old SGSN. The old SGSN shall use this UDP port as the UDP destination port of the Context Response message.	Port Number	0
RAT Type	С	The RAT Type indicates the Radio Access Technology which is used in the new system.	RAT Type	0
Indication	0	<ul> <li>This IE shall be included if any one of the applicable flags is set to 1.</li> <li>Applicable Flags are: <ul> <li>The MS Validated indicates that the new system has successfully authenticated the UE, or the new system has validated the integrity protection of the TAU request message.</li> </ul> </li> </ul>	Indication	0
Hop Counter	0	If an SGSN within the same SGSN pool with the old SGSN receives this message, the SGSN shall decrement the Hop Counter if this IE is present in the received message; otherwise, the SGSN may include a Hop Counter with a value of max-1, and may relay the message to the old SGSN.	Hop Counter	0
Target PLMN ID	со	If available, this IE shall be included in order to allow old MME/SGSN to make a judgment whether un-used authentication vectors to be distributed or not.	Serving Network	0
MME/S4-SGSN LDN	0	This IE is optionally sent by the MME/S4-SGSN to the peer MME/S4-SGSN on the S3/S10/S16 interfaces (see 3GPP TS 32.423 [44]), when communicating the LDN to the peer node for the first time.	Local Distinguished Name (LDN)	0
Private Extension	0		Private Extension	VS
NOTE1: The relaying	nterfa	SN shall forward the Context Request message to the interface type is matching what is indicated in the IE S3/S16/S10	ace of the old SGSN	

Table 7.3.5-1: Information Elements in a Context Request

### 7.3.6 Context Response

A Context Response message shall be sent as a response to a previous Context Request message during TAU/RAU procedure.

Possible Cause values are:

- "Request Accepted"
- "IMSI not known"
- "System failure"
- "Mandatory IE incorrect"
- "Conditional IE missing".
- "Invalid message format"
- "P-TMSI Signature mismatch"
- "User authentication failed"

Table 7.3.6-1 specifies the presence requirements and conditions of the IEs in the message.

Information elements	Ρ	Condition / Comment	ІЕ Туре	Ins.
Cause	Μ		Cause	0
IMSI	С	The IMSI shall be included in the message except for the case:	IMSI	0
		<ul> <li>If the UE is emergency attached and the UE is UICCless.</li> </ul>		
		The IMSI shall be included in the message but not used as an identifier		
		<ul> <li>if UE is emergency attached but IMSI is not authenticated.</li> </ul>		
MME/SGSN UE MM Context	С	This IE shall be included if the Cause IE has the value " Request Accepted ".	MM Context	0
MME/SGSN UE EPS PDN Connections	С	This IE shall be included if there is at least a PDN connection for this UE on the sending MME/SGSN. Several IEs with this type and instance values shall be included as necessary to represent a list of PDN Connections.	PDN Connection	0
Sender F-TEID for Control Plane		This IE specifies the address and the TEID for control plane message which is chosen by the old MME/SGSN.	F-TEID	0
SGW S11/S4 IP Address and TEID for Control Plane		This IE shall be included if a SGW is being used by the old MME/SGSN.	F-TEID	1
SGW node name	С	This IE shall be included if the source MME or SGSN has the source SGW FQDN. This IE identifies the SGW that was used by the old MME/SGSN.	FQDN	0
Indication Flags	С	This IE shall be included if any of the flags are set to 1.	Indication	0
		Idle mode Signalling Reduction Supported Indication: - This flag shall be set to 1 if the Cause IE value indicates "Request accepted" and the old system (including old MME/SGSN and the associated SGW) has the ISR capability.		
		Unauthenticated IMSI: - This flag shall be set to 1 if the IMSI present in the message is not authenticated and is for an emergency attached UE.		
		Change Reporting support indication flag: - This flag shall be set to 1 if the Source S4- SGSN/MME supports Location Change Reporting mechanism. See NOTE1.		
		CSG Change Reporting support indication flag: - This flag shall be set to 1 if the Source S4- SGSN/MME supports CSG Information Change Reporting mechanism. See NOTE1.		
		ISRAU: - This flag shall be set to 1 on S10/S16 interface if the ISR is activated for the UE before the UE moving to the new SGSN/MME.		
Trace Information	С	This IE shall be included when session trace is active for this IMSI/IMEI.	Trace Information	0
HRPD access node S101 IP address		This IE shall be included only if the HRPD pre registration was performed at the old MME	IP-Address	0
1xIWS S102 IP address	С	This IE shall be included only if the 1xRTT CS fallback pre registration was performed at the old MME	IP-Address	1
Subscribed RFSP Index	CO	This IE shall be included only during inter-MME/SGSN mobility procedures, if the source MME/SGSN receives it from an HSS.	RFSP Index	0
RFSP Index in Use	CO	This IE shall be included only during inter-MME/SGSN	RFSP Index	1

Table 7.3.6-1: Information Elements in a Context Response

		mobility procedures, if the source MME/SGSN supports the feature.		
UE Time Zone		When available, this IE shall be included by the source MME/S4-SGSN.	UE Time Zone	0
MME/S4-SGSN LDN		This IE is optionally sent by the MME/S4-SGSN to the peer MME/S4-SGSN on the S3/S10/S16 interfaces (see 3GPP TS 32.423 [44]), when communicating the LDN to the peer node for the first time.	Local Distinguished Name (LDN)	0
Private Extension	0		Private Extension	VS
Private Extension         O         Private Extension         VS           NOTE1:         3GPP TS 23.401 [3] (e.g. subclause 5.3.2.1) and 3GPP TS 23.060 [35] (e.g. subclause 9.2.2.1)         defines the MME/SGSN shall send the MS Info Change Reporting Support Indication to the PGW. In such case MME/SGSN shall use the Change Reporting Support Indication and/or CSG Change Reporting Support Indication (whichever is applicable), even if stage 2 refers to MS Info Change Reporting Support Indication.				

Octet 1		PDN Connection IE Type = 109 (decimal)		
Octets 2 and 3		Length = n		
Octet 4		Spare and Instance fields		
Information elements	Ρ	Condition / Comment	ІЕ Туре	Ins.
APN	Μ		APN	0
APN Restriction	С	This IE denotes the restriction on the combination of types of APN for the APN associated with this EPS bearer Context. The target MME or SGSN determines the Maximum APN Restriction using the APN Restriction. If available, the source MME/S4 SGSN shall include this IE.	APN Restriction	0
Selection Mode	со	When available, this IE shall be included by the source MME/S4-SGSN	Selection Mode	0
IPv4 Address	С	This IE shall not be included if no IPv4 Address is assigned. See NOTE 1.	IP Address	0
IPv6 Address	С	This IE shall not be included if no IPv6 Address is assigned.	IP Address	1
Linked EPS Bearer ID	Μ	This IE identifies the default bearer of the PDN Connection.	EBI	0
PGW S5/S8 IP Address for Control Plane or PMIP	М	This IE shall include the TEID in the GTP based S5/S8 case and the GRE key in the PMIP based S5/S8 case.	F-TEID	0
PGW node name	С	This IE shall be included if the source MME or SGSN has the PGW FQDN.	FQDN	0
Bearer Contexts	М	Several IEs with this type and instance values may be included as necessary to represent a list of Bearers.	Bearer Context	0
Aggregate Maximum Bit Rate (APN-AMBR)	М		AMBR	0
Charging characteristics	С	This IE shall be present if charging characteristics was supplied by the HSS to the MME/SGSN as a part of subscription information.	Charging characteristics	0
Change Reporting Action	С	This IE shall be included whenever available at the source MME/SGSN.	Change Reporting Action	0
CSG Information Reporting Action	со	This IE shall be included whenever available at the source MME/SGSN.	CSG Information Reporting Action	0
Indication flags	CO	<ul> <li>This IE shall be included if any one of the applicable flags is set to 1.</li> <li>Applicable flags: <ul> <li>Subscribed QoS Change Indication: This flag shall be set to 1 if the subscribed QoS profile of the related PDN connection has changed in the old MME/SGSN when the UE is in ECM-IDLE state and ISR is activated.</li> </ul> </li> </ul>	Indication	0
PGW during	g "el	4 address allocation, if the MME/S4-SGSN receives the PDI JTRAN Initial Attach", "PDP Context Activation", "UE request 4-SGSN shall include this IPv4 address "0.0.0.0".		

Table 7.3.6-2: MME/SGSN UE EPS PDN Connections within Context Response

The Bearer Context shall be coded as depicted in Table 7.3.6-3.

Octet 1		Bearer Context IE Type = 93				
Octets 2 and 3		Length = n				
Octet 4		Sparae and Instance fields				
Information	Ρ	Condition / Comment	IE Type	Ins.		
elements						
EPS Bearer ID	Μ		EBI	0		
TFT	С	This IE shall be present if a TFT is defined for this bearer.	Bearer TFT	0		
SGW S1/S4/S12 IP	Μ		F-TEID	0		
Address and TEID for						
user plane						
PGW S5/S8 IP	С	This IE shall only be included for GTP based S5/S8.	F-TEID	1		
Address and TEID for						
user plane						
Bearer Level QoS	Μ		Bearer Level QoS	0		
BSS Container	CO	The MME/S4 SGSN shall include the Packet Flow ID,	F-Container	0		
		Radio Priority, SAPI, PS Handover XID parameters in the				
		TAU/RAU/Handover procedure, if available.				
Transaction Identifier	С	This IE shall be sent over S3/S10/S16 if the UE supports	TI	0		
		A/Gb and/or lu mode.				

#### Table 7.3.6-3: Bearer Context within MME/SGSN UE EPS PDN Connections within Context Response

### 7.3.7 Context Acknowledge

A Context Acknowledge message shall be sent as a response to a previous Context Response message, only if the previous Context Response message is received with the acceptance cause.

Possible cause values are:

- "Request accepted".
- "System failure".
- "Mandatory IE incorrect".
- "Mandatory IE missing".
- "Conditional IE missing".
- "No resources available".
- "Invalid message format".
- "User authentication failed".

Table 7.3.7-1 specifies the presence requirements and conditions of the IEs in the message.

Information elements	Ρ	Condition / Comment	ІЕ Туре	Ins.
Cause	М	None	Cause	0
Indication flags	C	<ul> <li>This IE shall be included if any one of the applicable flags is set to 1.</li> <li>Applicable Flags are:</li> <li>SGWCI: <ul> <li>SGW change indication indicates a new SGW has been selected. The old MME/old SGSN marks in its context that the information in the GWs and the HSS are invalid.</li> </ul> </li> <li>ISRAI: <ul> <li>This flag indicates to the old system that it shall maintain the UE's contexts. This flag shall be set to 1 if the Cause IE value indicates "Request accepted" and ISR is activated as specified in 3GPP TS 23.401 [3].</li> </ul> </li> <li>See NOTE1.</li> </ul>	Indication	0
Private Extension	0	None	Private Extension	VS
NOTE1: For the Indication Flags, the combination (SGWCI, ISRAI) = 1,1 shall be considered an error if received.				

Table 7.3.7-1: Information Elements in a Context Acknowledge

#### 7.3.8 Identification Request

If the UE identifies itself with temporary identity and it has changed SGSN/MME since detach in Attach procedure, the new MME/SGSN shall send an Identification Request message to the old SGSN/MME over S3, S16 or S10 interface to request IMSI.

Table 7.3.8-1 specifies the presence requirements and conditions of the IEs in the message.

If the sending node is a MME, it shall include in the Identification Request message:

- the GUTI IE and Complete Attach Request Message IE if the GUTI received from UE indicates the old node is a MME.
- the RAI P-TMSI, which was derived from the GUTI received from UE, and the P-TMSI Signature that was received intact from the UE, if the GUTI indicates the old node is an SGSN.

If the sending/new node is an SGSN, it shall include RAI IE, P-TMSI IE and P-TMSI Signature IE in the Identification Request message. If the receiving node is an MME, it shall construct GUTI according to the RAI IE, P-TMSI IE and P-TMSI Signature IE (see the mapping relationship between RAI, P-TMSI, P-TMSI signature and GUTI defined in 3GPP TS23.003[2]), and find UE context via this GUTI.

The new MME differentiates the type of the old node from the most significant bit of the MME group id in GUTI. The value 0 indicates that the old node is an SGSN, the GUTI shall be mapped to RAI and P-TMSI by the new MME; and the value 1 indicates the old node is a MME, the new MME include GUTI IE and Complete Attach Request Message IE in the Identification Request message. The Mapping between temporary and area identities is defined in 3GPP TS 23.003 [2].

NOTE: In networks where this definition is not applied (e.g. in networks already configured with LAC with the most significant bit set to 1 before LTE deployment), specific network implementations still satisfying 3GPP standard interfaces can be used to distinguish the node type. See subclause 2.8.2.2.2 of 3GPP TS 23.003 [2].

The GUTI IE shall not coexist with any of the RAI IE, P-TMSI IE and P-TMSI Signature IE in an Identification Request message. If this occurs, the receiving node shall return a corresponding cause value in the response message.

The Target PLMN ID IE shall be used in old SGSN/MME in order to decide whether un-used authentication vectors to be distributed to new SGSN/MME or not. Distribution and use of authentication vectors between different serving network domains are specified in 3GPP TS 33.401 [12].

Information elements	Ρ	Condition / Comment	ІЕ Туре	Ins.
	0	The new MME shall include this IF even C40 interface		0
GUTI Bautaing Area	C	The new MME shall include this IE over S10 interface.	GUTI ULI for RAI	0
Routeing Area	С	This IE shall be included over S3/S16 interface, if the GUTI	ULI for RAI	0
Identity(RAI)		received from the UE indicates the old node is an SGSN,		
		the new MME maps this IE from GUTI.		
Packet TMSI(P-TMSI)	С	This IE shall be included over S3/S16 interface. For the S3	P-TMSI	0
		interface, if sent by the MME, this IE is derived by the MME		
		from the GUTI received from the UE.		
P-TMSI Signature	С	This IE shall be included over S3/S16 interface, if it is	P-TMSI Signature	0
	<b> </b>	received from the UE.		
Complete Attach	С	The new MME shall include this IE over S10 interface, and	Complete	0
Request Message	L	the old MME may use this IE for integrity check.	Request Message	
Address for Control	0	If an SGSN within the same SGSN pool with the old SGSN	IP Address	0
Plane		receives this message, the SGSN shall include the old IP		
		address of the received message in this optional		
		parameter if this IE is not present and relay the message to		
	1	the old SGSN.		
UDP Source Port	С	If an SGSN within the same SGSN pool as the old SGSN	Port Number	0
Number		receives this message, the SGSN shall include the UDP		
	1	Source Port number of the received message in this		
		parameter if this IE is not present and relay the message to		
		the old SGSN. The old SGSN shall use this UDP port as		
		the UDP destination port of the Identification Response		
		message.		
Hop Counter	0	If an SGSN within the same SGSN pool with the old SGSN	Hop Counter	0
		receives this message, the SGSN shall decrement the Hop		
		Counter if this IE is present in the received message;		
		otherwise, the SGSN may include a Hop Counter with a		
		value of max-1, and may relay the message to the old		
	1	SGSN.		
Target PLMN ID	CO	If available, this IE shall be included in order to allow old	Serving Network	0
Ŭ		MME/SGSN to make a judgment whether un-used	5	
		authentication vectors to be distributed or not.		
Private Extension	0	None	Private Extension	VS

Table 7.3.8-1: Information Elements in an Identification Request

### 7.3.9 Identification Response

The old SGSN/MME shall send an Identification Response message to the new MME/SGSN as a response to a previous Identification Request message over S3/S10/S16 interface.

Table 7.3.9-1 specifies the presence requirements and conditions of the IEs in the message.

For Intra Domain Connection of RAN Nodes to Multiple CN Nodes, if an old SGSN within an SGSN pool receives an Identification Request message that contains the optional parameter Address for Control Plane, the old SGSN shall use this address as destination IP address of the Identification Response message.

Possible Cause values are:

- "Request accepted"
- "System failure"
- "Mandatory IE incorrect"
- "Conditional IE missing".
- "Invalid Message format"
- "P-TMSI Signature mismatch"
- "User authentication failed"

Only the Cause information element shall be included in the response if the Cause contains another value than "Request accepted".

Information elements	Ρ	Condition / Comment	ІЕ Туре	Ins.
Cause	Μ		Cause	0
IMSI	С	This IE shall be included if the Cause contains the value "Request accepted".	IMSI	0
MME/SGSN UE MM Context		This IE shall be included if Attach Request is integrity protected	MM Context	0
Trace Information		This IE shall be included when session trace is active for this IMSI/IMEI.	Trace Information	0
Private Extension	0		Private Extension	VS

Table 7.3.9-1: Information Elements in an Identification Response

### 7.3.10 Forward Access Context Notification

A Forward Access Context Notification message shall be sent from the Old SGSN to the New SGSN over the S16 interface to forward the RNC contexts to the target system, or sent from the Old MME to the New MME over the S10 interface to forward the RNC/eNodeB contexts to the target system.

When the old SGSN receives the RANAP message Forward SRNS Context, the old SGSN shall send a Forward Access Context Notification message to the new SGSN. The new SGSN shall forward the message to the target RNC using the corresponding RANAP message.

When the old SGSN receives a BSSGP message PS handover Required and the acknowledged peer-to-peer LLC operation is used for the Bearer Context or when "delivery order" is set in the Bearer Context QoS profile, the old SGSN shall send a Forward Access Context Notification message with the PDU Number IE to the new SGSN. The new SGSN shall forward the message to the target RNC/ target BSS using the corresponding RANAP message only for PS handover to Iu mode.

When the old SGSN receives a BSSGP message PS handover Required from source BSS/RNC for PS handover to A/Gb mode, the value part of RAB Context IE shall be empty according to its defined minimum length.

Table 7.3.10-1 specifics the presence requirements and conditions of the IEs in the message.

Information	Ρ	Condition / Comment	IE Type	Ins.
elements				
RAB Contexts	С	This IE shall be included for S16 only. Several IEs with this	RAB Context	0
		type and instance values shall be included as necessary to		
		represent a list of Bearers.		
		For each RAB context in the received RANAP message,		
		the old SGSN shall include this IE in the message.		
Source RNC PDCP	С	If available, the old SGSN shall include an Source RNC	Source RNC	0
context Info		PDCP context info in the message.	PDCP context	
			Info	
PDU Numbers	С	This IE only applies to S16. The old SGSN shall include	PDU Numbers	0
		this IE in the message if the acknowledged peer-to-peer		
		LLC operation is used for the Bearer Context or when		
		"delivery order" is set in the Bearer Context QoS profile in		
		A/Gb mode to Iu/A/Gb mode PS handover.		
E-UTRAN	С	This IE shall be included over S10 to contain the eNodeB	F-Container	0
Transparent		Status Transfer Transparent Container IE specified in S1-		
Container		AP.		
Private Extension	0		Private Extension	VS

Table 7.3.10-1: Information Elements in a Forward Access Context Notification

#### 7.3.11 Forward Access Context Acknowledge

A Forward Access Context Acknowledge message shall be sent to the old MME/SGSN as a response to Forward Access Context Notification.

Possible Cause values are:

- "Request Accepted".
- "Mandatory IE incorrect".
- "Conditional IE missing".
- "Invalid message format".

Table 7.3.11-1 specifics the presence requirements and conditions of the IEs in the message.

Table 7.3.11-1: Information Elements in a Forward Access Context Acknowledge

Information elements	Ρ	Condition / Comment	ІЕ Туре	Ins.
Cause	Μ		Cause	0
Private Extension	0		Private Extension	VS

#### 7.3.12 Detach Notification

A Detach Notification message shall be sent from an MME to the associated SGSN, or from an SGSN to the associated MME as a part of Detach procedure if the ISR is activated between the MME and SGSN for the UE.

Possible Cause values are:

- "Local Detach".
- "Complete Detach".

A Detach Notification message shall also be sent from an SGSN to the associated MME as a part of Detach procedure if the ISR is activated between the MME and SGSN for the UE.

Possible Cause values are:

- "IMSI Detach only".

"Local Detach" indicates that this detach is local to the MME/SGSN and so the associated SGSN/MME registration where the ISR is activated shall not be detached. The MME/SGSN that receives this message including this Cause value of "Local Detach" only deactivates the ISR. This Cause value shall be included in the procedures:

- MME/SGSN-initiated Detach Procedure in case of implicit detach.

"Complete Detach" indicates both the MME registration and the SGSN registration that the ISR is activated for, shall be detached. This "Complete Detach" Cause value shall be included in the procedures:

- UE-initiated Detach Procedure.
- MME/SGSN-initiated Detach Procedure in case of explicit detach.

For the purpose of SGs handling, the SGSN shall include Detach Type in the Detach Notification message for "Complete Detach" when the UE is combined IMSI/EPS attached and the ISR is activated.

Possible Detach Type values are:

- "PS Detach".
- "Combined PS/CS Detach".

"PS Detach" indicates that the MME shall perform explicit IMSI detach from EPS service as specified in section 5.4, 3GPP TS 29.118 [22]. "Combined PS/CS detach" indicates that the MME shall perform explicit IMSI detach from non-EPS service as specified in section 5.5, 3GPP TS 29.118 [22].

"IMSI Detach only" indicates that combined IMSI/EPS attached UE initiates IMSI only GPRS detach from non-GPRS service as specified in section 4.7.4.1, 3GPP TS 24.008 [5], and both the SGSN/MME registration shall be remained. The MME shall perform explicit IMSI detach from non-EPS service for the SGs handling purpose, which is specified in section 5.5, 3GPP TS 29.118 [22]. This "IMSI Detach only" Cause value shall be included in the procedures:

- UE-initiated Detach Procedure for GERAN/UTRAN for "IMSI Detach only".

Table 7.3.12-1 specifics the presence of the IEs in the message.

Information elements	Ρ	Condition / Comment	ІЕ Туре	Ins.
Cause	Μ		Cause	0
Detach Type		This IE shall be included by SGSN when the Cause indicates "Complete Detach" for the combined IMSI/EPS attached UE.	Detach Type	0
Private Extension	0		Private Extension	VS

#### 7.3.13 Detach Acknowledge

A Detach Acknowledge message shall be sent as a response to a Detach Notification message during Detach procedure.

Possible Cause values are:

- "Request accepted".
- "System failure".
- "Mandatory IE incorrect".
- "Mandatory IE missing".
- "Invalid Message format"

Table 7.3.13-1 specifics the presence of the IEs in the message.

Table 7.3.13-1: Information Elements in a Detach Acknowledge

Information elements	Ρ	Condition / Comment	ІЕ Туре	Ins.
Cause	Μ		Cause	0
Recovery	0		Recovery	0
Private Extension	0		Private Extension	VS

### 7.3.14 Change Notification Request

3GPP TS 23.401 [3] and 3GPP TS 23.060 [4] specify that if PGW has requested ECGI/TAI/CGI/SAI/RAI Change Reporting and if MME/S4-SGSN supports the feature, then MME/S4-SGSN shall send the Change Notification Request message on the S11/S4 interface to the SGW. If SGW supports the feature, the SGW forwards the message on the GTP based S5/S8 interface to the PGW as part of location dependent charging related procedures.

The TEID value used in this message shall be zero.

Information elements	Ρ	Condition / Comment	ІЕ Туре	Ins.
IMSI	С	The MME/SGSN shall include IMSI in the message except for the case: - If the UE is emergency attached and the UE is UICCless.	IMSI	0
		<ul> <li>The IMSI shall be included in the message but not used as an identifier</li> <li>if UE is emergency attached but IMSI is not authenticated.</li> </ul>		
		If the SGW receives this IE, it shall forward it to the PGW on S5/S8.		
ME Identity (MEI)	С	The MME/SGSN shall include the ME Identity (MEI) IE: - If the UE is emergency attached and the UE is UICCless	MEI	0
		<ul> <li>If the UE is emergency attached and the IMSI is not authenticated</li> </ul>		
		If the SGW receives this IE, it shall forward it to the PGW on S5/S8.		
Indication Flags	СО	<ul> <li>This IE shall be included if any one of the applicable flags is set to 1.</li> <li>Applicable flags are: <ul> <li>Unauthenticated IMSI: This flag shall be set to 1 if the IMSI present in the message is not authenticated and is for an emergency attached UE.</li> </ul> </li> </ul>	Indication	0
RAT Type	М		RAT Type	0
User Location Information (ULI)	C CO	The SGSN shall include the User Location Information IE if the MS is located in a RAT Type of GERAN, UTRAN or GAN and shall include the CGI, SAI and/or RAI. The MME shall include the User Location Information IE if the UE is located in a RAT Type of E-UTRAN and shall include the ECGI and/or TAI.	ULÍ	0
	СО	If the SGW receives this IE it shall forward it to the PGW, if it supports this feature.		
User CSG Information (UCI)	СО	The SGSN/MME shall include the User CSG Information IE if the MS is located in the CSG cell or the hybrid cell and the P-GW decides to receive the CSG Information. If the SGW receives this IE it shall forward it to the PGW, if it supports this feature.	UCI	0
PGW S5/S8 GTP-C IP Address	C CO	This IE shall be sent on S4. This IE shall be sent on S11.	IP Address	0
LBI		This IE, identifying the PDN connection, shall be sent by the MME/SGSN on S11/S4. If the SGW receives this IE, it shall forward it to the PGW on S5/S8.	EBI	0
Private Extension	0	Vendor or operator specific information	Private Extension	VS

Table 7.3.14-1: Information Element in Change Notification

#### 7.3.15 Change Notification Response

The Change Notification Response message may be sent on the S11/S4 interface by the SGW to the MME/SGSN and is sent on the S5/S8 interface by the PGW to the SGW as part of location dependent charging related procedures to acknowledge the receipt of a Change Notification Request.

If SGW does not support the feature (see subclause 7.3.14 "Change Notification Request"), SGW may silently discard Change Notification Request message from MME/SGSN. If the MME/ SGSN does not receive Change Notification Response, the MME/SGSN may either send Change Notification Request to the same SGW next time UE location changes, or not (marking SGW as not supporting the feature).

100

The Cause value indicates whether or not the Change Notification Request was received correctly. Possible Cause values are:

- "Request accepted".
- "Request accepted partially".
- "Request rejected".
- "Invalid message format".
- "IMSI not known".
- "Mandatory IE incorrect".
- "Mandatory IE missing".
- "Conditional IE missing".
- "System failure".

The TEID value used in this message shall be zero.

If the IMSI is unknown for the receiving GTP-C entity, then the message shall be silently discarded and no further processing of the IEs shall continue.

If the MME/SGSN receives Change Notification Response containing a Cause value of "IMSI not known" and CS bit set to 1, this indicates that the associated PDN connection does not exist within the PGW. The Change Reporting mechanism shall be stopped in the receiving SGSN/MME for all Bearers of the associated PDN connection. The SGSN/MME shall then initiate PDN disconnection for all of these PDN Connection .

If the PDN Connection associated of the Change Notification Request message received by the SGW does not exist within the SGW, the SGW shall return Change Notification Response with the CS bit set to 0 to the MME/SGSN. The Change Reporting mechanism shall be stopped in the receiving SGSN/MME for all Bearers of the associated PDN connection, and the MME/SGSN shall then locally delete the PDN connection and release all associated resources.

If the location Change Reporting mechanism is to be stopped or modified for this subscriber in the SGSN/MME, then the PGW shall include the Change Reporting Action IE in the message and shall set the value of the Action field appropriately.

Information elements	Р	Condition / Comment	ІЕ Туре	Ins.
IMSI	С	The IMSI shall be included in the message if it is received in the Change Notification Request message.	IMSI	0
ME Identity (MEI)	С	The ME Identity (MEI) shall be included in the message if it is received in the Change Notification Request message.	MEI	0
Cause	Μ		Cause	0
Change Reporting Action	С	This IE shall be included with the appropriate Action field If the location Change Reporting mechanism is to be started or stopped for this subscriber in the SGSN/MME.	Change Reporting Action	0
CSG Information Reporting Action	CO	This IE shall be included with the appropriate Action field if the location CSG Info reporting mechanism is to be started or stopped for this subscriber in the SGSN/MME.	CSG Information Reporting Action	0
Private Extension	0		Private Extension	VS

Table 7.3.15-1: Information Element in Change Notification Response

#### 7.3.16 Relocation Cancel Request

A Relocation Cancel Request message shall be sent from the source MME/SGSN to the target MME/SGSN on S3/S10/S16 interface as part of the Inter RAT handover Cancel procedure/S1 Based handover Cancel procedure and on the S16 interface as part of the SRNS Relocation Cancel Procedure.Table 7.3.16-1 specifics the presence of the IEs in the message.

Information elements	Р	Condition / Comment	ІЕ Туре	Ins.
IMSI	С	The IMSI shall be included in the message except for the case: - If the UE is emergency attached and the UE is UICCless.	IMSI	0
		The IMSI shall be included in the message but not used as an identifier - if UE is emergency attached but IMSI is not authenticated.		
ME Identity (MEI)	С	<ul> <li>The MME/SGSN shall include the ME Identity (MEI) IE:</li> <li>If the UE is emergency attached and the UE is UICCless</li> <li>If the UE is emergency attached and the IMSI is not authenticated</li> </ul>	MEI	0
Indication Flags	СО	This IE shall be included if any one of the applicable flags is set to 1. Applicable flags are: - Unauthenticated IMSI: This flag shall be set to 1 if the IMSI present in the message is not authenticated and is for an emergency attached UE.	Indication	0
RANAP Cause	С	This IE shall be present in the case of SRNS relocation cancel procedure. It shall contain the cause value received from the source RNC in the Relocation Cancel message received over the lu interface.	F-Cause	0
Private Extension	0		Private Extension	VS

Table 7.3.16-1: Information Elements in Relocation Cancel Request

### 7.3.17 Relocation Cancel Response

A Relocation Cancel Response message shall be sent as a response to a previous Relocation Cancel Request message during the Inter RAT handover Cancel procedure/S1 Based handover Cancel procedure/SRNS Relocation Cancel Procedure.

Possible Cause values are:

- "Request Accepted".
- "IMSI not known".
- "System failure".
- "Mandatory IE incorrect".
- "Mandatory IE missing".
- "Conditional IE missing".
- "Invalid message format".

Table 7.3.17-1 specifics the presence of the IEs in the message.

Table 7.3.17-1: Information Elements in Relocation Canc	el Response
---------------------------------------------------------	-------------

Information elements	Ρ	Condition / Comment	ІЕ Туре	Ins.
Cause	Μ		Cause	0
Private Extension	0		Private Extension	VS

# 7.3.18 Configuration Transfer Tunnel

A Configuration Transfer Tunnel message shall be used to tunnel eNodeB Configuration Transfer messages from a source MME to a target MME over the S10 interface. The purpose of the eNodeB Direct Configuration Transfer is to transfer information from an eNodeB to another eNodeB in unacknowledged mode (see 3GPP TS 36.413 [10]).

Table 7.3.18-1 specifies the presence requirements and conditions of the IEs in the message.

Table 7.3.18-1: Information Elements in a Configuration Transfer Tunnel Message

Information elements	Ρ	Condition / Comment	ІЕ Туре	Ins.
E-UTRAN Transparent Container	М	This IE shall contain the SON transfer IE.	F-Container	0
Target eNodeB ID	М	This IE shall contain the ID of the target eNodeB	Target Identification	0

### 7.3.19 RAN Information Relay

The RAN Information Relay message shall be sent on S3 interface between SGSN and MME to transfer the RAN information received by an SGSN from BSS or RNS (or GERAN Iu mode) or by an MME from eNodeB. The procedures are specified in 3GPP TS 23.401 [3].

This message shall also be sent on S16 interface to transfer the RAN information between GERAN or GERAN Iu mode or UTRAN.

For handling of protocol errors the RAN Information Relay message is treated as a Response message.

Table 7.3.19-1 specifies the presence requirements and conditions of the IEs in the message.

Information elements	Ρ	Condition / Comment	ІЕ Туре	Ins.
BSS Container	М	All information elements from the RIM messages, starting from and including the BSSGP "PDU type", shall be contained within the BSS Container and forwarded to the destination MME/SGSN in the RAN Information Relay message.	F-Container	0
RIM Routing Address	С	<ul> <li>This IE shall be included if the RIM Routing Address information is included in the message sent from the source RAN node.</li> <li>This IE identifies the destination RAN node where the RAN Information needs to be relayed to. It contains: <ul> <li>the destination RNC Identity when the target is GERAN Iu mode or UTRAN; or</li> <li>the destination Cell Identity when the target is GERAN; or</li> <li>the Target eNodeB ID when the target is E-UTRAN.</li> </ul> </li> </ul>	Target Identification	0
Private Extension	0	None	Private Extension	VS

# 7.4 CS Fallback and SRVCC related messages

### 7.4.1 Suspend Notification

The Suspend Notification message shall be sent on the S11 interface by the MME to the SGW and on the S5/S8 interface by the SGW to the PGW as part of the 1xRTT CS fallback procedures in 3GPP TS 23.272 [21].

The Suspend Notification message shall be sent on the S3 interface by the SGSN to the MME, on the S11 interface by the MME to the SGW, and on the S5/S8 interface by the SGW to the PGW as part of the SRVCC procedures in 3GPP TS 23.216 [43] or the CS fallback from E-UTRAN access to UTRAN/GERAN CS domain access related procedures in 3GPP TS 23.272 [21].

The Suspend Notification message shall be sent on the S16 interface as per the inter-SGSN suspend procedures in 3GPP TS 23.060 [35].

The Suspend Notification message shall be sent on the S16, the S4 and the S5/S8 interfaces as part of the SRVCC from UTRAN (HSPA) to GERAN without DTM support procedure in 3GPP TS 23.216 [43].

The Suspend Notification message shall be sent on the S4 and the S5/S8 interfaces as part of the CS fallback from E-UTRAN to GERAN CS domain related procedures in 3GPP TS 23.272 [21].

After receiving a Suspend Notification message, the SGW/PGW marks all the non-GBR bearers as suspended status. The PGW should discard packets it receives for the suspended UE.

Table 7.4.1-1 specifies the presence requirements and conditions of the IEs in the message.

Information elements	Р	Condition / Comment	IE Type	Ins.	
IMSI	С	This IE shall be included only on the S11 interface.	IMSI	0	
Routeing Area	С	This IE shall be included only on the S3 interface.	ULI for RAI	0	
Identity(RAI)		See NOTE 1.			
	CO	This IE shall be included on the S16 interface.			
Linked Bearer Identity	CO	This IE shall be included on the S11/S4 interface to	EBI	0	
(LBI)		indicate the default bearer associated with the PDN			
		connection.			
Packet TMSI(P-TMSI)	С	This IE shall be included only on the S3 interface.	P-TMSI	0	
		See NOTE 1.			
	CO	This IE shall be included on the S16 interface.			
Private Extension	0		Private Extension	VS	
NOTE 1: The MME c	an n	ot suspend the bearers after receving the Suspend Notificati	ion message from th	ne	
SGSN, the	GUT	I can not be derived from the P-TMSI and RAI pair as the P-	TMSI Signature is r	not	
	included in the message. The MME shall still reply the Suspend Acknowledge to the SGSN. Suspend				
	procedure on MME, SGW and PGW are triggered by the S1 UE Context Release message sent from				
the eNodeB to the MME. Refer to section 6.3 and section 7.4 in 3GPP TS 23.272 [21] for detail.					

Table 7.4.1-1: Information Element in Suspend Notification

# 7.4.2 Suspend Acknowledge

The Suspend Acknowledge message shall be sent on the S11 interface by the SGW to the MME and on the S5/S8 interface by the PGW to the SGW as part of the 1xRTT CS fallback procedures in 3GPP TS 23.272 [21].

The Suspend Acknowledge message shall be sent on the S3 interface by the MME to the SGSN, on the S11 interface by the SGW to the MME and on the S5/S8 interface by the PGW to SGW as part of the SRVCC procedures in 3GPP TS 23.216 [43] or the CS fallback from E-UTRAN access to UTRAN/GERAN CS domain access related procedures in 3GPP TS 23.272 [21].

The Suspend Acknowledge message shall be sent on the S16 interface as per the inter-SGSN suspend procedures in 3GPP TS 23.060 [35].

The Suspend Acknowledge message shall be sent on the S16, the S4 and the S5/S8 interfaces as part of the SRVCC from UTRAN (HSPA) to GERAN without DTM support procedure in 3GPP TS 23.216 [43].

104

The Suspend Acknowledge message shall be sent on the S4 and the S5/S8 interfaces as part of the CS fallback from E-UTRAN to GERAN CS domain related procedures in 3GPP TS 23.272 [21].

Possible Cause values are:

- "Request Accepted".
- "Mandatory IE incorrect".
- "Mandatory IE missing".
- "Optional IE incorrect".
- "Invalid message format".
- "Conditional IE missing".

For backward compatibility, if the IMSI IE is missing in the Suspend Notification message that is received on the S11 interface, the cause value "Mandatory IE missing" shall be used.

Table 7.4.2-1 specifies the presence requirements and conditions of the IEs in the message.

#### Table 7.4.2-1: Information Element in Suspend Acknowledge

Information elements	Ρ	Condition / Comment	ІЕ Туре	Ins.
Cause	Μ		Cause	0
Private Extension	0		Private Extension	VS

#### 7.4.3 Resume Notification

The Resume Notification message should be sent on the S11 interface by the MME to the SGW and forwarded on the S5/S8 interface by the SGW to the PGW as part of the resume procedure returning back to E-UTRAN in the case of CS fallback or SRVCC.

The Resume Notification message should also be sent on the S4 interface by the SGSN to the SGW and forwarded on the S5/S8 interface by the SGW to the PGW as part of the resume procedure returning from SRVCC to HSPA if there is no Modify Bearer Request message sent to the SGW and PGW as specified in 3GPP TS 23.216 [43].

The SGW may also send a Resume Notification message to the PGW on the S5/S8 interface upon receipt from the MME/S4-SGSN of a (non-empty) Modify Bearer Request used as an implicit resume of the suspended bearers in the SGW and in the PGW (see 3GPP TS 23.216 [43] sections 6.2.2.1 and 6.3.2.1, 3GPP TS 23.272 [21] sections 6.3, 6.5 and 7.4) if the conditions of presence of the IEs in the Modify Bearer Request specified in table 7.2.7-1 do not require any IE to be sent over S5/S8 to the PGW.

NOTE: This is an alternative to sending over S5/S8 a Modify Bearer Request used as an implicit resume with zero IE(s), see subclause 7.2.7.

After receiving a Resume Notification message or a Modify Bearer Request used as an implicit resume of the suspended bearers, the SGW/PGW clears suspended status for all the non-GBR bearers. The PGW shall forward packets it receives for the UE.

Table 7.4.3-1 specifies the presence requirements and conditions of the IEs in the message.

Information elements	Ρ	Condition / Comment	IE Туре	Ins.
IMSI	Μ		IMSI	0
Linked Bearer Identity (LBI)		This IE shall be included on the S11/S4 interface to indicate the default bearer associated with the PDN connection.	EBI	0
Private Extension	0		Private Extension	VS

Table 7.4.3-1: Information Element in Resume Notification

# 7.4.4 Resume Acknowledge

The Resume Acknowledge message should be sent on the S11 interface by the SGW to the MME and on the S5/S8 by the PGW to the SGW as part of the resume procedure returning back to E-UTRAN in the case of CS fallback or SRVCC.

The Resume Acknowledge message should also be sent on the S4 interface by the SGW to the SGSN and on the S5/S8 interface by the PGW to the SGW as part of the resume procedure returning from SRVCC to HSPA if there is no Modify Bearer Request message sent to the SGW and PGW as specified in 3GPP TS 23.216 [43].

The PGW shall also send a Resume Acknowledge message to the SGW on the S5/S8 interface as a response to a Resume Notification message sent by the SGW upon receipt from the MME/S4-SGSN of a (non-empty) Modify Bearer Request used as an implicit resume of the suspended bearers in the SGW and in the PGW (see 3GPP TS 23.216 [43] sections 6.2.2.1 and 6.3.2.1, 3GPP TS 23.272 [21] sections 6.3, 6.5 and 7.4) if the conditions of presence of the IEs in the Modify Bearer Request specified in table 7.2.7-1 do not require any IE to be sent to the PGW.

Possible Cause values are:

- "Request Accepted".
- "Mandatory IE incorrect".
- "Mandatory IE missing".
- "Optional IE incorrect".
- "Invalid message format".

Table 7.4.4-1 specifies the presence requirements and conditions of the IEs in the message.

Information elements	Ρ	Condition / Comment	ІЕ Туре	Ins.
Cause	Μ		Cause	0
Private Extension	0		Private Extension	VS

# 7.4.5 CS Paging Indication

The CS Paging Indication shall be sent on the S3 interface by the MME to the associated SGSN when ISR is activated as part of mobile terminated CS services. The MME gets the related information from SGsAP-PAGING-REQUEST message as specified in 3GPP TS29.118 [21]. Table 7.4.5-1 specifies the presence requirements and the conditions of the IEs in the message.

Information elements	Р	Condition / Comment	ІЕ Туре	Ins.
IMSI	Μ		IMSI	0
VLR Name	Μ		FQDN	0
TMSI	0		TMSI	0
Location area identifier	0		ULI	0
Global CN-Id	0		Global CN-Id	0
Channel needed	0		Channel needed	0
eMLPP Priority	0		eMLPP Priority	0
Service Indicator		This IE shall be sent if the service type for the paging is available.	Service Indicator	0
Private Extension	0		Private Extension	VS

#### 7.4.6 Alert MME Notification

An Alert MME Notification message shall be sent on the S3 interface by the MME to the associated SGSN as part of an SGs Non-EPS alert procedure (see 3GPP TS 29.118 [22]) when ISR is activated, except under the conditions specified in 3GPP TS 23.272 [21], to request to receive a notification when any activity from the UE is detected.

Table 7.4.6-1 specifies the presence requirements and the conditions of the IEs in the message.

#### Table 7.4.6-1: Information Element in Alert MME Notification

Information elements	Ρ	Condition / Comment	ІЕ Туре	Ins.
Private Extension	0		Private Extension	VS

#### 7.4.7 Alert MME Acknowledge

An Alert MME Acknowledge message shall be sent as a response to an Alert MME Notification message.

Possible Cause values are:

- "Request accepted";
- "Invalid Message format".
- NOTE: An SGSN implemented according to an earlier version of the specification will silently discard the Alert MME Notification message. An MME which does not receive an Alert MME Acknowledge message may not send further Alert MME Notification message to this SGSN.

Table 7.4.7-1 specifies the presence requirements and the conditions of the IEs in the message.

#### Table 7.4.7-1: Information Elements in Alert MME Acknowledge

Information elements	Р	Condition / Comment	ІЕ Туре	Ins.
Cause	Μ		Cause	0
Private Extension	0		Private Extension	VS

#### 7.4.8 UE Activity Notification

A UE Activity Notification message shall be sent on the S3 interface by the SGSN to the associated MME as part of an SGs Non-EPS alert procedure (see 3GPP TS 29.118 [22]) when ISR is activated, except under the conditions specified in 3GPP TS 23.272 [21], to indicate that activity from a UE has been detected. Table 7.4.8-1 specifies the presence requirements and the conditions of the IEs in the message.

#### Table 7.4.8-1: Information Element in UE Activity Notification

Information elements	Ρ	Condition / Comment	ІЕ Туре	Ins.
Private Extension	0		Private Extension	VS

#### 7.4.9 UE Activity Acknowledge

A UE Activity Acknowledge message shall be sent as a response to a UE Activity Notification message.

Possible Cause values are:

- "Request accepted";
- "Invalid Message format".

107

Table 7.4.9-1 specifics the presence requirements and the conditions of the IEs in the message.

Information elements	Ρ	Condition / Comment	ІЕ Туре	Ins.
Cause	Μ		Cause	0
Private Extension	0		Private Extension	VS

 Table 7.4.z-1: Information Elements in UE Activity Acknowledge

# 7.5 Non-3GPP access related messages

#### 7.5.1 Create Forwarding Tunnel Request

A Create Forwarding Tunnel Request message shall be sent by a MME to a Serving GW as a part of the MME configures resources for indirect data forwarding during active handover procedure from E-UTRAN to CDMA 2000 HRPD access.

Table 7.5.1-1 specifies the presence requirements and the conditions of the IEs in the message.

Information elements	Ρ	Condition / Comment	ІЕ Туре	Ins.
S103 PDN Data Forwarding Info	M	The MME shall include the forwarding Infomation for all PDN connections of the UE requesting data forwarding towards the HSGW in the message as S103 PDN Data Forwarding Info information elements. For each of those PDN Connections, an IE with the same type and instance value shall be included. The Serving GW shall forward downlink data to the HSGW via the GRE tunnel identified by the HSGW Address and HSGW GRE Key included in this information element when it receives downlink data forwarded from the eNodeB belonging to the corresponding EPS bearers of the PDN connection.	S103PDF	0
Private Extension	0		Private Extension	VS

Table 7.5.1-1: Information Elements in a Create Forwarding Tunnel Request

### 7.5.2 Create Forwarding Tunnel Response

A Create Forwarding Tunnel Response message shall be sent by a Serving GW to a MME as a response to a Create Forwarding Tunnel Request message.

Table 7.5.2-1 specifies the presence requirements and the conditions of the IEs in the message.

The Cause value indicates if Data Forwarding Resources has been created in the Serving GW or not. Data Forwarding Resources have not been created in the Serving GW if the Cause differs from "Request accepted". Possible Cause values are:

- "Request Accepted".
- "No resources available".
- "System failure".
- "Mandatory IE incorrect".
- "Mandatory IE missing".
- "Invalid message format".

Only the Cause IE shall be included in the response if the Cause IE contains another value than "Request accepted".

Information	Ρ	Condition / Comment	ІЕ Туре	Ins.
elements				
Cause	Μ		Cause	0
S1-U Data Forwarding Info	C	S1-U Data Forwarding Info shall be included in the message if the Cause contains the value "Request accepted". For each EPS bearer requesting data forwarding which is included in the S103 PDN Data Forwarding Info fields of corresponding Create Forwarding Tunnel Request message, the Serving GW shall assign a Serving GW S1-U Address and Serving GW S1-U TEID pair and included it in the response message as S1-U Data Forwarding Info information element. For each of those EPS bearers, an IE with the same type and instance value shall be included. The eNodeB shall forward downlink data of the EPS bearer to the Serving GW via the GTP-U tunnel identified by the Serving GW S1-U Address and Serving GW S1-U TEID.		0
Private Extension	0		Private Extension	VS

 Table 7.5.2-1: Information Elements in a Create Forwarding Tunnel Response

# 7.6 Reliable Delivery of Signalling Messages

Retransmission requirements in the current subclause do not apply to the Initial messages that do not have Triggered messages.

Reliable delivery in GTPv2 messages is accomplished by retransmission of these messages. A message shall be retransmitted if and only if a reply is expected for that message and the reply has not yet been received. There may be limits placed on the total number of retransmissions to avoid network overload.

Initial messages and their Triggered messages, as well as Triggered messages and their Triggered Reply messages are matched based on the Sequence Number and the IP address and port rules in subclause 4.2 "Protocol stack". Therefore, an Initial message and its Triggered message, as well as a Triggered message and its Triggered Reply message shall have the same sequence Number. A retransmitted GTPv2 message (an Initial or a Triggered) has the exact same GTPv2 message content, including the GTP header, UDP ports, source and destination IP addresses as the originally transmitted GTPv2 message.

For each triplet of local IP address, local UDP port and remote peer's IP address a GTP entity maintains a sending queue with signalling messages to be sent to that peer. The message at the front of the queue shall be sent with a Sequence Number, and if the message has an expected reply, it shall be held in a list until a reply is received or until the GTP entity has ceased retransmission of that message. The Sequence Number shall be unique for each outstanding Initial message sourced from the same IP/UDP endpoint. A node running GTP may have several outstanding messages waiting for replies. Not counting retransmissions, a single GTP message with an expected reply shall be answered with a single GTP reply, regardless whether it is per UE, per APN, or per bearer

A piggybacked initial message (such as a Create Bearer Request message or Modify Bearer Request message) shall contain a Sequence Number that is assigned by sending GTP entity and the message shall be held in a list until a response is received. The response message to a piggybacked initial message may arrive without piggybacking (e.g., Create Bearer Response at PGW).

The Sequence Number in the GTP header of the triggered response message shall be copied from the respective request message.

If a request message (e.g., Create Session Request) triggers piggybacking (i.e., Create Bearer Request piggybacked on Create Session Response), re-transmission of the request message shall also trigger piggybacking. A Sequence Number used for a Command message and its Triggered messages, as well as respective Triggered Reply message shall be the same as in the Command message and shall have the most significant bit set to 1. This setting of the most significant bit of the Sequence Number is done to avoid potential clashes between the Sequence Number selected for a Command message, and the Sequence Number selected by a GTPv2 peer for a Request message, which was not triggered by a Command message.

A Sequence Number used for a Request message, which was not triggered by a Command message shall have the most significant bit set to 0.

A timer, denoted T3-RESPONSE, shall be started when a signalling message (for which a reply is expected) is sent. A signalling message or the triggered message has probably been lost if a reply has not been received before the T3-RESPONSE timer expires.

Once the T3-RESPONSE timer expires, the message corresponding to the T3-RESPONSE timer is then retransmitted if the total number of retry attempts is less than N3-REQUESTS times. The expiry of the timer for piggybacked request messages shall result in re-transmission of the original IP/UDP packet containing both the triggered response message and the piggybacked initial message. T3-RESPONSE timer and N3-REQUESTS counter setting is implementation dependent. That is, the timers and counters may be configurable per procedure. Multileg communications (e.g. Create Session Requests and Responses) however require longer timer values and possibly a higher number of retransmission attempts compared to single leg communication.

All received GTPv2 messages with an expected reply shall be replied to and all reply messages associated with a certain message shall always include the same information. Duplicated reply messages shall be discarded by the receiver unless the reply needs a reply. A received reply message without a matching outstanding message that is waiting for a reply should be discarded.

If a GTPv2 node is not successful with the transfer of a non-Echo signalling message, e.g. a Create Bearer Request message, it shall inform the upper layer of the unsuccessful transfer so that the controlling upper entity may take the necessary measures.

# 7.7 Error Handling

## 7.7.0 Handling Piggybacked Messages

For piggybacked initial messages, the following general rule shall apply: the triggered response message carrying the piggybacked message shall be processed first, according to the following sections. Subsequently, the piggybacked initial message shall be processed independently. If the processing of dedicated bearer activation message results in an error, this shall not affect the default bearer establishment. If the default bearer establishment fails, the dedicated bearer activation related message shall be discarded.

## 7.7.1 Protocol Errors

A protocol error is defined as a message or an Information Element received from a peer entity with unknown type, or if it is unexpected, or if it has an erroneous content.

The term silently discarded is used in the following subclauses to mean that the receiving GTP entity's implementation shall discard such a message without further processing, or that the receiving GTP entity discards such an IE and continues processing the message. The conditions for the receiving GTP entity to silently discard an IE are specified in the subsequent subclauses.

The handling of unknown, unexpected or erroneous GTP messages and IEs shall provide for the forward compatibility of GTP. Therefore, the sending GTP entity shall be able to safely include in a message a new conditional-optional or an optional IE. Such an IE may also have a new type value. Any legacy receiving GTP entity shall, however, silently discard such an IE and continue processing the message.

If a protocol error is detected by the receiving GTP entity, it should log the event including the erroneous message and may include the error in a statistical counter.

An information element with "Mandatory" in the "Presence requirement" column of a message definition shall always be present in that message.

An information element with "Conditional" in the "Presence requirement" column of a message definition shall be sent when the conditions detailed in the "Presence requirement" are met.

The Version Not Supported Indication message shall be considered as a Triggered message as specified in subclause 4.2.5 "Messages with GTPv2 defined replies: Classification of Initial and Triggered Messages".

The receiving GTP entity shall apply the error handling specified in the subsequent subclauses in decreasing priority.

If the received erroneous message is a reply to an outstanding GTP message, the GTP transaction layer shall stop retransmissions and notify the GTP application layer of the error even if the reply is silently discarded.

### 7.7.2 Different GTP Versions

If a GTP entity receives a message of an unsupported GTP version, it shall return a Version Not Supported Indication message and discard the received message.

## 7.7.3 GTP Message of Invalid Length

If a GTP entity receives a message, which is too short to contain the respective GTPv2 header, the GTP-PDU shall be silently discarded.

Apart from a piggybacked GTP message, if a GTP entity receives a Request message within an IP/UDP packet of a length that is inconsistent with the value specified in the Length field of the GTP header, then the receiving GTP entity should log the error and shall send the Response message with Cause IE value set to "Invalid Length".

Apart from a piggybacked GTP message, if a GTP entity receives a Response message within an IP/UDP packet of a length that is inconsistent with the value specified in the Length field of the GTP header, then the receiving GTP entity should log the error and shall silently discard the message.

If a GTP entity receives two GTP messages (triggered response message and a piggybacked initial message) within an IP/UDP packet of a length that is inconsistent with the total length of the two concatenated messages as indicated by Length fields of the GTP headers, then the receiving GTP entity should log the error and return an appropriate Response message with Cause IE value set to "Invalid overall length of the triggered response message and a piggybacked initial message". That is:

- for a Create Session Response message together with a piggybacked Create Bearer Request message, a Create Bearer Response message should be returned with the above Cause value.
- for a Create Bearer Response message together with a piggybacked Modify Bearer Request message, a Modify Bearer Response message should be returned with the above Cause value.

## 7.7.4 Unknown GTP Message

If a GTP entity receives a message with an unknown Message Type value, it shall silently discard the message.

## 7.7.5 Unexpected GTP Message

If a GTP entity receives an unexpected initial message (see subclause 4.2 "Protocol stack"), it shall be silently discard the message and shall log an error.

If a GTP entity receives an unexpected triggered message (see subclause 4.2 "Protocol stack"), it shall discard the message and may log an error.

## 7.7.6 Missing Information Elements

A GTP entity shall check if all mandatory IEs are present in the received Request message. If one or more mandatory information elements are missing, the GTP entity should log the error and shall send a Response message with Cause IE value set to "Mandatory IE missing" together with the type and instance of the missing mandatory IE.

If a GTP entity receives a Response message with Cause IE value set to "Mandatory IE missing", it shall notify its upper layer.

A GTP entity shall check if all mandatory IEs are present in the received Response message. If one or more mandatory information elements are missing, the GTP entity shall notify the upper layer and should log the error.

A GTP entity shall check if conditional information elements are present in the received message, if possible (i.e. if the receiving entity has sufficient information available to check if the respective conditions were met).

When possible, a GTP entity shall check if all conditional IEs are present in the received Request message. If one or more conditional information elements are missing, GTP entity should log the error and shall send a Response message with Cause IE value set to "Conditional IE missing" together with the type and instance of the missing conditional IE.

When possible, a GTP entity shall check if all conditional IEs are present in the received Response message. If one or more conditional information elements are missing, GTP entity shall notify the upper layer and should log the error.

If the Indication IE is applicable for the message as a conditional IE and if it is not present, the GTP entity shall not reject the message unless there are other reasons to reject the message.

If the Indication IE is applicable for the message as conditional IE and if it is present with the value of all the applicable flags set to "0", the GTP entity shall not reject the message unless there are other reasons to reject the message.

Absence of an optional information element shall not trigger any of the error handling processes.

## 7.7.7 Invalid Length Information Element

An information element has invalid length when the actual length of the IE is different from the value of the Length field in the IE header. Here, the actual length of the IE means the length of the content field of the received IE.

If a GTP message contains more than one information elements and one or more of them have invalid length, the receiving GTP entity can detect which of the IEs have invalid length only in the following cases:

- If the Length value in the IE header is greater than the overall length of the message;
- If the invalid length IE is the last one in the message.

If a receiving GTP entity detects information element with invalid length in a Request message, it shall send an appropriate error response with Cause IE value set to "Invalid length" together with the type and instance of the offending IE.

Other Length field handling cases are specified below:

- If the received value of the Length field and the actual length of the fixed length IE are consistent, but the length is greater than that expected by the fixed number of octets, then the extra octets shall be discarded.
- If the received value of the Length field and the actual length of the fixed length IE are consistent, but the length is less than that expected by the fixed number of octets, this shall be considered an error, IE shall be discarded and if the IE was received as a Mandatory IE or a verifiable Conditional IE in a Request message, an appropriate error response with Cause IE value set to "Invalid length" together with the type and instance of the offending IE shall be returned to the sender.
- If the received value of the Length field and the actual length of the extendable length IE are consistent, but the length is greater than that expected by the fixed number of octets preceding the extended field(s), then the extra unknown octets shall be discarded.
- If the received value of the Length field and the actual length of the extendable length IE are consistent, but the length is less than the number of fixed octets defined for that IE, preceding the extended field(s), this shall be considered an error, IE shall be discarded and if the IE was received as a Mandatory IE or a verifiable Conditional IE in a Request message, an appropriate error response with Cause IE value set to "Invalid length" together with the type and instance of the offending IE shall be returned to the sender. Please refer to Table 8.1-1 for determining the number of fixed octets of an IE.

#### 7.7.8 Semantically incorrect Information Element

The receiver of a GTP signalling message Request including a mandatory or a verifiable conditional information element with a semantically invalid Value shall discard the request, should log the error, and shall send a response with Cause set to "Mandatory IE incorrect" together with a type and instance of the offending IE.

The receiver of a GTP signalling message Response including a mandatory or a verifiable conditional information element with a semantically invalid Value shall notify the upper layer that a message with this sequence number has been received and should log the error.

If a GTP entity receives an information element with a value which is shown as reserved, it shall treat that information element as invalid and should log the error. If the invalid IE is received in a Request, and it is a mandatory IE or a verifiable conditional IE, the GTP entity shall send a response with Cause set to "Mandatory IE incorrect" together with a type and instance of the offending IE.

The principle is: the use of reserved values invokes error handling; the use of spare values can be silently discarded and so in the case of IEs with spare values used, processing shall be continued ignoring the spare values.

The receiver of a GTP signalling message including an optional information element with a Value that is not in the range defined for this information element value shall discard this IE, but shall treat the rest of the message as if this IE was absent and continue processing. The receiver shall not check the content of an information element field that is defined as 'spare''.

All semantically incorrect optional information elements in a GTP signalling message shall be treated as not present in the message.

#### 7.7.9 Unknown or unexpected Information Element

The receiver of a GTP message including an unexpected information element with known Type value, but with the instance value that is not defined for this message shall discard the IE and log an error. The receiver shall process the message.

An information element with a Type value which is defined in section 8.1 of the present specification but whose Instance Value is not expected in the received GTP signalling message according to the grammar defined in section 7 of the present specification shall be silently discarded (skipped) and the rest of the message processed as if this information element was not present.

NOTE: An Information Element in an encoded GTPv2 message or grouped IE is identified by the pair of IE Type and Instance value.

#### 7.7.10 Repeated Information Elements

An Information Element is repeated if there is more than one IE with the same IE Type and Instance in the scope of the GTP message (scope of the grouped IE). Such an IE is a member in a list.

If an information element is repeated in a GTP signalling message in which repetition of the information element is not specified, only the contents of the information element appearing first shall be handled and all subsequent repetitions of the information element shall be ignored. When repetition of information elements is specified, only the contents of specified repeated information elements shall be handled and all subsequent repetitions of the information element shall be ignored.

#### 7.7.11 TFT Error Handling

TFT related error handling for EUTRAN is specified in 3GPP TS 24.301 [23] and for UTRAN/GERAN in 3GPP TS 24.008 [5].

## 7.8 Path Failure

Restoration and Recovery procedures are specified generally in 3GPP TS 23.007 [17] and a path failure may initiate recovery procedures.

Path failure is detected only by using Echo Request / Response messages in the following way. A peer's IP address specific counter shall be reset each time an Echo Response message is received from that peer's IP address and incremented when the T3-RESPONSE timer expires for an Echo Request message sent to that peer's IP address. The path shall be considered to be down if the counter exceeds N3-REQUESTS. In this case, the GTP entity may notify the Operation and Maintenance network element. GTP shall also notify the upper layer of the path failure, so that PDN connections or PDP contexts associated with this peer's IP address may be deleted.

# 7.9 Restoration and Recovery

Restoration and Recovery procedures are specified in 3GPP TS 23.007 [17].

## 7.9.1 Delete PDN Connection Set Request

This message may be sent on S5, S8, or S11 interfaces as specified in 3GPP TS 23.007 [17].

#### Table 7.9.1-1: Information Elements in a Delete PDN Connection Set Request

Information elements	Ρ	Condition / Comment	ІЕ Туре	Ins.
MME-FQ-CSID		This IE shall be included when a MME reports a partial fault according to the requirements in 3GPP TS 23.007 [17]. More than one FQ-CSID may appear.	FQ-CSID	0
SGW-FQ-CSID		This IE shall be included when a SGW reports a partial fault according to the requirements in 3GPP TS 23.007 [17]. More than one FQ-CSID may appear.	FQ-CSID	1
PGW-FQ-CSID		Shall be included when a PGW reports a partial fault. More than one FQ-CSID may appear	FQ-CSID	2
Private Extension	0	None	Private Extension	VS

TEID of 0 shall be used for the Delete PDN Connection Set Request.

Only one type of FQ-CSID shall be included in each Delete PDN Connection Set Request, A mix of different types, such as SGW-FQ-CSID and PGW-FQ-CSID shall not be used. A combined node, such as a collocated PGW/SGW, shall send separate Delete PDN Connection Set Request for the PGW role and one for the SGW role if a partial fault impacts more than one role.

#### 7.9.2 Delete PDN Connection Set Response

This message is sent as a response to the Delete PDN Connection Set Request.

#### Table 7.9.2: Information Elements in a Delete PDN Connection Set Response

Information elements	Р	Condition / Comment	ІЕ Туре	Ins.
Cause	Μ		Cause	0
Private Extension	0	None	Private Extension	VS

TEID of 0 shall be used for the Delete PDN Connection Set Response.

The following Cause values are defined:

- "Request Accepted"
- "Request rejected"
- "System failure".
- "Mandatory IE incorrect".
- "Conditional IE missing".
- "Invalid message format".

"Request Accepted" indicates the receiving node was capable of storing a CSID value for each PDN connection for the type of node (MME,SGW or PGW) in the Delete PDN Connection Set Request and has marked, or will mark immediately, the PDN connections for deletion as per 3GPP TS 23.007 [17]. "Request Accepted" shall be returned even if there are no PDN connections that match.

"Request rejected" shall be used when the receiver of the Delete PDN Connection Set Request is not capable of storing at least one CSID value per PDN connection for the type of node (MME, SGW or PGW) received in the Delete PDN Connection Set Request.

The SGW shall respond to the Delete PDN Connection Set Request independently, i.e. without waiting for replies.

#### 7.9.3 Update PDN Connection Set Request

The SGW shall send this message to the PGW on S5/S8 according to the requirements in TS 23.007 [17].

#### Table 7.9.x-1: Information Elements in a Update PDN Connection Set Request

Information elements	Ρ	Condition / Comment	ІЕ Туре	Ins.
MME-FQ-CSID		This IE shall be included for MME relocation without SGW relocation per 3GPP TS 23.007 [17].	FQ-CSID	0
SGW-FQ-CSID	_	This IE shall be included for MME relocation without SGW relocation per 3GPP TS 23.007 [17].	FQ-CSID	1
Private Extension	0	None	Private Extension	VS

## 7.9.4 Update PDN Connection Set Response

This message is sent by the PGW to the SGW on S5/S8 in response to the Update PDN Connection Set Request message.

#### Table 7.9.y: Information Elements in a Update PDN Connection Set Response

Information elements	Ρ	Condition / Comment	ІЕ Туре	Ins.
Cause	Μ		Cause	0
PGW-FQ-CSID	-	This IE shall be included for MME relocation without SGW relocation per 3GPP TS 23.007 [17].	FQ-CSID	0
Private Extension	0	None	Private Extension	VS

The following Cause values are defined:

- "Request accepted"
- "Request rejected"
- "System failure".
- "Mandatory IE missing".
- "Invalid message format".

# 7.10 Fallback to GTPv1 mechanism

An EPC entity shall assume that each GTP processing node that it is about to communicate with is GTPv2 capable. Before the first GTP tunnel is setup for a given UE/node, the EPC node shall always send a version 2 (GTPv2) message to a peer node. As an exception, during an inter-SGSN handover, even if the target SGSN is GTPv2 capable, the source SGSN shall send a GTPv1 message "Forward Relocation Request" to the target SGSN if the PDP Context(s) for this UE were established to GGSN(s).

A GTPv2 entity shall fallback to GTPv1 only if either a "Version Not Supported" message in GTPv1 format as specified in 3GPP TS 29.060 [4] is received from the peer node (this indicates that the peer GTP entity does not support GTPv2), or if a GTPv2 message is received with Cause value "Fallback to GTPv1".

If a GTPv1 "Version Not Supported" message in received, a GTPv2 entity may fallback to GTPv1. 3GPP TS 23.401 [3] (see annex D) and 3GPP TS 23.060 [35] specify GTP version usage during the mobility between a UTRAN/GERAN and an E-UTRAN.

A GTPv2 entity may receive a GTPv2 message with a Cause value "Fallback to GTPv1" in the following cases:

- an S4 SGSN receives the Cause code "Fallback to GTPv1" in a GTPv2 Context Response message over S16 interface. When an UE has activated a PDP context via S4 SGSN to GGSN and inter-SGSN RAU is underway, the old S4 SGSN shall include the Cause value "Fallback to GTPv1" in a GTPv2 Context Response message over S16 interface. In this case, the new S4 SGSN shall abort the ongoing GTPv2 procedure and send a GTPv1 "SGSN Context Request" message to the old S4 SGSN. The fallback to GTPv1 is performed only for this UE in the current procedure.
- an MME receives the Cause code "Fallback to GTPv1" in a GTPv2 Context Response message over the S3 interface. When an UE has active PDP context(s) via an S4 SGSN and a TAU is underway, the old S4 SGSN may include the Cause value "Fallback to GTPv1" in a GTPv2 Context Response message over the S3 interface. In this case, the MME shall abort the ongoing GTPv2 procedure and should send a GTPv1 "SGSN Context Request" message to the old S4 SGSN. The fallback to GTPv1 is performed only for this UE.

Fallback to GTPv1 shall not occur on already established GTP tunnels without change of the peer nodes of the communication bearer.

If a GTPv2 entity does not support GTPv1 and receives a GTPv1 message, it shall silently discard the message.

## 7.11 Fallback to GTPv0

Fallback from GTPv2 to GTPv0 shall not be supported. Therefore, GTPv2 entity should not listen to the well-known GTPv0 port 3386. If GTPv2 entity listens to the GTPv0 port, the entity shall silently discard any received GTPv0 message.

## 7.12 Trace Management Messages

#### 7.12.1 Trace Session Activation

The Trace Session Activation message shall be sent on S11/S4 by the MME/SGSN to the SGW, and on S5/S8 by the SGW to the PGW when session trace is activated for a particular IMSI or IMEI for a UE that is attached and active or attached and idle.

Table 7.12.1-1 specifies the presence of the IEs in the message.

Information elements	Ρ	Condition / Comment	ІЕ Туре	Ins.
IMSI	С	The MME/SGSN shall include IMSI in the message except for the case: - If the UE is emergency attached and the UE is UICCless.	IMSI	0
		The IMSI shall be included in the message but not used as an identifier - if UE is emergency attached but IMSI is not authenticated.		
		If the SGW receives this IE, it shall forward it to the PGW on S5/S8.		
Trace Information	Μ		Trace Information	0
ME Identity (MEI)	С	<ul> <li>The MME/SGSN shall include the ME Identity (MEI) IE:</li> <li>If the UE is emergency attached and the UE is UICCless</li> <li>If the UE is emergency attached and the IMSI is not authenticated</li> </ul>	MEI	0
		In other cases, the MME shall include the ME Identity (MEI) IE, if available.		
		If the SGW receives this IE, it shall forward it to the PGW on S5/S8.		

Table 7.12.1-1: Information Elements in a Trace Session Activation

## 7.12.2 Trace Session Deactivation

The Trace Session Deactivation message shall be sent on S11/S4 by the MME/SGSN to the SGW, and on S5/S8 by the SGW to the PGW when session trace is deactivated for a particular IMSI or IMEI for a UE that is attached and active or attached and idle.

Table 7.12.2-1 specifies the presence of the IEs in the message.

#### Table 7.12.2-1: Information Elements in a Trace Session Deactivation

Information elements	Ρ	Condition / Comment	ІЕ Туре	Ins.
Trace Reference	Μ		Trace Reference	0

# 7.13 MBMS Messages

## 7.13.1 MBMS Session Start Request

The MBMS Session Start Request message shall be sent on the Sm/Sn interface by the MBMS GW to the MME/SGSN as specified in 3GPP TS 23.246 [37].

Table 7.13.1-1 specifies the presence of the IEs in the message.

Information	Ρ	Condition / Comment	ІЕ Туре	Ins.
elements				
Sender F-TEID for	Μ		F-TEID	0
Control Plane				
Temporary Mobile	Μ		TMGI	0
Group Identity (TMGI)				
MBMS Session	Μ		MBMS Session	0
Duration			Duration	
MBMS Service Area	Μ		MBMS Service	0
			Area	
MBMS Session	С	This IE shall be forwarded to MME/SGSN if it is provided	MBMS Session	0
Identifier		by the BM-SC.	Identifier	
MBMS Flow Identifier	С	This IE shall be forwarded to MME/SGSN if it is provided	MBMS Flow	0
		by the BM-SC.	Identifier	
QoS profile	Μ	See NOTE 1.	Bearer QoS	0
MBMS IP Multicast	Μ		MBMS IP	0
Distribution			Multicast	
			Distribution	
Recovery	С	This IE shall be included if contacting the peer for the first	Recovery	0
		time.		
MBMS Time to Data	СО	This IE shall be forwarded to MME/SGSN if it is received	MBMS Time to	0
Transfer		from the BM-SC.	Data Transfer	
Private Extension	0		Private Extension	VS
NOTE 1: The MME s	hall i	gnore the ARP in this IE as specified in Section 6.3.2 of 3GI	PP TS 23.246 [37].	The
uplink GBR	and	uplink MBR shall be ignored by MME/SGSN as specified in	Section 20.5 of 3GI	PP
TS 29.061 [	38].			

Table 7.13.1-1: Information Elements in a MBMS Session Start Request

### 7.13.2 MBMS Session Start Response

The MBMS Session Start Response message shall be sent as a response to the MBMS Session Start Request message on the Sm/Sn interface by the MME/SGSN to the MBMS GW.

Table 7.13.2-1 specifies the presence of the IEs in the message.

Possible Cause values are:

- "Request Accepted".
- "No resources available".
- "No memory available".
- "System failure".
- "Mandatory IE incorrect".
- "Mandatory IE missing".
- "Conditional IE missing".
- "Invalid message format".

Information	Ρ	Condition / Comment	ІЕ Туре	Ins.
elements				
Cause	Μ		Cause	0
Sender F-TEID for Control Plane	М		F-TEID	0
MBMS Distribution Acknowledge	С	This IE shall be included on the Sn interface.	MBMS Distribution Acknowledge	0
Sn-U SGSN F-TEID		This IE shall be included on the Sn interface if some RNCs have not accepted IP multicast distribution.	F-TEID	1
Recovery		This IE shall be included if contacting the peer for the first time.	Recovery	0
Private Extension	0		Private Extension	VS

Table 7.13.2-1: Information Elements in a MBMS Session Start Response

## 7.13.3 MBMS Session Update Request

The MBMS Session Update Request message shall be sent on the Sm/Sn interface by the MBMS GW to the MME/SGSN as specified in 3GPP TS 23.246 [37].

Table 7.13.3-1 specifies the presence of the IEs in the message.

Information elements	Ρ	Condition / Comment	IE Type	Ins.
MBMS Service Area	С	This IE shall be forwarded to MME/SGSN if it is provided by the BM-SC.	MBMS Service Area	0
Temporary Mobile Group Identity (TMGI)	М		TMGI	0
Sender F-TEID for Control Plane	0		F-TEID	0
MBMS Session Duration	М		MBMS Session Duration	0
QoS profile	Μ	See NOTE 1.	Bearer QoS	0
MBMS Session Identifier	С	This IE shall be forwarded to MME/SGSN if it is provided by the BM-SC.	MBMS Session Identifier	0
MBMS Flow Identifier	С	This IE shall be forwarded to MME/SGSN if it is provided by the BM-SC.	MBMS Flow Identifier	0
MBMS Time to Data Transfer	со	This IE shall be forwarded to MME/SGSN if it is provided by the BM-SC.	MBMS Time to Data Transfer	0
Private Extension	0		Private Extension	VS
NOTE 1: The MME shall ignore the ARP in this IE as specified in Section 6.3.2 of 3GPP TS 23.246 [37]. The uplink GBR and uplink MBR shall be ignored by MME/SGSN as specified in Section 20.5 of 3GPP TS 29.061 [38].				

Table 7.13.3-1: Information Elements in a MBMS Session Update Request

## 7.13.4 MBMS Session Update Response

The MBMS Session Update Response message shall be sent as a response to the MBMS Session Update Request message on the Sm/Sn interface by the MME/SGSN to the MBMS GW.

Table 7.13.4-1 specifies the presence of the IEs in the message.

Possible Cause values are:

- "Request Accepted".
- "System failure".
- "Mandatory IE incorrect".
- "Conditional IE missing".

Recovery

Private Extension VS

0

"Invalid message format".

Recovery

Private Extension

Information elements	Ρ	Condition / Comment	IE Type	Ins.
Cause	Μ		Cause	0
MBMS Distribution Acknowledge	С	This IE shall be included on the Sn interface if service area is changed.	MBMS Distribution Acknowledge	0
Sn-U SGSN F-TEID	С	This IE shall be included on the Sn interface if any of the newly added RNCs have not accepted IP multicast distribution.	F-TEID	0

This IE shall be included if contacting the peer for the first

 Table 7.13.4-1: Information Elements in a MBMS Session Update Response

## 7.13.5 MBMS Session Stop Request

С

0

time.

The MBMS Session Stop Request message shall be sent on the Sm/Sn interface by the MBMS GW to the MME/SGSN as specified in 3GPP TS 23.246 [37].

Table 7.13.5-1 specifies the presence of the IEs in the message.

#### Table 7.13.5-1: Information Elements in a MBMS Session Stop Request

Information elements	Ρ	Condition / Comment	IE Туре	Ins.
MBMS Flow Identifier		This IE shall be forwarded to MME/SGSN if it is provided by the BM-SC.	MBMS Flow Identifier	0
Private Extension	0		Private Extension	VS

### 7.13.6 MBMS Session Stop Response

The MBMS Session Stop Response message shall be sent as a response to the MBMS Session Stop Request message on the Sm/Sn interface by the MME/SGSN to the MBMS GW.

Table 7.13.6-1 specifies the presence of the IEs in the message.

Possible Cause values are:

- "Request Accepted".
- "System failure".
- "Mandatory IE incorrect".
- "Conditional IE missing".
- "Invalid message format".

#### Table 7.13.6-1: Information Elements in a MBMS Session Stop Response

Information elements	Ρ	Condition / Comment	ІЕ Туре	Ins.
Cause	Μ		Cause	0
Private Extension	0		Private Extension	VS

# 8 GTP-C Information Elements

# 8.1 Information Element Types

A GTP control plane (signalling) message may contain several information elements. In order to have forward compatible type definitions for the GTPv2 information elements, all of them shall be TLIV (Type, Length, Instance, Value) coded. GTPv2 information element type values are specified in the Table 8.1-1. The last column of this table indicates whether the information element is:

- Fixed Length: the IE has a fixed set of fields, and a fixed number of octets.
- Variable Length: the IE has a fixed set of fields, and has a variable number of octets. For example, the last octets may be numbered similar to "5 to (n+4)". In this example, if the value of the length field, n, is 0, then the last field is not present.
- Extendable: the IE has a variable number of fields, and has a variable number of octets. The last fields are typically specified with the statement: "These octet(s) is/are present only if explicitly specified". The legacy receiving entity shall ignore the unknown octets.

In order to improve the efficiency of troubleshooting, it is recommended that the information elements should be arranged in the signalling messages as well as in the grouped IEs, according to the order the information elements are listed in the message definition table or grouped IE definition table in section 7. However the receiving entity shall be prepared to handle the messages with information elements in any order.

Within information elements, certain fields may be described as spare. These bits shall be transmitted with the value set to 0. To allow for future features, the receiver shall not evaluate these bits. GTPv2-C information elements that have similar semantics in GTPv1-C shall be converted into GTPv1-C format, as specified in TS 29.060 [4], before sending them to a pre-R8 GSN.

IE Type	Information elements	Comment / Reference	Number of Fixed Octets
value (Decimal)			
	Reserved		
1	International Mobile Subscriber Identity (IMSI)	Variable Length / 8.3	Not Applicable
2	Cause	Variable Length / 8.4	Not Applicable
3	Recovery (Restart Counter)	Variable Length / 8.5	Not Applicable
4 to 50	Reserved for S101 interface	See 3GPP TS 29.276 [14]	See 3GPP TS 29.276 [14]
51	STN-SR	See 3GPP TS 29.280 [15]	See 3GPP TS 29.280 [15]
52 to 70	Reserved for Sv interface	See 3GPP TS 29.280 [15]	See 3GPP TS 29.280 [15]
71	Access Point Name (APN)	Variable Length / 8.6	Not Applicable
72 73	Aggregate Maximum Bit Rate (AMBR) EPS Bearer ID (EBI)	Fixed Length / 8.7 Extendable / 8.8	8
74	IP Address	Variable Length / 8.9	Not Applicable
75	Mobile Equipment Identity (MEI)	Variable Length / 8.10	Not Applicable
76	MSISDN	Variable Length / 8.11	Not Applicable
77	Indication	Extendable / 8.12	2
78	Protocol Configuration Options (PCO)	Variable Length / 8.13	Not Applicable
79	PDN Address Allocation (PAA)	Variable Length / 8.14	Not Applicable
80	Bearer Level Quality of Service (Bearer QoS)	Extendable / 8.15	22
81	Flow Quality of Service (Flow QoS)	Extendable / 8.16	21
82	RAT Type	Extendable / 8.17	1
<u>83</u> 84	Serving Network EPS Bearer Level Traffic Flow Template (Bearer TFT)	Extendable / 8.18 Variable Length / 8.19	3 Not Applicable
84	Traffic Aggregation Description (TAD)	Variable Length / 8.19	Not Applicable
86	User Location Information (ULI)	Extendable / 8.21	"f+4-4" (See Figure 8.21-1)
87	Fully Qualified Tunnel Endpoint Identifier (F-TEID)	Extendable / 8.22	9/21/25
88		Variable Length / 8.23	Not Applicable
89	Global CN-Id	Variable Length / 8.24	Not Applicable
90	S103 PDN Data Forwarding Info (S103PDF)	Variable Length / 8.25	Not Applicable
91	S1-U Data Forwarding Info (S1UDF)	Variable Length/ 8.26	Not Applicable
92	Delay Value	Extendable / 8.27	1
93	Bearer Context	Extendable / 8.28	Not Applicable
94	Charging ID	Extendable / 8.29	4
95	Charging Characteristics	Extendable / 8.30	2
96	Trace Information	Variable Length/ 8.31	Not Applicable
<u>97</u> 98	Bearer Flags Reserved	Extendable / 8.32	1
99	PDN Type	Extendable / 8.34	1
100	Procedure Transaction ID	Extendable / 8.35	1
101	DRX Parameter	Variable Length/ 8.36	Not Applicable
102	UE Network Capability	Variable Length / 8.37	Not Applicable
103	MM Context (GSM Key and Triplets)	Extendable / 8.38	"r+1-4" (See Figure 8.38-1)
104	MM Context (UMTS Key, Used Cipher and Quintuplets)	Extendable / 8.38	"r+1-4" (See Figure 8.38-2)
105	MM Context (GSM Key, Used Cipher and Quintuplets)	Extendable / 8.38	"r+1-4" (See Figure 8.38-3)
106	MM Context (UMTS Key and Quintuplets)	Extendable / 8.38	"r+1-4" (See Figure 8.38-4)
107	MM Context (EPS Security Context, Quadruplets and Quintuplets)	Extendable / 8.38	"s+64-4" (See Figure 8.38-5)
108	MM Context (UMTS Key, Quadruplets and Quintuplets)	Extendable / 8.38	"r+1-4" (See Figure 8.38-6)
109	PDN Connection	Extendable / 8.39	Not Applicable
110	PDU Numbers	Extendable / 8.40	9 Nationalization
111	P-TMSI	Variable Length / 8.41	Not Applicable
<u>112</u> 113	P-TMSI Signature Hop Counter	Variable Length / 8.42 Extendable / 8.43	Not Applicable
113	UE Time Zone	Extendable / 8.43	2
114	Trace Reference	Fixed Length / 8.45	6
116	Complete Request Message	Variable Length / 8.46	Not Applicable
117	GUTI	Variable Length / 8.47	Not Applicable
118	F-Container	Variable Length / 8.48	Not Applicable
119	F-Cause	Variable Length / 8.49	Not Applicable
120	Selected PLMN ID	Variable Length / 8.50	Not Applicable
121	Target Identification	Variable Length / 8.51	Not Applicable
122	Reserved		
123	Packet Flow ID	Variable Length / 85.3	Not Applicable
124	RAB Context	Fixed Length / 8.54	9 Nat Applicable
125	Source RNC PDCP Context Info	Variable Length / 8.55	Not Applicable
126 127	UDP Source Port Number APN Restriction	Extendable / 8.56 Extendable / 8.57	2
127	Selection Mode	Extendable / 8.58	1

#### Table 8.1-1: Information Element types for GTPv2

IE Type value (Decimal)	Information elements	Comment / Reference	Number of Fixed Octets
129	Source Identification	Variable Length / 8.59	Not Applicable
130	Reserved		
131	Change Reporting Action	Variable Length / 8.61	Not Applicable
132	Fully Qualified PDN Connection Set Identifier (FQ- CSID)	Extendable/ 8.62	"q+1-4" (See Figure 8.62-1)
133	Channel needed	Variable Length / 8.63	Not Applicable
134	eMLPP Priority	Variable Length / 8.64	Not Applicable
135	Node Type	Extendable / 8.65	1
136	Fully Qualified Domain Name (FQDN)	Variable Length / 8.66	Not Applicable
137	Transaction Identifier (TI)	Variable Length / 8.68	Not Applicable
138	MBMS Session Duration	Extendable / 8.69	3
139	MBMS Service Area	Variable Length / 8.70	Not Applicable
140	MBMS Session Identifier	Extendable / 8.71	1
141	MBMS Flow Identifier	Extendable / 8.72	2
142	MBMS IP Multicast Distribution	Extendable / 8.73	"m+1-4" (See Figure 8.73-1)
143	MBMS Distribution Acknowledge	Extendable / 8.74	1
144	RFSP Index	Fixed Length / 8.77	2
145	User CSG Information (UCI)	Extendable / 8.75	8
146	CSG Information Reporting Action	Extendable / 8.76	1
147	CSG ID	Extendable / 8.78	4
148	CSG Membership Indication (CMI)	Extendable / 8.79	1
149	Service indicator	Fixed Length / 8.80	1
150	Detach Type	Fixed Length / 8.81	1
151	Local Distiguished Name (LDN)	Variable Length / 8.82	Not Applicable
152	Reserved	¥	• •
153	MBMS Time to Data Transfer	Extendable / 8.84	1
154	Reserved		
155	Reserved		
156	Reserved		
157	Reserved		
158	Temporary Mobile Group Identity (TMGI)	Extendable / 8.89	6
159	Additional MM context for SRVCC	Extendable / 8.90	"e-4" (See Figure 8.90-1)
160	Additional flags for SRVCC	Extendable / 8.91	1 1
161	Reserved		
162	Reserved		
163 to 254	Spare. For future use.		
255	Private Extension	Variable Length / 8.67	Not Applicable
NOTE1: T	he size of the TLI (Type, Length and Instance) fields, i ctets of the "Fixed Length" and "Extendable" IEs. Hence the starting of actets "/d" is explicitly subtrained.	e "4" octets, has been subtracted f ce for some of the "Extendable" IEs	rom the number of the fis, for which the length is

terms of variable number of octets, "4" is explicitly subtracted while defining the fixed number of octets. E.g. Length of User Location Information is defined as "f+4" and fixed number of octets for the same is defined as "f+4-4".

# 8.2 Information Element Format

Figure 8.2-1 depicts the format of an information element.

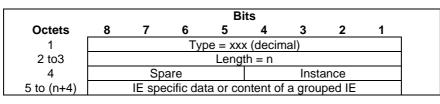


Figure 8.2-1: Information Element Format

An IE has the following mandatory fields:

- Type field: This field indicates the type of Information Element. The valid values of the IE type are defined in clause 8.1.
- Length: This field contains the length of the information element excluding the first four octets, which are common for all information elements (Type, Length and the contents of octet 4) and is denoted "n" in Figure 8.2-1. For all the length fields, bit 8 of the lowest numbered octet is the most significant bit and bit 1 of the highest numbered octet is the least significant bit.

- Instance: This field shall be used to differentiate amongst different parameters in one specific message which use the same information element type (see also subclause 6.1.3 "Information Element Instance").

An IE is said to be TLIV (Type, Length, Instance, Value) encoded.

## 8.3 International Mobile Subscriber Identity (IMSI)

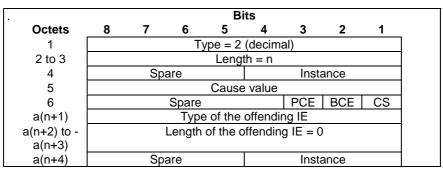
International Mobile Subscriber Identity (IMSI) is transferred via GTP tunnels. The sending entity copies the value part of the IMSI into the Value field of the IMSI IE. IMSI is defined in 3GPP TS 23.003 [2].

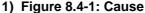
		Bits										
Octets	8	7	6	5	4	3	2	1				
1			Ту	/pe = 1	(decim	al)						
2 to 3				Leng	th = n							
4		Sp	are			Inst	ance					
5		Numbe	r digit 2			Numbe	er digit 1					
6		Numbe	r digit 4			Numbe	er digit 3					
n+4		Numbe	r digit m		1	Number	digit m-	·1				

Octets 5 to (n+4) represent the IMSI value in international number format as described in ITU-T Rec E.164 [25], encoded as TBCD digits, i.e. digits from 0 through 9 are encoded "0000" to "1001". When there is an odd number of digits, bits 8 to 5 of the last octet are encoded with the filler "1111". The maximum number of digits is 15.

## 8.4 Cause

Cause IE is coded as depicted in Figure 8.4-1.





Cause is a variable length IE, which may have either of the following two lengths values:

- If n = 2, a = 0 and the Cause IE shall be 6 octets long. Therefore, octets "a(n+1) to a(n+4)" will not be present.
- If n = 6, a = 1 and the Cause IE will be 10 octets long.

For PMIP based S5/S8, the SGW/MAG shall do the mapping between GTPv2 Cause IE and respective PMIPv6 IE as specified in 3GPP TS 29.275 [26].

The following bits within Octet 6 indicate:

- Bits 8 to 4: Spare, for future use and set to zero
- Bit 1 CS (Cause Source): If this bit is set to 1, it indicates that the corresponding error cause is originated by the remote node (i.e., the MME/SGSN to a PGW, or the PGW to an MME/SGSN). This bit is set to 0 to denote that the corresponding error cause is originated by the node sending the message.

The CS should be set to 1 by the SGW when the SGW relay a response message with cause value from the MME/SGSN to the PGW or from the PGW to the MME/SGSN. For PMIP based S5/S8, the SGW shall set the

CS bit to 1 when the SGW/MAG relay a response message with the cause value from the PGW/LMA to the MME/SGSN.

- Bit 2 BCE (Bearer Context IE Error): If this bit is set to 1, it indicates that the corresponding rejection cause is due to the error in the Bearer Context IE. This bit shall be discarded if the cause value is one of Acceptance cause value as given in table 8.4-1.
- Bit 3 PCE (PDN Connection IE Error): If this bit is set to 1, it indicates that the corresponding rejection cause is due to the error in the PDN Connection IE. This bit shall be discarded if the cause value is one of Acceptance cause value as given in table 8.4-1.

The Cause value shall be included in a response message. In a response message, the Cause value indicates the acceptance or the rejection of the corresponding request message. The Cause value indicates the explicit reason for the rejection.

If the rejection is due to a mandatory IE or a verifiable conditional IE is faulty or missing, the offending IE shall be included within an additional field "a(n+1) to a(n+4)". Only Type and Instance fields of the offending IE that caused the rejection have a meaning. The length in the Octet 8-9 and spare bits in the Octet 10 shall be set to "0". In this case, the value of "n" shall be "6". Otherwise, the value of "n" is equal to "2".

The Cause may also be included in the request message. In a request message, the Cause value indicates the reason for the request.

"Request accepted" is returned when the GTPv2 entity has accepted a control plane request.

"Invalid Reply from remote peer" is used by the SGW for the messages spanning through two interfaces. This cause value is returned by the SGW to the MME/SGSN or PGW in a reply message where the corresponding reply message on S5/S8 or S11/S4 from the PGW or MME/SGSN is not decoded as valid.

"Temporarily rejected due to handover procedure in progress" is used by the MME for the bearer related procedure initiated by the PGW. When the X2 based handover with/without SGW change or S1 based handover with/without SGW and/or MME change is in progress, the MME may receive Create / Update / Delete Bearer request message for the bearer creation, modification or deletion initiated by the PGW. If the handover procedure results in the SGW and/or MME change, then the bearer related procedure can not be handled temporarily by the MME till the handover procedure is completed. In that case the MME shall reject the bearer related procedure with this rejection cause.

The usage of "Fallback to GTPv1" is specified in subclause 7.10 "Fallback to GTPv1 mechanism".

The listed cause values for rejection response message descriptions in clause 7 are not meant to be exhaustive lists. Therefore a GTPv2 node shall use the most appropriate matching rejection response cause value that is listed in Table 8.4-1.

"Multiple PDN connections for a given APN not allowed" is used by SGW for reply message to the MME/S4-SGSN when PMIP-based S5/S8 is used. If either SGW or PGW does not support the multiple PDN connections to the same APN function, the SGW shall reject the PDN connectivity request procedure with this rejection cause when receiving Create Session Request for additional PDN connectivity to the given APN from the same UE. This cause value shall be mapped to the corresponding NAS cause value with the same name (see 3GPP TS 24.301 [23]).

Message Type	Cause value (decimal)	Meaning
	0	Reserved. Shall not be sent and if received the Cause shall be treated as an invalid IE
Request / Initial	1	Reserved
message	2	Local Detach
meeeage	3	Complete Detach
	4	RAT changed from 3GPP to Non-3GPP
	5	ISR deactivation
	6	Error Indication received from RNC/eNodeB/S4-SGSN
_	7	IMSI Detach Only
	8 to 15	Spare. This value range shall be used by Cause values in an initial/request
	01010	message. See NOTE 5.
	16	Request accepted
Acceptance in a	17	Request accepted partially
Response /	18	New PDN type due to network preference
triggered	19	New PDN type due to single address bearer only
message	20 to 63	Spare. This value range shall be used by Cause values in an acceptance
	201000	response/triggered message
Rejection in a	64	Context Not Found
Response/	65	Invalid Message Format
triggered	66	Version not supported by next peer
message. See	67	Invalid length
NOTE 1.	68	Service not supported
	69	Mandatory IE incorrect
	70	Mandatory IE missing
	71	Shall not be used. See NOTE 2 and NOTE 3.
_	72	System failure
	73	No resources available
_	74	Semantic error in the TFT operation
	75	Syntactic error in the TFT operation
	76	Semantic errors in packet filter(s)
	77	Syntactic errors in packet filter(s)
	78	Missing or unknown APN
	79	Shall not be used. See NOTE 2 and NOTE 3.
	80	GRE key not found
	81	Relocation failure
	82	Denied in RAT
	83	Preferred PDN type not supported
	84	All dynamic addresses are occupied
	85	UE context without TFT already activated
	86	Protocol type not supported
	87	UE not responding
	88	UE refuses
	89	Service denied
	90	Unable to page UE
	91	No memory available
	92	User authentication failed
	93	APN access denied – no subscription
F	94	Request rejected (reason not specified)
F	95	P-TMSI Signature mismatch
F	96	IMSI not known
ŀ	97	Semantic error in the TAD operation
ŀ	98	Syntactic error in the TAD operation
ŀ	99	Reserved Message Value Received
F	100	Remote peer not responding
ŀ	100	Collision with network initiated request
ŀ	101	Unable to page UE due to Suspension
ŀ	102	Conditional IE missing
F	103	APN Restriction type Incompatible with currently active PDN connection
F	104	Invalid overall length of the triggered response message and a piggybacked initia
	100	message
	106	Data forwarding not supported

#### Table 8.4-1: Cause values

		108	Fallback to GTPv1
	Γ	109	Invalid peer
	Γ	110	Temporarily rejected due to handover procedure in progress
		111	NOTE 4.
	Γ	112	Request rejected for a PMIPv6 reason (see 3GPP TS 29.275 [26]).
	Γ	113	NOTE 4.
		114	NOTE 4.
		115	NOTE 4.
		116	Multiple PDN connections for a given APN not allowed.
		117 to 239	Spare. For future use in a triggered/response message See NOTE 4.
Request / I	nitial	240 to 255	Spare. For future use in an initial/request message. See NOTE 5.
messag	e		
NOTE 1: T	he list	ed cause values f	or rejection in a response/triggered message can be also used for request
			message is triggered by a command message.
			tically incorrect Information Element" specifies quite strict handling of the reserved table shall not contain any reserved values.
			arlier versions of the spec. If received, it shall be interpreted as unspecified
r	ejectio	n cause. Unspeci	fied/unrecognized rejection cause shall be treated in the same ways as the cause ed (reason not specified)".
NOTE 4: T v b	his va alue, i e treat	lue is or may be u t shall be interpret ted in the same w	used in the newer versions of the spec. If the receiver cannot comprehend the ted as unspecified rejection cause. Unspecified/unrecognized rejection cause shall ays as the cause value 94 "Request rejected (reason not specified)".
v	alue, i	t shall be interpret	used in the newer versions of the spec. If the receiver cannot comprehend the ted as an unspecified request/initial message cause. Unspecified/unrecognized est/initial message shall be implementation dependent (e.g. may be ignored).

# 8.5 Recovery (Restart Counter)

Recovery IE is coded as depicted in Figure 8.5-1.

In the first release of GTPv2 spec n = 1. That is, the overall length of the IE is 5 octets. In future releases of the spec additional octets may be specified.

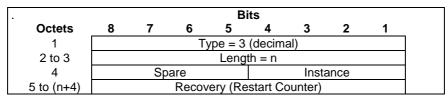


Figure 8.5-1: Recovery (Restart Counter)

# 8.6 Access Point Name (APN)

Access Point Name (APN) is transferred via GTP tunnels. The sending entity copies the value part of the APN into the Value field of the APN IE.

		Bits											
Octets	8	7	6	5	4	3	2	1					
1			Ту	′pe = 71	(decim	nal)							
2 to 3				Leng	th = n								
4		Spare Instance											
5 to (n+4)			Acces	ss Point	Name	(APN)							

Figure 8.6-1: Access Point Name (APN)

The encoding the APN field follows 3GPP TS 23.003 [2] subclause 9.1. The content of the APN field shall be the full APN with both the APN Network Identifier and APN Operator Identifier being present as specified in 3GPP TS 23.003 [2] subclauses 9.1.1 and 9.1.2, 3GPP TS 23.060 [35] Annex A and 3GPP TS 23.401 [3] subclauses 4.3.8.1.

NOTE: The APN field is not encoded as a dotted string as commonly used in documentation.

# 8.7 Aggregate Maximum Bit Rate (AMBR)

Aggregate Maximum Bit Rate (AMBR) is transferred via GTP tunnels. The sending entity copies the value part of the AMBR into the Value field of the AMBR (APN-AMBR) IE.

AMBR is defined in clause 9.9.4.2 of 3GPP TS 24.301 [23], but shall be formatted as shown in Figure 8.7-1 as Unsigned32 binary integer values in kbps (1000 bits per second).

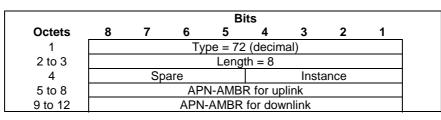


Figure 8.7-1: Aggregate Maximum Bit Rate (AMBR)

# 8.8 EPS Bearer ID (EBI)

EPS Bearer ID (EBI) is coded as depicted in Figure 8.8-1.

The overall length of the IE is 5 octets. In future releases of the spec additional octets may be specified and new semantic for the spare bits may be defined.

		Bits												
Octets	8	7	6	5	4	3	2	1						
1		Type = 73 (decimal)												
2 to 3				Leng	th = n									
4		Sp	are			Insta	ance							
5	Spa	Spare (all bits set to 0) EPS Bearer ID (EBI)												
6 to (n+4)	Thes	se octet	(s) is/ar	e prese	nt only	if explic	itly spe	cified						

Figure 8.8-1: EPS Bearer ID (EBI)

The coding of EBI field and its value range is specified in 3GPP TS 24.007 [30], subclause 11.2.3.1.5, bits 5 to 8.

## 8.9 IP Address

IP Address is coded as depicted in Figure 8.9-1. The Length field may have only two values (4 or 16) that determine if the Value field contains IPv4 or IPv6 address.

	Bits										
Octets	8	7	6	5	4	3	2	1			
1			Ту	′pe = 74	decim	nal)					
2 to 3				Leng	th = n						
4		Sp	are			Inst	ance				
5 to (n+4)			IΡν	4 or IP	v6 Addr	ess					

Figure 8.9-1: IP address

# 8.10 Mobile Equipment Identity (MEI)

Mobile Equipment Identity (MEI) is coded as depicted in Figure 8.10-1.. MEI is defined in clause 6.2 of 3GPP TS 23.003 [2].

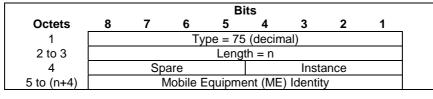


Figure 8.10-1: Mobile Equipment (ME) Identity (MEI)

The ME Identity field contains either the IMEI or the IMEISV as defined in clause 6.2 of 3GPP TS 23.003 [2]. It is encoded as specified in clause 7.7.53 of 3GPP TS 29.060 [4], beginning with octet 4 of Figure 7.7.53.1.

The IMEI(SV) digits are encoded using BCD coding where IMEI is 15 BCD digits and IMEISV is 16 BCD digits. For IMEI, bits 5 to 8 of the last octet shall be filled with an end mark coded as '1111'.

### 8.11 MSISDN

MSISDN is transferred via GTP tunnels. The sending entity copies the value part of the MSISDN into the Value field of the MSISDN IE. MSISDN is defined in 3GPP TS 23.003 [2].

				В	its								
Octets	8	7	6	5	4	3	2	1					
1		Type = 76 (decimal)											
2 to 3		Length = n											
4		Sp	are		Instance								
5		Numbe	r digit 2			Numbe	er digit 1						
6		Numbe	r digit 4			Numbe	er digit 3						
n+4		Numbe	r digit m	1	1	Number	digit m-1						

#### Figure 8.11-1: MSISDN

Octets 5 to (n+4) represent the MSISDN value is in international number format as described in ITU-T Rec E.164 [25] and 3GPP TS 29.002 [41]. MSISDN value contains only the actual MSISDN number (does not contain the "nature of address indicator" octet, which indicates "international number" as in 3GPP TS 29.002 [41]) and is encoded as TBCD digits, i.e. digits from 0 through 9 are encoded "0000" to "1001". When there is an odd number of digits, bits 8 to 5 of the last octet are encoded with the filler "1111".

# 8.12 Indication

Indication is coded as depicted in Figure 8.12-1.

	Bits										
Octets	8	7	6	5	4	3	2	1			
1			Ту	pe = 77	decim	ial)					
2 to 3				Leng	th = n						
4		Sp	are			Insta	ance				
5	DAF	DTF	HI	DFI	OI	ISRSI	ISRAI	SGW			
								CI			
6	SQCI	UIMSI	CFSI	CRSI	Р	PT	SI	MSV			
7	Spare	Spare	Spare	Spare	Spare	Spare	ISRA	CCRS			
	-	-	-	-	-	-	U	I			
8 to (n+4)	Thes	e octet	(s) is/ar	e prese	nt only	if explic	itly spe	cified			

#### Figure 8.12-1: Indication

For each message the applicable flags of the Indication IE shall be clearly specified in the individual message sub clause. The remaining flags of the Indication IE not so indicated shall be discarded by the receiver.

The receiver shall consider the value of the applicable flags as "0", if the Indication IE is applicable for the message but not included in the message by the sender.

The following bits within Octet 5 shall indicate:

- Bit 8 DAF (Dual Address Bearer Flag): This bit shall be set when the PDN Type, determined based on UE request and subscription record, is set to IPv4v6 and all SGSNs which the UE may be handed over to are Release 8 or above supporting dual addressing, which is determined based on node pre-configuration by the operator..
- Bit 7 DTF (Direct Tunnel Flag): This bit shall be set when the UE is in UTRAN/GERAN network and Direct Tunnel is selected
- Bit 6 HI (Handover Indication): If this bit is set to 1, it shall indicate that a UE handover from a non-3GPP access to a 3GPP access system. This bit is applicable during the E-UTRAN Initial Attach procedure or during the UE requested PDN connectivity procedure.
- Bit 5 DFI (Direct Forwarding Indication): If this bit is set to 1, it shall indicate that the direct forwarding between the source eNodeB and the target eNodeB during the S1 based handover procedure is applied.
- Bit 4 OI (Operation Indication):
  - If this bit is set to 1, it shall denote that the receiving SGW of a "Create Session Request" shall send a Modify Bearer Request immediately to the PGW. This allows the SGW to differentiate if the "Create Session Request" received on S4/S11 interface belongs to a TAU/RAU with an SGW relocation (OI = 1), or X2based handover with SGW relocation (OI = 1) or S1-based handover with SGW relocation (OI = 0).
  - It shall be set to 1 on S4/S11 interface if the SGW needs to forward the Delete Session Request message to PGW.
- Bit 3 ISRSI (Idle mode Signalling Reduction Supported Indication): If this is set to 1, it shall indicate that the old/source SGSN/MME and the associated SGW are capable to activate ISR.
- Bit 2 ISRAI (Idle mode Signalling Reduction Activation Indication): If this bit is set to 1, it shall indicate that the ISR is established between the MME and the S4 SGSN during a TAU/RAU without an SGW change procedure or during an Inter RAT handover without an SGW change procedure. The SGW shall retain the resources for the other CN node that has its bearer resources on the SGW reserved. The old/source SGSN/MME shall maintain the UE's contexts and activate ISR.
- Bit 1 SGWCI (SGW Change Indication): If this bit is set to 1, it shall indicate that the target MME/SGSN has selected a new SGW during a TAU/RAU or handover with an SGW change procedure.

The following bits within Octet 6 shall indicate:

- Bit 8 SQCI (Subscribed QoS Change Indication): If this bit is set to 1, it indicates that the subscribed QoS profile of the related PDN connection has changed in the old MME/SGSN when the UE is in ECM-IDLE state and ISR is activated. The new MME/SGSN shall trigger the Subscribed QoS Modification procedure. See 3GPP TS 23.401 [3], clause 5.3.9.2.
- Bit 7 UIMSI (Unauthenticated IMSI): If this bit is set to 1, it indicates that the IMSI present in the message is not authenticated and is for emergency attached UE.
- Bit 6 CFSI (Change F-TEID support indication): if this bit is set to 1, it indicates that the SGW can change the
  assigned GTP-U F-TEID in the current procedure. The MME/SGSN shall include this flag in the Modify Bearer
  Request message sent to the SGW in the Idle state UE initiated TAU/RAU procedure. The SGW shall include
  the new F-TEID in the Modify Bearer Response message if the CFSI flag is received in the corresponding
  Request message and the SGW needs to modify the GTP-U F-TEID.
- Bit 5 CRSI (Change Reporting support indication): if this bit is set to 1, it indicates that the MME/S4 SGSN supporting Location Change Reporting mechanism.
- Bit 4 PS (Piggybacking Supported). This bit denotes whether the MME/SGW support piggybacking feature as described in Annex F of 3GPP TS 23.401 [3]. If set to 1, it indicates that the node is capable of processing two different GTP-C messages appearing back to back in a single UDP payload.
- Bit 3 PT (Protocol Type) If this bit set to 1, it shall indicate that the protocol type for the S5/S8 interface is PMIP; this bit is set to 0 to indicate that the protocol type for the S5/S8 interface is GTP.

- Bit 2 SI (Scope Indication): If this bit is set to 1, it indicates that all bearer resources of the UE shall be
  released by the SGW. This flag is set in messages during TAU/RAU/Handover/SRNS Relocation Cancel Using
  S4/Inter RAT handover Cancel procedure with SGW change/S1 Based handover Cancel procedure with SGW
  change.
- Bit 1 MSV (MS Validated): If this bit is set to 1, it shall indicate that the new MME/SGSN has successfully authenticated the UE.

The following bits within Octet 7shall indicate:

- Bit 8 to 3 Spare, for future use and set to zero.
- Bit 1 CCRSI (CSG Change Reporting support indication): if this bit is set to 1, it indicates that the MME/S4 SGSN support CSG Information Change Reporting mechanism.
- Bit 2 ISRAU (ISR is activated for the UE): if this bit is set to 1, it indicates that ISR is activated for the UE before the UE moving to the new SGSN/MME.

## 8.13 Protocol Configuration Options (PCO)

Protocol Configuration Options (PCO) is transferred via GTP tunnels. The sending entity copies the value part of the PCO into the Value field of the PCO IE. The detailed coding of the PCO field from octets 5 to (n+4) shall be specified as per clause 10.5.6.3 of 3GPP TS 24.008 [5], starting with octet 3.

		Bits									
Octets	8	7	6	5	4	3	2	1			
1		Type = 78 (decimal)									
2 to 3				Leng	th = n						
4		Sp	are			Inst	ance				
5 to (n+4)		Prot	tocol Co	onfigura	tion Op	tions (F	CO)				

Figure 8.13-1: Protocol Configuration Options (PCO)

# 8.14 PDN Address Allocation (PAA)

The PDN Address Allocation is coded as depicted in Figure 8.14-1.

NOTE: In Rel 8, Prefix length has a fixed value of /64.

		Bits										
Octets	8	7	6	5	4	3	2	1				
1		Type = 79 (decimal)										
2 to 3				Leng	th = n							
4		Sp	are			Inst	ance					
5		Spare PDN Type										
6 to (n+4)			PDN	Addre	ss and I	Prefix						

Figure 8.14-1: PDN Address Allocation (PAA)

significant bit.

#### Table 8.14-1: PDN Address Allocation

_			
PE	DN t	ype val	lue (octet 5)
Bit	ts		
3	2	1	
0	0	1	IPv4
0	1	0	IPv6
0	1	1	IPv4v6
Bit	ts 8-	4 of oc	tet 5 are spare and shall be coded as zero.
P	ON A	Address	s and Prefix (octet 6 to n+4)
Pr	efix	from o	value indicates IPv4, an IPv4 address is present in the PDN Address and ctet 6 to octet 9. Bit 8 of octet 6 represents the most significant bit of the and bit 1 of octet 9 the least significant bit.
thi the	roug e mo	h 22 co ost sigr	value indicates IPv6, octet 6 contains the IPv6 Prefix Length. Octets 7 ontain an IPv6 Prefix and Interface Identifier. Bit 8 of octet 7 represents ifficant bit of the IPv6 Prefix and Interface Identifier and bit 1 of octet 22 ifficant bit.
thr the the	roug e mo e lea	h 22 co ost sigr ast sign	value indicates IPv4v6, octet 6 contains the IPv6 Prefix Length. Octets 7 ontain an IPv6 Prefix and Interface Identifier. Bit 8 of octet 7 represents ificant bit of the IPv6 Prefix and Interface Identifier and bit 1 of octet 22 ificant bit. Octets 23 through 26 contain an IPv4 address. Bit 8 of octet 23 the most significant bit of the IPv4 address and bit 1 of octet 26 the least

## 8.15 Bearer Quality of Service (Bearer QoS)

Bearer Quality of Service (Bearer QoS) is transferred via GTP tunnels. The sending entity copies the value part of the Bearer I QoS into the Value field of the Bearer QoS IE.

		Bits									
Octets	8	7	6	5	4	3	2	1			
1		Type = 80 (decimal)									
2-3				Lengt	h = n						
4		Spa	are			Inst	ance				
5	Spare	PCI		PI	_		Spare	PVI			
6				Label	(QCI)						
7 to 11			Maxir	num bit r	ate for	uplink					
12 to 16		I	Maxim	um bit ra	te for d	lownlin	k				
17 to 21		Guaranteed bit rate for uplink									
22 to 26		Guaranteed bit rate for downlink									
27 to (n+4)	Thes	e octet(	s) is/a	re preser	nt only	if explic	citly spec	cified			

Figure 8.15-1: Bearer Level Quality of Service (Bearer QoS)

Octet 5 represents the Allocation/Retention Priority (ARP) parameter. The meaning and value range of the parameters within the ARP are defined in 3GPP TS 29.212 [29]. The bits within the ARP octet are:

- Bit 1 PVI (Pre-emption Vulnerability): See 3GPP TS 29.212[29], clause 5.3.47 Pre-emption-Vulnerability AVP.
- Bit 2 spare
- Bits 3 to 6 PL (Priority Level): See 3GPP TS 29.212[29], clause 5.3.45 ARP-Value AVP. PL encodes each priority level defined for the ARP-Value AVP as the binary value of the priority level.
- Bit 7 PCI (Pre-emption Capability): See 3GPP TS 29.212[29], clause 5.3.46 Pre-emption-Capability AVP.
- Bit 8 spare.

QCI, Maximum bit rate for uplink, Maximum bit rate for downlink, Guaranteed bit rate for uplink and Guaranteed bit rate for downlink are specified in 3GPP TS 36.413 [10].

The UL/DL MBR and GBR fields are encoded as kilobits per second (1 kbps = 1000 bps) in binary value. For non-GBR bearers, both the UL/DL MBR and GBR should be set to zero.

NOTE: The encoding in 3GPP TS 24.301 [23] and 3GPP TS 36.413 [10] is different from the encoding here.

# 8.16 Flow Quality of Service (Flow QoS)

Flow Quality of Service (Flow QoS) is transferred via GTP tunnels. The sending entity copies the value part of the Flow QoS into the Value field of the Flow QoS IE.

				В	its			
Octets	8	7	6	5	4	3	2	1
1			Ту	/pe = 81	(decin	nal)		
2 to 3				Leng	th = n			
4		Sp	are			Inst	ance	
5				Label	(QCI)			
6 to 10			Maxin	num bit	rate for	uplink		
11 to 15			Maximu	um bit ra	ate for o	lownlink	κ	
16 to 20			Guarar	nteed bi	t rate fo	or uplink		
21 to 25		G	Buarant	eed bit	rate for	downlin	nk	
26 to (n+4)	Thes	e octet	(s) is/ar	e prese	nt only	if explic	itly spe	cified

Figure 8.16-1: Flow Quality of Service (Flow QoS)

QCI, Maximum bit rate for uplink, Maximum bit rate for downlink, Guaranteed bit rate for uplink and Guaranteed bit rate for downlink are specified in 3GPP TS 36.413 [10].

The UL/DL MBR and GBR fields are encoded as kilobits per second (1 kbps = 1000 bps) in binary value. For non-GBR bearers, both the UL/DL MBR and GBR should be set to zero.

NOTE: The encoding in 3GPP TS 24.301 [23] and 3GPP TS 36.413 [10] is different from the encoding here.

## 8.17 RAT Type

RAT Type is coded as depicted in Figure 8.17-1.

		Bits										
Octets	8	7	6	5	4	3	2	1				
1		Type = 82 (decimal)										
2 to 3				Leng	th = 1							
4		Sp	are			Inst	ance					
5		RAT Type										
6 to (n+4)	Thes	e octet	(s) is/ar	e prese	nt only	if explic	itly spe	cified				

#### Figure 8.17-1: RAT Type

#### Table 8.17-1: RAT Type values

RAT Types	Values (Decimal)
<reserved></reserved>	0
UTRAN	1
GERAN	2
WLAN	3
GAN	4
HSPA Evolution	5
EUTRAN	6
<spare></spare>	7-255

# 8.18 Serving Network

Serving Network is coded as depicted in Figure 8.18-1.

		Bits									
Octets	8	7	6	5	4	3	2	1			
1			Ту	pe = 83	3 (decim	nal)					
2 to 3		Length = n									
4		Sp	are			Inst	ance				
5		MCC	digit 2			MCC	digit 1				
6		MNC	digit 3			MCC	digit 3				
7		MNC digit 2 MNC digit 1									
8 to (n+4)	Thes	se octet	(s) is/ar	e prese	ent only	if explic	citly spe	cified			

Figure 8.18-1: Serving Network

If an Administration decides to include only two digits in the MNC, then bits 5 to 8 of octet 6 are coded as "1111".

This IE contains the serving network provided by the MME or S4-SGSN.

# 8.19 EPS Bearer Level Traffic Flow Template (Bearer TFT)

EPS Bearer Level Traffic Flow Template (Bearer TFT) is transferred via GTP tunnels. The sending entity copies the value part of the EPS Bearer Level TFT into the Value field of the EPS Bearer Level TFT IE. The detailed coding of the EPS Bearer Level TFT IE is specified in 3GPP TS 24.008 [5], clause 10.5.6.12, beginning with octet 3.

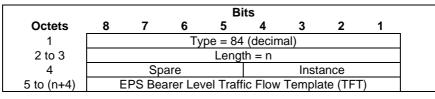


Figure 8.19-1: EPS Bearer Level Traffic Flow Template (Bearer TFT)

## 8.20 Traffic Aggregate Description (TAD)

The Traffic Aggregate Description IE is coded as depicted in Figure 8.20-1. The detailed coding of Traffic Aggregate Description is specified in 3GPP TS 24.008 [5], clause 10.5.6.12, beginning with octet 3.

		Bits									
Octets	8	7	6	5	4	3	2	1			
1		Type = 85 (Decimal)									
2 to 3				Leng	th = n						
4		Spare Instance									
5 to (n+4)			Traffic	Aggreg	ate Des	cription					

Figure 8.20-1 Traffic Aggregate Description

# 8.21 User Location Information (ULI)

User Location Information (ULI) is an extendable IE that is coded as depicted in Figure 8.21-1. The CGI, SAI, RAI, TAI, ECGI and LAI identity types are defined in 3GPP TS 23.003 [2].

				Bi	ts			
Octets	8	7	6	5	4	3	2	1
1			Ту	/pe = 86	decim	al)		
2 to 3				Lengt	th = n			
4		Sp	bare			Insta	ance	
5	Sp	are	LAI	ECGI	TAI	RAI	SAI	CGI
a to a+6				C	GI			
b to b+6				S	AI			
c to c+6				R	AI			
d to d+4				T/	AI			
e to e+6				EC	GI			
f to f+4				L/	AI			
g to (n+4)	Thes	e octe	t(s) is/ar	re prese	nt only	if explic	itly spe	cified

Figure 8.21-1: User Location Information

The ULI IE shall contain only one identity of the same type (e.g. more than one CGI cannot be included), but ULI IE may contain more than one identity of a different type (e.g. ECGI and TAI). The flags LAI, ECGI, TAI, RAI, SAI and CGI in octet 5 indicate if the corresponding type shall be present in a respective field or not. If one of these flags is set to "0", the corresponding field shall not be present at all. If more than one identity of different type is present, then they shall be sorted in the following order: CGI, SAI, RAI, TAI, ECGI, LAI.

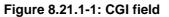
The following subclauses specify the coding of the fields representing different identities.

For each identity, if an Administration decides to include only two digits in the MNC, then "MNC digit 3" field of corresponding location shall be coded as "1111".

## 8.21.1 CGI field

The coding of CGI (Cell Global Identifier) is depicted in Figure 8.21.1-1. Only zero or one CGI field shall be present in ULI IE.

		Bits									
Octets	8	7	6	5	4	3	2	1			
а		MCC	digit 2		MCC digit 1						
a+1		MNC	digit 3		MCC digit 3						
a+2		MNC	digit 2			MNC	digit 1				
a+3 to a+4			(LAC)								
a+5 to a+6			(	Cell Ide	ntity (C	1)					



The Location Area Code (LAC) consists of 2 octets. Bit 8 of Octet a+3 is the most significant bit and bit 1 of Octet a+4 the least significant bit. The coding of the location area code is the responsibility of each administration. Coding using full hexadecimal representation shall be used.

The Cell Identity (CI) consists of 2 octets. Bit 8 of Octet a+5 is the most significant bit and bit 1 of Octet a+6 the least significant bit. The coding of the cell identity is the responsibility of each administration. Coding using full hexadecimal representation shall be used.

## 8.21.2 SAI field

The coding of SAI (Service Area Identifier) is depicted in Figure 8.21.2-1. Only zero or one SAI field shall be present in ULI IE.

				В	ts					
Octets	8	7	6	5	4	3	2	1		
b		MCC	digit 2		MCC digit 1					
b+1		MNC	digit 3		MCC digit 3					
b+2		MNC	digit 2			MNC	digit 1			
b+3 to b+4			Locati	a Code	(LAC)					
b+5 to b+6			Servi	ce Area	Code	(SAC)				

Figure 8.21.2-1: SAI field

The Location Area Code (LAC) consists of 2 octets. Bit 8 of Octet b+3 is the most significant bit and bit 1 of Octet b+4 the least significant bit. The coding of the location area code is the responsibility of each administration. Coding using full hexadecimal representation shall be used.

The Service Area Code (SAC) consists of 2 octets. Bit 8 of Octet b+5 is the most significant bit and bit 1 of Octet b+6 the least significant bit. The SAC is defined by the operator. See 3GPP TS 23.003 [2] section 12.5 for more information.

### 8.21.3 RAI field

The coding of RAI (Routing Area Identity) is depicted in Figure 8.21.3-1. Only zero or one RAI field shall be present in ULI IE.

		Bits										
Octets	8	7	6	5	4	3	2	1				
С		MCC digit 2 MCC digit 1										
c+1		MNC digit 3 MCC digit 3										
c+2		MNC	digit 2		MNC digit 1							
c+3 to c+4			Locati	ion Area	a Code	(LAC)						
c+5 to c+6			Routi	ng Area	Code	(RAC)						

Figure 8.21.3-1: RAI field

The Location Area Code (LAC) consists of 2 octets. Bit 8 of Octet c+3 is the most significant bit and bit 1 of Octet c+4 the least significant bit. The coding of the location area code is the responsibility of each administration. Coding using full hexadecimal representation shall be used.

The Routing Area Code (RAC) consists of 2 octets. Only Octet c+5 contains the RAC. Octet c+6 is coded as all 1's (1111111). The RAC is defined by the operator.

#### 8.21.4 TAI field

The coding of TAI (Tracking Area Identity) is depicted in Figure 8.21.4-1. Only zero or one TAI field shall be present in ULI IE.

	Bits									
Octets	8	8 7 6 5 4 3 2								
d		MCC	digit 2		MCC digit 1					
d+1		MNC	digit 3		MCC digit 3					
d+2		MNC	digit 2		MNC digit 1					
d+3 to d+4			Track	ing Are	a Code	(TAC)				

Figure 8.21.4-1: TAI

The Tracking Area Code (TAC) consists of 2 octets. Bit 8 of Octet d+3 is the most significant bit and bit 1 of Octet d+4 the least significant bit. The coding of the tracking area code is the responsibility of each administration. Coding using full hexadecimal representation shall be used.

## 8.21.5 ECGI field

The coding of ECGI (E-UTRAN Cell Global Identifier) is depicted in Figure 8.21.5-1. Only zero or one ECGI field shall be present in ULI IE.

				В	its				
Octets	8	7	6	5	4	3	2	1	
е		MCC	digit 2			MCC	digit 1		
e+1		MNC	digit 3			MCC	digit 3		
e+2		MNC	digit 2		MNC digit 1				
e+3		Sp	are		ECI				
e+4 to e+6			ECI (E-	UTRAN	Cell lo	dentifier)			

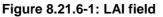
Figure 8.21.5-1: ECGI field

The E-UTRAN Cell Identifier (ECI) consists of 28 bits. The ECI field shall start with Bit 4 of octet e+3, which is the most significant bit. Bit 1 of Octet e+6 is the least significant bit. The coding of the E-UTRAN cell identifier is the responsibility of each administration. Coding using full hexadecimal representation shall be used.

#### 8.21.6 LAI field

		Bits									
Octets	8	7	6	5	4	3	2	1			
f		MCC digit 2 MCC digit 1									
f+1		MNC	digit 3		MCC digit 3						
f+2		MNC	digit 2		MNC digit 1						
f+3 to f+4			Locat	ion Are	a Code	(LAC)					

The coding of LAI (Location Area Identifier) is depicted in Figure 8.21.6-1.



The Location Area Code (LAC) consists of 2 octets. Bit 8 of Octet f+3 is the most significant bit and bit 1 of Octet f+4 the least significant bit. The coding of the location area code is the responsibility of each administration. Coding using full hexadecimal representation shall be used.

# 8.22 Fully Qualified TEID (F-TEID)

Fully Qualified Tunnel Endpoint Identifier (F-TEID) is coded as depicted in Figure 8.22-1.

				В	its						
Octets	8	7	6	5	4	3	2	1			
1			Ту	oe = 87	' (decim	nal)					
2to 3		Length = n									
4		Sp	Spare Instance								
5	V4	V6	Spare		Inte	erface t	уре				
6 to 9			Т	EID / C	GRE Ke	у					
m to (m+3)				IPv4 a	ddress						
p to (p+15)		IPv6 address									
k to (n+4)	Thes	se octet	t(s) is/are	e prese	ent only	if explic	itly spe	cified			

Figure 8.22-1: Fully Qualified Tunnel Endpoint Identifier (F-TEID)

The following flags are coded within Octet 5:

- Bit 8 V4: If this bit is set to "1", then IPv4 address field exists in the F-TEID, otherwise the IPv4 address field is not present at all.
- Bit 7 V6: If this bit is set to "1", then IPv6 address field exists in the F-TEID, otherwise the IPv6 address field is not present at all.

At least one of V4 and V6 shall be set to "1", and both may be set to "1".

- Bit 6 Spare, shall be set to zero by the sender and ignored by the receiver.
- Bit 5 to Bit 1 Interface Type: This 5 bit wide integer can take the following values representing interface type and endpoint:
  - 0: S1-U eNodeB GTP-U interface
  - 1: S1-U SGW GTP-U interface
  - 2: S12 RNC GTP-U interface
  - 3: S12 SGW GTP-U interface
  - 4: S5/S8 SGW GTP-U interface
  - 5: S5/S8 PGW GTP-U interface

- 6: S5/S8 SGW GTP-C interface
- 7: S5/S8 PGW GTP-C interface
- 8: S5/S8 SGW PMIPv6 interface (the 32 bit GRE key is encoded in 32 bit TEID field and since alternate CoA is not used the control plane and user plane addresses are the same for PMIPv6)
- 9: S5/S8 PGW PMIPv6 interface (the 32 bit GRE key is encoded in 32 bit TEID field and the control plane and user plane addresses are the same for PMIPv6)
- 10: S11 MME GTP-C interface
- 11: S11/S4 SGW GTP-C interface
- 12: S10 MME GTP-C interface
- 13:S3 MME GTP-C interface
- 14: S3 SGSN GTP-C interface
- 15: S4 SGSN GTP-U interface
- 16: S4 SGW GTP-U interface
- 17: S4 SGSN GTP-C interface
- 18: S16 SGSN GTP-C interface
- 19: eNodeB GTP-U interface for DL data forwarding
- 20: eNodeB GTP-U interface for UL data forwarding
- 21: RNC GTP-U interface for data forwarding
- 22: SGSN GTP-U interface for data forwarding
- 23: SGW GTP-U interface for DL data forwarding
- 24: Sm MBMS GW GTP-C interface
- 25: Sn MBMS GW GTP-C interface
- 26: Sm MME GTP-C interface
- 27: Sn SGSN GTP-C interface
- 28: SGW GTP-U interface for UL data forwarding
- 29: Sn SGSN GTP-U interface

Other values of "Interface Type" are spare and reserved for future use.

Octet 6 to 9 (TEID/GRE field) represent either a TEID or a GRE key. If both IPv4 and IPv6 addresses are present in F-TEID IE, then the TEID value shall be shared by both addresses.

Octets "m to (m+3)" and/or "p to (p+15)" (IPv4 address / IPv6 address fields), if present, contain respective address values.

## 8.23 TMSI

The TMSI, unambiguously associated with a given UE and Location area, is given by:

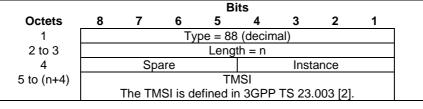


Figure 8.23-1: TMSI

# 8.24 Global CN-Id

The Global CN-Id is coded as depicted in Figure 8.24-1.

				В	its								
Octets	8	7	6	5	4	3	2	1					
1		Type = 89 (decimal)											
2 to 3		Length = n											
4		Length = n       Spare     Instance       MCC digit 2     MCC digit 1											
5		MCC	digit 2		MCC digit 1								
6		MNC	digit 3		MCC digit 3								
7		MNC	digit 2			MNC	digit 1						
8 to (n+4)		CN-Id											
. ,		The CN	I-Id is d	efined i	n 3GPF	P TS 23.	.003 [2].						

Figure 8.24-1: Global CN-Id

If an Administration decides to include only two digits in the MNC, then bits 5 to 8 of octet 6 are coded as "1111".

# 8.25 S103 PDN Data Forwarding Info (S103PDF)

The HSGW Address and GRE Key identify a GRE Tunnel towards a HSGW over S103 interface for a specific PDN connection of the UE. The EPS Bearer IDs specify the EPS Bearers which require data forwarding that belonging to this PDN connection. The number of EPS bearer Ids included is specified by the value of EPS Bearer ID Number.

The spare bits indicate unused bits, which shall be set to 0 by the sending side and which shall not be evaluated by the receiving side.

				Bi	ts							
Octets	8	7	6	5	4	3	2	1				
1			Ту	pe = 90	(decim	al)						
2 to 3				Lengt	:h = n							
4		Length = n         Spare       Instance         HSGW Address for forwarding Length = m         HSGW Address for forwarding [416]										
5												
6 to (m+5)												
(m+6)- to				GRE	Key							
(m+9)												
(m+10)			EPS E	Bearer II	D Numł	per = k						
(m+11) to		Spare EPS Bearer ID										
(m+10+k)												

Figure 8.25-1: S103 PDN Data Forwarding Info

# 8.26 S1-U Data Forwarding (S1UDF)

The Serving GW Address and Serving GW S1-U TEID consist the S1-U Tunnel information allocated by the Serving GW for an EPS Bearer identified by the EPS Bearer ID which requires data forwarding during active handover from E-UTRAN Access to cdma2000 HRPD Access.

The spare bits indicate unused bits, which shall be set to 0 by the sending side and which shall not be evaluated by the receiving side.

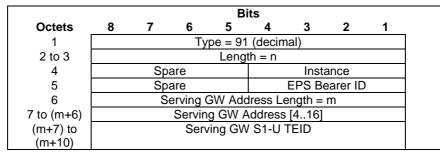


Figure 8.26-1: S1-U Data Forwarding Info

# 8.27 Delay Value

Delay Value is coded as depicted in Figure 8.27-1.

	Bits											
Octets	8	7	6	5	4	3	2	1				
1		Type = 92 (decimal)										
2 to 3		Length = n										
4		Sp	are			Inst	ance					
5	Dela	Delay Value in integer multiples of 50 millisecs, or zero										
6 to (n+4)	Thes	e octet	(s) is/ar	e prese	ent only	if explic	itly spe	cified				

Figure 8.27-1: Delay Value

Delay Value is set to zero in order to clear a previously set delay condition.

# 8.28 Bearer Context

Bearer Context is a grouped IE containing a number of other IEs. Which of those IEs are mandatory, optional or conditional and the conditions that apply are GTP message specific, and described in the corresponding subclause under clause 7.

Bearer Context may be repeated within a message with exactly the same Type and Instance values to represent a list of Bearer Contexts.

Bearer Context is coded as depicted in Table 8.28-1.

Octet 1			Bearer Context IE Type = 93 (decimal)		
Octets 2 a	and 3		Length = n		
Octet 4			Spare and Instance fields		
Informat	ion elements	Ρ	Condition / Comment	IE Type	Ins.
NOTE:			5-column format in order to match the format used in subcla		where
	the usage of	this I	E is further detailed for each specific GTP message includin	g it.	

Table 8.28-1: Bearer Context Grouped Type

# 8.29 Charging ID

The Charging ID is coded as depicted in Figure 8.29-1. It is defined in 3GPP TS 32.251[8].

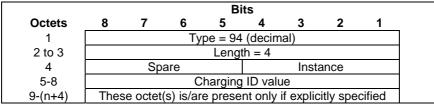


Figure 8.29-1: Charging ID

# 8.30 Charging Characteristics

The charging characteristics information element is defined in 3GPP TS 32.251 [8] and is a way of informing both the SGW and PGW of the rules for producing charging information based on operator configured triggers. For the encoding of this information element see 3GPP TS 32.298 [9].

				В	Bits							
Octets	8	7	6	5	4	3	2	1				
1		Type = 95 (decimal)										
2 to 3		Length = n										
4		Sp	are			Insta	ance					
5 to 6		Charging Characteristics value										
7 to (n+4)	Thes	e octet	(s) is/ar	e prese	nt only	if explic	itly spe	cified				

Figure 8.30-1: Charging Characteristics

# 8.31 Trace Information

Trace Information is coded as depicted in Figure 8.31-1. See 3GPP TS 32.422 [18] for details on trace related information.

				В	its						
Octets	8	7	6	5	4	3	2	1			
1			Ту	/pe = 96	6(decim	al)					
2 to 3		Length = n									
4		Spare Instance									
5		MCC	digit 2			MCC	digit 1				
6		MNC digit 3				MCC digit 3					
7		MNC			MNC	digit 1					
8 to10				Trac	e ID						
11 to 19			Т	riggerin	ig Even	ts					
20 to 21			L	_ist of N	Е Туре	S					
22		Session Trace Depth									
23 to 34			L	_ist of Ir	nterface	s					
35 to (n+4)		IP A	Address	s of Trac	ce Colle	ction E	ntity				

Figure 8.31-1: Trace Information

Octets 5 to 10 represent the Trace Reference parameter as defined in 3GPP TS 32.422 [18], clause 5.6.

Triggering Events, List of NE Types, Session Trace Depth and List of Interfaces are specified in 3GPP TS 32.422 [18]

See 3GPP TS 24.008 [5], clause 10.5.1.4, Mobile Identity, for the coding of MCC and MNC, whose values are obtained from the serving PLMN that the EM/NM is managing. If MNC is 2 digits long, bits 5 to 8 of octet 6 are coded as "1111".

# 8.32 Bearer Flags

Bearer Flags is coded as depicted in Figure 8.32-1.

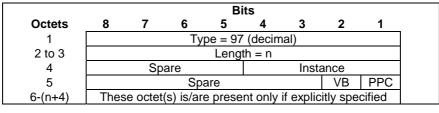


Figure 8.32-1: Bearer Flags

The following bits within Octet 5 indicate:

- Bit 1 PPC (Prohibit Payload Compression): This flag is used to determine whether an SGSN should attempt to compress the payload of user data when the users asks for it to be compressed (PPC = 0), or not (PPC = 1).
- Bit 2 VB (Voice Bearer): This flag is used to indicate a voice bearer when doing PS-to-CS SRVCC handover.

## 8.33 (void)

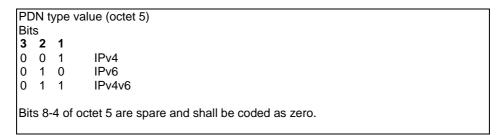
# 8.34 PDN Type

The PDN Type is coded as depicted in Figure 8.34-1.

	Bits											
Octets	8	7	6	5	4	3	2	1				
1		Type = 99 (decimal)										
2 to 3		Length = n										
4		Sp	are			Inst	ance					
5		Spare PDN Type										
6 to n+4)	Thes	These octet(s) is/are present only if explicitly specified										

Figure 8.34-1: PDN Type

Table 8.34-1: PDN Type



## 8.35 Procedure Transaction ID (PTI)

Procedure Transaction Id is coded as depicted in Figure 8.35-1. It is defined in 3GPP TS 24.301 [23], clause 9.4 and is coded as specified in 3GPP TS 24.007 [30], clause 11.2.3.1a Procedure transaction identity.

	Bits								
Octets	8	7	6	5	4	3	2	1	
1	Type = 100 (decimal)								
2 to 3	Length = n								
4	Spare			Instance					
5	Procedure Transaction ID								
6 to (n+4)	These octet(s) is/are present only if explicitly specified								

Figure 8.35-1: Procedure Transaction ID

## 8.36 DRX Parameter

DRX Parameter indicates whether the UE use DRX mode or not, this parameter is coded as depicted in Figure 839-1.

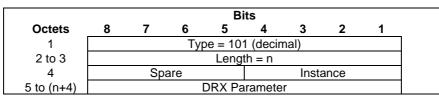


Figure 8.36-1: DRX Parameter

# 8.37 UE Network Capability

UE Network Capability is coded as depicted in Figure 8.37-1. Actual coding of the UE Network Capability field is defined in 3GPP TS 24.301 [23].

	Bits								
Octets	8	7	6	5	4	3	2	1	
1	Type = 102 (decimal)								
2 to 3	Length = n								
4	Spare Instance								
5 to (n+4)	UE Network Capability								

Figure 8.37-1: UE Network Capability

# 8.38 MM Context

The MM Context information element contains the Mobility Management, UE security parameters that are necessary to transfer over S3/S16/S10 interface.

All Spare bits are set to zeros by the sender and ignored by the receiver. Spare bits in MM Context IE shall be set to 1's before sending MM Context IE to pre-R8 SGSN.

Security Mode indicates the type of security keys (GSM/UMTS/EPS) and Authentication Vectors (quadruplets /quintuplets/triplets) that are passed to the new MME/SGSN.

The DRX parameter coding is specified in clause 10.5.5.6 of 3GPP TS 24.008 [5]. If DRXI (DRX Indicator), bit 4 of octet 5, is set to "1", then the DRX parameter field is present, otherwise its octets are not present.

Uplink/downlink Subscribed UE AMBR (Aggregate Maximum Bit Rate) is coded as Unsigned32 integer values in kbps (1000 bps) for all non-GBR bearers according to the subscription of the user. If SAMBRI (Subscribed UE AMBR Indicator), bit 1 of octet 6, is set to "1", then the Uplink/downlink Subscribed UE AMBR parameter field is present, otherwise these parameters are not present. If no Subscribed UE AMBR is received from the HSS, the SAMBRI shall be set to "0".

Uplink/downlink Used UE AMBR (Aggregate Maximum Bit Rate) is coded as Unsigned32 integer values in kbps (1000 bps) for all non-GBR bearers currently being used by the UE. If UAMBRI (Used UE AMBR Indicator), bit 2 of octet 6, is set to "1", then the Uplink/downlink Used UE AMBR parameter field is present, otherwise these parameters are not present.

The encoding of Mobile Equipment Identity (MEI) field shall be same as specified in clause 8.10 of this specification. If Length of Mobile Equipment Identity is zero, then the Mobile Equipment Identity parameter shall not be present. If the UE is emergency attached and the UE is UICCless or the IMSI is unauthenticated, Mobile Equipment Identity (MEI) shall be used as the UE identity.

The UE Network Capability coding is specified in clause 9.9.3.34 of 3GPP TS 24.301 [23]. If Length of UE Network Capability is zero, then the UE Network Capability parameter shall not be present.

The MS Network Capability coding is specified in clause 10.5.5.12 of 3GPP TS 24.008 [5]. If Length of MS Network Capability is zero, then the MS Network Capability parameter shall not be present.

The Voice Domain Preference and UE's Usage Setting coding is specified in clause 10.5.5.28 of 3GPP TS 24.008 [5]. If Length of Voice Domain Preference and UE's Usage Setting is zero, then the Voice Domain Preference and UE's Usage Setting parameter shall not be present.

Used Cipher indicates the GSM ciphering algorithm that is in use.

Used NAS Cipher indicates the EPS ciphering algorithm that is in use.

The Access restriction data is composed of UNA(UTRAN Not Allowed), GENA(GERAN Not Allowed), GANA(GAN Not Allowed), INA(I-HSPA-Evolution Not Allowed), ENA(E-UTRAN Not Allowed) and HNNA(HO-To-Non-3GPP-Access Not Allowed).

If the SGSN support it, the Higher bitrates than 16 Mbps flag shall be included in the MM Context if the source S4-SGSN has received "Higher bitrates than 16 Mbps flag" in the RANAP Initial UE Message or in RANAP Relocation Complete as defined in TS 25.413 [33] from the RNC. The S4-SGSN shall set "the Higher bitrates than 16 Mbps flag" to "1" if the RNC indicates it is "allowed" and to "0" if the RNC indicates it is "not allowed". If Length of Higher bitrates than 16 Mbps flag "from an RNC, and the Higher bitrates than 16 Mbps flag shall not be present.

As depicted in Figure 8.38-1, the GSM Key, Used Cipher and Authentication Triplets that are unused in the old SGSN shall be transmitted to the new SGSN for the GSM subscribers.

The Authentication Triplet coding is specified in Figure 8.38-7.

	Bits										
Octets	8	7	6	5	4	3	2	1			
1	Type = 103 (decimal)										
2 to 3	Length = n										
4	Spare Instance										
5	Security Mode			Spare			CKSN				
6	Num	per of T	Triplet Spare UAMB SA				-				
_							RI	RI			
7		Spare Used Cipher						ner			
8 to 15	Kc										
16 to h	Authentication Triplet [04]										
(h+1) to	DRX parameter										
(h+2)											
j to (j+3)	Uplink Subscribed UE AMBR										
(j+4) to (j+7)	Downlink Subscribed UE AMBR										
i to (i+3)	Uplink Used UE AMBR										
(i+4) to (i+7)	Downlink Used UE AMBR										
q (m. 4) ta h	Length of UE Network Capability										
(q+1) to k	UE Network Capability										
k+1	Length of MS Network Capability										
(k+2) to m m+1	MS Network Capability										
	Length of Mobile Equipment Identity (MEI)										
(m+2) to r	Mobile Equipment Identity (MEI) Spare HNNA ENA INA GANA GENA UNA										
r+1					INA	-	-	-			
r+2	Length of Voice Domain Preference and UE's Usage Setting										
(r+3) to s	Voice Domain Preference and UE's Usage Setting										
(s+1) to (n+4)	These octet(s) is/are present only if explicitly specified										

#### Figure 8.38-1: GSM Key and Triplets

As depicted in Figure 8.38-2, the UMTS Key, Used Cipher and Authentication Quintuplets that are unused in the old SGSN shall be transmitted to the new SGSN when the UMTS subscriber is attached to a GSM BSS in the old system, in case the user has a ME capable of UMTS AKA.

The Authentication Quintuplet coding is specified in Figure 8.38-8.

				Bi	ts				
Octets	8	7	6	5	4	3	2	1	
1	Type = 104 (decimal)								
2 to 3	Length = n								
4			are				ance		
5		urity M		Spare		0	CKSN/K		
6		umber			Spare		-	SAMB	
	Qı	uintuple	-				RI	RI	
7			Spare			U	sed Cip	her	
8 to 23					K				
24 to 39					K				
40 to h					Quintupl		4]		
(h+1) to				DRX pa	rameter				
(h+2)									
j to (j+3)	Uplink Subscribed UE AMBR								
(j+4) to (j+7)	Downlink Subscribed UE AMBR								
i to (i+3)	Uplink Used UE AMBR Downlink Used UE AMBR								
(j+12) to			Dowr	nink Use	ed UE A	MBK			
(i+4)					the second of the second se	an ah il	:4. /		
P k (r) (r)		L			etwork C		ity		
(q+1) to k					k Capab		:4		
k+1		L			etwork C		ity		
(k+2) to m		1 a 1a arti			k Capab				
m+1					ipment				
(m+2) to r r+1	<u></u>			ENA	nt Ident			UNA	
r+1 r+2	Spa						GENA		
1+2	Length of Voice Domain Preference and UE's Usage Setting								
(r+3) to s	Voi	ice Dor	nain Pre	eference	e and UE	E's Usa	age Set	ting	
s+1		Length	of High	ner bitra	tes than	16 M	ops flag		
s+2		Н	igher bi	trates th	nan 16 N	/lbps fl	ag		
(s+3) to	Thes	e octet	(s) is/ar	e prese	nt only i	f explic	citly spe	cified	
(n+4)									

Figure 8.38-2: UMTS Key, Used Cipher and Quintuplets

As depicted in Figure 8.38-3, the GSM Key, Used Cipher and Authentication Quintuplets that are unused in the old SGSN shall be transmitted to the new SGSN when the UMTS subscriber is attached to a GSM BSS in the old system, in case the user has a ME no capable of UMTS AKA.

The Authentication Quintuplet coding is specified in Figure 8.38-8.

				Bi	ts			
Octets	8	7	6	5	4	3	2	1
1	Type = 105 (decimal)							
2 to 3				Leng	th = n			
4			are	-			ance	
5		curity M		Spare		0	CKSN/K	-
6		lumber			Spare		-	SAMB
_	Q	uintuple	-				RI	RI
7			Spare			U	sed Cip	her
8 to 15				K	-		41	
16 to h		Α		cation C			4]	
(h+1) to				DRX pa	ramete	r		
(h+2)	Link Cuberihed LIF AMDD							
j  to  (j+3)	Uplink Subscribed UE AMBR Downlink Subscribed UE AMBR							
(j+4) to (j+7) i to (i+3)								
(i+4) to (i+7)	Uplink Used UE AMBR Downlink Used UE AMBR							
. , . ,	Length of UE Network Capability							
q (q+1) to k			-	Network			ity	
(q+1) to k		L		f MS Ne			ity	
(k+2) to m				Networl			ity	
m+1		Lenat		bile Equ			(MEI)	
(m+2) to r				quipme				
( <u>-</u> ) to 1 r+1	Sp	are	HNNA		INA		GENA	UNA
r+2				omain P				
	_0.1	g c. t	0.00 20	Set			0_00	Jugo
(r+3) to s	Vo	ice Don	nain Pre	eference	and U	E's Usa	age Set	ting
、 s+1				ner bitra				<u> </u>
s+2				trates th				
(s+3) to	Thes			e prese				cified
(n+4)				-		-		

Figure 8.38-3: GSM Key, Used Cipher and Quintuplets

As depicted in Figure 8.38-4, the UMTS Key, KSI and unused Authentication Quintuplets in the old SGSN may be transmitted to the new SGSN/MME when the UMTS subscriber is attached to UTRAN/GERAN in the old system, but it is not allowed to send quintuplets to an MME in a different serving network domain (see 3GPP TS 33.401 [12] clause 6.1.6). The MME may forward the UMTS Key, KSI and unused Authentication Quintuplets which were previously stored back to the same SGSN, for further details, refer to 3GPP TS 33.401 [12].

The Authentication Quintuplet coding is specified in Figure 8.38-8.

				Bi	ts			
Octets	8	7	6	5	4	3	2	1
1	Type = 106 (decimal)							
2 to 3				Leng	th = n			
4			are			Inst	tance	
5	Sec	curity M	ode	Spare	DRXI		KSI	
6		umber			Spare		-	SAMB
ļ	Qı	uintuple	ets				RI	RI
7					are			
8 to 23					K			
24 to 39					K			
40 to h					Quintupl	et [0	4]	
(h+1) to				DRX pa	rameter			
(h+2)								
j to (j+3)	Uplink Subscribed UE AMBR							
(j+4) to (j+7)	Downlink Subscribed UE AMBR							
i to (i+3)	Uplink Used UE AMBR							
(i+4) to (i+7)	Downlink Used UE AMBR							
q		Length of UE Network Capability						
(q+1) to k					k Capab			
k+1		L			etwork C		lity	
(k+2) to m					k Capab			
m+1					iipment l			
(m+2) to r		Ν			nt Identi			
r+1	Spa			ENA			GENA	
r+2	Leng	gth of V	oice Do	omain P	referenc	e and	UE's Us	sage
				Set	<u> </u>			
(r+3) to s	Voi				e and UE			ting
s+1					tes than			
s+2					nan 16 M			
(s+3) to	Thes	e octet	(s) is/ar	e prese	nt only if	expli	citly spe	cified
(n+4)								

Figure 8.38-4: UMTS	Key and Quintuplets
---------------------	---------------------

As depicted in Figure 8.38-5, the current EPS Security Context, a non-current EPS Security Context (if available), and unused Authentication Quadruplets in the old MME may be transmitted to the new MME. If the new MME is not in the same serving network domain then only the current EPS Security Context may be transmitted. Authentication Quintuplets shall not be transmitted to the new MME even if the old MME has the Authentication Quintuplets for this UE. The value in Number of Quintuplets field shall be set to '0'. The reasons for not sending Quintuplets are specified in 3GPP TS 33.401 [12] clause 6.1.6.

The Authentication Quintuplet and Authentication Quadruplet codings are specified in Figure 8.38-8 and Figure 8.38-9 respectively.

The value of the NAS Downlink Count shall be set to the value that shall be used to send the next NAS message.

The value of the NAS Uplink Count shall be set to the largest NAS Uplink Count that was in a successfully integrity verified NAS message.

In Figure 8.38-5, the fields for the Old EPS Security Context (i.e. octets from s to s+64) may be present only in S10 Forward Relocation Request message according to the Rules on Concurrent Running of Security Procedures, which are specified in 3GPP TS 33.401 [12]. The octets for Old EPS Security Context shall be present if the OSCI (Old Security Context Indicator), bit 1 of octet 6) is set to "1"; otherwise they shall not be present.

If NHI_old (Next Hop Indicator for old EPS Security Context), bit 1 of octet s, is set to "1", then the parameters old NH (Next Hop) and old NCC (Next Hop Chaining Count) shall be present; otherwise the octets for old NH parameter shall not be present and the value of old NCC parameter shall be ignored by the receiver.

	Bits									
Octets	8	7	6	5	4	3	2	1		
1	Type = 107 (decimal)									
2 to 3				Leng	th = n					
4			are	1			ance			
5		urity M		NHI	DRXI		KSIASME			
6		umber			umber		UAMB	OSCI		
_	-	uintuple			uadrup		RI			
7	SAMB		NAS in		U	sed NA	S Ciphe	ər		
	RI	protec	tion alg							
8 to 10				S Dowr						
11 to 13			N	AS Upl		nt				
14 to 45					SME					
46 to g			Authenti							
(g+1) to h			Authent				-]			
(h+1) to		DRX parameter								
(h+2)										
p to (p+31)	NH									
p+32	Spare NCC									
j to (j+3)	Uplink Subscribed UE AMBR									
(j+4) to (j+7)	Downlink Subscribed UE AMBR									
i to (i+3)	Uplink Used UE AMBR									
(i+4) to (i+7)		Downlink Used UE AMBR								
q		L	ength o				ty			
(q+1) to k				Networ						
k+1		L	ength o				ty			
(k+2) to m				Networ						
m+1			h of Mol							
(m+2) to r			/obile E							
r+1	Spa		HNNA		INA		GENA			
S	NHI_o Id	Spare	ol	d KSI _{AS}	ME		old NCC	)		
(s+1) to			-	old k	ASME					
(s+32)					-					
(s+33) to				old	NH					
(s+64)										
s+65	Leng	gth of V	oice Do	main P	referen	ce and	UE's Us	sage		
	Ì	-			ting			0		
(s+66) to t	Voi	ice Don	nain Pre	eference	and U	E's Usa	ige Sett	ing		
t to (n+4)			(s) is/ar							

Figure 8.38-5: EPS Security Context and Quadruplets

If NHI (Next Hop Indicator), bit 5 of octet 5, is set to "1", then the optional parameters NH (Next Hop) and NCC (Next Hop Chaining Count) are both present, otherwise their octets are not present.

As depicted in Figure 8.38-6, the old MME will derive CK' and IK' from  $K_{ASME}$  and transmit the CK' and IK' to the new SGSN. Authentication Quintuplets, if available, shall be transmitted to the SGSN if, and only if the MME received them from this SGSN earlier, according to 3GPP TS 33.401 [12] clause 6.1.5.

The value in Number of Quadruplets field shall be set to '0', if Authentication Quadruplets are not present. A key  $K_{ASME}$  shall never be transmitted to an SGSN according to 3GPP TS 33.401 [12] clause 6.4.

The Authentication Quintuplet and Authentication Quadruplet codings are specified in Figure 8.38-8 and Figure 8.38-9 respectively.

The old SGSN/MME may deliver both Authentication Quadruplets and Authentication Quintuplets it holds to the peer combo node to optimize the procedure.

				Bi	ts			
Octets	8	7	6	5	4	3	2	1
1			Тур	be = 108	3 (decin	nal)		
2 to 3				Lengt	:h = n			
4			are			Inst	tance	
5		curity M		Spare			KSIASME	
6		umber			umber			SAMB
ļ	Qı	uintuple	ets		uadrupl	et	RI	RI
7				Spa				
8 to 23				С				
24 to 39				١ŀ	-			
40 to g				cation C				
(g+1) to h				ication (		-	4]	
(h+1) to	DRX parameter							
(h+2)								
j to (j+3)	Uplink Subscribed UE AMBR							
(j+4) to (j+7)	Downlink Subscribed UE AMBR							
i to (i+3)	Uplink Used UE AMBR							
(i+4) to (i+7)		<u> </u>		link Use				
q		L		f UE Ne			lity	
(q+1) to k				Network				
k+1		L		f MS Ne			lity	
(k+2) to m		1 4		Networl				
m+1				bile Equ				
(m+2) to r				quipme				
r+1	Spa			ENA		-	GENA	_
r+2	Leng	gth of V	oice Do			ce and	UE's Us	sage
(				Set				
(r+3) to s							age Sett	
(s+1) to	Thes	e octet	(s) is/ar	e prese	nt only i	it expli	citly spe	cified
(n+4)								

#### Figure 8.38-6: UMTS Key, Quadruplets and Quintuplets

				В	its			
Octets	8	7	6	5	4	3	2	1
1 to 16				RA	ND			
17 to 20		SRES						
21 to 28				k	(c			

#### Figure 8.38-7: Authentication Triplet

				В	its			
Octets	8	7	6	5	4	3	2	1
1 to 16				RA	ND			
17				XRES	Length			
18 to m		XRES						
(m+1) to		СК						
(m+16)								
(m+17) to				I	K			
(m+32)								
m+33		AUTN Length						
(m+34) to n				AL	ITN			

#### Figure 8.38-8: Authentication Quintuplet

	Bits							
Octets	8	7	6	5	4	3	2	1
1 to 16				RA	ND			
17		XRES Length						
18 to k	XRES							
k+1		AUTN Length						
(k+2) to m		AUTN						
(m+1) to		K _{ASME}						
(m+32)								

#### Figure 8.38-9: Authentication Quadruplet

#### Table 8.38-1: Security Mode Values

Security Type	Value (Decimal)
GSM Key and Triplets	0
UMTS Key, Used Cipher and Quintuplets	1
GSM Key, Used Cipher and Quintuplets	2
UMTS Key and Quintuplets	3
EPS Security Context and Quadruplets	4
UMTS Key, Quadruplets and Quintuplets	5

#### Table 8.38-2: Used NAS Cipher Values

Cipher Algorithm	Value (Decimal)
No ciphering	0
128-EEA1	1
128-EEA2	2
EEA3	3
EEA4	4
EEA5	5
EEA6	6
EEA7	7

#### Table 8.38-3: Used Cipher Values

Cipher Algorithm	Value (Decimal)
No ciphering	0
GEA/1	1
GEA/2	2
GEA/3	3
GEA/4	4
GEA/5	5
GEA/6	6
GEA/7	7

#### Table 8.38-4: Used NAS integrity protection algorithm Values

Integrity protection Algorithm	Value (Decimal)
No integrity protection	0
128-EIA1	1
128-EIA2	2
EIA3	3
EIA4	4
EIA5	5
EIA6	6
EIA7	7

### 8.39 PDN Connection

The PDN connection is a grouped IE containing a number of other IEs and shall be coded as depicted in Table 8.39-1.

The PDN Connection IE may be repeated within a message when more than one PDN Connection is required to be sent. If so, the repeated IEs shall have exactly the same Instance values to represent a list of grouped IEs.

Octet 1			PDN Connection IE Type = 109 (decimal)							
Octets 2 a	and 3		Length = n							
Octet 4			Spare and Instance fields							
	mation	Ρ	Condition / Comment	ІЕ Туре	Ins.					
eler	nents									
NOTE:	E: This table uses a 5-column format in order to match the format used in subclauses of clause 7, whe the usage of this IE is further detailed for each specific GTP message including it.									

#### Table 8.39-1: PDN Connection Grouped Type

### 8.40 PDU Numbers

The PDU Numbers information element contains the sequence number status corresponding to a Bearer context in the old SGSN. This information element shall be sent only when acknowledged peer-to-peer LLC operation is used for the Bearer context or when the "delivery order" QoS attribute is set in the Bearer context QoS profile.

NSAPI identifies the Bearer context for which the PDU Number IE is intended.

DL GTP-U Sequence Number is the number for the next downlink GTP-U T-PDU to be sent to the UE when "delivery order" is set.

UL GTP-U Sequence Number is the number for the next uplink GTP-U T-PDU to be tunnelled to the S-GW when "delivery order" is set.

The Send N-PDU Number is used only when acknowledged peer-to-peer LLC operation is used for the Bearer context. Send N-PDU Number is the N-PDU number to be assigned by SNDCP to the next down link N-PDU received from the S-GW.

The Receive N-PDU Number is used only when acknowledged peer-to-peer LLC operation is used for the Bearer context. The Receive N-PDU Number is the N-PDU number expected by SNDCP from the next up link N-PDU to be received from the UE.

The PDU Number IE will be repeated for each Bearer Context for which this IE is required.

PDU Numbers IE is coded as depicted in Figure 8.40-1.

		Bits							
Octets	8	7	6	5	4	3	2	1	
1			Ту	be = 11	0 (decin	nal)			
2 to 3				Leng	th = n				
4		Spare Instance							
5		Spare(0 0 0 0) NSAPI					API		
6-7			DL GTF	P-U Sec	uence	Numbe	r		
8-9			UL GTF	P-U Sec	uence	Numbe	r		
10-11		Send N-PDU Number							
12-13		Receive N-PDU Number							
14 to (n+4)	Thes	e octet	(s) is/ar	e prese	nt only	if explic	itly spe	cified	

Figure 8.40-1: PDU Numbers

## 8.41 Packet TMSI (P-TMSI)

The P-TMSI, unambiguously associated with a given UE and routeing area, is given by:

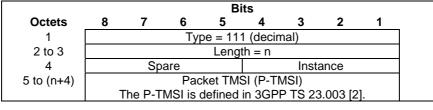


Figure 8.41-1: Packet TMSI (P-TMSI)

### 8.42 P-TMSI Signature

The content and the coding of the P-TMSI Signature information element are defined in 3GPP TS 24.008 [5].

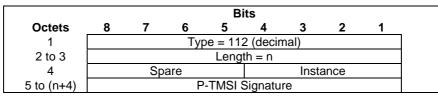


Figure 8.42-1: P-TMSI Signature

### 8.43 Hop Counter

Where Intra Domain Connection of RAN Nodes to Multiple CN Node is applied, the Hop Counter may be used to prevent endless loops when relaying Identification Request messages and Context Request messages. The maximum value is operator specific and shall not be lower than 1.

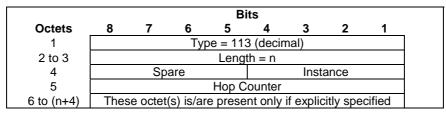


Figure 8.43-1: Hop Counter

## 8.44 UE Time Zone

UE Time Zone is used to indicate the offset between universal time and local time in steps of 15 minutes of where the UE currently resides. The "Time Zone" field uses the same format as the "Time Zone" IE in 3GPP TS 24.008 [5].

UE Time Zone is coded as this is depicted in Figure 8.44-1. The value of the Time Zone field represents the time zone adjusted for daylight saving time. The value of the Daylight Saving Time field specifies the adjustment that has been made.

The spare bits indicate unused bits, which shall be set to 0 by the sending side and which shall not be evaluated by the receiving side.

	Bits							
Octets	8	7	6	5	4	3	2	1
1			Ту	pe = 11	4 (decir	nal)		
2 to 3		Length = n						
4		Spare Instance						
5				Time	Zone			
6		Spare Daylight						/light
		Saving Time						
7 to (n+4)	Thes	se octet	(s) is/ar	e prese	ent only	if expli	citly spe	cified

Figure 8.44-1: UE Time Zone

Table 8.44-2 Possible values for the "Daylight Saving Time" field and their meanings.

Daylight Saving Time	Value (binary)		
	Bit 2	Bit 1	
No adjustment for Daylight Saving Time	0	0	
+1 hour adjustment for Daylight Saving Time	0	1	
+2 hours adjustment for Daylight Saving Time	1	0	
Spare	1	1	

## 8.45 Trace Reference

Trace Reference shall be coded as depicted in Figure 8.45-1. See 3GPP TS 32.422 [18], clause 5.6, for the definition of Trace Reference.

See 3GPP TS 24.008 [5], clause 10.5.1.4, Mobile Identity, for the coding of MCC and MNC, whose values are obtained from the serving PLMN that the EM/NM is managing. If MNC is 2 digits long, bits 5 to 8 of octet 6 are coded as "1111".

		Bits							
Octets	8	8 7 6 5 4 3 2 1							
1			Ту	be = 11	5 (decir	nal)			
2 to 3				Leng	th = 6				
4		Sp	are		Instance				
5		MCC	digit 2		MCC digit 1				
6		MNC	digit 3			MCC	digit 3		
7		MNC digit 2 MNC digit 1							
8 to10				Tra	ce ID				

Figure 8.45-1: Trace Reference

## 8.46 Complete Request Message

The Complete Request Message is coded as depicted in Figure 8.46-1.

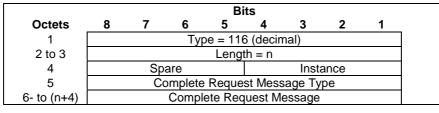


Figure 8.46-1: Complete Request Message

Complete Request Message type values are specified in Table 8.46-1.

#### Table 8.46-1: Complete Request Message type values and their meanings

Location Types	Values (Decimal)
Complete Attach Request Message	0
Complete TAU Request Message	1
<spare></spare>	2-255

### 8.47 GUTI

The GUTI is coded as depicted in Figure 8.47-1.

	Bits								
Octets	8	8 7 6 5 4 3 2 1							
1			Ту	oe = 11	7 (decir	nal)			
2 to 3				Leng	th = n				
4		Sp	are			Inst	ance		
5		MCC	digit 2		MCC digit 1				
6		MNC	digit 3		MCC digit 3				
7		MNC	digit 2			MNC	digit 1		
8 to 9				MME (	Group IE	)			
10	MME Code								
11 to (n+4)				M-	ſMSI				

Figure 8.47-1: GUTI

If an Administration decides to include only two digits in the MNC, then bits 5 to 8 of octet 6 are coded as "1111".

## 8.48 Fully Qualified Container (F-Container)

Fully Qualified Container (F-TEID) is coded as depicted in Figure 8.48-1.

All Spare bits are set to zeros by the sender and ignored by the receiver. If the F-Container field is constructed from the received container in the message on the Iu-PS or S1-AP interface, the F-Container field shall be encoded as the content part (excluding IE-ID, criticality, pad and length part) of corresponding parameter.

	Bits							
Octets	8 7 6 5 4 3 2 1							
1			Тур	be = 11	8 (decir	nal)		
2 to 3	Length = n							
4		Sp	are			Insta	ance	
5	Spare Container Type							
6 to (n+4)			F	-Conta	iner fiel	d		

Figure 8.48-1: Full Qualified Container (F-Container)

The Container Type is coded as below:

- If this field is set to 1, then the F-Container field present the UTRAN transparent container, which contains ASN.1/PER encoded binary value of a transparent container parameter (e.g. "Target RNC to Source RNC Transparent Container") as specified in 3GPP TS 25.413 [33].
- If this field is set to 2, then the F-Container field present the BSS container.
- If this field is set to 3, then the F-Container field present the E-UTRAN transparent container, which contains ASN.1/PER encoded binary value of a transparent container parameter (e.g. "Target eNB to Source eNB Transparent Container" as specified in 3GPP TS 36.413 [10].

The BSS Container IE in the Bearer Context IE in Forward Relocation Request and Context Response messages is coded as depicted in Figure 8.48-2.

				Bi	its			
Octets	8	7	6	5	4	3	2	1
6		Spare PHX SAPI RP PFI						
а		Packet Flow ID						
b		SA	١٩		Spare	Rad	dio Pric	ority
С	XiD parameters length							
d to n				XiD par	ameters	6		

Figure 8.48-2: BSS Container

The flags PFI, RP, SAPI and PHX in octet 6 indicate the corresponding type of parameter (Packet FlowID, Radio Priority, SAPI and PS handover XID parameters) shall be present in a respective field or not. If one of these flags is set to "0", the corresponding field shall not be present at all. The Spare bit shall be set to zero by the sender and ignored by the receiver.

If PFI flag is set, Packet Flow ID shall be present in Octet a.

If RP flag is set, Radio Priority shall be present in Octet b.

If SAPI flag is set, SAPI shall be present in Octet b.

If PHX flag is set:

- XiD parameters length is present in Octet c.
- XiD parameters are present in Octet d to n.

## 8.49 Fully Qualified Cause (F-Cause)

Fully Qualified Cause (F- Cause) is coded as depicted in Figure 8.49-1.

	Bits							
Octets	8	7	6	5	4	3	2	1
1			Тур	be = 11	9 (decir	nal)		
2 to 3		Length = n						
4		Sp	are			Inst	ance	
5		Spare Cause Type						
6 to (n+4)		F-Cause field						

Figure 8.49-1: Full Qualified Cause (F-Cause)

The value of Instance field of the F-Cause IE in a GTPv2 message shall indicate whether the F-Cause field contains RANAP Cause, BSSGP Cause or RAN Cause. If the F-Cause field contains RAN Cause, the Cause Type field shall contain the RAN cause subcategory as specified in 3GPP TS 36.413 [10] and it shall be encoded as in Table 8.49-1. If the F-Cause field contains BSSGP Cause or RANAP Cause, the Cause Type field shall be ignored by the receiver.

All spare bits shall be set to zeros by the sender and ignored by the receiver.

F-Cause field is coded as follows:

- For RANAP Cause, the F-Cause field contains the cause as defined in clause 9.2.1.4 in 3GPP TS 25.413 [33]. The value of F-Cause field (which has a range of 1..512) is transferred over the Iu interface and encoded into two octet as binary integer.
- For BSSGP Cause, the F-Cause field contains the cause as defined in clause 11.3.8 in 3GPP TS 48.018 [34]. The value of F-Cause field (which has a range of 0..255) is transferred over the Gb interface and encoded into one octet as binary integer.
- For RAN Cause, the F-Cause field contains the cause as defined in clause 9.2.1.3 in 3GPP TS 36.413 [10]. The value of F-Cause field (and the associated RAN cause subcategory) is transferred over the S1-AP interface and encoded into one octet as binary integer.

Cause Type	Values (Decimal)
Radio Network Layer	0
Transport Layer	1
NAS	2
Protocol	3
Miscellaneous	4
<spare></spare>	5 to15

Table 8.49-1: Cause	e Type v	alues and	their meanings
---------------------	----------	-----------	----------------

## 8.50 Selected PLMN ID

The Selected PLMN ID IE contains the core network operator selected for the UE in a shared network. Octets 5-7 shall be encoded as the content part of the "Selected PLMN Identity" parameter in 3GPP TS 36.413 [10].

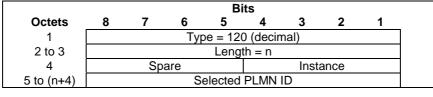


Figure 8.50-1: Selected PLMN ID

## 8.51 Target Identification

The Target Identification information element is coded as depicted in Figure 8.51-1.

				В	its			
Octets	8	7	6	5	4	3	2	1
1		Type = 121 (decimal)						
2 to 3		Length = n						
4		Spare Instance						
5		Target Type						
6 to (n+4)				Targ	jet ID			

Figure 8.51-1: Target Identification

Target Type values are specified in Table 8.51-1.

The Target Type is RNC ID for SRNS relocation procedure, handover to UTRAN and RAN Information Relay towards UTRAN or GERAN operating in GERAN Iu mode. In this case the "Target ID" field shall be encoded as specified in Figure 8.51-1a below. The ASN.1/PER encoding of the "Target RNC-ID" part of the "Target ID" parameter is specified in 3GPP TS 25.413 [33]. The preamble of the "Target RNC-ID" (numerical value of e.g. 0x20) shall not be included into octets 6 to (n+4). Also, the optional "iE-Extensions" parameter shall not be included into the GTP IE.

		Bits							
Octets	8	7	6	5	4	3	2	1	
6		MCC	digit 2			MCC	digit 1		
7		MNC	digit 3		MCC digit 3				
8	MNC digit 2				MNC digit 1				
9 to 10	LÁC								
11		RAC (see NOTE)							
12 to 13	RNC-ID								
a to (a+1)			Extend	led RN	C-ID (o	ptional)			

Figure 8.51-1a: Target ID for Type RNC ID

If only two digits are included in the MNC, then bits 5 to 8 of octet 7 (MNC digit 3) shall be coded as "1111".

The location area code (LAC) consists of 2 octets. Bit 8 of octet 9 is the most significant bit and bit 1 of octet 10 is the least significant bit. The coding of the location area code is the responsibility of each administration. Coding using full hexadecimal representation shall be used.

The RNC-ID consists of 2 octets and contains 12 bits long value (see 3GPP TS 25.413 [7]). Bit 4 of octet 12 is the most significant bit and bit 1 of octet 13 is the least significant bit (bits 8 to 5 of octet 12 are set to 0). The coding of the RNC-ID is the responsibility of each administration. Coding using full hexadecimal representation shall be used.

If the optional Extended RNC-ID is not included, then the length variable 'n' = 8 and the overall length of the IE is 13 octets. Otherwise, 'n' = 10 and the overall length of the IE is 15 octets.

NOTE: In the "TargetRNC-ID" ASN.1 type definition in 3GPP TS 25.413 [7] the "RAC" parameter is marked as optional. RAC is however always available at an SGSN/MME when it sends the RAC in e.g. a GTPv2 Forward Relocation Request message.

If the optional Extended RNC-ID is included, then the receiver shall ignore the RNC-ID (see 3GPP TS 25.413 [7]).

The Target Type is Macro eNodeB ID for handover to E-UTRAN Macro eNodeB and RAN Information Relay towards E-UTRAN. In this case the coding of the Target ID field shall be coded as depicted in Figure 8.51-2.

	Bits								
Octets	8	7	6	5	4	3	2	1	
6		MCC	digit 2			MCC	digit 1		
7	MNC digit 3				MCC digit 3				
8	MNC digit 2				MNC digit 1				
9	Spare				Macro eNodeB ID				
10 to 11	Macro eNodeB ID								
12 to 13		Tracking Area Code (TAC)							

Figure 8.51-2: Target ID for Type Macro eNodeB

The Macro eNodeB ID consists of 20 bits. Bit 4 of Octet 9 is the most significant bit and bit 1 of Octet 11 is the least significant bit. The coding of the Macro eNodeB ID is the responsibility of each administration. Coding using full hexadecimal representation shall be used.

The Target Type is Home eNodeB ID for handover to E-UTRAN Home eNodeB. In this case the coding of the Target ID field shall be coded as depicted in Figure 8.51-3.

		Bits							
Octets	8	7	6	5	4	3	2	1	
6		MCC	digit 2		MCC digit 1				
7	MNC digit 3				MCC digit 3				
8	MNC digit 2			MNC digit 1					
9		Sp	are		Home eNodeB ID				
10 to 12	Home eNodeB ID								
13 to 14			Tracki	ng Are	a Code	(TAC)			

#### Figure 8.51-3: Target ID for Type Home eNodeB

The Home eNodeB ID consists of 28 bits. See 3GPP TS 36.413 [10]. Bit 4 of Octet 9 is the most significant bit and bit 1 of Octet 12 is the least significant bit. The coding of the Home eNodeB ID is the responsibility of each administration. Coding using full hexadecimal representation shall be used.

The Target Type is Cell Identifier for handover to GERAN and RAN Information Relay towards GERAN. In this case the coding of the Target ID field shall be same as the Octets 3 to 10 of the Cell Identifier IEI in 3GPP TS 48.018 [34].

Target Types	Values (Decimal)
RNC ID	0
Macro eNodeB ID	1
Cell Identifier	2
Home eNodeB ID	3
<spare></spare>	4 to 255

## 8.52 (void)

#### Packet Flow ID 8.53

The Packet Flow Id information element contains the packet flow identifier assigned to an EPS Bearer context as identified by EPS Bearer ID.

The spare bits 8 to 5 in octet 5 indicate unused bits, which shall be set to 0 by the sending side and which shall not be evaluated by the receiving side.

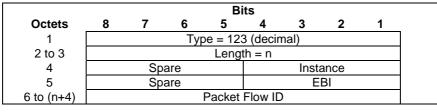


Figure 8.53-1: Packet Flow ID

## 8.54 RAB Context

The RAB Context shall be coded as is depicted in Figure 8.54-1.

	Bits								
Octets	8	7	6	5	4	3	2	1	
1			Тур	be = 12	4 (decin	nal)			
2 to 3		Length = 9							
4	Spare				Inst	ance			
5	Spare				NSAPI				
6 to 7	DL GTP-U Sequence Number								
8 to 9	UL GTP-U Sequence Number								
10 to 11	DL PDCP Sequence Number								
12 to 13			UL PD	CP Seq	uence l	Number			

Figure 8.54-1: RAB Context

The RAB Context IE may be repeated within a message with exactly the same Type and Instance to represent a list.

The RAB context information element contains sequence number status for one RAB in RNC, which corresponds to one PDP context. The RAB contexts are transferred between the RNCs via the SGSNs at inter SGSN hard handover.

NSAPI identifies the PDP context and the associated RAB for which the RAB context IE is intended.

DL GTP-U Sequence Number is the number for the next downlink GTP-U T-PDU to be sent to the UE.

UL GTP-U Sequence Number is the number for the next uplink GTP-U T-PDU to be tunnelled to the SGW.

DL PDCP Sequence Number is the number for the next downlink PDCP-PDU to be sent to the UE.

UL PDCP Sequence Number is the number for the next uplink PDCP-PDU to be received from the UE.

## 8.55 Source RNC PDCP context info

The purpose of the Source RNC PDCP context info IE is to transfer RNC PDCP context information from a source RNC to a target RNC during an SRNS relocation.

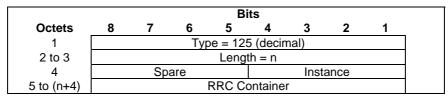


Figure 8.55-1: Source RNC PDCP context info

### 8.56 UDP Source Port Number

UDP Source Port Number is coded as depicted in Figure 8.56-1.

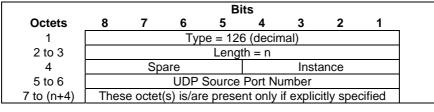


Figure 8.56-1: UDP Source Port Number

## 8.57 APN Restriction

The APN Restriction information element contains an unsigned integer value indicating the level of restriction imposed on EPS Bearer Contexts created to the associated APN.

The APN Restriction IE is coded as depicted in Figure 8.57-1:

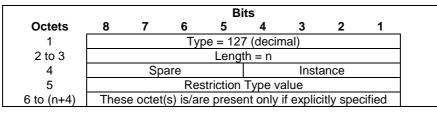


Figure 8.57-1: APN Restriction Type Information Element

An APN Restriction value may be configured for each APN in the PGW. It is used to determine, on a per UE basis, whether it is allowed to establish EPS bearers to other APNs.

Maximum APN Restriction Value	Type of APN	Application Example	APN Restriction Value allowed to be established
0	No Existing Con	texts or Restriction	All
1	Public-1	MMS	1, 2, 3
2	Public-2	Internet	1, 2
3	Private-1	Corporate (e.g. who use MMS)	1
4	Private-2	Corporate (e.g. who do not use MMS)	None

Table 8.57-1: Valid Combinations of APN Restriction

## 8.58 Selection Mode

The Selection mode information element indicates the origin of the APN in the message.

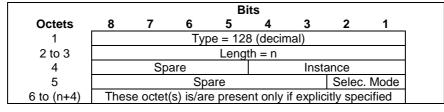


Figure 8.58-1: Selection Mode Information Element

Selection mode value	Value (Decimal)
MS or network provided APN, subscribed verified	0
MS provided APN, subscription not verified	1
Network provided APN, subscription not verified	2
For future use. Shall not be sent. If received, shall be interpreted as the value "2".	3

Table 8.58-1: Selection Mode Values

### 8.59 Source Identification

The Source Identification information element is coded as depicted in Figure 8.59-1.

	Bits							
Octets	8	7	6	5	4	3	2	1
1		Type = 129 (decimal)						
2 to 3		Length = n						
4		Spare Instance						
5 to 12		Target Cell ID						
13		Source Type						
14 to (n+4)				Sour	ce ID			

Figure 8.59-1: Source Identification

The Target Cell ID shall be same as the Octets 3 to 10 of the Cell Identifier IEI in 3GPP TS 48.018 [34].

Source Type values are specified in Table 8.59-1.

The Source Type is Cell ID for PS handover from GERAN A/Gb mode. In this case the coding of the Source ID field shall be same as the Octets 3 to 10 of the Cell Identifier IEI in 3GPP TS 48.018 [34].

The Source Type is RNC ID for PS handover from GERAN Iu mode or for inter-RAT handover from UTRAN. In this case the Source ID field shall be encoded as the Source RNC-ID part of the "Source ID" parameter in 3GPP TS 25.413 [33]. Therefore, ASN.1/PER encoded binary value of the "Source RNC ID" shall be copied into octets 14 to (n+4).

Table 8.59-1: Source Type values and their meanings

Source Types	Values (Decimal)					
Cell ID	0					
RNC ID	1					
reserved (NOTE)	2					
<spare></spare>	3-255					
NOTE: This value was allocated in an earlier version of the protocol and shall not be used.						

#### 8.60 (void)

## 8.61 Change Reporting Action

Change Reporting Action IE is coded as depicted in Figure 8.61-1.

	Bits									
Octets	8	7	6	5	4	3	2	1		
1		Type = 131 (decimal)								
2 to 3	Length = n									
4	Spare Instance									
5 to (n+4)				Act	ion					

Figure 8.61-1: Change Reporting Action

Action	Value (Decimal)
Stop Reporting	0
Start Reporting CGI/SAI	1
Start Reporting RAI	2
Start Reporting TAI	3
Start Reporting ECGI	4
Start Reporting CGI/SAI and RAI	5
Start Reporting TAI and ECGI	6
<spare></spare>	7-255

Table 8.61-1: Action values

Stop Reporting stops all reporting action types.

#### 8.62 Fully qualified PDN Connection Set Identifier (FQ-CSID)

A fully qualified PDN Connection Set Identifier (FQ-CSID) identifies a set of PDN connections belonging to an arbitrary number of UEs on a MME, SGW or PGW. The FQ-CSID is used on S5, S8 and S11 interfaces.

				В	its							
Octets	8	7	6	5	4	3	2	1				
1		Type = 132 (decimal)										
2 to -3		Length = n										
4		Sp	are			Inst	ance					
5		Node-I	D Type		Nu	mber of	CSIDs	= m				
6 to p		Node-ID										
(p+1) to (p+2)		First PDN Connection Set Identifier (CSID)										
p+3) to (p+4)	5	Second PDN Connection Set Identifier (CSID)										
q to q+1		m-th PDN Connection Set Identifier (CSID)										
(q+2) to (n+4)	Thes	se octet	(s) is/ar	e prese	ent only	if explic	itly spe	cified				

The size of CSID is two octets. The FQ-CSID is coded as follows:

Figure 8.62-1: FQ-CSID

Where Node-ID Type values are:

- 0 indicates that Node-ID is a global unicast IPv4 address and p = 9.
- 1 indicates that Node-ID is a global unicast IPv6 address and p = 21.
- 2 indicates that Node-ID is a 4 octets long field with a 32 bit value stored in network order, and p= 9. The coding of the field is specified below:
- Most significant 20 bits are the binary encoded value of (MCC * 1000 + MNC).
- Least significant 12 bits is a 12 bit integer assigned by an operator to an MME, SGW or PGW. Other values of Node-ID Type are reserved.

Values of Number of CSID other than 1 are only employed in the Delete PDN Connection Set Request and Response.

The node that creates the FQ-CSID, (i.e. MME for MME FQ-CSID, SGW for SGW FQ-CSID, and PGW for PGW FQ-CSID), is responsible for making sure the Node-ID is globally unique and the CSID value is unique within that node.

When a FQ-CSID is stored by a receiving node, it is stored on a PDN basis even for messages impacting only one bearer (i.e. Create Bearer Request). See 3GPP TS 23.007 [17] for further details on the CSID and what specific requirements are placed on the PGW, SGW and MME.

#### 8.63 Channel needed

The Channel needed shall be coded as depicted in Figure 8.63-1. Channel needed is coded as the IEI part and the value part of the Channel Needed IE defined in 3GPP TS 44.018[28]

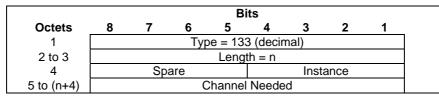


Figure 8.63-1: Channel needed

#### 8.64 eMLPP Priority

The eMLPP-Priority shall be coded as depicted in Figure 8.64-1. The eMLPP Priority is coded as the value part of the eMLPP-Priority IE defined in 3GPP TS 48.008 [29] (not including 3GPP TS 48.008 IEI and 3GPP TS 48.008 [29] length indicator).

	Bits									
Octets	8	7	6	5	4	3	2	1		
1			Тур	be = 13	4 (decir	nal)				
2 to 3				Leng	th = n					
4	Spare Instance									
5 to (n+4)				eMLPP	-Priority	/				

Figure 8.64-1: eMLPP Priority

## 8.65 Node Type

Node Type is coded as this is depicted in Figure 8.65-1.

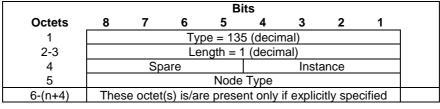


Figure 8.65-1: Node Type

Node type values are specified in Table 8.65-1.

Table 8. 65-1: Node Type values

Node Types	Values (Decimal)
MME	0
SGSN	1
<spare></spare>	2-255

## 8.66 Fully Qualified Domain Name (FQDN)

Fully Qualified Domain Name (FQDN) is coded as depicted in Figure 8.66-1.

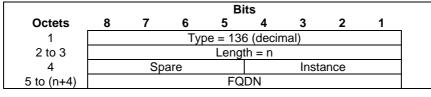


Figure 8.66-1: Fully Qualified Domain Name (FQDN)

The FQDN field encoding shall be identical to the encoding of a FQDN within a DNS message of section 3.1 of IETF RFC 1035 [31] but excluding the trailing zero byte.

NOTE 1: The FQDN field in the IE is not encoded as a dotted string as commonly used in DNS master zone files.

A "PGW node name" IE in S3/S10/S16 GTP messages shall be a PGW host name as per subclause 4.3.2 of 3GPP TS 29.303 [32] when the PGW FQDN IE is populated from 3GPP TS 29.303 [32] procedures. Specifically, the first DNS label is either "topon" or "topoff", and the canonical node name of the PGW starts at the third label. The same rules apply to "SGW node name" IE on S3/S10/S16.

NOTE 2: The constraint of subclause 4.3.2 of 3GPP TS 29.303 format is on populating the IE by 3GPP nodes for 3GPP nodes, the receiver shall not reject an IE that is otherwise correctly formatted since the IE might be populated for a non-3GPP node.

### 8.67 Private Extension

Private Extension is coded as depicted in Figure 8.Figure 8.67-1.

Enterprise ID can be found at IANA web site (http://www.iana.org/assignments/enterprise-numbers).

	Bits								
Octets	8	7	6	5	4	3	2	1	
1			Ту	oe = 25	5 (decir	nal)			
2 to 3	Length = n								
4		Sp	are			Inst	ance		
5 to 6	Enterprise ID								
7 to (n+4)			F	Proprieta	ary valu	е			

Figure 8.67-1. Private Extension

## 8.68 Transaction Identifier (TI)

Transaction Identifier is coded as depicted in Figure 8.68-1. It is defined in 3GPP TS 24.301 [23], clause 9.9.4.17 and is coded as specified in 3GPP TS 24.007 [30], clause 11.2.3.1.3 Transaction identifier.

				_	_					
	Bits									
Octets	8	7	6	5	4	3	2	1		
1		Type = 137 (decimal)								
2 to 3				Leng	th = n					
4		Spare Instance								
5 to (n+4)			Tra	ansactio	n Ident	ifier				

Figure 8.68-1: Transaction Identifier

### 8.69 MBMS Session Duration

The MBMS Session Duration is defined in 3GPP TS 23.246 [37]. The MBMS Session Duration information element indicates the estimated session duration of the MBMS service data transmission if available. The payload shall be encoded as per the MBMS-Session-Duration AVP defined in 3GPP TS 29.061 [38], excluding the AVP Header fields (as defined in IETF RFC 3588 [39], section 4.1).

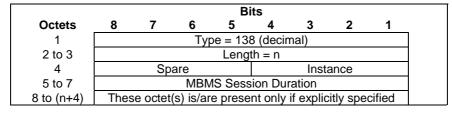


Figure 8.69-1: MBMS Session Duration

## 8.70 MBMS Service Area

The MBMS Service Area is defined in 3GPP TS 23.246 [37]. The MBMS Service Area information element indicates the area over which the Multimedia Broadcast Multicast Service is to be distributed. The payload shall be encoded as per the MBMS-Service-Area AVP defined in 3GPP TS 29.061 [38], excluding the AVP Header fields (as defined in IETF RFC 3588 [39], section 4.1).

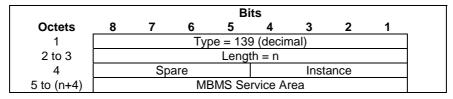


Figure 8.70-1: MBMS Service Area

## 8.71 MBMS Session Identifier

The MBMS Session Identifier information element contains a Session Identifier allocated by the BM-SC. The MBMS Session Identifier value part consists of 1 octet. The content and the coding are defined in 3GPP TS 29.061 [38].

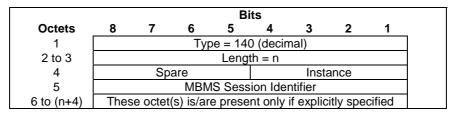


Figure 8.71-1: MBMS Session Identifier

## 8.72 MBMS Flow Identifier

The MBMS Flow Identifier is defined in 3GPP TS 23.246 [37]. In broadcast mode, the MBMS Flow Identifier information element is included in MBMS Session Management messages to differentiate the different sub-sessions of an MBMS user service (identified by the TMGI) providing location-dependent content. The payload shall be encoded as per the MBMS-Flow-Identifier AVP defined in 3GPP TS 29.061 [38], excluding the AVP Header fields (as defined in IETF RFC 3588 [39], section 4.1).

		Bits									
Octets	8	7	6	5	4	3	2	1			
1		Type = 141 (decimal)									
2 to 3		Length = n									
4		Sp	are		Instance						
5 to 6		MBMS Flow Identifer									
7 to (n+4)	Thes	e octet	(s) is/ar	e prese	nt only	if explic	itly spe	cified			

Figure 8.72-1: MBMS Flow Identifier

## 8.73 MBMS IP Multicast Distribution

The MBMS IP Multicast Distribution IE is sent by the MBMS GW to the MME/SGSN in the MBMS Session Start Request. Source Specific Multicasting is used according to IETF RFC 4607 [40].

The IP Multicast Distribution Address and the IP Multicast Source Address fields contain the IPv4 or IPv6 address as defined in 3GPP TS 23.003 [2]. The Address Type and Address Length fields from 3GPP TS 23.003 [2] shall be included in each field.

MBMS HC Indicator represents an indication if header compression should be used for MBMS user plane data. The values are defined in 3GPP TS 25.413 [33].

		Bits									
Octets	8	7	6	5	4	3	2	1			
1		Type = 142 (decimal)									
2 to 3				Leng	gth=n						
4		Sp	are			Insta	ance				
5 to 8		Common Tunnel Endpoint Identifier Data									
9 to k	I	P Multic	ast Dis	tributior	Addre	ss (IPv4	or IPv6	6)			
(k+1) to		IP Mult	icast S	ource A	ddress	(IPv4 c	or IPv6)				
(m+3)		· · · · · · · · · · · · · · · · · · ·									
m+4		MBMS HC Indicator									
(m+5) to	Thes	These octet(s) is/are present only if explicitly specified									
(n+4)											

Figure 8.73-1: MBMS IP Multicast Distribution

## 8.74 MBMS Distribution Acknowledge

The MBMS Distribution Acknowledge IE is sent by the SGSN to the MBMS GW in the MBMS Session Start Response and MBMS Session Update Response. It is used by the MBMS GW to decide if an IP Multicast Distribution user plane shall be established, or a normal point-to-point user plane, or both.

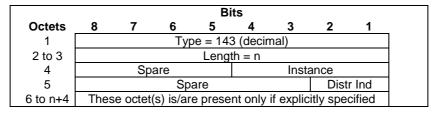


Figure 8.74-1: MBMS Distribution Acknowledge

Table 8.74-1:	Distribution	Indication	values
---------------	--------------	------------	--------

Distribution Indication	Value (Decimal)
No RNCs have accepted IP multicast distribution	0
All RNCs have accepted IP multicast distribution	1
Some RNCs have accepted IP multicast distribution	2
Spare. For future use.	3

## 8.75 User CSG Information (UCI)

User CSG Information (UCI) is coded as depicted in Figure 8.75-1. The CSG ID is defined in 3GPP TS 23.003 [2].

	Bits									
Octets	87	6	5	4	3	2	1			
1		Type = 145								
2 to 3			Leng	th = n						
4	Sp	are			Insta	ance				
5	MCC	digit 2		MCC digit 1						
6	MNC	digit 3		MCC digit 3						
7	MNC	digit 2		MNC digit 1						
8		spare		CSG ID						
9 to11			CS	g id						
12	Access mode spare LCSG CM									
13 to (n+4)	These octet	(s) is/ar	e prese	nt only	if explic	itly spea	cified			

Figure 8.75-1: User CSG Information

For two digits in the MNC, bits 5 to 8 of octet 6 are coded as "1111".

The CSG ID consists of 4 octets. Bit 3 of Octet 8 is the most significant bit and bit 1 of Octet 11 is the least significant bit. The coding of the CSG ID is the responsibility of the operator that allocates the CSG ID by administrative means. Coding using full hexadecimal representation shall be used.

Access mode values are specified in Table 8.75-1.

Table 8.75-1: Access mode values and their meanings

Access Mode	Values (Decimal)
Closed Mode	0
Hybrid Mode	1
Reserved	2-3

Leave CSG flag (LCSG) shall be set to "1" if UE leaves CSG cell/Hybrid cell, and in this case, the receiving node shall ignore the rest information in the IE.

CSG Membership Indication (CMI) values are specified in Table 8.75-2. CMI shall be included in the User CSG Information if the Access mode is Hybrid Mode. For the other values of Access Mode, the CMI shall be set to 0 by the sender and ignored by the receiver.

Table 8.75-2: CSG Membership indication (CMI)

СМІ	Values (Decimal)
Non CSG membership	0
CSG membership	1

## 8.76 CSG Information Reporting Action

CSG Information Reporting Action is coded as depicted in Figure 8.76-1.

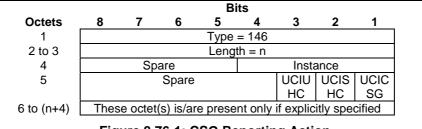


Figure 8.76-1: CSG Reporting Action

The following bits within Octet 5 shall indicate:

• Bit 1 – UCICSG: When set to "1", shall indicate to start reporting User CSG Info when the UE enters/leaves/access through the CSG Cell.

- Bit 2 UCISHC: When set to "1", shall indicate to start reporting User CSG Info when the UE enters/leaves/access through Subscribed Hybrid Cell.
- Bit 3 UCIUHC: When set to "1", shall indicate to start Reporting User CSG Info when the UE enters/leaves/access through Unsubscribed Hybrid Cell.

All the bits 1 to 3 shall be set to 0 to stop reporting User CSG Info.

### 8.77 RFSP Index

Index to RAT/Frequency Selection Priority (RFSP Index) is coded as depicted in Figure 8.77-1. It is defined in 3GPP TS 36.413 [10] as Subscriber Profile ID for RAT/Frequency priority (SPIRFP). The SPIRFP is an integer between 1 and 256, which requires two octets.

				В	its			
Octets	8	7	6	5	4	3	2	1
1			Тур	be = 14	4 (decir	nal)		
2 to 3				Leng	th = 2			
4		Spa	are			Inst	ance	
5 to 6				RFSF	Index			

Figure 8.77-1. RFSP Index

## 8.78 CSG ID

CSG ID is coded as depicted in Figure 8.78-1. The CSG ID is defined in 3GPP TS 23.003 [2].

				В	its				
Octets	8	7	6	5	4	3	2	1	
1		Type = 147							
2 to 3				Leng	th = n				
4		Sp	are			Inst	ance		
5			Spare				CSG ID	)	
6 to 8		CSG ID							
9 to (n+4)	Thes	se octet	(s) is/aı	re prese	ent only i	f explic	itly spe	cified	

Figure 8.78-1: CSG ID

The CSG ID consists of 4 octets. Bit 3 of Octet 4 is the most significant bit and bit 1 of Octet 7 is the least significant bit. The coding of the CSG ID is the responsibility of the operator that allocates the CSG ID by administrative means. Coding using full hexadecimal representation shall be used.

## 8.79 CSG Membership Indication (CMI)

CSG Membership Indication is coded as depicted in Figure 8.79-1.

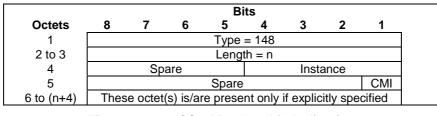


Figure 8.79-1: CSG Membership Indication

CSG Membership Indication (CMI) values are specified in Table 8.79-2.

#### Table 8.79-2: CSG Membership indication (CMI)

СМІ	Values (Decimal)
CSG membership	0
Non CSG membership	1

## 8.80 Service indicator

Service indicator is coded as depicted in Figure 8.80-1.

				В	its				
Octets	8	7	6	5	4	3	2	1	
1			Ту	pe = 14	9 (decir	nal)			
2 to 3				Leng	th = 1				
4	Spare Instance								
5			;	Service	indicate	or			

#### Figure 8.80-1. Service indicator

Service indicator values are specified in Table 8.80-1.

 Table 8.80-1: Service indicator values

Service indicator	Values (Decimal)
<spare></spare>	0
CS call indicator	1
SMS indicator	2
<spare></spare>	3-255

## 8.81 Detach Type

Detach Type is coded as depicted in Figure 8.81-1.

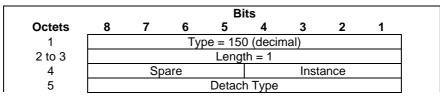


Figure 8.81-1: Detach Type

Table 8.81-1: Detach Type values

Detach Types	Values (Decimal)
<reserved></reserved>	0
PS Detach	1
Combined PS/CS Detach	2
<spare></spare>	3-255

#### 8.82 Local Distinguished Name (LDN)

Represents the Local Distinguished Name (LDN) of the network element (see 3GPP TS 32.423 [44]).

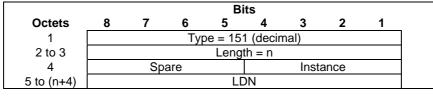


Figure 8.82-1: Local Distinguished Name (LDN)

The LDN field consists of 1 up to a maximum of 400 ASCII characters, i.e., from 1 up to a maximum of 400 octets.

## 8.83 (void)

### 8.84 MBMS Time to Data Transfer

The MBMS Time to Data Transfer indicates the minimum time occurring between the transmission of the MBMS SESSION START REQUEST message and the actual start of the data transfer. It is coded as shown in figure 8.84-1. Octet 5 is coded as the value part of the Time to MBMS Data Transfer IE defined in 3GPP TS 48.018 [34] (not including the IEI and length indicator octets specified in 3GPP TS 48.018 [34]).

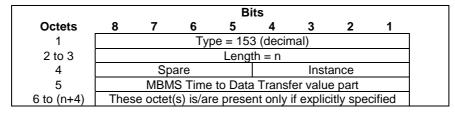


Figure 8.84-1: MBMS Time to Data Transfer

- 8.85 (void)
- 8.86 (void)
- 8.87 (void)
- 8.88 (void)

## 8.89 Temporary Mobile Group Identity (TMGI)

The TMGI contains the Temporary Mobile Group Identity allocated to the MBMS Bearer Service. The BM-SC always includes the MCC and MNC when allocating the TMGI, see 3GPP TS 29.061 [38].

It is coded as specified in Figure 8.89-1.

				В	its			
Octets	8	7	6	5	4	3	2	1
1			Ту	pe = 15	8 (decir	nal)		
2 to 3				Leng	th = n			
4		Sp	are			Inst	ance	
5-10				TN	/IGI			
11-(n+4)	Thes	se octet	(s) is/ar	e prese	ent only	if explic	citly spe	cified



Octets 5 to 10 shall be encoded as octets 3 to octet 8 in the figure 10.5.154 of 3GPP TS 24.008 [5].

### 8.90 Additional MM context for SRVCC

The additional MM Context for SRVCC information element contains mobile station classmarks, supported codec list that are necessary for the MME/S4-SGSN to perform SRVCC as defined in 3GPP TS 23.216 [43]. The coding of Mobile Station Classmarks and Supported Codec List fields include the IE value part as it is specified in 3GPP TS 24.008 [5].

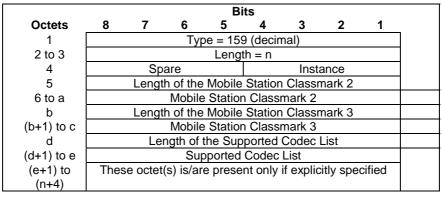


Figure 8.90-1: Additional MM context for SRVCC

## 8.91 Additional flags for SRVCC

Additional flags for SRVCC is coded as depicted in Figure 8.91-1.

				В	its					
Octets	8	7	6	5	4	3	2	1		
1		Type = 160 (decimal)								
2 to 3				Leng	th = n					
4		Sp	are			Inst	ance			
5	Spare ICS									
6-(n+4)	Thes	se octet	(s) is/ar	e prese	ent only	if explic	citly spe	ecified		

Figure 8.91-1: Additional flags for SRVCC

The following bits within Octet 5 indicate:

- Bit 1 ICS (IMS Centralized Service): This flag indicates that UE supports ICS specific service as specified in 3GPP TS 23.292 [45].
- 8.92 (void)
- 8.93 (void)

## 9 Security

GTPv2-C communications shall be protected according to security mechanisms defined in 3GPP TS 33.401 [12].

## 10 IP - The Networking Technology used by GTP

#### 10.1 IP Version

GTPv2 entities shall support both versions of the Internet Protocol, version 4 (IPv4) as defined by IETF RFC 791 [6], and version 6 (IPv6) as defined by IETF RFC 2460 [16].

## 10.2 IP Fragmentation

It is specified here how the fragmentation mechanism shall work with GTP-C.

Fragmentation should be avoided if possible. Examples of fragmentation drawbacks are:

- Fragmentation is inefficient, since the complete IP header is duplicated in each fragment.
- If one fragment is lost, the complete packet has to be discarded. The reason is that no selective retransmission of fragments is possible.

Path MTU discovery should be used, especially if GTPv2-C message is encapsulated with IPv6 header. The application should find out the path MTU, and thereby utilise more efficient fragmentation mechanisms.

## Annex A (Informative): Backward Compatibility Guidelines for Information Elements

In order to preserve backward compatibility, the following rules should apply when adding or modifying information elements for existing messages.

- No new mandatory (M) information elements should be added.
- No new conditional (C) information elements should be added.
- Any new IEs should be either:

optional (O), having no conditions on their presence, or

conditional-optional (CO), having conditions that should apply only to the sender and not to the receiver.

Such conditions should be worded generally as follows: "This IE shall be sent over the xxx interface <condition>. The receiving entity need not check the IE's presence."

- If any new conditions are added to a previously specified conditional (C) information element, these new conditions should apply only to the sender and not to the receiver.

Such additional conditions should be worded generally as follows: "This IE shall be sent over the xxx interface <condition>. For this optional condition, the receiving entity need not check the IE's presence."

Existing conditions for such conditional (C) IEs should be treated as before, and the presence of the IEs should remain conditional (C).

Date	TSG #	TSG Doc	CT4 Doc	CR	Rev	Cat	Subject/Comment	Old	New
2008-12	CT#42	CP-080717					V2.0.0 approved in CT#42	2.0.0	8.0.0
					_	-	Delete Indirect Data Forwarding Tunnel		
2009-03	CT#43	CP-090050	C4-090922	0001	2	C	Request/Response	8.0.0	8.1.0
2009-03	CT#43	CP-090050	C4-090520	0003	1	C	Relocation Cancel Req/Res	8.0.0	8.1.0
2009-03	CT#43	CP-090050	C4-090834	0004	2	C	Path Failure	8.0.0	8.1.0
2009-03	CT#43	CP-090050 CP-090050	C4-090878 C4-090879	0005	4	F C	Sections 1 through 6 Editorial Clean-up Delete Session and Delete Bearer messages	8.0.0 8.0.0	8.1.0 8.1.0
2009-03 2009-03	CT#43 CT#43	CP-090050 CP-090050	C4-090879 C4-090902	0006	2	C	*		8.1.0
2009-03	01#43	CP-090050	C4-090902	0008	2	U	Update User Plane messages Cleanup in path management and bearer		0.1.0
2009-03	CT#43	CP-090050	C4-090880	0017	2	В	command messages		8.1.0
2003-03	CT#43	CP-090050	C4-090526	0018	1	C	Create Session/Bearer Messages	8.0.0 8.0.0	8.1.0
2009-03	CT#43	CP-090050	C4-090901	0019	2	c	Modify Bearer messages	8.0.0	8.1.0
2009-03	CT#43	CP-090050	C4-090991	0020	2	C	IEs in CSFB related messages	8.0.0	8.1.0
2009-03	CT#43	CP-090050	C4-090570	0021	1	C	Command Messages	8.0.0	8.1.0
2009-03	CT#43	CP-090050	C4-090939	0022	3	C	Data Forwarding Info		8.1.0
2009-03	CT#43	CP-090050	C4-090970	0023	3	C	Delete Bearer messages	8.0.0 8.0.0	8.1.0
2009-03	CT#43	CP-090050	C4-090941	0024	2	С	Delete Session messages	8.0.0	8.1.0
2009-03	CT#43	CP-090050	C4-090574	0025	1	F	Downlink Data Notification	8.0.0	8.1.0
2009-03	CT#43	CP-090050	C4-090942	0026	2	F	Update Bearer messages	8.0.0	8.1.0
2009-03	CT#43	CP-090050	C4-090952	0027	2	С	Secondary PDP Activation	8.0.0	8.1.0
2009-03	CT#43	CP-090050	C4-090874	0028	2	С	Stop Paging	8.0.0	8.1.0
2009-03	CT#43	CP-090050	C4-090577	0030	1	F	EPS Bearer Contexts Prioritization	8.0.0	8.1.0
2009-03	CT#43	CP-090050	C4-090875	0032	2	F	Linked EPS Bearer ID	8.0.0	8.1.0
2009-03	CT#43	CP-090050	C4-090578	0034	1	F	AMBR IE encoding	8.0.0	8.1.0
2009-03	CT#43	CP-090050	C4-090157	0035	-	F	Authentication Failure Cause Code	8.0.0	8.1.0
2009-03	CT#43	CP-090050	C4-090580	0040	1	F	Forward SRNS Context Notification	8.0.0	8.1.0
2009-03	CT#43	CP-090050	C4-090581	0041	1	F	F-TEID IE clarification	8.0.0	8.1.0
							SGW Selection during TAU and corrections to		
2009-03	CT#43	CP-090214	-	0043	4	F	Grouped IEs	8.0.0	8.1.0
2009-03	CT#43	CP-090050	C4-090583	0043	1	F	Identification Response algorithm information	8.0.0	8.1.0
2009-03	CT#43	CP-090050		0044	2	F	IE Type ordering	8.0.0	8.1.0
2009-03	CT#43	CP-090050	C4-090945	0045	2	F	Indication IE corrections	8.0.0	8.1.0
2009-03	CT#43	CP-090050	C4-090588	0048	1	F	MM Context enhancements	8.0.0	8.1.0
2009-03	CT#43	CP-090050	C4-090590	0050	1	F	Removal of Bearer ID List IE	8.0.0	8.1.0
2009-03	CT#43	CP-090050	C4-090591	0051	1	F	Remove unused IP Address IEs	8.0.0	8.1.0
2009-03	CT#43	CP-090050	C4-090592	0052	1	F	Selection Mode bits	8.0.0	8.1.0
2009-03	CT#43	CP-090050	C4-090593	0053	1	F	Corrections to Trace Information IE	8.0.0	8.1.0
	07.00				-	_	Trace Information IE to be included in S11 and		
2009-03	CT#43	CP-090050	C4-090946	0054	2	F	S5/S8 messages	8.0.0	8.1.0
2000.02	07#40		C4 0000 47	0055	2	_	Trace Session Activation/Deactivation when	0 0 0	040
2009-03 2009-03	CT#43 CT#43	CP-090050	C4-090947	0055	3	F	UE is attached New UE Time Zone IE Type	8.0.0	8.1.0 8.1.0
2009-03	CT#43	CP-090050 CP-090050	C4-090691 C4-090692	0059	1	C	Release Access Bearers Request/Response	8.0.0 8.0.0	8.1.0
	0.7.1.10		<u> </u>		~	B			
2009-03	CT#43 CT#43	CP-090050	C4-090935	0061	3	C	Piggybacking of Dedicated Bearer Messages Finalizing GTPv2 Error Handling clause	8.0.0 8.0.0	8.1.0 8.1.0
2009-03	CT#43	CP-090050		0003	1	F	GTPv2 clause 9 and 10 cleanup	8.0.0	8.1.0
2009-03	CT#43	CP-090050		0004	4	B	RAN Information Relay message	8.0.0	8.1.0
2009-03	CT#43	CP-090050		0067	2	F	Bearer QoS encoding	8.0.0	8.1.0
2009-03	CT#43	CP-090050		0068	1	F	Modify Bearer Response	8.0.0	8.1.0
2009-03	CT#43	CP-090050		0075	3	C	Location Change Reporting	8.0.0	8.1.0
2009-03	CT#43		C4-090976	0077	2	F	Cleanup on Cause Values	8.0.0	8.1.0
2009-03	CT#43	CP-090050		0080	1	F	Non-3GPP Requests in GTPv2	8.0.0	8.1.0
2009-03	CT#43	CP-090050	C4-090938	0082	3	F	Support of IP address retrieval for ANRF	8.0.0	8.1.0
						· ·	Support for error response for conflicting		
2009-03	CT#43	CP-090050	C4-090814	0083	1	F	resource request	8.0.0	8.1.0
2009-03	CT#43	CP-090050		0085	1	F	Clarification of Target ID vs Cell ID	8.0.0	8.1.0
2009-03	CT#43	CP-090050	C4-090936	0089	2	F	TEID Value of the GTP header	8.0.0	8.1.0
							Header for the Format of the GTPv2-C		
2009-03	CT#43	CP-090050		0093	3	В	message	8.0.0	8.1.0
2009-03	CT#43	CP-090050	C4-090871	0094	3	С	Finalization of Partial fault handling in GTPv2	8.0.0	8.1.0
2009-03	CT#43	CP-090050		0095	1	F	MSISDN encoding	8.0.0	8.1.0
2009-03	CT#43		C4-090823	0096	1	F	IMSI encoding	8.0.0	8.1.0
2009-03	CT#43	CP-090050	C4-090829	0097	1	С	PMIP error code reservation	8.0.0	8.1.0
							Removal of Comprehension Required from		
2009-03	CT#43	CP-090050		0098	-	F	messages 7.3.1 to 7.3.13	8.0.0	8.1.0
2009-03	CT#43	CP-090050		0099	-	F	Cause value for PGW not responding	8.0.0	8.1.0
2009-03	CT#43	CP-090050		0100	-	F	Traffic Aggregate Description IE encoding	8.0.0	8.1.0
2009-03	CT#43	CP-090050		0101	3	F	Protocol Stack	8.0.0	8.1.0
2009-03	CT#43	CP-090050	C4-090831	0102	1	С	Reliable delivery for EPC	8.0.0	8.1.0
	1		1				Removal of reservation for message types of	1	
2009-03	CT#43	CP-090050	C4-090915	0104		F	GTP-U	8.0.0	8.1.0

Date	TSG #	TSG Doc	CT4 Doc	CR	Rev	Cat	Subject/Comment	Old	New
2009-03	CT#43	CP-090239	-	0105	1	F	Essential correction to grouped IE type coding	8.0.0	8.1.0
2009-03	-	-	-	-	-	-	Some of the table formats corrected	8.1.0	8.1.1
2009-06	CT#44			0107		_	Suspend and Resume are also used for	8.1.1	8.2.0
	OT#44	CP-090288	C4-091020	0400	-	F	1xRTT CS Fallback	0.4.4	
2009-06	CT#44			0108			Support for new cause code of "Unable to	8.1.1	8.2.0
ł			C4 001450		4	F	page UE due to CSFB" in Downlink Data		
2009-06	CT#44	CP-090288 CP-090288		0109	1	F	Notification Acknowledgement.	8.1.1	8.2.0
2009-06	CT#44				1	F	Corrections on GTPv2 for 1x IWS IP address	8.1.1	
	CT#44	CP-090288 CP-090288		0110	1	F	Clarification of Operation Indication (OI)		8.2.0 8.2.0
2009-06	CT#44	CP-090266	C4-091463	0111	1	Г	Usage of User Location Information (ULI) IE		
2009-06	CT#44	CP-090288	C4-091465	0112	1	F	PGW S5/S8 IP Address in Context Response message		8.2.0
2009-06	CT#44	CF-090200	04-091403	0114	1		Delete Indirect Data Forwarding Tunnel		8.2.0
2009-06	01#44	CP-090288	C4-091471	0114	1	F	Response		0.2.0
2009-06	CT#44	CP-090288	C4-091471 C4-091537	0115	2	F	Error_Handling. Withdrawn		8.2.0
2009-00	CT#44	CP-090288		0113	1	F	PCO Extensions added to messages	8.1.1 8.1.1	8.2.0
2009-06	CT#44			-	1	F			
		CP-090288		0118	1		Clarifications to message directions	8.1.1	8.2.0
2009-06	CT#44	CP-090288			-	F	Removal of specification drafting hints	8.1.1	8.2.0
2009-06	CT#44	CP-090288		0120	1	F	ISR related alignments	8.1.1	8.2.0
2009-06	CT#44	CP-090288		0122	1	F	Clarifications to grouped IE usage	8.1.1	8.2.0
2009-06	CT#44	CP-090288		0125	2	F	Clarification to Recovery IE type	8.1.1	8.2.0
2009-06	CT#44	CP-090288		0127	1	F	Missing conditions	8.1.1	8.2.0
2009-06	CT#44	CP-090288		0128	1	F	Clarification of ARP encoding	8.1.1	8.2.0
2009-06	CT#44	CP-090288	C4-091115	0129	-	F	Units for APN-AMBR	8.1.1	8.2.0
2009-06	CT#44			0131			Clarification of Mobile Equipment Identity IE	8.1.1	8.2.0
		CP-090288			2	F	encoding		
2009-06	CT#44	CP-090288		0134	-	F	EPS Bearer Level TFT encoding	8.1.1	8.2.0
2009-06	CT#44	CP-090288		0136	2	F	UE-initiated procedures with one bearer only	8.1.1	8.2.0
2009-06	CT#44	CP-090288	C4-091510	0137	2	F	Combine UL and DL TFT IEs	8.1.1	8.2.0
2009-06	CT#44			0142			PGW S5/S8 IP Address and TEID for user	8.1.1	8.2.0
		CP-090288			1	F	plane		
2009-06	CT#44	CP-090288	C4-091513	0143	1	F	Transaction Identifier information element	8.1.1	8.2.0
2009-06	CT#44	CP-090288	C4-091515	0147	1	F	Delete Bearer Request	8.1.1	8.2.0
2009-06	CT#44			0149			Modify Bearer Request for TAU without MME	8.1.1	8.2.0
		CP-090288	C4-091516		2	F	or SGW change		
2009-06	CT#44			0150			Use of APN, PAA in Create Session Request,	8.1.1	8.2.0
						_	and S5/S8-U PGW F-TEID in Create Session		
		CP-090288			2	F	Response		
2009-06	CT#44	CP-090288		0151	1	F	Message table corrections	8.1.1	8.2.0
2009-06	CT#44	CP-090288		0153	-	F	Presence requirement for IEs in response	8.1.1	8.2.0
2009-06	CT#44	CP-090288	C4-091537	0154	2	F	Offending IE in the Cause IE	8.1.1	8.2.0
2009-06	CT#44	CP-090288	C4-091541	0156	1	F	Minor corrections	8.1.1	8.2.0
2009-06	CT#44	CP-090288	C4-091542	0157	1	F	FQ-CSID corrections	8.1.1	8.2.0
2009-06	CT#44	CP-090288	C4-091167		-	F	APN and FQDN encoding clarifications	8.1.1	8.2.0
2009-06	CT#44			0159			Removal of Trace Information IE from Update	8.1.1	8.2.0
		CP-090288	C4-091168		-	F	Bearer Request		
2009-06	CT#44	CP-090288		0160	1	F	Corrections in PDN Connection group IE	8.1.1	8.2.0
2009-06	CT#44	CP-090288	C4-091543	0161	1	F	Missing IEs in "Update Bearer Response"	8.1.1	8.2.0
2009-06	CT#44	CP-090288			2	F	PDN Type	8.1.1	8.2.0
2009-06	CT#44	CP-090288		0168	1	F	IE corrections in Modify Bearer signalling	8.1.1	8.2.0
2009-06	CT#44	CP-090288	C4-091550		2	F	Create Session Request Clarification	8.1.1	8.2.0
2009-06	CT#44	CP-090288	C4-091202	0175	-	F	TEID in Detach Notification/ACK	8.1.1	8.2.0
2009-06	CT#44			0176		_	Condition of bearer context in Modify Bearer	8.1.1	8.2.0
<u> </u>		CP-090288			-	F	messages		
2009-06	CT#44	CP-090288		0177	1	F	Delete Session Request granularity	8.1.1	8.2.0
2009-06	CT#44	CP-090288	C4-091205	0178	-	F	Deletion of IMSI in the Update Bearer Request	8.1.1	8.2.0
				0180			Delete Session Request/Response and Delete	8.1.1	8.2.0
2009-06	CT#44					F	Bearer Request		
2009-06		CP-090288			1				
2009-06 2009-06	CT#44	CP-090288	C4-091551	0181	1	F	Detach Notification	8.1.1	8.2.0
2009-06 2009-06 2009-06	CT#44 CT#44	CP-090288 CP-090288	C4-091551 C4-091234	0181 0183	1 -	F	Detach Notification SGSN Info for Data Forwarding	8.1.1 8.1.1	8.2.0
2009-06 2009-06 2009-06 2009-06	CT#44 CT#44 CT#44	CP-090288 CP-090288 CP-090288	C4-091551 C4-091234 C4-091462	0181 0183 0184	1 - 1	FFF	Detach Notification SGSN Info for Data Forwarding Delete Session Request	8.1.1 8.1.1	8.2.0 8.2.0
2009-06 2009-06 2009-06 2009-06 2009-06	CT#44 CT#44 CT#44 CT#44	CP-090288 CP-090288 CP-090288 CP-090288	C4-091551 C4-091234 C4-091462 C4-091561	0181 0183 0184 0185	1 -	шты	Detach Notification SGSN Info for Data Forwarding Delete Session Request APN AMBR clarification	8.1.1	8.2.0 8.2.0 8.2.0
2009-06 2009-06 2009-06 2009-06	CT#44 CT#44 CT#44	CP-090288 CP-090288 CP-090288	C4-091551 C4-091234 C4-091462 C4-091561	0181 0183 0184	1 - 1	FFF	Detach Notification SGSN Info for Data Forwarding Delete Session Request	8.1.1 8.1.1	8.2.0 8.2.0
2009-06 2009-06 2009-06 2009-06 2009-06	CT#44 CT#44 CT#44 CT#44	CP-090288 CP-090288 CP-090288 CP-090288 CP-090288 CP-090288	C4-091551 C4-091234 C4-091462 C4-091561 C4-091552 C4-091553	0181 0183 0184 0185 0186 0187	1 - 1 1	шты	Detach Notification SGSN Info for Data Forwarding Delete Session Request APN AMBR clarification	8.1.1 8.1.1 8.1.1	8.2.0 8.2.0 8.2.0
2009-06 2009-06 2009-06 2009-06 2009-06 2009-06	CT#44 CT#44 CT#44 CT#44 CT#44	CP-090288 CP-090288 CP-090288 CP-090288 CP-090288	C4-091551 C4-091234 C4-091462 C4-091561 C4-091552 C4-091553	0181 0183 0184 0185 0186	1 - 1 1 1	F F F F	Detach Notification SGSN Info for Data Forwarding Delete Session Request APN AMBR clarification Delete Bearer Request when ISR activated	8.1.1 8.1.1 8.1.1 8.1.1	8.2.0 8.2.0 8.2.0 8.2.0
2009-06 2009-06 2009-06 2009-06 2009-06 2009-06 2009-06	CT#44 CT#44 CT#44 CT#44 CT#44 CT#44	CP-090288 CP-090288 CP-090288 CP-090288 CP-090288 CP-090288	C4-091551 C4-091234 C4-091462 C4-091561 C4-091552 C4-091553	0181 0183 0184 0185 0186 0187	1 - 1 1 1 1	<u></u>	Detach Notification SGSN Info for Data Forwarding Delete Session Request APN AMBR clarification Delete Bearer Request when ISR activated Clarify the usage of the MS validated IE	8.1.1 8.1.1 8.1.1 8.1.1 8.1.1	8.2.0 8.2.0 8.2.0 8.2.0 8.2.0
2009-06 2009-06 2009-06 2009-06 2009-06 2009-06 2009-06	CT#44 CT#44 CT#44 CT#44 CT#44 CT#44 CT#44	CP-090288 CP-090288 CP-090288 CP-090288 CP-090288 CP-090288 CP-090288	C4-091551 C4-091234 C4-091462 C4-091561 C4-091552 C4-091553 C4-091557	0181 0183 0184 0185 0186 0187 0189 0190	1 - 1 1 1 1 1	<u></u> <u> </u>	Detach Notification SGSN Info for Data Forwarding Delete Session Request APN AMBR clarification Delete Bearer Request when ISR activated Clarify the usage of the MS validated IE UDP Source port and IP Source Address	8.1.1 8.1.1 8.1.1 8.1.1 8.1.1 8.1.1	8.2.0 8.2.0 8.2.0 8.2.0 8.2.0 8.2.0
2009-06 2009-06 2009-06 2009-06 2009-06 2009-06 2009-06 2009-06 2009-06	CT#44 CT#44 CT#44 CT#44 CT#44 CT#44 CT#44 CT#44 CT#44	CP-090288 CP-090288 CP-090288 CP-090288 CP-090288 CP-090288 CP-090288 CP-090288 CP-090288	C4-091551 C4-091234 C4-091462 C4-091561 C4-091552 C4-091553 C4-091557 C4-091241	0181 0183 0184 0185 0186 0187 0189 0190 0192	1 - 1 1 1 1 -	F F F F F F	Detach Notification SGSN Info for Data Forwarding Delete Session Request APN AMBR clarification Delete Bearer Request when ISR activated Clarify the usage of the MS validated IE UDP Source port and IP Source Address Recovery IE	8.1.1 8.1.1 8.1.1 8.1.1 8.1.1 8.1.1 8.1.1	8.2.0 8.2.0 8.2.0 8.2.0 8.2.0 8.2.0 8.2.0 8.2.0
2009-06 2009-06 2009-06 2009-06 2009-06 2009-06 2009-06 2009-06 2009-06 2009-06	CT#44 CT#44 CT#44 CT#44 CT#44 CT#44 CT#44 CT#44 CT#44 CT#44	CP-090288 CP-090288 CP-090288 CP-090288 CP-090288 CP-090288 CP-090288 CP-090288 CP-090288 CP-090288 CP-090288	C4-091551 C4-091234 C4-091462 C4-091561 C4-091552 C4-091553 C4-091557 C4-091557 C4-091241 C4-091539	0181 0183 0184 0185 0186 0187 0189 0190 0192 0193	1 - 1 1 - 1 - 1 -	<u></u> <u> </u>	Detach Notification SGSN Info for Data Forwarding Delete Session Request APN AMBR clarification Delete Bearer Request when ISR activated Clarify the usage of the MS validated IE UDP Source port and IP Source Address Recovery IE APN Information Cause value	8.1.1 8.1.1 8.1.1 8.1.1 8.1.1 8.1.1 8.1.1 8.1.1 8.1.1	8.2.0 8.2.0 8.2.0 8.2.0 8.2.0 8.2.0 8.2.0 8.2.0 8.2.0 8.2.0
2009-06 2009-06 2009-06 2009-06 2009-06 2009-06 2009-06 2009-06 2009-06	CT#44 CT#44 CT#44 CT#44 CT#44 CT#44 CT#44 CT#44 CT#44	CP-090288 CP-090288 CP-090288 CP-090288 CP-090288 CP-090288 CP-090288 CP-090288 CP-090288	C4-091551 C4-091234 C4-091462 C4-091561 C4-091552 C4-091553 C4-091557 C4-091241 C4-091539 - C4-091547	0181 0183 0184 0185 0186 0187 0189 0190 0192 0193 0195	1 - 1 1 - 1 - - 1 3	F F F F F F F	Detach Notification SGSN Info for Data Forwarding Delete Session Request APN AMBR clarification Delete Bearer Request when ISR activated Clarify the usage of the MS validated IE UDP Source port and IP Source Address Recovery IE APN Information	8.1.1 8.1.1 8.1.1 8.1.1 8.1.1 8.1.1 8.1.1 8.1.1	8.2.0 8.2.0 8.2.0 8.2.0 8.2.0 8.2.0 8.2.0 8.2.0

2000-00         CT#44         CP-00228         C4-091578         2001         1         F         PCD Canted Activation         8.1.1         8.2.0           2000-06         CT444         CP-00228         C4-091568         C2004         1         F         PCD Canted Activation         8.1.1         8.2.0           2000-06         CT444         CP-00228         C4-091560         C200         1         F         Message granularity         8.1.1         8.2.0           2000-06         CT444         CP-00228         C4-091560         C200         F         C-Cause IC correction         8.1.1         8.2.0           2000-06         CT444         CP-00228         -         C201         T         F         Dequare Context in the Modify Bear         8.1.1         8.2.0           2000-06         CT444         CP-0090472         -         C213         T         F         Design Granue Contextons on handing Charging Charging ID IE and         8.1.1         8.2.0         8.3.0           2000-06         CT444         CP-009033         C4-092050         CT44         T         F         Charging Characteristics IE         8.2.0         8.3.0           2000-06         CT444         CP-0090533         C4-092050         CT445	Date	TSG #	TSG Doc	CT4 Doc	CR	Rev	Cat	Subject/Comment	Old	New
2009-06         CT#44         CP-090286         C4-091569         0202         P         F-Cause IE correction         8.1.1         8.2.0           2009-06         CT#44         CP-090286         C4-091569         0206         1         F         Message granularity         8.1.1         8.2.0           2009-06         CT#44         CP-09028         C-4091569         0206         -         F         Beaure Resource Command Calification         8.1.1         8.2.0           2009-06         CT#44         CP-090333         C-212         1         F         Begurnes Number Extension         8.1.1         8.2.0           2009-06         CT#44         CP-090472         -         0214         1         F         Charping Dispatched message during to the main to the tool of the main to the tool of the main too the main tool of the main too the main tool of the main	2009-06		CP-090288		0199				8.1.1	8.2.0
2009-06         CT#44         CP-090286         C4-091550         D020         F         F-Cause IE correction         8.1.1         8.2.0           2009-06         CT#44         CP-090232         -         C000         F         F-Command         Beater Context in the Modify Bearer         8.1.1         8.2.0           2009-06         CT#44         CP-090232         -         C000         F         F-Command         Beater Context in the Modify Bearer         8.1.1         8.2.0           2009-06         CT#44         CP-090232         -         C210         1         F         Beater Context in the Modify Bearer         8.1.1         8.2.0           2009-06         CT#44         CP-090465         -         Q211         F         Flagstrater Resource Command Cantifications         8.1.1         8.2.0         8.3.0           2009-06         CT#44         CP-090453         C4-092050         Q211         F         HU context         8.2.0         8.3.0           2009-05         CT#45         CP-090533         C4-09153         Q22         F         F         F-Container         8.2.0         8.3.0           2009-05         CT#45         CP-090533         C4-09153         Q22         F         F         F-Containe	2009-06	CT#44	CP-090288	C4-091558	0200	1	F	PDP Context Activation	8.1.1	8.2.0
2009-06         CT#44         (CP-090288)         C4/091560         1         F         Message granularity         8.1.1         8.2.0           000-06         CT#44         (CP-090231)         -         0209         -         F         Command         message granularity         8.1.1         8.2.0           0209-06         CT#44         (CP-090355         -         0211         -         F         Bearer Resource Command damication         8.1.1         8.2.0           0209-06         CT#44         (CP-090472)         -         I         Corrections on handling Charging ID Eard         8.1.1         8.2.0         8.3.0           0209-06         CT#44         (CP-090472)         -         I         F         Otsage of GTP2-C Header         8.2.0         8.3.0           0209-06         CT#44         (CP-090333)         C4/0912002         0211         I         F         Iotsage fors not and Type values         8.2.0         8.3.0           0209-06         CT#44         CP-090333         C4/091201         0222         1         F         Message format and Type values         8.2.0         8.3.0           0209-06         CT#44         CP-090333         C4/092130         0222         1         F         Contanu	2009-06	CT#44	CP-090288	C4-091464	0201	1	F	User Location Info	8.1.1	8.2.0
2000 60         CT#44         CP-09032         -         Command         Ensure Command         8.1.1         8.2.0           2000-66         CT#44         CP-090433         -         0200         F         F         Sequence Number Extension         8.1.1         8.2.0           2000-66         CT#44         CP-090485         -         0213         1         F         Sequence Number Extension         8.1.1         8.2.0           2000-66         CT#44         CP-090483         -         0213         1         F         Sequence Number Extension         8.1.1         8.2.0           2000-66         CT#44         CP-090533         C4-091200         1         F         Charge Orthology CATedeator         8.2.0         8.3.0           2009-60         CT#45         CP-090533         C4-091200         217<1	2009-06	CT#44	CP-090288	C4-091559	0202	2	F	F-Cause IE correction	8.1.1	8.2.0
CP-909321         -         2020         -         F         Command         I         F           2009-86         CT#44         CP-909335         -         0212         -         F         Bearer Resource Command clarification         8.1.1         8.2.0           2009-86         CT#44         CP-909053         C4-001620         C15         -         F         Bearer Resource Command clarifications         8.1.1         8.2.0         8.3.0           2009-80         CT#44         CP-909053         C4-001620         C15         -         F         Usage of GT#2-2 CHeader         8.2.0         8.3.0           2009-80         CT#45         CP-909053         C4-902004         C221         -         F         Cheade Saston Request and Type values         8.2.0         8.3.0           2009-80         CT#45         CP-909053         C4-902101         Q221         -         F         Change Response         8.2.0         8.3.0           2009-80         CT#45         CP-909053         C4-90213         Q222         -         F         Change Response         8.2.0         8.3.0           2009-80         CT#45         CP-909053         C4-902101         Q228         1         F         Change Response	2009-06	CT#44	CP-090288	C4-091560	0206	1	F		8.1.1	8.2.0
2009-06         CT#44         CP-090248         -         Quadratic Particle Parteparticle Particle Parteparticle Particle Partepart	2009-06	CT#44						Bearer Context in the Modify Bearer	8.1.1	8.2.0
2009-06         CT#44         CP-900435         -         0212         -         F         Bearer Resource Command clarification         8.1.1         8.2.0           2009-06         CT#44         CP-900472         -         0214         1         F         Corrections on handling Charging ID IE and Analysis Constructions         8.1.1         8.2.0         8.3.0           2009-06         CT#45         CP-900472         -         0214         1         F         Charging Characteristics IE         8.2.0         8.3.0           2009-08         CT#45         CP-900533         C4-902005         1         F         Clearup Editors Note         8.2.0         8.3.0           2009-08         CT#45         CP-900533         C4-902103         1         F         Message format and Type values         8.2.0         8.3.0           2009-08         CT#45         CP-900533         C4-90213         C22         -         F         Change to Create-Session-Request and         8.2.0         8.3.0           2009-08         CT#45         CP-900533         C4-90213         226         -         F         Comarge to Create-Session-Request and         8.2.0         8.3.0           2009-08         CT#45         CP-9000533         C4-902103         22				-		-				
2009-06         CT#44         CP-090442         -         0213         1         F         Piggybacked message darifications         8.1.1         8.2.0           000-06         CT#44         CP-090533         C4-092004         2216         1         F         Creations on handling Charaging Characteristics IE         8.2.0         8.3.0           0009-06         CT#45         CP-090533         C4-092004         2217         1         F         Create Session Request and Response         8.2.0         8.3.0           0009-06         CT#45         CP-090533         C4-092004         221         1         F         Message format and Type values         8.2.0         8.3.0           0009-06         CT#45         CP-090533         C4-092012         222         1         F         Message format and Type values         8.2.0         8.3.0           0009-06         CT#45         CP-090533         C4-09213         C222         1         F         Charages to Create-Session-Request and S.2.0         8.3.0           0009-06         CT#45         CP-090533         C4-09214         C228         1         F         Charages to Modity-Bearer Regonse         8.2.0         8.3.0           0009-06         CT#45         CP-090533         C4-092104				-		1				
2009-06         CT#44         CP-090472         -0214         1         F         Charging Characteristics IP         atom         5.20         6.30           2009-09         CT#45         CP-090533         C4-092040         C16         1         F         Create Session Request and Response         8.2.0         6.3.0           2009-09         CT#45         CP-090533         C4-092040         C16         1         F         Create Session Request and Response         8.2.0         6.3.0           2009-09         CT#45         CP-090533         C4-09210         C22         1         F         F         Ressage Cornati and Type values         8.2.0         6.3.0           2009-09         CT#45         CP-090533         C4-09213         C22         1         F         F         Charaging LD#4         8.2.0         6.3.0           2009-09         CT#45         CP-090633         C4-09213         C22         1         F         Procedure names         8.2.0         6.3.0           2009-09         CT#45         CP-090633         C4-09214         C22         2         F         Prographacking Claine values on ISR         8.2.0         8.3.0           2009-09         CT#45         CP-090633         C4-09214				-						
CP-090472         0214         I         F         Charging Characteristics IE         Characteristics IE           2009-00         CT445         CP-090533         C4-090253         C4-091253         C4-091			CP-090485	-	0213	1	F		-	
2009-09         CT#46         CP-090533         C4-09204         C16         1         F         Create Session Request and Reponse         8.2.0         8.3.0           2009-09         CT#45         CP-090533         C4-092005         C171         1         F         Create Session Request and Reponse         8.2.0         8.3.0           2009-09         CT#45         CP-090533         C4-092005         C171         1         F         Create Session Request and Reponse         8.2.0         8.3.0           2009-09         CT#45         CP-090533         C4-09210         C221         1         F         Fidfluence         8.2.0         8.3.0           2009-09         CT#45         CP-090533         C4-09213         C225         -         F         Changes to Create Session-Regonese         8.2.0         8.3.0           2009-09         CT#45         CP-090533         C4-09213         C226         1         F         Propadure names         8.2.0         8.3.0         8.2.0         8.3.0         8.2.0         8.3.0         8.2.0         8.3.0         8.2.0         8.3.0         8.2.0         8.3.0         8.2.0         8.3.0         8.2.0         8.3.0         8.2.0         8.3.0         8.2.0         8.3.0         8.	2009-06	CT#44	00 000 170		0044		_		8.1.1	8.2.0
2000-00         CT#45         CP-000033         C4-092005         CT#45         CP-000033         C4-092005         CT#45         CP-000033         C4-092005         CT#45         CP-000033         C4-092005         CT#45         CP-0000533         C4-092005         CT#45         CP-0000533         C4-092007         CP         F S16         Influence         8.2.0         8.3.0           2009-09         CT#45         CP-0000533         C4-092103         0221         -         F         F Module Algorithmere         8.2.0         8.3.0           2009-09         CT#45         CP-0000533         C4-09213         0226         -         F         Change Reporting Action         8.2.0         8.3.0           2009-09         CT#45         CP-0000533         C4-09214         0228         3         F         Changes to Modify Bearer Response         8.2.0         8.3.0           2009-09         CT#45         CP-000533         C4-09210         0237         2         F         Plagsbacking to the sessages         8.2.0         8.3.0           2009-09         CT#45         CP-000533         C4-09210         0237         2         F         Modify Bearer Request Bearer Level QoS         8.2.0         8.3.0         8.2.0         8.3.0 <tr< td=""><td>0000.00</td><td>07/145</td><td></td><td>-</td><td></td><td>1</td><td></td><td></td><td>0.0.0</td><td>0.0.0</td></tr<>	0000.00	07/145		-		1			0.0.0	0.0.0
2009-00         CT#45         CP-090033         C4-092006         C17         1         F         Cleanup Editors Note         8.2.0         6.3.0           2009-00         CT#45         CP-090033         C4-092006         Ottal         1         F         Ressage format and Type values         8.2.0         6.3.0           2009-00         CT#45         CP-0900533         C4-09210         Ottal         1         F         FMM Context         8.2.0         6.3.0           2009-00         CT#45         CP-0900533         C4-09213         O225         -         F         F-Change Reporting Action         8.2.0         6.3.0           2009-00         CT#45         CP-0900533         C4-09213         O226         1         F         Procedure names         8.2.0         6.3.0           2009-00         CT#45         CP-0900533         C4-09214         O229         1         F         Changes to Chail-Season-Response messages         8.2.0         8.3.0           2009-09         CT#45         CP-0900533         C4-09210         O237         2         F         Piophypeking Clause value for ISR         8.2.0         8.3.0           2009-09         CT#45         CP-0900533         C4-09210         O237         2						-				
2009-00         CT#45         CP-030053         C4-03203         C4-032013         C226         1         F         Promodume         B2.0         B3.0           2000-09         CT#45         CP-030533         C4-032014         C228         1         F         Change stoppost call stoppost c										
2000-09         CT#45         CP-090533         C4-091630         O220         I         F         St Io Influence         B.20         B.30           2000-09         CT#45         CP-090533         C4-091633         O222         I         F         MM Context         B.20         B.30           2000-09         CT#45         CP-090533         C4-091633         O226         I         F         Changes to Create-Sestion-Request and State Sestion-Response messages         B.20         B.30           2000-09         CT#45         CP-090533         C4-09214         O228         I         F         Changes to Create-Sestion-Request and State Sestion-Response messages         B.20         B.30           2000-09         CT#45         CP-090533         C4-09214         O228         I         F         Plagtybacking Calibritations         B.20         B.30           2000-09         CT#45         CP-090533         C4-09219         O238         I         F         Iddity Bearer Request Cause values in S.20         B.30           2000-09         CT#45         CP-090533         C4-092020         O241         I         F         Site FIP2         FireState Sestion-Request and sup and su						-				
2009-00         CT#45         CP-090533         C4-09203         C200-00         CT#45         CP-000533         C4-091635         0226         I         F         F-Container         8.2.0         8.3.0           2009-09         CT#45         CP-090533         C4-092013         0226         I         F         Procedure names         8.2.0         8.3.0           2009-09         CT#45         CP-090533         C4-092013         0228         1         F         Procedure names         8.2.0         8.3.0           2009-09         CT#44         CP-090533         C4-092017         0229         1         F         Changes to Modity-Bearer Request Cause value for ISR         8.2.0         8.3.0           2009-09         CT#45         CP-090533         C4-092014         0237         2         F         Modity Bearer Request Cause value for ISR         8.2.0         8.3.0           2009-09         CT#45         CP-090533         C4-09200         0237         1         F         Ideativation         8.2.0         8.3.0           2009-09         CT#45         CP-090533         C4-092002         0241         1         F         Possible reject response Cause values in a s.2.0         8.3.0           2009-09         CT#45						1				
2000-00         CT#45         CP-090533         C4-09163         O2200-00         CT#45         CP-090533         C4-09163         O2200-00         CT#45         CP-090533         C4-09163         O2200-00         CT#45         CP-090533         C4-09163         O2200-00         CT#45         CP-090533         C4-09214         O228         1         F         Create-Session-Response messages         8.2.0         8.3.0           0200-09         CT#45         CP-090533         C4-092014         0229         1         F         Chranges to Modify-Bearer-Response         8.2.0         8.3.0           0200-09         CT#45         CP-090533         C4-092014         0229         1         F         Delete Bearer Request Cause values for ISR         8.2.0         8.3.0           0200-09         CT#45         CP-090533         C4-092019         0236         1         F         Possible reject response Cause values in the S.2.0         8.3.0           0200-09         CT#45         CP-090533         C4-092020         0234         1         F         Plane         Possible reject response Cause values in the S.2.0         8.3.0           0200-09         CT#45         CP-090533         C4-092020         0241         1         F         Supported Indication         Suposs						-				
2000-09         CT#45         CP-090533         C4-092013         0226         1         F         Change Reporting Action         6.2.0         6.3.0           0200-09         CT#45         CP-090533         C4-092013         0226         1         F         Procadure names         6.2.0         6.3.0           0200-09         CT#45         CP-090533         C4-092014         0228         3         F         Changes to forate-Session-Response messages         6.2.0         8.3.0           0200-09         CT#45         CP-090533         C4-092014         0232         2         F         Passion Response messages         8.2.0         8.3.0           0200-09         CT#45         CP-090533         C4-092019         0237         2         F         Modify Bearer Request Cause values in         8.2.0         8.3.0           0200-09         CT#45         CP-090533         C4-09200         0239         1         F         Gadactivation         mode to the usage of Version Not         8.2.0         8.3.0           0200-09         CT#45         CP-090533         C4-092010         0243         2         F         Supported Indication         Scause Values in Echo Response         8.2.0         8.3.0           0200-09         CT#45										
2009-09         CT#45         CP-090533         C4-09213         0228         1         F         Procedure names         8.2.0         8.3.0           2009-09         CT#45         CP-090533         C4-09214         0228         3         F         Cranges to Create-Session-Request and 8.2.0         8.3.0           2009-09         CT#45         CP-090533         C4-092014         0222         2         F         Pragspacking Clarifications         8.2.0         8.3.0           2009-09         CT#45         CP-090533         C4-092019         0237         2         F         Modify Bearer Request Cause value for ISR         8.2.0         8.3.0           2009-09         CT#45         CP-090533         C4-092019         0237         2         F         Modify Bearer Request Dearer Level QoS         8.2.0         8.3.0           2009-09         CT#45         CP-090533         C4-092020         0231         1         F         GTPV2 message descriptions         8.2.0         8.3.0           2009-09         CT#45         CP-090533         C4-092076         0244         1         F         Saystoffactions on Sender-F-TEID for CP and         8.2.0         8.3.0           2009-09         CT#45         CP-090533         C4-092076 <t< td=""><td></td><td></td><td></td><td></td><td></td><td>-</td><td></td><td></td><td></td><td></td></t<>						-				
2009-09         CT#45         CP-090533         C4-092134         0228         3         F         Create-Session-Regressions         8.2.0         8.3.0           2009-09         CT#45         CP-090533         C4-092014         0228         2         F         Piggbacking Clarifications         8.2.0         8.3.0           2009-09         CT#45         CP-090533         C4-092014         0228         2         F         Piggbacking Clarifications         8.2.0         8.3.0           2009-09         CT#45         CP-090533         C4-092019         0231         F         Mediation         8.2.0         8.3.0           2009-09         CT#45         CP-090533         C4-092010         0233         1         F         Orship Bearer Request Dearer Level QoS         8.2.0         8.3.0           2009-09         CT#45         CP-090533         C4-092020         0234         1         F         Sigmont Distribution         8.2.0         8.3.0           2009-09         CT#45         CP-090533         C4-092070         0241         1         F         Sigmont Distribution         8.2.0         8.3.0           2009-09         CT#45         CP-090533         C4-092076         0244         1         F						-				
CP-090533         C4-092134         0228         3         F         Create-Session-Response messages         P           2000-09         CT#45         CP-090533         C4-092014         0232         2         F         Piggybacking Clarifications         8.2.0         8.3.0           2009-09         CT#45         CP-090533         C4-092018         0236         1         F         Changes to Modify-Bearer Request Cause value in ISR         8.2.0         8.3.0           2009-09         CT#45         CP-090533         C4-092019         0237         2         F         Modify Bearer Request Bearer Level QoS         8.2.0         8.3.0           2009-09         CT#45         CP-090533         C4-092020         0231         1         F         GTPV2 message descriptions         8.2.0         8.3.0           2009-09         CT#45         CP-090533         C4-092070         0241         1         F         Supported Indication         8.2.0         8.3.0           2009-09         CT#45         CP-090533         C4-092076         0244         1         F         Supported Indication         8.2.0         8.3.0           2009-09         CT#45         CP-090533         C4-092076         0244         1         F         Caterad			CP-090533	C4-092013	0226	1	Г			
2009-09         CT#45         CP-090533         C4-092017         0229         1         F         Changes to Modity-Bearer-Response         8.2.0         8.3.0           2009-09         CT#45         CP-090533         C4-092014         0232         2         F         Pigophacking Clarifications         8.2.0         8.3.0           2009-09         CT#45         CP-090533         C4-092019         0237         2         F         Modify Bearer Request Bearer Level QoS         8.2.0         8.3.0           2009-09         CT#45         CP-090533         C4-092002         0239         1         F         FTV2 message descriptions         8.2.0         8.3.0           2009-09         CT#45         CP-090533         C4-092002         0241         F         Skyported Indication         8.2.0         8.3.0           2009-09         CT#45         CP-090533         C4-092076         0245         1         F         Carifications on Sender-F-TEID for CP and 8.2.0         8.3.0           2009-09         CT#45         CP-090533         C4-092076         0245         1         F         Carification in ULI E and PDN Connection IE         8.2.0         8.3.0           2009-09         CT#45         CP-090533         C4-092078         0245	2009-09	CT#45	CP-000533	C4-092134	0228	3	F		0.2.0	0.3.0
2009-09         CT#45         CP-090533         C4-092014         0232         2         F         Piggybacking Clarifications         8.2.0         8.3.0           2009-09         CT#45         CP-090533         C4-092018         0236         1         F         Madity Bearer Request Cause value for ISR         8.2.0         8.3.0           2009-09         CT#45         CP-090533         C4-092019         0237         2         F         Modify Bearer Request Bearer Level QoS         8.2.0         8.3.0           2009-09         CT#45         C         Possible reject response Cause values in         8.2.0         8.3.0         8.2.0         8.3.0           2009-09         CT#45         C         F         Plane         Clarification on the usage of Version Not         8.2.0         8.3.0           2009-09         CT#45         C         C-090533         C4-092074         0244         1         F         Carefication on the usage of Version Not         8.2.0         8.3.0           2009-09         CT#45         C         C-090533         C4-092074         0244         1         F         Carefication in The Unsage of Version Not         8.2.0         8.3.0           2009-09         CT#45         C         C         F         C	2000-00	CT#45							820	830
2009-09         CT#45         CP-090533         C4-092018         0236         1         F         deadtrwation           2009-09         CT#45         CP-090533         C4-092019         0237         2         F         Modify Bearer Request Bearer Level QoS         8.2.0         8.3.0           2009-09         CT#45         CP-090533         C4-092002         0239         1         F         GTP-V2 message descriptions         8.2.0         8.3.0           2009-09         CT#45         CP-090533         C4-092002         0241         1         F         Plane         8.2.0         8.3.0           2009-09         CT#45         CP-090533         C4-092070         0241         1         F         Clarification on the usage of Version Not         8.2.0         8.3.0           2009-09         CT#45         CP-090533         C4-092076         0245         1         C         Carifications on Sender-F-TEID for CP and 8.2.0         8.3.0           2009-09         CT#45         CP-090533         C4-092076         0245         1         C         Carification and Sequence Number handing         8.2.0         8.3.0           2009-09         CT#45         CP-090533         C4-09276         0247         3         F         deacri										
CP-090533         C4-092018         0236         1         F         deactivation         deactivation           2009-09         CT#45         CP-090533         C4-092019         0237         2         F         Modify Bearer Request Bearer Level QoS         8.2.0         8.3.0           2009-09         CT#45         CP-090533         C4-092020         0239         1         F         GTP/2 missigle descriptions           2009-09         CT#45         C         Clarification on the usage of Version Not         8.2.0         8.3.0           2009-09         CT#45         C         Comports         Clarifications on Sender-F-TEID for CP and         8.2.0         8.3.0           2009-09         CT#45         CP-090533         C4-092076         0245         1         F         Case Value in Echo Response         8.2.0         8.3.0           2009-09         CT#45         CP-090533         C4-092076         0246         -         F         Case Value in Som Response         8.2.0         8.3.0           2009-09         CT#45         CP-090533         C4-09278         0249         1         F         definitions         GTP/2 Initial and Triggered Message         8.2.0         8.3.0           2009-09         CT#45         CP-090533 <td></td> <td></td> <td>01-030333</td> <td>04-032014</td> <td>0232</td> <td>2</td> <td></td> <td></td> <td></td> <td></td>			01-030333	04-032014	0232	2				
2009-09         CT#45         CP-090533         C4-092019         0237         2         F         Modify Bearer Request Bearer Level QoS         8.2.0         8.3.0           2009-09         CT#45         CP-090533         C4-092020         0239         1         F         GTPv2 message descriptions         8.2.0         8.3.0           2009-09         CT#45         CP-090533         C4-092002         0241         1         F         Plane         8.2.0         8.3.0           2009-09         CT#45         CP-090533         C4-092013         0243         2         F         Supported Indication         8.2.0         8.3.0           2009-09         CT#45         CP-090533         C4-092074         0244         1         F         Si3010/S16 CP IP Addr and TEID IEs         8.2.0         8.3.0           2009-09         CT#45         CP-090533         C4-092076         0245         1         F         Carrections in ULI IE and PDN Connection IE         8.2.0         8.3.0           2009-09         CT#45         CP-090533         C4-092078         0249         1         F         definition and Sequence Number handing         8.2.0         8.3.0           2009-09         CT#45         CP-090533         C4-092061         02	2003-03	01#43	CP-090533	C4-092018	0236	1	F		0.2.0	0.5.0
2009-09         CT#45         Possible reject response Cause values in         8.2.0         8.3.0           2009-09         CT#45         CP-090533         C4-092002         0241         1         F         GTPv2 message descriptions         8.2.0         8.3.0           2009-09         CT#45         CP-090533         C4-092002         0241         1         F         Plane         8.2.0         8.3.0           2009-09         CT#45         CP-090533         C4-092074         0243         2         F         Supported Indication         8.2.0         8.3.0           2009-09         CT#45         CP-090533         C4-092076         0241         1         F         Sals10/S16 CP IP Addr and TEID IES         8.2.0         8.3.0           2009-09         CT#45         CP-090533         C4-092076         0247         3         F         definitions         42.0         8.3.0           2009-09         CT#45         CP-090533         C4-092078         0249         1         F         descriptions         8.2.0         8.3.0           2009-09         CT#45         CP-090533         C4-092071         0249         1         F         descriptions         8.2.0         8.3.0           2009-09	2009-09	CT#45							820	830
CP-090533         C4-092020         Q239         1         F         GTPv2 message descriptions           2009-09         CT#45         CP-090533         C4-092002         Q241         1         F         SGW F-TEID for S1-U, S12 and S4 for User         8.2.0         8.3.0           2009-09         CT#45         CP-090533         C4-092070         Q241         1         F         Supported Indication         8.2.0         8.3.0           2009-09         CT#45         CP-090533         C4-092076         Q245         1         F         Supported Indication         8.2.0         8.3.0           2009-09         CT#45         CP-090533         C4-092076         Q245         1         F         Cause Value in Echo Response         8.2.0         8.3.0           2009-09         CT#45         CP-090533         C4-092078         Q249         1         F         definition and Sequence Number handling         8.2.0         8.3.0           2009-09         CT#45         CP-090533         C4-092078         Q249         1         F         definition and Sequence Number handling         8.2.0         8.3.0           2009-09         CT#45         CP-090533         C4-092078         Q249         1         F         definition and Sequence Numb			0. 000000	01002010	0201	~	•			
2009-09         CT#45         CP-090533         C4-092002         0241         1         F         Plane         SGW F-TEID for S1-U, S12 and S4 for User         8.2.0         8.3.0           2009-09         CT#45         CP-090533         C4-092103         0243         2         F         Supported Indication         8.2.0         8.3.0           2009-09         CT#45         CP-090533         C4-092076         0243         1         F         Silported Indication         8.2.0         8.3.0           2009-09         CT#45         CP-090533         C4-092076         0245         1         F         Gause Value in Echo Response         8.2.0         8.3.0           2009-09         CT#45         CP-090533         C4-092076         0246         -         F         definitions         Corrections in ULI IE and PDN Connection IE         8.2.0         8.3.0           2009-09         CT#45         CP-090533         C4-092078         0249         1         F         Add FNC to Target Identification IE         8.2.0         8.3.0           2009-09         CT#45         CP-090533         C4-092071         0256         1         F         Add TAC to Target Identification IE         8.2.0         8.3.0           2009-09         CT#45	2000 00	01// 10	CP-090533	C4-092020	0239	1	F		0.2.0	0.0.0
CP-090533         C4-092002         0241         1         F         Plane           2009-09         CT#45         CP-090533         C4-092103         0243         2         F         Supported Indication         8.2.0         8.3.0           2009-09         CT#45         CP-090533         C4-092074         0244         1         F         Sis/10/516 CP IP Addr and TEID IEs         8.2.0         8.3.0           2009-09         CT#45         CP-090533         C4-092076         0245         1         F         Cause Value in Echo Response         8.2.0         8.3.0           2009-09         CT#45         CP-090533         C4-091722         0246         -         F         definitions         GTPv2 Initial and Triggered Message         8.2.0         8.3.0           2009-09         CT#45         CP-090533         C4-092078         0249         1         F         descriptions         8.2.0         8.3.0           2009-09         CT#45         CP-090533         C4-092078         0249         1         F         Idefinition and Sequence Number handling         8.2.0         8.3.0           2009-09         CT#45         CP-090533         C4-092078         0249         1         F         Idefinition and Sequence Number handl	2009-09	CT#45					-		8.2.0	8.3.0
CP-090533         C4-092103         0243         2         F         Supported Indication			CP-090533	C4-092002	0241	1	F			
2009-09         CT#45         CP-090533         C4-092074         0244         1         F         Clarifications on Sender-F-TEID for CP and S3/S10/S16 CP IP Addr and TEID IEs         8.2.0         8.3.0           2009-09         CT#45         CP-090533         C4-092076         0245         1         F         Cause Value in Echo Response         8.2.0         8.3.0           2009-09         CT#45         CP-090533         C4-091722         0246         -         F         Cause Value in Echo Response         8.2.0         8.3.0           2009-09         CT#45         CP-090533         C4-092056         0247         3         F         definition and Sequence Number handling         0.8.3.0           2009-09         CT#45         CP-090533         C4-092078         0249         1         F         descriptions         82.0         8.3.0           2009-09         CT#45         CP-090533         C4-092071         0250         4         F         Add TAC to Target Identification IE         8.2.0         8.3.0           2009-09         CT#45         CP-090533         C4-092081         0256         1         F         Data Forwarding Tunnel Messages         82.0         8.3.0           2009-09         CT#45         CP-090534         C4-092	2009-09	CT#45						Clarification on the usage of Version Not	8.2.0	8.3.0
CP-090533         C4-092074         0244         1         F         S3/S10/S16 CP IP Addr and TEID IEs           2009-09         CT#45         CP-090533         C4-092076         0245         1         F         Cause Value in Echo Response         8.2.0         8.3.0           2009-09         CT#45         CP-090533         C4-092076         0246         -         F         definitions         Corrections in ULI IE and PDN Connection IE         8.2.0         8.3.0           2009-09         CT#45         CP-090533         C4-092078         0249         1         F         definitions and Sequence Number handling           2009-09         CT#45         CP-090533         C4-092078         0249         1         F         Add TAC to Target Identification IE         8.2.0         8.3.0           2009-09         CT#45         CP-090533         C4-092081         0256         1         F         Data Forwarding Tunnel Messages         8.2.0         8.3.0           2009-09         CT#45         CP-090533         C4-092082         0259         1         F         Paging cause         8.2.0         8.3.0           2009-09         CT#45         CP-090534         C4-092082         0259         1         F         Paging cause         8.2.			CP-090533	C4-092103	0243	2	F			
2009-09         CT#45         CP-090533         C4-092076         0245         1         F         Cause Value in Echo Response         8.2.0         8.3.0           2009-09         CT#45         CP-090533         C4-091722         0246         -         F         Cause Value in Echo Response         8.2.0         8.3.0           2009-09         CT#45         CP-090533         C4-092656         0247         3         F         definitions         8.2.0         8.3.0           2009-09         CT#45         CP-090533         C4-092078         0249         1         F         descriptions         8.2.0         8.3.0           2009-09         CT#45         CP-090533         C4-092078         0249         1         F         descriptions         8.2.0         8.3.0           2009-09         CT#45         CP-090533         C4-09209         0258         1         F         Data Forwarding Tunnel Messages         8.2.0         8.3.0           2009-09         CT#45         CP-090534         C4-092082         0259         1         F         Paging cause         8.2.0         8.3.0           2009-09         CT#45         CP-090534         C4-092082         0251         1         F         Deging cause<	2009-09	CT#45							8.2.0	8.3.0
2009-09         CT#45         CP-090533         C4-091722         0246         -         F         Corrections in ULI IE and PDN Connection IE         8.2.0         8.3.0           2009-09         CT#45         CP-090533         C4-092656         0247         3         F         definitions         GTPV2 Initial and Triggered Message         8.2.0         8.3.0           2009-09         CT#45         CP-090533         C4-092078         0249         1         F         Addinition and Sequence Number handling         8.2.0         8.3.0           2009-09         CT#45         CP-090533         C4-092078         0249         1         F         Add TAC to Target Identification IE         8.2.0         8.3.0           2009-09         CT#45         CP-090533         C4-092081         0256         1         F         Data Forwarding Tunnel Messages         8.2.0         8.3.0           2009-09         CT#45         CP-090534         C4-092081         0256         1         F         Paging cause         8.2.0         8.3.0           2009-09         CT#45         CP-090534         C4-092104         0262         2         F         Delete Bearer Failure Indication         8.2.0         8.3.0           2009-09         CT#45         CP-0				C4-092074	0244	1		S3/S10/S16 CP IP Addr and TEID IEs		
CP-090533         C4-091722         0246         -         F         definitions         GTPv2 Initial and Triggered Message         8.2.0         8.3.0           2009-09         CT#45         CP-090533         C4-092056         0247         3         F         definition and Sequence Number handling         8.2.0         8.3.0           2009-09         CT#45         CP-090533         C4-092078         0249         1         F         descriptions         8.2.0         8.3.0           2009-09         CT#45         CP-090533         C4-092081         0250         4         F         Adsorder TeTEID in Create Indirect         8.2.0         8.3.0           2009-09         CT#45         CP-090533         C4-092081         0256         1         F         Data Forwarding Tunnel Messages         8.2.0         8.3.0           2009-09         CT#45         CP-090534         C4-092081         0256         1         F         Paging cause         8.2.0         8.3.0           2009-09         CT#45         CP-090534         C4-092081         0261         3         F         Cleanup cause values         8.2.0         8.3.0           2009-09         CT#45         CP-090534         C4-092083         0263         1         F			CP-090533	C4-092076	0245	1	F		8.2.0	
2009-09         CT#45         CP-090533         C4-092656         0247         3         F         GTPv2 Initial and Triggered Message definition and Sequence Number handling         8.2.0         8.3.0           2009-09         CT#45         CP-090533         C4-092078         0249         1         F         descriptions         8.2.0         8.3.0           2009-09         CT#45         CP-090533         C4-092071         0250         4         F         Add TAC to Target Identification IE         8.2.0         8.3.0           2009-09         CT#45         CP-090533         C4-092081         0256         1         F         Data Forwarding Tunnel Messages         8.2.0         8.3.0           2009-09         CT#45         CP-090534         C4-092082         0259         1         F         Paging cause         8.2.0         8.3.0           2009-09         CT#45         CP-090534         C4-092104         0260         -         F         Response         8.2.0         8.3.0           2009-09         CT#45         CP-090534         C4-092104         0262         2         F         Delete Bearer Failure Indication         8.2.0         8.3.0           2009-09         CT#45         CP-090534         C4-092083         0	2009-09	CT#45					_		8.2.0	8.3.0
CP-090533         C4-092656         0247         3         F         definition and Sequence Number handling           2009-09         CT#45         CP-090533         C4-092078         0249         1         F         descriptions         8.2.0         8.3.0           2009-09         CT#45         CP-090533         C4-092078         0249         1         F         Add TAC to Target Identification IE         8.2.0         8.3.0           2009-09         CT#45         CP-090533         C4-092081         0256         1         F         Add FAC to Target Identification IE         8.2.0         8.3.0           2009-09         CT#45         CP-090534         C4-092082         0259         1         F         Pata Forwarding Tunnel Messages         8.2.0         8.3.0           2009-09         CT#45         CP-090534         C4-092082         0259         1         F         Paging cause         8.2.0         8.3.0           2009-09         CT#45         CP-090534         C4-09214         0260         -         F         Response         8.2.0         8.3.0           2009-09         CT#45         CP-090534         C4-092080         0264         2         F         Ies in Response         8.2.0         8.3.0			CP-090533	C4-091722	0246	-	F			
2009-09         CT#45         CP-090533         C4-092078         0249         1         F         Missing Cause values in some message         8.2.0         8.3.0           2009-09         CT#45         CP-090533         C4-092071         0250         4         F         Add TAC to Target Identification IE         8.2.0         8.3.0           2009-09         CT#45         CP-090533         C4-092081         0256         1         F         Data Forwarding Tunnel Messages         8.2.0         8.3.0           2009-09         CT#45         CP-090534         C4-092082         0259         1         F         Data Forwarding Tunnel Messages         8.2.0         8.3.0           2009-09         CT#45         CP-090534         C4-092082         0259         1         F         Paging cause         8.2.0         8.3.0           2009-09         CT#45         CP-090534         C4-092081         0260         -         F         Response         8.2.0         8.3.0           2009-09         CT#45         CP-090534         C4-092083         0263         1         F         Cleanup cause values         8.2.0         8.3.0           2009-09         CT#45         CP-090534         C4-092085         0264         2	2009-09	CT#45					_		8.2.0	8.3.0
CP-090533         C4-092078         0249         1         F         descriptions           2009-09         CT#45         CP-090533         C4-092071         0250         4         F         Add TAC to Target Identification IE         8.2.0         8.3.0           2009-09         CT#45         CP-090533         C4-092009         0256         1         F         IMS1 and Sender F-TEID in Create Indirect         8.2.0         8.3.0           2009-09         CT#45         CP-090534         C4-092080         0258         1         F         Indication in Forward Relocation messages         8.2.0         8.3.0           2009-09         CT#45         CP-090534         C4-092080         0259         1         F         Paging cause         8.2.0         8.3.0           2009-09         CT#45         CP-090534         C4-092051         0260         -         F         Response         8.2.0         8.3.0           2009-09         CT#45         CP-090534         C4-092080         0261         1         F         Cleanup Modify Bearer Request         8.2.0         8.3.0           2009-09         CT#45         CP-090534         C4-092085         0264         2         F         IEs in Response         8.2.0         8.3.0<	0000.00	07//45	CP-090533	C4-092656	0247	3	F		0.0.0	0.0.0
2009-09         CT#45         CP-090533         C4-092711         0250         4         F         Add TAC to Target Identification IE         8.2.0         8.3.0           2009-09         CT#45         CP-090533         C4-092001         0256         1         F         IMSI and Sender F-TEID in Create Indirect         8.2.0         8.3.0           2009-09         CT#45         CP-090534         C4-092009         0258         1         F         Indication in Forward Relocation messages         8.2.0         8.3.0           2009-09         CT#45         CP-090534         C4-092082         0259         1         F         Paging cause         8.2.0         8.3.0           2009-09         CT#45         CP-090534         C4-092081         0260         -         F         Response         8.2.0         8.3.0           2009-09         CT#45         CP-090534         C4-092081         0261         3         F         Cleanup cause values         8.2.0         8.3.0           2009-09         CT#45         CP-090534         C4-092081         0263         1         F         Cleanup cause values         8.2.0         8.3.0           2009-09         CT#45         CP-090534         C4-092086         0267         2	2009-09	CT#45		C4 002078	0240	4	-		8.2.0	8.3.0
2009-09         CT#45         CP-090533         C4-092081         0256         1         F         IMSI and Sender F-TEID in Create Indirect Data Forwarding Tunnel Messages         8.2.0         8.3.0           2009-09         CT#45         CP-090534         C4-092081         0258         1         F         Indication in Forward Relocation messages         8.2.0         8.3.0           2009-09         CT#45         CP-090534         C4-092082         0259         1         F         Paging cause         8.2.0         8.3.0           2009-09         CT#45         CP-090534         C4-092104         0260         -         F         Response         8.2.0         8.3.0           2009-09         CT#45         CP-090534         C4-092104         0262         Z         F         Delete Bearer Failure Indication         8.2.0         8.3.0           2009-09         CT#45         CP-090534         C4-092083         0263         1         F         Cleanup Modify Bearer Request         8.2.0         8.3.0           2009-09         CT#45         CP-090534         C4-092085         0264         2         F         IEs in Response         8.2.0         8.3.0           2009-09         CT#45         CP-090534         C4-092086	2000.00	CT#4E							0.0.0	0 2 0
CP-090533         C4-092081         0256         1         F         Data Forwarding Tunnel Messages           2009-09         CT#45         CP-090534         C4-092009         0258         1         F         Indication in Forward Relocation messages         8.2.0         8.3.0           2009-09         CT#45         CP-090534         C4-092082         0259         1         F         Paging cause         8.2.0         8.3.0           2009-09         CT#45         CP-090534         C4-091784         0260         -         F         Response         8.2.0         8.3.0           2009-09         CT#45         CP-090534         C4-092651         0261         3         F         Cleanup cause values         8.2.0         8.3.0           2009-09         CT#45         CP-090534         C4-092083         0263         1         F         Cleanup Modify Bearer Request         8.2.0         8.3.0           2009-09         CT#45         CP-090534         C4-092086         0264         2         F         IEs in Response         8.2.0         8.3.0           2009-09         CT#45         CP-090534         C4-092086         0267         2         F         Service Handover support         8.2.0         8.3.0 <td></td> <td></td> <td>CP-090533</td> <td>C4-092711</td> <td>0250</td> <td>4</td> <td>Г</td> <td></td> <td></td> <td></td>			CP-090533	C4-092711	0250	4	Г			
2009-09         CT#45         CP-090534         C4-092009         0258         1         F         Indication in Forward Relocation messages         8.2.0         8.3.0           2009-09         CT#45         CP-090534         C4-092082         0259         1         F         Paging cause         8.2.0         8.3.0           2009-09         CT#45         CP-090534         C4-091784         0260         -         F         Response         8.2.0         8.3.0           2009-09         CT#45         CP-090534         C4-092081         0261         3         F         Cleanup cause values         8.2.0         8.3.0           2009-09         CT#45         CP-090534         C4-092083         0263         1         F         Cleanup Modify Bearer Request         8.2.0         8.3.0           2009-09         CT#45         CP-090534         C4-092085         0264         2         F         IEs in Response         8.2.0         8.3.0           2009-09         CT#45         CP-090534         C4-092086         0267         2         F         Service Handover support         8.2.0         8.3.0           2009-09         CT#45         CP-090534         C4-092066         0267         2         F         <	2009-09	01#45	CP-090533	C4-092081	0256	1	F		0.2.0	0.3.0
2009-09         CT#45         CP-090534         C4-092082         0259         1         F         Paging cause         8.2.0         8.3.0           2009-09         CT#45         CP-090534         C4-091784         0260         -         F         Response         8.2.0         8.3.0           2009-09         CT#45         CP-090534         C4-092651         0261         3         F         Cleanup cause values         8.2.0         8.3.0           2009-09         CT#45         CP-090534         C4-092083         0263         1         F         Cleanup cause values         8.2.0         8.3.0           2009-09         CT#45         CP-090534         C4-092083         0263         1         F         Cleanup Modify Bearer Request         8.2.0         8.3.0           2009-09         CT#45         CP-090534         C4-092085         0264         2         F         IEs in Response         8.2.0         8.3.0           2009-09         CT#45         CP-090534         C4-092086         0267         2         F         Serving Network         8.2.0         8.3.0           2009-09         CT#45         CP-090534         C4-092105         0269         3         F         Fix incorrect interface nam	2000-00	CT#45							820	830
2009-09         CT#45         CP-090534         C4-091784         0260         -         F         Response         8.2.0         8.3.0           2009-09         CT#45         CP-090534         C4-092651         0261         3         F         Cleanup cause values         8.2.0         8.3.0           2009-09         CT#45         CP-090534         C4-092081         0263         1         F         Cleanup Cause values         8.2.0         8.3.0           2009-09         CT#45         CP-090534         C4-092081         0263         1         F         Cleanup Modify Bearer Request         8.2.0         8.3.0           2009-09         CT#45         CP-090534         C4-092085         0264         2         F         IEs in Response         8.2.0         8.3.0           2009-09         CT#45         CP-090534         C4-092086         0267         2         F         Serving Network         8.2.0         8.3.0           2009-09         CT#45         CP-090534         C4-092086         0267         2         F         Service Handover support         8.2.0         8.3.0           2009-09         CT#45         CP-090534         C4-09205         0269         3         F         reference and ot								· · · · · · · · · · · · · · · · · · ·		
CP-090534         C4-091784         0260         -         F         Response           2009-09         CT#45         CP-090534         C4-092651         0261         3         F         Cleanup cause values         8.2.0         8.3.0           2009-09         CT#45         CP-090534         C4-092104         0262         2         F         Delete Bearer Failure Indication         8.2.0         8.3.0           2009-09         CT#45         CP-090534         C4-092083         0263         1         F         Cleanup Modify Bearer Request         8.2.0         8.3.0           2009-09         CT#45         CP-090534         C4-092085         0264         2         F         IEs in Response         8.2.0         8.3.0           2009-09         CT#45         CP-090534         C4-092086         0267         2         F         Serving Network         8.2.0         8.3.0           2009-09         CT#45         CP-090534         C4-092106         0269         3         F         Servine Handover support         8.2.0         8.3.0           2009-09         CT#45         CP-090534         C4-092106         0270         1         F         Notification on cause value for Downlink Data         8.2.0         8.3.0			01-000004	04 032002	0200					
2009-09         CT#45         CP-090534         C4-092651         0261         3         F         Cleanup cause values         8.2.0         8.3.0           2009-09         CT#45         CP-090534         C4-092104         0262         2         F         Delete Bearer Failure Indication         8.2.0         8.3.0           2009-09         CT#45         CP-090534         C4-092083         0263         1         F         Cleanup Modify Bearer Request         8.2.0         8.3.0           2009-09         CT#45         CP-090534         C4-092085         0264         2         F         IEs in Response         8.2.0         8.3.0           2009-09         CT#45         CP-090534         C4-092086         0267         2         F         Serving Network         8.2.0         8.3.0           2009-09         CT#45         CP-090534         C4-092080         0267         2         F         Serving Network         8.2.0         8.3.0           2009-09         CT#45         CP-090534         C4-092105         0269         3         F         Service Handover support         8.2.0         8.3.0           2009-09         CT#45         CP-090534         C4-092106         0270         1         F	2000 00	01// 10	CP-090534	C4-091784	0260	-	F		0.2.0	0.0.0
2009-09         CT#45         CP-090534         C4-092104         0262         2         F         Delete Bearer Failure Indication         8.2.0         8.3.0           2009-09         CT#45         CP-090534         C4-092083         0263         1         F         Cleanup Modify Bearer Request         8.2.0         8.3.0           2009-09         CT#45         CP-090534         C4-092085         0264         2         F         IEs in Response         8.2.0         8.3.0           2009-09         CT#45         CP-090534         C4-092086         0267         2         F         Serving Network         8.2.0         8.3.0           2009-09         CT#45         CP-090534         C4-092086         0267         2         F         Serving Network         8.2.0         8.3.0           2009-09         CT#45         CP-090534         C4-09206         0268         3         F         Serving Network         8.2.0         8.3.0           2009-09         CT#45         CP-090534         C4-092105         0269         3         F         reference and other misreading texts         8.2.0         8.3.0           2009-09         CT#45         CP-090534         C4-092106         0270         1         F	2009-09	CT#45				3			8.2.0	8.3.0
2009-09         CT#45         CP-090534         C4-092083         0263         1         F         Cleanup Modify Bearer Request         8.2.0         8.3.0           2009-09         CT#45         CP-090534         C4-092085         0264         2         F         IEs in Response         8.2.0         8.3.0           2009-09         CT#45         CP-090534         C4-091790         0266         -         F         CS Paging Indication         8.2.0         8.3.0           2009-09         CT#45         CP-090534         C4-092086         0267         2         F         Serving Network         8.2.0         8.3.0           2009-09         CT#45         CP-090534         C4-092636         0268         3         F         Service Handover support         8.2.0         8.3.0           2009-09         CT#45         CP-090534         C4-092105         0269         3         F         reference and other misreading texts         8.2.0         8.3.0           2009-09         CT#45         CP-090534         C4-092106         0270         1         F         Clarification on cause value for Downlink Data         8.2.0         8.3.0           2009-09         CT#45         CP-090534         C4-092710         0271 <td< td=""><td></td><td></td><td></td><td></td><td></td><td></td><td></td><td></td><td></td><td></td></td<>										
2009-09         CT#45         CP-090534         C4-092085         0264         2         F         IEs in Response         8.2.0         8.3.0           2009-09         CT#45         CP-090534         C4-091790         0266         -         F         CS Paging Indication         8.2.0         8.3.0           2009-09         CT#45         CP-090534         C4-092086         0267         2         F         Serving Network         8.2.0         8.3.0           2009-09         CT#45         CP-090534         C4-092036         0268         3         F         Service Handover support         8.2.0         8.3.0           2009-09         CT#45         CP-090534         C4-092105         0269         3         F         Service Handover support         8.2.0         8.3.0           2009-09         CT#45         CP-090534         C4-092106         0270         1         F         Notification on cause value for Downlink Data         8.2.0         8.3.0           2009-09         CT#45         CP-090534         C4-092710         0271         2         F         handling           2009-09         CT#45         CP-090534         C4-092710         0276         1         F         Clarification on Authentication Vector en										
2009-09         CT#45         CP-090534         C4-091790         0266         -         F         CS Paging Indication         8.2.0         8.3.0           2009-09         CT#45         CP-090534         C4-092086         0267         2         F         Serving Network         8.2.0         8.3.0           2009-09         CT#45         CP-090534         C4-092636         0268         3         F         Service Handover support         8.2.0         8.3.0           2009-09         CT#45         CP-090534         C4-092105         0269         3         F         Service Handover support         8.2.0         8.3.0           2009-09         CT#45         CP-090534         C4-092105         0269         3         F         Fix incorrect interface name, incoreat inter										
2009-09         CT#45         CP-090534         C4-092086         0267         2         F         Serving Network         8.2.0         8.3.0           2009-09         CT#45         CP-090534         C4-092636         0268         3         F         Service Handover support         8.2.0         8.3.0           2009-09         CT#45         CP-090534         C4-092105         0269         3         F         Service Handover support         8.2.0         8.3.0           2009-09         CT#45         CP-090534         C4-092105         0269         3         F         Fix incorrect interface name, incorrect interface name, incorrect         8.2.0         8.3.0           2009-09         CT#45         CP-090534         C4-092106         0270         1         F         Notification on cause value for Downlink Data Notification         8.2.0         8.3.0           2009-09         CT#45         CP-090534         C4-092710         0271         2         F         handling           2009-09         CT#45         CP-090534         C4-092710         0271         2         F         clarification on Authentication Vector encoding         8.2.0         8.3.0           2009-09         CT#45         CP-090534         C4-092751         0278										
2009-09         CT#45         CP-090534         C4-092636         0268         3         F         Service Handover support         8.2.0         8.3.0           2009-09         CT#45         CP-090534         C4-092105         0269         3         F         Fix incorrect interface name, incorrect interface name, incorrect         8.2.0         8.3.0           2009-09         CT#45         CP-090534         C4-092106         0270         1         F         Fix incorrect interface name, incorrect interface name, incorrect         8.2.0         8.3.0           2009-09         CT#45         CP-090534         C4-092106         0270         1         F         Clarification on cause value for Downlink Data Notification         8.2.0         8.3.0           2009-09         CT#45         CP-090534         C4-092710         0271         2         F         Notification on the Authentication Vector         8.2.0         8.3.0           2009-09         CT#45         CP-090534         C4-092043         0276         1         F         Clarification on Authentication Vector encoding         8.2.0         8.3.0           2009-09         CT#45         CP-090535         C4-092751         0278         5         F         DT         0         2.0         8.3.0						2	F			
2009-09         CT#45         CP-090534         C4-092105         0269         3         F         Fix incorrect interface name, incorrect reference and other misreading texts         8.2.0         8.3.0           2009-09         CT#45         CP-090534         C4-092106         0270         1         F         Clarification on cause value for Downlink Data Notification         8.2.0         8.3.0           2009-09         CT#45         CP-090534         C4-092106         0270         1         F         Clarification on cause value for Downlink Data Notification         8.2.0         8.3.0           2009-09         CT#45         CP-090534         C4-092710         0271         2         F         Notification Failure Indication         8.2.0         8.3.0           2009-09         CT#45         CP-090534         C4-092710         0271         2         F         handling           2009-09         CT#45         CP-090534         C4-092043         0276         1         F         Clarification on Authentication Vector encoding         8.2.0         8.3.0           2009-09         CT#45         CP-090535         C4-092751         0278         5         F         DT         0         8.2.0         8.3.0           2009-09         CT#45         CP-09										
CP-090534         C4-092105         0269         3         F         reference and other misreading texts           2009-09         CT#45         CP-090534         C4-092106         0270         1         F         Clarification on cause value for Downlink Data Notification Failure Indication         8.2.0         8.3.0           2009-09         CT#45         CP-090534         C4-092710         0271         2         F         Notification Failure Indication         8.2.0         8.3.0           2009-09         CT#45         CP-090534         C4-092710         0271         2         F         Clarification on the Authentication Vector handling         8.2.0         8.3.0           2009-09         CT#45         CP-090534         C4-092043         0276         1         F         Clarification on Authentication Vector encoding         8.2.0         8.3.0           2009-09         CT#45         CP-090535         C4-092751         0278         5         F         DT         8         8.2.0         8.3.0           2009-09         CT#45         CP-090534         C4-092112         0279         3         F         Aligning MBR units to kbps         8.2.0         8.3.0           2009-09         CT#45         CP-090534         C4-092108         0281								11		
CP-090534         C4-092106         0270         1         F         Notification Failure Indication           2009-09         CT#45         CP-090534         C4-092710         0271         2         F         Clarification on the Authentication Vector handling         8.2.0         8.3.0           2009-09         CT#45         CP-090534         C4-092043         0276         1         F         Clarification on Authentication Vector encoding         8.2.0         8.3.0           2009-09         CT#45         CP-090535         C4-092043         0276         1         F         Clarification on Authentication Vector encoding         8.2.0         8.3.0           2009-09         CT#45         CP-090535         C4-092751         0278         5         F         DT         8.2.0         8.3.0           2009-09         CT#45         CP-090534         C4-092112         0279         3         F         Aligning MBR units to kbps         8.2.0         8.3.0           2009-09         CT#45         CP-090534         C4-092108         0281         1         F         Clarification to the PGW's UP address in Create Session Response         8.2.0         8.3.0           2009-09         CT#45         CP-090534         C4-092108         0281         1			CP-090534	C4-092105	0269	3	F			
2009-09         CT#45         CP-090534         C4-092710         0271         2         F         Clarification on the Authentication Vector handling         8.2.0         8.3.0           2009-09         CT#45         CP-090534         C4-092043         0276         1         F         Clarification on Authentication Vector encoding         8.2.0         8.3.0           2009-09         CT#45         CP-090534         C4-092043         0276         1         F         Clarification on Authentication Vector encoding         8.2.0         8.3.0           2009-09         CT#45         CP-090535         C4-092751         0278         5         F         DT         0         8.2.0         8.3.0           2009-09         CT#45         CP-090534         C4-092112         0279         3         F         Aligning MBR units to kbps         8.2.0         8.3.0           2009-09         CT#45         CP-090534         C4-092108         0281         1         F         Clarification to the PGW's UP address in Create Session Response         8.2.0         8.3.0           2009-09         CT#45         CP-090534         C4-092108         0281         1         F         Clarification to the PGW's UP address in Create Session Response         8.2.0         8.3.0	2009-09	CT#45						Clarification on cause value for Downlink Data	8.2.0	8.3.0
CP-090534         C4-092710         0271         2         F         handling           2009-09         CT#45         CP-090534         C4-092043         0276         1         F         Clarification on Authentication Vector encoding         8.2.0         8.3.0           2009-09         CT#45         CP-090535         C4-092751         0278         5         F         Clarification on Error indication for EPC and DT         8.2.0         8.3.0           2009-09         CT#45         CP-090534         C4-092112         0279         3         F         Aligning MBR units to kbps         8.2.0         8.3.0           2009-09         CT#45         CP-090534         C4-092108         0281         1         F         Clarification to the PGW's UP address in Create Session Response         8.2.0         8.3.0           2009-09         CT#45         CP-090534         C4-092108         0281         1         F         Clarification to the PGW's UP address in Create Session Response         8.2.0         8.3.0           2009-09         CT#45         C         Modify Bearer procedure for X2 and S1 based         8.2.0         8.3.0			CP-090534	C4-092106	0270	1	F	Notification Failure Indication		
2009-09         CT#45         CP-090534         C4-092043         0276         1         F         Clarification on Authentication Vector encoding         8.2.0         8.3.0           2009-09         CT#45         CP-090535         C4-092751         0278         5         F         DT         Clarification on Error indication for EPC and         8.2.0         8.3.0           2009-09         CT#45         CP-090534         C4-092751         0279         3         F         Aligning MBR units to kbps         8.2.0         8.3.0           2009-09         CT#45         CP-090534         C4-092112         0279         3         F         Aligning MBR units to kbps         8.2.0         8.3.0           2009-09         CT#45         CP-090534         C4-092108         0281         1         F         Clarification to the PGW's UP address in Create Session Response         8.2.0         8.3.0           2009-09         CT#45         V         Modify Bearer procedure for X2 and S1 based         8.2.0         8.3.0	2009-09	CT#45							8.2.0	8.3.0
2009-09         CT#45         CP-090535         C4-092751         0278         5         F         Clarification on Error indication for EPC and DT         8.2.0         8.3.0           2009-09         CT#45         CP-090534         C4-092112         0279         3         F         Aligning MBR units to kbps         8.2.0         8.3.0           2009-09         CT#45         CP-090534         C4-092112         0279         3         F         Aligning MBR units to kbps         8.2.0         8.3.0           2009-09         CT#45         CP-090534         C4-092108         0281         1         F         Clarification to the PGW's UP address in Create Session Response         8.2.0         8.3.0           2009-09         CT#45         V         Modify Bearer procedure for X2 and S1 based         8.2.0         8.3.0										
CP-090535         C4-092751         0278         5         F         DT            2009-09         CT#45         CP-090534         C4-092112         0279         3         F         Aligning MBR units to kbps         8.2.0         8.3.0           2009-09         CT#45         CP-090534         C4-092108         0281         1         F         Clarification to the PGW's UP address in Create Session Response         8.2.0         8.3.0           2009-09         CT#45         C         V         Modify Bearer procedure for X2 and S1 based         8.2.0         8.3.0			CP-090534	C4-092043	0276	1	F			
2009-09         CT#45         CP-090534         C4-092112         0279         3         F         Aligning MBR units to kbps         8.2.0         8.3.0           2009-09         CT#45         CP-090534         C4-092108         0281         1         F         Clarification to the PGW's UP address in Create Session Response         8.2.0         8.3.0           2009-09         CT#45         V         Modify Bearer procedure for X2 and S1 based         8.2.0         8.3.0	2009-09	CT#45	00 000-05	04.000	0070	_	_		8.2.0	8.3.0
2009-09         CT#45         CP-090534         C4-092108         0281         1         F         Clarification to the PGW's UP address in Create Session Response         8.2.0         8.3.0           2009-09         CT#45         Modify Bearer procedure for X2 and S1 based         8.2.0         8.3.0	0000.00	OT " : -							0.0.0	0.0.0
CP-090534         C4-092108         0281         1         F         Create Session Response         F           2009-09         CT#45         CT#45         Modify Bearer procedure for X2 and S1 based         8.2.0         8.3.0			CP-090534	C4-092112	0279	3	F			
2009-09 CT#45 Modify Bearer procedure for X2 and S1 based 8.2.0 8.3.0	2009-09	01#45		04.000400	0004	4	-		8.2.0	8.3.0
	2000.00	CT#4E	68-090534	64-092108	0281	1			0 0 0	020
	2009-09	01#45	CD 000524	C4 002696	0282	4	F	handovers	0.2.0	0.3.0

CP-090534         C4-092100         C29         I         F         Beater Response         Sourity         8.2.0         8.3.0           000-00         CT#45         CP-090534         C4-092000         022         I         F         Procedures         8.2.0         8.3.0           2000-00         CT#45         CP-090534         C4-092244         029         I         F         UL Clarification IE         8.2.0         8.3.           2000-00         CT#45         CP-090534         C4-092244         029         I         F         UL Clarification IE         8.2.0         8.3.           2000-00         CT#45         CP-090535         C4-092244         0303         I         F         Charging ID         8.2.0         8.3.           2000-00         CT#45         CP-090535         C4-092265         0309         I         F         Charging Gateway Address         8.2.0         8.3.           2000-00         CT#45         CP-090535         C4-092265         0309         I         F         Indirection of Carl Gateway Address         8.2.0         8.3.           2000-00         CT#45         CP-090535         C4-092267         0311         I         F         Indirection of Carl Gateway Address	Date	TSG #	TSG Doc	CT4 Doc	CR	Rev	Cat	Subject/Comment	Old	New
2006-00         CT#45         C+-90033         C+409200 028         P         For Corecutres         B2.0         B3.1           2006-00         CT#45         CP-900534         C4-092040 028         2         F         APN Restriction IE         B2.0         B3.3           2006-00         CT#45         CP-900534         C4-092040 0274         I         F         Fundament Restriction IE         B2.0         B3.3           2009-00         CT#45         CP-900534         C4-092040 0301         I         F         Request/Response         B2.0         B3.3           2009-00         CT#45         CP-900534         C4-092040 0301         I         F         Sciuw F-TEID         B2.0         B3.3           2009-00         CT#46         CP-900535         C4-092054 0301         I         F         Isterning Gamery Address         B2.0         B3.3           2009-00         CT#46         CP-900535         C4-092054 031         I         F         Interminited Isterning ID         Ister	2009-09	CT#45						Add necessary cause value to the Update	8.2.0	8.3.0
CP-09034         C-409200         C22         F         Procedures         Procedures           2009-00         CT#45         CP-090534         C4-092644         C28         1         F         Change Reporting IE         8.2.0         8.3.           2009-00         CT#45         CP-090534         C4-092644         0230         1         F         Changing ID         8.2.0         8.3.           2009-00         CT#45         CP-090534         C4-092647         0300         1         F         SKW FTEID         8.2.0         8.3.           2009-00         CT#45         CP-090535         C4-092647         0300         1         F         BdW FTEID         8.2.0         8.3.           2009-00         CT#45         CP-090535         C4-092655         0300         1         F         Calminations for GNG Handvers         8.2.0         8.3.           2009-00         CT#45         CP-090535         C4-092255         0310         1         F         Indirections of GNG Handvers         8.2.0         8.3.           2009-00         CT#45         CP-090535         C4-092257         0315         1         F         Cause value corrections         8.2.0         8.3.           2009-00			CP-090534	C4-092109	0290	1	F			
2009-00         CT#45         CP-090534         C4-092642         0280         1         F         Change Reporting IE         8.2.0         8.3.           2009-00         CT#45         CP-090534         C4-092640         0287         1         F         Changing ID         8.2.0         8.3.           2009-00         CT#45         CP-090534         C4-092640         030         1         F         Changing ID         8.2.0         8.3.           2009-00         CT#45         CP-090534         C4-092644         030         1         F         Seques/Response         8.2.0         8.3.           2009-00         CT#45         CP-090535         C4-092643         030         1         F         ISGM         FTEID         8.2.0         8.3.           2009-00         CT#45         CP-090535         C4-092645         030         1         F         Indirect Data Forwarding Tunnel clarifications         8.2.0         8.3.           2009-00         CT#45         CP-090535         C4-092676         0311         2         F         Caraging Gateway Address         8.2.0         8.3.           2009-00         CT#45         CP-090535         C4-092676         0311         2         F         Char	2009-09	C1#45		C4 002000	0000		-		8.2.0	8.3.0
2009-00         CT#45         CP-090534         C4-092644         0226         1         F         Change Reporting IE         8.2.0         8.3.           2009-00         CT#45         CP-090534         C4-092647         0302         1         F         Changing ID         8.2.0         8.3.           2009-00         CT#45         CP-090534         C4-092647         0302         1         F         Request/Response         8.2.0         8.3.           2009-00         CT#45         CP-090535         C4-092649         0304         1         F         BCM         8.2.0         8.3.           2009-00         CT#45         CP-090535         C4-092649         0304         1         F         IER Changing Gateway Address         8.2.0         8.3.           2009-00         CT#45         CP-090535         C4-092655         0310         1         F         IER changing Gateway Address         8.2.0         8.3.           2009-00         CT#45         CP-090535         C4-092655         0310         1         F         Iearriging Gateway Address         8.2.0         8.3.           2009-00         CT#45         CP-090535         C4-092650         0310         1         F         Iearriging Gateway Add	2000-00	CT#45				-			820	830
2009-00         CT#45         CP-090534         C4-092646         0.027         1         F         ULI Clamfoalion         8.2.0         8.3.           2009-00         CT#45         CP-090533         C4-092647         0.002         1         F         Request/Response         8.2.0         8.3.           2009-00         CT#45         CP-090533         C4-092647         0.002         1         F         Request/Response         8.2.0         8.3.           2009-00         CT#45         CP-090535         C4-092640         0.003         1         F         Edit claminations for Gr-Cp Handovers         8.2.0         8.3.           2009-00         CT#45         CP-090535         C4-092654         0.000         1         F         Indirect Data Forwarding Tunnel clamifications         8.2.0         8.3.           2009-00         CT#45         CP-090535         C4-092657         0.011         F         Icarlications         C-0.017         8.2.0         8.3.           2009-00         CT#45         CP-090535         C4-092667         0.011         F         Cause in the CSFB related messages         8.2.0         8.3.           2009-00         CT#45         CP-090535         C4-092677         0.011         F										
2009-09         CT#45         CP-090534         C4-092647         0.002         1         F         Charging LD         8.2.0         8.3.           2009-09         CT#45         CP-090535         C4-092647         0.002         1         F         Request/Response         8.2.0         8.3.           2009-09         CT#45         CP-090535         C4-092649         0.003         1         F         BCM         BCM <td< td=""><td></td><td></td><td></td><td></td><td></td><td>-</td><td></td><td></td><td></td><td>8.3.0</td></td<>						-				8.3.0
2009-00         CT#45         CP-09053         C4-092647         0302         1         F         Request/Response         8.2.0         8.3.           2009-00         CT#45         CP-090535         C4-092647         0302         1         F         SGW F-TEID         8.2.0         8.3.           2009-00         CT#45         CP-090535         C4-092652         0303         1         F         BCM         8.2.0         8.3.           2009-00         CT#45         CP-090535         C4-092654         0300         1         F         Ell clafifications         67.0         8.2.0         8.3.           2009-00         CT#45         CP-090535         C4-092654         0301         1         F         Indirect Data Forwarding Tunnel clarifications         8.2.0         8.3.           2009-00         CT#45         CP-090535         C4-092671         0311         1         F         Cause in the CSFB related messages         8.2.0         8.3.           2009-00         CT#45         CP-090535         C4-092671         0311         1         F         Cause in the CSFB related messages         8.2.0         8.3.           2009-00         CT#45         CP-090535         C4-092671         0311         F										8.3.0
CP-080534         C4-02647         0302         1         F         Request/Response         C           2009-00         CT#45         CP-080535         C4-02648         0304         1         F         BCM         E.2.0         8.3.           2009-00         CT#45         CP-080535         C4-02263         0307         1         F         Charging Gateway, Address         8.2.0         8.3.           2009-00         CT#45         CP-080535         C4-02264         0309         1         F         LBI Clafifications for Gr/Gp Handovers         8.2.0         8.3.           2009-00         CT#45         CP-080535         C4-02263         1011         F         Indirect Data Forwarding Tunnel clafifications         8.2.0         8.3.           2009-00         CT#45         CP-080535         C4-022677         151         F         Cause value corrections         8.2.0         8.3.           2009-00         CT#45         CP-080535         C4-022677         131         1         F         Cause value corrections         8.2.0         8.3.           2009-00         CT#45         CP-080535         C4-022681         1         F         Class in the CSFB related messages         8.2.0         8.3.           2009							-			8.3.0
2000-00         CT#45         CP-090535         C4-02625         C4-03265         C4-03275 <t< td=""><td></td><td></td><td></td><td></td><td>0302</td><td>1</td><td>F</td><td></td><td></td><td></td></t<>					0302	1	F			
2006-09         CT#45         CP-090635         C-4092651         0300         1         F         Charging Gateway Address         8.2.0         8.3.           2008-09         CT#45         CP-090635         C-4092651         0300         1         F         LBI Clamitications for GirQP Handovers         8.2.0         8.3.           2008-09         CT#45         CP-090635         C-4092651         0300         1         F         Indirect Data Forwarding Tunnel calrifications         8.2.0         8.3.           2008-09         CT#45         CP-090635         C-4092657         0311         1         F         Concurrent Running of Security Procedures         8.2.0         8.3.           2008-09         CT#45         CP-090535         C-4092677         0311         1         F         Response         8.2.0         8.3.           2008-09         CT#45         CP-090535         C-4092671         0321         1         F         Classe in the CSFB related messages         8.2.0         8.3.           2008-09         CT#45         CP-090535         C-4092670         0321         1         F         Classe in the CSFB related messages         8.2.0         8.3.           2008-09         CT#45         CP-090535         C-4092780 <td></td> <td></td> <td></td> <td></td> <td>0303</td> <td>1</td> <td></td> <td></td> <td>8.2.0</td> <td>8.3.0</td>					0303	1			8.2.0	8.3.0
2000-09         CT#45         CP-090535         C4-092653         C4-092654         Construction         Eacl         B.3.           2000-09         CT#45         CP-090535         C4-092635         C4-092635 <t< td=""><td></td><td></td><td></td><td></td><td></td><td></td><td></td><td></td><td></td><td>8.3.0</td></t<>										8.3.0
2000-09         CT+45         CP-090535         C4-09255         C3010         I         F         Trace management messages and IE related         8.2.0         8.3.           2009-09         CT445         CP-090535         C4-09255         0310         1         F         Indirect Data Forwarding Tunnel clarifications         8.2.0         8.3.           2009-09         CT445         CP-090535         C4-092557         0315         1         F         Concurrent Running of Security Procedures         8.2.0         8.3.           2009-09         CT445         CP-090535         C4-092677         0316         1         F         Cause in the CSFB related messages         8.2.0         8.3.           2009-09         CT445         CP-090535         C4-092671         0311         1         F         Cause in the CSFB related messages         8.2.0         8.3.           2009-09         CT445         CP-090535         C4-092670         0321         1         F         Cleanup Tace Management messages         8.2.0         8.3.           2009-09         CT445         CP-090535         C4-092630         0322         -         F         Cleanup Tace Management messages         8.2.0         8.3.           2009-09         CT445         CP-090535										8.3.0
CP-090335         C4-02265         Cost         F         clarifications         F         clarifications           2009-09         CT445         CP-090535         C4-02265         C311         I         F         Indirect Data Forwarding Tunnel clarifications         8.2.0         8.3.           2009-09         CT445         CP-090535         C4-02267         1311         I         F         Consurrent Running of Security Procedures         8.2.0         8.3.           2009-09         CT445         CP-090535         C4-02267         1311         I         F         Casus Pulse corrections         8.2.0         8.3.           2009-09         CT445         CP-090535         C4-02268         1318         I         F         Casus Pulse         8.2.0         8.3.           2009-09         CT445         CP-090535         C4-03268         0322         I         F         Cleanup actions 5.3 and 6.12         8.2.0         8.3.           2009-09         CT445         CP-090535         C4-032268         0325         I         F         Decentions 5.3 and 6.12         8.2.0         8.3.           2009-09         CT445         CP-090535         C4-032780         0325         I         F         Decentins the cost of ast of ast a			CP-090535	C4-092653	0308	1	F			8.3.0
2000-09         CT#45         CP-090535         C4-09285         0311         2         F         Indirect Data Forwarding Tunnel clamitations         8.2.0         8.3.           2000-09         CT#45         CP-090535         C4-092657         0315         1         F         Cause value corrections         8.2.0         8.3.           2000-09         CT#45         CP-090535         C4-092677         0316         1         F         Identification Response         8.2.0         8.3.           2000-09         CT#45         CP-090535         C4-092677         0311         1         F         Cause value corrections         8.2.0         8.3.           2000-09         CT#45         CP-090535         C4-092670         0321         1         F         Cleanup Erace Complete         8.2.0         8.3.           2000-09         CT#45         CP-090535         C4-092680         0322         -         F         Cleanup Erace Management messages         8.2.0         8.3.           2000-09         CT#45         CP-090535         C4-09270         0326         -         F         Cleanup Erace Management messages         8.2.0         8.3.           2000-09         CT#45         CP-090535         C4-09272         0326	2009-09	CT#45	CP 000535	C4 002654	0200	1	-		8.2.0	8.3.0
2000-09         CT#45         CP-090535         C4-09253         Oil 1         2         F         Concurrent Running of Security Procedures         8.2.0         8.3.           2000-09         CT#45         CP-090535         C4-092659         0316         1         F         Cause value corrections         8.2.0         8.3.           2009-09         CT#45         CP-090535         C4-092677         0317         1         F         Response         8.2.0         8.3.           2009-09         CT#45         CP-090535         C4-092670         0321         1         F         Cause in the CSFB related messages         8.2.0         8.3.           2009-09         CT#45         CP-090535         C4-092670         0321         1         F         Clearup Trace Management messages         8.2.0         8.3.           2009-09         CT#45         CP-090535         C4-092780         0324         1         F         Clearup Trace Management messages         8.2.0         8.3.           2009-09         CT#45         CP-090535         C4-092780         0332         1         F         Prosecte Requirments for grouped IE         8.2.0         8.3.           2009-09         CT#45         CP-090535         C4-092780         0334 </td <td>2000.00</td> <td>CT#45</td> <td></td> <td></td> <td></td> <td></td> <td></td> <td></td> <td>820</td> <td>830</td>	2000.00	CT#45							820	830
2009-09         CT#45         CP-090535         C4-092657         0316         1         F         I cause value corrections         8.2.0         8.3.           2009-09         CT#45         CP-090535         C4-092677         0317         1         F         Iterritician Response         8.2.0         8.3.           2009-09         CT#45         CP-090535         C4-092670         0311         1         F         Cause in the CSFB related messages         8.2.0         8.3.           2009-09         CT#45         CP-090535         C4-092670         0321         1         F         PCO Cause value corrections         8.2.0         8.3.           2009-09         CT#45         CP-090535         C4-092680         0322         -         F         Cleanup Trace Management message         8.2.0         8.3.           2009-09         CT#45         CP-090535         C4-092780         0325         -         F         Dersence Protinument for grouped IE         8.2.0         8.3.           2009-09         CT#45         CP-090535         C4-092780         0330         1         F         Trace Depti per session         8.2.0         8.3.           2009-09         CT#45         CP-090535         C4-092730         0330										
2009-09         CT#45         CP-090535         C4-092659         Oil Cite         NSAPI and EBI in Forward Relocation         8.2.0         8.3.           2009-09         CT#45         CP-090535         C4-092670         0311         1         F         Response         8.2.0         8.3.           2009-09         CT#45         CP-090535         C4-092670         0311         1         F         Response         8.2.0         8.3.           2009-09         CT#45         CP-090535         C4-092680         0322         1         F         Cleanup Trace Management messages         8.2.0         8.3.           2009-09         CT#45         CP-090535         C4-092680         0321         1         F         Cleanup Trace Management messages         8.2.0         8.3.           2009-09         CT#45         CP-090535         C4-092780         0324         1         F         P APN AMBR in the Create Bearer Request Response         8.2.0         8.3.           2009-09         CT#45         CP-090535         C4-092780         0332         1         F         P are presence Requirments for grouped IE         8.2.0         8.3.           2009-09         CT#45         CP-090535         C4-092740         0334         1										8.3.0
2000-09         CT#45         CP-090535         C4-092677         0317         I         F Response         8.2.0         8.3.           2000-09         CT#45         CP-090535         C4-092678         0318         1         F         Cause in the CSFB related messages         8.2.0         8.3.           2000-09         CT#45         CP-090535         C4-092680         0322         1         F         Cleanup Tace Management messages         8.2.0         8.3.           2000-09         CT#45         CP-090535         C4-092680         0322         -         F         Cleanup Tace Management messages         8.2.0         8.3.           2000-09         CT#45         CP-090535         C4-092800         0324         1         F         APN AMBR in the Create Bearer Request         8.2.0         8.3.           2000-09         CT#45         CP-090535         C4-09280         0322         -         F         Presence Requirments for grouped IE         8.2.0         8.3.           2000-09         CT#45         CP-090535         C4-092709         0330         1         F         Trace Depth per session         8.2.0         8.3.           2000-09         CT#45         CP-090535         C4-092710         0334         1										8.3.0
CP-090535         C4-092677         0317         1         F         Response         Period           2000-90         CT#45         CP-090535         C4-092678         0318         1         F         Update Bearer Complete         8.2.0         8.3.           2000-90         CT#45         CP-090535         C4-092678         0321         1         F         PCO IE         8.2.0         8.3.           2000-90         CT#45         CP-090535         C4-092368         0322         -         F         Cleanup section 5.3 and 8.12         8.2.0         8.3.           2000-90         CT#45         CP-090535         C4-092381         0325         1         F         UDP Source Port Number         8.2.0         8.3.           2000-90         CT#45         CP-090535         C4-092372         0326         -         F         Echo usage alignment with stage 2         8.2.0         8.3.           2009-90         CT#45         CP-090535         C4-092372         0330         1         F         Trace Depth per session         8.2.0         8.3.           2009-90         CT#45         CP-090535         C4-092712         0338         1         F         Cale nachue usage         8.2.0         8.3.							-			8.3.0
2009-09         CT#45         CP-090535         C4-092560         0320         1         F         Update Bearer Complete         8.2.0         8.3.           2009-09         CT#45         CP-090535         C4-092580         0321         1         F         PCo IE         8.2.0         8.3.           2009-09         CT#45         CP-090535         C4-092360         0323         -         F         Cleanup race Management messages         8.2.0         8.3.           2009-09         CT#45         CP-090535         C4-092360         0322         1         F         Cleanup race Reaguments for grouped IE         8.2.0         8.3.           2009-09         CT#45         CP-090535         C4-092372         0330         1         F         procedure         8.2.0         8.3.           2009-09         CT#45         CP-090535         C4-092740         0330         1         F         Trace Depth per session         8.2.0         8.3.           2009-09         CT#45         CP-090535         C4-092740         0336         4         F         F         Celencoding correction         8.2.0         8.3.           2009-09         CT#45         CP-090535         C4-092741         0338         1         F			CP-090535	C4-092677	0317	1	F			
2009-09         CT#45         CP-090535         C4-092679         0321         1         F         PCO IE         Standard         8.2.0         8.3.           2009-09         CT#45         CP-090535         C4-092368         0323         -         F         Cleanup trace Management messages         8.2.0         8.3.           2009-09         CT#45         CP-090535         C4-092860         0324         1         F         APN AMBR In the Create Bearer Request         8.2.0         8.3.           2009-09         CT#45         CP-090535         C4-092372         0326         -         F         Presence Requirments for grouped IE         8.2.0         8.3.           2009-09         CT#45         CP-090535         C4-092379         0330         1         F         Procedure         8.2.0         8.3.           2009-09         CT#45         CP-090535         C4-092371         0338         1         F         Echo usage alignment with stage 2         8.2.0         8.3.           2009-09         CT#45         CP-090535         C4-092713         0339         1         F         Cecl encoding correction         8.2.0         8.3.           2009-09         CT#45         CP-090535         C4-092713         0334	2009-09				0318	1	F	Cause in the CSFB related messages	8.2.0	8.3.0
2009-09         CT#45         CP-090535         C4-092368         0322         -         F         Cleanup Trace Management messages         8.2.0         8.3.           2009-09         CT#45         CP-090535         C4-092680         0324         1         F         Cleanup Section 5.3 and 8.12         8.2.0         8.3.           2009-09         CT#45         CP-090535         C4-092680         0324         1         F         Versence Requiments for grouped IE         8.2.0         8.3.           2009-09         CT#45         CP-090535         C4-092380         0332         -         F         Tesence Requiments for grouped IE         8.2.0         8.3.           2009-09         CT#45         CP-090535         C4-092380         0332         -         F         Trace Depth per session         8.2.0         8.3.           2009-09         CT#45         CP-090535         C4-092712         0334         -         F         Trace Depth per session         8.2.0         8.3.           2009-09         CT#45         CP-090535         C4-092712         0334         1         F         CC61 encoding correction         8.2.0         8.3.           2009-09         CT#45         CP-090535         C4-092712         0334										8.3.0
2009-09         CT#45         CP-090535         C4-092369         0323         -         F         Clearup section 5.3 and 8.12         8.2.0         8.3.           2009-09         CT#45         CP-090535         C4-092680         0324         1         F         ANMBR in the Create Bearer Request         8.2.0         8.3.           2009-09         CT#45         CP-090535         C4-092372         0326         -         F         Presence Requiments for grouped IE         8.2.0         8.3.           2009-09         CT#45         CP-090535         C4-092370         0330         1         F         procedure         8.2.0         8.3.           2009-09         CT#45         CP-090535         C4-092371         0334         -         F         Trace Depth per session         8.2.0         8.3.           2009-09         CT#45         CP-090535         C4-092710         0335         4         F         presence         8.2.0         8.3.           2009-09         CT#45         CP-090535         C4-092713         0334         1         F         CGI encoding correction         8.2.0         8.3.           2009-09         CT#45         CP-090535         C4-092713         0334         1         F						1				8.3.0
2009-09         CT#45         CP-090535         C4-092681         0324         1         F         APN AMBR in the Create Bearer Request         8.2.0         8.3.1           2009-09         CT#45         CP-090535         C4-092821         0325         1         F         UDP Source Port Number         8.2.0         8.3.1           2009-09         CT#45         CP-090535         C4-092780         0330         1         F         procedure         8.2.0         8.3.3           2009-09         CT#45         CP-090535         C4-092709         0330         1         F         Trace Depth per session         8.2.0         8.3.3           2009-09         CT#45         CP-090535         C4-092710         0335         4         F         Trace Depth per session         8.2.0         8.3.3           2009-09         CT#45         CP-090535         C4-092710         0336         1         F         CGC orading correction         8.2.0         8.3.3           2009-09         CT#45         CP-090535         C4-092713         0334         1         F         CGC encoting correction         8.2.0         8.3.3           2009-09         CT#45         CP-090535         C4-092736         0342         1         F										8.3.0
2009-09         CT#45         CP-090535         C4-092871         0326         1         F         IDP Source Port Number         8.2.0         8.3.           2009-09         CT#45         CP-090535         C4-092372         0326         -         F         Presence Requirments for grouped IE         8.2.0         8.3.           2009-09         CT#45         CP-090535         C4-092380         0332         -         F         Echo usage alignment with stage 2         8.2.0         8.3.           2009-09         CT#45         CP-090535         C4-092740         0335         4         F         Trace Depth per session         8.2.0         8.3.           2009-09         CT#45         CP-090535         C4-092710         0335         4         F         Dresence         8.2.0         8.3.           2009-09         CT#45         CP-090535         C4-092713         0331         1         F         ECGI encoding correction         8.2.0         8.3.           2009-09         CT#45         CP-090535         C4-092713         0341         1         F         Partial failure handling alignment with stage 2         8.2.0         8.3.           2009-09         CT#45         CP-090729         C4-092738         0342 <td< td=""><td></td><td></td><td></td><td></td><td></td><td></td><td></td><td>•</td><td></td><td>8.3.0</td></td<>								•		8.3.0
2009-09         CT#45         CP-090535         C4-092372         0326         -         F         Presence Requirments for grouped IE         8.2.0         8.3.           2009-09         CT#45         CP-090535         C4-092709         0330         1         F         procedure         Making PCO conditional for the Attach         8.2.0         8.3.           2009-09         CT#45         CP-090535         C4-092297         0334         -         F         Tcace Depth per session         8.2.0         8.3.           2009-09         CT#45         CP-090535         C4-092710         0336         1         F         ECGI encoding correction         8.2.0         8.3.           2009-09         CT#45         CP-090535         C4-092710         0336         1         F         Consistant PDN type setting         8.2.0         8.3.           2009-09         CT#45         CP-090535         C4-092710         0334         1         F         Cansistant PDN type setting         8.2.0         8.3.0           2009-09         CT#45         CP-090739         C4-092738         0342         2         F         SGW relocation         8.2.0         8.3.0           2009-09         CT#45         CP-090753         C4-092738         <										8.3.0
2009-09         CT#45         CP-090535         C4-092709         0330         1         F         Making PCO conditional for the Attach         8.2.0         8.3.3           2009-09         CT#45         CP-090535         C4-092790         0332         -         F         Echo usage alignment with stage 2         8.2.0         8.3.3           2009-09         CT#45         CP-090535         C4-092710         0335         4         F         Trace Depth per session         8.2.0         8.3.3           2009-09         CT#45         CP-090535         C4-092712         0338         1         F         ECGI encoding correction         8.2.0         8.3.3           2009-09         CT#45         CP-090535         C4-092713         0339         1         F         Consistant PDN type setting         8.2.0         8.3.3           2009-09         CT#45         CP-090535         C4-092714         0340         1         F         Partial failure handling alignment with stage 2         8.2.0         8.3.3           2009-09         CT#45         CP-090729         C4-092738         0342         2         F         Scow religo and GPV2-C         8.2.0         8.3.3           2009-09         CT#45         CP-090555         C4-092746										
CP-090535         C4-092709         0330         1         F         procedure           2009-09         CT#45         CP-090535         C4-092386         0332         -         F         Echo usage alignment with stage 2         8.2.0         8.3.           2009-09         CT#45         CP-090535         C4-092710         0333         1         F         Echo usage alignment with stage 2         8.2.0         8.3.           2009-09         CT#45         CP-090535         C4-092712         0338         1         F         ECGI encoding correction         8.2.0         8.3.           2009-09         CT#45         CP-090535         C4-092710         0338         1         F         ECGI encoding correction         8.2.0         8.3.           2009-09         CT#45         CP-090535         C4-092740         0342         2         F         SGW relocation         8.2.0         8.3.           2009-09         CT#45         CP-090535         C4-092748         0342         2         F         SGW relocation         8.2.0         8.3.           2009-09         CT#45         CP-090535         C4-092748         0342         2         F         SGW relocation         8.2.0         8.0. <td< td=""><td></td><td></td><td>CP-090535</td><td>C4-092372</td><td>0326</td><td>-</td><td>F</td><td></td><td></td><td></td></td<>			CP-090535	C4-092372	0326	-	F			
2009-09         CT#45         CP-090535         C4-092380         0332         -         F         Echo usage alignment with stage 2         8.2.0         8.3.3           2009-09         CT#45         CP-090535         C4-092370         0334         -         F         Trace Depth per session         8.2.0         8.3.3           2009-09         CT#45         CP-090535         C4-092710         0335         4         F         presence         7         8.2.0         8.3.3           2009-09         CT#45         CP-090535         C4-092713         0339         1         F         Consistant PDN type setting         8.2.0         8.3.3           2009-09         CT#45         CP-090535         C4-092714         0340         1         F         GTP cause value usage         8.2.0         8.3.3           2009-09         CT#45         CP-090535         C4-092738         0342         2         F         SGW relocation         8.2.0         8.3.3           2009-09         CT#45         CP-090535         C4-092715         0349         1         F         Securit Specification for GTPV2-C         8.2.0         8.3.3           2009-09         CT#45         CP-090558         C4-092715         0349         1	2009-09	01#45	CP-090535	C4-092709	0330	1	F	•	0.2.0	0.3.0
2009-09         CT#45         CP-090535         C4-092397         0334         -         F         Trace Depth per session         8.2.0         8.3.           2009-09         CT#45         CP-090535         C4-092740         0335         4         F         Backward compatibility requirements for presence         8.2.0         8.3.           2009-09         CT#45         CP-090535         C4-092714         0338         1         F         ECGI encoding correction         8.2.0         8.3.           2009-09         CT#45         CP-090535         C4-092714         0340         1         F         GTP Cause value usage         8.2.0         8.3.           2009-09         CT#45         CP-090739         C4-092738         0342         2         F         Partial failure handling alignment with stage 2         8.2.0         8.3.           2009-09         CT#45         CP-090535         C4-092738         0342         2         F         SGW relocation         ME relocation w/o         8.2.0         8.3.           2009-09         CT#45         CP-090535         C4-092714         0340         1         F         Delete Baarer Command PCO removal         8.2.0         8.3.           2009-09         CT#45         CP-090535	2009-09	CT#45							820	830
2009-09         CT#45         CP-090535         C4-092740         0335         4         F         Backward compatibility requirements for presence         8.2.0         8.3.           2009-09         CT#45         CP-090535         C4-092712         0338         1         F         ECGI encoding correction         8.2.0         8.3.           2009-09         CT#45         CP-090535         C4-092714         0340         1         F         ECGI encoding correction         8.2.0         8.3.           2009-09         CT#45         CP-090735         C4-092714         0340         1         F         GTP Cause value sage         8.2.0         8.3.           2009-09         CT#45         CP-090729         C4-092738         0342         2         F         SGW relocation         8.2.0         8.3.           2009-09         CT#45         CP-090535         C4-092715         0349         1         F         Genuity Specification for GTPV2-C         8.2.0         8.3.           2009-09         CT#45         CP-090535         C4-092748         0350         -         F         Delete Bearer Command PCO removal         8.2.0         8.3.           2009-09         CT#45         CP-090552         C4-092601         0253										8.3.0
CP-090535         C4-092712         O335         4         F         presence           2009-09         CT#45         CP-090535         C4-092713         O339         1         F         ECGI encoding correction         8.2.0         8.3.1           2009-09         CT#45         CP-090535         C4-092714         O340         1         F         GTP Cause value usage         8.2.0         8.3.1           2009-09         CT#45         CP-090729         C4-092626         O341         1         F         Partial failure handling alignment with stage 2         8.2.0         8.3.1           2009-09         CT#45         CP-090735         C4-092634         O342         2         F         SGW relocation         R.2.0         8.3.1           2009-09         CT#45         CP-090535         C4-092634         O346         1         F         Security Specification for GTPV2-C         8.2.0         8.3.1           2009-09         CT#45         CP-090535         C4-092478         O350         -         F         Delete Bearer Command PCO removal         8.2.0         8.3.2           2009-09         CT#45         CP-090559         C4-092601         O253         2         B         Scope of GTP-C protocol         8.2.0							-			8.3.0
2009-09         CT#45         CP-090535         C4-092713         0339         1         F         Consistant PDN type setting         8.2.0         8.3.           2009-09         CT#45         CP-090535         C4-092714         0340         1         F         GTP Cause value usage         8.2.0         8.3.           2009-09         CT#45         CP-090729         C4-092626         0341         1         F         Partial failure handling digment with stage 2         8.2.0         8.3.           2009-09         CT#45         CP-090729         C4-092634         0342         2         F         SGW relocation         8.2.0         8.3.           2009-09         CT#45         CP-090535         C4-092715         0349         1         F         GTPV2-C and GTPV2-C         8.2.0         8.3.           2009-09         CT#45         CP-090559         C4-092701         0350         -         F         Delete Bearer Command PCO removal         8.2.0         8.3.0           2009-09         CT#45         CP-090559         C4-092760         0255         1         C         IMEI based GTP Changes         8.2.0         9.0.0           2009-09         CT#45         CP-090562         C4-092700         0286         4			CP-090535	C4-092740	0335	4	F			
2009-09         CT#45         CP-090535         C4-092714         0340         1         F         GTP Cause value usage         8.2.0         8.3.3           2009-09         CT#45         CP-090729         C4-092626         0341         1         F         Partial failure handling alignment with stage 2         8.2.0         8.3.3           2009-09         CT#45         CP-090729         C4-092738         0342         2         F         SGW relocation         8.2.0         8.3.3           2009-09         CT#45         CP-090535         C4-092715         0349         1         F         Security Specification for GTPV2-C         8.2.0         8.3.3           2009-09         CT#45         CP-090535         C4-092715         0349         1         F         GTPV2-C and GTPV2-C         8.2.0         8.3.3           2009-09         CT#45         CP-090559         C4-092701         0254         4         B         MBMS session management messages         8.2.0         9.0.           2009-09         CT#45         CP-090552         C4-092600         0254         4         B         Unauthenticated IMSI for emergency in GTP         8.2.0         9.0.           2009-09         CT#45         CP-090562         C4-092500						1		ECGI encoding correction		8.3.0
2009-09         CT#45         CP-090729         C4-092626         0341         1         F         Partial failure handling alignment with stage 2         8.2.0         8.3.1           2009-09         CT#45         CP-090729         C4-092738         0342         2         F         SGW relocation         8.2.0         8.3.1           2009-09         CT#45         CP-090535         C4-092738         0342         2         F         SGW relocation         8.2.0         8.3.1           2009-09         CT#45         CP-090535         C4-092748         0340         1         F         Security Specification for GTPV2-C         8.2.0         8.3.1           2009-09         CT#45         CP-090553         C4-092478         0350         -         F         Delete Bearer Command PCO removal         8.2.0         8.3.1           2009-09         CT#45         CP-090559         C4-092100         0254         4         B         MBMS session management messages         8.2.0         9.0.1           2009-09         CT#45         CP-090562         C4-092500         0343         1         B         IMauthenticated IMSI for emergency in GTP         8.2.0         9.0.1           2009-09         CT#45         CP-090562         C4-092500										8.3.0
2009-09         CT#45         CP-090729         C4-092738         0342         2         F         Partial failure handling for MME relocation w/o         8.2.0         8.3.1           2009-09         CT#45         CP-090535         C4-092634         0346         1         F         Security Specification for GTPV2-C         8.2.0         8.3.1           2009-09         CT#45         CP-090535         C4-092715         0349         1         F         GTPv2-C and GTPv2-C'         8.2.0         8.3.1           2009-09         CT#45         CP-090555         C4-092061         0253         2         B         Scope of GTP-C protocol         8.2.0         9.0.1           2009-09         CT#45         CP-090552         C4-092061         0253         2         B         Scope of GTP-C protocol         8.2.0         9.0.1           2009-09         CT#45         CP-090562         C4-092500         0343         1         B         IMBI based GTP Changes         8.2.0         9.0.0           2009-09         CT#45         CP-090562         C4-092501         0344         1         B         Unauthenticated IMSI for emergency in GTP         8.2.0         9.0.0           2009-09         CT#45         CP-090769         C4-0932705										8.3.0
CP-090729         C4-092738         0342         2         F         SGW relocation           2009-09         CT#45         CP-090535         C4-092634         0346         1         F         Security Specification for GTPV2-C         8.2.0         8.3.1           2009-09         CT#45         CP-090535         C4-092715         0349         1         F         GTPv2-C and GTPv2-C'         8.2.0         8.3.1           2009-09         CT#45         CP-090555         C4-09261         0253         2         B         Scope of GTP-C protocol         8.2.0         8.2.0         9.0.1           2009-09         CT#45         CP-090559         C4-092601         0253         2         B         Scope of GTP-C protocol         8.2.0         9.0.1           2009-09         CT#45         CP-090562         C4-09134         0285         1         C         IMEI based GTP Changes         8.2.0         9.0.1           2009-09         CT#45         CP-090562         C4-092501         0344         1         B         Unauthenticated IMSI for emergency in GTP         8.2.0         9.0.1           2009-09         CT#45         CP-090562         C4-092501         0344         1         B         Unauthenticated IMSI in GTP messages			CP-090729	C4-092626	0341	1	F			
2009-09         CT#45         CP-090535         C4-092634         0346         1         F         Security Specification for GTPV2-C         8.2.0         8.3.1           2009-09         CT#45         CP-090535         C4-092715         0349         1         F         GTPV2-C and GTPV2-C'         8.3.0         8.3.0           2009-09         CT#45         CP-090535         C4-092478         0350         -         F         Delete Bearer Command PCO removal         8.2.0         8.3.0           2009-09         CT#45         CP-090559         C4-092601         0253         2         B         Scope of GTP-C protocol         8.2.0         9.0.0           2009-09         CT#45         CP-090562         C4-092601         0254         4         B         MBMS session management messages         8.2.0         9.0.0           2009-09         CT#45         CP-090562         C4-092500         0343         1         B         IMEI based Id in GTP messages         8.2.0         9.0.0           2009-09         CT#45         CP-090562         C4-092501         0344         1         B         Unauthenticated IMSI in GTP messages         8.2.0         9.0.0           2009-10         CT#46         CP-090769         C4-09280	2009-09	C1#45		C4 002728	0242	2	-		8.2.0	8.3.0
2009-09         CT#45         Avoiding Source Port Overlap between         8.2.0         8.3.1           2009-09         CT#45         CP-090535         C4-092478         0350         -         F         Delete Bearer Command PCO removal         8.2.0         8.3.1           2009-09         CT#45         CP-090559         C4-092061         0253         2         B         Scope of GTP-C protocol         8.2.0         9.0.1           2009-09         CT#45         CP-090562         C4-092603         0254         4         B         MBMS session management messages         8.2.0         9.0.1           2009-09         CT#45         CP-090562         C4-091934         0285         1         C         IMEI based GTP Changes         8.2.0         9.0.1           2009-09         CT#45         CP-090562         C4-092500         0343         1         B         Unauthenticated IMSI for emergency in GTP         8.2.0         9.0.1           2009-09         CT#45         CP-090562         C4-092500         0344         1         B         Unauthenticated IMSI in GTP messages         8.2.0         9.0.1           2009-10         CT#46         CP-090769         C4-0923160         0356         1         A         Selection Mode IE         9	2000-00	CT#45							820	830
CP-090535         C4-092715         0349         1         F         GTPv2-C and GTPv2-C'           2009-09         CT#45         CP-090535         C4-092478         0350         -         F         Delete Bearer Command PCO removal         8.2.0         8.3.           2009-09         CT#45         CP-090559         C4-092603         0254         4         B         MBMS session management messages         8.2.0         9.0.           2009-09         CT#45         CP-090552         C4-092603         0254         4         B         MBMS session management messages         8.2.0         9.0.           2009-09         CT#45         CP-090745         -         0286         4         B         Unauthenticated IMSI for emergency in GTP         8.2.0         9.0.           2009-09         CT#45         CP-090562         C4-092500         0341         1         B         Unauthenticated IMSI in GTP messages         8.2.0         9.0.0           2009-09         CT#46         CP-090562         C4-092260         0356         1         A         Selection Mode IE         9.0.1         9.1.1           2009-10         CT#46         CP-090769         C4-093268         0357         2         B         PTP bearer fallback         9.0.			01-030333	04-032034	0340	1	-	Avoiding Source Port Overlap between		
2009-09         CT#45         CP-090535         C4-092478         0350         -         F         Delete Bearer Command PCO removal         8.2.0         8.3.1           2009-09         CT#45         CP-090559         C4-092031         0254         4         B         MBMS session management messages         8.2.0         9.0.1           2009-09         CT#45         CP-090562         C4-092030         0254         4         B         MBMS session management messages         8.2.0         9.0.1           2009-09         CT#45         CP-090562         C4-092500         0343         1         B         Unauthenticated IMSI for emergency in GTP         8.2.0         9.0.1           2009-09         CT#45         CP-090562         C4-092501         0344         1         B         Unauthenticated IMSI for emergency in GTP         8.2.0         9.0.1           2009-09         CT#45         CP-090562         C4-092501         0344         1         B         Unauthenticated IMSI in GTP messages         8.2.0         9.0.0         9.0.1           2009-10         CT#46         CP-090769         C4-092380         0357         2         B         PTP bearer fallback         9.0.1         9.1.1           2009-12         CT#46         CP-	2000 00	01//40	CP-090535	C4-092715	0349	1	F		0.2.0	0.0.0
2009-09         CT#45         CP-090559         C4-092601         0253         2         B         Scope of GTP-C protocol         8.2.0         9.0.1           2009-09         CT#45         CP-090552         C4-092603         0254         4         B         MBMS session management messages         8.2.0         9.0.1           2009-09         CT#45         CP-090562         C4-091934         0285         1         C         IMEI based GTP Changes         8.2.0         9.0.1           2009-09         CT#45         CP-090562         C4-092500         0343         1         B         IMauthenticated IMSI for emergency in GTP         8.2.0         9.0.1           2009-09         CT#45         CP-090562         C4-092501         0344         1         B         Unauthenticated IMSI in GTP messages         8.2.0         9.0.1           2009-10         CT#46         CP-090769         C4-09210         0356         1         A         Selection Mode IE         9.0.1         9.1.1           2009-12         CT#46         CP-090779         C4-092830         0357         2         B         PTP bearer fallback         9.0.1         9.1.1           2009-12         CT#46         CP-090770         C4-092830         0353	2009-09	CT#45							8.2.0	8.3.0
2009-09         CT#45         CP-090559         C4-092603         0254         4         B         MBMS session management messages         8.2.0         9.0.1           2009-09         CT#45         CP-090562         C4-091934         0285         1         C         IMEI based GTP Changes         8.2.0         9.0.1           2009-09         CT#45         CP-090765         -         0286         4         B         Unauthenticated IMSI for emergency in GTP         8.2.0         9.0.1           2009-09         CT#45         CP-090562         C4-092500         0343         1         B         IMEI based Id in GTP messages         8.2.0         9.0.1           2009-09         CT#45         CP-090762         C4-092501         0344         1         B         Unauthenticated IMSI in GTP messages         8.2.0         9.0.1           2009-10         CT#46         CP-090769         C4-093160         0356         1         A         Selection Mode IE         9.0.1         9.1.1           2009-12         CT#46         CP-090769         C4-093288         0357         2         B         PTP bearer fallback         9.0.1         9.1.1           2009-12         CT#46         CP-090770         C4-092830         0363						2				9.0.0
2009-09         CT#45         CP-090562         C4-091934         0285         1         C         IMEI based GTP Changes         8.2.0         9.0.1           2009-09         CT#45         CP-090745         -         0286         4         B         Unauthenticated IMSI for emergency in GTP         8.2.0         9.0.1           2009-09         CT#45         CP-090562         C4-092500         0343         1         B         IMEI based Id in GTP messages         8.2.0         9.0.1           2009-09         CT#45         CP-090562         C4-092501         0344         1         B         Unauthenticated IMSI in GTP messages         8.2.0         9.0.1           2009-10         CT#46         CP-090562         C4-092501         0344         1         B         Unauthenticated IMSI in GTP messages         8.2.0         9.0.1           2009-10         CT#46         CP-090769         C4-0928160         0356         1         A         Selection Mode IE         9.0.1         9.1.1           2009-12         CT#46         CP-090770         C4-092830         0359         -         A         Bearer QoS in Modify Bearer Request         9.0.1         9.1.1           2009-12         CT#46         CP-090770         C4-092861         <	2009-09	CT#45			0254	4	В		8.2.0	9.0.0
2009-09         CT#45         CP-090562         C4-092500         0343         1         B         IMEI based Id in GTP messages         8.2.0         9.0.0           2009-09         CT#45         CP-090562         C4-092501         0344         1         B         Unauthenticated IMSI in GTP messages         8.2.0         9.0.0           2009-09         CT#46         CP-090562         C4-092501         0344         1         B         Unauthenticated IMSI in GTP messages         8.2.0         9.0.0         9.0.           2009-10         CT#46         CP-090769         C4-093160         0356         1         A         Selection Mode IE         9.0.1         9.1.1           2009-12         CT#46         CP-090770         C4-092830         0357         2         B         PTP bearer fallback         9.0.1         9.1.1           2009-12         CT#46         CP-090770         C4-092830         0363         -         A         Bearer QoS in Modify Bearer Request         9.0.1         9.1.1           2009-12         CT#46         CP-090770         C4-092837         0365         -         A         Bearer context in Create Session messages         9.0.1         9.1.1           2009-12         CT#46         CP-090770 <t< td=""><td>2009-09</td><td>CT#45</td><td>CP-090562</td><td>C4-091934</td><td>0285</td><td>1</td><td>С</td><td></td><td>8.2.0</td><td>9.0.0</td></t<>	2009-09	CT#45	CP-090562	C4-091934	0285	1	С		8.2.0	9.0.0
2009-09         CT#45         CP-090562         C4-092501         0344         1         B         Unauthenticated IMSI in GTP messages         8.2.0         9.0.0           2009-10         CT#46         Editorial correction. Wrong style was used in Paragraph character 7.1.3.         9.0.1         9.1.1           2009-12         CT#46         CP-090769         C4-093160         0356         1         A         Selection Mode IE         9.0.1         9.1.1           2009-12         CT#46         CP-090770         C4-092830         0357         2         B         PTP bearer fallback         9.0.1         9.1.1           2009-12         CT#46         CP-090770         C4-092830         0359         -         A         Bearer QOS in Modify Bearer Request         9.0.1         9.1.1           2009-12         CT#46         CP-090770         C4-092834         0363         -         A         Bearer context in Create Session messages         9.0.1         9.1.1           2009-12         CT#46         CP-090770         C4-092857         0365         -         A         Bearer context in Create Session messages         9.0.1         9.1.1           2009-12         CT#46         CP-090770         C4-092861         0369         -         A <td< td=""><td></td><td></td><td></td><td>-</td><td></td><td>4</td><td></td><td></td><td></td><td>9.0.0</td></td<>				-		4				9.0.0
2009-10         CT#46         Editorial correction. Wrong style was used in Paragraph character 7.1.3.         9.0.0         9.0.           2009-12         CT#46         CP-090769         C4-093160         0356         1         A         Selection Mode IE         9.0.1         9.1.1           2009-12         CT#46         CP-090798         C4-093288         0357         2         B         PTP bearer fallback         9.0.1         9.1.1           2009-12         CT#46         CP-090770         C4-092830         0359         -         A         Bearer QoS in Modify Bearer Request         9.0.1         9.1.1           2009-12         CT#46         CP-090770         C4-092830         0363         -         A         Bearer QoS in Modify Bearer Request         9.0.1         9.1.1           2009-12         CT#46         CP-090770         C4-092837         0363         -         A         Bearer context in Create Session messages         9.0.1         9.1.1           2009-12         CT#46         CP-090770         C4-092857         0365         -         A         Notification         9.0.1         9.1.1           2009-12         CT#46         CP-090770         C4-092861         0369         -         A         Signature and GUT1						1				9.0.0
2009-10         CT#46         Paragraph character 7.1.3.           2009-12         CT#46         CP-090769         C4-093160         0356         1         A         Selection Mode IE         9.0.1         9.1.1           2009-12         CT#46         CP-090798         C4-093288         0357         2         B         PTP bearer fallback         9.0.1         9.1.1           2009-12         CT#46         CP-090770         C4-092830         0359         -         A         Bearer QoS in Modify Bearer Request         9.0.1         9.1.1           2009-12         CT#46         CP-090770         C4-092830         0363         -         A         Bearer context in Create Session messages         9.0.1         9.1.1           2009-12         CT#46         CP-090770         C4-092837         0363         -         A         Bearer context in Create Session messages         9.0.1         9.1.1           2009-12         CT#46         CP-090770         C4-092857         0365         -         A         Notification         9.0.1         9.1.1           2009-12         CT#46         CP-090770         C4-092861         0369         -         A         Notification         9.0.1         9.1.1           2009-12	2009-09	CT#45	CP-090562	C4-092501	0344	1	В			9.0.0
2009-12         CT#46         CP-090769         C4-093160         0356         1         A         Selection Mode IE         9.0.1         9.1.1           2009-12         CT#46         CP-090798         C4-093288         0357         2         B         PTP bearer fallback         9.0.1         9.1.1           2009-12         CT#46         CP-090770         C4-092830         0359         -         A         Bearer QoS in Modify Bearer Request         9.0.1         9.1.1           2009-12         CT#46         CP-090770         C4-092830         0361         1         A         Release Access Bearer Request         9.0.1         9.1.1           2009-12         CT#46         CP-090770         C4-092834         0363         -         A         Bearer context in Create Session messages         9.0.1         9.1.1           2009-12         CT#46         CP-090770         C4-092857         0365         -         A         Bearer context in Create Session messages         9.0.1         9.1.1           2009-12         CT#46         CP-090770         C4-092861         0369         -         A         Bearer context in Create Session messages         9.0.1         9.1.1           2009-12         CT#46         CP-090770         C4-092861<	0000 40	07/10							9.0.0	9.0.1
2009-12         CT#46         CP-090798         C4-093288         0357         2         B         PTP bearer fallback         9.0.1         9.1.1           2009-12         CT#46         CP-090770         C4-092830         0359         -         A         Bearer QoS in Modify Bearer Request         9.0.1         9.1.1           2009-12         CT#46         CP-090770         C4-092830         0361         1         A         Release Access Bearer Request         9.0.1         9.1.1           2009-12         CT#46         CP-090770         C4-092834         0363         -         A         Bearer context in Create Session messages         9.0.1         9.1.1           2009-12         CT#46         CP-090770         C4-092857         0365         -         A         Bearer context in Create Session messages         9.0.1         9.1.1           2009-12         CT#46         CP-090770         C4-092861         0369         -         A         Notification         9.0.1         9.1.1           2009-12         CT#46         CP-090770         C4-092861         0369         -         A         Signature and GUTI         9.0.1         9.1.1           2009-12         CT#46         CP-090770         C4-093331         0373			00.000700	04.0004.00	0050	4	٨	01	0.0.1	010
2009-12         CT#46         CP-090770         C4-092830         0359         -         A         Bearer QoS in Modify Bearer Request         9.0.1         9.1.1           2009-12         CT#46         CP-090769         C4-093705         0361         1         A         Release Access Bearer Request         9.0.1         9.1.1           2009-12         CT#46         CP-090770         C4-092834         0363         -         A         Bearer context in Create Session messages         9.0.1         9.1.1           2009-12         CT#46         CP-090770         C4-092857         0365         -         A         Bearer context in Create Session messages         9.0.1         9.1.1           2009-12         CT#46         CP-090770         C4-092857         0365         -         A         ISRAI flag in the Forward Relocation Complete         9.0.1         9.1.1           2009-12         CT#46         CP-090770         C4-092861         0369         -         A         Notification         9.0.1         9.1.1           2009-12         CT#46         CP-090770         C4-093329         0371         1         A         APN IE encoding         9.0.1         9.1.1           2009-12         CT#46         CP-090770         C4-093331										
2009-12         CT#46         CP-090769         C4-093705         0361         1         A         Release Access Bearer Request         9.0.1         9.1.1           2009-12         CT#46         CP-090770         C4-092834         0363         -         A         Bearer context in Create Session messages         9.0.1         9.1.1           2009-12         CT#46         CP-090770         C4-092857         0365         -         A         Bearer context in Create Session messages         9.0.1         9.1.1           2009-12         CT#46         CP-090770         C4-092857         0365         -         A         ISRAI flag in the Forward Relocation Complete         9.0.1         9.1.1           2009-12         CT#46         CP-090770         C4-092861         0369         -         A         Notification         9.0.1         9.1.1           2009-12         CT#46         CP-090770         C4-093329         0371         1         A         APN IE encoding         9.0.1         9.1.1           2009-12         CT#46         CP-090770         C4-093331         0373         1         A         APN IE encoding         9.0.1         9.1.1           2009-12         CT#46         CP-090770         C4-093331         0373 <td></td>										
2009-12         CT#46         CP-090770         C4-092834         0363         -         A         Bearer context in Create Session messages         9.0.1         9.1.1           2009-12         CT#46         CP-090770         C4-092857         0365         -         A         ISRAI flag in the Forward Relocation Complete         9.0.1         9.1.1           2009-12         CT#46         CP-090770         C4-092857         0365         -         A         ISRAI flag in the Forward Relocation Complete         9.0.1         9.1.1           2009-12         CT#46         CP-090770         C4-092861         0369         -         A         Mapping between RAI, P-TMSI, P-TMSI         9.0.1         9.1.1           2009-12         CT#46         CP-090770         C4-093329         0371         1         A         APN IE encoding         9.0.1         9.1.1           2009-12         CT#46         CP-090770         C4-093331         0373         1         A         APN IE encoding         9.0.1         9.1.1           2009-12         CT#46         CP-090770         C4-093331         0373         1         A         Issanture and GUTI         9.0.1         9.1.1           2009-12         CT#46         CP-090770         C4-093335										
2009-12         CT#46         CP-090770         C4-092857         0365         -         A         ISRAI flag in the Forward Relocation Complete         9.0.1         9.1.1           2009-12         CT#46         CP-090770         C4-092861         0369         -         A         Notification         9.0.1         9.1.1           2009-12         CT#46         CP-090770         C4-092861         0369         -         A         Mapping between RAI, P-TMSI, P-TMSI         9.0.1         9.1.1           2009-12         CT#46         CP-090770         C4-093329         0371         1         A         APN IE encoding         9.0.1         9.1.1           2009-12         CT#46         CP-090770         C4-093331         0373         1         A         APN IE encoding         9.0.1         9.1.1           2009-12         CT#46         CP-090770         C4-093331         0373         1         A         APN Restriction         9.0.1         9.1.1           2009-12         CT#46         CP-090770         C4-093335         0377         1         A         Cause value "Invalid reply from remote peer"         9.0.1         9.1.1           2009-12         CT#46         CP-090770         C4-093337         0380         1 </td <td></td> <td></td> <td></td> <td></td> <td></td> <td></td> <td></td> <td></td> <td></td> <td>9.1.0</td>										9.1.0
2009-12         CT#46         CP-090770         C4-092857         0365         -         A         Notification           2009-12         CT#46         CP-090770         C4-092861         0369         -         A         Mapping between RAI, P-TMSI, P-TMSI         9.0.1         9.1.1           2009-12         CT#46         CP-090770         C4-092861         0369         -         A         Signature and GUTI         9.0.1         9.1.1           2009-12         CT#46         CP-090770         C4-093329         0371         1         A         APN IE encoding         9.0.1         9.1.1           2009-12         CT#46         CP-090770         C4-093331         0373         1         A         APN IE encoding         9.0.1         9.1.1           2009-12         CT#46         CP-090770         C4-093331         0373         1         A         APN Restriction         9.0.1         9.1.1           2009-12         CT#46         CP-090770         C4-093335         0377         1         A         Cause value "Invalid reply from remote peer"         9.0.1         9.1.1           2009-12         CT#46         CP-090770         C4-093337         0380         1         A         Indication Flags in Delete Session Req		0	2. 000110	5.002004						9.1.0
2009-12         CT#46         CP-090770         C4-092861         0369         -         A         Mapping between RAI, P-TMSI, P-TMSI         9.0.1         9.1.1           2009-12         CT#46         CP-090770         C4-093329         0371         1         A         APN IE encoding         9.0.1         9.1.1           2009-12         CT#46         CP-090770         C4-093329         0371         1         A         APN IE encoding         9.0.1         9.1.1           2009-12         CT#46         CP-090770         C4-093331         0373         1         A         APN IE encoding         9.0.1         9.1.1           2009-12         CT#46         CP-090770         C4-093331         0373         1         A         APN Restriction         9.0.1         9.1.1           2009-12         CT#46         CP-090770         C4-093335         0377         1         A         Correction on the condition for resource release of other CN node         9.0.1         9.1.1           2009-12         CT#46         CP-090770         C4-093335         0377         1         A         Cause value "Invalid reply from remote peer"         9.0.1         9.1.1           2009-12         CT#46         CP-090770         C4-093337         03	2009-12	CT#46	CP-090770	C4-092857	0365	-	А			
2009-12         CT#46         CP-090770         C4-092861         0369         -         A         signature and GUTI           2009-12         CT#46         CP-090770         C4-093329         0371         1         A         APN IE encoding         9.0.1         9.1.1           2009-12         CT#46         CP-090770         C4-093331         0373         1         A         APN IE encoding         9.0.1         9.1.1           2009-12         CT#46         CP-090770         C4-093331         0373         1         A         APN Restriction on the condition for resource release of other CN node         9.0.1         9.1.1           2009-12         CT#46         CP-090770         C4-093335         0377         1         A         Correction on the condition for resource release of other CN node         9.0.1         9.1.1           2009-12         CT#46         CP-090770         C4-093335         0377         1         A         Cause value "Invalid reply from remote peer"         9.0.1         9.1.1           2009-12         CT#46         CP-090770         C4-093337         0380         1         A         Indication Flags in Delete Session Request         9.0.1         9.1.1									9.0.1	9.1.0
2009-12         CT#46         CP-090770         C4-093331         0373         1         A         Correction on the condition for resource release of other CN node         9.0.1         9.1.4           2009-12         CT#46         CP-090770         C4-093331         0373         1         A         release of other CN node         9.0.1         9.1.4           2009-12         CT#46         CP-090970         -         0375         2         APN Restriction         9.0.1         9.1.1           2009-12         CT#46         CP-090770         C4-093335         0377         1         A         Cause value "Invalid reply from remote peer"         9.0.1         9.1.1           2009-12         CT#46         CP-090770         C4-093337         0380         1         A         Indication Flags in Delete Session Request         9.0.1         9.1.4						-		signature and GUTI		
2009-12         CT#46         CP-090770         C4-093331         0373         1         A         release of other CN node         9001           2009-12         CT#46         CP-090970         -         0375         2         APN Restriction         9.0.1         9.1.1           2009-12         CT#46         CP-090770         C4-093335         0377         1         A         Cause value "Invalid reply from remote peer"         9.0.1         9.1.1           2009-12         CT#46         CP-090770         C4-093337         0380         1         A         Indication Flags in Delete Session Request         9.0.1         9.1.1	2009-12	CT#46	CP-090770	C4-093329	0371	1	A			9.1.0
2009-12         CT#46         CP-090970         -         0375         2         APN Restriction         9.0.1         9.1.1           2009-12         CT#46         CP-090770         C4-093335         0377         1         A         Cause value "Invalid reply from remote peer"         9.0.1         9.1.1           2009-12         CT#46         CP-090770         C4-093337         0380         1         A         Indication Flags in Delete Session Request         9.0.1         9.1.1		OTUS	00.000	04.000000					9.0.1	9.1.0
2009-12         CT#46         CP-090770         C4-093335         0377         1         A         Cause value "Invalid reply from remote peer"         9.0.1         9.1.1           2009-12         CT#46         CP-090770         C4-093337         0380         1         A         Indication Flags in Delete Session Request         9.0.1         9.1.1				C4-093331			A		0.0.1	0.1.5
2009-12 CT#46 CP-090770 C4-093337 0380 1 A Indication Flags in Delete Session Request 9.0.1 9.1.				-			٨			9.1.0
2009-12 CT#46 CP-090770 C4-093339 0382 1 A Suspend 9.0.1 9.1.1	2009-12	CT#46 CT#46	CP-090770 CP-090770	C4-093337 C4-093339	0380			Suspend	9.0.1	9.1.0

Composition         Composition         Constraint         Removal of forwarding Charging Gateway         9.1         9.1         9.1           2009-12         CT446         CP-090770         C4-092893         0388         2         A         A Charging ID in S4-SGSN         9.0         9.1         9.1         9.1         9.1         9.1         9.1         9.1         9.1         9.1         9.1         9.1         9.1         9.1         9.1         9.1         9.1         9.1         9.1         9.1         9.1         9.1         9.1         9.1         9.1         9.1         9.1         9.1         9.1         9.1         9.1         9.1         9.1         9.1         9.1         9.1         9.1         9.1         9.1         9.1         9.1         9.1         9.1         9.1         9.1         9.1         9.1         9.1         9.1         9.1         9.1         9.1         9.1         9.1         9.1         9.1         9.1         9.1         9.1         9.1         9.1         9.1         9.1         9.1         9.1         9.1         9.1         9.1         9.1         9.1         9.1         9.1         9.1         9.1         9.1         9.1 <td< th=""><th>Date</th><th>TSG #</th><th>TSG Doc</th><th>CT4 Doc</th><th>CR</th><th>Rev</th><th>Cat</th><th>Subject/Comment</th><th>Old</th><th>New</th></td<>	Date	TSG #	TSG Doc	CT4 Doc	CR	Rev	Cat	Subject/Comment	Old	New
2009-12         CT#46         CP-090770         C4-09289         0390         -         A         Charging ID in S4-5GSN         9.0.1         8.1.0           2009-12         CT#46         CP-090770         C4-09289         0390         -         A         Session Response         9.0.1         9.1.0         1.0           2009-12         CT#46         CP-090770         C4-09336         0392         1         A         Algement With Stage-2         9.0.1         9.1.0         1.1.0           2009-12         CT#46         CP-090776         C4-093269         0399         4         B         Deported C-08269         9.0.1         9.1.0         9.0.1         9.1.0         9.0.1         9.0.1         9.0.1         9.0.1         9.0.1         9.0.1         9.0.1         9.0.1         9.0.1         9.0.1         9.0.1         9.0.1         9.0.1         9.0.1         9.0.1         9.0.1         9.0.1         9.0.1         9.0.1         9.0.1         9.0.1         9.0.1         9.0.1         9.0.1         9.0.1         9.0.1         9.0.1         9.0.1         9.0.1         9.0.1         9.0.1         9.0.1         9.0.1         9.0.1         9.0.1         9.0.1         9.0.1         9.0.1         9.0.1         9.0					-			Removal of forwarding Charging Gateway		9.1.0
Composition         Connection of Message Direction for Create         9.1.1         9.1.0           2009-12         CT#46         CP-080770         C4-09289         038         1         PCF (Prohinit Payload Compression)         9.0.1         9.1.0           2009-12         CT#46         CP-080770         C4-093370         0383         3         A algorine and ULI included in Bearer         9.0.1         9.1.0           2009-12         CT#46         CP-080770         C4-093271         0373         3         B Depont for CSE based charging         9.0.1         9.1.0         9.1.0         9.1.0         9.1.0         9.1.0         9.1.1         9.1.0         9.1.1         9.1.0         9.1.1         9.1.1         9.1.1         9.1.1         9.1.1         9.1.1         9.1.1         9.1.1         9.1.1         9.1.1         9.1.1         9.1.1         9.1.1         9.1.1         9.1.1         9.1.1         9.1.1         9.1.1         9.1.1         9.1.1         9.1.1         9.1.1         9.1.1         9.1.1         9.1.1         9.1.1         9.1.1         9.1.1         9.1.1         9.1.1         9.1.1         9.1.1         9.1.1         9.1.1         9.1.1         9.1.1         9.1.1         9.1.1         9.1.1         9.1.1         9.1.1<						0			0.0.4	0.1.0
2009-12         CT#46         CP-090770         C4-092880         0390         -         A         Session Response         -           2009-12         CT#46         CP-090770         C4-093345         0392         1         A         Response messages         9.0.1         9.1.0           2009-12         CT#46         CP-090770         C4-093370         0393         3         A         Net rocation information         9.0.1         9.1.0           2009-12         CT#46         CP-090770         C4-094376         0397         3         A         User Location information         9.0.1         9.1.0         9.0.1         9.1.0         9.0.1         9.1.0         9.0.1         9.1.0         9.0.1         9.1.0         9.0.1         9.1.0         9.0.1         9.1.0         9.0.1         9.1.0         9.0.1         9.1.0         9.0.1         9.1.0         9.0.1         9.1.0         9.0.1         9.1.0         9.0.1         9.1.0         9.0.1         9.0.1         9.1.0         9.0.1         9.1.0         9.0.1         9.1.0         9.0.1         9.1.0         9.0.1         9.1.0         9.0.1         9.1.0         9.0.1         9.1.0         9.0.1         9.1.0         9.0.1         9.1.0         9.0.1	2009-12	C1#46	CP-090770	C4-092893	0388	2	A			
200912         CT#46         CP-090770         C4-093397         0333         3         A         Alignment with Siage-2         9.1.1         9.1.1         9.1.0           200912         CT#46         CP-090770         C4-093397         0333         3         A         Response messages         9.0.1         9.1.0         9.1.0         9.0.1         9.1.0         9.0.1         9.1.0         9.0.1         9.1.0         9.0.1         9.1.0         9.0.1         9.1.0         9.0.1         9.1.0         9.0.1         9.1.0         9.0.1         9.1.0         9.0.1         9.1.0         9.0.1         9.1.0         9.0.1         9.1.0         9.0.1         9.1.0         9.0.1         9.1.0         9.0.1         9.1.0         9.0.1         9.1.0         9.0.1         9.1.0         9.0.1         9.1.0         9.0.1         9.1.0         9.0.1         9.1.1         9.1.0         9.0.1         9.1.1         9.0.1         9.1.0         9.0.1         9.1.0         9.0.1         9.1.0         9.0.1         9.1.0         9.0.1         9.1.0         9.0.1         9.1.0         9.0.1         9.1.0         9.0.1         9.1.0         9.0.1         9.1.0         9.0.1         9.1.1         9.0.1         9.1.1         9.0.1         <	2009-12	CT#46	CP-090770	C4-092899	0390	-	А	Session Response		
CT#46         CP-090770         C4-03397         G393         A         Response messages         9.0.1         9.1.0           2009-12         CT#46         CP-090760         C4-09422         0393         A         Response messages         9.0.1         9.1.0         9.1.0         9.1.0         9.1.0         9.1.0         9.1.0         9.1.0         9.1.0         9.1.0         9.1.0         9.1.0         9.1.0         9.1.0         9.1.0         9.1.0         9.1.0         9.1.0         9.1.0         9.1.0         9.1.0         9.1.0         9.1.0         9.1.0         9.1.0         9.1.0         9.1.0         9.1.1         9.1.0         9.1.1         9.1.0         9.1.1         9.1.0         9.1.1         9.1.0         9.1.1         9.1.0         9.1.1         9.1.0         9.1.1         9.1.0         9.1.1         9.1.0         9.1.1         9.1.0         9.1.1         9.1.0         9.1.1         9.1.1         9.1.1         9.1.1         9.1.1         9.1.1         9.1.1         9.1.1         9.1.1         9.1.1         9.1.1         9.1.1         9.1.1         9.1.1         9.1.1         9.1.1         9.1.1         9.1.1         9.1.1         9.1.1         9.1.1         9.1.1         9.1.1         9.1.1	2009-12	CT#46	CP-090770	C4-093345	0392	1	А		9.0.1	9.1.0
2009-12         CT#46         CP-000704         CF#46         CP-000770         C4-09320         Out         No	2009-12	CT#46	CP-090770	C4-093397	0303	3	Δ	UE TimeZone and ULI included in Bearer	9.0.1	9.1.0
2009-12         CT#46         CP-090770         C4-093276         G399         2         A         User Location Information         9.0.1         9.1.0           2009-12         CT#46         CP-090770         C4-093006         4043         -         A         Removal of ULI from Release Access Bearer         9.0.1         9.1.0           2009-12         CT#46         CP-090770         C4-093006         4043         -         A         Removal of NSAP1 IE         9.0.1         9.1.0         9.1.0         9.1.0         9.1.0         9.1.0         9.1.0         9.1.0         9.1.0         9.1.1         9.1.0         9.1.1         9.1.0         9.1.1         9.1.0         9.1.1         9.1.0         9.1.1         9.1.0         9.1.1         9.1.0         1.1.0         1.0         1.0         1.0         1.0         1.0         1.0         1.0         1.0         1.0         1.0         1.0         1.0         1.0         1.0         1.0         1.0         1.0         1.0         1.0         1.0         1.0         1.0         1.0         1.0         1.0         1.0         1.0         1.0         1.0         1.0         1.0         1.0         1.0         1.0         1.0         1.0         1.0 <td></td> <td></td> <td></td> <td></td> <td></td> <td></td> <td></td> <td></td> <td>9.0.1</td> <td>9.1.0</td>									9.0.1	9.1.0
CT#46         CP-090770         C4-093006         Pd03         -         A         Removal of NSAPI IE         9.0.1         9.1.0           2009-12         CT#46         CP-090770         C4-093006         Pd07         2         A         Removal of NSAPI IE         9.0.1         9.1.0           2009-12         CT#46         CP-090770         C4-093270         Pd07         2         A         Removal of NSAPI IE         9.0.1         9.1.0           2009-12         CT#46         CP-090770         C4-093262         Pd09         A         Response messages         9.0.1         9.1.0           2009-12         CT#46         CP-090776         C4-093361         QH17         A         Clarifications on use of the Sender-F-TEID for 0.0.1         9.1.1         9.1.0           2009-12         CT#46         CP-090760         C4-094036         QH22         A         TF related error handling of RFSP Index at the 0.0.1         9.0.1         9.1.0           2009-12         CT#46         CP-090760         C4-094036         QH22         A         Fernetaction to the Indirect Data 0.0.1         9.0.1         9.0.1         9.0.1         9.0.1         9.0.1         9.0.1         9.0.1         9.0.1         9.0.1         9.0.1         9.0.1         9.0.	2009-12	CT#46	CP-090770			3	Α		9.0.1	9.1.0
2009-12         CT#46         CP-090770         C4-09302         Mode         A         Req Removal (NSAP11E         9.0.1         9.1.0           2009-12         CT#46         CP-090770         C4-09322         0407         2         A         Indicaton IE clarification         9.0.1         9.1.0           2009-12         CT#46         CP-090770         C4-09322         0407         3         A         Response messages           CT#46         CP-090770         C4-093321         0411         2         A         Clarifications on use of the Sender-F-TEID for Porcedure         9.0.1         9.1.0           2009-12         CT#46         CP-090770         C4-093331         0411         2         A         Clarifications to MSISDN coding         9.0.1         9.1.0           2009-12         CT#46         CP-090769         C4-094030         0423         2         A         SCSMMME         9.0.1         9.1.0           2009-12         CT#46         CP-090769         C4-094040         0423         4         A         ScsMMME         9.0.1         9.1.0           2009-12         CT#46         CP-090769         C4-094040         0423         1         A         Response         9.0.1         9.1.0      <	2009-12	CT#46	CP-090769	C4-094051	0399	2	Α		9.0.1	
2009-12         CT#46         CP-090770         C4-093270         0407         2         A         Indiaction IE clarification         9.0.1         9.1.0           2009-12         CT#46         CP-090770         C4-093262         0409         3         A         Response messages         9.0.1         9.1.0           2009-12         CT#46         CP-090770         C4-093361         0411         2         A         Clarifications on use of the Sender-F-TEID for         9.0.1         9.1.0           2009-12         CT#46         CP-090760         C4-093034         0417         -         A         Clarifications to MSISDN coding         9.0.1         9.1.0           2009-12         CT#46         CP-090769         C4-094038         0425         4         A         Statuming for GREP index at the         9.0.1         9.1.0           2009-12         CT#46         CP-090769         C4-094042         0434         -         A         Statements         9.0.1         9.1.0         9.1.0           2009-12         CT#46         CP-090766         C4-094040         0438         1         A         Response         9.0.1         9.1.0         9.0.1         9.1.0           2009-12         CT#46         CP-090766	2009-12	CT#46	CP-090770	C4-093004	0403	-	А		9.0.1	9.1.0
CT#46         CP-090770         C4-093262         O409         3         A Response messages         9.1.1         9.1.0           2009-12         CT#46         CP-090770         C4-093351         O411         2         A         Response messages         9.0.1         9.1.0           2009-12         CT#46         CP-090770         C4-093351         O411         2         A         CP-in HO procedure         9.0.1         9.1.0           2009-12         CT#46         CP-090769         C4-094038         O419         2         A         CP-inhoce handling         9.0.1         9.1.0           2009-12         CT#46         CP-090769         C4-094036         O419         2         A         TFT related error handling         9.0.1         9.1.0           2009-12         CT#46         CP-090769         C4-094040         O438         1         A         Response         9.0.1         9.1.0           2009-12         CT#46         CP-090769         C4-094040         O438         1         A         Response         9.0.1         9.1.0           2009-12         CT#46         CP-090769         C4-094044         O442         A         messages         9.0.1         9.1.0         1.0	2009-12						Α			
CT#46         CP-090770         C4-093262         Q409         3         A Response messages           0209-12         CT#46         CP-090770         C4-093331         Q111         2         A         CP in HOprocedure         9.0.1         9.1.0           2009-12         CT#46         CP-090770         C4-093331         Q111         2         A         CP in HOprocedure         9.0.1         9.1.0           2009-12         CT#46         CP-090769         C4-094038         Q119         2         A         SSSNMME         9.0.1         9.1.0           2009-12         CT#46         CP-090769         C4-094036         Q423         2         A         TFT related error handing         9.0.1         9.1.0           2009-12         CT#46         CP-090769         C4-094042         Q434         -         A         Forwarding procedure         9.0.1         9.1.0           2009-12         CT#46         CP-090769         C4-094044         Q438         1         A         Response         9.0.1         9.1.0         9.1.0         9.0.1         9.1.0         9.1.0         9.0.1         9.1.0         9.1.0         9.1.0         9.1.0         9.1.1         9.1.0         9.1.0         9.1.1         9.1.0	2009-12	CT#46	CP-090770	C4-093270	0407	2	Α			
CT#46         CP-090770         C4-093351         0411         2         A CP in HOprocedure         9.10         9.10           2009-12         CT#46         CP-090770         C4-093034         0417         -         A CP in HOprocedure         9.01         9.10           2009-12         CT#46         CP-090769         C4-094038         0419         2         A SSSNMME         9.01         9.10           2009-12         CT#46         CP-090769         C4-094038         0423         2         A TFT related error handing procedure         9.01         9.10           2009-12         CT#46         CP-090769         C4-094042         0434         -         A Statementa procedure         9.01         9.10           2009-12         CT#46         CP-090769         C4-094044         0438         1         A Response         9.01         9.10           2009-12         CT#46         CP-090769         C4-094044         0442         2         A Statementa         9.01         9.01         9.10           2009-12         CT#46         CP-090769         C4-094049         0442         1         A DTM scanatos         9.01         9.01         9.10           2009-12         CT#46         CP-090776	00000 40	07.40		0.4.000000	0.400			Indirect Data Forwarding Tunnel Request and	9.0.1	9.1.0
2008-12         CC P-090770         C4-093331         0411         2         A         CP in HO procedure         C           2008-12         CTR46         CP-090760         C4-09408         0417         -         A         Clarifications to MSISDN coding         9.0.1         9.1.0           2009-12         CTR46         CP-090769         C4-094080         0423         2         A         TFT related error handling         9.0.1         9.1.0           2009-12         CTR46         CP-090769         C4-094036         0423         2         A         TFT related error handling         9.0.1         9.1.0           2009-12         CTR46         CP-090769         C4-094042         0434         -         A         Response           2009-12         CTF46         CP-090769         C4-094044         0438         1         A Response         Polete Indirect Data Forwarding Tunnel         9.0.1         9.1.0           2009-12         CTF46         CP-090776         C4-094044         0442         2         A         NXS Count value         9.0.1         9.1.0           2009-12         CTF46         CP-090776         C4-094049         0452         1         A         NXS Count value         9.0.1         9.1.0	2009-12		CP-090770	C4-093262	0409	3	A		0.0.1	010
2009-12         CT#46         CP-090770         C4-094038         0417         -         A         Clarifications to MSISDN coding.         9.0.1         9.1.0           2009-12         CT#46         CP-090769         C4-094038         0412         2         A         SGSN/MME         9.0.1         9.1.0         9.1.0           2009-12         CT#46         CP-090769         C4-094038         0423         2         A         TFT related error handling of RFSP index at the gene type         9.0.1         9.1.0           2009-12         CT#46         CP-090769         C4-094040         0423         4         A         Forwarding procedure         9.0.1         9.1.0         9.1.0         9.0.1         9.1.0         9.0.1         9.1.0         9.0.1         9.1.0         9.0.1         9.1.0         9.0.1         9.1.0         9.0.1         9.1.0         1.1.0         CT#46         CP-090760         C4-094044         0442         2         A         Response         9.0.1         9.1.0         9.0.1         9.1.0         9.0.1         9.1.0         9.0.1         9.1.0         9.0.1         9.1.0         9.0.1         9.1.0         9.0.1         9.1.0         9.0.1         9.1.0         9.0.1         9.1.0         9.0.1	2009-12	C1#40	CP-090770	C4-093351	0411	2	А		9.0.1	9.1.0
CT#46         CP-090769         C4-094038         Od19         2         A         SGRNVMME         9.0.1         9.1.0           2009-12         CT#46         CP-090769         C4-094036         O423         2         A         TFT related error handling         9.0.1         9.1.0         9.0.1         9.1.0           009-12         CT#46         CP-090769         C4-094042         O425         4         A         FGTWIGIng procedure         9.0.1         9.1.0           009-12         CT#46         CP-090769         C4-094042         O434         -         A         Rosponse         9.0.1         9.1.0           009-12         CT#46         CP-090769         C4-094184         O442         2         Delete Indirect Data Forwarding Tunnel         9.0.1         9.1.0           009-12         CT#46         CP-090776         C4-094184         O442         2         A         messages         9.0.1         9.1.0         9.1.0         9.0.1         9.1.0           2009-12         CT#46         CP-090776         C4-094049         O452         A         NAS Count value         9.0.1         9.1.0         9.1.0         9.1.0         9.1.0         9.1.0         9.1.0         9.1.0         9.1.0		CT#46							9.0.1	9.1.0
2009-12         CP-090769         C4-094038         0419         2         A         SGSN/MME         C           2009-12         CT#46         CP-090769         C4-094036         0423         2         A         TET related error handling         9.0.1         9.0.1         9.0.1           2009-12         CT#46         CP-090769         C4-094042         0434         -         A         Forwarding procedure         9.0.1         9.0.1         9.0.1           2009-12         CT#46         CP-090769         C4-094044         0438         1         A         Forwarding procedure         9.0.1         9.0.1         9.0.1         9.0.1         9.0.1         9.0.1         9.0.1         9.0.1         9.0.1         9.0.1         9.0.1         9.0.1         9.0.1         9.0.1         9.0.1         9.0.1         9.0.1         9.0.1         9.0.1         9.0.1         9.0.1         9.0.1         9.0.1         9.0.1         9.0.1         9.0.1         9.0.1         9.0.1         9.0.1         9.0.1         9.0.1         9.0.1         9.0.1         9.0.1         9.0.1         9.0.1         9.0.1         9.0.1         9.0.1         9.0.1         9.0.1         9.0.1         9.0.1         9.0.1         9.0.1         9.0					-					
CT#46         CP-090769         C4-094036         0425         4         Forwarding procedure         9.0.1         9.1.0           2009-12         CT#46         CP-090769         C4-094042         0434         -         A         Forwarding procedure         9.0.1         9.1.0           2009-12         CT#46         CP-090769         C4-094044         0438         1         A         Response         9.0.1         9.1.0           2009-12         CT#46         CP-090769         C4-094044         0438         1         A         Response         9.0.1         9.1.0           2009-12         CT#46         CP-090779         C4-094049         0442         2         A         MSC Curvise bearer handling in PS HO /         9.0.1         9.1.0           2009-12         CT#46         CP-090769         C4-094049         0452         1         A         Corrections         9.0.1         9.1.0           2009-12         CT#46         CP-090769         C4-094071         0453         1         F         corrections         9.0.1         9.1.0           2009-12         CT#46         CP-090769         C4-094037         0457         -         A         Eonward Access Context Acknowledge         9.0.1 <td< td=""><td></td><td></td><td></td><td></td><td></td><td>2</td><td>Α</td><td></td><td></td><td></td></td<>						2	Α			
2009-12         CH-090769         C4-094036         0425         4         A         Forwarding procedure         Data         Data           2009-12         CT#46         CP-090769         C4-094042         0434         -         A         statements         0.01         9.0.1         9.0.1         9.0.1         9.0.1         9.0.1         9.0.1         9.0.1         9.0.1         9.0.1         9.0.1         9.0.1         9.0.1         9.0.1         9.0.1         9.0.1         9.0.1         9.0.1         9.0.1         9.0.1         9.0.1         9.0.1         9.0.1         9.0.1         9.0.1         9.0.1         9.0.1         9.0.1         9.0.1         9.0.1         9.0.1         9.0.1         9.0.1         9.0.1         9.0.1         9.0.1         9.0.1         9.0.1         9.0.1         9.0.1         9.0.1         9.0.1         9.0.1         9.0.1         9.0.1         9.0.1         9.0.1         9.0.1         9.0.1         9.0.1         9.0.1         9.0.1         9.0.1         9.0.1         9.0.1         9.0.1         9.0.1         9.0.1         9.0.1         9.0.1         9.0.1         9.0.1         9.0.1         9.0.1         9.0.1         9.0.1         9.0.1         9.0.1         9.0.1         9.0.1 </td <td>2009-12</td> <td></td> <td>CP-090769</td> <td>C4-094040</td> <td>0423</td> <td>2</td> <td>Α</td> <td></td> <td></td> <td></td>	2009-12		CP-090769	C4-094040	0423	2	Α			
CT#46         CP-090769         C4-094042         0434         -         A         Statements         9.0.1         9.1.0           2009-12         CT#46         CP-090769         C4-094044         0438         1         A         Response         9.0.1         9.1.0           2009-12         CT#46         CP-090769         C4-094044         0438         1         A         Response         9.0.1         9.0.1         9.1.0           2009-12         CT#46         CP-090769         C4-094044         0442         2         A         Massages         9.0.1         9.1.0           2009-12         CT#46         CP-090777         C4-094049         0442         1         A         DVB scenarios         9.0.1         9.1.1         9.1.0           2009-12         CT#46         CP-090769         C4-094049         0452         1         A         Corrections         9.0.1         9.1.0         9.1.0         9.0.1         9.1.0         9.0.1         9.1.0         9.0.1         9.1.0         9.0.1         9.1.0         9.0.1         9.1.0         9.0.1         9.1.0         9.0.1         9.1.0         9.0.1         9.1.0         9.0.1         9.1.0         9.0.1         9.1.0         9.1.0	0000 40	CT#46	00 000700	04 00 4000	0.405				9.0.1	9.1.0
2009-12         CP-090769         C4-094042         0434         -         A         statements           2009-12         CT#46         CP-090769         C4-094044         0438         1         A         Response         Delete Indirect Data Forwarding Tunnel         9.0.1         9.0.1           2009-12         CT#46         CP-090769         C4-094044         0448         1         A         Response         Delete Indirect Data Forwarding Tunnel         9.0.1         9.0.1         9.0.1         9.0.1         9.0.1         9.0.1         9.0.1         9.0.1         9.0.1         9.0.1         9.0.1         9.0.1         9.1.0         2009-12         CT#46         CP-090777         C4-094049         0452         1         A         NAS Count value         9.0.1         9.1.0         9.0.1         9.1.0           2009-12         CT#46         CP-090769         C4-094049         0452         1         A         Charging Characteristics value for active PDN         9.0.1         9.1.0           2009-12         CT#46         CP-090768         C4-094049         0452         1         A         Charging Characteristics value for active PDN         9.0.1         9.1.0           2009-12         CT#46         CP-090769         C4-094049         <	2009-12	CT#46	CP-090769	C4-094036	0425	4	A		9.0.1	910
2009-12         CP-090769         C4-094044         0438         1         A         Response           2009-12         CT#46         CP-090769         C4-094184         0442         2         A         messages         9.0.1         9.0.1         9.0.1         9.0.1         9.0.1         9.0.1         9.0.1         9.0.1         9.0.1         9.0.1         9.0.1         9.0.1         9.0.1         9.0.1         9.0.1         9.0.1         9.0.1         9.0.1         9.0.1         9.0.1         9.0.1         9.0.1         9.0.1         9.0.1         9.0.1         9.0.1         9.0.1         9.0.1         9.0.1         9.0.1         9.0.1         9.0.1         9.0.1         9.0.1         9.0.1         9.0.1         9.0.1         9.0.1         9.0.1         9.0.1         9.0.1         9.0.1         9.0.1         9.0.1         9.0.1         9.0.1         9.0.1         9.0.1         9.0.1         9.0.1         9.0.1         9.0.1         9.0.1         9.0.1         9.0.1         9.0.1         9.0.1         9.0.1         9.0.1         9.0.1         9.0.1         9.0.1         9.0.1         9.0.1         9.0.1         9.0.1         9.0.1         9.0.1         9.0.1         9.0.1         9.0.1         9.0.1	2009-12		CP-090769	C4-094042	0434	-	А	statements		
2009-12         CP-090769         C4-094184         0442         2         A         messages           2009-12         CT#46         CP-090777         C4-094094         0448         1         A         SRVCC - voice bearer handling in PS H0 /         9.0.1         9.1.0           2009-12         CT#46         CP-090779         C4-094049         0448         1         A         DTM scenarios         9.0.1         9.1.0           2009-12         CT#46         CP-090769         C4-094049         0452         1         A         Connections         9.0.1         9.1.0           2009-12         CT#46         CP-090766         C4-094071         0453         1         F         corrections         9.0.1         9.1.0           2009-12         CT#46         CP-090769         C4-093649         0455         -         A         Charging Characteristics value for active PDN         9.0.1         9.1.0           2009-12         CT#46         CP-090769         C4-093651         0459         -         A         Forward Access Context Acknowledge         9.0.1         9.1.0           2009-12         CT#46         CP-090769         C4-094059         0475         1         A         Cleanup Suspend Notification message <td< td=""><td>2009-12</td><td>CT#46</td><td>CP-090769</td><td>C4-094044</td><td>0438</td><td>1</td><td>А</td><td>Response</td><td>9.0.1</td><td>9.1.0</td></td<>	2009-12	CT#46	CP-090769	C4-094044	0438	1	А	Response	9.0.1	9.1.0
CT#46         CP-090777         C4-094094         0448         1         A         SRVCC - voice bearer handling in PS HO /         9.0.1         9.1.0           2009-12         CT#46         CP-090775         -         0450         2         A         NAS Count value         9.0.1         9.1.0           2009-12         CT#46         CP-090769         C4-094049         0452         1         A         connections         9.0.1         9.1.0           2009-12         CT#46         CP-090769         C4-094049         0452         1         A         connections         9.0.1         9.1.0           2009-12         CT#46         CP-090769         C4-093647         0455         -         A         Change the NSAPI to EBI in the PFI IE         9.0.1         9.1.0           2009-12         CT#46         CP-090769         C4-093649         0457         -         A         Enhanced SRNS Relocation Procedure         9.0.1         9.1.0           2009-12         CT#46         CP-090769         C4-093649         0457         -         A         Forward Access Context Acknowledge         9.0.1         9.1.0           2009-12         CT#46         CP-090769         C4-093649         0471         1         A         <	2000-12	CT#46	CP-000760	C1-00/18/	0442	2	Δ	-	9.0.1	9.1.0
2009-12         CP-090777         C4-094094         0448         1         A         DTM scenarios         91.0           2009-12         CT#46         CP-090769         C4-09409         0452         1         A         NAS Count value         9.0.1         9.1.0           2009-12         CT#46         CP-090768         C4-09409         0452         1         A         connections         9.0.1         9.1.0           2009-12         CT#46         CP-090768         C4-09407         0453         1         F         connections         9.0.1         9.1.0           2009-12         CT#46         CP-090769         C4-093647         0457         -         A         Enhanced SRNS Relocation Procedure         9.0.1         9.1.0           2009-12         CT#46         CP-090769         C4-093668         0457         -         A         Forward Access Context Acknowledge         9.0.1         9.1.0           2009-12         CT#46         CP-090769         C4-094059         0475         1         A         Iceange the NSAP1 to EBI in the PFI IE         9.0.1         9.1.0           2009-12         CT#46         CP-090769         C4-094059         0475         1         A         Iceange the PSAP1 Modify Bearer Request<	2009-12	CT#46	CF-090709	094104	0442	2	A		901	910
2009-12         CT#46         CP-09075         -         0450         2         A         NAS Count value         9.0.1         9.0.1         9.1.0           2009-12         CT#46         CP-090769         C4-094049         0452         1         A         Connections         9.0.1         9.1.0           2009-12         CT#46         CP-090769         C4-094071         0455         -         A         Charging Characteristics value for active PDN         9.0.1         9.1.0           2009-12         CT#46         CP-090769         C4-093661         0455         -         A         Charge the NSAPI to EBI in the PFI IE         9.0.1         9.1.0           2009-12         CT#46         CP-090769         C4-093661         0457         -         A         Enhanced SRNS Relocation Procedure         9.0.1         9.1.0           2009-12         CT#46         CP-090769         C4-093661         0461         -         A         Correct the message Modify Bearer Request         9.0.1         9.1.0           2009-12         CT#46         CP-090769         C4-094059         0475         1         A         ID         Forward Aelocation Request: Selected PLNN         9.0.1         9.1.0           2010-03         CT#46         CP	2009-12	01// 10	CP-090777	C4-094094	0448	1	А		0.0.1	0.1.0
2009-12         CP-090769         C4-094049         0452         1         A         connections           2009-12         CT#46         C-090786         C4-094071         0453         1         F         connections         9.0.1         9.1.0           2009-12         CT#46         CP-090789         C4-093647         0455         -         A         Change the NSAPI to EBI in the PFI IE         9.0.1         9.1.0           2009-12         CT#46         CP-090769         C4-093651         0457         -         A         Enhanced SRNS Relocation Procedure         9.0.1         9.1.0           2009-12         CT#46         CP-090769         C4-093650         0451         -         A         Forward Access Context Acknowledge         9.0.1         9.1.0           2009-12         CT#46         CP-090769         C4-094059         0471         1         A         Cleanup Suspend Notification message         9.0.1         9.1.0           2009-12         CT#46         CP-090769         C4-094074         0484         1         A         Change Reporting Action         9.0.1         9.1.0         9.2.0           2010-03         CT#47         CP-100021         C4-100767         0493         1         A         Coding<	2009-12	CT#46	CP-090975	-		2			9.0.1	9.1.0
CT#46         CP-090786         C4-094071         0453         1         F         eNodeB Cause and RANAP Cause         9.0.1         9.1.0           2009-12         CT#46         CP-090769         C4-093647         0455         -         A         Change the NSAPI to EBI in the PFI IE         9.0.1         9.1.0           2009-12         CT#46         CP-090769         C4-093649         0457         -         A         Enhanced SRNS Relocation Procedure         9.0.1         9.1.0           2009-12         CT#46         CP-090769         C4-093668         0461         -         A         Forward Access Context Acknowledge         9.0.1         9.1.0           2009-12         CT#46         CP-090769         C4-093668         0461         -         A         Correct the message Modify Bearer Request         9.0.1         9.1.0           2009-12         CT#46         CP-090769         C4-094059         0475         1         A         Deroward Relocation Request Selected PLMN         9.0.1         9.1.0           2009-12         CT#46         CP-090770         C4-094074         0484         1         A         Change Reporting Action         9.0.1         9.1.0           2010-03         CT#47         CP-100021         C4-100770	2009-12	CT#46	CP-090769	C4-094049	0452	1	Δ		9.0.1	9.1.0
2009-12         CT#46         CP-090769         C4-093647         0455         -         A         Change the NSAPI to EBI in the PFI IE         9.0.1         9.1.0           2009-12         CT#46         CP-090769         C4-093661         0459         -         A         Enhanced SRNS Relocation Procedure         9.0.1         9.1.0           2009-12         CT#46         CP-090769         C4-093668         0461         -         A         Correct the message Modify Bearer Request         9.0.1         9.1.0           2009-12         CT#46         CP-090769         C4-094059         0471         1         A         Cleanup Suspend Notification message         9.0.1         9.1.0           2009-12         CT#46         CP-090770         C4-094059         0475         1         A         Inou         Forward Relocation Request: Selected PLMN         9.0.1         9.1.0           2009-12         CT#47         CP-100021         C4-100767         0493         1         A         Change Reporting Action         9.0.1         9.1.0         9.2.0           2010-03         CT#47         CP-100021         C4-100767         0495         5         A         Essential correction to the MM context IE type         9.1.0         9.2.0           2010-		CT#46						eNodeB Cause and RANAP Cause	9.0.1	9.1.0
2009-12         CT#46         CP-090769         C4-093661         0459         -         A         Enhanced SRNS Relocation Procedure         9.0.1         9.1.0         9.1.0           2009-12         CT#46         CP-090769         C4-093665         0459         -         A         Forward Access Context Acknowledge         9.0.1         9.1.0           2009-12         CT#46         CP-090769         C4-093665         0471         1         A         Cleanup Suspend Notification message         9.0.1         9.1.0           2009-12         CT#46         CP-090769         C4-094059         0475         1         A         Cleanup Suspend Notification message         9.0.1         9.1.0           2009-12         CT#46         CP-090769         C4-094074         0484         1         A         Change Reporting Action         9.0.1         9.1.0           2010-03         CT#47         CP-100021         C4-100767         0493         1         A         procedure         9.1.0         9.2.0           2010-03         CT#47         CP-100021         C4-100720         0495         5         A         Essential carification to MME executed TAU         9.1.0         9.2.0           2010-03         CT#47         CP-100021		CT#46							0.0.1	010
2009-12         CT#46         CP-090769         C4-093661         0459         -         A         Forward Access Context Acknowledge         9.0.1         9.1.0           2009-12         CT#46         CP-090769         C4-093668         0461         -         A         Correct the message Modify Bearer Request         9.0.1         9.1.0           2009-12         CT#46         CP-090769         C4-094059         0471         1         A         Cleanup Suspend Notification message         9.0.1         9.1.0           2009-12         CT#46         CP-090770         C4-094059         0475         1         A         Ib         Forward Relocation Request: Selected PLMN         9.0.1         9.1.0           2009-12         CT#47         CP-090770         C4-094074         0484         1         A         Change Reporting Action         9.0.1         9.1.0         9.2.0           2010-03         CT#47         CP-100021         C4-100767         0493         1         A         Essential clarification to MME executed TAU         9.1.0         9.2.0           2010-03         CT#47         CP-100021         C4-100780         0504         A         PCO         9.1.0         9.2.0           2010-03         CT#47         CP-100021										
2009-12         CT#46         CP-090769         C4-093668         0461         -         A         Correct the message Modify Bearer Request         9.0.1         9.1.0           2009-12         CT#46         CP-090769         C4-094059         0471         1         A         Cleanup Suspend Notification message         9.0.1         9.1.0           2009-12         CT#46         CP-090769         C4-094059         0475         1         A         ID         9.0.1         9.1.0           2009-12         CT#46         CP-090770         C4-094074         0484         1         A         Change Reporting Action         9.0.1         9.1.0         9.2.0           2010-03         CT#47         CP-100021         C4-100767         0493         1         A         Change Reporting Action         9.1.0         9.2.0           2010-03         CT#47         CP-100021         C4-100767         0493         1         A         Essential clarification to MME executed TAU         9.1.0         9.2.0           2010-03         CT#47         CP-100021         C4-100767         0493         1         A         Essential correction to the MM context IE type         9.1.0         9.2.0           2010-03         CT#47         CP-100021										
2009-12         CT#46         CP-090769         C4-094059         0471         1         A         Cleanup Suspend Notification message         9.0.1         9.1.0           2009-12         CT#46         CP-090769         C4-094059         0475         1         A         ID         Forward Relocation Request: Selected PLMN         9.0.1         9.1.0           2009-12         CT#46         CP-090770         C4-094074         0484         1         A         Change Reporting Action         9.0.1         9.1.0           2010-03         CT#47         CP-100021         C4-100767         0493         1         A         Procedure         9.0.1         9.1.0         9.2.0           2010-03         CT#47         CP-100021         C4-100772         0495         5         A         Essential correction to the MM context IE type         9.1.0         9.2.0           2010-03         CT#47         CP-100021         C4-100142         0497         1         A         Resolving ambiguity for Target Identification IE         9.1.0         9.2.0           2010-03         CT#47         CP-100021         C4-100142         0497         1         A         RESolving ambiguity for Target Identification IE         9.1.0         9.2.0           2010-03						-				
2009-12         CP-090769         C4-094059         0475         1         A         ID         Procession           2009-12         CT#46         CP-090770         C4-094074         048         1         A         Change Reporting Action         9.1.0         9.1.0           2010-03         CT#47         CP-100021         C4-100767         0493         1         A         Change Reporting Action to MME executed TAU         9.1.0         9.2.0           2010-03         CT#47         CP-100021         C4-100767         0493         1         A         Essential clarification to MME executed TAU         9.1.0         9.2.0           2010-03         CT#47         CP-100021         C4-100142         0497         1         A         Essential correction to the MM context IE type         9.1.0         9.2.0           2010-03         CT#47         CP-100021         C4-100768         0506         1         A         RESolving ambiguity for Target Identification IE         9.1.0         9.2.0           2010-03         CT#47         CP-100021         C4-100780         0506         1         A         RESolving ambiguity for Target Identification IE         9.1.0         9.2.0           2010-03         CT#47         CP-100049         C4-100780	2009-12		CP-090769		0471	1	Α	Cleanup Suspend Notification message	9.0.1	9.1.0
CT#46         CP-090770         C4-094074         0484         1         A         Change Reporting Action         9.0.1         9.1.0           2010-03         CT#47         CP-100021         C4-100767         0493         1         A         Change Reporting Action         9.0.1         9.1.0         9.2.0           2010-03         CT#47         CP-100021         C4-100767         0493         1         A         Essential clarification to MME executed TAU         9.1.0         9.2.0           2010-03         CT#47         CP-100021         C4-100142         0497         1         A         coding           2010-03         CT#47         CP-100021         C4-100142         0497         1         A         coding           2010-03         CT#47         CP-100021         C4-100142         0497         1         A         coding         9.1.0         9.2.0           2010-03         CT#47         CP-100021         C4-100788         0506         1         A         RFSP Index         9.1.0         9.2.0           2010-03         CT#47         CP-100019         C4-100780         0512         A         The encoding of APN IE         9.1.0         9.2.0           2010-03         CT#47	2009-12	CT#46	CP-090769	C4-094059	0475	1	Δ	•	9.0.1	9.1.0
2009-12         CP-090770         C4-094074         0484         1         A         Change Reporting Action           CT#47         CP-00021         C4-00767         0493         1         A         Change Reporting Action         9.1.0         9.2.0           2010-03         CT#47         CP-100021         C4-100767         0495         5         A         Essential correction to the MM context IE type         9.1.0         9.2.0           2010-03         CT#47         CP-100021         C4-100142         0497         1         A         coding         9.1.0         9.2.0           2010-03         CT#47         CP-100021         C4-100142         0497         1         A         coding         9.1.0         9.2.0           2010-03         CT#47         CP-100021         C4-100276         0504         A         PCO         9.1.0         9.2.0           2010-03         CT#47         CP-100021         C4-100788         0506         1         A         RFSP Index         9.1.0         9.2.0           2010-03         CT#47         CP-100035         C4-100790         0510         2         F         Location change reporting in EPS         9.1.0         9.2.0           2010-03         CT#4	2000 12	CT#46	0. 000100		0110				9.0.1	9.1.0
2010-03         CP-100021         C4-100767         0493         1         A         procedure         Procedure           2010-03         CT#47         CP-100022         C4-100972         0495         5         A         Essential correction to the MM context IE type         9.1.0         9.2.0           2010-03         CT#47         CP-100021         C4-100142         0497         1         A         coding         Resolving ambiguity for Target Identification IE         9.1.0         9.2.0           2010-03         CT#47         CP-100021         C4-100276         0504         A         PCO         9.1.0         9.2.0           2010-03         CT#47         CP-100021         C4-100276         0504         A         Resolving ambiguity for Target Identification IE         9.1.0         9.2.0           2010-03         CT#47         CP-100021         C4-100276         0506         1         A         RFSP Index         9.1.0         9.2.0           2010-03         CT#47         CP-100035         C4-100970         0510         2         F         Location change reporting in EPS         9.1.0         9.2.0           2010-03         CT#47         CP-100019         C4-100318         0512         A         The encoding of APN IE <td>2009-12</td> <td></td> <td>CP-090770</td> <td>C4-094074</td> <td>0484</td> <td>1</td> <td>A</td> <td></td> <td></td> <td>0.2.0</td>	2009-12		CP-090770	C4-094074	0484	1	A			0.2.0
2010-03         CT#47         CP-100022         C4-100972         0495         5         A         Essential correction to the MM context IE type         9.1.0         9.2.0           2010-03         CT#47         CP-100021         C4-100142         0497         1         A         Resolving ambiguity for Target Identification IE         9.1.0         9.2.0           2010-03         CT#47         CP-100021         C4-100276         0504         A         PCO         9.1.0         9.2.0           2010-03         CT#47         CP-100021         C4-100786         0506         1         A         PCO         9.1.0         9.2.0           2010-03         CT#47         CP-100021         C4-100788         0506         1         A         RFSP Index         9.1.0         9.2.0           2010-03         CT#47         CP-100049         C4-100886         0508         1         B         Include CSG ID and CSG Membership         9.1.0         9.2.0           2010-03         CT#47         CP-100019         C4-100318         0512         A         The encoding of APN IE         9.1.0         9.2.0           2010-03         CT#47         CP-100021         C4-100800         0516         2         A         Indirect Data Forwa	2010-03	C1#47	CP-100021	C4-100767	0493	1	А		9.1.0	9.2.0
2010-03         CT#47         CP-100021         C4-100142         0497         1         A         Resolving ambiguity for Target Identification IE         9.1.0         9.2.0           2010-03         CT#47         CP-100021         C4-100276         0504         A         PCO         9.1.0         9.2.0           2010-03         CT#47         CP-100021         C4-100768         0506         1         A         RFSP Index         9.1.0         9.2.0           2010-03         CT#47         CP-100049         C4-100788         0506         1         A         RFSP Index         9.1.0         9.2.0           2010-03         CT#47         CP-100049         C4-100836         0508         1         B         Include CSG ID and CSG Membership         9.1.0         9.2.0           2010-03         CT#47         CP-100035         C4-100970         0510         2         F         Location change reporting in EPS         9.1.0         9.2.0           2010-03         CT#47         CP-100021         C4-100793         0514         1         A         Indirect Data Forwarding         9.1.0         9.2.0           2010-03         CT#47         CP-100021         C4-100800         0516         2         A         PTMSI		CT#47							9.1.0	9.2.0
2010-03         CT#47         CP-100021         C4-100276         0504         A         PCO         9.1.0         9.2.0           2010-03         CT#47         CP-100021         C4-100788         0506         1         A         RFSP Index         9.1.0         9.2.0           2010-03         CT#47         CP-100049         C4-100886         0508         1         B         Include CSG ID and CSG Membership         9.1.0         9.2.0           2010-03         CT#47         CP-100035         C4-100970         0510         2         F         Location change reporting in EPS         9.1.0         9.2.0           2010-03         CT#47         CP-100019         C4-100318         0512         A         The encoding of APN IE         9.1.0         9.2.0           2010-03         CT#47         CP-100021         C4-100793         0514         1         A         Indirect Data Forwarding         9.1.0         9.2.0           2010-03         CT#47         CP-100021         C4-100800         0516         2         A         Indirect Data Forwarding         9.1.0         9.2.0           2010-03         CT#47         CP-100022         C4-100856         0518         1         A         APN IE description correction								Resolving ambiguity for Target Identification IE		
2010-03         CT#47         CP-100021         C4-100788         0506         1         A         RFSP Index         9.1.0         9.2.0           2010-03         CT#47         CP-100049         C4-100836         0508         1         B         Include CSG ID and CSG Membership         9.1.0         9.2.0           2010-03         CT#47         CP-100035         C4-100970         0510         2         F         Location change reporting in EPS         9.1.0         9.2.0           2010-03         CT#47         CP-100019         C4-100318         0512         A         The encoding of APN IE         9.1.0         9.2.0           2010-03         CT#47         CP-100021         C4-100793         0514         1         A         Indirect Data Forwarding         9.1.0         9.2.0           2010-03         CT#47         CP-100021         C4-100793         0514         1         A         Indirect Data Forwarding         9.1.0         9.2.0           2010-03         CT#47         CP-100022         C4-100800         0516         2         A         Procedure         9.1.0         9.2.0           2010-03         CT#47         CP-100022         C4-10086         0520         2         A         P-TMSI Signa						1				
2010-03         CT#47         CP-100049         C4-100836         0508         1         B         Include CSG ID and CSG Membership         9.1.0         9.2.0           2010-03         CT#47         CP-100035         C4-100970         0510         2         F         Location change reporting in EPS         9.1.0         9.2.0           2010-03         CT#47         CP-100019         C4-100318         0512         A         The encoding of APN IE         9.1.0         9.2.0           2010-03         CT#47         CP-100021         C4-100793         0514         1         A         Indirect Data Forwarding         9.1.0         9.2.0           2010-03         CT#47         CP-100021         C4-100793         0514         1         A         Indirect Data Forwarding         9.1.0         9.2.0           2010-03         CT#47         CP-100021         C4-100800         0516         2         A         Indirect Data Forwarding         9.1.0         9.2.0           2010-03         CT#47         CP-100022         C4-100800         0516         2         A         Procedure         9.1.0         9.2.0           2010-03         CT#47         CP-100022         C4-100860         0520         2         A         <										
CP-100049         C4-100836         0508         1         B         Indication in S3 and S10            2010-03         CT#47         CP-100035         C4-100970         0510         2         F         Location change reporting in EPS         9.1.0         9.2.0           2010-03         CT#47         CP-100019         C4-100318         0512         A         The encoding of APN IE         9.1.0         9.2.0           2010-03         CT#47         CP-100021         C4-100793         0514         1         A         Indirect Data Forwarding         9.1.0         9.2.0           2010-03         CT#47         CP-100021         C4-100793         0514         1         A         Indirect Data Forwarding         9.1.0         9.2.0           2010-03         CT#47         CP-100021         C4-100800         0516         2         A         Indirect Data Forwarding         9.1.0         9.2.0           2010-03         CT#47         CP-100022         C4-100800         0516         2         A         Procedure         9.1.0         9.2.0           2010-03         CT#47         CP-100022         C4-100960         0520         2         A         P-TMSI Signature         9.1.0         9.1.0         9.			CP-100021	C4-100788	0506	1	A			
2010-03         CT#47         CP-100035         C4-100970         0510         2         F         Location change reporting in EPS         9.1.0         9.2.0           2010-03         CT#47         CP-100019         C4-100318         0512         A         The encoding of APN IE         9.1.0         9.2.0           2010-03         CT#47         CP-100021         C4-100793         0514         1         A         Indirect Data Forwarding         9.1.0         9.2.0           2010-03         CT#47         CP-100021         C4-100793         0514         1         A         Indirect Data Forwarding         9.1.0         9.2.0           2010-03         CT#47         CP-100021         C4-100800         0516         2         A         Indirect Data Forwarding         9.1.0         9.2.0           2010-03         CT#47         CP-100022         C4-100800         0516         2         A         Procedure         9.1.0         9.2.0           2010-03         CT#47         CP-100022         C4-100860         0520         2         A         P-TMSI Signature         9.1.0         9.2.0           2010-03         CT#47         CP-100035         C4-100756         0521         1         F         Management pro	2010-03	C1#47	CP-100049	C4-100836	0508	1	в		9.1.0	9.2.0
2010-03         CT#47         CP-100019         C4-100318         0512         A         The encoding of APN IE         9.1.0         9.2.0           2010-03         CT#47         CP-100021         C4-100793         0514         1         A         Indirect Data Forwarding         9.1.0         9.2.0           2010-03         CT#47         CP-100021         C4-100793         0514         1         A         Indirect Data Forwarding         9.1.0         9.2.0           2010-03         CT#47         CP-100021         C4-100800         0516         2         A         Indirect Data Forwarding         9.1.0         9.2.0           2010-03         CT#47         CP-100022         C4-100800         0516         2         A         Procedure         9.1.0         9.2.0           2010-03         CT#47         CP-100022         C4-100860         0520         2         A         P-TMSI Signature         9.1.0         9.2.0           2010-03         CT#47         CP-100035         C4-100756         0521         1         F         Management procedures         9.1.0         9.2.0           2010-03         CT#47         CP-100021         C4-100396         0523         1         F         Management procedures <td>2010-03</td> <td>CT#47</td> <td></td> <td></td> <td></td> <td></td> <td></td> <td></td> <td>9.1.0</td> <td>9.2.0</td>	2010-03	CT#47							9.1.0	9.2.0
2010-03         CT#47         CP-100021         C4-100793         0514         1         A         Indirect Data Forwarding         9.1.0         9.2.0           2010-03         CT#47         CP-100021         C4-100800         0516         2         A         Indirect Data Forwarding         9.1.0         9.2.0           2010-03         CT#47         CP-100021         C4-100800         0516         2         A         Procedure         9.1.0         9.2.0           2010-03         CT#47         CP-100022         C4-100856         0518         1         A         APN IE description correction         9.1.0         9.2.0           2010-03         CT#47         CP-100022         C4-100960         0520         2         A         P-TMSI Signature         9.1.0         9.2.0           2010-03         CT#47         CP-100035         C4-100756         0521         1         F         Management procedures         9.1.0         9.2.0           2010-03         CT#47         CP-100021         C4-100396         0523         1         F         Management procedures         9.1.0         9.2.0           2010-03         CT#47         CP-100021         C4-100396         0523         A         A         An										
CP-100021         C4-100800         0516         2         A         procedure         9           2010-03         CT#47         CP-100022         C4-100856         0518         1         A         APN IE description correction         9.1.0         9.2.0           2010-03         CT#47         CP-100022         C4-100960         0520         2         A         P-TMSI Signature         9.1.0         9.2.0           2010-03         CT#47         CP-100035         C4-100756         0521         1         F         Corrections to the RAN Information         9.1.0         9.2.0           2010-03         CT#47         CP-100021         C4-100756         0521         1         F         Management procedures         9.1.0         9.2.0           2010-03         CT#47         CP-100021         C4-100396         0523         A         A         Source Identification for E-UTRAN to GERAN handover         9.1.0         9.2.0           2010-03         CT#47         CP-100049         C4-100839         0524         1         B         Handovers to HeNB cells         9.1.0         9.2.0           2010-03         CT#47         CP-100022         C4-100866         0530         1         A         Granularity         9.1.0 <td></td> <td>CT#47</td> <td></td> <td></td> <td></td> <td>1</td> <td></td> <td></td> <td>9.1.0</td> <td></td>		CT#47				1			9.1.0	
2010-03         CT#47         CP-100022         C4-100856         0518         1         A         APN IE description correction         9.1.0         9.2.0           2010-03         CT#47         CP-100022         C4-100960         0520         2         A         P-TMSI Signature         9.1.0         9.2.0           2010-03         CT#47         CP-100035         C4-100756         0521         1         F         Corrections to the RAN Information         9.1.0         9.2.0           2010-03         CT#47         CP-100021         C4-100756         0521         1         F         Corrections to the RAN Information         9.1.0         9.2.0           2010-03         CT#47         CP-100021         C4-100396         0523         A         A         Source Identification for E-UTRAN to GERAN handover         9.1.0         9.2.0           2010-03         CT#47         CP-100049         C4-100839         0524         1         B         Handovers to HeNB cells         9.1.0         9.2.0           2010-03         CT#47         CP-100022         C4-100866         0530         1         A         Granularity         9.1.0         9.2.0	2010-03	CT#47	CP-100021	C4-100800	0516	2	Δ		9.1.0	9.2.0
2010-03         CT#47         CP-100022         C4-100960         0520         2         A         P-TMSI Signature         9.1.0         9.2.0           2010-03         CT#47         CP-100035         C4-100756         0521         1         F         Corrections to the RAN Information Management procedures         9.1.0         9.2.0           2010-03         CT#47         CP-100021         C4-100396         0523         A         A         Source Identification for E-UTRAN to GERAN handover         9.1.0         9.2.0           2010-03         CT#47         CP-100049         C4-100839         0524         1         B         Handovers to HeNB cells         9.1.0         9.2.0           2010-03         CT#47         CP-100022         C4-100866         0530         1         A         Granularity         9.1.0         9.2.0	2010-03	CT#47							9,1.0	9,2.0
2010-03         CT#47         CP-100035         C4-100756         0521         1         F         Corrections to the RAN Information Management procedures         9.1.0         9.2.0           2010-03         CT#47         CP-100021         C4-100396         0523         A         Source Identification for E-UTRAN to GERAN handover         9.1.0         9.2.0           2010-03         CT#47         CP-100049         C4-100396         0523         A         Source Identification for E-UTRAN to GERAN handover         9.1.0         9.2.0           2010-03         CT#47         CP-100022         C4-100866         0530         1         A         Granularity         9.1.0         9.2.0										
2010-03         CT#47         CP-100021         C4-100396         0523         A         Source Identification for E-UTRAN to GERAN         9.1.0         9.2.0           2010-03         CT#47         CP-100049         C4-100839         0524         1         B         Handover         9.1.0         9.2.0           2010-03         CT#47         CP-100022         C4-100866         0530         1         A         Granularity         9.1.0         9.2.0						1		Corrections to the RAN Information		
2010-03         CT#47         CP-100049         C4-100839         0524         1         B         Handovers to HeNB cells         9.1.0         9.2.0           2010-03         CT#47         CP-100022         C4-100866         0530         1         A         Granularity         9.1.0         9.2.0	2010-03	CT#47						Source Identification for E-UTRAN to GERAN	9.1.0	9.2.0
2010-03 CT#47 CP-100022 C4-100866 0530 1 A Granularity 9.1.0 9.2.0	0040.00	OT "							0.1.5	
(1) $(1)$ $(1)$ $(1)$ $(2)$ $(1)$ $(2)$ $(1)$ $(2)$ $(1)$ $(2)$ $(2)$ $(2)$ $(2)$ $(2)$ $(2)$ $(2)$ $(2)$ $(2)$ $(2)$ $(2)$ $(2)$ $(2)$ $(2)$ $(2)$ $(2)$ $(2)$ $(2)$ $(2)$ $(2)$ $(2)$ $(2)$ $(2)$ $(2)$ $(2)$ $(2)$ $(2)$ $(2)$ $(2)$ $(2)$ $(2)$ $(2)$ $(2)$ $(2)$ $(2)$ $(2)$ $(2)$ $(2)$ $(2)$ $(2)$ $(2)$ $(2)$ $(2)$ $(2)$ $(2)$ $(2)$ $(2)$ $(2)$ $(2)$ $(2)$ $(2)$ $(2)$ $(2)$ $(2)$ $(2)$ $(2)$ $(2)$ $(2)$ $(2)$ $(2)$ $(2)$ $(2)$ $(2)$ $(2)$ $(2)$ $(2)$ $(2)$ $(2)$ $(2)$ $(2)$ $(2)$ $(2)$ $(2)$ $(2)$ $(2)$ $(2)$ $(2)$ $(2)$ $(2)$ $(2)$ $(2)$ $(2)$ $(2)$ $(2)$ $(2)$ $(2)$ $(2)$ $(2)$ $(2)$ $(2)$ $(2)$ $(2)$ $(2)$ $(2)$ $(2)$ $(2)$ $(2)$ $(2)$ $(2)$ $(2)$ $(2)$ $(2)$ $(2)$ $(2)$ $(2)$ $(2)$ $(2)$ $(2)$ $(2)$ $(2)$ $(2)$ $(2)$ $(2)$ $(2)$ $(2)$ $(2)$ $(2)$ $(2)$ $(2)$ $(2)$ $(2)$ $(2)$ $(2)$ $(2)$ $(2)$ $(2)$ $(2)$ $(2)$ $(2)$ $(2)$ $(2)$ $(2)$ $(2)$ $(2)$ $(2)$ $(2)$ $(2)$ $(2)$ $(2)$ $(2)$ $(2)$ $(2)$ $(2)$ $(2)$ $(2)$ $(2)$ $(2)$ $(2)$ $(2)$ $(2)$ $(2)$ $(2)$ $(2)$ $(2)$ $(2)$ $(2)$ $(2)$ $(2)$ $(2)$ $(2)$ $(2)$ $(2)$ $(2)$ $(2)$ $(2)$ $(2)$ $(2)$ $(2)$ $(2)$ $(2)$ $(2)$ $(2)$ $(2)$ $(2)$ $(2)$ $(2)$ $(2)$ $(2)$ $(2)$ $(2)$ $(2)$ $(2)$ $(2)$ $(2)$ $(2)$ $(2)$ $(2)$ $(2)$ $(2)$ $(2)$ $(2)$ $(2)$ $(2)$ $(2)$ $(2)$ $(2)$ $(2)$ $(2)$ $(2)$ $(2)$ $(2)$ $(2)$ $(2)$ $(2)$ $(2)$ $(2)$ $(2)$ $(2)$ $(2)$ $(2)$ $(2)$ $(2)$ $(2)$ $(2)$ $(2)$ $(2)$ $(2)$ $(2)$ $(2)$ $(2)$ $(2)$ $(2)$ $(2)$ $(2)$ $(2)$ $(2)$ $(2)$ $(2)$ $(2)$ $(2)$ $(2)$ $(2)$ $(2)$ $(2)$ $(2)$ $(2)$ $(2)$ $(2)$ $(2)$ $(2)$ $(2)$ $(2)$ $(2)$ $(2)$ $(2)$ $(2)$ $(2)$ $(2)$ $(2)$ $(2)$ $(2)$ $(2)$ $(2)$ $(2)$ $(2)$ $(2)$ $(2)$ $(2)$ $(2)$ $(2)$ $(2)$ $(2)$ $(2)$ $(2)$ $(2)$ $(2)$ $(2)$ $(2)$ $(2)$ $(2)$ $(2)$ $(2)$ $(2)$ $(2)$ $(2)$ $(2)$ $(2)$ $(2)$ $(2)$ $(2)$ $(2)$ $(2)$ $(2)$ $(2)$ $(2)$ $(2)$ $(2)$ $(2)$ $(2)$ $(2)$ $(2)$ $(2)$ $(2)$ $(2)$ $(2)$ $(2)$ $(2)$ $(2)$ $(2)$ $(2)$ $(2)$ $(2)$ $(2)$ $(2)$ $(2)$ $(2)$ $(2)$ $(2)$ $(2)$ $(2)$ $(2)$ $(2)$ $(2)$ $(2)$ $(2)$ $(2)$ $(2)$ $(2)$ $(2)$ $(2)$ $(2)$ $(2)$ $(2)$ $(2)$ $(2)$ $(2)$ $(2)$ $(2)$ $(2)$ $(2)$ $(2)$	2010-03	CT#47 CT#47	CP-100022 CP-100021	C4-100866 C4-100720	0530	2	A	Change Reporting Support Indicator	9.1.0	9.2.0

Date	TSG #	TSG Doc	CT4 Doc	CR	Rev	Cat	Subject/Comment	Old	New
2010	CT#47	CP-100021	C4-100416	0535		A	MM Context IE type correction	9.1.0	9.2.0
2010-03	CT#47	01 100021	04 100410	0000		~	Removal of TEIDs for PS voice bearer UP in	9.1.0	9.2.0
2010 00	01	CP-100027	C4-100992	0537	2	А	Bearer Context for SRVCC	0.1.0	0.2.0
2010-03	CT#47						Correction on the presence condition of	9.1.0	9.2.0
	-	CP-100021	C4-100420	0539		Α	Charging ID IE on S4		
2010-03	CT#47	CP-100035	C4-100995	0541	3	F	Suspend	9.1.0	9.2.0
2010-03	CT#47						Modify Octets Sequence Number of RAB	9.1.0	9.2.0
		CP-100022	C4-100876	0548	1	Α	Context IE		
2010-03	CT#47						Revive the cause value "User Authentication	9.1.0	9.2.0
		CP-100022	C4-100878	0550	1	Α	Failed" in the Create Session Response		
2010-03	CT#47	CP-100035	C4-100883	0554	1	F	Fix PCO handling by defining it per bearer	9.1.0	9.2.0
2010	CT#47	CP-100022		0556	2	Α	Fix PDN Connection Grouped Type	9.1.0	9.2.0
2010-03	CT#47						Correction on the down link notification failure	9.1.0	9.2.0
		CP-100022	C4-100976	0558	2	Α	procedure		
2010-03	CT#47	CP-100022	C4-100979	0565	2	Α	Correction of the presence conditon of IEs	9.1.0	9.2.0
2010-03	CT#47						Figure number, Information element and	9.1.0	9.2.0
		CP-100021	C4-100784	0567	1	Α	message usage		
2010-03	CT#47						2G related parameters in the Forward	9.1.0	9.2.0
	-	CP-100022	C4-100981	0569	2	А	Relocation Request and Context Response		
2010-03	CT#47						Essential correction to the Create Bearer	9.1.0	9.2.0
		CP-100022	C4-100983	0577	2	А	Request message		• •
2010-03	CT#47	CP-100022		0581	1	Α	Essential correction to FTEID IE	9.1.0	9.2.0
2010-03	CT#47						Essential correction to Modify Bearer Request	9.1.0	9.2.0
2010 00	01// 11	CP-100022	C4-100985	0583	2	А	for non-3GPP to 3GPP handover	0.1.0	0.2.0
2010-03	CT#47	01 100022	01100000	0000	~		Removal of unncessary cause "Unexpected	9.1.0	9.2.0
2010 00	01//4/	CP-100021	C4-100601	0585		А	repeated IE"	0.1.0	0.2.0
2010-03	CT#47	01 100021	04 100001	0000		~~~	Removal of indirect uplink data forwarding	9.1.0	9.2.0
2010 00	01// 11	CP-100022	C4-100913	0587	1	А	from Inter RAT handovers	0.1.0	0.2.0
2010-03	CT#47	CP-100021	C4-100778	0591	1	A	Trace alignment with TS 32.422	9.1.0	9.2.0
2010-06	CT#48	CP-100266		0599	1	A	Essential corrections to M-TMSI mapping	9.2.0	9.3.0
2010-06	CT#48	CP-100266	C4-101475	0603	3	A	Change Notification	9.2.0	9.3.0
2010-00	CT#48	01-100200	04-101300	0003	5	~	Fix missing conditional description for IEs in	9.2.0	9.3.0
2010-00	01#40	CP-100266	C4-101480	0605	1	F	the context response message	9.2.0	9.3.0
2010-06	CT#48		C4-101486	0614	1	A	Change Reporting Support Indication	9.2.0	9.3.0
2010-00	CT#48	CP-100200		0618	1			9.2.0	9.3.0
						A	Handover/Relocation cancel procedure		
2010-06	CT#48	CP-100266		0624	1	A	ULI in the Modify Bearer Request message	9.2.0	9.3.0
2010-06	CT#48	CP-100266		0626	1	A	MM context IE encoding	9.2.0	9.3.0
2010-06	CT#48	CP-100266		0635	2	A	MBR in handover from non-3GPP to 3GPP	9.2.0	9.3.0
2010-06	CT#48	CP-100266	C4-101537	0637	1	F	Suspend over S16	9.2.0	9.3.0
2010-06	CT#48						Adding Service indicator to CS Paging	9.2.0	9.3.0
	0.7.4.4.0	CP-100266		0642	1	A	Indication		
2010-06	CT#48	CP-100266	C4-101599	0647	3	A	Fallback to GTPv1	9.2.0	9.3.0
2010-06	CT#48				-		Essential correction to ULI IE condition in	9.2.0	9.3.0
			C4-101553		2	A	Modify Bearer Request message		
2010-06	CT#48		C4-101555	0657	1	A	TEID in Change Notification	9.2.0	9.3.0
2010-06	CT#48	CP-100266	C4-101558	0659	1	Α	Charging ID	9.2.0	9.3.0
2010-06	CT#48						Alert MME Notification / UE Activity	9.2.0	9.3.0
		CP-100266		0664		A	Notification procedure on S3 interface		
2010-06	CT#48	CP-100281	C4-101585	0540	4	F	Leave CSG Cell indication	9.2.0	9.3.0
2010-06	CT#48	CP-100281	C4-101484	0609	1	F	Use of Rejection Cause values	9.2.0	9.3.0
2010-06	CT#48					_	Flow QoS in the Bearer Resource Command	9.2.0	9.3.0
		CP-100281	C4-101597	0616	2	F	message		
2010-06	CT#48					_	Correction to the reference in Create indirect	9.2.0	9.3.0
	0	CP-100281	C4-101498	0633	1	F	DF Tunnel Request		
2010-06	CT#48	CP-100281	C4-101459	0638	1	F	Removal of FFS	9.2.0	9.3.0
2010-06	CT#48	CP-100281	C4-101465	0673	1	F	Message type table	9.2.0	9.3.0
2010-06	CT#48	CP-100281	C4-101609	0639	3	F	Implicit resume	9.2.0	9.3.0
2010-06	CT#48	CP-100281	C4-101463	0670	1	F	Cause IE type	9.2.0	9.3.0
	CT#48	CP-100281	C4-101593	0667	2	F	Clarifications to redundant IEs	9.2.0	9.3.0
2010-06		00 10000	C4-101462	0669	1	F	EBI value range and coding	9.2.0	9.3.0
2010-06	CT#48	CP-100281	OT TOT TOE				Cause IE enhacements to distinguish errors in	9.2.0	9.3.0
		CP-100281	01101102			i i	the measure level IF versus arrars in the		1
2010-06	CT#48						the message level IE versus errors in the		
2010-06 2010-06	CT#48 CT#48	CP-100281	C4-101461	0651	1	F	grouped IE within the message		
2010-06	CT#48			0651 0672	1	F		9.2.0	9.3.0
2010-06 2010-06 2010-06 2010-06	CT#48 CT#48	CP-100281	C4-101461				grouped IE within the message	9.2.0 9.2.0	9.3.0 9.3.0
2010-06 2010-06 2010-06	CT#48 CT#48 CT#48	CP-100281 CP-100281	C4-101461 C4-101464	0672		F	grouped IE within the message Bearer Resource Command usage		
2010-06 2010-06 2010-06 2010-06	CT#48 CT#48 CT#48 CT#48	CP-100281 CP-100281	C4-101461 C4-101464	0672		F	grouped IE within the message Bearer Resource Command usage Sn-U SGSN F-TEID	9.2.0	9.3.0
2010-06 2010-06 2010-06 2010-06	CT#48 CT#48 CT#48 CT#48	CP-100281 CP-100281 CP-100287	C4-101461 C4-101464 C4-101259	0672 0654	1	F	grouped IE within the message Bearer Resource Command usage Sn-U SGSN F-TEID Allocation and Retention Priority for MBMS E-	9.2.0	9.3.0
2010-06 2010-06 2010-06 2010-06 2010-06	CT#48 CT#48 CT#48 CT#48 CT#48	CP-100281 CP-100281 CP-100287	C4-101461 C4-101464 C4-101259 C4-101608	0672 0654	1	F	grouped IE within the message Bearer Resource Command usage Sn-U SGSN F-TEID Allocation and Retention Priority for MBMS E- RAB	9.2.0 9.2.0	9.3.0 9.3.0
2010-06 2010-06 2010-06 2010-06 2010-06	CT#48 CT#48 CT#48 CT#48 CT#48	CP-100281 CP-100281 CP-100287 CP-100287	C4-101461 C4-101464 C4-101259 C4-101608	0672 0654 0640	1	F F	grouped IE within the message Bearer Resource Command usage Sn-U SGSN F-TEID Allocation and Retention Priority for MBMS E- RAB Handling of Create Session Request message	9.2.0 9.2.0	9.3.0 9.3.0

Date	TSG #	TSG Doc	CT4 Doc	CR	Rev	Cat	Subject/Comment	Old	New
2010-06	CT#48						Transferring of UE's usage setting and voice	9.2.0	9.3.0
		CP-100276	C4-101157	0612		F	capability between CN nodes		
2010-06	CT#48					_	Clarifying the bearers to be deactivated on the	9.2.0	9.3.0
2010.00	07#40	CP-100408		0544	6	F	S5/S8 interface	0.0.0	0.4.0
2010-09	CT#49	CP-100452	C4 101022	0607	5	F	Fix Sudden disconnection after the inter RAT MM attempt	9.3.0	9.4.0
2010-09	CT#49	CP-100432 CP-100445		0630	5 4	A	IP Address IE clarification	9.3.0	9.4.0
2010-09	CT#49	CP-100443		0681	2	F	Serving Network semantics	9.3.0	9.4.0
2010-09	CT#49	CP-100444		0685	2	A	Originating Node	9.3.0	9.4.0
2010-09	CT#49	CP-100444	C4-101076	0687	1	A	Condition of ISRAI Flag	9.3.0	9.4.0
2010-09	CT#49	01-100444	04-1010/0	0007		~	PDN Connection for Subscription Data	9.3.0	9.4.0
2010 00	01//40	CP-100444	C4-101878	0689	1	А	Change	0.0.0	0.4.0
2010-09	CT#49	CP-100580	C4-102309	0690	4	F	Clarification for Create Session Response	9.3.0	9.4.0
2010-09	CT#49	CP-100452		0693	2	F	An exception to use GTPv2	9.3.0	9.4.0
2010-09	CT#49						IEs to be included in rejection response	9.3.0	9.4.0
		CP-100452	C4-101713	0694		F	messages		
2010-09	CT#49	CP-100452	C4-101927	0695	2	F	Ambiguity for encoding MBR/GBR	9.3.0	9.4.0
2010-09	CT#49	CP-100452	C4-101715	0696		F	Wrong reference to DRX parameter	9.3.0	9.4.0
2010-09	CT#49	CP-100452	C4-101716	0697		F	Selection Mode	9.3.0	9.4.0
2010-09	CT#49	CP-100452	C4-101930	0701	2	F	Stop CSG Information Reporting	9.3.0	9.4.0
2010-09	CT#49						Create Session Request/Response and	9.3.0	9.4.0
							Modify Bearer Request/Response for RAU		
		CP-100452		0702		F	procedure		
2010-09	CT#49	CP-100452		0703		F	Suspend message on S3 interface	9.3.0	9.4.0
2010-09	CT#49	CP-100445		0705	1	A	Cause value in Detach Notification	9.3.0	9.4.0
2010-09	CT#49	CP-100445		0707	1	A	S1 based handover cancel	9.3.0	9.4.0
2010-09	CT#49	CP-100445		0709	1	A	Used NAS integrity protection algorithm values	9.3.0	9.4.0
2010-09	CT#49	CP-100452		0711	2	F	TAU with Active Flag	9.3.0	9.4.0
2010-09	CT#49	CP-100452		0716	1	F	Trace Report File LDNs	9.3.0	9.4.0
2010-09	CT#49	CP-100445	C4-101891	0718	1	Α	Change Notification Response	9.3.0	9.4.0
2010-09	CT#49					_	Presence rules and error handling for	9.3.0	9.4.0
	07.00	CP-100451	C4-102319	0723	1	F	embedded IEs		
2010-09	CT#49	CP-100451	C4-102305	0724	1	F	Dual Address Bearer Flag	9.3.0	9.4.0
2010-09	CT#49	00 400 454		0700		_	Rejecting the dedicated bearer related	9.3.0	9.4.0
2010.00	CT#40	CP-100451	C4-102306	0726	1	F	procedure from MME to SGW and PGW	0.2.0	040
2010-09	CT#49	CP-100636		0727	2	F	Correction to condition of sending Context Acknowledge message	9.3.0	9.4.0
2010-09	CT#49	CF-100030	-	0121	2		Clarification to the OI flag usage in Delete	9.3.0	9.4.0
2010-03	01#43	CP-100451	C4-102310	0729	2	F	Session Request	3.3.0	3.4.0
2010-09	CT#49	CP-100451	C4-102320	0732	1	F	Correcting non-existent Cause value	9.3.0	9.4.0
2010-09	CT#49	CP-100444		0736	1	A	Resume messages	9.3.0	9.4.0
2010-09	CT#49	CP-100444	C4-102318	0738	1	A	LAI field	9.3.0	9.4.0
2010-09	CT#49	CP-100444		0740	1	A	P-TMSI Signature	9.3.0	9.4.0
2010-09	CT#49		C4-102384		2	F	Change Reporting Support Indication	9.3.0	9.4.0
2010-09	CT#49	CP-100451	C4-102353	0745	1	F	Error handling	9.3.0	9.4.0
2010-09	CT#49	CP-100451	C4-102354	0746	1	F	Flow QoS IE	9.3.0	9.4.0
2010-09	CT#49						PDN Connection for Subscription Data	9.3.0	9.4.0
		CP-100444	C4-102329	0748	1	А	Change		
2010-09	CT#49	CP-100444	C4-102331	0750	1	Α	E-UTRAN to HRPD handover	9.3.0	9.4.0
2010-09	CT#49						Correcting type value of the MBMS Session	9.3.0	9.4.0
		CP-100451	C4-102208	0751	-	F	Start Response message		
2010-09	CT#49	CP-100451	C4-102229	0754	-	F	GTP protocol errors	9.3.0	9.4.0
2010-09	CT#49						Essential Clarification in Forward Relocation	9.3.0	9.4.0
		CP-100451	C4-102357	0755	1	F	Response message		
2010-12	CT#50	CP-100675		0772	1	F	Suspend and Resume procedures	9.4.0	9.5.0
2010-12	CT#50	CP-100675	C4-102780	0774	1	F	Range for BSSGP Cause	9.4.0	9.5.0
2010-12	CT#50					_	RAT Type in the Modify Bearer Request	9.4.0	9.5.0
0040.40	07/150	CP-100675		0776	1	F	message	0.4.0	0.5.0
2010-12	CT#50	CP-100675			-	F	ISR for SGW	9.4.0	9.5.0
2010-12	CT#50	CP-100675	C4-102786	0782	1	F	ISR in the Detach procedure	9.4.0	9.5.0
2010-12	CT#50	CP-100675	C4 400700	0788	4	F	Missing Cause Code mapping for IRAT Handover between GERAN and EUTRAN	9.4.0	9.5.0
2010 12	CT#50				1	F		040	0.5.0
2010-12 2010-12	CT#50 CT#50	CP-100675 CP-100675		0793 0800	- 2	F	Voice bearer flag MBMS corrections	9.4.0 9.4.0	9.5.0 9.5.0
-						F			
2010-12 2010-12	CT#50 CT#50	CP-100675 CP-100675		0820 0824	1	F	CSG Reporting Target Identification	9.4.0 9.4.0	9.5.0 9.5.0
2010-12	CT#50 CT#50	CP-100675 CP-100675	C4-102937 C4-103321	0824	- 2	F	Reporting UE Time Zone changes	9.4.0	9.5.0
2010-12	CT#50 CT#50	CP-100675 CP-100675		0829	<u> </u>	F	Essential correction for UE Timezone reporting	9.4.0	9.5.0
2010-12	CT#50 CT#50	CP-100675 CP-100675	C4-103248 C4-103330	0837	2	F	ISR activated flag	9.4.0	9.5.0
2010-12	CT#50	01-100075	04-10000	0040	<u> </u>		Determination of type of source node during	9.4.0	9.5.0
2010-12	01#30	CP-100672	C4-103293	0850	1	А	TAU/RAU	5.4.0	5.5.0
I	I	0. 100012	5.100200	0000	<u> </u>				

Date	TSG #	TSG Doc	CT4 Doc	CR	Rev	Cat	Subject/Comment	Old	New
2010-12	CT#50		04400774	0704			Essential correction to Create Indirect Data	9.4.0	9.5.0
2010-12	CT#50	CP-100674 CP-100669		0764 0815	1	A F	Forwarding Tunnel Response	9.4.0	9.5.0
2010-12	CT#50 CT#50	CP-100669 CP-100667	C4-103339 C4-102969	0815	-	г А	Essential alignment with PMIP spec UE Time Zone adjustments	9.4.0	9.5.0
2010-12	CT#50 CT#51	CF-100007	04-102909	0027	-	~	Protocol Configuration Options (PCO) in	9.4.0	9.6.0
		CP-110049	C4-110993	0917	2	F	Delete Bearer Response		
2011-03	CT#51	CP-110049	C4 110900	0902	1	F	UE Time Zone condition in Modify Bearer	9.5.0	9.6.0
2011-03	CT#51	CP-110049	C4-110890	0902	1	Г	Request UE Time Zone condition in Delete Session	9.5.0	9.6.0
2011-03	01#31	CP-110049	C4-110888	0900	1	F	Request	5.5.0	5.0.0
2011-03	CT#51	CP-110049	C4-110970	0888	3	F	Subscribed UE-AMBR in mobility procedure	9.5.0	9.6.0
2011-03	CT#51				_	_	Essential correction to the fallback to GTPv1	9.5.0	9.6.0
2011-03	CT#51	CP-110049	C4-110989	0883	5	F	feature RAT Type in the Modify bearer request	9.5.0	9.6.0
2011-00	01#31	CP-110049	C4-110332	0880	1	F	message	5.5.0	5.0.0
2011-03	CT#51						Missed procedures for the Delete Session	9.5.0	9.6.0
		CP-110049		0878	-	F	Request and Response messages		
2011-03	CT#51	CP-110049		0865	1	F	Correction to passing of LDN	9.5.0	9.6.0
2011-03	CT#51	CP-110049	C4-110073	0861	-	F	S103 resource release	9.5.0	9.6.0
2011-03	CT#51	CP-110049	C4-110338	0885	1	F	Essential correction to the to GTPv2 cause table	9.5.0	9.6.0
2011-03	CT#51	CF-110049	04-110338	0000	1		Correcting IE Type for Bearer QoS IE from	9.5.0	9.6.0
	00.	CP-110042	C4-110364	0891	-	А	Variable to Extendable	0.010	0.0.0
2011-03	CT#51					-	Essential correction to the encoding of Target	9.5.0	9.6.0
0044.00	07/154	CP-110042		0913	1	A	RNC-ID	0.5.0	
2011-03	CT#51	CP-110042	C4-110823	0898	1	F	Temporary Mobile Group Identity Editorial correction in section 7.10 because of	9.5.0	9.6.0
2011-05							misimplentation of CT#51 agreed CR C4-	9.6.0	9.6.1
							110989		
2011-06	CT#52						Mapping of ASN.1/PER parameters to GTPv2	9.6.1	9.7.0
		CP-110355		0926	2	A	IEs		
2011-06	CT#52	CP-110355		0939	2	F	Downlink Data Notification for S4	9.6.1	9.7.0
2011-06 2011-06	CT#52 CT#52	CP-110355	C4-111550	0963	1	A	IE Type Extendable Corrections Fix SRVCC related data transfer between	9.6.1 9.6.1	9.7.0 9.7.0
2011-00	01#52	CP-110366	C4-111595	0929	2	F	MMEs/SGSNs	9.0.1	9.7.0
2011-06	CT#52	0	0	0020		•	UE Time Zone IE in Delete Session Request	9.6.1	9.7.0
		CP-110366	C4-111528	0931	1	F	message		
2011-06	CT#52	CP-110366		0942	1	F	Higher bitrates than 16 Mbps flag	9.6.1	9.7.0
2011-06	CT#52	CP-110366		0952	1	F	Temporary Rejection Cause	9.6.1	9.7.0
2011-06	CT#52	CP-110366	C4-111555	0957	1	F	Cause IE in DDN message	9.6.1	9.7.0
2011-08							Editorial correction in section 7.10 because of misimplentation of CT#51 agreed CR C4-	9.7.0	9.7.1
							110989		
2011-09	CT#53	CP-110557	C4-111698	0968		F	Additional MM context for SRVCC	9.7.1	9.8.0
2011-09	CT#53					_	Condition for sending Cause IE with DBReq	9.7.1	9.8.0
0044.00	07//50	CP-110557			1	F	during a HO from 3GPP to non-3GPP	074	0.0.0
2011-09 2011-09	CT#53 CT#53	CP-110557	C4-112159	0985	1	F	Essential Clarification for SGSN pool Essential correction to handling of EPDN	9.7.1 9.7.1	9.8.0 9.8.0
2011-09	01#55	CP-110557	C4-112161	0993	1	F	session for UICCless UE	9.7.1	9.0.0
2011-09	CT#53						Correction to ULI and UCI IE inclusion	9.7.1	9.8.0
		CP-110557	C4-112168	0995	1	F	condition in Change Notification Req		
2011-09	CT#53		C4 112100	0000	4	-	Correction to header TEID of Suspend	9.7.1	9.8.0
2011-09	CT#53	CP-110557	C4-112190	0999	1	F	Notification over S3/S16 Extended IE handling when received fields are	9.7.1	9.8.0
2011-03	01#33	CP-110557	C4-112194	1014	1	F	less than expected fields	5.7.1	3.0.0
2011-09	CT#53	CP-110557	C4-112198	1015	1	F	Cause Code for DDN	9.7.1	9.8.0
2011-12	CT#54						Defining the fixed number of octets for	9.8.0	9.9.0
	07.17	CP-110784	C4-112484	1052	2	F	extendable IEs		
2011-12	CT#54	CP-110782	C4-112521	1056	2	А	Essential correction to the TAD IE inclusion in Bearer Resource Command over S4	9.8.0	9.9.0
2011-12	CT#54	01-110/02	04-112321	1050	2	~	Essential clarification on F-TEID in Create	9.8.0	9.9.0
2011 12	01/01	CP-110784	C4-112898	1020	2	F	Bearer Response	0.0.0	0.0.0
2011-12	CT#54	CP-110784	C4-113162	1028	3	F	Modify Bearer Request as implicit resume	9.8.0	9.9.0
2011-12	CT#54	00.00	o	4.0	_	_	User CSG Information in TAU/RAU	9.8.0	9.9.0
0044.40	07/15 4	CP-110784	C4-113165	1078	2	F	procedures	0.0.0	0.0.0
2011-12	CT#54	CP-110784	C4-113141	1081	2	F	Missing Originating Node IE when ISR is active	9.8.0	9.9.0
2011-12	CT#54	CP-110784		1101	2	F	Missing Cause Value for MUPSAP	9.8.0	9.9.0
2011-12	CT#54						Correction to the Sender F-TEID IE description		9.9.0
		CP-110784	C4-113067	1110	-	F	of the Forward Relocation Request		
2011-12	CT#54		C4-113137	1111		_	Downlink bearers release during mobility	9.8.0	9.9.0
					1	F	procedure		

# History

	Document history								
V9.1.0	January 2010	Publication							
V9.2.0	April 2010	Publication							
V9.3.0	June 2010	Publication							
V9.4.0	October 2010	Publication							
V9.5.0	January 2011	Publication							
V9.6.0	April 2011	Publication							
V9.6.1	December 2011	Publication							
V9.7.0	June 2011	Publication							
V9.8.0	October 2011	Publication							
V9.9.0	January 2012	Publication							