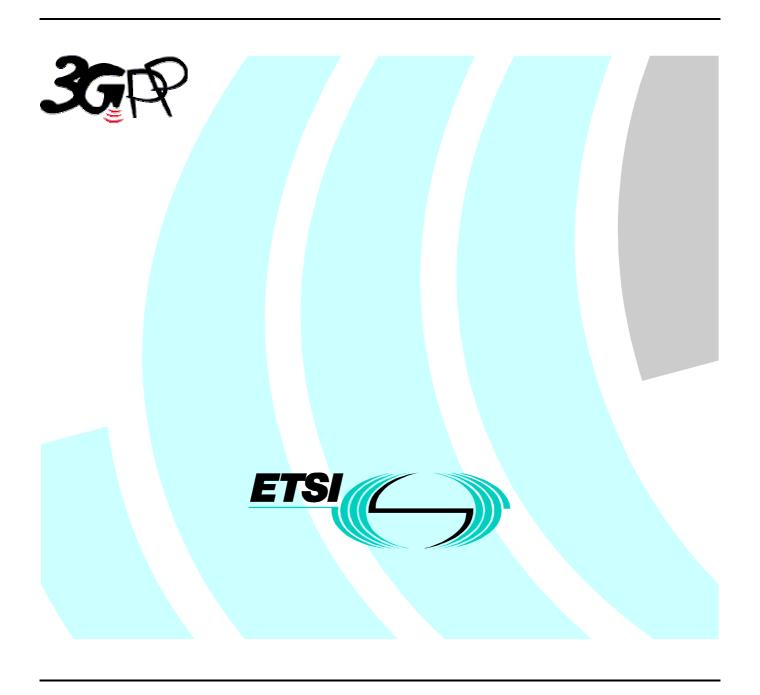
## ETSI TS 129 232 V4.2.0 (2001-09)

Technical Specification

Universal Mobile Telecommunications System (UMTS);
Media Gateway Controller (MGC) Media Gateway (MGW) interface;
Stage 3
(3GPP TS 29.232 version 4.2.0 Release 4)



# Reference RTS/TSGN-0429232Uv4R2 Keywords UMTS

#### **ETSI**

650 Route des Lucioles F-06921 Sophia Antipolis Cedex - FRANCE

Tel.: +33 4 92 94 42 00 Fax: +33 4 93 65 47 16

Siret N° 348 623 562 00017 - NAF 742 C Association à but non lucratif enregistrée à la Sous-Préfecture de Grasse (06) N° 7803/88

#### Important notice

Individual copies of the present document can be downloaded from: <u>http://www.etsi.org</u>

The present document may be made available in more than one electronic version or in print. In any case of existing or perceived difference in contents between such versions, the reference version is the Portable Document Format (PDF). In case of dispute, the reference shall be the printing on ETSI printers of the PDF version kept on a specific network drive within ETSI Secretariat.

Users of the present document should be aware that the document may be subject to revision or change of status.

Information on the current status of this and other ETSI documents is available at

<a href="http://portal.etsi.org/tb/status/status.asp">http://portal.etsi.org/tb/status/status.asp</a></a>

If you find errors in the present document, send your comment to: editor@etsi.fr

#### **Copyright Notification**

No part may be reproduced except as authorized by written permission. The copyright and the foregoing restriction extend to reproduction in all media.

© European Telecommunications Standards Institute 2001. All rights reserved.

## Intellectual Property Rights

IPRs essential or potentially essential to the present document may have been declared to ETSI. The information pertaining to these essential IPRs, if any, is publicly available for **ETSI members and non-members**, and can be found in ETSI SR 000 314: "Intellectual Property Rights (IPRs); Essential, or potentially Essential, IPRs notified to ETSI in respect of ETSI standards", which is available from the ETSI Secretariat. Latest updates are available on the ETSI Web server (http://www.etsi.org/legal/home.htm).

Pursuant to the ETSI IPR Policy, no investigation, including IPR searches, has been carried out by ETSI. No guarantee can be given as to the existence of other IPRs not referenced in ETSI SR 000 314 (or the updates on the ETSI Web server) which are, or may be, or may become, essential to the present document.

#### **Foreword**

This Technical Specification (TS) has been produced by ETSI 3rd Generation Partnership Project (3GPP).

The present document may refer to technical specifications or reports using their 3GPP identities, UMTS identities or GSM identities. These should be interpreted as being references to the corresponding ETSI deliverables.

The cross reference between GSM, UMTS, 3GPP and ETSI identities can be found under www.etsi.org/key.

## Contents

Intell	lectual Property Rights	2
Forev	word	2
Forev	word	6
1	Scope	7
2	References	
3	Definitions, symbols and abbreviations	
3.1 3.2	Symbols	
3.3	Abbreviations	
4	UMTS capability set	
5 5.1	Naming conventions	
5.2	Termination names	
6	Topology descriptor	
7	Transaction timers	
8	Transport	9
9	Multiple Virtual MG.	9
10	Formats and codes	9
11	Mandatory Support of SDP and H.248 Annex C information elements	10
12	General on packages	
13 13.1	BICC packages	
13.1	Optional BICC packages	
14 14.1	H.248 standard packages	
14.1.1	•	
14.1.2		
14.1.3	•	
14.1.4		
14.1.5	5 MGW Re-register	12
14.1.6	(-)	
14.1.7		
14.1.8		
14.1.9		
14.1.1 14.1.1		
14.1.1	1 2	
14.1.1	1 , 5	
14.2	Call related H.248 transactions	
14.2.1		
14.2.2	2 Isolate Bearer Termination	
14.2.3	3 Join Bearer Termination	16
14.2.4		
14.2.5	1	
14.2.6		
14.2.7 14.2.8	$\epsilon$	
1 T. Z.C	U 100000 D10000000	1 /

14.2.8.1	Release Bearer	
14.2.8.2	Release Termination	
14.2.9	Bearer Released	18
14.2.10	Bearer Established	18
14.2.11	Send Tone	18
14.2.12	Play Announcement	18
14.2.13	Send DTMF	18
14.2.14	Detect DTMF	18
14.2.15	Report DTMF	18
14.2.16	Announcement Completed	18
14.2.17	Activate Voice Processing Function	18
14.2.18	Reserve Circuit	
14.2.19	Tunnel Information Up	20
14.2.20	Tunnel Information Down	20
14.2.21	Tone Completed	
14.2.22	Stop Announcement	20
14.2.23	Stop Tone	
14.2.24	Stop DTMF Detection	
14.2.25	Stop DTMF	
14.2.26	Confirm Char	20
14.2.27	Modify Char	20
14.2.28	Reserve Char	
14.2.29	Bearer Modified	21
14.2.30	Bearer Modification Failed	
14.2.31	TFO Activation	
14.2.32	Optimal Codec and Distant List_Notify	
14.2.33	Codec Modify	
14.2.34	Distant Codec List	
14.2.35	Command Rejected	
14.2.36	Modify Bearer Characteristics	
1/1 2 37 P	rotocol Negotiation Result	24
17.2.3/1		
14.2.38	Rate Change	
14.2.38	Rate Change	24
14.2.38 15 U	Rate Change	24
14.2.38 15 U 15.1	Rate Change  MTS packages  Mandatory UMTS packages	24 25 25
14.2.38 15 U 15.1 15.1.1	Rate Change  MTS packages  Mandatory UMTS packages  3GUP package.	
14.2.38 15 UI 15.1 15.1.1 15.1.1.1	Rate Change	
14.2.38 15 UI 15.1 15.1.1 15.1.1.1 15.1.1.2	Rate Change  MTS packages  Mandatory UMTS packages  3GUP package  Properties  Events	
14.2.38 15 UI 15.1 15.1.1 15.1.1.1 15.1.1.2 15.1.1.3	Rate Change  MTS packages  Mandatory UMTS packages  3GUP package  Properties  Events  Signals	
14.2.38 15 UI 15.1 15.1.1 15.1.1.1 15.1.1.2 15.1.1.3 15.1.1.4	Rate Change  MTS packages  Mandatory UMTS packages  3GUP package.  Properties  Events  Signals  Statistics	
14.2.38 15 UI 15.1.1 15.1.1.1 15.1.1.2 15.1.1.3 15.1.1.4 15.1.1.5	Rate Change  MTS packages  Mandatory UMTS packages  3GUP package.  Properties  Events  Signals  Statistics  Procedures	
14.2.38 15 UI 15.1.1 15.1.1.1 15.1.1.2 15.1.1.3 15.1.1.4 15.1.1.5 15.1.2	Rate Change	
14.2.38 15 UI 15.1 15.1.1 15.1.1.1 15.1.1.2 15.1.1.3 15.1.1.4 15.1.1.5 15.1.2 15.1.2	Rate Change  MTS packages  Mandatory UMTS packages  3GUP package  Properties  Events  Signals  Statistics  Procedures  Circuit Switched Data package  Properties	
14.2.38 15 UT 15.1 15.1.1 15.1.1.1 15.1.1.2 15.1.1.3 15.1.1.4 15.1.1.5 15.1.2 15.1.2.1 15.1.2.1	Rate Change  MTS packages  Mandatory UMTS packages  3GUP package  Properties  Events  Signals  Statistics  Procedures  Circuit Switched Data package  Properties  Events  Events	
14.2.38 15 UT 15.1 15.1.1 15.1.1.1 15.1.1.2 15.1.1.3 15.1.1.4 15.1.1.5 15.1.2 15.1.2.1 15.1.2.1 15.1.2.2	Rate Change  MTS packages  Mandatory UMTS packages  3GUP package  Properties  Events  Signals  Statistics  Procedures  Circuit Switched Data package  Properties  Events  Signals  Statistics  Signals  Circuit Switched Data package	
14.2.38 15 UI 15.1 15.1.1 15.1.1.1 15.1.1.2 15.1.1.3 15.1.1.4 15.1.1.5 15.1.2 15.1.2.1 15.1.2.2 15.1.2.3 15.1.2.4	Rate Change  MTS packages  Mandatory UMTS packages  3GUP package.  Properties  Events.  Signals  Statistics  Procedures  Circuit Switched Data package  Properties  Events.  Signals  Statistics  Statistics  Protectures  Circuit Switched Data package  Properties  Events.  Signals  Statistics	
14.2.38 15 UI 15.1 15.1.1 15.1.1.1 15.1.1.2 15.1.1.3 15.1.1.4 15.1.1.5 15.1.2 15.1.2.1 15.1.2.2 15.1.2.3 15.1.2.4 15.1.2.5	Rate Change  MTS packages  Mandatory UMTS packages  3GUP package  Properties  Events  Signals  Statistics  Procedures  Circuit Switched Data package  Properties  Events  Signals  Statistics  Procedures  Circuit Switched Data package  Properties  Events  Signals  Statistics  Procedures	
14.2.38 15 UT 15.1.1 15.1.1.1 15.1.1.2 15.1.1.3 15.1.1.4 15.1.1.5 15.1.2 15.1.2.1 15.1.2.2 15.1.2.3 15.1.2.4 15.1.2.5 15.1.3	Rate Change  MTS packages  Mandatory UMTS packages  3GUP package.  Properties  Events.  Signals  Statistics  Procedures  Circuit Switched Data package  Properties  Events.  Signals  Statistics  Procedures  TFO package.	
14.2.38 15 UI 15.1.1 15.1.1.1 15.1.1.2 15.1.1.3 15.1.1.4 15.1.1.5 15.1.2 15.1.2.1 15.1.2.2 15.1.2.3 15.1.2.4 15.1.2.5 15.1.3 15.1.3.1	Rate Change  MTS packages  Mandatory UMTS packages  3GUP package  Properties  Events  Signals  Statistics  Procedures  Circuit Switched Data package  Properties  Events  Signals  Statistics  Procedures  Troperties  Tropackage  Properties  Tropackage  Properties	
14.2.38 15 UI 15.1.1 15.1.1.1 15.1.1.2 15.1.1.3 15.1.1.4 15.1.1.5 15.1.2 15.1.2.1 15.1.2.2 15.1.2.3 15.1.2.4 15.1.2.5 15.1.3.1 15.1.3.1	Rate Change  MTS packages  Mandatory UMTS packages  3GUP package  Properties  Events  Signals  Statistics  Procedures  Circuit Switched Data package  Properties  Events  Signals  Troperties  Events  Signals  Statistics  Procedures  Events  Froperties  Events  Signals  Statistics  Procedures  TFO package  Properties  Events  Events	
14.2.38 15 UI 15.1.1 15.1.1.1 15.1.1.2 15.1.1.3 15.1.1.4 15.1.1.5 15.1.2 15.1.2.1 15.1.2.2 15.1.2.3 15.1.2.4 15.1.2.5 15.1.3 15.1.3.1	Rate Change  MTS packages  Mandatory UMTS packages  3GUP package  Properties  Events  Signals  Statistics  Procedures  Circuit Switched Data package  Properties  Events  Signals  Statistics  Procedures  Troperties  Tropackage  Properties  Tropackage  Properties	
14.2.38 15 UI 15.1.1 15.1.1.1 15.1.1.2 15.1.1.3 15.1.1.4 15.1.1.5 15.1.2 15.1.2.1 15.1.2.2 15.1.2.3 15.1.2.4 15.1.2.5 15.1.3.1 15.1.3.1 15.1.3.1	Rate Change	
14.2.38 15 UI 15.1.1 15.1.1.1 15.1.1.2 15.1.1.3 15.1.1.4 15.1.1.5 15.1.2 15.1.2.1 15.1.2.2 15.1.2.3 15.1.2.4 15.1.2.5 15.1.3.1 15.1.3.1 15.1.3.2 15.1.3.1	Rate Change  MTS packages  Mandatory UMTS packages  3GUP package.  Properties  Events.  Signals.  Statistics  Procedures  Circuit Switched Data package  Properties  Events.  Signals.  Statistics  Properties  Troperties  Events.  Signals  Statistics  Procedures  Troperties  Events.  Signals  Statistics  Procedures  TFO package.  Properties  Events.  Signals  Statistics  Properties  Events.  Signals  Statistics  Properties  Events.  Signals  Statistics	
14.2.38 15 UI 15.1.1 15.1.1.1 15.1.1.2 15.1.1.3 15.1.1.4 15.1.1.5 15.1.2 15.1.2.1 15.1.2.2 15.1.2.3 15.1.2.4 15.1.2.5 15.1.3.1 15.1.3.2 15.1.3.1 15.1.3.2	Rate Change  MTS packages  Mandatory UMTS packages  3GUP package.  Properties  Events  Signals  Statistics  Procedures  Circuit Switched Data package  Properties  Events  Signals  Statistics  Procedures  Troperties  Events  Signals  Statistics  Procedures  TFO package  Properties  Events  Signals  Statistics  Procedures  TFO package  Properties  Events  Signals  Statistics  Procedures  Troperties  Events  Signals  Statistics  Procedures	
14.2.38 15 UT 15.1 15.1.1 15.1.1.1 15.1.1.2 15.1.1.3 15.1.1.4 15.1.1.5 15.1.2.1 15.1.2.2 15.1.2.3 15.1.2.4 15.1.2.5 15.1.3 15.1.3.1 15.1.3.2 15.1.3.1	Rate Change  MTS packages  Mandatory UMTS packages  3GUP package.  Properties  Events  Signals  Statistics  Procedures  Circuit Switched Data package  Properties  Events  Signals  Statistics  Procedures  Troperties  Events  Signals  Statistics  Procedures  TFO package  Properties  Events  Statistics  Procedures  TFO package  Properties  Events  Signals  Statistics  Procedures  TFO package  Properties  Events  Signals  Statistics  Procedures  Signals  Statistics  Procedures  Signals  Statistics  Procedures  Statistics  Procedures	
14.2.38 15 UT 15.1.1 15.1.1.1 15.1.1.2 15.1.1.3 15.1.1.4 15.1.1.5 15.1.2.1 15.1.2.2 15.1.2.3 15.1.2.4 15.1.2.5 15.1.3.1 15.1.3.1 15.1.3.2 15.1.3.1 15.1.3.2	Rate Change  MTS packages  Mandatory UMTS packages  3GUP package  Properties  Events  Signals  Statistics  Procedures  Circuit Switched Data package  Properties  Events  Signals  Statistics  Procedures  TFO package  Properties  Events  Signals  Statistics  Procedures  TFO package  Properties  Events  Signals  Statistics  Procedures  TFO package  Properties  Events  Signals  Statistics  Procedures  Signals  Statistics  Procedures  Statistics  Procedures  Statistics  Procedures  3G Expanded Call Progress Tones Generator Package  Properties	
14.2.38 15 UT 15.1 15.1.1 15.1.1.1 15.1.1.2 15.1.1.3 15.1.1.4 15.1.1.5 15.1.2 15.1.2.1 15.1.2.2 15.1.2.3 15.1.2.4 15.1.2.5 15.1.3 15.1.3.1 15.1.3.2 15.1.3.3 15.1.3.4 15.1.3.5 15.1.4 15.1.4.1 15.1.4.2	Rate Change  MTS packages  Mandatory UMTS packages  3GUP package  Properties  Events  Signals  Statistics  Procedures  Circuit Switched Data package  Properties  Events  Signals  Statistics  Procedures  TFO package  Properties  Events  Signals  Statistics  Procedures  Signals  Statistics  Procedures  Statistics  Procedures  Statistics  Procedures	
14.2.38 15 UT 15.1.1 15.1.1.1 15.1.1.2 15.1.1.3 15.1.1.4 15.1.1.5 15.1.2 15.1.2.1 15.1.2.2 15.1.2.3 15.1.2.4 15.1.2.5 15.1.3.1 15.1.3.1 15.1.3.2 15.1.3.1 15.1.3.2 15.1.4 15.1.4.1 15.1.4.1	Rate Change  MTS packages  Mandatory UMTS packages  3GUP package.  Properties  Events.  Signals  Statistics  Procedures  Circuit Switched Data package.  Properties  Events.  Signals  Statistics  Procedures  TFO package.  Properties  Events.  Signals  Statistics  Procedures  3G Expanded Call Progress Tones Generator Package  Properties  Events.  Signals  Stevents.  Signals	
14.2.38 15 UT 15.1.1 15.1.1.1 15.1.1.2 15.1.1.3 15.1.1.4 15.1.1.5 15.1.2.1 15.1.2.1 15.1.2.2 15.1.2.3 15.1.2.4 15.1.2.5 15.1.3.1 15.1.3.1 15.1.3.2 15.1.3.1 15.1.3.2 15.1.3.3 15.1.3.4 15.1.4.1 15.1.4.2 15.1.4.3 15.1.4.4	Rate Change	
14.2.38  15 UT 15.1.1 15.1.1.1 15.1.1.2 15.1.1.3 15.1.1.4 15.1.1.5 15.1.2 15.1.2.1 15.1.2.2 15.1.2.3 15.1.2.4 15.1.2.5 15.1.3.1 15.1.3.2 15.1.3.1 15.1.3.2 15.1.3.1 15.1.3.2 15.1.4.1 15.1.4.2 15.1.4.1 15.1.4.2 15.1.4.3 15.1.4.4 15.1.4.5 15.2	Rate Change	

<b>A</b> .1	Introduction		35
A.2	FPIF procedures with	n respect to Iu framing protocol	35
A.2.1			
A.2.2	RFCIs		36
A.2.3			
A.2.4			
A.3	Relay of status inform	nation	36
A.3.1	Void		36
A.3.2	Rate Control Frame	S	36
A.3.2			
Anne	x B (informative):	Examples for Usage of the 3GUP Package "Initialisation Direction" Property	38
Anne	x C (informative):	Change history	39
Histo	ry		41

## Foreword

This Technical Specification has been produced by the 3<sup>rd</sup> Generation Partnership Project (3GPP).

The contents of the present document are subject to continuing work within the TSG and may change following formal TSG approval. Should the TSG modify the contents of the present document, it will be re-released by the TSG with an identifying change of release date and an increase in version number as follows:

Version x.y.z

#### where:

- x the first digit:
  - 1 presented to TSG for information;
  - 2 presented to TSG for approval;
  - 3 or greater indicates TSG approved document under change control.
- y the second digit is incremented for all changes of substance, i.e. technical enhancements, corrections, updates, etc.
- z the third digit is incremented when editorial only changes have been incorporated in the document.

## 1 Scope

The present document describes the protocol to be used on the Media Gateway Controller (MGC) – Media Gateway (MGW) interface. The Media Gateway Controllers covered in this specification are the MSC server and the GMSC server. The basis for this protocol is the H.248/MEGACO protocol as specified in ITU-T and IETF. The BICC architecture as described in 3GPP TS 23.205 [2] and 3GPP 29.205 [7] defines the usage of this protocol.

This specification describes the changes to H.248/MEGACO which are needed to handle 3GPP specific traffic cases. This is done by using the H.248/MEGACO standard extension mechanism.

The present document is valid for a 3<sup>rd</sup> generation PLMN (UMTS) complying with Release 4 and later.

## 2 References

[11]

The following documents contain provisions which, through reference in this text, constitute provisions of the present document.

- References are either specific (identified by date of publication, edition number, version number, etc.) or non-specific.
- For a specific reference, subsequent revisions do not apply.
- For a non-specific reference, the latest version applies. In the case of a reference to a 3GPP document (including a GSM document), a non-specific reference implicitly refers to the latest version of that document *in the same Release as the present document*.

110100130 013 1	e present accument
[1]	3GPP TS 23.153: "3rd Generation Partnership Project; Technical Specification Group Core Network; Out of Band Transcoder Control - Stage 2"
[2]	3GPP TS 23.205: "3rd Generation Partnership Project; Technical Specification Group Core Network; Bearer Independent CS Core Network – Stage 2"
[3]	3GPP TS 24.008: "3rd Generation Partnership Project; Technical Specification Group Core Network; Mobile radio interface layer 3 specification"
[4]	3GPP TS 25.415: "3rd Generation Partnership Project; Technical Specification Group Radio Access Network; UTRAN Iu interface user plane protocols".
[5]	3GPP TS 28.062: "3rd Generation Partnership Project; Technical Specification Group Services & System Aspects; In-band Tandem Free Operation (TFO) of Speech Codecs; Stage 3 – Service Description"
[6]	3GPP TS 29.007: "3rd Generation Partnership Project; Technical Specification Group Core Network; General requirements on interworking between the Public Land Mobile Network (PLMN) and the Integrated Services Digital Network (ISDN) or Public Switched Telephone Network (PSTN)"
[7]	3GPP TS 29.205: "3rd Generation Partnership Project; Technical Specification Group Core Network; Application of Q.1900 series to Bearer Independent CS Network architecture; Stage 3"
[8]	3GPP TS 29.415: "3rd Generation Partnership Project; Technical Specification Group Core Network; CN Nb interface user plane protocols".
[9]	3GPP TS 48.008: "3rd Generation Partnership Project; Technical Specification Group GSM EDGE Radio Access Network; Mobile-services Switching Centre - Base Station System (MSC - BSS) interface; Layer 3 specification".
[10]	ITU-T Recommendation H.248 (06/00): "Media Gateway Control Protocol"

using the services of ITU-T Recommendation Q.2140"

ITU-T Recommendation Q.2210 (07/96): "Message transfer part level 3 functions and messages

- [12] RFC 2960 "Stream Control Transmission Protocol"
- [13] 3G TS 29.202: "SS7 signalling transport in core network"

## 3 Definitions, symbols and abbreviations

#### 3.1 Definitions

For the purposes of the present document, the following terms and definitions apply.

**Context (H.248):** A context is an association between a number of Terminations. The context describes the topology (who hears/sees whom) and the media mixing and/or switching parameters if more than two terminations are involved in the association.

**Package (H.248):** Different types of gateways may implement terminations which have differing characteristics. Variations in terminations are accommodated in the protocol by allowing terminations to have optional properties. Such options are grouped into packages, and a termination may realise a set of such packages.

**Termination** (**H.248**): A termination is a logical entity on an MGW which is the source and/or sink of media and/or control streams. A termination is described by a number of characterising properties, which are grouped in a set of descriptors which are included in commands. Each termination has a unique identity (TerminationID).

**Termination Property (H.248):** Termination properties are used to describe terminations. Related properties are grouped into descriptors. Each termination property has a unique identity (PropertyID).

## 3.2 Symbols

For the purposes of the present document, the following symbols apply:

Iu Interface between the RNS and the core network. It is also considered as a reference point.

Mc Interface between the server and the media gateway.

#### 3.3 Abbreviations

For the purposes of the present document, the following abbreviations apply:

BICC Bearer Independent Call Control
MGC Media Gateway Controller
MTP3 Message Transfer Part layer 3

RFC Request For Comment; this includes both discussion documents and specifications in the IETF

domain

SCTP Stream Control Transmission Protocol

TFO Tandem Free Operation
TrFO Transcoder Free Operation

M3UA SS7 MTP3 – User Adaptation Layer

## 4 UMTS capability set

This capability set shall be used in its entirety whenever it is used within an H.248 profile. Failure to do so will result in a non-standard implementation.

ITU-T Recommendation H.248 version 1 (06/00) [10] is supported by this Capability Set. The compatibility rules for packages, signals, events, properties and statistics and the H.248 protocol are defined in ITU-T Recommendation H.248 [10].

## 5 Naming conventions

## 5.1 MGC/MGW naming conventions

The MGC shall be named according to the naming structure of the underlying transport protocol which carries the H.248 protocol.

#### 5.2 Termination names

The Termination ID structure is provisioned in the MGC and MGW and is known by the MGW and the MGC at or before start-up. It should be possible to distinguish between ephemeral and physical terminations.

## 6 Topology descriptor

The Topology Descriptor shall be supported by the MGW and MGC for handover and lawful interception.

## 7 Transaction timers

All transaction timers specified in H.248 shall be supported in this subset of the protocol.

## 8 Transport

Each implementation of the Mc interface should provide the appropriate protocol options: MTP3B as defined in ITU—T Recommendation Q.2210 [11] (for ATM signalling transport) or SCTP as defined in RFC2960 [12] (for IP signalling transport) and in the case where the signalling relation consists of both ATM signalling transport and IP signalling transport the M3UA protocol layer [13] shall be added to SCTP to provide interworking. M3UA layer may also be added to SCTP for pure IP signalling transport. In summary:

- For pure IP connections, H.248/SCTP/IP should be used. In addition, to allow for flexible implementations
  of gateways and controllers in order to offer efficient use of SCTP associations the M3UA layer may also be
  added on top of SCTP.
- 2) For pure ATM connections, H.248/MTP3b/SSCF/SSCOP/AAL5/ATM should be used,
- 3) For mixed IP&ATM connections, H.248/M3UA/SCTP/IP shall be used as the IP transport.

## 9 Multiple Virtual MG.

If an MGW is connected to more than one (G)MSC, the MGW shall fulfil the requirements outlined in the section "Multiple virtual MGW" in ITU-T Recommendation H.248 [10]

## 10 Formats and codes

Table 1 shows the parameters which are required, in addition to those defined in the subclause "Formats and Codes" of ITU—T Recommendation Q.1950 (see 3GPP TS 29.205 [7]).

The coding rules applied in ITU-T Recommendation H.248 [10] for the applicable coding technique shall be followed for the UMTS capability set.

actprot Signal descriptor As for the signal "Activate protocol" in subclause 15.1.2.3 Mode Local control As for the property "UP mode of operation" in subclause 15.1.1.1 Version Local control As for the property "Upversion" in subclause 15.1.1.1 As for the property " Delivery of errounous SDUs" in subclause Value Local control 15.1.1.1 As for the property " Interface" in subclause 15.1.1.1
As for the property " Initialisation Direction" in subclause 15.1.1.1 Interface Local control Initdirection Local control As for the property "PLMN BC" in subclause 15.1.2.1 PLMN bearer capability Local control Coding Local control As for the property " GSM channel coding" in subclause 15.1.2.1 As for the property "TFO activity control" in subclause 15.1.3.1 Tfoenable Local control As for the property" TFO Codec List" in subclause 15.1.3.1 Codeclist Local control Result ObservedEvent As for the ObservedEventDescriptor parameter "Protocol Negotiation descriptor Result" in subclause 15.1.2.2 Cause ObservedEvent As for the ObservedEventDescriptor parameter "Protocol Negotiation descriptor Result" in subclause 15.1.2.2 Rate As for the ObservedEventDescriptor parameter "Rate Change" in ObservedEvent descriptor subclause 15.1.2.2 As for the ObservedEventDescriptor parameter "Optimal Codec Optimalcodec ObservedEvent Type" in subclause 15.1.3.2 descriptor Distlist ObservedEvent As for the ObservedEventDescriptor parameter "Distant TFO List" in descriptor subclause 15.1.3.2 Off / value As for the property "Echo cancelling" in subclause E.13.1 in ITU-T Local control Recommendation H.248 [10] Error Error descriptor As defined in the subclause "Command error code" in ITU-T Recommendation H.248 [10]

Table 1: Additional parameters required

## 11 Mandatory Support of SDP and H.248 Annex C information elements

This section shall be in accordance with the subclause "Mandatory Support of SDP and H.248 Annex C information elements" in ITU-T Recommendation Q.1950 (see 3GPP TS 29.205 [7]).

## 12 General on packages

## 13 BICC packages

## 13.1 Mandatory BICC packages

The following BICCpackages shall be supported:

- Bearer Characteristics Package (see ITU-T Recommendation Q.1950 Annex A.3);
- Bearer Network Connection Cut Through Package (see ITU-T Recommendation Q.1950 Annex A.4);
- Generic Bearer Connection Package (see ITU-T Recommendation Q.1950 Annex A.6).

## 13.2 Optional BICC packages

The following BICC packages shall be supported as required by the network services deployed in the network:

- Basic Call Progress Tones Generator with Directionality, (See ITU-T Recommendation Q.1950 Annex A.8)
- Expanded Call Progress tones Generator Package (See ITU-T Recommendation Q.1950 Annex A.9)

- Basic Services Tones Generation Package, (See ITU-T Recommendation Q.1950 Annex A.10)
- Reuse Idle Package (see ITU-T Recommendation Q.1950 Annex A.5);
- Bearer Control Tunnelling Package (see ITU-T Recommendation Q.1950 Annex A.7);

## 14 H.248 standard packages

The following H.248 packages are used by this UMTS Capability Set:

- Generic v1 (see [10] Annex E.1);
- Base Root Package v1 (see [10] Annex E.2);
- Tone Generator Package v1 (see [10] Annex E.3);
- Tone Detection Package v1 (see [10] Annex E.4);
- Basic DTMF Generator Package v1 (see [10] Annex E.5);
- DTMF Detection Package v1 (see [10] Annex E.6);
- Call Progress Tones Generator Package v1 (see [10] Annex E.7);
- Generic Announcement Package v1 (see [10] Annex K);
- TDM Circuit Package v1 (see [10] Annex E.13).

## 14.1 Call independent H.248 transactions

Table 2 shows the relationship between each non call-related procedure in ITU-T Recommendation Q.1950 (see 3GPP TS 29.205 [7]) and the corresponding stage 2 procedure defined in 3GPP TS 23.205 [2].

Table 2: Correspondence between Q.1950 non call-related transactions and TS 23.205 procedures

Transaction used in Q.1950	Procedure defined in 3GPP TS 23.205 [2]	Comments
BIWF_Service_Cancellation_Indication	MGW Out of Service	
BIWF_Lost_Communication	MGW Communication Up	
BIWF_Service_Restoration_Indication	MGW Restoration	
BIWF_Registration	MGW Register	
BIWF_Re-Registration	MGW Re-register	
CCU Ordered BIWF Re-Registration	(G)MSC Server Ordered Re-register	
CCU Initiated Service Restoration	(G)MSC Server Restoration	
CCU Initiated Service Cancellation	(G)MSC Server Out of Service	
BIWF_Service_Cancellation_Indication	Termination Out-of-Service	Is a part of BIWF Service cancellation in Q.1950
BIWF_Service_Restoration_Indication	Termination Restoration	Is a part of BIWF Service cancellation in Q.1950
Audit_Values	Audit Value	
Audit_Capabilities	Audit Capability	
BIWF_Capability_Change	Capability Update	

#### 14.1.1 MGW Out of service

This procedure is the same as described in the subclause "BIWF Service Cancellation Indication" in ITU-T Recommendation Q.1950 (see 3GPP TS 29.205 [7]), with the following clarification.

Address Information	Control information	Bearer information
	Transaction ID = z	
	Context ID = Null	
	Termination ID = Root	
	Service Change Reason =	
	MGW impending failure	
	Service Change Method =	
	Graceful / Forced	

Delay is not used.

## 14.1.2 MGW Communication Up

This procedure is the same as described in the subclause "BIWF Lost Communication" in ITU-T Recommendation Q.1950 (see 3GPP TS 29.205 [7]).

#### 14.1.3 MGW Restoration

This procedure is the same as described in the subclause "BIWF Service Restoration Indication" in ITU-T Recommendation Q.1950 (see 3GPP TS 29.205 [7]) with the following clarification.

Address Information	Control information	Bearer information
	Transaction ID = z	
	Context ID = Null	
	Termination ID = Root	

Delay is not used.

## 14.1.4 MGW Register

This procedure is the same as that described in the subclause "BIWF Registration" in ITU-T Recommendation Q.1950 (see 3GPP TS 29.205 [7]).

## 14.1.5 MGW Re-register

This procedure is the same as that described in the subclause "BIWF Re-Registration" in ITU-T Recommendation Q.1950 (see 3GPP TS 29.205 [7]).

## 14.1.6 (G)MSC Server Ordered Re-register

This procedure is the same as described in the subclause "CCU Ordered BIWF Re-registration" in ITU-T Recommendation Q.1950 (see 3GPP TS 29.205 [7]) with the following correction.

Address Information	Control information	Bearer information
Use New MGC Control Address:		
Service Change Address =	Service Change Reason =	
MGC Control Address	MGC impending failure	

## 14.1.7 (G)MSC Server Restoration

This procedure is the same as described in the subclause "CCU Initiated Service Restoration" in ITU-T Recommendation Q.1950 (see 3GPP TS 29.205 [7]) with the following clarification.

Address Information	Control information	Bearer information
	Context ID = Null	
	Termination ID =	
	Root Service Change Reason =	
	Cold Boot / Warm Boot	
	Service Change Method = Restart	

Delay is not used.

#### 14.1.8 Termination Out-of-Service

This procedure is the same as described in the subclause "BIWF Service Cancellation Indication" in ITU-T Recommendation Q.1950 (see 3GPP TS 29.205 [7]) with the following clarification.

ServiceChange.req (Termination Out-of-Service)

MGW to MGC

Address Information	Control information	Bearer information
	Transaction ID = z	
	Context ID = Contexts / Null / All	
	Termination ID = Termination(s)	
	Service Change Reason =	
	Transmission failure /	
	Termination malfunctioning /	
	Loss of lower layer connectivity /	
	Termination taken out of service	
	Service Change Method =	
	Graceful / Forced	

Delay is not used.

#### 14.1.9 Termination Restoration

This procedure is the same as described in the subclause "BIWF Service Restoration Indication" in ITU-T Recommendation Q.1950 (see 3GPP TS 29.205 [7]).

Address Information	Control information	Bearer information
	Transaction ID = z	
	Context ID = Contexts / Null / All	
	Termination ID = Termination(s)	
	Service Change Reason =	
	Service Restored	
	Service Change Method = Restart	

#### 14.1.10 Audit Value

This procedure is the same as described in the subclause "Audit Values" in ITU-T Recommendation Q.1950 (see 3GPP TS 29.205 [7]).

## 14.1.11 Audit Capability

This procedure is the same as described in the subclause "Audit Capabilities" in ITU-T Recommendation Q.1950 (see 3GPP TS 29.205 [7]).

## 14.1.12 MGW Capability Change

This procedure is the same as described in the subclause "BIWF Capability Change" in ITU-T Recommendation Q.1950 (see 3GPP TS 29.205 [7]).

## 14.1.13 (G)MSC Server Out of Service

This procedure is the same as that described in the subclause "CCU Initiated Service Cancellation" in ITU-T Recommendation Q.1950 (see 3GPP TS 29.205 [7]).

## 14.2 Call related H.248 transactions

Table 3 shows the relationship between each call-related procedure in ITU-T Recommendation Q.1950 (see 3GPP TS 29.205 [7]) and the corresponding stage 2 procedure defined in 3GPP TS 23.205 [2].

Table 3: Correspondence between Q.1950 call-related transactions and 3GPP TS 23.205 and 23.153 procedures

Transaction used in Q.1950	Procedure defined in 3GPP TS 23.205 [2] and 23.153 [1]	Comments
Change_Topology	Change Flow Direction	
Join	Join Bearer Termination	
Isolate	Isolate Bearer Termination	
Establish_BNC_Notify+(tunnel)	Establish Bearer	
Prepare_BNC_Notify+(tunnel)	Prepare Bearer	
Cut_Through	Change Through-Connection	
Not defined in Q.1950	Activate Interworking Function	
Cut_BNC (include several procedures).	Release Bearer (Release Bearer and	
	Release termination)	
BNC Established	Bearer Established	
BNC Release	Bearer Released	
Insert_Tone	Send Tone	
Insert_Annoucement	Play Announcement	
Signal Completion	Announcement Completed	
Detect_Digit	Detect DTMF	
Insert_Digit	Send DTMF	
Detected digit(BIWF)	Report DTMF	
Confirm_Char	Confirm Char	
Modify_ Char	Modify Char	
Reserve_Char_Notify	Reserve Char	
BNC Modified	Bearer Modified	
Echo Canceller	Activate Voice Processing Function	
BNC Connected	[Editors note: No definition yet]	
BNC Modification failure	Bearer Modified Failed	
Tunnel (MGC-MGW)	Tunnel Information Down	
Tunnel (MGW-MGC)	Tunnel Information Up	
Insert Tone	Stop Tone	
Insert Announcement	Stop Announcement	
Detect Digits	Stop DTMF Detection	
Insert Digit	Stop DTMF	
Signal.Completion	Tone Completed	
Not defined	Reserve Circuit	
Not defined	Command Rejected	
Not defined	TFO Activation	
Not defined	Codec_Modify	
Not defined	Optimal Codec and Distant List_Notify	
Not defined	Distant Codec List	
Modify Char	Modify Bearer Characteristics	
Not defined	IWF Protocol Indication	

NOTE: A procedure defined in table 3 can be combined with another procedure in the same action. This means that they can share the same contextID and termination ID(s).

## 14.2.1 Change Flow Direction

This procedure is the same as that defined in the subclause "Change Connection Topology" in ITU-T Recommendation Q.1950 (see 3GPP TS 29.205 [7]) with the following additions.

Address Information	Control information	Bearer information
	Context ID = c1,? Connection Configuration = (TerminationID= x1, ? TerminationID=x2,? [type = x]),	

#### 14.2.2 Isolate Bearer Termination

This procedure is the same as that defined in the subclause "Isolate" in ITU-T Recommendation Q.1950 (see 3GPP TS 29.205 [7]).

#### 14.2.3 Join Bearer Termination

This procedure is the same as that defined in the subclause "Join" in Q.1950 (see 3GPP TS 29.205 [7]).

#### 14.2.4 Establish Bearer

This procedure is the same as that defined in the subclause "Establish BNC\_notify" in ITU-T Recommendation Q.1950 (see 3GPP TS 29.205 [7]) with additions as shown below.

Address Information	Control information	Bearer information
	UP mode = Mode	PLMN bearer capability =
	UP version = version	PLMN capability
	Delivery of erroneous SDUs = value	
	Interface = interface	GSM channel coding = coding
	Initdirerection = initdirection	
	If indication on Protocol Negotiation Result requested: NotificationRequested (Event ID = x, "Prot Negotiation Result")	
	If indication on Rate Change requested: NotificationRequested (Event ID = x, "RateChange")	

The parameter logical port is not used.

## 14.2.5 Prepare Bearer

This procedure is the same as that defined in the subclause "Prepare\_BNC\_notify" in ITU-T Recommendation Q.1950 (see 3GPP TS 29.205 [7]) with additions as shown below:

Address Information	Control information	Bearer information
	UP mode = mode	PLMN bearer capability =
	UP version = version	PLMN capability
	Delivery of erroneous SDUs = value	
	Interface = interface	GSM channel coding = coding
	Initdirerection = initdirection	
	If indication on Protocol Negotiation Result requested: NotificationRequested (Event ID = x, "Prot Negotiation Result")	
	If indication on Rate Change requested:  NotificationRequested (Event ID = x,	
	"RateChange")	

The parameter logical port is not used.

## 14.2.6 Change Through Connection

This procedure is the same as that defined in the subclause "Cut Through" in ITU-T Recommendation Q.1950 (see 3GPP TS 29.205 [7]) with the following clarification and deletion.

The BIWF controlled cut through, as defined in the subclause "Cut Through" - "BIWF controlled" in ITU-T Recommendation Q.1950 (see 3GPP TS 29.205 [7]), is used as well as the MGC controlled cut through for the change through connection procedure.

NotificationRequested = (Event ID = x, "Cut Through") is deleted.

## 14.2.7 Activate Interworking Function

When the procedure "Activate Interworking Function" is required the following procedure is initiated:

The MGC sends a MOD.req command with the following information.

1 MOD.req (Activate Interworking function)

MGC to MGW

Address Information	Control information	Bearer information
	Transaction ID = z	
	Context ID = c1	
	Termination ID = bearer1	
	Signal=actpro	
	If indication on Protocol Negotiation Result requested: NotificationRequested (Event ID = x, "Prot Negotiation Result")	
	If indication on Rate Change requested: NotificationRequested (Event ID = x, "RateChange")	

When the processing of command (1) is complete, the MGW initiates the following procedure.

2 MOD.resp (Activate Interworking function )

MGW to MGC

Address Information	Control information	Bearer information
	Transaction ID = z	
	Context ID = c1	
	TerminationID = bearer1	

## 14.2.8 Release procedures

This subclause includes a number of procedures.

#### 14.2.8.1 Release Bearer

This procedure is the same as that defined in the subclause "Release" in ITU-T Recommendation Q.1950 (see 3GPP TS 29.205 [7]) including the Modify command in the transaction.

#### 14.2.8.2 Release Termination

This procedure is the same as that defined in the subclause "Release"in ITU-T Recommendation Q.1950 (see 3GPP TS 29.205 [7]) including a Subtract command in the transaction.

NOTE: Release bearer and release termination should be sent in the same transaction.

#### 14.2.9 Bearer Released

This procedure is the same as that defined in the subclause "BNC Release" in ITU-T Recommendation Q.1950 (see 3GPP TS 29.205 [7]).

#### 14.2.10 Bearer Established

This procedure is the same as that defined in the subclause "BNC Established" in ITU-T Recommendation Q.1950 (see 3GPP TS 29.205 [7]).

#### 14.2.11 Send Tone

This procedure is the same as that defined in the subclause "Media Content Insertion" - "Insert Tone" in ITU-T Recommendation Q.1950 (see 3GPP TS 29.205 [7]) with the following additions.

Address Information	Control information	Bearer information
	If CAMEL Prepaid Warning Tone	
	Signal = warning tone	

## 14.2.12 Play Announcement

This procedure is the same as that defined in the subclause "Media Content Insertion" - "Insert Announcement" in ITU-T Recommendation Q.1950 (see 3GPP TS 29.205 [7]).

#### 14.2.13 Send DTMF

This procedure is the same as that defined in the subclause "Media Content Insertion" - "Insert Digit" in ITU-T Recommendation Q.1950 (see 3GPP TS 29.205 [7]).

#### 14.2.14 Detect DTMF

This procedure is the same as that defined in the subclause "Media Content Detection" - "Detect Digit" in ITU-T Recommendation Q.1950 (see 3GPP TS 29.205 [7]).

## 14.2.15 Report DTMF

This procedure is the same as that defined in the subclause "Detected Digit" in ITU-T Recommendation Q.1950 (see 3GPP TS 29.205 [7]).

## 14.2.16 Announcement Completed

This procedure is the same as that defined in the subclause "Signal Completion" in ITU-T Recommendation Q.1950 (see 3GPP TS 29.205 [7]).

## 14.2.17 Activate Voice Processing Function

When the procedure "Activate Voice Processing Function" (VPF) is required the following procedure is initiated:

The MGC sends an ADD.req, MOD.req or MOV.req command with the following information.

1 ADD.req/MOD.req/MOV.req (..., Activate Voice Processing Function) MGC to MGW

Address Information	Control information	Bearer information
	Transaction ID = z	
	Context ID = c1	
	Termination ID = bearer1	
	VPF Type	
	ActivateVPF = off / value	

When the MGW receives the command, it shall associate the relevant voice processing function resources with the specified termination.

When the processing of command (1) is complete, the MGW may initiate the "Voice Processing Function Ack" procedure.

2 ADD.resp/MOD.resp/MOV.resp (Voice Processing Function Ack)

MGW to MGC

Address Information	Control information	Bearer information
	Transaction ID = z	
	Context ID = c1	
	Termination ID = bearer1	

#### 14.2.18 Reserve Circuit

This procedure is activated when the "Reserve Circuit" procedure is initiated.

An ADD.req, MOD.req or MOV.req command is sent with the following information.

1 ADD.req/MOV.req (Reserve\_Circuit)

CSM to BIWF

Address Information	Control information	Bearer information
	Transaction ID = z Termination ID = bearer1	Bearer Service Characteristics
		If data call
	Context Requested:	PLMN capabilities
	Context ID = ?	GSM channel coding = coding
	Context Provided: Context ID = c1	
	If indication on Protocol Negotiation Result requested: NotificationRequested (Event ID = x, "Prot Negotiation Result")	
	If indication on Rate Change requested: NotificationRequested (Event ID = x, "RateChange")	

Upon completion of processing command (1) an ADD.resp, MOD.resp or MOV.resp command (2) is sent.

2 ADD.resp/MOV.resp

BIWF to CSM

Address Information	Control information	Bearer information
	Transaction ID = z	
	Context ID = c1	
	TerminationID = bearer1	

## 14.2.19 Tunnel Information Up

This procedure is the same as that defined in the subclause "Tunnel" in ITU-T Recommendation Q.1950 (see  $3GPP\ TS\ 29.205\ [7]$ ).

NOTE: This procedure is always initiated from the MGW.

#### 14.2.20 Tunnel Information Down

This procedure is the same as that defined in the subclause "Tunnel" in ITU-T Recommendation Q.1950 (see 3GPP TS 29.205 [7]).

NOTE: This procedure is always initiated from the MGC.

#### 14.2.21 Tone Completed

This procedure is the same as that defined in the subclause "Signal.Completion" in ITU-T Recommendation Q.1950 (see 3GPP TS 29.205 [7]).

#### 14.2.22 Stop Announcement

This procedure is the same as that defined in the subclause "Insert Announcement" in ITU-T Recommendation Q.1950 (see 3GPP TS 29.205 [7]) with the following clarification. The signal descriptor shall not include any signal.

## 14.2.23 Stop Tone

This procedure is the same as that defined in the subclause "Insert Tone" in ITU-T Recommendation Q.1950 (see 3GPP TS 29.205 [7]) with the following clarification. The signal descriptor shall not include any signal.

## 14.2.24 Stop DTMF Detection

This procedure is the same as that defined in the subclause "Detect Digit" in ITU-T Recommendation Q.1950 (see 3GPP TS 29.205 [7]) with the following clarification. The eventDescriptor shall not include any event.

## 14.2.25 Stop DTMF

This procedure is the same as that defined in the subclause "Media Content Insertion" - "Insert Digit" in ITU-T Recommendation Q.1950 (see 3GPP TS 29.205 [7]). The signal descriptor shall not include any signal.

#### 14.2.26 Confirm Char

This procedure is the same as that defined in the subclause "Confirm Char" in ITU-T Recommendation Q.1950 (see 3GPP TS 29.205 [7]).

## 14.2.27 Modify Char

This procedure is the same as that defined in the subclause "Modify Char" in ITU-T Recommendation Q.1950 (see 3GPP TS 29.205 [7]).

#### 14.2.28 Reserve Char

This procedure is the same as that defined in the subclause "Reserve Char" in ITU-T Recommendation Q.1950 (see 3GPP TS 29.205 [7]).

#### 14.2.29 Bearer Modified

This procedure is the same as that defined in the subclause "BNC Modified" in ITU-T Recommendation Q.1950 (see 3GPP TS 29.205 [7]).

#### 14.2.30 Bearer Modification Failed

This procedure is the same as that defined in the subclause "BNC Modification failure" in ITU-T Recommendation Q.1950 (see 3GPP TS 29.205 [7]).

#### 14.2.31 TFO Activation

When the procedure "TFO activation" is required the following procedure is initiated:

The MGC sends a MOD.req command with the following information.

1 MOD.req (TFO activation)

MGC to MGW

Address Information	Control information	Bearer information
	Transaction ID = z	
	Context ID = c1	
	Termination ID = bearer1	
	Tfoenable = Off / value	

When the processing of command (1) is complete, the MGW initiates the following procedure.

2 MOD.resp (TFO activation)

MGW to MGC

Address Information	Control information	Bearer information
	Transaction ID = z	
	Context ID = c1	
	TerminationID=bearer1	

## 14.2.32 Optimal Codec and Distant List\_Notify

When the procedure "Optimal Codec and Distant List" is required the following procedure is initiated:

The MGC sends a MOD.req command with the following information.

1 MOD.req (Codec modify and distant list)

MGC to MGW

Address Information	Control information	Bearer information
	Transaction ID = z	
	Context ID = c1	
	Termination ID = bearer1	
	Property= codeclist	
	NotificationRequested (Event ID = x, "Codec modify")	
	NotificationRequested (Event ID = $x$ ,	
	"Distant List")	

When the processing of command (1) is complete, the MGW initiates the following procedure.

2 MOD.resp (Optimal codec and codec list)

MGW to MGC

Address Information	Control information	Bearer information
	Transaction ID = z	
	Context ID = c1	
	TerminationID= bearer1	

## 14.2.33 Codec Modify

When the procedure "Codec Modify" is required the following procedure is initiated:

The MGW sends a NOT.req command with the following information.

1 NOT.req (Codec modify)

MGW to MGC

Address Information	Control information	Bearer information
	Transaction ID = z	
	Context ID = c1	
	Termination ID = bearer1	
	Event_ID (Event ID = x, "Optimal	
	codec")	

When the processing of command (1) is complete, the MGW initiates the following procedure.

2 NOT.resp (Codec modify)

MGC to MGW

Address Information	Control information	Bearer information
	Transaction ID = z	
	Context ID = c1	
	Termination ID = bearer1	

#### 14.2.34 Distant Codec List

When the procedure "Distant Codec List" is required the following procedure is initiated:

The MGW sends a NOT.req command with the following information.

1 NOT.req (Distant codec list)

MGW to MGC

Address Information	Control information	Bearer information
	Transaction ID = z Context ID = c1 Termination ID = bearer1	
	Event_ID (Event ID = x, "Distant list")	

When the processing of command (1) is complete, the MGW initiates the following procedure.

2 NOT.resp (Distant codec list)

MGC to MGW

Address Information	Control information	Bearer information
	Transaction ID = z	
	Context ID = c1	
	Termination ID = bearer1	

## 14.2.35 Command Rejected

When the procedure "Command Reject" is required the following procedure is initiated:

The MGW/MGC sends .resp to any command.req with the following information.

1 ANY command.resp (command reject)

MGW/MGC to MGC/MGW

Address Information	Control information	Bearer information
	Transaction ID = z	
	Context ID = c1 or no context	
	Reason=Error	

## 14.2.36 Modify Bearer Characteristics

This procedure is the same as that defined in the subclause "Modify Char" in ITU-T Recommendation Q.1950 (see 3GPP TS 29.205 [7]) with additions as shown below.

Address Information	Control information	Bearer information
	If framing protocol used:	If data call:
	UP mode = mode UPversion =version Delivery of erroneous SDUs=value Interface=interface Initdirerection=initdirection	PLMN bearer capbility = PLMN capability GSM channel coding=coding
	If indication on Protocol Negotiation Result requested: NotificationRequested (Event ID = x, "Prot Negotiation Result")	
	If indication on Rate Change requested: NotificationRequested (Event ID = x, "RateChange")	

## 14.2.37 Protocol Negotiation Result

When the procedure "Protocol Negotiation Result" is required the following procedure is initiated:

The MGW sends a NOT.req command with the following information.

1 NOT.req (Protocol negotiation result)

MGW to MGC

Address Information	Control information	Bearer information
	Transaction ID = z	
	Context ID = c1	
	Termination ID = bearer1	
	Event_ID (Event ID = x, "Result",	
	"Cause")	

When the processing of command (1) is complete, the MGW initiates the following procedure.

2 NOT.resp (Protocol negotiation result)

MGC to MGW

Address Information	Control information	Bearer information
	Transaction ID = z	
	Context ID = c1	
	Termination ID = bearer1	

## 14.2.38 Rate Change

When the procedure "Rate Change" is required the following procedure is initiated:

The MGW sends a NOT.req command with the following information.

1 NOT.req (Rate change)

MGW to MGC

Address Information	Control information	Bearer information
	Transaction ID = z Context ID = c1 Termination ID = bearer1	
	Event_ID (Event ID = x, "Rate")	

When the processing of command (1) is complete, the MGW initiates the following procedure.

2 NOT.resp (Rate change)

MGC to MGW

Address Information	Control information	Bearer information
	Transaction ID = z	
	Context ID = c1	
	Termination ID = bearer1	

## 15 UMTS packages

## 15.1 Mandatory UMTS packages

The following packages are required for the UMTS Bearer Independent Circuit-Switched Core Network:

- 3GUP (User Plane) package (see subclause 15.1.1);
- Circuit Switched Data package (see subclause 15.1.2);
- TFO package (see subclause 15.1.3).

## 15.1.1 3GUP package.

PackageID: 3gup (0x002f)

Version: 1

Extends: None

This package identifies that the User Plane package is used for the termination. It also contains some parameters for the User Plane functions in the MGW.

The UP Protocol operates independently of the stream mode property, i.e. type 14 UP PDUs (which are used for inband UP signalling) can be transported between UP peers, irrespective of the stream mode direction. However, other types of UP PDUs shall be handled according to the stream mode property.

#### 15.1.1.1 Properties

UP Mode of operation:

PropertyID: mode (0x0001)

Description: Defines the mode of operation of the User Plane functions, for further definitions see 3GPP TS 25.415 [4] and 29.415 [8].

Type: Enumeration

Possible Values:

```
26
       "Trans" (0x0001) Transparent mode
       "Supp" (0x0002) Support mode for predefined SDU sizes
   Default: "Trans" (0x0001) Transparent mode
   Defined in: Local Control descriptor
   Characteristics: Read/Write
UP versions:
   PropertyID: upversions (0x0002)
   Description: Defines the required versions of the UP mode of operation.
   Type: Sub-list
   Possible Values:
      {1,..., 16}
   Default: {1}
   Defined in: Local Control descriptor
   Characteristics: Read/Write
Delivery of erroneous SDUs:
   PropertyID: delerrsdu (0x0003)
   Description:
      Indicates how erroneous SDUs should be handled. If it is set to YES then the UP entity implements error
      checking and sets Frame Quality Classification (FQC) bits accordingly; bad frames are delivered to the UP layer.
      If it is set to NO then the UP entity performs error checking and if a bad frame is detected then it is discarded.
      These settings are required only when the payload is to be examined by upper layer services; an MGW may
      ignore the settings of this parameter if it passes frames transparently through the UP entities. If it is set to NA
      then no checking is performed.
   Type: Enumeration
   Possible Values:
       "Yes" (0x0001) Yes
       "No" (0x0002) No
       "NA" (0x0003) Not Applicable
   Default: "NA" (0x0003) Not Applicable
   Defined in: Local Control descriptor
   Characteristics: Read/Write
```

#### Interface:

PropertyID: interface (0x0004)

Description: Indicates the type of interface on which the termination is used.

Type: Enumeration

Possible Values:

"RAN" (0x0001) Iu interface

"CN" (0x0002) Nb interface

Defined in: Local Control descriptor

Characteristics: Read/Write

**Initialisation Direction** 

PropertyID: initdir (0x0005)

#### Description:

Indicates whether or not the termination in the MGW should expect initialisation information, or initiate UP initialisation itself.

For a termination with property "interface = CN":

- If Initialisation Direction is set to Incoming then the MGW shall expect to receive an initialisation either at this termination or from an other Nb or Iu termination in the same context.
- If Initialisation Direction is set to outgoing, then the MGW shall generate an initialisation procedure at this termination independently of the other termination in the same context.

For a termination with property "interface = Iu":

- If Initialisation Direction is set to "incoming", then the initialisation received at this termination is from the originating RAN and can be forwarded internally to other terminations for subsequent UP initialisations.
- If Initialisation Direction is set to "outgoing", then initialisations received are from the terminating RAN and cannot be forwarded internally. RFCI value correction can be performed at this termination, and initialisations can be sent out to the RAN.

Examples for the usage of this property are given in Annex B.

Type: Enumeration

Possible Values:

"In" (0x0001) Incoming

"Out" (0x0002) Outgoing

Defined in: Local Control descriptor

Characteristics: Read/Write

#### 15.1.1.2 Events

None

#### 15.1.1.3 Signals

None

#### 15.1.1.4 Statistics

None

#### 15.1.1.5 Procedures

The MGC uses this package to indicate to the MGW that the Iu (or Nb) User Plane is used between the RNC (or distant MGW) and the MGW. The package is sent in the Establish bearer and Prepare bearer procedures. For more information on the User Plane and for a description of 'UP mode of operation', 'UP versions' and 'Delivery of erroneous SDUs' see 3GPP TS 25.415 [4].

The following procedures are valid for UP in Support Mode:

- TheMGW shall be able to initiate and respond to the UP control procedures (PDU type 14 frames) independently of the Stream Mode during the call establishment phase, i.e. when not in TrFO.
- Otherwise, during TrFO the MGW shall be able to forward UP control procedures (PDU type 14 frames) received at one termination to the other termination.
- The UP Initialisation procedure is always acknowledged between MGW peers. If an MGW receives a request for a notification for the bearer establishment then the MGW shall not send the notification until after it has sent the acknowledgement for the UP initialisation.
- The MGW shall always store RFCI parameters against the MGW termination which received the UP initialisation.
- If an MGW has the UP termination property Initialisation Direction = Incoming then it expects to receive an Initialisation (either internally or externally).
- If an MGW has UP termination property Initialisation Direction = Outgoing and interface CN, then it generates a network originated Initialisation PDU.
- If an MGW has UP termination property Initialisation Direction = Outgoing and interface RAN, then it expects to receive an Initialisation externally. It shall not pass the initialisation parameters internally. It may initiate RFCI Value Correction out from this termination.
- If an MGW has two terminations in the same context defined as supporting the UP package and with Initialisation Direction incoming, then when it receives an Initialisation procedure from one side (provided the bearer connection from the other termination to its peer MGW is established) it shall start the UP initialisation procedure towards the peer MGW. The MGW shall perform this procedure independently of the through-connection of the terminations in the context. The MGW shall relay control information from the first initialisation to the UP peer for use at the subsequent initialisation. Also, subsequent control procedures received on one UP shall be relayed to the other UP entity when the two UP entities are connected within the MGW. This behaviour is described in more detail in Annex A.
- If an MGW has one termination with properties "interface = Iu" and "initialisation direction = outgoing" and another termination with property "initialisation direction = Incoming" in the same context, then the MGW shall not forward the UP initialisation from the Incoming termination until it has received a UP initialisation at the "Iu"/"outgoing" side. If the RFCI values stored at the "incoming" termination do not match the RFCI values stored at the "outgoing" Iu side then "RFCI Value Correction" may be performed to the "outgoing" Iu side: The MGW starts UP initialisation with the RFCI values 'relayed' from the "Incoming" side. No "RFCI Value Correction" is permitted at a "incoming" Iu termination or at any Nb termination.
- As an implementation option, "RFCI Value Correction" may be delayed if terminations are not throughconnected; it will be triggered by connection modification. Otherwise it shall be performed immediately
- If "RFCI Value Correction" is not performed the MGW shall map the indexes for frames from one side to the RFCI indexes for frames from the other side. This behaviour is described in more detail in Annex A.
- If an MGW has two Iu terminations connected to the same context then the "RFCI Value Correction" is performed by the Outgoing termination.
- If an MGW has two terminations which support the UP package connected to the same context and both RFCI sets match then the MGW may pass frames transparently through the UP entities; no monitoring of the frames is performed, provided that the terminations are through-connected. This behaviour is described further in Annex A.
- If the MGW is passing frames transparently, no UP monitoring is performed. When the MGW receives an H.248 procedure request which requires interpretation or interaction with the UP, then it shall resume its UP protocol responsibilities, i.e. perform monitoring or termination of the UP protocol.
- If an MGW sends an FP UP initialisation message from a termination, the MGW shall only offer versions of the FP UP, which are given in the property "UP versions" of this termination and which are supported by the MGW for this termination.
- If an MGW receives an FP UP initialisation message at a termination, the MGW shall only positively acknowledge this initialisation message, if versions of the FP UP are offered, which are given in the property "UP versions" and which are supported at the MGW for this termination. In the positive FP UP initialisation

acknowledge message, the MGW shall select one of these versions. If none of these versions are offered in the FP UP initialisation message, the MGW shall send a negative FP UP acknowledge message and it shall not forward the initialisation to a possible second FP UP termination in the same context.

## 15.1.2 Circuit Switched Data package

PackageID: 3gcsd (0x0030)

Version: 1

Extends: None

This package contains the information needed to be able to support GSM and UMTS Circuit Switched Data from the media gateway.

#### 15.1.2.1 Properties

PLMN BC

PropertyID: plmnbc (0x0001)

Description: The PLMN Bearer Capability.

Type: Octet string

Possible values:

Specified in the subclause "Bearer capability" in 3GPP TS 24.008 [3].

Defined in: Local Control Descriptor

Characteristics: Read/Write

GSM channel coding

PropertyID: gsmchancod (0x0002)

Description: Channel information needed for GSM.

Type: Octet string

Possible values:

The second octet of Chosen Channel as specified in the subclause "Chosen Channel" in 3GPP TS 48.008 [9].

Defined in: Local Control Descriptor

Characteristics: Read/Write

#### 15.1.2.2 Events

Protocol Negotiation Result

EventID: protres (0x0001)

Description: This event is used to report the result of the protocol negotiation.

EventsDescriptor Parameters: None

ObservedEventsDescriptor Parameters:

Negotiation Result

ParameterId: result (0x0001)

Description: reports whether the protocol negotiation has been successful.

Type: Enumeration

Possible Values:

"Success" (0x0001): the protocol negotiation on the termination has been successful,

"Failure" (0x0000): the protocol negotiation on the termination has failed.

Possible Failure Cause

ParameterId: cause (0x0002)

Description: indicates the possible failure cause

Type: Enumeration

Possible Values:

"Unsp" (0x0001): the protocol negotiation has failed for an unspecified reason,

"V8V34" (0x0002): the V.8 or the V.34 protocol negotiation has failed (modem termination only).

Rate Change

EventID: ratechg (0x0002)

Description: This event is used to report a rate change.

EventsDescriptor Parameters: None

ObservedEventsDescriptor Parameters:

New Rate

ParameterId: rate (0x0001)

Description: reports the new rate for the termination.

Type: Integer.

Possible Values:

transmission rate in bits per second, rounded to the nearest integer value. The value must be a valid bitrate (e.g. 33 600, 28 800).

#### 15.1.2.3 Signals

Activate Protocol

SignalID: actprot (0x0001)

Description: Activate the higher layer protocol.

Signal type: Brief

Duration: N/A

Additional parameter:

Local Peer Role

ParameterID: localpeer (0x0001)

Type: Enumeration

Possible values:

"Orig" (0x0000): originating

"Term" (0x0001): terminating

#### Description:

This parameter is optional, but is required for modem and fax calls. It is used to inform the modem whether it should act as originating or terminating peer.

#### 15.1.2.4 Statistics

None

#### 15.1.2.5 Procedures

This package is used to set up data calls within the CS domain. For more information on the IWF, refer to 3GPP TS 29.007 [6].

When the Media Gateway Controller initiates the "Establish Bearer" procedure, the "Prepare Bearer" procedure, the "Modify Bearer" procedure or the "Reserve Circuit" procedure, it shall provide the PLMN BC ("plmnbc" property above) for the termination on the mobile side and the ISDN BC (standard H.248 properties, chapter "Bearer Capabilities") for the termination on the fixed side. For a mobile-to-mobile call, it shall provide the PLMN BC on both terminations.

The presence of the PLMN BC property may trigger the use of the IWF.

Once the bearer has been established, after B-answer, the "Activate Interworking Function" procedure is used to activate the IWF. The Activate Protocol signal ("actprot") will start the negotiation of the layer 2 protocols on both sides. If a modem or fax service is requested, the signal shall contain the Local Peer Role parameter ("localpeer"), to tell the modem whether it should act as originating or terminating peer.

NOTE: The Activate Protocol signal is needed only after B-answer as described above, to activate the protocol timers at the correct time. This is the only time when this signal is needed (specifically, the signal is not used after a handover sequence or for lawful interception).

The IWF Protocol Indication notifications are used by the MGW to inform the MSC server about IWF protocol events. The MSC has to request the detection of the events "Protocol Negotiation Result" and "Rate Change" in the "Activate IWF" procedure, the "Establish Bearer" procedure, the "Prepare Bearer" procedure, the "Modify Bearer" procedure or the "Reserve Circuit" procedure.

For handover to GSM, or change of channel characteristics within the GSM network, the property GSM Channel Coding ("gsmchancod"), which contains the information about the channel type and the number of channels, shall be transmitted to the termination on the mobile side in the "Establish Bearer", the "Prepare Bearer" and the "Reserve Circuit" procedures together with the PLMN BC. The presence of the GSM Channel Coding property also indicates that the termination is using a GSM access network.

## 15.1.3 TFO package

The addition of text encoding for the TFO codec list is for further study.

PackageID: 3gtfoc (0x0031)

Version: 1

Extends: None

This package defines events and properties for Tandem Free Operation (TFO) control. TFO uses inband signalling and procedures for Transcoders to enable compressed speech to be maintained between a tandem pair of transcoders. This package allows an MGW which has inserted a transcoder to support TFO.

#### 15.1.3.1 Properties

**TFO Activity Control** 

PropertyID: tfoenable (0x0001)

Description: Defines if TFO is enabled or not.

Type: Enumeration

Possible Values:

"On" (0x0001): TFO is enabled, TFO protocol is supported

"Off" (0x0002): TFO is not enabled, TFO protocol is not initiated or terminated

Defined in: Local Control descriptor

Characteristics: Read/Write

TFO Codec List

PropertyID: codeclist (0x0002)

Description: List of codecs for use in TFO protocol, the active codec is always the first entry in the list.

Type: Octet string

Possible Values:

List of codec types; each entry:

As defined in Q.765.5, for single codec information (Figure 14/Q.765.5), where the Codec Information is defined either in Q.765.5 or in another specification for the given Organisation Identifier.

Defined in: Local Control descriptor

Characteristics: Read/Write

#### 15.1.3.2 Events

Optimal Codec Event

EventID: codec\_modify (0x0010)

Description:

The event is used to notify the MGC that TFO negotiation has resulted in an optimal codec type being proposed.

EventsDescriptor Parameters: None

ObservedEventsDescriptor Parameters:

Optimal Codec Type

ParameterID: optimalcodec (0x0011)

Description: indicates which is the proposed codec type for TFO

Type: Octet string

Possible Values:

Codec Type:

As defined in Q.765.5, for single codec information (Figure 14/Q.765.5), where the Codec Information is defined either in Q.765.5 or in another specification for the given Organisation Identifier.

Codec List Event

EventID: distant codec\_list (0x0012)

Description: The event is used to notify the MGC of the distant TFO partner's supported codec list...

EventsDescriptor Parameters: None

ObservedEventsDescriptor Parameters:

Distant Codec List

ParameterID: distlist(0x0013)

Description: indicates the codec list for TFO

Type: Octet string

Possible Values:

List of codecs of type Codec Type:

As defined in Q.765.5, for single codec information (Figure 14/Q.765.5), where the Codec Information is defined either in Q.765.5 or in another specification for the given Organisation Identifier.

The first Codec Type in the list is the one proposed for use (Optimal Codec Type).

#### 15.1.3.3 Signals

None

#### 15.1.3.4 Statistics

None

#### 15.1.3.5 Procedures

For the procedures for TFO see 3GPP TS 28.062 [5].

The use of the properties in this package is applicable only when the MGW Termination to which the package properties are applied has the media stream property for Codec Type set to ITU-T G.711 (see Annex C of ITU-T Recommendation H.248). Furthermore, the package properties are applicable only if the Codec Type property of the media stream at the opposing MGW Termination is not set to ITU G.711.

## 15.1.4 3G Expanded Call Progress Tones Generator Package

PackageID: 3gxcg(0x0032)

Version: 1

Extends: xcg version1

This package extends "Expanded Call Progress Tones Generator Package", as defined in ITU-T Recommendation Q.1950 (see 3GPP TS 29.205 [7]). The package adds a new toneId for CAMEL prepaid warning tone.

#### 15.1.4.1 Properties

None

#### 15.1.4.2 Events

None

#### 15.1.4.3 Signals

**CAMEL Prepaid Warning Tone** 

SignalID: cpwt (0x004f)

#### Description:

Generate CAMEL prepaid warning tone to inform the party that the Max Call Period Duration is about to expire. CAMEL prepaid warning tone is defined in TS 23.078. The physical characteristic of CAMEL prepaid warning tone is available in the gateway.

Signal type: Brief

Duration: Provisioned, Not Auditable

Additional parameters:

Tone Direction

ParameterID: td (0x0010)

Type: Enumeration

Values:

"Ext" (0x01): external,

"Int" (0x02): internal,

"Both" (0x03): Both

Default: "Ext"

#### 15.1.4.4 Statistics

None

#### 15.1.4.5 Procedures

None

## 15.2 Optional UMTS packages

## Annex A (informative): The Framing protocol Interworking Function (FPIF)

#### A.1 Introduction

SDUs transmitted over an Iu or Nb interface and received at a MGW whose outgoing UP is also Iu or Nb shall be relayed to the outgoing UP MGW termination. If no interworking function (other than the FPIF) or transcoder device is inserted by the MGW, and if UP terminations are present, then PDUs and control procedures are passed between MGW terminations by the FPIF. The FPIF is the functional entity responsible for aligning or mapping control procedures (including RFCIs, frame numbers etc) on the separate UP interfaces according to the package procedures described in the main text. The FPIF determines if the two UP configurations are identical and thus the UP PDUs may be passed transparently. If the FPIF determines that the two UP configurations are not identical it applies the required mapping. The relaying of PDUs transparently can also be considered as FPIF bypass.

NOTE: the implementation in the MGW can perform a more efficient processing of the PDUs in this case. The MGW switching and bypassing of the protocol functions during TrFO is left to the manufacturer's implementation.

UP initialisations are not handled by the FPIF, only receipt of the Subflow combinations and the RFCI allocations are received by the FPIF for each UP.

The RFCIs are relayed by the FPIF as described in main text for the UP package procedures.

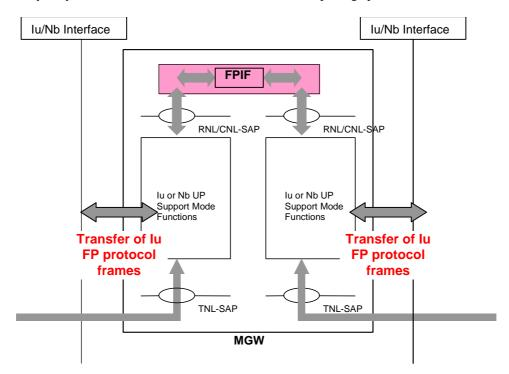


Figure A.1: The Framing Protocol Interworking Function

## A.2 FPIF procedures with respect to lu framing protocol

This section handles relay of user data indicated to the FPIF in a Nb- or Iu-UP-data-indication message and transmitted between peer UP layer entities in PDU types 0 and 1. The FPIF passes this information to the UP layer on the sending side in a Nb- or Iu-UP-data-request message.

## A.2.1 Payload

Received SDUs shall be forwarded unmodified to the next MGW. Note that if "delivery of erroneous SDUs" is set to 'no', faulty SDUs are already discarded by the Iu or Nb support mode functions and, hence, not delivered to the FPIF.

#### A.2.2 RFCIs

If the RFCI values on the outgoing UP interface match those initialised on the incoming UP interface then the RFCI indicated by the lower layer (i.e., Iu or Nb) on the receiving side shall be forwarded unmodified to lower layer on the sending side.

If the RFCI sets on the outgoing UP interface do not match those initialised on the incoming UP interface then the FPIF performs mapping between the RFCIs on each UP for the same initialised Subflow Combination.

The FPIF is the entity that may perform the RFCI value correction procedure as described in the main text, after this procedure then relaying of the received RFCI shall be performed.

#### A.2.3 FQC

The FQC indicated by the lower layer (i.e., Iu or Nb) on the receiving side shall be forwarded unmodified to lower layer on the sending side.

#### A.2.4 Frame number

The frame number indicated by the lower layer (i.e., Iu or Nb) on the receiving side shall be forwarded unmodified to lower layer on the sending side.

A discontinuity in framing protocol support mode frame numbers is allowed at the end of the TrFO break.

## A.3 Relay of status information

This section handles relay of status information indicated to the FPIF in a Nb- or Iu-UP-status-indication message and transmitted between peer UP layer entities in PDU type 14. The FPIF in general passes this information to the UP layer on the sending side.

#### A.3.1 Void

#### A.3.2 Rate Control Frames

The FPIF shall pass rate control request and rate control acknowledgement frames transparently between incoming UP interface and outgoing UP interface.

Before a MGW reverts from TrFO break operation (for example during handover or relocation where the rate control procedures may have been operating independently between each UP interface) the FPIF may perform rate control procedures to each UP peer. It shall then use the Maximum rate and Current rate settings from the opposite UP configurations. This is performed to align the UP's on each side of the MGW to enable relaying of all subsequent PDUs as described above.

Optionally, the UP layer protocol entity on the sending side may substitute the frame number received in a status request by another number, but shall then substitute the initial number back in the status indication containing the acknowledgement. Figure 8 shows an example of the relay of the rate control procedure.

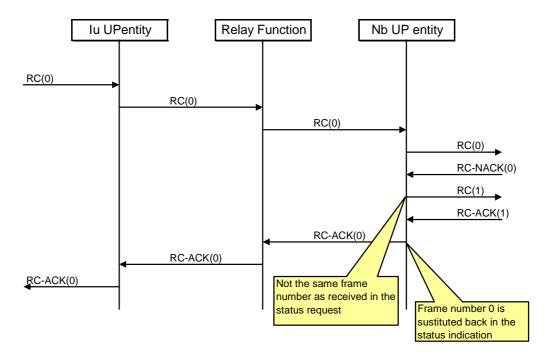


Figure A.2: Relay of a control procedure

## A.3.2 Time Alignment

Time alignment frames shall be relayed unmodified.

## Annex B (informative):

## Examples for Usage of the 3GUP Package "Initialisation Direction" Property

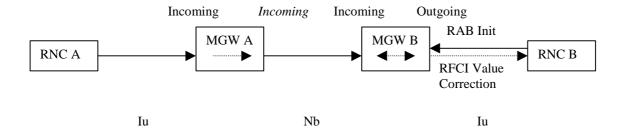


Figure B.1: Mobile to Mobile Call (A to B)

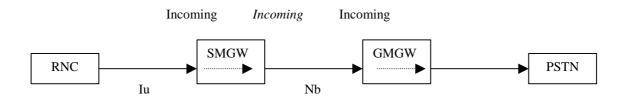


Figure B.2: Mobile Originating Call

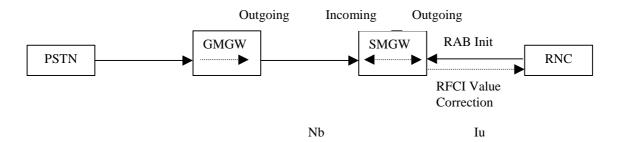


Figure B.3: Mobile Terminating Call

## Annex C (informative): Change history

Change history							
Date	TSG#	TSG Doc.	CR	Rev	Subject/Comment	Old	New
Sep 2000					Initial draft created after N4#4 based on N4-000620	0.0.1	0.1.0
October 2000					Updated after N4 R2000 Ad Hoc Stockholm based on N4-00823 and N4-000842	0.1.0	0.2.0
Nov 2000					Reference for MTP 3B corrected; RFC reference for SCTP added	0.2.0	0.3.0
Nov 2000					Updated according to N4-000996, N4-000998, N4-000999, N4-001000, N4-001021, N4-001028 & N4-001097 as agreed in CN4 #5	0.3.0	1.0.0
Nov 2000	CN#10				To TSG-CN Plenary #10 for information	1.0.0	1.1.0
Jan 2001					Updated according to NJ-010069, NJ-010030, NJ-010098, NJ-010094, NJ-010033, NJ-010097, NJ-010095, NJ-010112 as agreed in the Joint CN3/CN4 Meeting held during the CN4#6	1.1.0	1.1.1
Jan 2001					References ordered by specification/recommendation number; references to 3GPP specifications include full titles as shown on the title page; literal reference numbers and references to subclauses replaced with fields; all table cells outlined with 0.5pt lines; appropriate 3GPP paragraph styles applied.	1.1.1	1.2.0
Feb 2001					Updated according to N4-010245, N4-010248, N4-010249, N4-010303, N4-010304, N4-010305, agreed in CN4 Release 4 ad hoc, Madrid.  References to Q.1902.x replaced by references to 29.205; 3GPP styles applied consistently; form for ITU-T recommendations in text is now "ITU-T Recommendation A.NNNN".	1.2.0	1.3.0
Mar 2001					Updated according to N4-010384, N4-010401 (part) & N4-010472, agreed in CN4 in Sophia Antipolis.  References to Q.1950, Q.1970 and Q.1990 replaced by reference to 29.205. Reference to SIP-T deleted. Editor's note in 15.1.2.3 deleted.  Editorial clean-up.	1.3.0	2.0.0
Mar 2001					Sent to TSG CN#11 for approval	2.0.0	2.1.0
Mar 2001	CN#11				References updated after comments in TSG CN #11 Approved in CN#11	2.1.0	4.0.0
Jun 2001	CN#12	NP-010284	1	1	Text encoding of codec information on Mc interface	4.0.0	4.1.0
Jun 2001	CN#12	NP-010284	4	2	ATM-IP signalling transport Interworking	4.0.0	4.1.0
Jun 2001	CN#12	NP-010284	5	1	Alignment of Procedure names to TS 23.205 and Q.1950	4.0.0	4.1.0
Jun 2001	CN#12	NP-010284	6	3	Clarifications in 3GUP package	4.0.0	4.1.0
Jun 2001	CN#12	NP-010284	7	1	Clarification of Use of UP version property in 3GUP package	4.0.0	4.1.0
Jun 2001	CN#12	NP-010284	8	1	Updates to UP Relay Function, Appendix A	4.0.0	4.1.0
Sep 2001	CN#13				Editorial clean up	4.1.0	4.2.0
Sep 2001	CN#13	NP-010452	009		Addition of package numbers allocated by IANA	4.1.0	4.2.0

40

Sep 2001	CN#13	NP-010452	010	1	Mc signalling transport in IP environment	4.1.0	4.2.0
							İ

## History

Document history				
V4.0.0	March 2001	Publication		
V4.1.0	June 2001	Publication		
V4.2.0	September 2001	Publication		