ETSI TS 129 013 V14.0.0 (2017-05)



Digital cellular telecommunications system (Phase 2+) (GSM);
Universal Mobile Telecommunications System (UMTS);
Signalling interworking between ISDN supplementary services;
Application Service Element (ASE)
and Mobile Application Part (MAP) protocols
(3GPP TS 29.013 version 14.0.0 Release 14)



Reference RTS/TSGC-0429013ve00 Keywords GSM.UMTS

ETSI

650 Route des Lucioles F-06921 Sophia Antipolis Cedex - FRANCE

Tel.: +33 4 92 94 42 00 Fax: +33 4 93 65 47 16

Siret N° 348 623 562 00017 - NAF 742 C Association à but non lucratif enregistrée à la Sous-Préfecture de Grasse (06) N° 7803/88

Important notice

The present document can be downloaded from: <u>http://www.etsi.org/standards-search</u>

The present document may be made available in electronic versions and/or in print. The content of any electronic and/or print versions of the present document shall not be modified without the prior written authorization of ETSI. In case of any existing or perceived difference in contents between such versions and/or in print, the only prevailing document is the print of the Portable Document Format (PDF) version kept on a specific network drive within ETSI Secretariat.

Users of the present document should be aware that the document may be subject to revision or change of status.

Information on the current status of this and other ETSI documents is available at https://portal.etsi.org/TB/ETSIDeliverableStatus.aspx

If you find errors in the present document, please send your comment to one of the following services: https://portal.etsi.org/People/CommiteeSupportStaff.aspx

Copyright Notification

No part may be reproduced or utilized in any form or by any means, electronic or mechanical, including photocopying and microfilm except as authorized by written permission of ETSI.

The content of the PDF version shall not be modified without the written authorization of ETSI.

The copyright and the foregoing restriction extend to reproduction in all media.

© European Telecommunications Standards Institute 2017.
All rights reserved.

DECT[™], **PLUGTESTS**[™], **UMTS**[™] and the ETSI logo are Trade Marks of ETSI registered for the benefit of its Members. **3GPP**[™] and **LTE**[™] are Trade Marks of ETSI registered for the benefit of its Members and of the 3GPP Organizational Partners.

oneM2M logo is protected for the benefit of its Members

GSM® and the GSM logo are Trade Marks registered and owned by the GSM Association.

Intellectual Property Rights

IPRs essential or potentially essential to the present document may have been declared to ETSI. The information pertaining to these essential IPRs, if any, is publicly available for **ETSI members and non-members**, and can be found in ETSI SR 000 314: "Intellectual Property Rights (IPRs); Essential, or potentially Essential, IPRs notified to ETSI in respect of ETSI standards", which is available from the ETSI Secretariat. Latest updates are available on the ETSI Web server (https://ipr.etsi.org/).

Pursuant to the ETSI IPR Policy, no investigation, including IPR searches, has been carried out by ETSI. No guarantee can be given as to the existence of other IPRs not referenced in ETSI SR 000 314 (or the updates on the ETSI Web server) which are, or may be, or may become, essential to the present document.

Foreword

This Technical Specification (TS) has been produced by ETSI 3rd Generation Partnership Project (3GPP).

The present document may refer to technical specifications or reports using their 3GPP identities, UMTS identities or GSM identities. These should be interpreted as being references to the corresponding ETSI deliverables.

The cross reference between GSM, UMTS, 3GPP and ETSI identities can be found under http://webapp.etsi.org/key/queryform.asp.

Modal verbs terminology

In the present document "shall", "shall not", "should", "should not", "may", "need not", "will", "will not", "can" and "cannot" are to be interpreted as described in clause 3.2 of the <u>ETSI Drafting Rules</u> (Verbal forms for the expression of provisions).

"must" and "must not" are NOT allowed in ETSI deliverables except when used in direct citation.

Contents

Foreword. Scope	Intell	lectual Property Rights	2
Foreword. 1 Scope	Forev	word	2
1 Scope 2 References 3 Definitions and abbreviations. 3.1 Definitions. 3.2 Abbreviations. 4 General 4.1 GSM CCBS Architecture Overview 4.2 GSM CCBS - ISDN CCBS ASE Interworking Overview. 4.3 Overview on the use of CCBS procedures and parameters values. 4.4 Mapping between MAP and SSAP application layer messages. 4.4.1 MAP D-interface to SSAP interface mapping in HLR A. 4.2 SSAP interface to MAP D-interface anipping in HLR A. 4.3 SSAP interface to MAP D-interface interface mapping in HLR A. 4.4.2 SSAP interface to MAP D-interface interface mapping in HLR A. 4.5 Mapping between MAP message parameters and SSAP message parameters 5 CCBS Request Invocation. 5 CCBS Request Invocation in Interface interface mapping in HLR A. 5 Dialogue bandling on the SSAP interface. 5 Dialogue handling on the SSAP interface. 6 Dialogue handling on the SSAP interface. 6 Dialogue handling on the SSAP interface. 6 Dialogue Continuation. 6 Dialogue Continuation. 6 CCBS Request Result. 6 CCBS Request Result. 6 Dialogue Continuation. 6 CCBS Request Result. 6 CCBS Request Invocation. 6 CCBS Request Invocation. 6 CCBS Request Invocation. 6 CCBS Request Invocation. 7 Addressing of messages at the originating PLMN. 7 Addressing of messages at the originating PLMN. 7 CCBS Request from the originating plemork HLR. 7 Addressing of messages at the originating plemork HLR. 7 Addressing of messages at the originating plemork HLR. 7 Addressing of messages at the originating plemork HLR. 7 Addressing of messages at the originating plemork HLR. 7 Addressing of messages at the originating plemork HLR. 7 Addressing of messages at the originating network HLR. 7 Addressing of messages at the originating network HLR. 7 Addressing of messages at the originating network HLR. 7 Addressing of messages at the originating network HLR. 7 Addressing of messages at the originating network HLR. 7 Addressing of messages at the originating network HLR. 7 Addressing of messages at the originating network HLR. 7 Addressing of messages at the originating network HLR. 7 Ad	Moda	al verbs terminology	2
2 References 3 Definitions and abbreviations 3.1 Definitions 3.2 Abbreviations 4 General 4.1 GSM CCBS Architecture Overview 4.2 GSM CCBS - ISDN CCBS ASE Intervorking Overview 4.3 Overview on the use of CCBS procedures and parameters values 4.4 Mapping between MAP and SSAP application layer messages 4.4.1 MAP D-interface to SSAP interface mapping in HLR A 5 Mapping between MAP message parameters and SSAP message parameters 5 Mapping between MAP message parameters and SSAP message parameters 5 LI Encoding of called party subaddress information 5 CCBS Request Invocation 5 CCBS Request Result 5 CCBS Request Result 5 CCBS Request Error 6 Dialogue handling on the SSAP interface 6 Dialogue Beginning 6 Dialogue Beginning 6 Dialogue Reguest Invocation 6 CCBS Request Result 6 Dialogue Continuation 6 CCBS Request Invocation 6 CCBS Request Invocation 6 CCBS Request CSBS Reguest Invocation 6 CCBS Request Result 6 Dialogue Continuation 6 CCBS Request Result 6 Dialogue Continuation 6 CCBS Request Result 6 Dialogue Continuation 6 CCBS Request Invocation (from A-side) 6 Dialogue End 6 Dialogue End 6 Dialogue End 6 Dialogue Find 6 Dialogue Find 7 Addressing of messages at the originating pLMN 7 CCBS Request Error 7 Addressing of messages at the originating network HLR 7 TC-CONTINUE, TC-END messages from the originating network HLR 7 TC-CONTINUE, TC-END messages from the destination network HLR 7 TC-CONTINUE, TC-END messages from the destination network HLR 7 TC-CONTINUE, TC-END messages from the destination network HLR 7 TC-CONTINUE, TC-END messages from the destination network HLR 7 TC-CONTINUE, TC-END messages from the destination network HLR 7 Destination PLMN	Forev	word	4
3 Definitions and abbreviations. 3.1 Definitions. 3.2 Abbreviations. 3.2 Abbreviations. 3.3 Abbreviations. 3.4 General 4.5 GSM CCBS Architecture Overview. 4.6 GSM CCBS - ISDN CCBS ASE Interworking Overview. 4.7 Overview on the use of CCBS Procedures and parameters values. 4.8 Mapping between MAP and SSAP application layer messages. 4.9 Mapping between MAP and SSAP application layer messages. 4.0 Mapping between MAP message parameters and SSAP message parameters. 5.1 Mapping between MAP message parameters and SSAP message parameters. 5.2 CCBS Request Invocation. 5.3 CCBS Request Invocation. 5.4 CCBS Request Result. 5.5 CCBS Request Result. 6. Dialogue handling on the SSAP interface. 6. Dialogue Beginning. 6.1.1 CCBS Request Invocation. 6.2 Dialogue Beginning. 6.1.1 CCBS Request Invocation. 6.2 Dialogue Beginning. 6.2.1 CCBS Request Invocation. 6.2 Dialogue Beginning. 6.2.2 CCBS Remote User Free Invocation. 6.2.3 CCBS Remote User Free Invocation. 6.2.4 CCBS Resume Invocation. 6.2.5 CCBS Remote User Free Invocation. 6.2.6 CCBS Resume Invocation. 6.2.7 CCBS Request Invocation. 6.2.8 CCBS Cancel Invocation. 6.2.9 CCBS CRESUME Invocation. 6.2.1 CCBS Request Invocation. 6.2.2 CCBS CRESUME Invocation. 6.2.3 CCBS Cancel Invocation. 6.2.4 CCBS Resume Invocation. 6.2.5 CCBS CRESUME Invocation. 6.2.6 CCBS Cancel Invocation. 6.2.7 CCBS CRESUME Invocation. 6.2.8 CCBS Cancel Invocation (from A-side). 6.3.9 Normal dialogue end. 6.3.1 Normal dialogue end. 6.3.2 CCBS Cancel Invocation (from B-side). 6.3.3 CCBS Cancel Invocation (from B-side). 6.3.4 CCBS Cancel Invocation (from B-side). 6.3.5 CCBS COP. 7 Addressing of messages at the originating network HLR. 7.6 Addressing of messages are from the originating network HLR. 7.7 Addressing of messages are from the originating network HLR. 7.8 Addressing of messages are on the SSAP interface. 7 Addressing of messages are on the originating network HLR. 7 TC-CONTINUE, TC-END messages from the originating network HLR. 7 Number formats of the SCCP address parameters. 7 Destination PLMN.	1	Scope	5
3.1 Definitions 3.2 Abbreviations 4.2 General 4.1 GSM CCBS Architecture Overview 4.2 GSM CCBS - ISDN CCBS ASE Intervorking Overview 4.3 Overview on the use of CCBS procedures and parameters values 4.4 Mapping between MAP and SSAP application layer messages 4.4.1 MAP D-interface to SSAP interface mapping in HLR A 4.2 SSAP interface to SSAP interface mapping in HLR A 5.3 Mapping between MAP message parameters and SSAP message parameters 5.1 CCBS Request Invocation 5.1.1 Encoding of called party subaddress information 5.2 CCBS Request Result 6.2 CCBS Request Error 6.1 Dialogue handling on the SSAP interface 6.1 Dialogue Beginning 6.1 CCBS Request Invocation 6.2 Dialogue Continuation 6.2 Dialogue Continuation 6.2 Dialogue Continuation 6.2 Dialogue Continuation 6.2 CCBS Request User Free Invocation 6.2 CCBS Result 6.3 Dialogue End 6.3 Dialogue End 6.3 Dialogue End 6.3 Dialogue End 6.3 CCBS Cancel Invocation (from A-side) 6.3 Dialogue End 6.3 CCBS Cancel Invocation (from B-side) 6.3 CCBS Cancel Invocation (from	2	References	5
Abbreviations General	3	Definitions and abbreviations	6
4.1 GSM CCBS Architecture Overview 4.2 GSM CCBS - ISDN CCBS ASE Interworking Overview 4.3 Overview on the use of CCBS procedures and parameters values. 4.4 Mapping between MAP and SSAP application layer messages 4.4.1 MAP D-interface to SSAP interface mapping in HLR A 4.2 SSAP interface to MAP D-interface interface mapping in HLR A 5 Mapping between MAP message parameters and SSAP message parameters 5.1 CCBS Request Invocation 5.1 Encoding of called party subaddress information 5.1 Encoding of called party subaddress information 6.1 Dialogue handling on the SSAP interface 7.1 Dialogue Beginning 8.1 Dialogue Beginning 9.1 Dialogue Beginning 9.1 Dialogue Continuation 9.1 CCBS Request Invocation 9.1 CCBS Request Result 9.2 CCBS Remote User Free Invocation 9.2 CCBS Remote User Free Invocation 9.3 Dialogue End 9.3 CCBS Cancel Invocation (from A-side) 9.4 CCBS Request Error 9.4 Addressing of SCCP layer messages on the SSAP interface 9.5 Addressing of messages at the originating PLMN 9.7 Addressing of messages at the destination PLMN 9.7 Addressing of messages from the originating network HLR 9.7 Addressing of messages from the originating network HLR 9.7 Addressing of messages from the originating network HLR 9.7 Addressing of messages at the destination PLMN 9.7 Addressing of messages from the originating network HLR 9.7 Addressing of messages from the originating network HLR 9.7 Addressing of messages from the originating network HLR 9.7 Addressing of messages from the originating	3.1	Definitions	<i>6</i>
4.1 GSM CCBS - ISDN CCBS ASE Interworking Overview	3.2	Abbreviations	6
4.2 GSM CCBS - ISDN CCBS ASE Interworking Overview	4	General	6
Overview on the use of CCBS procedures and parameters values. 4.4 Mapping between MAP and SSAP application layer messages. 4.4.1 MAP D-interface to SAP interface mapping in HLR A. 5 Mapping between MAP message parameters and SSAP message parameters. 5.1 CCBS Request Invocation. 5.1.1 Encoding of called party subaddress information. 5.2 CCBS Request Result. 5.3 CCBS Request Error. 6 Dialogue handling on the SSAP interface 6.1 Dialogue Beginning. 6.2.1 Dialogue Continuation. 6.2 Dialogue Continuation. 6.2 Dialogue Continuation. 6.2.1 CCBS Request Result. 6.2.2 CCBS Remote User Free Invocation. 6.2.3 CCBS Resune Invocation. 6.4.4 CCBS Resume Invocation. 6.5.3 Dialogue End. 6.3.1 Normal dialogue end. 6.3.1 Normal dialogue end. 6.3.2 CCBS Cancel Invocation (from A-side). 6.3.3 CCBS Cancel Invocation (from B-side). 7.4 Addressing of SCCP layer messages on the SSAP interface. 1.5 CABS Request Error. 1.6 Addressing of messages at the originating pLMN. 1.7 C-BGISIM message from the originating network HLR. 1.7 C-BGISIM message from the originating network HLR. 1.7 C-CONTINUE, TC-END messages from the destination network HLR. 1.7 C-CONTINUE, TC-END messages from the destination network HLR. 1.7 C-CONTINUE, TC-END messages from the destination network HLR. 1.7 C-CONTINUE, TC-END messages from the destination network HLR. 1.7 C-CONTINUE, TC-END messages from the destination network HLR. 1.7 C-CONTINUE, TC-END messages from the destination network HLR. 1.7 C-CONTINUE, TC-END messages from the destination network HLR. 1.7 C-CONTINUE, TC-END messages from the destination network HLR. 1.7 C-CONTINUE, TC-END messages from the destination network HLR. 1.7 C-CONTINUE, TC-END messages from the destination network HLR. 1.7 C-CONTINUE, TC-END messages from the destination network HLR. 1.7 C-CONTINUE, TC-END messages from the destination network HLR. 1.7 Destination PLMN. 1.7 Destination PLMN.	4.1	GSM CCBS Architecture Overview	<i>6</i>
4.4 Mapping between MAP and SSAP application layer messages 4.4.1 MAP D-interface to SSAP interface mapping in HLR A 5 Mapping between MAP message parameters and SSAP message parameters 5.1 CCBS Request Invocation 5.1.1 Encoding of called party subaddress information 5.2 CCBS Request Result 5.3 CCBS Request Result 6.1 Dialogue handling on the SSAP interface 6.1.1 Dialogue Beginning 6.1.1 CCBS Request Result 6.2.2 Dialogue Ontinuation 6.2.1 CCBS Request Result 6.2.2 CCBS Remote User Free Invocation 6.2.1 CCBS Remote User Free Invocation 6.2.2 CCBS Resume Invocation 6.3 Dialogue End 6.3 Dialogue End 6.3.1 Normal dialogue end 6.3.2 CCBS Cancel Invocation (from A-side) 6.3.3 CCBS Cancel Invocation (from B-side) 6.3.4 CCBS Request Error 7 Addressing of SCCP layer messages on the SSAP interface 7.1 Use of SCCP	4.2	GSM CCBS - ISDN CCBS ASE Interworking Overview	7
4.4.1 MAP D-interface to SSAP interface mapping in HLR A. 4.4.2 SSAP interface to MAP D-interface interface mapping in HLR A. 5 Mapping between MAP message parameters and SSAP message parameters. 5.1 CCBS Request Invocation. 5.1.1 Encoding of called party subaddress information. 5.1.2 CCBS Request Result. 5.3 CCBS Request Error. 6 Dialogue handling on the SSAP interface. 6.1 Dialogue Beginning. 6.1.1 CCBS Request Invocation. 6.2 Dialogue Continuation. 6.2 Dialogue Continuation. 6.2.1 CCBS Request Result. 6.2.2 CCBS Remote User Free Invocation. 6.2.3 CCBS Remote User Free Invocation. 6.4 CCBS Resume Invocation. 6.5 Dialogue End. 6.3 Dialogue End. 6.3.1 Normal dialogue end. 6.3.2 CCBS Cancel Invocation (from A-side). 6.3.3 CCBS Cancel Invocation (from B-side). 6.3.4 CCBS Request Error. 7 Addressing of SCCP layer messages on the SSAP interface. 1.7 Use of SCCP. 1.7 Addressing of messages at the originating PLMN. 1.7 TC-BEGIN message from the originating network HLR. 1.7 TC-BEGIN message from the originating network HLR. 1.7 TC-CONTINUE, TC-END messages from the destination network HLR. 1.7 Number formats of the SCCP address parameters. 1.7 Number formats of the SCCP address parameters. 1.7 Number formats of the SCCP address parameters. 1.7 Destination PLMN.	4.3	Overview on the use of CCBS procedures and parameters values	8
4.4.2 SSAP interface to MAP D-interface interface mapping in HLR A Mapping between MAP message parameters and SSAP message parameters CCBS Request Invocation 1.	4.4		
5 Mapping between MAP message parameters and SSAP message parameters 5.1 CCBS Request Invocation 5.1.1 Encoding of called party subaddress information 5.2 CCBS Request Result 5.3 CCBS Request Error 6 Dialogue handling on the SSAP interface 6.1.1 Dialogue Beginning 6.1.2 CCBS Request Invocation 6.2 Dialogue Continuation 6.2.1 CCBS Request Result 6.2.2 CCBS Remote User Free Invocation 6.2.3 CCBS Resume Invocation 6.2.4 CCBS Resume Invocation 6.3 Dialogue End 6.3.1 Normal dialogue end 6.3.2 CCBS Cancel Invocation (from A-side) 6.3.3 CCBS Cancel Invocation (from B-side) 6.3.4 CCBS Request Error 7 Addressing of SCCP layer messages on the SSAP interface 1.7 Addressing of messages at the originating PLMN 7.2.1 TC-BGIN messages from the originating network HLR 7.2 Addressing of messages at the destination PLMN 7.3 Addressing of messages			
5.1 CCBS Request Invocation .1 5.1.1 Encoding of called party subaddress information .1 5.2 CCBS Request Result .1 5.3 CCBS Request Error .1 6 Dialogue handling on the SSAP interface .1 6.1 Dialogue Beginning .1 6.1.1 CCBS Request Invocation .1 6.2 Dialogue Continuation .1 6.2.1 CCBS Request Result 6.2.2 CCBS Remote User Free Invocation 6.2.3 CCBS Suspend Invocation 6.2.4 CCBS Resume Invocation 6.3 Dialogue End 6.3.1 Normal dialogue end 6.3.2 CCBS Cancel Invocation (from A-side) 6.3.3 CCBS Cancel Invocation (from B-side) 6.3.4 CCBS Cancel Invocation (from B-side) 6.3.4 CCBS Request Error 7. Addressing of SCCP layer messages on the SSAP interface	4.4.2	SSAP interface to MAP D-interface interface mapping in HLR A	8
5.1.1 Encoding of called party subaddress information 5.2 CCBS Request Result	5	Mapping between MAP message parameters and SSAP message parameters	9
5.2 CCBS Request Error 1 6 Dialogue handling on the SSAP interface 1 6.1 Dialogue Beginning 1 6.2 Dialogue Continuation 1 6.2.1 CCBS Request Result 1 6.2.2 CCBS Remote User Free Invocation 1 6.2.3 CCBS Suspend Invocation 1 6.2.4 CCBS Resume Invocation 1 6.3 Dialogue End 1 6.3.1 Normal dialogue end 1 6.3.2 CCBS Cancel Invocation (from A-side) 1 6.3.3 CCBS Cancel Invocation (from B-side) 1 6.3.4 CCBS Request Error 1 7 Addressing of SCCP layer messages on the SSAP interface 1 7.1 Use of SCCP. 1 7.2 Addressing of messages at the originating PLMN 1 7.2.1 TC-BGIN message from the originating network HLR 1 7.2 Addressing of messages at the destination PLMN 1 7.3.1 TC-CONTINUE, TC-END messages from the destination network HLR 1 7.4 Number formats of the SCCP address parameters	5.1	CCBS Request Invocation	9
CCBS Request Error	5.1.1		
Dialogue handling on the SSAP interface	5.2		
6.1 Dialogue Beginning	5.3	CCBS Request Error	12
6.1.1 CCBS Request Invocation			
6.2 Dialogue Continuation 1 6.2.1 CCBS Request Result 1 6.2.2 CCBS Remote User Free Invocation 1 6.2.3 CCBS Suspend Invocation 1 6.2.4 CCBS Resume Invocation 1 6.3 Dialogue End 1 6.3.1 Normal dialogue end 1 6.3.2 CCBS Cancel Invocation (from A-side) 1 6.3.3 CCBS Cancel Invocation (from B-side) 1 6.3.4 CCBS Request Error 1 7 Addressing of SCCP layer messages on the SSAP interface 1 7.1 Use of SCCP. 1 7.2 Addressing of messages at the originating PLMN 1 7.2.1 TC-BEGIN message from the originating network HLR 1 7.2.2 TC-CONTINUE, TC-END messages from the originating network HLR 1 7.3.1 TC-CONTINUE, TC-END messages from the destination network HLR 1 7.4 Number formats of the SCCP address parameters 1 7.4.1 Originating PLMN 1 7.4.2 Destination PLMN 1 Annex A (informative): Chang			
6.2.1 CČBS Request Result 6.2.2 CCBS Remote User Free Invocation 6.2.3 CCBS Suspend Invocation 6.2.4 CCBS Resume Invocation 6.3 Dialogue End 6.3.1 Normal dialogue end 6.3.2 CCBS Cancel Invocation (from A-side) 6.3.3 CCBS Cancel Invocation (from B-side) 6.3.4 CCBS Request Error 7 Addressing of SCCP layer messages on the SSAP interface 7.1 Use of SCCP 7.2 Addressing of messages at the originating PLMN 7.2.1 TC-BEGIN message from the originating network HLR 7.2.2 TC-CONTINUE, TC-END messages from the originating network HLR 7.3 Addressing of messages at the destination PLMN 7.4 Number formats of the SCCP address parameters 7.4 Originating PLMN 7.4 Destination PLMN 1 Annex A (informative): Change history 2 Annex A (informative): Change history			
6.2.2 CCBS Remote User Free Invocation		· · · · · · · · · · · · · · · · · · ·	
6.2.3 CCBS Suspend Invocation			
6.2.4 CCBS Resume Invocation			
6.3Dialogue End16.3.1Normal dialogue end16.3.2CCBS Cancel Invocation (from A-side)16.3.3CCBS Cancel Invocation (from B-side)16.3.4CCBS Request Error17Addressing of SCCP layer messages on the SSAP interface17.1Use of SCCP17.2Addressing of messages at the originating PLMN17.2.1TC-BEGIN message from the originating network HLR17.2.2TC-CONTINUE, TC-END messages from the originating network HLR17.3Addressing of messages at the destination PLMN17.3.1TC-CONTINUE, TC-END messages from the destination network HLR17.4Number formats of the SCCP address parameters17.4.1Originating PLMN17.4.2Destination PLMN1Annex A (informative):Change history2			
6.3.1 Normal dialogue end			
6.3.2 CCBS Cancel Invocation (from A-side)			
6.3.3 CCBS Cancel Invocation (from B-side) 6.3.4 CCBS Request Error		S C C C C C C C C C C C C C C C C C C C	
6.3.4 CCBS Request Error			
7.1 Use of SCCP			
7.1 Use of SCCP	7	-	
7.2 Addressing of messages at the originating PLMN			
7.2.1 TC-BEGIN message from the originating network HLR			
7.2.2 TC-CONTINUE, TC-END messages from the originating network HLR 1 7.3 Addressing of messages at the destination PLMN 1 7.3.1 TC-CONTINUE, TC-END messages from the destination network HLR 1 7.4 Number formats of the SCCP address parameters 1 7.4.1 Originating PLMN 1 7.4.2 Destination PLMN 1 Annex A (informative): Change history 2 2			
7.3 Addressing of messages at the destination PLMN			
7.3.1 TC-CONTINUE, TC-END messages from the destination network HLR 1 7.4 Number formats of the SCCP address parameters 1 7.4.1 Originating PLMN 1 7.4.2 Destination PLMN 1 Annex A (informative): Change history 2		Addressing of messages at the destination PLMN	18
7.4 Number formats of the SCCP address parameters 7.4.1 Originating PLMN 7.4.2 Destination PLMN 1 Annex A (informative): Change history 2	7.3.1	TC-CONTINUE, TC-END messages from the destination network HLR	18
7.4.2 Destination PLMN			
Annex A (informative): Change history			
•	7.4.2	Destination PLMN	19
•	Anne	ex A (informative): Change history	20
History 2		•	2.1

Foreword

This Technical Specification has been produced by the 3GPP.

This TS provides a detailed specification for interworking between the ISDN Supplementary Services ASE protocol and the Mobile Application Part (MAP) D interface protocol for handling of supplementary services within the 3GPP system.

The contents of the present document are subject to continuing work within the TSG and may change following formal TSG approval. Should the TSG modify the contents of this TS, it will be re-released by the TSG with an identifying change of release date and an increase in version number as follows:

Version 3.y.z

where:

- x the first digit:
 - 1 presented to TSG for information;
 - 2 presented to TSG for approval;
 - 3 Indicates TSG approved document under change control.
- y the second digit is incremented for all changes of substance, i.e. technical enhancements, corrections, updates, etc.
- z the third digit is incremented when editorial only changes have been incorporated in the specification;

1 Scope

The scope of the present document is to provide a specification for interworking between the ISDN Application Service Element (ASE) protocol for supplementary services and the Mobile Application Part (MAP) protocol on MAP D-interface protocol for handling of supplementary services within the digital cellular telecommunications system (Phase 2+). This version of the specification includes the interworking for the Call Completion to Busy Subscriber (CCBS) service between the ISDN CCBS-ASE and MAP.

The MAP protocol for CCBS service is specified in GSM 09.02. The ISDN CCBS-ASE protocol is specified in ETS 300 356-18. The ISDN CCBS-ASE protocol is also commonly referred to as the SSAP protocol in GSM 03.93. This specification clarifies the interworking within the HLR between these protocols for the Call Completion to Busy Subscriber (CCBS) service.

Clause 4 describes the mapping between MAP application layer messages and SSAP application layer messages.

Clause 5 describes the mapping between MAP message parameters and SSAP message parameters.

Clause 6 describes the dialogue handling on the SSAP interface.

Clause 7 describes the SCCP layer addressing for messages on the SSAP interface.

2 References

The following documents contain provisions which, through reference in this text, constitute provisions of the present document.

- References are either specific (identified by date of publication, edition number, version number, etc.) or non-specific.
- For a specific reference, subsequent revisions do not apply.
- For a non-specific reference, the latest version applies.

[1]	GSM 01.04: "Digital cellular telecommunications system (Phase 2+); Abbreviations and
	acronyms".

- [2] GSM 02.93: "Digital cellular telecommunications system (Phase 2+); Completion of calls to busy subscriber (CCBS) supplementary services Stage 1".
- [3] GSM 03.93: "Digital cellular telecommunications system (Phase 2+); Technical Realisation of Completion of Calls to Busy Subscriber (CCBS); Stage 2".
- [4] GSM 04.80: "Digital cellular telecommunications system (Phase 2+); Mobile radio interface layer 3 supplementary services specification Formats and coding".
- [5] GSM 04.93: "Digital cellular telecommunications system (Phase 2+); Technical Realisation of Completion of Calls to Busy Subscriber (CCBS); Stage 3".
- [6] GSM 09.02 "Digital cellular telecommunications system (Phase 2+); Mobile Application Part (MAP) specification".
- [7] GSM 09.07: "Digital cellular telecommunications system (Phase 2+); General requirements on interworking between the Public Land Mobile Network (PLMN) and the Integrated Services Digital Network (ISDN) or Public Switched Telephone Network (PSTN)".
- [8] ETS 300 102-1 (1990): "Integrated Services Digital Network (ISDN); User-network interface layer 3 specifications for basic call control".
- [9] ETS 300 356-18: "ISDN User Part (ISUP) version 2 for the international interface: Part 18: Completion of Calls to Busy Subscriber (CCBS) supplementary service".
- [10] ETS 300 358: "Integrated Services Digital Network (ISDN); Completion of Calls to Busy Subscriber (CCBS) supplementary service; Functional capabilities and information flows".

3 Definitions and abbreviations

3.1 Definitions

For the purposes of this specification, the following definitions apply:

SSAP: Supplementary Service Application Part. SSAP is the protocol used for CCBS procedures on the interface between the originating and destination network. Communication across this interface is performed using SCCP Connectionless Signalling (Refer to ETS 300 358). The terms CCBS-ASE defined in ETS 300 356-18 for the ISDN CCBS service and SSAP defined in GSM 03.93 are the same and are used interchangeably in this specification. The SSAP interface is between the originating network entities (HLR A, OLE) and the destination network entities (HLR B, DLE).

3.2 Abbreviations

Abbreviations used in this specification are listed in GSM 01.04.

For the purposes of this specification, the following abbreviations apply:

ASE	Application Service Element
CCBS	Call Completion to Busy Subscriber
DLE	Destination Local Exchange
ISDN	Integrated Services Digital Network
MAP	Mobile Application Part
OLE	Originating Local Exchange
SCCP	Signalling Connection Control Part
SSAP	Supplementary Service Application Part
TC	Transaction Capabilities

4 General

4.1 GSM CCBS Architecture Overview

The stage 1 of the CCBS service is defined in GSM 02.93.

The network architecture to support the CCBS service in GSM networks is defined in GSM 03.93. For convenience, the architecture is shown again in this specification. Figure 4.1.1 is an architectural overview of the CCBS service when interworking between the originating and the destination networks involved. The originating network may be a mobile network or a fixed network and the destination network may also be a mobile network or a fixed network.

The call related signalling (see ETS 300 356-18) for CCBS is performed on ISUP links on the following interfaces:

```
VMSC A - GMSC B;
VMSC A - DLE;
OLE - GMSC B;
```

whereas the specific CCBS procedures (see ETS 300 356-18) are performed via the SSAP protocol, which is signalled on the following interfaces:

```
HLR A - HLR B;
HLR A - DLE;
OLE - HLR B.
```

This specification only describes the MAP - SSAP protocol interworking.

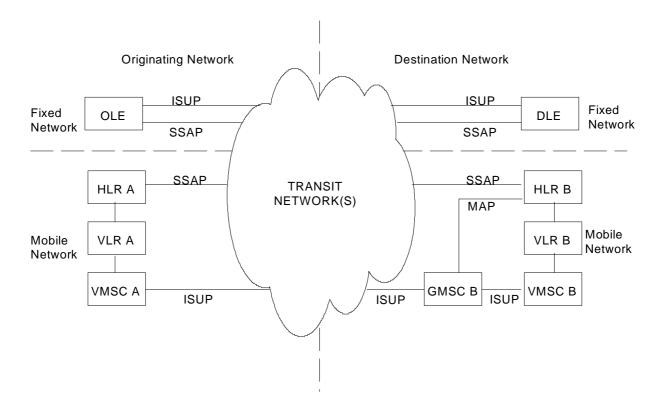


Figure 4.1: Architectural overview showing common point of interworking

4.2 GSM CCBS - ISDN CCBS ASE Interworking Overview

The non-call related signalling procedures for CCBS between the originating network and the destination network are defined in ETS 300 356-18 as the ISDN CCBS-ASE. The GSM network also uses these signalling procedures for CCBS without any changes. The ISDN CCBS ASE protocol is supported in GSM networks in the HLR A (originating network) and HLR B (destination network). Therefore no protocol interworking for ISDN CCBS-ASE is needed for the CCBS service between GSM networks and ISDN networks.

In GSM networks, the CCBS functionality is distributed across several network entities (see GSM 03.93) including the HLR, VLR, MSC and the MS. The HLR shall provide any necessary signalling interworking between the MAP protocol for call completion services on the MAP D-interface (between the VLR and the HLR) and ISDN CCBS-ASE protocol between the originating and destination networks.

The MAP protocol for CCBS service is specified in GSM 09.02. The ISDN CCBS-ASE protocol is specified in ETS 300 356-18. This specification clarifies the interworking within the HLR between these protocols.

4.3 Overview on the use of CCBS procedures and parameters values

A GSM subscriber can roam while there is an active CCBS request. The called party address (MSISDN) information is used to initiate a dialogue with the destination network on the SSAP interface. The dialogue on the SSAP interface is opened and maintained while there is an active CCBS request (see ETS 300 356-18). However, the dialogues on the MAP D interface can be closed and reopened as necessary (see GSM 09.02 and GSM 03.93) and use the IMSI information for addressing.

4.4 Mapping between MAP and SSAP application layer messages

The mapping of MAP messages on the D interface and SSAP messages between the originating and destination networks is described. The precise coding of these messages is given in GSM 09.02 and ETS 300 356-18.

4.4.1 MAP D-interface to SSAP interface mapping in HLR A

Table 4.1: Mapping of GSM 09.02 (MAP) operations to ETS 300 356-18 (SSAP) operations

MAP OPERATIONS	SSAP OPERATIONS	
RegisterCCEntry	CcbsRequest	
EraseCCEntry/ A GSM 03.93 Event (note 1)	CcbsCancel	
RemoteUserFree Result/	CcbsSuspend	
RemoteUserFree Error/		
A GSM 03.93 Event (note 2)		
StatusReport/	CcbsResume	
A GSM 03.93 Event (note 3)		
NOTE 1 This event may be local to HLR A. See G	SM 03.93 for a dynamic description of possible events in HLR A	
	ed. The SSAP CcbsCancel operation can include a cause code	
parameter; this shall be set to the approp	riate value corresponding to the actual dynamic event by HLR A (e.g.	
cCBS-T3-Timeout, cCBS-T4-Timeout).		
NOTE 2 This event may be local to HLR A. See GSM 03.93 for a dynamic description of possible events in HLR A		
leading to a CCBS request being suspended.		
NOTE 3 This event may be local to HLR A. See GSM 03.93 for a dynamic description of possible events in HLR A		
leading to a CCBS request being resumed.		

4.4.2 SSAP interface to MAP D-interface interface mapping in HLR A

parameter(e.g. cCBS-T7-Timeout, cCBS-T9-Timeout).

SSAP OPERATIONS	MAP OPERATIONS	
CcbsRequest Result	RegisterCCEntry Result	
CcbsRequest Error	RegisterCCEntry Error	
RemoteUserFree	RemoteUserFree	
CcbsCancel	SetReportingState/A GSM 03.93 Event (note 1)	
NOTE 1 This event may be local to HLR A. See GSM 03.93 for a dynamic description of possible events in HLR A		
resulting from a CCBS request being cancelled. The SSAP CcbsCancel operation can include a cause code		

5 Mapping between MAP message parameters and SSAP message parameters

The mapping between MAP message parameters and SSAP message parameters is described. The precise coding of these messages is given in GSM 09.02 and ETS 300 356-18.

The following messages on the SSAP interface do not contain any parameters:

- RemoteUserFree;
- Suspend;
- Resume.

5.1 CCBS Request Invocation

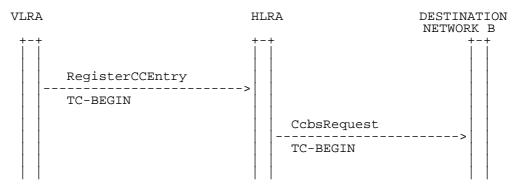


Figure 5.1: Signalling flow for CCBS Request Invocation

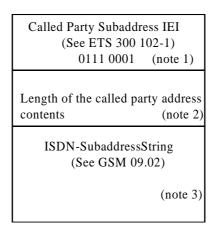
Table 5.1: Mapping of CCBS Request Invocation parameters

RegisterCCEntry PARAMETERS	CcbsRequest PARAMETERS		
ss-Code	not present		
ccbs-Feature			
- b-subscriberSubaddress (note 1)	accessTransportParameter (note 2)		
translatedB-Number	calledPartynumber (note 3)		
serviceIndicator	not present		
callInfo	not present		
networkSignalInfo			
- ISDN BC Tag, Length, Content (note 4)	userServiceInf		
networkSignalInfo			
- HLC Tag, Length, Content (note 5)	accessTransportParameter (note 2)		
networkSignalInfo			
- LLC Tag, Length, Content (note 6)	accessTransportParameter (note 2)		
not present	retainSupported (note 7)		
not present	callingPartyNumber (note 8)		
not present	userServiceInfPrime (note 9)		

- NOTE 1 CCBS-Feature contains the b-subscriberSubaddress parameter which is the called party subaddress. The GSM HLR A shall map the called party subaddress into the accessTransportParameter if received from the VLR. The entire called party subaddress information (i.e. called party subaddress IEI, LENGTH and CONTENT) is mapped into the accessTransportParameter. See subclause 5.1.1. for details of the required encoding.
- NOTE 2 The CcbsRequest contains only one accessTransportParameter. This parameter contains information on the ISDN HLC, LLC and Subaddress.
- NOTE 3 The calledParty Number shall be in the international E.164 format.
- NOTE 4 The networkSignalInfo contains three information elements ISDN BC, HLC, LLC. The structure of this is defined in GSM 09.02 and the content in GSM 09.07. The ISDN BC information element CONTENT (i.e. without ISDN BC TAG, LENGTH) is mapped into the userServiceInf parameter.
- NOTE 5 The networkSignalInfo contains three information elements ISDN BC, HLC, LLC. The structure of this is defined in GSM 09.02 and the content in GSM 09.07. The entire ISDN HLC information element (i.e. ISDN HLC TAG, LENGTH and CONTENT) is mapped into the accessTransportParameter.
- NOTE 6 The networkSignalInfo contains three information elements ISDN BC, HLC, LLC. The structure of this is defined in GSM 09.02 and the content in GSM 09.07. The entire ISDN LLC information element (i.e. ISDN LLC TAG, LENGTH and CONTENT) is mapped into the accessTransportParameter.
- NOTE 7 This information is local to the HLR A. This information element shall be coded by HLR A to reflect whether it supports CCBS Retention capability.
- NOTE 8 This information is local to HLR A. The HLR A provides callingPartyNumber if CLIR was not invoked (See the serviceIndicator parameter in GSM 09.02 and GSM 03.93). If sent, the A subscriber's identity shall be the Basic MSISDN (i.e. the main MSISDN) and shall be in the international E.164 format.
- NOTE 9 The GSM HLR A shall not send the userServiceInfPrime

5.1.1 Encoding of called party subaddress information

The CCBS-Feature parameter is received from the VLR and it may include the b-subscriberSubaddress parameter as defined in GSM 09.02. The Called Party Subaddress information requires additional processing in HLR to ensure correct encoding of this information on the SSAP interface. The HLR shall add two octets to the ISDN-SubaddressString received from the VLR as indicated in figure 5.2.



- NOTE 1 Called Party Subaddress Information Element Identifier (IEI) is defined by ETS 300 102-1. Its value is "01110001". This information is not sent from the VLR and has to be derived locally in the HLR for interworking purposes.
- NOTE 2 This information has to be derived locally in the HLR for interworking purposes.
- NOTE 3 This information is sent by the VLR. The ISDN-SubaddressString contents is defined in GSM 09.02.

Figure 5.2: Encoding of Called Party Subaddress information

5.2 CCBS Request Result

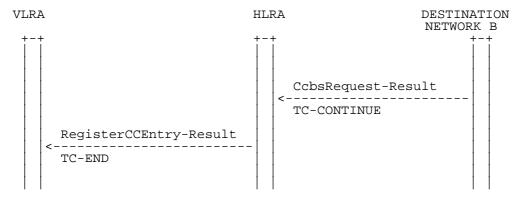


Figure 5.3: Signalling flow for CCBS Request Result

Table 5.2: Mapping of CCBS Request Result parameters

CcbsRequest_Result PARAMETERS		RegisterCCEntry_Result PARAMETERS	
retainSupported (note 1)		not present	
not prese	ent	ccbs-Feature (note 2)	
NOTE 1	1 This information is associated with each CCBS Request and indicates whether CCBS Retention is supported		
	by the destination B network (see GSM 03.93).		
NOTE 2	NOTE 2 This information is local to the HLR A. Some of information contained in ccbs-Feature (e.g. ccbs-index) is		
allocated by the HLR A. The ccbs-Feature information is sent to the MS (see GSM 03.93, GSM 04.00).			

5.3 CCBS Request Error

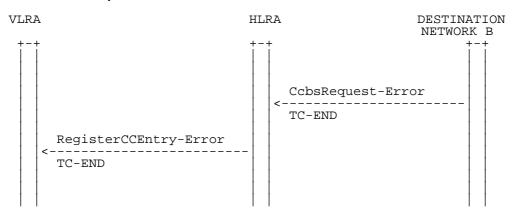


Figure 5.4: Signalling flow for CCBS Request Error

Table 5.3: Mapping of CCBS Request Error parameters

С	cbsRequest_Error PARAMETERS	RegisterCCEntry_Error PARAMETERS		
shortTeri	mDenial/ longTermDenial (note 1)	shortTermDenial/ longTermDenial (note 2)		
NOTE 1 For coding of these User Errors see ETS 300 356-18.				
NOTE 2	NOTE 2 For coding of these User Errors see GSM 09.02. This information is sent to the MS (see GSM 04.93,			
	GSM 04.80).			

6 Dialogue handling on the SSAP interface

The dialogue handling on the SSAP interface and the mapping between the corresponding TC transaction sublayer messages on the MAP D and SSAP interfaces is described. The diagrams show the general principle of dialogue handling. Specific message flows depend on the dynamics of the application in the network elements, see GSM 03.93 and GSM 09.02.

6.1 Dialogue Beginning

6.1.1 CCBS Request Invocation

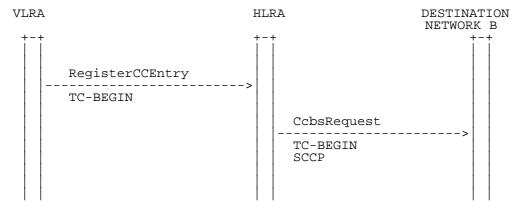


Figure 6.1: Signalling flow for CCBS REQUEST INVOCATION

The CCBS Request invocation is carried by TC-BEGIN. The SCCP addressing parameters on the SSAP interface shall be as shown in table 7.1.

6.2 Dialogue Continuation

6.2.1 CCBS Request Result

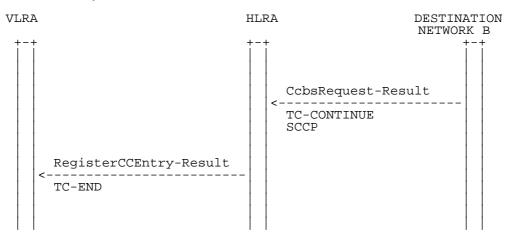


Figure 6.2: Signalling flow for CCBS Request Result

The CCBS Request Result is carried by TC-CONTINUE. The SCCP addressing parameters on the SSAP interface shall be as shown in table 7.3.

6.2.2 CCBS Remote User Free Invocation

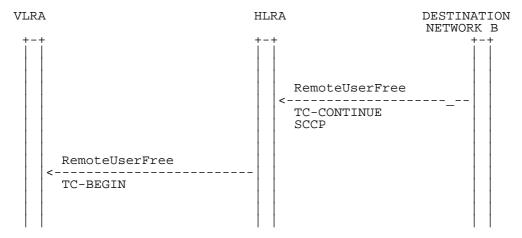
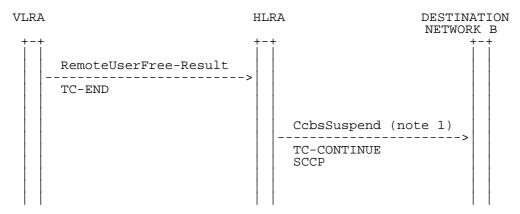


Figure 6.3: Signalling flow for Remote User Free Invocation

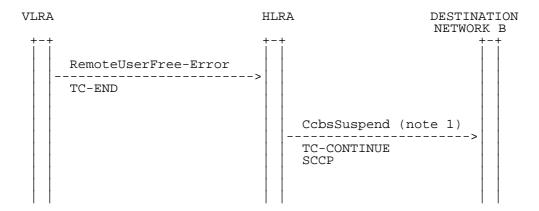
The CCBS Remote User Free Invocation is carried by TC-CONTINUE. The SCCP addressing parameters on the SSAP interface shall be as shown in table 7.3.

6.2.3 CCBS Suspend Invocation



NOTE 1 For conditions leading to a request being suspended, see GSM 03.93

Figure 6.4: Signalling flow for CCBS Suspend Invocation (RemoteUserFree_Result)

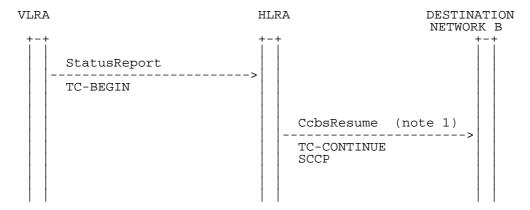


NOTE 1 For conditions leading to a request being suspended, see GSM 03.93

Figure 6.5: Signalling flow for CCBS Suspend Invocation (RemoteUserFree_Error)

The CCBS Suspend Invocation is carried by TC-CONTINUE. The SCCP addressing parameters on the SSAP interface shall be as shown in table 7.2

6.2.4 CCBS Resume Invocation



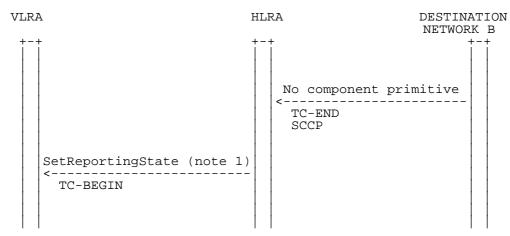
NOTE 1 For conditions leading to a request being resumed, see GSM 03.93

Figure 6.6: Signalling flow for CCBS Resume Invocation

The CCBS Resume Invocation is carried by TC-CONTINUE. The SCCP addressing parameters on the SSAP interface shall be as shown in table 7.2.

6.3 Dialogue End

6.3.1 Normal dialogue end

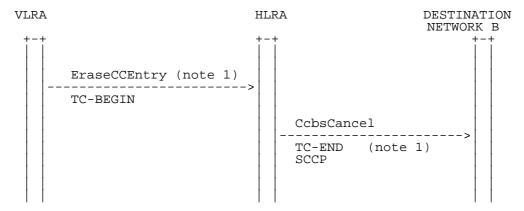


NOTE 1 If the monitoring function is active in VLR A and all outstanding CCBS Requests have been deactivated, the HLR A sends SetReportingState to deactivate the monitoring function (see GSM 03.93).

Figure 6.7: Signalling flow for normal dialogue end

The normal ending of CCBS dialogue from the B-side is carried by TC-END. The SCCP addressing parameters on the SSAP interface shall be as shown in table 7.3.

6.3.2 CCBS Cancel Invocation (from A-side)

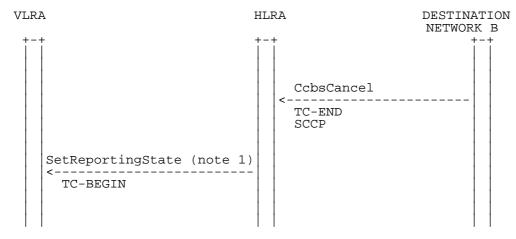


NOTE 1 Where all outstanding CCBS Requests have been deactivated, CCBS Cancel is sent to each corresponding Destination Network B with the appropriate Destination Network B E.164 Called Party Address (see GSM 03.93, GSM 04.93).

Figure 6.8: Signalling flow for CCBS Cancel Invocation (from A-side)

The CCBS Cancel Invocation from the A-side is carried by TC-END. The SCCP addressing parameters on the SSAP interface shall be as shown in table 7.2.

6.3.3 CCBS Cancel Invocation (from B-side)



NOTE 1: If the monitoring function is active in VLR A and all outstanding CCBS Requests have been deactivated, the HLR A sends SetReportingState to deactivate the monitoring function (see GSM 03.93).

Figure 6.9: Signalling flow for CCBS Cancel Invocation (from B-side)

The CCBS Cancel Invocation from the B-side is carried by TC-END. The SCCP addressing parameters on the SSAP interface shall be as shown in table 7.3.

6.3.4 CCBS Request Error

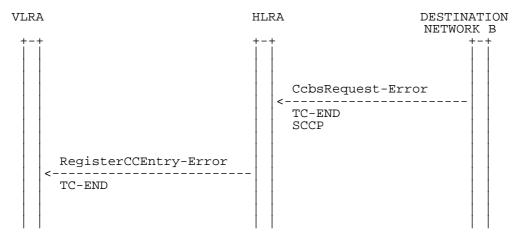


Figure 6.10: Signalling flow for CCBS Request Error

The CCBS Request Error is carried by TC-END. The SCCP addressing parameters on the SSAP interface shall be as shown in table 7.3.

7 Addressing of SCCP layer messages on the SSAP interface

The SCCP layer addressing for messages on the SSAP interface is described.

7.1 Use of SCCP

Clarifications and restrictions on the use and coding of the main SCCP parameters impacted by CCBS on the SSAP interface are indicated. See ETS 300 356-18 and the associated references for the full specification on the use of SCCP on the SSAP interface. The SCCP routeing on the SSAP interface shall be based on the Global Title (GT) translation mechanism as for routeing on the international interface. GT addressing shall be used for inter and intra PLMN signalling. This allows any impact of other network features e.g. Mobile Number Portability to be minimised.

7.2 Addressing of messages at the originating PLMN

7.2.1 TC-BEGIN message from the originating network HLR

The relevant SCCP parameters in the first message from the HLR A transporting TC-BEGIN are shown in table 7.1. All other SCCP parameters shall be as indicated in ETS 300 356-18.

Table 7.1: SCCP parameters used by HLR A for TC-BEGIN

SCCP PARAMETERS for the message transporting TC-BEGIN	PARAMETER VALUE
CdPA-Called Party Address	E.164 number of the Called Party. This may be in either international or national E.164 format, see subclause 7.4.1. It is derived from the translatedB-Number parameter which is available from the CCBS application in HLRA, see RegisterCCEntry in GSM 09.02.
CgPA-Calling Party Address	E.164 number of HLR A. This may be in either international or national E.164 format, see subclause 7.4.1.
SSN- Subsystem Number	0000 1011 (See ETS 300 356-18)
TT- Translation Type	0001 0001 (See ETS 300 356-18)
Other SCCP Parameters	See ETS 300 356-18

7.2.2 TC-CONTINUE, TC-END messages from the originating network HLR

The relevant SCCP parameters in the subsequent messages from the HLR A transporting TC-CONTINUE and TC-END are shown in table 7.2. All other SCCP parameters shall be as indicated in ETS 300 356-18.

Table 7.2: SCCP parameters used by HLR A for TC-CONTINUE, TC-END

SCCP PARAMETERS for the message transporting TC-CONTINUE, TC-END	PARAMETER VALUE			
CdPA-Called Party Address	The Called Party Address is the E.164 address of the calling entity in the destination network that was received in the first response message from the destination network (note 1).			
CgPA-Calling Party Address	E.164 number of HLR A. This may be in either international or national E.164 format as used in the message transporting TC-BEGIN, see subclause 7.4.1.			
SSN- Subsystem Number	0000 1011 (See ETS 300 356-18)			
TT- Translation Type	0001 0001 (See ETS 300 356-18)			
Other SCCP Parameters	See ETS 300 356-18			
NOTE 1 If the destination network is a GSM PLMN, this is E.164 number of HLR B.				

7.3 Addressing of messages at the destination PLMN

7.3.1 TC-CONTINUE, TC-END messages from the destination network HLR

The relevant SCCP parameters in the first and subsequent messages from the HLR B transporting TC-CONTINUE and TC-END are shown in table 7.3. All other SCCP parameters shall be as indicated in ETS 300 356-18.

Table 7.3: SCCP parameters for TC-CONTINUE, TC-END used by HLR B

SCCP PARAMETERS for the message transporting TC-CONTINUE, TC-END	PARAMETER VALUE		
CdPA-Called Party Address	The Called Party Address is the E.164 address of the calling entity in the originating network that was received in the first message transporting TC-BEGIN from the originating network (note 1).		
CgPA-Calling Party Address	E.164 number of HLR B. This may be in either international or national E.164 format, see subclause 7.4.2 (note 2)		
SSN- Subsystem Number	0000 1011 (See ETS 300 356-18)		
TT- Translation Type	0001 0001 (See ETS 300 356-18)		
Other SCCP Parameters	See ETS 300 356-18		
NOTE 1 If the originating network is a GSM PLMN, this is E.164 number of HLR A. NOTE 2 The E.164 number of HLRB is used as this allows any impact of other network features to be minimised.			

7.4 Number formats of the SCCP address parameters

The Called and Calling Party Address information in SCCP should be in international E.164 format. Optionally national format E.164 addresses may be used in SCCP for routeing of national traffic. For this, the HLR has to modify the addresses which are in international E.164 format to a national E.164 format. If a national format E.164 option is used, all involved network nodes in a given country (i.e. the originating network, any transit networks and the destination network) need support that option. As negotiation is not possible, the option selected by the originating network shall determine the addressing used for all messages which are a part of a single dialogue.

7.4.1 Originating PLMN

The Called and Calling Party Address information in SCCP should be in international E.164 format.

The originating network HLR A may use the SCCP Called Party Address in national E.164 format if the called destination (as indicated by the translatedB-number) is in the same country as HLR A.

The originating network HLR A may use the SCCP Calling Party Address in national E.164 format if the called destination (as indicated by the translatedB-number) is in the same country as HLR A.

The originating network HLR A shall ensure that the SCCP Called and Calling Party Addresses are either both in international format or national format.

7.4.2 Destination PLMN

The Called and Calling Party Address information in SCCP should be in international E.164 format.

The destination network HLR B may use the SCCP Called Party Address in national E.164 format if the originating network is in the same country as HLR B.

The destination network HLR B may use the SCCP Calling Party Address in national E.164 format if the originating network is in the same country as HLR B.

The destination network HLR B shall ensure that the SCCP Called and Calling Party Addresses are either both in international format or national format.

Annex A (informative): Change history

	Change history					
TSG SA#	Spec	Versi	CR	<phase></phase>	New Version	Subject/Comment
		on				
CN#04	29.013			R99	3.0.0	Approved at CN#04
CN#11	29.013	3.0.0		Rel-4	4.0.0	Approved at CN#11
CN#16	29.013	4.0.0		Rel-4	4.0.1	References updated
CN#16	29.013	4.0.1		Rel-5	5.0.0	Rel-5 created after CN#16
CN#26	29.013	5.0.0		Rel-6	6.0.0	Rel-6 created after CN#26
CT#36	29.013	6.0.0		Rel-7	7.0.0	Upgraded unchanged from Rel-6
CT#42	29.013	7.0.0		Rel-8	8.0.0	Upgraded unchanged from Rel-7
CT#46	29.013	8.0.0	0006	Rel-8	8.1.0	ISDN BC mapping
CT#46	29.013	8.1.0		Rel-9	9.0.0	Upgraded unchanged from Rel-8
2011-03	29.013	9.0.0	-	Rel-10	10.0.0	Update to Rel-10 version (MCC)
2012-09	29.013	10.0.0	-	Rel-11	11.0.0	Update to Rel-11 version (MCC)
2014-09	29.013	11.0.0	-	Rel-12	12.0.0	Update to Rel-12 version (MCC)
2015-12	29.013	12.0.0	-	Rel-13	13.0.0	Update to Rel-13 version (MCC)
2017-03	-	-	-	Update to Rel-14 version (MCC)	13.0.0	14.0.0

History

Document history		
V14.0.0	May 2017	Publication