ETSI TS 125 468 V11.1.0 (2013-01)



Universal Mobile Telecommunications System (UMTS); UTRAN luh Interface RANAP User Adaption (RUA) signalling (3GPP TS 25.468 version 11.1.0 Release 11)



Reference
RTS/TSGR-0325468vb10

Keywords
UMTS

ETSI

650 Route des Lucioles F-06921 Sophia Antipolis Cedex - FRANCE

Tel.: +33 4 92 94 42 00 Fax: +33 4 93 65 47 16

Siret N° 348 623 562 00017 - NAF 742 C Association à but non lucratif enregistrée à la Sous-Préfecture de Grasse (06) N° 7803/88

Important notice

Individual copies of the present document can be downloaded from: <u>http://www.etsi.org</u>

The present document may be made available in more than one electronic version or in print. In any case of existing or perceived difference in contents between such versions, the reference version is the Portable Document Format (PDF). In case of dispute, the reference shall be the printing on ETSI printers of the PDF version kept on a specific network drive within ETSI Secretariat.

Users of the present document should be aware that the document may be subject to revision or change of status.

Information on the current status of this and other ETSI documents is available at

http://portal.etsi.org/tb/status/status.asp

Copyright Notification

No part may be reproduced except as authorized by written permission. The copyright and the foregoing restriction extend to reproduction in all media.

© European Telecommunications Standards Institute 2013.
All rights reserved.

DECTTM, **PLUGTESTS**TM, **UMTS**TM and the ETSI logo are Trade Marks of ETSI registered for the benefit of its Members. **3GPP**TM and **LTE**TM are Trade Marks of ETSI registered for the benefit of its Members and of the 3GPP Organizational Partners.

GSM® and the GSM logo are Trade Marks registered and owned by the GSM Association.

Intellectual Property Rights

IPRs essential or potentially essential to the present document may have been declared to ETSI. The information pertaining to these essential IPRs, if any, is publicly available for **ETSI members and non-members**, and can be found in ETSI SR 000 314: "Intellectual Property Rights (IPRs); Essential, or potentially Essential, IPRs notified to ETSI in respect of ETSI standards", which is available from the ETSI Secretariat. Latest updates are available on the ETSI Web server (http://ipr.etsi.org).

Pursuant to the ETSI IPR Policy, no investigation, including IPR searches, has been carried out by ETSI. No guarantee can be given as to the existence of other IPRs not referenced in ETSI SR 000 314 (or the updates on the ETSI Web server) which are, or may be, or may become, essential to the present document.

Foreword

This Technical Specification (TS) has been produced by ETSI 3rd Generation Partnership Project (3GPP).

The present document may refer to technical specifications or reports using their 3GPP identities, UMTS identities or GSM identities. These should be interpreted as being references to the corresponding ETSI deliverables.

The cross reference between GSM, UMTS, 3GPP and ETSI identities can be found under http://webapp.etsi.org/key/queryform.asp.

Contents

Intelle	ectual Property Rights	2
Forew	ord	2
Forew	ord	5
1	Scope	6
2	References	6
3	Definitions and abbreviations	6
3.1	Definitions	
3.2	Abbreviations	
4	General	7
4.1	Procedure specification principles	
4.2	Forwards and backwards compatibility	
4.3	Specification notations	7
5	RUA services	8
6	Services expected from the transport layer	8
7	Functions of RUA	8
8	RUA procedures	8
8.1	Elementary Procedures.	
8.2	Connect	
8.2.1	General	
8.2.2	Successful Operation	
8.2.2.1		
8.2.2.2		
8.3	Direct Transfer	
8.3.1	General	
8.3.2	Successful Operation (HNB-GW Originated)	
8.3.3	Successful Operation (HNB Originated)	
8.3.4	Abnormal Conditions	10
8.4	Disconnect	10
8.4.1	General	10
8.4.2	Successful Operation (HNB Originated)	11
8.4.3	Successful Operation (HNB-GW Originated)	11
8.4.4	Abnormal Conditions	11
8.5	Connectionless Transfer	
8.5.1	General	
8.5.2	Successful Operation (HNB-GW Originated)	
8.5.3	Successful Operation (HNB Originated)	
8.5.4	Abnormal Conditions	
8.6	Error Indication	
8.6.1	General	
8.6.2	Successful Operation	
	Elements for RUA communication	
9.1	Message functional definition and content	
9.1.1	General	
9.1.2	Message contents	
9.1.2.1		
9.1.2.2		
9.1.2.3		
9.1.2.4		
9.1.3	CONNECT DIRECT TRANSFER	
7 1 4	DINEA L INANOPEK	14

History.		47
Annex A	\(\text{(informative):}\) Change History	46
10.5	Exceptions	45
10.4	Logical Error	
10.3.6	IEs or IE groups received in wrong order or with too many occurrences or erroneously present	
10.3.5	Missing IE or IE group	
10.3.4.2	IEs other than the Procedure Code and Type of Message	
10.3.4.1 <i>A</i>	- Jr	
10.3.4.1	Procedure Code	
10.3.4	Not comprehended IE/IE group	
10.3.3	Presence Information	
10.3.2	Criticality Information	
10.3.1	General	
10.3	Abstract Syntax Error	
10.2	Transfer Syntax Error	
10.1	General	
	andling of unknown, unforeseen, and erroneous protocol data	
9.4	Message transfer syntax	
9.3.7	Container definitions	
9.3.6	Constant definitions	
9.3.5	Common definitions	
9.3.4	Information Element definitions	
9.3.3	PDU definitions	
9.3.2	Elementary Procedure Definitions	
9.3.1	Usage of private message mechanism for non-standard use	
9.3.0	General	
9.3	Message and Information Element Abstract Syntax (with ASN.1)	
9.2.9	CSG Membership Status	
9.2.8	Criticality Diagnostics	
9.2.7	Cause	
9.2.6	CN Domain Indicator	
9.2.5	RANAP Message	
9.2.4	Intra Domain NAS Node Selector	
9.2.3	Establishment Cause	
9.2.2	Context ID	
9.2.1	Message Type	
9.2.0	General	
9.2	Information Element Definitions	
9.1.0 9.1.7	ERROR INDICATION	
9.1.5 9.1.6	CONNECTIONLESS TRANSFER	
9.1.5	DISCONNECT	1.4

Foreword

This Technical Specification (TS) has been produced by the 3rd Generation Partnership Project (3GPP).

The contents of the present document are subject to continuing work within the TSG and may change following formal TSG approval. Should the TSG modify the contents of the present document, it will be re-released by the TSG with an identifying change of release date and an increase in version number as follows:

Version x.y.z

where:

- x the first digit:
 - 1 presented to TSG for information;
 - 2 presented to TSG for approval;
 - 3 or greater indicates TSG approved document under change control.
- y the second digit is incremented for all changes of substance, i.e. technical enhancements, corrections, updates, etc.
- z the third digit is incremented when editorial only changes have been incorporated in the document.

1 Scope

The present document specifies the *RANAP User Adaption* (RUA) between the Home Node B (HNB) and the Home Node B Gateway (HNB-GW). It fulfils the HNB-HNB-GW communication requirements specified in TS 25.467 [3] and is defined over the Iuh – reference point. It provides transparent transport for RANAP messages.

2 References

The following documents contain provisions which, through reference in this text, constitute provisions of the present document.

- References are either specific (identified by date of publication, edition number, version number, etc.) or non-specific.
- For a specific reference, subsequent revisions do not apply.
- For a non-specific reference, the latest version applies. In the case of a reference to a 3GPP document (including a GSM document), a non-specific reference implicitly refers to the latest version of that document *in the same Release as the present document*.
- [1] Void [2] 3GPP TS 25.413: "UTRAN Iu interface Radio Access Network Application Part (RANAP) signalling". [3] 3GPP TS 25.467: "UTRAN architecture for 3G Home NodeB; Stage 2". [4] 3GPP TR 25.921: "Guidelines and principles for protocol description and error handling". 3GPP TR 21.905: "Vocabulary for 3GPP Specifications". [5] [6] ITU-T Recommendation X.691 (2002-07): "Information technology - ASN.1 encoding rules: Specification of Packed Encoding Rules (PER)". ITU-T Recommendation X.680 (2002-07): "Information technology - Abstract Syntax Notation [7] One (ASN.1): Specification of basic notation". [8] ITU-T Recommendation X.681 (2002-07): "Information technology - Abstract Syntax Notation One (ASN.1): Information object specification". [9] IETF RFC 4960 (2007-09): "Stream Control Transmission Protocol".

3 Definitions and abbreviations

3.1 Definitions

For the purposes of the present document, the following terms and definitions below apply. Terms and definitions not defined below can be found in TR 21.905 [5].

UE-associated Signalling Connection: UE-associated Signalling Connection is a logical connection between HNB and HNB-GW associated to an Iu signalling connection for a particular UE over the single signalling connection between the HNB and HNB-GW, identified by the identities *Context ID* and *CN Domain ID*.

3.2 Abbreviations

For the purposes of the present document, the following abbreviations apply:

CN Core Network
EP Elementary Procedure
HNB Home Node B

HNB-GW Home Node B Gateway
PDU Protocol Data Unit
RUA RANAP User Adaption

SCTP Stream Control Transmission Protocol

4 General

The protocol described in the present document is the protocol between HNB-GW and HNB.

4.1 Procedure specification principles

The principle for specifying the procedure logic is to specify the functional behaviour of the HNB & HNB-GW exactly and completely..

The following specification principles have been applied for the procedure text in clause 8:

- The procedure text discriminates between:
 - 1) Functionality which "shall" be executed:
 - The procedure text indicates that the receiving node "shall" perform a certain function Y under a certain condition. If the receiving node supports procedure X but cannot perform functionality Y requested in the REQUEST message of a Class 1 EP, the receiving node shall respond with the message used to report unsuccessful outcome for this procedure, containing an appropriate cause value.
 - 2) Functionality which "shall, if supported" be executed:
 - The procedure text indicates that the receiving node "shall, if supported," perform a certain function Y under a certain condition. If the receiving node supports procedure X, but does not support functionality Y, the receiving node shall proceed with the execution of the EP, possibly informing the requesting node about the not supported functionality.
- Any required inclusion of an optional IE in a response message is explicitly indicated in the procedure text. If the procedure text does not explicitly indicate that an optional IE shall be included in a response message, the optional IE shall not be included.

4.2 Forwards and backwards compatibility

The forwards and backwards compatibility of the protocol is assured by mechanism where all current and future messages, and IEs or groups of related IEs, include Id and criticality fields that are coded in a standard format that will not be changed in the future. These parts can always be decoded regardless of the standard version.

4.3 Specification notations

For the purposes of the present document, the following notations apply:

Procedure When referring to an elementary procedure in the specification the Procedure Name is written with

the first letters in each word in upper case characters followed by the word "procedure", e.g. HNB

Registration procedure.

Message When referring to a message in the specification the MESSAGE NAME is written with all letters

in upper case characters followed by the word "message", e.g. CONNECT message.

IE When referring to an information element (IE) in the specification the *Information Element Name*

is written with the first letters in each word in upper case characters and all letters in Italic font

followed by the abbreviation "IE", e.g. HNB Identity IE.

Value of an IE When referring to the value of an information element (IE) in the specification the "Value" is written as it is specified in subclause 9.2 enclosed by quotation marks, e.g. "Abstract Syntax Error (Reject)" or "Background".

5 RUA services

RUA provides the signalling service between the HNB and the HNB-GW that is required to fulfil the RUA functions described in Clause 7.

6 Services expected from the transport layer

Following service is expected from the transport layer:

- reliable and in sequence delivery of Signalling data using SCTP (IETF RFC 4960 [9])

7 Functions of RUA

The RUA has the following functions:

- Transparent transfer of RANAP messages
- Error Handling. This function allows the reporting of general error situations, for which function specific error messages have not been defined.

These functions are implemented by one or several RUA elementary procedures described in the following clauses.

8 RUA procedures

8.1 Elementary Procedures

Table 1 summarizes the EPs.

Table 1; Elementary procedures

Elementary Procedure	Message
Connect	CONNECT
Direct Transfer	DIRECT TRANSFER
Disconnect	DISCONNECT
Connectionless Transfer	CONNECTIONLESS TRANSFER
Error Indication	ERROR INDICATION

8.2 Connect

8.2.1 General

The HNB or HNB-GW can initiate this procedure to establish an UE-associated Signalling Connection and carry a RANAP message.

8.2.2 Successful Operation

8.2.2.1 HNB Originated

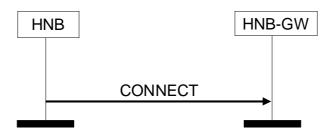


Figure 1: Connect to HNB-GW procedure

This procedure is used to carry the first RANAP message from the HNB to the HNB-GW.

Additional information is provided to enable the HNB-GW to handle the RANAP message without it being necessary to inspect the contents and trigger the establishment of a new UE-associated Signalling Connection between HNB and HNB-GW, which is directly mapped to the Iu Signalling Connection the RANAP message refers to.

If HNB receives the *Intra Domain NAS Node Selector* IE in the RRC message, the HNB shall, if supported, include the *Intra Domain NAS Node Selector* IE in the CONNECT message.

NOTE: The Context ID is used as the Iu Signalling Connection identifier in the corresponding RANAP messages.

8.2.2.2 HNB-GW Originated

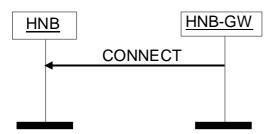


Figure 1A: Connect to HNB procedure

This procedure is used to carry the first RANAP message from the HNB-GW to an HNB for a particular UE, e.g. RANAP RELOCATION REQUEST. This shall trigger the establishment of a new UE-associated Signalling Connection between HNB-GW and HNB, which is directly mapped to the Iu Signalling Connection the RANAP message refers to.

The HNB-GW allocates the context id.

If the first RANAP message received by the HNB GW is a RELOCATION REQUEST message and the RELOCATION REQUEST does not contain the CSG ID of the target cell the RUA CONNECT message may contain the CSG Membership Status IE.

Additional information is provided by the HNB-GW to the HNB to assist the HNB in handling the RANAP message.

8.3 Direct Transfer

8.3.1 General

This procedure is initiated by either the HNB or HNB-GW to transport a RANAP message between the two nodes. The HNB-GW can initiate this procedure to establish an UE-associated Signalling Connection when carrying the second RANAP RELOCATION REQUEST message.

8.3.2 Successful Operation (HNB-GW Originated)

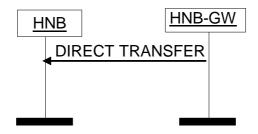


Figure 2: Direct Transfer to HNB

This procedure is used to carry any DL connection-oriented RANAP message defined in TS 25.413 [2] from the HNB-GW to the HNB.

This procedure can be used to carry the second RANAP RELOCATION REQUEST message from the HNB-GW to an HNB for a particular UE. This shall trigger the establishment of a second UE-associated Signalling Connection between HNB-GW and HNB, which is directly mapped to the Iu Signalling Connection the RANAP message refers to.

8.3.3 Successful Operation (HNB Originated)

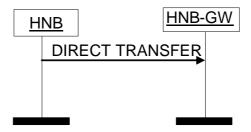


Figure 3: Direct Transfer to HNB-GW

This procedure is used to carry any UL connection-oriented RANAP message defined in TS 25.413 [2], except those carried in CONNECT or DISCONNECT messages, from the HNB to the HNB-GW.

8.3.4 Abnormal Conditions

_

8.4 Disconnect

8.4.1 General

This procedure is initiated by either the HNB or the HNB-GW to terminate an UE-associated Signalling Connection between these nodes.

8.4.2 Successful Operation (HNB Originated)




Figure 4: Disconnect to HNB-GW

This procedure is used to carry the last RANAP (TS 25.413 [2]) UL connection-oriented message of a given Iu Signalling Connection to the HNB-GW over the Iuh interface. This procedure may also be used to indicate error conditions at the HNB.

8.4.3 Successful Operation (HNB-GW Originated)




Figure 5: Disconnect to HNB

This procedure is initiated by the HNB-GW to close a given Iu Signalling Connection either in case of error or in case of normal operation when an Iu Signalling Connection request towards the CN is refused.

8.4.4 Abnormal Conditions

_

8.5 Connectionless Transfer

8.5.1 General

This procedure is initiated by either the HNB or the HNB-GW to transfer connectionless RANAP messages between the HNB and HNB-GW.

8.5.2 Successful Operation (HNB-GW Originated)



Figure 6: Connectionless Transfer to HNB

This procedure is used to carry any DL connectionless RANAP message defined in TS 25.413 [2] from the HNB-GW to the HNB.

8.5.3 Successful Operation (HNB Originated)



Figure 7: Connectionless Transfer to HNB-GW

This procedure is used to carry any UL connectionless RANAP message defined in TS 25.413 [2] from the HNB to the HNB-GW.

8.5.4 Abnormal Conditions

-

8.6 Error Indication

8.6.1 General

The Error Indication procedure is initiated by either HNB or HNB-GW to report detected errors in one incoming message.

8.6.2 Successful Operation

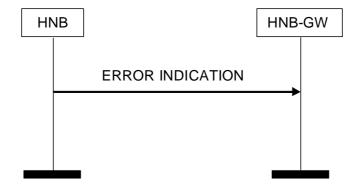


Figure 8 Error Indication HNB Originated, Successful Operation

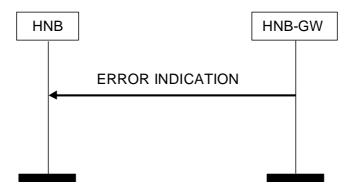


Figure 9 Error Indication HNB-GW Originated, Successful Operation

9 Elements for RUA communication

9.1 Message functional definition and content

9.1.1 General

Section 9.1 presents the contents of RUA messages in tabular format. The corresponding ASN.1 definition is presented in section 9.3. In case there is contradiction between the tabular format in section 9.1 and the ASN.1 definition, the ASN.1 shall take precedence, except for the definition of conditions for the presence of conditional IEs, where the tabular format shall take precedence.

NOTE: The messages have been defined in accordance to the guidelines specified in TR 25.921 [4].

For each message there is, a table listing the signalling elements in their order of appearance in the transmitted message.

9.1.2 Message contents

9.1.2.1 Presence

All information elements in the message descriptions below are marked mandatory, optional or conditional according to table 3

Table 2: Meaning of abbreviations used in RUA messages

Abbreviation	Meaning
M	IE's marked as Mandatory (M) will always be included in the
	message.
0	IE's marked as Optional (O) may or may not be included in the
	message.
С	IE's marked as Conditional (C) will be included in a message only if
	the condition is satisfied. Otherwise the IE is not included.

9.1.2.2 Criticality

Each Information Element or Group of Information Elements may have a criticality information applied to it. Following cases are possible.

Table 3: Meaning of content within "Criticality" column

Abbreviation	Meaning		
-	No criticality information is applied explicitly.		
YES	Criticality information is applied. This is usable only for non-		
	repeatable IEs		
GLOBAL	The IE and all its repetitions together have one common criticality		
	information. This is usable only for repeatable IEs.		
EACH	Each repetition of the IE has its own criticality information. It is not		
	allowed to assign different criticality values to the repetitions. This is		
	usable only for repeatable IEs.		

9.1.2.3 Range

The Range column indicates the allowed number of copies of repetitive IEs/IE groups.

9.1.2.4 Assigned Criticality

This column provides the actual criticality information as defined in subclause 10.3.2, if applicable.

9.1.3 CONNECT

This message is sent by either the HNB to the HNB-GW or the HNB-GW to the HNB to establish a signalling connection and carry a RANAP message.

Direction: HNB → HNB-GW and HNB-GW → HNB

PARAMETER	PRESENCE	RANGE	IE Type and Reference	Semantics Description	Criticality	Assigned Criticality
Message Type	М		9.2.1		YES	reject
CN Domain Indicator	М		9.2.6		YES	reject
Context ID	М		9.2.2		YES	reject
Intra Domain NAS Node Selector	0		9.2.4		YES	ignore
Establishment Cause	М		9.2.3		YES	reject
RANAP Message	М		9.2.5		YES	reject
CSG Membership Status	0		9.2.9		YES	ignore

9.1.4 DIRECT TRANSFER

This message is sent by either the HNB to the HNB-GW or the HNB-GW to the HNB to transport a connection-oriented RANAP message between the two nodes.

Direction: HNB → HNB-GW and HNB-GW → HNB

PARAMETER	PRESENCE	RANGE	IE Type and Reference	Semantics Description	Criticality	Assigned Criticality
Message Type	M		9.2.1		YES	reject
CN Domain Indicator	М		9.2.6		YES	reject
Context ID	M		9.2.2		YES	reject
RANAP Message	M		9.2.5		YES	reject

9.1.5 DISCONNECT

This message is sent by either the HNB to the HNB-GW or the HNB-GW to the HNB to close the signaling connection between the two nodes.

Direction: HNB \rightarrow HNB-GW and HNB-GW \rightarrow HNB

PARAMETER	PRESENCE	RANGE	IE Type and Reference	Semantics Description	Criticality	Assigned Criticality
Message Type	M		9.2.1		YES	reject
CN Domain Indicator	M		9.2.6		YES	reject
Context ID	M		9.2.2		YES	reject
Cause	M		9.2.7		YES	reject
RANAP Message	C - IfNormal		9.2.5		YES	reject

Condition	Explanation
IfNormal	This IE shall be present if the Cause IE is set to "Normal".

9.1.6 CONNECTIONLESS TRANSFER

This message is sent by either the HNB to the HNB-GW or the HNB-GW to the HNB to transport a connectionless RANAP message between the two nodes.

Direction: HNB \rightarrow HNB-GW and HNB-GW \rightarrow HNB

PARAMETER	PRESENCE	RANGE	IE Type and Reference	Semantics Description	Criticality	Assigned Criticality
Message Type	M		9.2.1		YES	reject
RANAP Message	M		9.2.5		YES	reject

9.1.7 ERROR INDICATION

This message is sent by either the HNB to HNB-GW or the HNB-GW to the HNB and is used to indicate that some errors have been detected.

Direction: HNB \rightarrow HNB-GW, HNB-GW \rightarrow HNB

PARAMETER	PRESENCE	RANGE	IE Type and Reference	Semantics Description	Criticality	Assigned Criticality
Message Type	M		9.2.1		YES	ignore
Cause	M		9.2.7		YES	ignore
Criticality Diagnostics	0		9.2.8		YES	ignore

9.2 Information Element Definitions

9.2.0 General

Section 9.2 presents the RUA IE definitions in tabular format. The corresponding ASN.1 definition is presented in section 9.3. In case there is contradiction between the tabular format in section 9.2 and the ASN.1 definition, the ASN.1 shall take precedence, except for the definition of conditions for the presence of conditional elements, where the tabular format shall take precedence.

When specifying information elements which are to be represented by bitstrings, if not otherwise specifically stated in the semantics description of the concerned IE or elsewhere, the following principle applies with regards to the ordering of bits:

- The first bit (leftmost bit) contains the most significant bit (MSB);
- The last bit (rightmost bit) contains the least significant bit (LSB);
- When importing bitstrings from other specifications, the first bit of the bitstring contains the first bit of the concerned information;

9.2.1 Message Type

Message Type IE uniquely identifies the message being sent. It is mandatory for all messages.

IE/GROUP NAME	PRESENCE	RANGE	IE Type and Reference	Semantics Description
Message Type				_
>Procedure Code	M		ENUMERATED (
			Connect	
			Direct Transfer,	
			Disconnect,	
			Connectionless Transfer,	
			Error Indication	
			,)	
>Type of Message	M		ENUMERATED	
			(Initiating Message,	
			Successful Outcome,	
			Unsuccessful Outcome,	
			Outcome)	

9.2.2 Context ID

Context ID IE uniquely identifies a particular UE in the HNB and HNB-GW. This unique Context ID is used for both CS and PS domain.

IE/GROUP NAME	PRESENCE	RANGE	IE Type and	Semantics Description
Context ID			BIT STRING(24)	

9.2.3 Establishment Cause

Establishment Cause IE identifies a the priority of call establishment

IE/GROUP NAME	PRESENCE	RANGE	IE Type and	Semantics Description
Establishment Cause			ENUMERATED (emergency call, Normal,	
)	

9.2.4 Intra Domain NAS Node Selector

This IE carries information to be used to route the establishment of a signalling connection to a CN node within a CN domain.

IE/GROUP NAME	Presence	RANGE	IE Type and reference	Semantics description
CHOICE version	M			
>R99				This choice shall also be used by mobiles that are compliant to this version of the protocol
>>CHOICE CN type	M			
>>>GSM-MAP				
>>>CHOICE Routing basis	M			
>>>>local (P)TMSI				TMSI allocated in the current LA or PTMSI allocated in the current RA
>>>>>Routing parameter	M		Bit string (10)	The TMSI/PTMSI consists of 4 octets (32bits). This can be represented by a string of bits numbered from b0 to b31, with bit b0 being the least significant
				The "Routing parameter" bit string consists of bits b14 through b23 of the TMSI/PTMSI. The first/leftmost/most significant bit of the bit string contains bit b23 of the TMSI/PTMSI.

IE/GROUP NAME	Presence	RANGE	IE Type and reference	Semantics description
>>>>(P)TMSI of same PLMN, different (RA)LA				TMSI allocated in another LA of this PLMN or PTMSI allocated in another RA this PLMN
>>>>>Routing parameter	M		Bit string (10)	The TMSI/ PTMSI consists of 4 octets (32bits). This can be represented by a string of bits numbered from b0 to b31, with bit b0 being the least significant The "Routing parameter" bit
				string consists of bits b14 through b23 of the TMSI/ PTMSI. The first/leftmost/most significant bit of the bit string contains bit b23 of the TMSI/ PTMSI.
>>>>(P)TMSI of different PLMN				TMSI or a PTMSI allocated in another PLMN
>>>>>Routing parameter	M		Bit string (10)	The TMSI/PTMSI consists of 4 octets (32bits). This can be represented by a string of bits numbered from b0 to b31, with bit b0 being the least significant.
				The "Routing parameter" bit string consists of bits b14 through b23 of the TMSI/PTMSI. The first/leftmost/most significant bit of the bit string contains bit b23 of the TMSI/PTMSI.
>>>>IMSI(response to IMSI paging)				NAS identity is IMSI
>>>>>Routing parameter	M		Bit string (10)	The "Routing parameter" bit string consists of DecimalToBinary [(IMSI div 10) mod 1000]. The first/leftmost bit of the bit string contains the most significant bit of the result.
>>>>IMSI(cause UE initiated event)				NAS identity is IMSI
>>>>>Routing parameter	M		Bit string (10)	The "Routing parameter" bit string consists of DecimalToBinary [(IMSI div 10) mod 1000]. The first/leftmost bit of the bit string contains the most significant bit of the result.
>>>>IMEI				NAS parameter is IMEI

IE/GROUP NAME	Presence	RANGE	IE Type and reference	Semantics description
>>>>Routing parameter	M		Bit string (10)	The "Routing parameter" bit string consists of DecimalToBinary [(IMEI div 10) mod 1000]. The first/leftmost bit of the bit string contains the most significant bit of the result.
>>>>Spare 1			Bit string (10)	This choice shall not be used in this version
>>>>Spare 2			Bit string (10)	This choice shall not be used in this version
>>>ANSI-41			Bit string (14)	All bits shall be set to 0
>Later			Bit string(15)	This bit string shall not be sent by mobiles that are compliant to this version of the protocol.

9.2.5 RANAP Message

RANAP Message IE contains the transferred RANAP message.

IE/GROUP NAME	PRESENCE	RANGE	IE Type and	Semantics Description
RANAP Message			OCTET STRING	

9.2.6 CN Domain Indicator

Indicates the CN domain from which the message originates or to which the message is sent.

IE/Group Name	Presence	Range	IE type and reference	Semantics description
CN Domain Indicator	M		ENUMERATED (CS domain)	

9.2.7 Cause

Cause IE indicates the reason for a particular error event for the RUA protocol.

IE/Group Name	Presence	Range	IE Type and Reference	Semantics Description
CHOICE Cause Group				
>Radio Network Layer				
>>Radio Network Layer Cause	M		ENUMERATED (Normal, Connect failed, Network release, Unspecified,,)	
>Transport Layer				
>>Transport Layer Cause	M		ENUMERATED (Transport Resource Unavailable, Unspecified,)	
>Protocol				
>>Protocol Cause	M		ENUMERATED (Transfer Syntax Error, Abstract Syntax Error (Reject), Abstract Syntax Error (Ignore and Notify), Message not Compatible with Receiver State, Semantic Error, Unspecified, Abstract Syntax Error (Falsely Constructed Message),)	
>Misc				
>>Misc Cause	M		ENUMERATED (Processing Overload, Hardware Failure, O&M Intervention, Unspecified,)	

The meaning of the different cause values is described in the following table. Cause values for information 'not valid' indicates that the information is not valid in the context that it was received.

Radio Network Layer cause	Meaning		
Normal	No error has occurred		
Connect failed	Connect attempt failed		
Network release	Connection released by network		
Unspecified	Sent when none of the above cause values applies but still the		
	cause is Radio Network layer related.		

Transport Network Layer cause	Meaning
Transport resource unavailable	The required transport resources are not available.
Unspecified	Sent when none of the above cause values applies but still the cause is Transport Network layer related.

Protocol cause	Meaning

Abstract Syntax Error (Reject)	The received message included an abstract syntax error and
	the concerned criticality indicated "reject".
Abstract Syntax Error (Ignore and	The received message included an abstract syntax error and
Notify)	the concerned criticality indicated "ignore and notify".
Abstract syntax error (falsely	The received message contained IEs in wrong order or with
constructed message)	too many occurrences.
Message not Compatible with	The received message was not compatible with the receiver
Receiver State	state.
Semantic Error	The received message included a semantic error.
Transfer Syntax Error	The received message included a transfer syntax error.
Unspecified	Sent when none of the above cause values applies but still
	the cause is protocol related.

Miscellaneous cause	Meaning		
Processing Overload	Control processing overload.		
Hardware Failure	HNB hardware failure.		
O&M Intervention	Operation and Maintenance intervention related to HNB.		
Unspecified	Sent when none of the above cause values applies and the cause is not related to any of the categories Radio Network Layer, Transport Network Layer or Protocol.		

9.2.8 Criticality Diagnostics

The *Criticality Diagnostics* IE is sent by the RNC or the CN when parts of a received message have not been comprehended or were missing, or if the message contained logical errors. When applicable, it contains information about which IEs were not comprehended or were missing.

IE/Group Name	Presence	Range	IE type and reference	Semantics description
Criticality Diagnostics				
>Procedure Code	0		INTEGER (0255)	Procedure Code is to be used if Criticality Diagnostics is part of Error Indication procedure, and not within the response message of the same procedure that caused the error
>Triggering Message	0		ENUMERATED (initiating message, successful outcome, unsuccessful outcome)	The Triggering Message is used only if the Criticality Diagnostics is part of Error Indication procedure.
>Procedure Criticality	0		ENUMERATED(reject, ignore, notify)	This Procedure Criticality is used for reporting the Criticality of the Triggering message (Procedure).
Information Element Criticality Diagnostics		0 to <maxnr OfErrors ></maxnr 		
>IE Criticality	M		ENUMERATED(reject, ignore, notify)	The IE Criticality is used for reporting the criticality of the triggering IE. The value 'ignore' shall not be used.
>IE ID	М		INTEGER (065535)	The IE Id of the not understood or missing

IE/Group Name	Presence	Range	IE type and reference	Semantics description
Criticality Diagnostics				
				IE
>Type of Error	M		ENUMERATED(not understood, missing,)	

Range bound	Explanation	
maxNrOfErrors	Maximum no. of IE errors allowed to be reported with a single	
	message. The value for maxNrOfErrors is 256.	

9.2.9 CSG Membership Status

This element indicates the Membership status of the UE to a particular CSG.

IE/Group Name	Presence	Range	IE type and reference	Semantics description
CSG Membership Status	M		ENUMERATED	
			(member, non-	
			member,)	

9.3 Message and Information Element Abstract Syntax (with ASN.1)

9.3.0 General

RUA ASN.1 definition conforms with ITU-T Rec. X.680 [7] and ITU-T Rec. X.681 [8].

The ASN.1 definition specifies the structure and content of RUA messages. RUA messages can contain any IEs specified in the object set definitions for that message without the order or number of occurrence being restricted by ASN.1. However, for this version of the standard, a sending entity shall construct a RUA message according to the PDU definitions module and with the following additional rules (Note that in the following IE means an IE in the object set with an explicit id. If one IE needed to appear more than once in one object set, then the different occurrences have different IE ids):

- IEs shall be ordered (in an IE container) in the order they appear in object set definitions.
- Object set definitions specify how many times IEs may appear. An IE shall appear exactly once if the presence field in an object has value "mandatory". An IE may appear at most once if the presence field in an object has value "optional" or "conditional". If in a tabular format there is multiplicity specified for an IE (i.e. an IE list) then in the corresponding ASN.1 definition the list definition is separated into two parts. The first part defines an IE container list where the list elements reside. The second part defines list elements. The IE container list appears as an IE of its own. For this version of the standard an IE container list may contain only one kind of list elements.

If a RUA message that is not constructed as defined above is received, this shall be considered as Abstract Syntax Error, and the message shall be handled as defined for Abstract Syntax error in subclause 10.3.6.

9.3.1 Usage of private message mechanism for non-standard use

The private message mechanism for non-standard use may be used:

- for special operator- (and/or vendor) specific features considered not to be part of the basic functionality, i.e. the functionality required for a complete and high-quality specification in order to guarantee multivendor interoperability;
- by vendors for research purposes, e.g. to implement and evaluate new algorithms/features before such features are proposed for standardisation.

The private message mechanism shall not be used for basic functionality. Such functionality shall be standardised.

9.3.2 Elementary Procedure Definitions

```
itu-t (0) identified-organization (4) etsi (0) mobileDomain (0)
umts-Access (20) modules (3) rua(5) version1 (1) rUA-PDU-Descriptions (0)}
DEFINITIONS AUTOMATIC TAGS ::=
BEGIN
__ ******************
-- IE parameter types from other modules.
__ **********************
IMPORTS
   Criticality,
   ProcedureCode
FROM RUA-CommonDataTypes
   Connect,
   DirectTransfer,
   Disconnect,
   ConnectionlessTransfer,
   ErrorIndication,
   PrivateMessage
FROM RUA-PDU-Contents
   id-Connect,
   id-DirectTransfer,
   id-Disconnect,
   id-ConnectionlessTransfer,
   id-ErrorIndication,
   id-privateMessage
FROM RUA-Constants;
    ******************
-- Interface Elementary Procedure Class
__ *********************
RUA-ELEMENTARY-PROCEDURE ::= CLASS {
   &InitiatingMessage
   &SuccessfulOutcome
                            OPTIONAL,
   &UnsuccessfulOutcome
                            OPTIONAL,
   &procedureCode
                            ProcedureCode
                                          UNIOUE,
   &criticality
                                          DEFAULT ignore
                            Criticality
WITH SYNTAX {
                            &InitiatingMessage
   INITIATING MESSAGE
                            &SuccessfulOutcome]
   [SUCCESSFUL OUTCOME
   [UNSUCCESSFUL OUTCOME
                            &UnsuccessfulOutcome]
   PROCEDURE CODE
                            &procedureCode
                            &criticality]
   [CRITICALITY
```

```
Interface PDU definitions
RUA-PDU ::= CHOICE {
   initiatingMessage
                          InitiatingMessage,
   successfulOutcome
                          SuccessfulOutcome,
                          UnsuccessfulOutcome,
   unsuccessfulOutcome
InitiatingMessage ::= SEQUENCE
   procedureCode RUA-ELEMENTARY-PROCEDURE.&procedureCode
                                                            ({RUA-ELEMENTARY-PROCEDURES}),
   criticality
                  RUA-ELEMENTARY-PROCEDURE.&criticality
                                                            ({RUA-ELEMENTARY-PROCEDURES}{@procedureCode}),
                  RUA-ELEMENTARY-PROCEDURE. &InitiatingMessage ({RUA-ELEMENTARY-PROCEDURES}{@procedureCode})
   value
SuccessfulOutcome ::= SEQUENCE {
   procedureCode RUA-ELEMENTARY-PROCEDURE.&procedureCode
                                                            ({RUA-ELEMENTARY-PROCEDURES}),
                                                            ({RUA-ELEMENTARY-PROCEDURES}{@procedureCode}),
   criticality
                  RUA-ELEMENTARY-PROCEDURE.&criticality
   value
                  RUA-ELEMENTARY-PROCEDURE. & Successful Outcome ({RUA-ELEMENTARY-PROCEDURES}{@procedureCode})
UnsuccessfulOutcome ::= SEQUENCE {
   procedureCode RUA-ELEMENTARY-PROCEDURE.&procedureCode
                                                               ({RUA-ELEMENTARY-PROCEDURES}),
                                                               ({RUA-ELEMENTARY-PROCEDURES}{@procedureCode}),
   criticality
                  RUA-ELEMENTARY-PROCEDURE.&criticality
                  RUA-ELEMENTARY-PROCEDURE.&UnsuccessfulOutcome
                                                               ({RUA-ELEMENTARY-PROCEDURES}{@procedureCode})
   value
       -- Interface Elementary Procedure List
RUA-ELEMENTARY-PROCEDURES RUA-ELEMENTARY-PROCEDURE ::= {
   RUA-ELEMENTARY-PROCEDURES-CLASS-1
   RUA-ELEMENTARY-PROCEDURES-CLASS-2
RUA-ELEMENTARY-PROCEDURES-CLASS-1 RUA-ELEMENTARY-PROCEDURE ::=
RUA-ELEMENTARY-PROCEDURES-CLASS-2 RUA-ELEMENTARY-PROCEDURE ::= {
   connectionRequest
   directTransfer |
```

END

```
disconnectRequest
    connectionlessTransfer
    errorIndication |
    privateMessage,
     ******************
-- Interface Elementary Procedures
connectionRequest RUA-ELEMENTARY-PROCEDURE ::= {
    INITIATING MESSAGE
                           Connect
                           id-Connect
    PROCEDURE CODE
    CRITICALITY
                           ignore
directTransfer RUA-ELEMENTARY-PROCEDURE ::= {
    INITIATING MESSAGE
                           DirectTransfer
    PROCEDURE CODE
                           id-DirectTransfer
    CRITICALITY
                           ignore
disconnectRequest RUA-ELEMENTARY-PROCEDURE ::= {
    INITIATING MESSAGE
                           Disconnect
    PROCEDURE CODE
                           id-Disconnect
    CRITICALITY
                           ignore
connectionlessTransfer RUA-ELEMENTARY-PROCEDURE ::= {
    INITIATING MESSAGE
                           ConnectionlessTransfer
    PROCEDURE CODE
                           id-ConnectionlessTransfer
    CRITICALITY
                           ignore
errorIndication RUA-ELEMENTARY-PROCEDURE ::= {
                           ErrorIndication
    INITIATING MESSAGE
                           id-ErrorIndication
    PROCEDURE CODE
    CRITICALITY
                           ignore
privateMessage RUA-ELEMENTARY-PROCEDURE ::= {
    INITIATING MESSAGE
                           PrivateMessage
    PROCEDURE CODE
                           id-privateMessage
    CRITICALITY
                           ignore
```

9.3.3 PDU definitions

```
__ ********************
-- PDU definitions for RUA.
__ *******************
RUA-PDU-Contents {
itu-t (0) identified-organization (4) etsi (0) mobileDomain (0)
umts-Access (20) modules (3) rua(5) version1 (1) rUA-PDU-Contents (1) }
DEFINITIONS AUTOMATIC TAGS ::=
BEGIN
    *****
-- IE parameter types from other modules.
__ *******************
IMPORTS
   CriticalityDiagnostics,
   Context-ID,
   CN-DomainIndicator,
   CSGMembershipStatus,
   IntraDomainNasNodeSelector,
   RANAP-Message,
   Establishment-Cause
FROM RUA-IEs
   ProtocolExtensionContainer{},
   ProtocolIE-ContainerList{},
   ProtocolIE-Container{},
   ProtocolIE-Single-Container{},
   PrivateIE-Container{},
   RUA-PRIVATE-IES,
   RUA-PROTOCOL-EXTENSION,
   RUA-PROTOCOL-IES
FROM RUA-Containers
   id-Cause,
   id-CriticalityDiagnostics,
   id-Context-ID,
   id-CN-DomainIndicator,
   id-CSGMembershipStatus,
   id-RANAP-Message,
   id-IntraDomainNasNodeSelector,
```

```
id-Establishment-Cause
FROM RUA-Constants;
__ *********************
-- Connect
__ ***********************************
Connect ::= SEQUENCE {
   protocolIEs
                     ProtocolIE-Container
                                               {ConnectIEs} },
   protocolExtensions ProtocolExtensionContainer { {ConnectExtensions} } OPTIONAL,
ConnectIEs RUA-PROTOCOL-IES ::= {
     ID id-CN-DomainIndicator
                                       CRITICALITY reject TYPE CN-DomainIndicator
                                                                                        PRESENCE mandatory
     ID id-Context-ID
                                       CRITICALITY reject TYPE Context-ID
                                                                                        PRESENCE mandatory }
     ID id-IntraDomainNasNodeSelector
                                       CRITICALITY ignore TYPE IntraDomainNasNodeSelector PRESENCE optional }
                                                                                        PRESENCE mandatory }
     ID id-Establishment-Cause
                                       CRITICALITY reject TYPE Establishment-Cause
                                       CRITICALITY reject TYPE RANAP-Message
                                                                                        PRESENCE mandatory },
   { ID id-RANAP-Message
   . . .
ConnectExtensions RUA-PROTOCOL-EXTENSION ::= {
   { ID id-CSGMembershipStatus
                                CRITICALITY ignore
                                                     EXTENSION CSGMembershipStatus
                                                                                      PRESENCE optional },
__ *******************************
-- Direct Transfer
DirectTransfer ::= SEQUENCE {
                     ProtocolIE-Container
                                               {DirectTransferIEs} },
   protocolIEs
   protocolExtensions ProtocolExtensionContainer { {DirectTransferExtensions} }
                                                                           OPTIONAL,
DirectTransferIEs RUA-PROTOCOL-IES ::= {
     ID id-CN-DomainIndicator
                                       CRITICALITY reject TYPE CN-DomainIndicator
                                                                                  PRESENCE mandatory
     ID id-Context-ID
                                       CRITICALITY reject TYPE Context-ID
                                                                                  PRESENCE mandatory }
   { ID id-RANAP-Message
                                       CRITICALITY reject TYPE RANAP-Message
                                                                                  PRESENCE mandatory },
   . . .
DirectTransferExtensions RUA-PROTOCOL-EXTENSION ::= {
   . . .
```

```
__ ********************
-- Disconnect
Disconnect ::= SEQUENCE {
                                               {DisconnectIEs} },
   protocolIEs
                     ProtocolIE-Container
   protocolExtensions ProtocolExtensionContainer { {DisconnectExtensions} } OPTIONAL,
DisconnectIEs RUA-PROTOCOL-IES ::= {
     ID id-CN-DomainIndicator
                                       CRITICALITY reject TYPE CN-DomainIndicator
                                                                                  PRESENCE mandatory
     ID id-Context-ID
                                       CRITICALITY reject TYPE Context-ID
                                                                                  PRESENCE mandatory
     ID id-Cause
                                       CRITICALITY reject TYPE Cause
                                                                                  PRESENCE mandatory
    { ID id-RANAP-Message
                                       CRITICALITY reject TYPE RANAP-Message
                                                                                  PRESENCE conditional },
   -- RANAP message shall be included if Cause value is "normal"
DisconnectExtensions RUA-PROTOCOL-EXTENSION ::= {
-- Connectionless Transfer
__ *********************
ConnectionlessTransfer ::= SEQUENCE {
   protocolIEs
                ProtocolIE-Container
                                               {ConnectionlessTransferIEs} },
   protocolExtensions ProtocolExtensionContainer { {ConnectionlessTransferExtensions} }
                                                                                  OPTIONAL,
ConnectionlessTransferIEs RUA-PROTOCOL-IES ::= {
   { ID id-RANAP-Message
                                       CRITICALITY reject TYPE RANAP-Message
                                                                                  PRESENCE mandatory },
ConnectionlessTransferExtensions RUA-PROTOCOL-EXTENSION ::= {
__ **********************
```

```
-- ERROR INDICATION
__ *********************
ErrorIndication ::= SEQUENCE {
   protocolIEs ProtocolIE-Container
                                          { {ErrorIndicationIEs} },
   protocolExtensions ProtocolExtensionContainer { {ErrorIndicationExtensions} } OPTIONAL,
ErrorIndicationIEs RUA-PROTOCOL-IES ::= {
    ID id-Cause
                                CRITICALITY ignore TYPE Cause
                                                                           PRESENCE mandatory } |
   { ID id-CriticalityDiagnostics
                                CRITICALITY ignore TYPE CriticalityDiagnostics
                                                                           PRESENCE optional },
ErrorIndicationExtensions RUA-PROTOCOL-EXTENSION ::= {
  *****************
-- PRIVATE MESSAGE
  ****************
PrivateMessage ::= SEQUENCE {
             PrivateIE-Container {{PrivateMessage-IEs}},
   privateIEs
PrivateMessage-IEs RUA-PRIVATE-IES ::= {
END
```

9.3.4 Information Element definitions

```
DEFINITIONS AUTOMATIC TAGS ::=
BEGIN
IMPORTS
    maxNrOfErrors
FROM RUA-Constants
    Criticality,
    ProcedureCode,
    ProtocolIE-ID,
    TriggeringMessage
FROM RUA-CommonDataTypes
    ProtocolExtensionContainer{},
    RUA-PROTOCOL-EXTENSION
FROM RUA-Containers;
CN-DomainIndicator ::= ENUMERATED {
    cs-domain,
    ps-domain
CSGMembershipStatus ::= ENUMERATED {
    member,
    non-member,
Establishment-Cause
                        ::= ENUMERATED {
                            emergency-call,
                            normal-call,
Context-ID ::= BIT STRING (SIZE(24))
IntraDomainNasNodeSelector ::=
                                                SEQUENCE {
    version
                                                     CHOICE {
       release99
                                                         SEQUENCE {
                                                             CHOICE {
            cn-Type
                gsm-Map-IDNNS
                                                                Gsm-map-IDNNS,
                ansi-41-IDNNS
                                                                Ansi-41-IDNNS
       later
                                                         SEQUENCE {
            futurecoding
                                                            BIT STRING (SIZE (15))
```

```
Gsm-map-IDNNS ::=
                                        SEQUENCE {
   routingbasis
                                                CHOICE {
       localPTMSI
                                                    SEQUENCE {
           routingparameter
                                                       RoutingParameter
       tMSIofsamePLMN
                                                    SEOUENCE {
           routingparameter
                                                       RoutingParameter
       tMSIofdifferentPLMN
                                                    SEQUENCE {
           routingparameter
                                                       RoutingParameter
       iMSIresponsetopaging
                                                    SEQUENCE {
           routingparameter
                                                       RoutingParameter
       iMSIcauseUEinitiatedEvent
                                                    SEQUENCE {
                                                       RoutingParameter
           routingparameter
       iMEI
                                                    SEQUENCE {
           routingparameter
                                                       RoutingParameter
       },
                                                    SEQUENCE {
       spare2
           routingparameter
                                                       RoutingParameter
       spare1
                                                    SEQUENCE {
           routingparameter
                                                       RoutingParameter
    -- dummy is not used in this version of the specification and
    -- it should be ignored by the receiver.
   dummy
                                        BOOLEAN
Ansi-41-IDNNS ::=
                         BIT STRING (SIZE (14))
RANAP-Message ::=
                         OCTET STRING
RoutingParameter ::=
                         BIT STRING (SIZE (10))
  *****************
-- Cause IE
  *****************
Cause ::= CHOICE {
   radioNetwork
                          CauseRadioNetwork,
   transport
                          CauseTransport,
   protocol
                          CauseProtocol,
   misc
                          CauseMisc,
    . . .
```

```
CauseRadioNetwork ::= ENUMERATED {
   normal.
    connect-failed,
    network-release,
    unspecified,
    . . .
CauseTransport ::= ENUMERATED {
    transport-resource-unavailable,
    unspecified,
    . . .
CauseProtocol ::= ENUMERATED {
    transfer-syntax-error,
    abstract-syntax-error-reject,
    abstract-syntax-error-ignore-and-notify,
    message-not-compatible-with-receiver-state,
    semantic-error,
    unspecified,
    abstract-syntax-error-falsely-constructed-message,
CauseMisc ::= ENUMERATED {
    processing-overload,
    hardware-failure,
    o-and-m-intervention,
    unspecified,
    . . .
-- CriticalityDiagnostics
  CriticalityDiagnostics ::= SEQUENCE {
    procedureCode
                               ProcedureCode
                                                                                                  OPTIONAL,
    triggeringMessage
                               TriggeringMessage
                                                                                                  OPTIONAL,
    procedureCriticality
                               Criticality
                                                                                                  OPTIONAL,
    iEsCriticalityDiagnostics
                               CriticalityDiagnostics-IE-List
                                                                                                  OPTIONAL,
    iE-Extensions
                               ProtocolExtensionContainer { {CriticalityDiagnostics-ExtIEs} }
                                                                                                  OPTIONAL,
CriticalityDiagnostics-IE-List ::= SEQUENCE (SIZE (1..maxNrOfErrors)) OF
    SEQUENCE {
                               Criticality,
       iECriticality
       iE-ID
                               ProtocolIE-ID,
       typeOfError
                               TypeOfError,
       iE-Extensions
                               ProtocolExtensionContainer { {CriticalityDiagnostics-IE-List-ExtIEs} } OPTIONAL,
```

9.3.5 Common definitions

```
__ ********************
-- Common definitions
__ *********************
RUA-CommonDataTypes {
itu-t (0) identified-organization (4) etsi (0) mobileDomain (0)
umts-Access (20) modules (3) rua(5) version1 (1) rUA-CommonDataTypes (3) }
DEFINITIONS AUTOMATIC TAGS ::=
BEGIN
  ******************
-- Extension constants
__ ********************
maxPrivateIEs
                                 INTEGER ::= 65535
maxProtocolExtensions
                                 INTEGER ::= 65535
maxProtocolIEs
                                 INTEGER ::= 65535
__ *******************************
-- Common Data Types
__ *********************
Criticality ::= ENUMERATED { reject, ignore, notify }
```

9.3.6 Constant definitions

```
__ *********************
-- Constant definitions
RUA-Constants {
itu-t (0) identified-organization (4) etsi (0) mobileDomain (0)
umts-Access (20) modules (3) rua(5) version1 (1) rUA-Constants (4) }
DEFINITIONS AUTOMATIC TAGS ::=
BEGIN
IMPORTS
   ProcedureCode,
   ProtocolIE-ID
FROM RUA-CommonDataTypes;
__ *********************
-- Elementary Procedures
id-Connect
                              ProcedureCode ::= 1
id-DirectTransfer
                              ProcedureCode ::= 2
id-Disconnect
                              ProcedureCode ::= 3
id-ConnectionlessTransfer
                              ProcedureCode ::= 4
id-ErrorIndication
                              ProcedureCode ::= 5
id-privateMessage
                              ProcedureCode ::= 6
__ **********************
```

```
-- Lists
__ ********************
                           INTEGER ::= 256
__ *********************
-- IEs
__ *******************
id-Cause
                                     ProtocolIE-ID ::= 1
id-CriticalityDiagnostics
                                     ProtocolIE-ID ::= 2
id-Context-ID
                                     ProtocolIE-ID ::= 3
id-RANAP-Message
                                     ProtocolIE-ID ::= 4
id-IntraDomainNasNodeSelector
                                     ProtocolIE-ID ::= 5
id-Establishment-Cause
                                     ProtocolIE-ID ::= 6
id-CN-DomainIndicator
                                     ProtocolIE-ID ::= 7
id-CSGMembershipStatus
                                     ProtocolIE-ID ::= 9
```

END

9.3.7 Container definitions

```
__ *********************
-- Container definitions
__ *******************************
RUA-Containers {
itu-t (0) identified-organization (4) etsi (0) mobileDomain (0)
umts-Access (20) modules (3) rua(5) version1 (1) rUA-Containers (5) }
DEFINITIONS AUTOMATIC TAGS ::=
BEGIN
   ***************
-- IE parameter types from other modules.
__ *********************
IMPORTS
   Criticality,
   Presence,
  PrivateIE-ID,
   ProtocolIE-ID,
```

```
maxPrivateIEs,
   maxProtocolExtensions,
   maxProtocolIEs
FROM RUA-CommonDataTypes;
__ ********************
-- Class Definition for Private IEs
__ *********************
RUA-PRIVATE-IES ::= CLASS {
   &id
                   PrivateIE-ID,
   &criticality
                   Criticality,
   &Value,
   &presence
                   Presence
WITH SYNTAX {
                   &id
   CRITICALITY
                   &criticality
   TYPE
                   &Value
   PRESENCE
                   &presence
    *****************
-- Class Definition for Protocol IEs
RUA-PROTOCOL-IES ::= CLASS {
                   ProtocolIE-ID
                                   UNIQUE,
   &criticality
                   Criticality,
   &Value,
   &presence
                   Presence
WITH SYNTAX {
                   &id
   ID
   CRITICALITY
                   &criticality
   TYPE
                   &Value
   PRESENCE
                   &presence
    *****************
-- Class Definition for Protocol Extensions
__ ********************************
RUA-PROTOCOL-EXTENSION ::= CLASS {
                   ProtocolIE-ID UNIQUE,
   &criticality
                   Criticality,
   &Extension,
```

```
Presence
   &presence
WITH SYNTAX {
   ID
                     &id
   CRITICALITY
                     &criticality
   EXTENSION
                     &Extension
   PRESENCE
                     &presence
      ***************
-- Container for Protocol IEs
__ **********************
ProtocolIE-Container {RUA-PROTOCOL-IES : IEsSetParam} ::=
   SEQUENCE (SIZE (0..maxProtocolIEs)) OF
      ProtocolIE-Field {{IEsSetParam}}
ProtocolIE-Single-Container {RUA-PROTOCOL-IES : IESSetParam} ::=
   ProtocolIE-Field {{IEsSetParam}}
ProtocolIE-Field {RUA-PROTOCOL-IES : IEsSetParam} ::= SEQUENCE {
                                                     ({IEsSetParam}),
                    RUA-PROTOCOL-IES.&id
   criticality
                     RUA-PROTOCOL-IES.&criticality
                                                     ({IEsSetParam}{@id}),
                                                     ({IEsSetParam}{@id})
   value
                     RUA-PROTOCOL-IES.&Value
        ***************
-- Container Lists for Protocol IE Containers
__ ********************************
ProtocolIE-ContainerList {INTEGER : lowerBound, INTEGER : upperBound, RUA-PROTOCOL-IES : IEsSetParam} ::=
   SEQUENCE (SIZE (lowerBound..upperBound)) OF
      ProtocolIE-Container {{IEsSetParam}}
  *****************
  Container for Protocol Extensions
ProtocolExtensionContainer {RUA-PROTOCOL-EXTENSION : ExtensionSetParam} ::=
   SEOUENCE (SIZE (1..maxProtocolExtensions)) OF
       ProtocolExtensionField {{ExtensionSetParam}}
ProtocolExtensionField {RUA-PROTOCOL-EXTENSION : ExtensionSetParam} ::= SEQUENCE {
                                                         ({ExtensionSetParam}),
                    RUA-PROTOCOL-EXTENSION.&id
                                                         ({ExtensionSetParam}{@id}),
   criticality
                     RUA-PROTOCOL-EXTENSION.&criticality
   extensionValue
                     RUA-PROTOCOL-EXTENSION. & Extension
                                                         ({ExtensionSetParam}{@id})
```

END

9.4 Message transfer syntax

RUA shall use the ASN.1 Basic Packed Encoding Rules (BASIC-PER) Aligned Variant as transfer syntax as specified in ref. ITU-T Rec. X.691 [6].

Handling of unknown, unforeseen, and erroneous protocol data

10.1 General

Protocol Error cases can be divided into three classes:

- Transfer Syntax Error;
- Abstract Syntax Error;
- Logical Error.

Protocol errors can occur in the following functions within a receiving node:

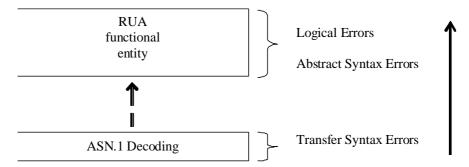


Figure 10: Protocol errors in RUA

The information stated in subclauses 10.2, 10.3 and 10.4, to be included in the message used when reporting an error, is what at minimum shall be included. Other optional information elements within the message may also be included, if available. This is also valid for the case when the reporting is done with a response message. The latter is an exception to what is stated in subclause 4.1.

10.2 Transfer Syntax Error

A Transfer Syntax Error occurs when the receiver is not able to decode the received physical message Transfer syntax errors are always detected in the process of ASN.1 decoding. If a Transfer Syntax Error occurs, the receiver should initiate Error Indication procedure with appropriate cause value for the Transfer Syntax protocol error.

10.3 Abstract Syntax Error

10.3.1 General

An Abstract Syntax Error occurs when the receiving functional RUA entity:

- 1. receives IEs or IE groups that cannot be understood (unknown IE id);
- 2. receives IEs for which the logical range is violated (e.g.: ASN.1 definition: 0 to 15, the logical range is 0 to 10 (values 11 to 15 are undefined), and 12 will be received; this case will be handled as an abstract syntax error using criticality information sent by the originator of the message);
- 3. does not receive IEs or IE groups but according to the specified presence of the concerning object, the IEs or IE groups should have been present in the received message;
- 4. receives IEs or IE groups that are defined to be part of that message in wrong order or with too many occurrences of the same IE or IE group;

5. receives IEs or IE groups but according to the conditional presence of the concerning object and the specified condition, the IEs or IE groups should not have been present in the received message.

Cases 1 and 2 (not comprehended IE/IE group) are handled based on received Criticality information. Case 3 (missing IE/IE group) is handled based on Criticality information and Presence information for the missing IE/IE group specified in the version of the specification used by the receiver. Case 4 (IEs or IE groups in wrong order or with too many occurrences) and Case 5 (erroneously present conditional IEs or IE groups) result in rejecting the procedure.

If an Abstract Syntax Error occurs, the receiver shall read the remaining message and shall then for each detected Abstract Syntax Error act according to the Criticality Information and Presence Information for the IE/IE group due to which Abstract Syntax Error occurred in accordance with subclauses 10.3.4 and 10.3.5. The handling of cases 4 and 5 is specified in subclause 10.3.6.

10.3.2 Criticality Information

In the RUA messages there is criticality information set for individual IEs and/or IE groups. This criticality information instructs the receiver how to act when receiving an IE or an IE group that is not comprehended i.e. the entire item (IE or IE group) which is not (fully or partially) comprehended shall be treated in accordance with its own criticality information as specified in subclause 10.3.4.

In addition, the criticality information is used in case of the missing IE/IE group abstract syntax error (see subclause 10.3.5).

The receiving node shall take different actions depending on the value of the Criticality Information. The three possible values of the Criticality Information for an IE/IE group are:

- Reject IE;
- Ignore IE and Notify Sender;
- Ignore IE.

The following rules restrict when a receiving entity may consider an IE, an IE group or an EP not comprehended (not implemented), and when action based on criticality information is applicable:

- 1. IE or IE group: When one new or modified IE or IE group is implemented for one EP from a standard version, then other new or modified IEs or IE groups specified for that EP in that standard version shall be considered comprehended by the receiving entity (some may still remain unsupported).
- 2. EP: The comprehension of different EPs within a standard version or between different standard versions is not mandated. Any EP that is not supported may be considered not comprehended, even if another EP from that standard version is comprehended, and action based on criticality shall be applied.

10.3.3 Presence Information

For many IEs/IE groups which are optional according to the ASN.1 transfer syntax, RUA specifies separately if the presence of these IEs/IE groups is optional or mandatory with respect to RNS application by means of the presence field of the concerning object of class RUA-PROTOCOL-IES, RUA-PROTOCOL-IES-PAIR, RUA-PROTOCOL-EXTENSION or RUA-PRIVATE-IES.

The presence field of the indicated classes supports three values:

- 1. Optional;
- 2. Conditional;
- 3. Mandatory.

If an IE/IE group is not included in a received message and the presence of the IE/IE group is mandatory or the presence is conditional and the condition is true according to the version of the specification used by the receiver, an abstract syntax error occurs due to a missing IE/IE group.

10.3.4 Not comprehended IE/IE group

10.3.4.1 Procedure Code

The receiving node shall treat the different types of received criticality information of the *Procedure Code* according to the following:

Reject IE:

- If a message is received with a *Procedure Code* marked with "*Reject IE*" which the receiving node does not comprehend, the receiving node shall reject the procedure using the Error Indication procedure.

Ignore IE and Notify Sender:

- If a message is received with a *Procedure Code* marked with "*Ignore IE and Notify Sender*" which the receiving node does not comprehend, the receiving node shall ignore the procedure and initiate the Error Indication procedure.

Ignore IE:

- If a message is received with a *Procedure Code* marked with "*Ignore IE*" which the receiving node does not comprehend, the receiving node shall ignore the procedure.

When using the Error Indication procedure to reject a procedure or to report an ignored procedure it shall include the *Procedure Code* IE, the *Triggering Message* IE, and the *Procedure Criticality* IE in the *Criticality Diagnostics* IE.

10.3.4.1A Type of Message

When the receiving node cannot decode the *Type of Message* IE, the Error Indication procedure shall be initiated with an appropriate cause value.

10.3.4.2 IEs other than the Procedure Code and Type of Message

The receiving node shall treat the different types of received criticality information of an IE/IE group other than the *Procedure Code* IE and *Type of Message* IE according to the following:

Reject IE:

- If a message *initiating* a procedure is received containing one or more IEs/IE groups marked with "*Reject IE*" which the receiving node does not comprehend; none of the functional requests of the message shall be executed. The receiving node shall reject the procedure and report the rejection of one or more IEs/IE groups using the message normally used to report unsuccessful outcome of the procedure. In case the information received in the initiating message was insufficient to determine a value for all IEs that are required to be present in the message used to report the unsuccessful outcome of the procedure, the receiving node shall instead terminate the procedure and initiate the Error Indication procedure.
- If a message *initiating* a procedure that does not have a message to report unsuccessful outcome is received containing one or more IEs/IE groups marked with "*Reject IE*" which the receiving node does not comprehend, the receiving node shall terminate the procedure and initiate the Error Indication procedure.
- If a *response* message is received containing one or more IEs marked with "*Reject IE*" which the receiving node does no comprehend, the receiving node shall consider the procedure as unsuccessfully terminated and initiate local error handling.

Ignore IE and Notify Sender:

- If a message *initiating* a procedure is received containing one or more Ies/IE groups marked with "*Ignore IE and Notify Sender*" which the receiving node does not comprehend, the receiving node shall ignore the content of the not comprehended IEs/IE groups, continue with the procedure as if the not comprehended IEs/IE groups were not received (except for the reporting) using the understood IEs/IE groups, and report in the response message of the procedure that one or more IEs/IE groups have been ignored. In case the information received in the initiating message was insufficient to determine a value for all IEs that are required to be present in the response message, the receiving node shall instead terminate the procedure and initiate the Error Indication procedure.
- if a message *initiating* a procedure that does not have a message to report the outcome of the procedure is received containing one or more IEs/IE groups marked with "*Ignore IE and Notify Sender*" which the receiving node does not comprehend, the receiving node shall ignore the content of the not comprehended IEs/IE groups, continue with the procedure as if the not comprehended IEs/IE groups were not received (except for the reporting) using the understood IEs/IE groups, and initiate the Error Indication procedure to report that one or more IEs/IE groups have been ignored.
- If a *response* message is received containing one or more IEs/IE groups marked with "*Ignore IE and Notify Sender*" which the receiving node does not comprehend, the receiving node shall ignore the content of the not comprehended IE/IE groups, continue with the procedure as if the not comprehended IEs/IE groups were not received (except for the reporting) using the understood IEs/IE groups and initiate the Error Indication procedure.

Ignore IE:

- If a message *initiating* a procedure is received containing one or more IEs/IE groups marked with "*Ignore IE*" which the receiving node does not comprehend, the receiving node shall ignore the content of the not comprehended IEs/IE groups and continue with the procedure as if the not comprehended IEs/IE groups were not received using only the understood IEs/IE groups.
- If a *response* message is received containing one or more IEs/IE groups marked with "*Ignore IE*" which the receiving node does not comprehend, the receiving node shall ignore the content of the not comprehended IEs/IE groups and continue with the procedure as if the not comprehended IEs/IE groups were not received using the understood IEs/IE groups.

When reporting not comprehended IEs/IE groups marked with "Reject IE" or "Ignore IE and Notify Sender" using a response message defined for the procedure, the Information Element Criticality Diagnostics IE shall be included in the Criticality Diagnostics IE for each reported IE/IE group.

When reporting not comprehended IEs/IE groups marked with "Reject IE" or "Ignore IE and Notify Sender" using the Error Indication procedure, the Procedure Code IE, the Triggering Message IE, Procedure Criticality IE, and the Information Element Criticality Diagnostics IE shall be included in the Criticality Diagnostics IE for each reported IE/IE group.

10.3.5 Missing IE or IE group

The receiving node shall treat the missing IE/IE group according to the criticality information for the missing IE/IE group in the received message specified in the version of the present document used by the receiver:

Reject IE:

- if a received message *initiating* a procedure is missing one or more IEs/IE groups with specified criticality "Reject IE"; none of the functional requests of the message shall be executed. The receiving node shall reject the procedure and report the missing IEs/IE groups using the message normally used to report unsuccessful outcome of the procedure. In case the information received in the initiating message was insufficient to determine a value for all IEs that are required to be present in the message used to report the unsuccessful outcome of the procedure, the receiving node shall instead terminate the procedure and initiate the Error Indication procedure.
- if a received message *initiating* a procedure that does not have a message to report unsuccessful outcome is missing one or more IEs/IE groups with specified criticality "*Reject IE*", the receiving node shall terminate the procedure and initiate the Error Indication procedure.
- if a received *response* message is missing one or more IEs/IE groups with specified criticality "*Reject IE*, the receiving node shall consider the procedure as unsuccessfully terminated and initiate local error handling.

Ignore IE and Notify Sender:

- if a received message *initiating* a procedure is missing one or more IEs/IE groups with specified criticality "Ignore IE and Notify Sender", the receiving node shall ignore that those IEs are missing and continue with the procedure based on the other IEs/IE groups present in the message and report in the response message of the procedure that one or more IEs/IE groups were missing. In case the information received in the initiating message was insufficient to determine a value for all IEs that are required to be present in the response message, the receiving node shall instead terminate the procedure and initiate the Error Indication procedure.
- if a received message *initiating* a procedure that does not have a message to report the outcome of the procedure is missing one or more IEs/IE groups with specified criticality "*Ignore IE and Notify Sender*", the receiving node shall ignore that those IEs are missing and continue with the procedure based on the other IEs/IE groups present in the message and initiate the Error Indication procedure to report that one or more IEs/IE groups were missing.
- if a received *response* message is missing one or more IEs/IE groups with specified criticality "*Ignore IE and Notify Sender*", the receiving node shall ignore that those IEs are missing and continue with the procedure based on the other IEs/IE groups present in the message and initiate the Error Indication procedure to report that one or more IEs/IE groups were missing.

Ignore IE:

- if a received message *initiating* a procedure is missing one or more IEs/IE groups with specified criticality "*Ignore IE*", the receiving node shall ignore that those IEs are missing and continue with the procedure based on the other IEs/IE groups present in the message.
- if a received *response* message is missing one or more IEs/IE groups with specified criticality "*Ignore IE*", the receiving node shall ignore that those IEs/IE groups are missing and continue with the procedure based on the other IEs/IE groups present in the message.

When reporting missing IEs/IE groups with specified criticality "Reject IE" or "Ignore IE and Notify Sender" using a response message defined for the procedure, the Information Element Criticality Diagnostics IE shall be included in the Criticality Diagnostics IE for each reported IE/IE group.

When reporting missing IEs/IE groups with specified criticality "Reject IE" or "Ignore IE and Notify Sender" using the Error Indication procedure, the Procedure Code IE, the Triggering Message IE, Procedure Criticality IE, and the Information Element Criticality Diagnostics IE shall be included in the Criticality Diagnostics IE for each reported IE/IE group.

10.3.6 IEs or IE groups received in wrong order or with too many occurrences or erroneously present

If a message with IEs or IE groups in wrong order or with too many occurrences is received or if IEs or IE groups with a conditional presence are present when the condition is not met (i.e. erroneously present), the receiving node shall behave according to the following:

- If a message initiating a procedure is received containing IEs or IE groups in wrong order or with too many occurrences or erroneously present, none of the functional requests of the message shall be executed. The receiving node shall reject the procedure and report the cause value "Abstract Syntax Error (Falsely Constructed Message)" using the message normally used to report unsuccessful outcome of the procedure. In case the information received in the initiating message was insufficient to determine a value for all IEs that are required to be present in the message used to report the unsuccessful outcome of the procedure, the receiving node shall instead terminate the procedure and initiate the Error Indication procedure.
- If a message *initiating* a procedure that does not have a message to report unsuccessful outcome is received containing IEs or IE groups in wrong order or with too many occurrences or erroneously present, the receiving node shall terminate the procedure and initiate the Error Indication procedure, and use cause value "Abstract Syntax Error (Falsely Constructed Message)".
- If a *response* message is received containing IEs or IE groups in wrong order or with too many occurrences or erroneously present, the receiving node shall consider the procedure as unsuccessfully terminated and initiate local error handling.

When determining the correct order only the IEs specified in the specification version used by the receiver shall be considered.

10.4 Logical Error

Logical error situations occur when a message is comprehended correctly, but the information contained within the message is not valid (i.e. semantic error), or describes a procedure which is not compatible with the state of the receiver. In these conditions, the following behaviour shall be performed (unless otherwise specified) as defined by the class of the elementary procedure, irrespective of the criticality information of the IE's/IE groups containing the erroneous values.

Class 1:

Where the logical error occurs in a request message of a class 1 procedure, and the procedure has a message to report this unsuccessful outcome, this message shall be sent with an appropriate cause value. Typical cause values are:

- Semantic Error;
- Message not compatible with receiver state.

Where the logical error is contained in a request message of a class 1 procedure, and the procedure does not have a message to report this unsuccessful outcome, the procedure shall be terminated and the Error Indication procedure shall be initiated with an appropriate cause value. The *Procedure Code* IE and the *Triggering Message* IE within the *Criticality Diagnostics* IE shall then be included in order to identify the message containing the logical error.

Where the logical error exists in a response message of a class 1 procedure, the procedure shall be considered as unsuccessfully terminated and local error handling shall be initiated.

Class 2:

Where the logical error occurs in a message of a class 2 procedure, the procedure shall be terminated and the Error Indication procedure shall be initiated with an appropriate cause value. The *Procedure Code* IE and the *Triggering Message* IE within the *Criticality Diagnostics* IE shall then be included in order to identify the message containing the logical error.

10.5 Exceptions

The error handling for all the cases described hereafter shall take precedence over any other error handling described in the other subclauses of clause 10.

- If any type of error (Transfer Syntax Error, Abstract Syntax Error or Logical Error) is detected in the ERROR INDICATION message, it shall not trigger the Error Indication procedure in the receiving Node but local error handling.
- In case a response message or Error Indication message needs to be returned, but the information necessary to determine the receiver of that message is missing, the procedure shall be considered as unsuccessfully terminated and local error handling shall be initiated.
- If an error that terminates a procedure occurs, the returned cause value shall reflect the error that caused the termination of the procedure even if one or more abstract syntax errors with criticality "ignore and notify" have earlier occurred within the same procedure.

Annex A (informative): Change History

TSG#	TSG Doc.	CR	Rev	Subject/Comment	New
2008-12	RP-080833			Approved at TSG-RAN#42 and placed under change control	8.0.0
2009-01				Editorial corrections, including spec number shown on cover	8.0.1
43	RP-090244	0001		Add Object Identifier for RUA ASN.1	8.1.0
43	RP-090081	0004	1	Clarification on Uniqueness of Context ID	8.1.0
43	RP-090082	0007	2	Adding the definitaion of Iuh Signalling Connection	8.1.0
43	RP-090244	8000		Correction of IE presence in ASN.1	8.1.0
43	RP-090244	0009		Clarification of operation of RUA disconnect	8.1.0
46				Raised to version 9.0.0	9.0.0
46	RP-091191	0020	1	RUA enhancement to handle inbound Mobility	9.0.0
46	RP-091191	0021	2	CSG Membership signalling during UE implicit registration	9.0.0
47	RP-100230	0023	1	Minor corrections for RUA	9.1.0
48	RP-100595	0029	1	Some Clarifications on RUA Direct Transfer	9.2.0
49	RP-100909	0030	1	Add missing cause value descriptions	9.3.0
03/2011				Raised to version 10.0.0	10.0.0
SP-49	SP-100629			Clarification on the use of References (TS 21.801 CR#0030)	10.0.0
51	RP-110231	0033	1	RUA Connect Message for Enhanced H2H Mobility	10.0.0
52	RP-110684	0034	1	Correction of References	10.1.0
52	RP-110689	0035	1	IDNNS usage in the CONNECT message	10.1.0
52	RP-110689	0036	2	Clarification of usage of RUA DISCONNECT	10.1.0
53	RP-111192	0040	1	Remaining UE Context Issue during Mobility	10.2.0
09/2012				Update to Rel-11 version (MCC)	11.0.0
58	RP-121737	0041		Editorial and minor corrections	11.1.0

History

Document history						
V11.0.0	October 2012	Publication				
V11.1.0	January 2013	Publication				