
## ETSITS 125 419 V3.8.0 (2002-03)

Technical Specification

Universal Mobile Telecommunications System (UMTS); UTRAN lu interface: Service Area Broadcast Protocol (SABP) (3GPP TS 25.419 version 3.8.0 Release 1999)



# Reference RTS/TSGR-0325419UR8 Keywords UMTS

#### **ETSI**

650 Route des Lucioles F-06921 Sophia Antipolis Cedex - FRANCE

Tel.: +33 4 92 94 42 00 Fax: +33 4 93 65 47 16

Siret N° 348 623 562 00017 - NAF 742 C Association à but non lucratif enregistrée à la Sous-Préfecture de Grasse (06) N° 7803/88

#### Important notice

Individual copies of the present document can be downloaded from: <u>http://www.etsi.org</u>

The present document may be made available in more than one electronic version or in print. In any case of existing or perceived difference in contents between such versions, the reference version is the Portable Document Format (PDF). In case of dispute, the reference shall be the printing on ETSI printers of the PDF version kept on a specific network drive within ETSI Secretariat.

Users of the present document should be aware that the document may be subject to revision or change of status.

Information on the current status of this and other ETSI documents is available at

<a href="http://portal.etsi.org/tb/status/status.asp">http://portal.etsi.org/tb/status/status.asp</a></a>

If you find errors in the present document, send your comment to: <a href="mailto:editor@etsi.fr">editor@etsi.fr</a>

#### **Copyright Notification**

No part may be reproduced except as authorized by written permission. The copyright and the foregoing restriction extend to reproduction in all media.

© European Telecommunications Standards Institute 2002.
All rights reserved.

**DECT**<sup>TM</sup>, **PLUGTESTS**<sup>TM</sup> and **UMTS**<sup>TM</sup> are Trade Marks of ETSI registered for the benefit of its Members. **TIPHON**<sup>TM</sup> and the **TIPHON logo** are Trade Marks currently being registered by ETSI for the benefit of its Members. **3GPP**<sup>TM</sup> is a Trade Mark of ETSI registered for the benefit of its Members and of the 3GPP Organizational Partners.

## Intellectual Property Rights

IPRs essential or potentially essential to the present document may have been declared to ETSI. The information pertaining to these essential IPRs, if any, is publicly available for **ETSI members and non-members**, and can be found in ETSI SR 000 314: "Intellectual Property Rights (IPRs); Essential, or potentially Essential, IPRs notified to ETSI in respect of ETSI standards", which is available from the ETSI Secretariat. Latest updates are available on the ETSI Web server (http://webapp.etsi.org/IPR/home.asp).

Pursuant to the ETSI IPR Policy, no investigation, including IPR searches, has been carried out by ETSI. No guarantee can be given as to the existence of other IPRs not referenced in ETSI SR 000 314 (or the updates on the ETSI Web server) which are, or may be, or may become, essential to the present document.

#### **Foreword**

This Technical Specification (TS) has been produced by ETSI 3rd Generation Partnership Project (3GPP).

The present document may refer to technical specifications or reports using their 3GPP identities, UMTS identities or GSM identities. These should be interpreted as being references to the corresponding ETSI deliverables.

The cross reference between GSM, UMTS, 3GPP and ETSI identities can be found under www.etsi.org/key.

## Contents

Intell	lectual Property Rights	2
Forev	word	2
Forev	word	6
1	Scope	7
2	References	7
3	Definitions and abbreviations	7
3.1	Definitions	
3.2	Abbreviations	
4	General	Q
4.1	Procedure Specification Principles	
4.2	Forwards and Backwards Compatibility	
4.3	Specification Notations	
5	Services provided by SABP	9
6	Services expected from the Transport layer	9
7	Functions of SABP	
8	SABP Procedures	10
8.1	Elementary Procedures	
8.2	Write-Replace	
8.2.1	General	
8.2.2	Successful Operation	
8.2.3	Unsuccessful Operation	
8.2.4	Abnormal Conditions	12
8.3	Kill	12
8.3.1	General	12
8.3.2	Successful Operation	
8.3.3	Unsuccessful Operation	
8.3.4	Abnormal Conditions	
8.4	Load Status Enquiry	
8.4.1	General	
8.4.2 8.4.3	Successful Operation	
8.4.4	Unsuccessful Operation	
8.5	Message Status Query	
8.5.1	General	
8.5.2	Successful Operation	
8.5.3	Unsuccessful Operation	
8.5.4	Abnormal Conditions	
8.6	Reset	
8.6.1	General	
8.6.2	Successful Operation	16
8.6.3	Unsuccessful Operation	17
8.6.4	Abnormal Conditions	17
8.7	Restart Indication	
8.7.1	General	
8.7.2	Successful Operation	
8.7.3	Abnormal Conditions	
8.8	Failure Indication	
8.8.1	General	
8.8.2	Successful Operation	
8.8.3 8.9	Abnormal Conditions.	
0.7	Error Indication	19

8.9.1	General	19
8.9.2	Successful Operation	19
8.9.3	Abnormal Conditions	19
9	Elements for SABP Communication	19
9.1	Message Functional Definition and Content	19
9.1.1	General	19
9.1.2	Message Contents	20
9.1.2.	Presence	20
9.1.2.	.2 Criticality	20
9.1.2.	2.3 Range	20
9.1.2.	.4 Assigned Criticality	20
9.1.3	WRITE-REPLACE	20
9.1.4	WRITE-REPLACE COMPLETE	21
9.1.5	WRITE-REPLACE FAILURE	21
9.1.6	KILL	21
9.1.7	KILL COMPLETE	22
9.1.8	KILL FAILURE	22
9.1.9	LOAD QUERY	22
9.1.10	0 LOAD QUERY COMPLETE	22
9.1.1	1 LOAD QUERY FAILURE	22
9.1.12		
9.1.13		
9.1.14		
9.1.1		
9.1.10		
9.1.1		
9.1.18		
9.1.19		
9.1.20		
9.2	Information Element Definitions	
9.2.0		
9.2.1		
9.2.2	C 11	
9.2.3	· · · · · · · · · · · · · · · · · · ·	
9.2.4		
9.2.5		
9.2.6		
9.2.7		
9.2.8		
9.2.9	1	
9.2.10		
9.2.1		
9.2.12		
9.2.13		
9.2.14		
9.2.1		
9.2.10		
9.2.1		
9.2.18		
9.2.19		
9.2.20		
9.3	Message and Information Element Abstract Syntax (with ASN.1)	
9.3.0		
9.3.1		
9.3.2		
9.3.3	·	
9.3.4		
9.3.5		
9.3.6		
9.3.7		
9.4	Message Transfer Syntax	

10	Handling of Unknown, Unforeseen or Erroneous Protocol Data	60
10.1	General	60
10.2	Transfer Syntax Error	60
10.3	Abstract Syntax Error	61
10.3.1	General	61
10.3.2	Criticality Information	61
10.3.3		
10.3.4	Not comprehended IE/IE group	62
10.3.4		62
10.3.4	Jr · · · · · · · · · · · · · · · · · · ·	
10.3.4	.2 IEs other than the Procedure Code and Type of Message	62
10.3.5		
10.3.6	8 Franks	
10.4	Logical Error	
10.5	Exceptions	66
Anne	ex A (informative): Guidelines for Usage of the Criticality Diagnostics IE	67
A.I	EXAMPLE MESSAGE Layout	67
	EXAMPLE MESSAGE Layout  Example on a Received EXAMPLE MESSAGE	
A.2	·	68
A.1 A.2 A.3 A.3.1	Example on a Received EXAMPLE MESSAGE	68
A.2 A.3	Example on a Received EXAMPLE MESSAGE	69 69
A.2 A.3 A.3.1	Example on a Received EXAMPLE MESSAGE  Content of Criticality Diagnostics  Example 1	68 69 69
A.2 A.3 A.3.1 A.3.2 A.3.3	Example on a Received EXAMPLE MESSAGE.  Content of Criticality Diagnostics  Example 1.  Example 2.	69 69 70
A.2 A.3 A.3.1 A.3.2 A.3.3 A.3.4	Example on a Received EXAMPLE MESSAGE.  Content of Criticality Diagnostics.  Example 1.  Example 2.  Example 3.	68697071
A.2 A.3 A.3.1 A.3.2 A.3.3 A.3.4 A.3.5	Example on a Received EXAMPLE MESSAGE.  Content of Criticality Diagnostics  Example 1.  Example 2.  Example 3.  Example 4.	6869707172
A.2 A.3 A.3.1 A.3.2 A.3.3 A.3.4 A.3.5	Example on a Received EXAMPLE MESSAGE.  Content of Criticality Diagnostics.  Example 1.  Example 2.  Example 3.  Example 4.  Example 5.	68 69 70 72 73

## Foreword

This Technical Specification (TS) has been produced by the 3<sup>rd</sup> Generation Partnership Project (3GPP).

The contents of the present document are subject to continuing work within the TSG and may change following formal TSG approval. Should the TSG modify the contents of the present document, it will be re-released by the TSG with an identifying change of release date and an increase in version number as follows:

Version x.y.z

#### where:

- x the first digit:
  - 1 presented to TSG for information;
  - 2 presented to TSG for approval;
  - 3 or greater indicates TSG approved document under change control.
- y the second digit is incremented for all changes of substance, i.e. technical enhancements, corrections, updates, etc.
- z the third digit is incremented when editorial only changes have been incorporated in the document.

## 1 Scope

The present document specifies the *Service Area Broadcast Protocol (SABP)* between the Cell Broadcast Centre (CBC) and the Radio Network Controller (RNC). It fulfils the CBC - RNC communication requirements specified in [5] and is defined over the Iu-BC – reference point.

## 2 References

The following documents contain provisions which, through reference in this text, constitute provisions of the present document.

- References are either specific (identified by date of publication, edition number, version number, etc.) or non-specific.
- For a specific reference, subsequent revisions do not apply.
- For a non-specific reference, the latest version applies. In the case of a reference to a 3GPP document (including a GSM document), a non-specific reference implicitly refers to the latest version of that document *in the same Release as the present document*.
- 3GPP TR 23.930: "Iu Principles". [1] [2] 3GPP TS 25.410: "UTRAN Iu Interface; General Aspects and Principles". 3GPP TS 25.401: "UTRAN Overall Description". [3] [4] 3GPP TR 25.931: "UTRAN Functions: Examples on Signalling Procedures". 3GPP TS 23.041: "Technical realization of Cell Broadcast Service (CBS)". [5] [6] 3GPP TS 25.414: "UTRAN Iu Interface Data Transport and Transport Signalling". ITU-T Recommendation X.680 (12/1997): "Information Technology - Abstract Syntax Notation [7] One (ASN.1): Specification of basic notation". [8] ITU-T Recommendation X.681 (12/1997): "Information Technology - Abstract Syntax Notation One (ASN.1): Information object specification". ITU-T Recommendation X.691 (12/1997): "Information Technology - ASN.1 encoding rules -[9] Specification of Packed Encoding Rules (PER)". [10] 3GPP TR 25.921: "Guidelines and Principles for Protocol Description and Error Handling". 3GPP TS25.324: "Broadcast/Multicast Control BMC". [11] [12] 3GPP TS 23.003: "Numbering, addressing and identification".

## 3 Definitions and abbreviations

#### 3.1 Definitions

For the purposes of the present document, the following terms and definitions apply:

**Elementary Procedure:** SABP consists of Elementary Procedures (EPs). An Elementary Procedure is a unit of interaction between the CN (CBC) and the RNC. These EPs are defined separately and are intended to be used to build up complete sequences in a flexible manner. If the independence between some EPs is restricted, it is described under

the relevant EP description. Unless otherwise stated by the restrictions, the EPs may be invoked independently of each other as stand alone procedures, which can be active in parallel. Examples on using several SABP EPs together with each other and EPs from other interfaces can be found in reference [4].

An EP consists of an initiating message and possibly a response message. Two kinds of EPs are used:

- Class 1: Elementary Procedures with response (success or failure).
- Class 2: Elementary Procedures without response.

For Class 1 EPs, the types of responses can be as follows:

#### Successful

- A signalling message explicitly indicates that the elementary procedure successfully completed with the receipt of the response.

#### Unsuccessful

- A signalling message explicitly indicates that the EP failed.
- On time supervision expiry (i.e. absence of expected response).

Class 2 EPs are considered always successful.

**Message Reference:** This is defined as consisting of the following parameters: Message Identifier, Serial Number, and SAI (Service Area Identifier).

#### 3.2 Abbreviations

For the purposes of the present document, the following abbreviations apply:

CBC Cell Broadcast Centre
CBS Cell Broadcast Service
CN Core Network
EP Elementary Procedure
FP Frame Protocol

FP Frame Protocol
PDU Protocol Data Unit
RNC Radio Network Controller

SA Service Area

SABP Service Area Broadcast Protocol

## 4 General

The protocol described in the present document is the protocol between CN (CBC) and RNC needed for the CBC Application. The CBC Application is described in [5].

## 4.1 Procedure Specification Principles

The principle for specifying the procedure logic is to specify the functional behaviour of the RNC exactly and completely. The CN functional behaviour is left unspecified.

The following specification principles have been applied for the procedure text in clause 8:

- The procedure text discriminates between:
  - 1) Functionality which "shall" be executed:
    - The procedure text indicates that the receiving node "shall" perform a certain function Y under a certain condition. If the receiving node supports procedure X but cannot perform functionality Y requested in the

REQUEST message of a Class 1 EP, the receiving node shall respond with the message used to report unsuccessful outcome for this procedure, containing an appropriate cause value.

- 2) Functionality which "shall, if supported" be executed:
  - The procedure text indicates that the receiving node "shall, if supported," perform a certain function Y under a certain condition. If the receiving node supports procedure X, but does not support functionality Y, the receiving node shall proceed with the execution of the EP, possibly informing the requesting node about the not supported functionality.
- Any required inclusion of an optional IE in a response message is explicitly indicated in the procedure text. If the procedure text does not explicitly indicate that an optional IE shall be included in a response message, the optional IE shall not be included.

## 4.2 Forwards and Backwards Compatibility

The forwards and backwards compatibility of the protocol is assured by mechanism where all current and future messages, and IEs or groups of related IEs, include Id and criticality fields that are coded in a standard format that will not be changed in the future. These parts can always be decoded regardless of the standard version.

## 4.3 Specification Notations

For the purposes of the present document, the following notations apply:

Procedure When referring to an elementary procedure in the specification the Procedure Name is written with

the first letters in each word in upper case characters followed by the word "procedure", e.g.

Write-Replace procedure.

Message When referring to a message in the specification the MESSAGE NAME is written with all letters

in upper case characters followed by the word "message", e.g. WRITE-REPLACE message.

IE When referring to an information element (IE) in the specification the *Information Element Name* 

is written with the first letters in each word in upper case characters and all letters in Italic font

followed by the abbreviation "IE", e.g. Old Serial Number IE.

Value of an IE When referring to the value of an information element (IE) in the specification the "Value" is

written as it is specified in subclause 9.2 enclosed by quotation marks, e.g. "Abstract Syntax Error

(Reject)" or "Background".

## 5 Services provided by SABP

- During normal operation the CN (CBC) initiates all message transfer and query operations. The RNC responds to the message transfer and query operations initiated by the CBC.
- The RNC will open the connection only in case an error (Failure Indication Procedure) or recovery (Restart Indication Procedure) is to be reported.
- The initiator of a connection is responsible for the termination of the connection.

## 6 Services expected from the Transport layer

Following service is expected from the transport layer:

- in sequence delivery of Signalling data [6].

## 7 Functions of SABP

The SABP has the following functions:

- Message Handling. This function is responsible for the broadcast of new messages, amend existing broadcasted messages and to stop the broadcasting of specific messages.
- Load Handling. This function is responsible for determining the loading of the broadcast channels at any
  particular point in time.
- Reset. This function permits the CBC to end broadcasting in one or more Service Areas.
- Error Handling. This function allows the reporting of general error situations, for which function specific error messages have not been defined.

These functions are implemented by one or several SABP elementary procedures described in the following clauses.

## 8 SABP Procedures

## 8.1 Elementary Procedures

In the following tables, all EPs are divided into Class 1 and Class 2 Procedures.

Table 1: Class 1

Elementary	Initiating Message	Successful Outcome	Unsuccessful Outcome
Procedure		Response message	Response message
Write-Replace	WRITE-REPLACE	WRITE-REPLACE COMPLETE	WRITE-REPLACE FAILURE
Kill	KILL	KILL COMPLETE	KILL FAILURE
Load Status Enquiry	LOAD QUERY	LOAD QUERY COMPLETE	LOAD QUERY FAILURE
Message Status Query	MESSAGE QUERY	MESSAGE QUERY COMPLETE	MESSAGE QUERY FAILURE
Reset	RESET	RESET COMPLETE	RESET FAILURE

Table 2: Class 2

Elementary Procedure	Message
Restart Indication	RESTART
Failure Indication	FAILURE
Error Indication	ERROR INDICATION

## 8.2 Write-Replace

#### 8.2.1 General

The purpose of this Write-Replace procedure is to broadcast new information or replace a message already broadcast to a chosen Service Area(s).

#### 8.2.2 Successful Operation

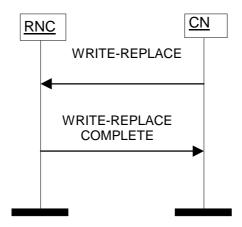


Figure 1: Write-Replace Procedure: Successful Operation

The CN shall initiate the procedure by sending a WRITE-REPLACE message to the RNC.

The presence of a *New Serial Number* IE will indicate that this is a new broadcast. The presence of both the *Old Serial Number* IE and a *New Serial Number* IE will indicate that this message is a replacement of an existing broadcast.

The RNC will initiate broadcasting of a new message or replace a message already broadcast as requested to the service areas as indicated in the Service Areas List IE.

The RNC shall uniquely identify the CBS message by the *Message Identifier* IE together with the serial number in the *New Serial Number* IE and the *Service Areas List* IE.

The RNC shall perform the broadcast according to the value of the *Category* IE as follows:

- The Category IE, if given in the WRITE-REPLACE message, shall be treated as follows:
  - 1. If the value of *Category* IE is indicated as "High Priority", the RNC shall perform the broadcast immediately;
  - 2. If the value of *Category* IE is indicated as "Background", the RNC shall perform the broadcast when no other broadcast message indicated as "High Priority" or "Normal";
  - 3. If the value of *Category* IE is indicated as "Normal", the RNC shall perform the broadcast according to the *Repetition Period* IE.
- If the *Category* IE is not given in the WRITE-REPLACE message, the RNC shall perform the broadcast as the same category indicated as "Normal".

The RNC shall pass the *Data Coding Scheme* IE transparently to the radio interface protocol.

The RNC shall pass the Broadcast Message Content IE Transparently to the radio interface protocol.

The RNC shall broadcast the message frequently according to the value of the *Number of Broadcasts Requested IE*. If the value is set to "0", the RNC shall broadcast the message until the CN requests otherwise.

Upon receipt of the WRITE-REPLACE message the RNC shall respond using the WRITE-REPLACE COMPLETE message containing a *New Serial Number* IE indicating that resources are available as requested for the Service Area(s) specified and a *Number of Broadcasts Completed List* IE to indicate the number of times the old broadcast message has been successfully broadcast to the particular Service Area(s).

If the WRITE-REPLACE message sent from the CN:

- contained a *New Serial Number* IE but not an *Old Serial Number* IE, the *Number of Broadcasts* IE within the *Number of Broadcasts Completed List* IE is set to "0" for each included Service Area in the corresponding WRITE-REPLACE COMPLETE message.

- contained both the *New Serial Number* IE and the *Old Serial Number* IE, an entry is made in the *Number of Broadcasts* IE in the *Number of Broadcasts Completed List* IE for each included Service Area in the corresponding WRITE-REPLACE COMPLETE message.

#### 8.2.3 Unsuccessful Operation

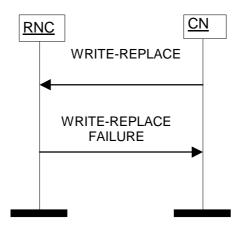


Figure 2: Write-Replace Procedure: Un-Successful Operation

If the RNC cannot allocate all the resources requested for the Service Area(s) specified in the WRITE-REPLACE message, then the RNC shall return a WRITE-REPACE FAILURE message to the CN. A list of Service Area(s) where the requested resources are unavailable and appropriate cause value shall be provided in this WRITE-REPLACE FAILURE message in the *Failure List* IE.

This WRITE-REPLACE FAILURE message may also include those Service Area(s) where the requested resources were available and shall indicate in the *Number of Broadcasts Completed List* IE those Service Area(s) which completed the request.

If the WRITE-REPLACE message sent from the CN:

- contained a *New Serial Number* IE but not an *Old Serial Number* IE, the *Number of Broadcasts* IE within the *Number of Broadcasts Completed List* IE is set to '0' for each included Service Area in the corresponding WRITE-REPLACE FAILURE message.
- contained both the *New Serial Number* IE and the *Old Serial Number* IE, an entry is made in the *Number of Broadcasts* IE in the *Number of Broadcasts Completed List* IE for each included Service Area in the corresponding WRITE-REPLACE FAILURE message.
- contained both the *New Serial Number* IE and the *Old Serial Number* IE, but if the *Old Serial Number* IE is unknown to RNC (i.e. it can not execute the kill request), it shall terminate the Write Replace procedure and return a WRITE-REPLACE-FAILURE message with appropriate cause value.

#### 8.2.4 Abnormal Conditions

#### 8.3 Kill

#### 8.3.1 General

The purpose of the Kill procedure is to stop the broadcast of the indicated message.

#### 8.3.2 Successful Operation

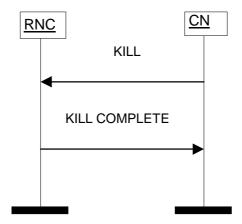


Figure 3: Kill Procedure: Successful Operation

The CN shall initiate the procedure by sending a KILL message to the RNC.

Upon receipt of the KILL message the RNC shall stop broadcasting the indicated message, which is indicated in the *Message Identifier* IE and *Old Serial Number* IE, in the indicated Service Area(s) as indicated in the *Service Areas List* IE.

The RNC shall respond using the KILL COMPLETE message, containing the *Old Serial Number* IE and the Number of *Broadcast Completed List* IE contains each Service Area which successfully performed the requested operation and for each of these Service Area(s), the number of times the broadcast message has been sent to the particular Service Area(s) for broadcast.

#### 8.3.3 Unsuccessful Operation

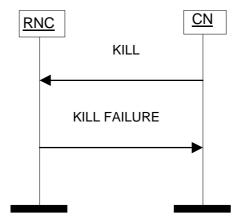


Figure 4: Kill Procedure: Un-Successful Operation

If the RNC fails to stop broadcasting the indicated message as indicated in the KILL message, the RNC shall return the KILL FAILURE message to the CN. A *Failure List* IE indicating the list of Service Area(s) where the message reference is not valid and appropriate cause value shall be provided in a KILL FAILURE message. This response message may also – if applicable - indicate in the *Number of Broadcasts Completed List* IE those Service Area(s) which completed the request where the KILL message was successful.

#### 8.3.4 Abnormal Conditions

## 8.4 Load Status Enquiry

#### 8.4.1 General

The purpose of this Load Status Enquiry procedure is to obtain the current permissible bandwidth available for broadcast within particular Service Area(s).

#### 8.4.2 Successful Operation

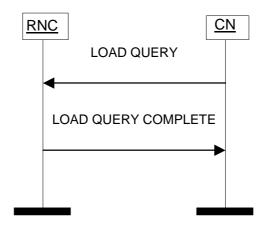


Figure 5: Load Status Enquiry Procedure: Successful Operation

The CN shall initiate the procedure by sending a LOAD QUERY message to the RNC. The message shall include a *Service Areas List* IE. Upon reception of the LOAD QUERY message the RNC shall respond with a LOAD QUERY COMPLETE message containing the *Radio Resource Loading List* IE indicating the available bandwidth of the Service Area(s).

## 8.4.3 Unsuccessful Operation

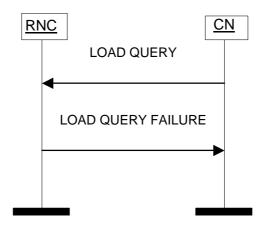


Figure 6: Load Status Enquiry Procedure: Un-Successful Operation

If the RNC contains Service Area(s) for which the RNC was not able to respond to, it shall respond with a LOAD QUERY FAILURE message which includes the *Failure List* IE.

The LOAD QUERY FAILURE response message may – if applicable - also contain a *Radio Resource Loading List* IE for which the LOAD STATUS QUERY reporting was successful.

#### 8.4.4 Abnormal Conditions

## 8.5 Message Status Query

#### 8.5.1 General

The Message Status Query procedure is used by the CN to obtain the message status of a broadcast message.

## 8.5.2 Successful Operation

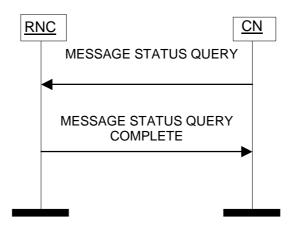


Figure 7: Message Status Query Procedure: Successful Operation

The CN shall initiate the procedure by sending a MESSAGE STATUS QUERY message to the RNC. The message shall contain the *Old Serial Number* IE along with the *Service Areas List* IE containing the Service Area Identifiers the status query is intended for.

Upon receipt of the MESSAGE STATUS QUERY message the RNC shall respond using the MESSAGE STATUS QUERY COMPLETE message.

Within this message the *Number of Broadcasts Completed List* IE contains each Service Area which successfully performed the requested operation and for each of these Service Area(s), the number of times this broadcast message has been sent to this particular Service Area(s) for broadcast.

## 8.5.3 Unsuccessful Operation

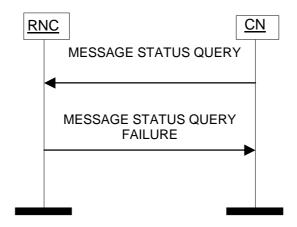


Figure 8: Message Status Query Procedure: Un-Successful Operation

If the requested operation fails (e.g. because the Message Identifier is unknown, or when the RNC cannot send the status for a known Message Identifier) the RNC shall send a MESSAGE STATUS QUERY FAILURE message to the CN containing a *Failure List* IE for Service Area(s) for which the requested operation failed.

The MESSAGE STATUS QUERY FAILURE message may – if applicable - also include the *Number of Broadcasts Completed List* IE indicating those Service Area(s) for which the MESSAGE STATUS QUERY message was successful.

#### 8.5.4 Abnormal Conditions

#### 8.6 Reset

#### 8.6.1 General

The purpose of the Reset procedure is to end broadcasting in one or more Service Areas in the RNC.

## 8.6.2 Successful Operation

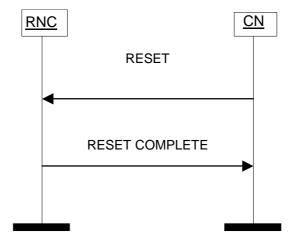


Figure 9: Reset Procedure: Successful Operation

The CN shall initiate the procedure by sending a RESET message to the RNC, in order to end broadcasting in one or more Service Areas of the RNC.

Upon receipt of this message the RNC shall end broadcasting in the indicated Service Area(s) and shall respond using a RESET COMPLETE message.

#### 8.6.3 Unsuccessful Operation

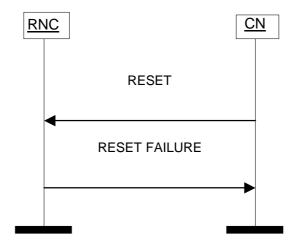


Figure 10: Reset Procedure: Un-Successful Operation

If upon receipt of this message the RNC can not end broadcasting in the indicated Service Area(s), it shall respond using a RESET FAILURE message. The RESET FAILURE message may contain the *Service Areas List* IE and shall contain the *Failure List* IE indicating the relevant Service Area(s) in which the RESET message was successful and unsuccessful respectively, along with the appropriate cause value.

The sum of the Service Area(s) included in the *Service Areas List* and *Failure List* IEs shall be the same as indicated in the *Service Areas List* IE of the initiating RESET message.

#### 8.6.4 Abnormal Conditions

#### 8.7 Restart Indication

#### 8.7.1 General

The purpose of the Restart Indication procedure is for the RNC to indicate to the CN that a Service Area broadcasting related restart situation has occurred in one or more of its Service Areas e.g. when a Service Area becomes operational or when the RNC is initialised.

#### 8.7.2 Successful Operation

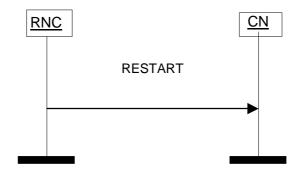


Figure 11: Restart Indication Procedure: Successful Operation

The RNC shall initiate the procedure by sending a RESTART message to the CN. This message shall contain a *Service Areas List* IE for reference and may also include the *Recovery Indication* IE to indicate whether the previous broadcast information needs to be loaded. In the absence of the *Recovery Indication* IE, the CN shall interpret it as "lost".

#### 8.7.3 Abnormal Conditions

#### 8.8 Failure Indication

#### 8.8.1 General

The purpose of the Failure Indication procedure is to indicate to the CN from the RNC that a Service Area broadcasting related problem is occurring in one or more of its Service Areas.

#### 8.8.2 Successful Operation

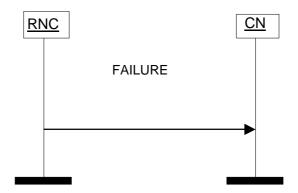


Figure 12: Failure Indication Procedure: Successful Operation

The RNC shall initiate the procedure by sending a FAILURE message to the CN. The FAILURE message shall contain the *Service Areas List* IE to indicate which Service Area(s) has a Service Area broadcasting related problem.

Upon receipt of this FAILURE message, the CN will not generate further WRITE or REPLACE messages for these Service Area(s) until the CN is informed by a RESTART message that the Service Area can resume normal Service Area broadcasting operation.

#### 8.8.3 Abnormal Conditions

#### 8.9 Error Indication

#### 8.9.1 General

The Error Indication procedure is initiated by the RNC to report detected errors in one incoming message, provided they cannot be reported by an appropriate failure message.

#### 8.9.2 Successful Operation

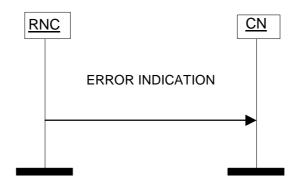


Figure 13: Error Indication Procedure: Successful Operation

When the conditions defined in chapter 10 are fulfilled, the Error Indication procedure is initiated by an ERROR INDICATION message sent from the receiving node.

The ERROR INDICATION message shall contain at least either the Cause IE or the Criticality Diagnostics IE.

Examples for possible cause values for protocol error indications are:

- "Transfer Syntax Error".
- "Abstract Syntax Error (reject)".

#### 8.9.3 Abnormal Conditions

## 9 Elements for SABP Communication

## 9.1 Message Functional Definition and Content

#### 9.1.1 General

Section 9.1 presents the contents of SABP messages in tabular format. The corresponding ASN.1 definition is presented in section 9.3. In case there is contradiction between the tabular format in section 9.1 and the ASN.1 definition, the ASN.1 shall take precedence, except for the definition of conditions for the presence of conditional IEs, where the tabular format shall take precedence.

NOTE: The messages have been defined in accordance to the guidelines specified in [10].

For each message there is, a table listing the signalling elements in their order of appearance in the transmitted message.

## 9.1.2 Message Contents

#### 9.1.2.1 Presence

All information elements in the message descriptions below are marked mandatory, optional or conditional according to table 3.

Table 3: Meaning of abbreviations used in SABP messages

Abbreviation	Meaning
M	IE's marked as Mandatory (M) will always be included in the
	message.
0	IE's marked as Optional (O) may or may not be included in the
	message.
С	IE's marked as Conditional (C) will be included in a message only if
	the condition is satisfied. Otherwise the IE is not included.

#### 9.1.2.2 Criticality

Each Information Element or Group of Information Elements may have a criticality information applied to it. Following cases are possible.

Table 4: Meaning of content within "Criticality" column

Abbreviation	Meaning
_	No criticality information is applied explicitly.
YES	Criticality information is applied. This is usable only for non-
	repeatable IEs
GLOBAL	The IE and all its repetitions together have one common criticality
	information. This is usable only for repeatable IEs.
EACH	Each repetition of the IE has its own criticality information. It is not
	allowed to assign different criticality values to the repetitions. This is
	usable only for repeatable IEs.

#### 9.1.2.3 Range

The Range column indicates the allowed number of copies of repetitive IEs/IE groups.

#### 9.1.2.4 Assigned Criticality

This column provides the actual criticality information as defined in subclause 10.3.2, if applicable.

#### 9.1.3 WRITE-REPLACE

This message is sent by the CN to the RNC.

Direction: CN → RNC

PARAMETER	PRESENCE	RANGE	IE Type and Reference	Semantics Description	Criticality	Assigned Criticality
Message Type	M		9.2.1		yes	reject
Message Identifier	M		9.2.19		yes	reject
New Serial Number	M		9.2.5		yes	reject
Old Serial Number	0		9.2.4		yes	ignore
Service Areas List	M		9.2.6		yes	reject
Category	0		9.2.7		yes	ignore
Repetition Period	М		9.2.8		yes	reject
Number of Broadcasts Requested	M		9.2.9		yes	reject
Data Coding Scheme	М		9.2.15		yes	reject
Broadcast Message Content	M		9.2.2		yes	reject

#### 9.1.4 WRITE-REPLACE COMPLETE

This message will be sent by the RNC to the CN in a successful response to a WRITE-REPLACE message.

Direction: RNC → CN

PARAMETER	PRESENCE	RANGE	IE Type and Reference	Semantics Description	Criticality	Assigned Criticality
Message Type	M		9.2.1		yes	reject
Message Identifier	М		9.2.19		yes	reject
New Serial Number	М		9.2.5		yes	reject
Number of Broadcasts Completed List	M		9.2.10		yes	reject
Criticality Diagnostics	0		9.2.17		yes	ignore

#### 9.1.5 WRITE-REPLACE FAILURE

This message will be sent by the RNC to the CN as an unsuccessful response to a WRITE-REPLACE message.

Direction: RNC → CN

PARAMETER	PRESENCE	RANGE	IE Type and Reference	Semantics Description	Criticality	Assigned Criticality
Message Type	М		9.2.1		yes	reject
Message Identifier	М		9.2.19		yes	reject
New Serial Number	M		9.2.5		yes	reject
Failure List	M		9.2.12		yes	reject
Number of Broadcasts Completed List	0		9.2.10		yes	ignore
Criticality Diagnostics	0		9.2.17		yes	ignore

## 9.1.6 KILL

This message is sent by the CN to the RNC to stop broadcasting of a specific message.

Direction: CN → RNC

PARAMETER	PRESENCE	RANGE	IE Type and	Semantics	Criticality	Assigned
			Reference	Description		Criticality
Message Type	M		9.2.1		yes	reject
Message Identifier	M		9.2.19		yes	reject
Old Serial Number	M		9.2.4		yes	reject
Service Areas List	M		9.2.6		yes	reject

#### 9.1.7 KILL COMPLETE

This message is sent by the RNC to the CN as a successful response to a KILL message.

Direction: RNC → CN

PARAMETER	PRESENCE	RANGE	IE Type and Reference	Semantics Description	Criticality	Assigned Criticality
Message Type	M		9.2.1		yes	reject
Message Identifier	M		9.2.19		yes	reject
Old Serial Number	M		9.2.4		yes	reject
Number of Broadcasts Completed List	M		9.2.10		yes	reject
Criticality Diagnostics	0		9.2.17		yes	ignore

#### 9.1.8 KILL FAILURE

This message is sent by the RNC to the CN as unsuccessful response to a KILL message.

Direction: RNC → CN

PARAMETER	PRESENCE	RANGE	IE Type and Reference	Semantics Description	Criticality	Assigned Criticality
Message Type	M		9.2.1		yes	reject
Message Identifier	M		9.2.19		yes	reject
Old Serial Number	M		9.2.4		yes	reject
Failure List	M		9.2.12		yes	reject
Number of Broadcasts Completed List	0		9.2.10		yes	ignore
Criticality Diagnostics	0		9.2.17		yes	ignore

#### 9.1.9 LOAD QUERY

This message is sent by the CN to the RNC to gain an indication of broadcast resources available.

Direction: CN → RNC

PARAMETER	PRESENCE	RANGE	IE Type and Reference	Semantics Description	Criticality	Assigned Criticality
Message Type	М		9.2.1		yes	reject
Service Areas List	М		9.2.6		yes	reject

#### 9.1.10 LOAD QUERY COMPLETE

This message will be sent by the RNC as a successful response to the LOAD QUERY message.

Direction: RNC → CN

PARAMETER	PRESENCE	RANGE	IE Type and Reference	Semantics Description	Criticality	Assigned Criticality
Message Type	M		9.2.1		yes	reject
Radio Resource Loading List	M		9.2.13		yes	reject
Criticality Diagnostics	0		9.2.17		yes	ignore

#### 9.1.11 LOAD QUERY FAILURE

This message is sent by the RNC to the CN as an unsuccessful response to a LOAD QUERY message.

Direction: RNC → CN

PARAMETER	PRESENCE	RANGE	IE Type and Reference	Semantics Description	Criticality	Assigned Criticality
Message Type	M		9.2.1		yes	reject
Failure List	М		9.2.12		yes	reject
Radio Resource Loading List	0		9.2.13		yes	ignore
Criticality Diagnostics	0		9.2.17		ves	ignore

#### 9.1.12 MESSAGE STATUS QUERY

This message is sent by the CN to the RNC to obtain the current status of a Service Area broadcasting message.

Direction: CN → RNC

PARAMETER	PRESENCE	RANGE	IE Type and Reference	Semantics Description	Criticality	Assigned Criticality
Message Type	М		9.2.1		yes	reject
Message Identifier	М		9.2.19		yes	reject
Old Serial Number	М		9.2.4		yes	reject
Service Areas List	М		9.2.6		yes	reject

#### 9.1.13 MESSAGE STATUS QUERY COMPLETE

This message is sent by the RNC to the CN as a successful response to a MESSAGE QUERY message.

Direction: RNC → CN

PARAMETER	PRESENCE	RANGE	IE Type and	Semantics	Criticality	Assigned
			Reference	Description		Criticality
Message Type	M		9.2.1		yes	reject
Message Identifier	M		9.2.19		yes	reject
Old Serial Number	M		9.2.4		yes	reject
Number of Broadcasts	M		9.2.10		yes	reject
Completed List						
Criticality Diagnostics	0		9.2.17		yes	ignore

#### 9.1.14 MESSAGE STATUS QUERY FAILURE

This message is sent by the RNC to the CN in an unsuccessful response to a MESSAGE QUERY message.

Direction: RNC  $\rightarrow$  CN

PARAMETER	PRESENCE	RANGE	IE Type and Reference	Semantics Description	Criticality	Assigned Criticality
Message Type	M		9.2.1		yes	reject
Message Identifier	M		9.2.19		yes	reject
Failure List	M		9.2.12		yes	reject
Old Serial Number	M		9.2.4		yes	reject
Number of Broadcasts Completed List	0		9.2.10		yes	ignore
Criticality Diagnostics	0		9.2.17		yes	ignore

#### 9.1.15 RESET

The message is sent by the CN to the RNC to request that the RNC end broadcasting in one or more Service Areas.

Direction: CN → RNC

PARAMETER	PRESENCE	RANGE	IE Type and Reference	Semantics Description	Criticality	Assigned Criticality
Message Type	M		9.2.1		yes	reject
Service Areas List	M		9.2.6		yes	reject

#### 9.1.16 RESET COMPLETE

This message is sent from the RNC to the CN as a successful response to a RESET message where indicated Service-Area(s) are now not broadcasting any messages.

Direction: RNC → CN

PARAMETER	PRESENCE	RANGE	IE Type and Reference	Semantics Description	Criticality	Assigned Criticality
Message Type	M		9.2.1		yes	reject
Service Areas List	M		9.2.6		yes	reject
Criticality Diagnostics	0		9.2.17		yes	ignore

#### 9.1.17 RESET FAILURE

This message is sent from the RNC to the CN as an unsuccessful response to a RESET message to indicate that a Service Area broadcasting related problem exists in one or more of its Service Areas.

Direction: RNC → CN

PARAMETER	PRESENCE	RANGE	IE Type and Reference	Semantics Description	Criticality	Assigned Criticality
Message Type	M		9.2.1		yes	reject
Failure List	M		9.2.12		yes	reject
Service Areas List	0		9.2.6		yes	ignore
Criticality Diagnostics	0		9.2.17		yes	ignore

#### 9.1.18 RESTART

This message is sent from the RNC to the CN to indicate a Service Area broadcasting related restart situation in one or more of its Service-Areas.

Direction: RNC → CN

PARAMETER	PRESENCE	RANGE	IE Type and Reference	Semantics Description	Criticality	Assigned Criticality
Message Type	M		9.2.1		yes	ignore
Service Areas List	М		9.2.6		yes	ignore
Recovery Indication	0		9.2.16		yes	ignore

#### 9.1.19 FAILURE

This message is sent from the RNC to the CN to indicate that a Service Area broadcasting related problem exists in one or more of its Service-Areas.

Direction: RNC → CN

PARAMETER	PRESENCE	RANGE	IE Type and Reference	Semantics Description	Criticality	Assigned Criticality
Message Type	M		9.2.1		yes	ignore
Service Areas List	M		9.2.6		yes	ignore

#### 9.1.20 ERROR INDICATION

This message is sent by the RNC to CN and is used to indicate that some errors have been detected in the node.

Direction: RNC → CN

PARAMETER	PRESENCE	RANGE	IE Type and Reference	Semantics Description	Criticality	Assigned Criticality
Message Type	M		9.2.1		yes	ignore
Message Identifier	0		9.2.19		yes	ignore
Serial Number	0		9.2.3		yes	ignore
Cause	0		9.2.14		yes	ignore
Criticality Diagnostics	0		9.2.17		yes	ignore

#### 9.2 Information Element Definitions

#### 9.2.0 General

Section 9.2 presents the SABP IE definitions in tabular format. The corresponding ASN.1 definition is presented in section 9.3. In case there is contradiction between the tabular format in section 9.2 and the ASN.1 definition, the ASN.1 shall take precedence, except for the definition of conditions for the presence of conditional elements, where the tabular format shall take precedence.

When specifying information elements which are to be represented by bitstrings, if not otherwise specifically stated in the semantics description of the concerned IE or elsewhere, the following principle applies with regards to the ordering of bits:

- The first bit (leftmost bit) contains the most significant bit (MSB);
- The last bit (rightmost bit) contains the least significant bit (LSB);
- When importing bitstrings from other specifications, the first bit of the bitstring contains the first bit of the concerned information;

## 9.2.1 MessageType

Message Type IE uniquely identifies the message being sent. It is mandatory for all messages.

IE/GROUP NAME	PRESENCE	RANGE	IE Type and	Semantics Description
Message Type				
>Procedure Code	M		ENUMERATED (Write-Replace, Kill, Load Status Enquiry, Message Status Query, Reset, Restart Indication, Failure Indication, Error Indication ,)	
>Type of Message	M		ENUMERATED (Initiating Message, Successful Outcome, Unsuccessful Outcome, Outcome)	

## 9.2.2 Broadcast Message Content

Broadcast Message Content IE is sent from the CN to the RNC containing user information i.e. the message, and will be broadcast over the radio interface.

IE/GROUP NAME	PRESENCE	RANGE	IE Type and	Semantics Description
Broadcast Message Content	M		BIT STRING (19968)	

#### 9.2.3 Serial Number

*Serial Number* IE is a 16-bit integer which identifies a particular message from the source and type indicated by the Message Identifier and is altered every time the message with a given Message Identifier is changed.

IE/GROUP NAME	PRESENCE	RANGE	IE Type and	Semantics Description
Serial Number	0		BIT STRING(16)	

#### 9.2.4 Old Serial Number

*Old Serial Number* IE enables identification of an existing message to be identified. The format of this IE is defined in subclause 9.2.3.

IE/GROUP NAME	PRESENCE	RANGE	IE Type and	Semantics Description
Old Serial Number	М		9.2.3	

#### 9.2.5 New Serial Number

*New Serial Number* IE enables identification of a new message for broadcast to be identified, and is altered every time the message is changes. The format of this IE is defined in subclause 9.2.3.

IE/GROUP NAME	PRESENCE	RANGE	IE Type and	Semantics Description
New Serial Number	0		9.2.3	

#### 9.2.6 Service Areas List

The Service Areas List IE identifies a sequence of one or more Service Areas to which the message(s) apply. The Service Areas List IE must include at least one Service Area.

IE/GROUP NAME	PRESENCE	RANGE	IE Type and	Semantics Description
Service Areas List		1 to <maxno of SAI&gt;</maxno 		
>Service Area Identifier	М		9.2.11	

Range bound	Explanation
MaxnoofSAI	Maximum no. of SAI in Service Areas List. Value is 65535

## 9.2.7 Category

Category IE is sent from the CN to the RNC, and is used to indicate the priority of the message.

IE/GROUP NAME	PRESENCE	RANGE	IE Type and	Semantics Description
Category	0		Enumerated (High Priority, Background, Normal, Default)	This IE contains the broadcast priority of the message. The value "Default" shall not be used.

## 9.2.8 Repetition Period

Repetition Period IE is sent from the CN to the RNC and indicates the periodicity of message broadcasts.

IE/GROUP NAME	PRESENCE	RANGE	IE Type and	Semantics Description
Repetition Period	M		INTEGER (14096)	Range is 1 to 4096 where each unit will represent a repetition of one second to a maximum of once per ~1 hour

## 9.2.9 Number of Broadcasts Requested

*Number of Broadcasts Requested* IE is sent from the CN to the RNC and indicates the number of times a message is to be broadcast.

IE/GROUP NAME	PRESENCE	RANGE	IE Type and	Semantics Description
Number of Broadcasts Requested	M	0 to 65535	INTEGER (0 65535)	This specifies the number of times the message is to be broadcast.

## 9.2.10 Number of Broadcasts Completed List

*Number of Broadcasts Completed List* IE is sent from the RNC to the CN, and indicates the number of times that a CN message (all pages) has been sent to each Service Area specified in the *Service Areas List* IE for broadcast over the radio interface.

IE/GROUP NAME	PRESENCE	RANGE	IE Type and	Semantics Description
Number of-Broadcasts Completed List		1 to <maxnoof SAI&gt;</maxnoof 		
>Service Area Identifier	М		OCTET STRING (7)	
>Number of Broadcasts	М		INTEGER (0 65535)	
>Number of Broadcasts Completed Info	0		ENUMERATED (overflow, unknown)	Overflow indicates that the number of times that CN message sent to the radio interface has been overflow. Unknown indicates that no information regarding the number of times that CN message sent to the radio interface.

Range bound	Explanation
MaxnoofSAI	Maximum no. of SAI in Service Areas List Value is 65535

#### 9.2.11 Service Area Identifier

Service Area Identifier IE in BC domain is used to identify an area consisting of one cell [12]. Such an area is called a Service Area. For this protocol, only a Service Area that is defined to be applicable to the BC domain shall be used.

IE/Group Name	Presence	Range	IE type and Reference	Semantics description
SAI				
>PLMN identity	M		OCTET STRING (SIZE (3))	- digits 0 to 9, two digits per octet, - each digit encoded 0000 to 1001, - 1111 used as filler - bit 4 to 1 of octet n encoding digit 2n-1 - bit 8 to 5 of octet n encoding digit 2n  -The PLMN-identity consists of 3 digits from MCC followed by either -a filler plus 2 digits from MNC (in case of 2 digit MNC) or -3 digits from MNC (in case of a 3 digit MNC).
>LAC	М		OCTET STRING (2)	0000 and FFFE not allowed.
>SAC	M		OCTET STRING (2)	

#### 9.2.12 Failure List

Failure List IE identifies the list of Service-Area(s) for which the RNC could not complete as requested.

IE/GROUP NAME	PRESENCE	RANGE	IE Type and	Semantics Description
Failure List		1 to <maxnoof SAI&gt;</maxnoof 		
>Service Area Identifier	М		9.2.11	
>Cause	M		9.2.14	

Range bound	Explanation		
MaxnoofSAI	Maximum no. of SAI in Service-Area-List. Value is 65535		

## 9.2.13 Radio Resource Loading List

Radio Resource Loading List IE presents the available bandwidth available for Broadcast purposes of a specific Service Area.

IE/GROUP NAME	PRESENCE	RANGE	IE Type and	Semantics Description
Radio Resource Loading List		1 to		
		<maxnoof SAI&gt;</maxnoof 		
>Service Area Identifier	М		9.2.11	
>Available Bandwidth	M		9.2.18	

Range bound	Explanation		
MaxnoofSAI	Maximum no. of SAI in Service Area List. Value is 65535		

#### 9.2.14 Cause

Cause IE indicates the reason for a particular error event for the SABP protocol.

IE/GROUP NAME	PRESENCE	RANGE	IE Type and Reference	Semantics Description
>Cause	M		INTEGER (	Range is 0-255
			Parameter-not-recognised(0),	Sent when the recipient (CN or RNC) was unable to act upon the message received due to an unrecognised parameter. A message should not be rejected only because a parameter is not recognised as this would prevent extensions to the service
			Parameter-value invalid(1),	Sent when a failure occurred due to the value of a parameter being invalid, e.g. out of range, or in Write-Replace, the parameter "no of pages" does not equal the number of pages received
			Valid-CN- message-not- identified(2),	Sent when the RNC does not recognise the CN message reference
			Service-Areaidentity-not-valid(3),	Sent when the RNC does not recognise a Service-Area Identity
			Unrecognised- message(4)	Sent when the RNC did not recognise the message at all
			Missing- mandatory- element(5),	Sent when a mandatory element is missing from the message
			RNC-capacity- exceeded(6),	Sent when a write-replace fails because the RNC cannot meet the requested repetition period because of the cell loading

IE/GROUP NAME	PRESENCE	RANGE	IE Type and Reference	Semantics Description
			RNC-memory- exceeded(7),	Sent when the RNC is unable to store a CBS message as the RNC memory has been exceeded.
			Service-Area- broadcast-not- supported(8),	Sent when the SABCH/CN related Radio Resource is not configured for a Service-Area
			Service-Area- broadcast-not- operational(9),	Sent when the SABCH/CN related radio resource is not available because of error conditions or due to maintenance activities
			Message- reference already- used(10),	Sent when the recipient was unable to act upon the Write-Replace message received due to a previous Write-Replace received with the same message reference.
			Unspecified- error(11),	Sent when none of the above cause values apply.
			(Transfer Syntax Error(12),	Sent to indicate transfer syntax error in any message
			Semantic Error (12),	Sent to indicate semantic error any message
			Message not compatible with receiver state (14),	Sent to indicate that received message is not compatible with the receiver state
			Abstract Syntax Error (Reject) (15),	Sent to indicate rejection due to Abstract Syntax Error

IE/GROUP NAME	PRESENCE	RANGE	IE Type and Reference	Semantics Description
			Abstract Syntax Error (Ignore and Notify) (16),	Sent to indicate Abstract Syntax Error in some IE that has been ignored
			Abstract Syntax Error (Falsely Constructed Message) (17), )	Sent to indicate Abstract Syntax Error due to false message construction

## 9.2.15 Data Coding Scheme

*Data Coding Scheme* IE is sent from the RNC to the CN and identifies the alphabet or coding employed for the message characters and message handling at the UE (it is passed transparently from the CN to the UE).

IE/GROUP NAME	PRESENCE	RANGE	IE Type and	Semantics Description
Data Coding Scheme	M		BIT STRING(8)	

## 9.2.16 Recovery Indication

Recovery Indication IE is used to indicate whether the CN related data was lost or is still available.

IE/GROUP NAME	PRESENCE	RANGE	IE Type and	Semantics Description
Recovery Indication	0		ENUMERATED (Lost, Available)	

## 9.2.17 Criticality Diagnostics

The *Criticality Diagnostics* IE is sent by the RNC or the CN when parts of a received message have not been comprehended or were missing, or if the message contained logical errors. When applicable, it contains information about which IEs that were not comprehended or were missing.

For further details on how to use the Criticality Diagnostics IE, see annex A.

IE/Group Name	Presence	Range	IE type and reference	Semantics description
Criticality Diagnostics				
>Procedure Code	0		INTEGER (0255)	Procedure Code is to be used if Criticality Diagnostics is part of Error Indication procedure, and not within the response message of the same procedure that caused the error
>Triggering Message	0		ENUMERATED(initiati ng message, successful outcome, unsuccessful outcome, outcome)	The Triggering Message is used only if the Criticality Diagnostics is part of Error Indication procedure.
>Procedure Criticality	O		ENUMERATED(reject, ignore, notify)	This Procedure Criticality is used for reporting the Criticality of the Triggering message (Procedure).
Information Element Criticality Diagnostics		0 to <maxnoo f errors&gt;</maxnoo 		
>IE Criticality	М	_	ENUMERATED(reject, ignore, notify)	The IE Criticality is used for reporting the criticality of the triggering IE. The value 'ignore' shall not be used.
>IE ID	М		INTEGER (065535)	The IE Id of the not understood or missing IE
>Repetition Number	0		INTEGER (0255)	The Repetition Number IE gives  in case of a not understood IE: The number of occurrences of the reported IE up to and including the not understood occurrence  in case of a missing IE: The number of occurrences up to but not including the missing occurrence.  Note: All the counted occurrences of the reported IE must have the same topdown hierachical message structure of IEs with assigned criticality above them.
>Message Structure	0		9.2.20	The Message Structure IE describes the structure where the not understood or missing IE was detected. This IE is included if the

IE/Group Name	Presence	Range	IE type and reference	Semantics description
Criticality Diagnostics				
				not understood IE is not the top level of the message.
>Type of Error	M		ENUMERATED (not understood, missing,)	

Range bound	Explanation
Maxnooferrors	Maximum no. of IE errors allowed to be reported with a single
	message. The value for maxnooferrors is 256.

#### 9.2.18 Available Bandwidth

Available Bandwidth IE is used to indicate the Bandwidth available for the broadcast of messages.

IE/GROUP NAME	PRESENCE	RANGE	IE Type and	Semantics Description
Available Bandwidth	0		INTEGER (020480)	The unit is: bit/second

## 9.2.19 Message Identifier

Message Identifier IE is set by the CN, transfer to the UE by the RNC.

IE/GROUP NAME	PRESENCE	RANGE	IE Type and Reference	Semantics Description
Message Identifier	М		BIT STRING(16)	This IE is set by the CN, transfer to the UE by the RNC, the RNC needs not to understand what is the meaning of the value but shall treat it as a identifier of a message.  The Message Identifier is defined in [11]

## 9.2.20 Message Structure

The *Message Structure* IE gives information for each level with assigned criticality in an hierarchical message structure from top level down to the lowest level above the reported level for the occured error (reported in the *Information Element Criticality Diagnostics* IE).

IE/Group Name	Presence	Range	IE type and reference	Semantics description	Criticality	Assigned Criticality
Message structure		1 to <maxnoofle vels&gt;</maxnoofle 		The first repetition of the Message Structure IE corresponds to the top level of the message. The last repetition of the Message Structure IE corresponds to the level above the reported level for the occured error of the message.	GLOBAL	ignore
>IE ID	М		INTEGER (065535)	The IE ID of this level's IE containing the not understood or missing IE.	-	
>Repetition Number	0		INTEGER (1256)	The Repetition Number IE gives, if applicable, the number of occurrences of this level's reported IE up to and including the occurrence containing the not understood or missing IE.  Note: All the counted occurrences of the reported IE must have the same topdown hierachical message structure of IEs with assigned criticality above them.		

Range bound	Explanation
maxnooflevels	Maximum no. of message levels to report. The value for
	maxnooflevels is 256.

# 9.3 Message and Information Element Abstract Syntax (with ASN.1)

#### 9.3.0 General

SABP ASN.1 definition conforms with [7] and [8].

The ASN.1 definition specifies the structure and content of SABP messages. SABP messages can contain any IEs specified in the object set definitions for that message without the order or number of occurrence being restricted by ASN.1. However, for this version of the standard, a sending entity shall construct a SABP message according to the PDU definitions module and with the following additional rules (Note that in the following IE means an IE in the object set with an explicit id. If one IE needed to appear more than once in one object set, then the different occurrences have different IE ids):

- IEs shall be ordered (in an IE container) in the order they appear in object set definitions.

- Object set definitions specify how many times IEs may appear. An IE shall appear exactly once if the presence field in an object has value "mandatory". An IE may appear at most once if the presence field in an object has value "optional" or "conditional". If in a tabular format there is multiplicity specified for an IE (i.e. an IE list) then in the corresponding ASN.1 definition the list definition is separated into two parts. The first part defines an IE container list where the list elements reside. The second part defines list elements. The IE container list appears as an IE of its own. For this version of the standard an IE container list may contain only one kind of list elements.

If a SABP message that is not constructed as defined above is received, this shall be considered as Abstract Syntax Error, and the message shall be handled as defined for Abstract Syntax error in subclause 10.3.6.

## 9.3.1 Usage of protocol extension mechanism for non-standard use

The protocol extension mechanism for non-standard use may be used:

- for special operator- (and/or vendor) specific features considered not to be part of the basic functionality, i.e. the functionality required for a complete and high-quality specification in order to guarantee multivendor interoperability.
- by vendors for research purposes, e.g. to implement and evaluate new algorithms/features before such features are proposed for standardisation.

The extension mechanism shall not be used for basic functionality. Such functionality shall be standardised.

# 9.3.2 Elementary Procedure Definitions

```
-- Elementary Procedure definitions
SABP-PDU-Descriptions {
itu-t (0) identified-organization (4) etsi (0) mobileDomain (0)
umts-Access (20) modules (3) sabp (3) version1 (1) sabp-PDU-Descriptions (0)}
DEFINITIONS AUTOMATIC TAGS ::=
BEGIN
     -- IE parameter types from other modules.
__ *********************
IMPORTS
   Criticality,
   ProcedureCode
FROM SABP-CommonDataTypes
   Error-Indication,
   Failure,
   Kill,
   Kill-Complete,
   Kill-Failure,
   Load-Ouery,
   Load-Query-Complete,
   Load-Query-Failure,
   Reset,
   Reset-Complete,
   Reset-Failure,
   Restart,
   Message-Status-Query,
   Message-Status-Query-Complete,
   Message-Status-Query-Failure,
   Write-Replace,
   Write-Replace-Complete,
   Write-Replace-Failure
FROM SABP-PDU-Contents
   id-Error-Indication,
   id-Failure-Indication,
   id-Kill,
   id-Reset.
```

```
id-Restart-Indication,
   id-Load-Status-Enquiry,
   id-Message-Status-Ouery,
   id-Write-Replace
FROM SABP-Constants;
     -- Interface Elementary Procedure Class
  SABP-ELEMENTARY-PROCEDURE ::= CLASS {
   &InitiatingMessage
   &SuccessfulOutcome
                                OPTIONAL,
   &UnsuccessfulOutcome
                                   OPTIONAL,
   &procedureCode
                                      UNIQUE
                        ProcedureCode
   &criticality
                        Criticality
                                       DEFAULT ignore
WITH SYNTAX {
   INITIATING MESSAGE
                        &InitiatingMessage
   [SUCCESSFUL OUTCOME
&SuccessfulOutcome |
                            &UnsuccessfulOutcomel
   [UNSUCCESSFUL OUTCOME
   PROCEDURE CODE
                        &procedureCode
   [CRITICALITY
                        &criticality]
-- Interface PDU Definition
  SABP-PDU ::= CHOICE {
   initiatingMessage
                    InitiatingMessage,
   successfulOutcome
                     SuccessfulOutcome,
   unsuccessfulOutcome UnsuccessfulOutcome,
   . . .
InitiatingMessage ::= SEQUENCE {
   procedureCode SABP-ELEMENTARY-PROCEDURE.&procedureCode
                                                         ({SABP-ELEMENTARY-PROCEDURES}),
   criticality SABP-ELEMENTARY-PROCEDURE.&criticality
                                                     ({SABP-ELEMENTARY-PROCEDURES}{@procedureCode}),
                                                         ({SABP-ELEMENTARY-PROCEDURES}{@procedureCode})
              SABP-ELEMENTARY-PROCEDURE.&InitiatingMessage
SuccessfulOutcome ::= SEQUENCE {
                                                         ({SABP-ELEMENTARY-PROCEDURES}),
   procedureCode SABP-ELEMENTARY-PROCEDURE.&procedureCode
   criticality SABP-ELEMENTARY-PROCEDURE.&criticality
                                                     ({SABP-ELEMENTARY-PROCEDURES}{@procedureCode}),
   value
              SABP-ELEMENTARY-PROCEDURE.&SuccessfulOutcome
                                                         ({SABP-ELEMENTARY-PROCEDURES}{@procedureCode})
```

38

```
UnsuccessfulOutcome ::= SEQUENCE {
   procedureCode SABP-ELEMENTARY-PROCEDURE.&procedureCode
                                                        ({SABP-ELEMENTARY-PROCEDURES}),
                                                   ({SABP-ELEMENTARY-PROCEDURES}{@procedureCode}),
   criticality SABP-ELEMENTARY-PROCEDURE.&criticality
              SABP-ELEMENTARY-PROCEDURE. &UnsuccessfulOutcome ({SABP-ELEMENTARY-PROCEDURES}{@procedureCode})
   *************
-- Interface Elementary Procedure List
  SABP-ELEMENTARY-PROCEDURES SABP-ELEMENTARY-PROCEDURE ::= {
   SABP-ELEMENTARY-PROCEDURES-CLASS-1
   SABP-ELEMENTARY-PROCEDURES-CLASS-2 ,
SABP-ELEMENTARY-PROCEDURES-CLASS-1 SABP-ELEMENTARY-PROCEDURE ::= {
   write-Replace
   kill
   load-Status-Enquiry
   message-Status-Query
   reset
SABP-ELEMENTARY-PROCEDURES-CLASS-2 SABP-ELEMENTARY-PROCEDURE ::=
   restart-Indication
   failure-Indication
   error-Indication
write-Replace SABP-ELEMENTARY-PROCEDURE ::= {
   INITIATING MESSAGE Write-Replace
   SUCCESSFUL OUTCOME Write-Replace-Complete
                         Write-Replace-Failure
   UNSUCCESSFUL OUTCOME
   PROCEDURE CODE
                     id-Write-Replace
kill SABP-ELEMENTARY-PROCEDURE ::= {
   INITIATING MESSAGE Kill
   SUCCESSFUL OUTCOME Kill-Complete
                      Kill-Failure
   UNSUCCESSFUL OUTCOME
                         id-Kill
   PROCEDURE CODE
load-status-Enquiry SABP-ELEMENTARY-PROCEDURE ::= {
   INITIATING MESSAGE Load-Ouery
   SUCCESSFUL OUTCOME Load-Query-Complete
   UNSUCCESSFUL OUTCOME
                      Load-Ouery-Failure
   PROCEDURE CODE
                         id-Load-Status-Enquiry
```

39

```
message-Status-Query SABP-ELEMENTARY-PROCEDURE ::= {
    INITIATING MESSAGE Message-Status-Ouery
    SUCCESSFUL OUTCOME Message-Status-Query-Complete
    UNSUCCESSFUL OUTCOME Message-Status-Ouery-Failure
                           id-Message-Status-Ouery
    PROCEDURE CODE
reset SABP-ELEMENTARY-PROCEDURE ::= {
    INITIATING MESSAGE Reset
    SUCCESSFUL OUTCOME Reset-Complete
    UNSUCCESSFUL OUTCOME Reset-Failure
                           id-Reset
    PROCEDURE CODE
restart-Indication SABP-ELEMENTARY-PROCEDURE ::= {
    INITIATING MESSAGE Restart
    PROCEDURE CODE
                          id-Restart-Indication
failure-Indication SABP-ELEMENTARY-PROCEDURE ::= {
    INITIATING MESSAGE Failure
    PROCEDURE CODE
                          id-Failure-Indication
error-Indication SABP-ELEMENTARY-PROCEDURE ::= {
    INITIATING MESSAGE Error-Indication
    PROCEDURE CODE
                         id-Error-Indication
END
```

## 9.3.3 PDU Definitions

```
IMPORTS
    Broadcast-Message-Content,
    Category,
    Cause,
Criticality-Diagnostics,
    Data-Coding-Scheme,
    Failure-List,
    Message-Identifier,
    New-Serial-Number,
    Number-of-Broadcasts-Completed-List,
    Number-of-Broadcasts-Requested,
    Old-Serial-Number,
    Radio-Resource-Loading-List,
    Recovery-Indication,
    Repetition-Period,
    Serial-Number ,
    Service-Areas-List
FROM SABP-IEs
    ProtocolExtensionContainer{},
    ProtocolIE-Container{},
    SABP-PROTOCOL-EXTENSION,
    SABP-PROTOCOL-IES
FROM SABP-Containers
    id-Broadcast-Message-Content,
    id-Category,
    id-Criticality-Diagnostics,
    id-Cause,
    id-Data-Coding-Scheme,
    id-Failure-List,
    id-Message-Identifier,
    id-New-Serial-Number,
    id-Number-of-Broadcasts-Completed-List,
    id-Number-of-Broadcasts-Requested,
    id-Old-Serial-Number,
    id-Radio-Resource-Loading-List,
    id-Recovery-Indication,
    id-Repetition-Period,
    id-Serial-Number,
    id-Service-Areas-List
FROM SABP-Constants;
-- Write-Replace
Write-Replace ::= SEQUENCE {
    protocolIEs
                        ProtocolIE-Container
                                                   { {Write-Replace-IEs} },
    protocolExtensions
                            ProtocolExtensionContainer { {Write-Replace-Extensions} } OPTIONAL,
    . . .
```

```
Write-Replace-IEs SABP-PROTOCOL-IES ::= {
     ID id-Message-Identifier CRITICALITY reject TYPE Message-Identifier
                                                                        PRESENCE mandatory }
     ID id-New-Serial-Number CRITICALITY reject TYPE New-Serial-Number
                                                                         PRESENCE mandatory }
     ID id-Old-Serial-Number CRITICALITY ignore TYPE Old-Serial-Number
                                                                         PRESENCE optional } |
     ID id-Service-Areas-List CRITICALITY reject TYPE Service-Areas-List
                                                                         PRESENCE mandatory }
     ID id-Category
                       CRITICALITY ignore TYPE Category
                                                                     PRESENCE optional }
     ID id-Repetition-Period CRITICALITY reject TYPE Repetition-Period
                                                                         PRESENCE mandatory }
     ID id-Number-of-Broadcasts-Requested
                  CRITICALITY reject TYPE Number-of-Broadcasts-Requested PRESENCE mandatory }
     ID id-Data-Coding-Scheme CRITICALITY reject TYPE Data-Coding-Scheme
                                                                         PRESENCE mandatory } |
    ID id-Broadcast-Message-Content
                  CRITICALITY reject TYPE Broadcast-Message-Content PRESENCE mandatory } ,
Write-Replace-Extensions SABP-PROTOCOL-EXTENSION ::= {
    ******************
  Write-Replace-Complete
    *************
Write-Replace-Complete ::= SEOUENCE {
                     ProtocolIE-Container
                                              { {Write-Replace-Complete-IEs} },
   protocolIEs
                         ProtocolExtensionContainer { {Write-Replace-Complete-Extensions} } OPTIONAL,
   protocolExtensions
Write-Replace-Complete-IEs SABP-PROTOCOL-IES ::= {
     ID id-Message-Identifier CRITICALITY reject TYPE Message-Identifier
                                                                         PRESENCE mandatory }
     ID id-New-Serial-Number CRITICALITY reject TYPE New-Serial-Number
                                                                        PRESENCE mandatory }
     ID id-Number-of-Broadcasts-Completed-List
                     CRITICALITY reject TYPE Number-of-Broadcasts-Completed-List
                                                      PRESENCE mandatory }|
{ ID id-Criticality-Diagnostics
CRITICALITY ignore TYPE Criticality-Diagnostics
                                             PRESENCE optional },
Write-Replace-Complete-Extensions SABP-PROTOCOL-EXTENSION ::= {
-- Write-Replace-Failure
__ **********************
```

```
Write-Replace-Failure ::= SEQUENCE {
    protocolIEs
                       ProtocolIE-Container
                                                  { {Write-Replace-Failure-IEs} },
                           ProtocolExtensionContainer { {Write-Replace-Failure-Extensions} } OPTIONAL,
   protocolExtensions
Write-Replace-Failure-IEs SABP-PROTOCOL-IES ::= {
     ID id-Message-Identifier CRITICALITY reject TYPE Message-Identifier
                                                                               PRESENCE mandatory }
     ID id-New-Serial-Number CRITICALITY reject TYPE New-Serial-Number
                                                                               PRESENCE mandatory }
     ID id-Failure-List
                               CRITICALITY reject TYPE Failure-List
                                                                           PRESENCE mandatory }
     ID id-Number-of-Broadcasts-Completed-List
                   CRITICALITY ignore TYPE Number-of-Broadcasts-Completed-List
                                               PRESENCE optional } |
{ ID id-Criticality-Diagnostics
CRITICALITY ignore TYPE Criticality-Diagnostics
                                                       PRESENCE optional },
Write-Replace-Failure-Extensions SABP-PROTOCOL-EXTENSION ::= {
-- Kill
Kill ::= SEOUENCE {
                                                  {{Kill-IEs}},
   protocolIEs
                       ProtocolIE-Container
                           ProtocolExtensionContainer {{Kill-Extensions}}
   protocolExtensions
                                                                               OPTIONAL,
Kill-IEs SABP-PROTOCOL-IES ::= {
     ID id-Message-Identifier CRITICALITY reject TYPE Message-Identifier
                                                                               PRESENCE mandatory
                                                                               PRESENCE mandatory
     ID id-Old-Serial-Number CRITICALITY reject TYPE Old-Serial-Number
    { ID id-Service-Areas-List CRITICALITY reject TYPE Service-Areas-List
                                                                               PRESENCE mandatory } ,
    . . .
Kill-Extensions SABP-PROTOCOL-EXTENSION ::= {
-- Kill-Complete
Kill-Complete ::= SEQUENCE {
    protocolIEs
                       ProtocolIE-Container
                                                   {{Kill-Complete-IEs}},
   protocolExtensions
                           ProtocolExtensionContainer {{Kill-Complete-Extensions}}
                                                                                       OPTIONAL,
```

```
Kill-Complete-IEs SABP-PROTOCOL-IES ::= {
     ID id-Message-Identifier CRITICALITY reject TYPE Message-Identifier
                                                                             PRESENCE mandatory }
     ID id-Old-Serial-Number CRITICALITY reject TYPE Old-Serial-Number
                                                                             PRESENCE mandatory }
     ID id-Number-of-Broadcasts-Completed-List
                   CRITICALITY reject
                                          TYPE Number-of-Broadcasts-Completed-List
                                                         PRESENCE mandatory } |
{ ID id-Criticality-Diagnostics
CRITICALITY ignore TYPE Criticality-Diagnostics
                                                      PRESENCE optional },
Kill-Complete-Extensions SABP-PROTOCOL-EXTENSION ::= {
-- Kill-Failure
Kill-Failure ::= SEOUENCE {
                      ProtocolIE-Container
                                                 {{Kill-Failure-IEs}},
   protocolIEs
   protocolExtensions
                          ProtocolExtensionContainer {{Kill-Failure-Extensions}}
                                                                                     OPTIONAL.
Kill-Failure-IEs SABP-PROTOCOL-IES ::= {
     ID id-Message-Identifier CRITICALITY reject TYPE Message-Identifier
                                                                             PRESENCE mandatory
     ID id-Old-Serial-Number CRITICALITY reject TYPE Old-Serial-Number
                                                                             PRESENCE mandatory }
     ID id-Failure-List
                              CRITICALITY reject TYPE Failure-List
                                                                         PRESENCE mandatory }
    ID id-Number-of-Broadcasts-Completed-List
                       CRITICALITY ignore TYPE Number-of-Broadcasts-Completed-List
                                                         PRESENCE optional } |
{ ID id-Criticality-Diagnostics
CRITICALITY ignore TYPE Criticality-Diagnostics
                                                      PRESENCE optional },
Kill-Failure-Extensions SABP-PROTOCOL-EXTENSION ::= {
   ******************
-- Load-Query
Load-Ouery ::= SEOUENCE {
   protocolIEs
                       ProtocolIE-Container
                                                 {{Load-Query-IEs}},
   protocolExtensions
                          ProtocolExtensionContainer {{Load-Query-Extensions}}
                                                                                 OPTIONAL,
```

```
Load-Query-IEs SABP-PROTOCOL-IES ::= {
   { ID id-Service-Areas-List CRITICALITY reject TYPE Service-Areas-List
                                                                   PRESENCE mandatory } ,
Load-Query-Extensions SABP-PROTOCOL-EXTENSION ::= {
    *****************
-- Load-Ouery-Complete
__ **********************
Load-Ouery-Complete ::= SEOUENCE {
               ProtocolIE-Container
                                           {{Load-Query-Complete-IEs}},
   protocolIEs
   protocolExtensions ProtocolExtensionContainer {{Load-Query-Complete-Extensions}} OPTIONAL,
Load-Query-Complete-IEs SABP-PROTOCOL-IES ::= {
   { ID id-Radio-Resource-Loading-List
                    CRITICALITY reject TYPE Radio-Resource-Loading-List
                                                  PRESENCE mandatory }
{ ID id-Criticality-Diagnostics
CRITICALITY ignore TYPE Criticality-Diagnostics
                                               PRESENCE optional },
   . . .
Load-Query-Complete-Extensions SABP-PROTOCOL-EXTENSION ::= {
    -- Load-Ouery-Failure
  ******************
Load-Query-Failure ::= SEQUENCE {
                                           {{Load-Query-Failure-IEs}},
   protocolIEs ProtocolIE-Container
   protocolExtensions ProtocolExtensionContainer {{Load-Query-Failure-Extensions}} OPTIONAL,
Load-Ouery-Failure-IEs SABP-PROTOCOL-IES ::= {
     ID id-Failure-List
                         CRITICALITY reject TYPE Failure-List
                                                                PRESENCE mandatory }
   { ID id-Radio-Resource-Loading-List
                    CRITICALITY ignore TYPE Radio-Resource-Loading-List
```

46

```
PRESENCE optional } |
{ ID id-Criticality-Diagnostics
CRITICALITY ignore TYPE Criticality-Diagnostics
                                                  PRESENCE optional },
Load-Ouery-Failure-Extensions SABP-PROTOCOL-EXTENSION ::= {
       -- Message-Status-Query
  *****************
Message-Status-Ouery ::= SEOUENCE {
   protocolIEs
                  ProtocolIE-Container
                                              {{Message-Status-Ouery-IEs}},
   protocolExtensions ProtocolExtensionContainer {{Message-Status-Ouery-Extensions}} OPTIONAL,
Message-Status-Query-IEs SABP-PROTOCOL-IES ::= {
     ID id-Message-Identifier CRITICALITY reject TYPE Message-Identifier
                                                                        PRESENCE mandatory
     ID id-Old-Serial-Number CRITICALITY reject TYPE Old-Serial-Number
                                                                        PRESENCE mandatory
   { ID id-Service-Areas-List CRITICALITY reject TYPE Service-Areas-List
                                                                        PRESENCE mandatory } ,
Message-Status-Query-Extensions SABP-PROTOCOL-EXTENSION ::= {
    ****************
  Message-Status-Query-Complete
Message-Status-Ouery-Complete ::= SEQUENCE {
   protocolIEs
                        ProtocolIE-Container
                                                  {{Message-Status-Query-Complete-IEs}},
                         ProtocolExtensionContainer {{Message-Status-Query-Complete-Extensions}} OPTIONAL,
   protocolExtensions
Message-Status-Query-Complete-IEs SABP-PROTOCOL-IES ::= {
     ID id-Message-Identifier CRITICALITY reject TYPE Message-Identifier
                                                                        PRESENCE mandatory
     ID id-Old-Serial-Number CRITICALITY reject TYPE Old-Serial-Number
                                                                        PRESENCE mandatory }
     ID id-Number-of-Broadcasts-Completed-List
                     CRITICALITY reject TYPE Number-of-Broadcasts-Completed-List
                                                      PRESENCE mandatory } |
{ ID id-Criticality-Diagnostics
CRITICALITY ignore TYPE Criticality-Diagnostics
                                                  PRESENCE optional },
   . . .
```

```
Message-Status-Query-Complete-Extensions SABP-PROTOCOL-EXTENSION ::= {
-- Message-Status-Query-Failure
  *****************
Message-Status-Query-Failure ::= SEQUENCE {
   protocolIEs
                        ProtocolIE-Container
                                                 {{Message-Status-Query-Failure-IEs}},
   protocolExtensions
                         ProtocolExtensionContainer {{Message-Status-Ouery-Failure-Extensions}} OPTIONAL,
Message-Status-Ouery-Failure-IEs SABP-PROTOCOL-IES ::= {
                                                                        PRESENCE mandatory } |
     ID id-Message-Identifier CRITICALITY reject TYPE Message-Identifier
     ID id-Failure-List
                            CRITICALITY reject TYPE Failure-List
                                                                    PRESENCE mandatory }
     ID id-Old-Serial-Number CRITICALITY reject TYPE Old-Serial-Number
                                                                        PRESENCE mandatory } |
    ID id-Number-of-Broadcasts-Completed-List
                  CRITICALITY ignore TYPE Number-of-Broadcasts-Completed-List
                                                      PRESENCE optional }
{ ID id-Criticality-Diagnostics
CRITICALITY ignore TYPE Criticality-Diagnostics
                                                  PRESENCE optional },
Message-Status-Ouery-Failure-Extensions SABP-PROTOCOL-EXTENSION ::= {
  -- Reset
__ *******************************
Reset ::= SEQUENCE {
                                              {{Reset-IEs}},
   protocolIEs
                     ProtocolIE-Container
                        ProtocolExtensionContainer {{Reset-Extensions}}
   protocolExtensions
                                                                        OPTIONAL,
Reset-IEs SABP-PROTOCOL-IES ::= {
   { ID id-Service-Areas-List CRITICALITY reject TYPE Service-Areas-List
                                                                           PRESENCE mandatory } ,
Reset-Extensions SABP-PROTOCOL-EXTENSION ::= {
```

```
-- Reset-Complete
__ *********************
Reset-Complete ::= SEQUENCE {
   protocolIEs
                   ProtocolIE-Container
                                          {{Reset-Complete-IEs}},
   protocolExtensionS
ProtocolExtensionContainer {{Reset-Complete-Extensions}}
                                                                        OPTIONAL,
Reset-Complete-IEs SABP-PROTOCOL-IES ::= {
   { ID id-Service-Areas-List CRITICALITY reject TYPE Service-Areas-List
                                                                   PRESENCE mandatory } |
{ ID id-Criticality-Diagnostics
CRITICALITY ignore TYPE Criticality-Diagnostics
                                              PRESENCE optional },
Reset-Complete-Extensions SABP-PROTOCOL-EXTENSION ::= {
  *****************
-- Reset-Failure
__ ********************************
Reset-Failure ::= SEOUENCE {
   protocolIEs ProtocolIE-Container
                                          {{Reset-Failure-IEs}},
   protocolExtensions
ProtocolExtensionContainer {{Reset-Failure-Extensions}}
                                                                          OPTIONAL,
Reset-Failure-IEs SABP-PROTOCOL-IES ::= {
    ID id-Failure-List
                     CRITICALITY reject TYPE Failure-List
                                                               PRESENCE mandatory }
   { ID id-Service-Areas-List CRITICALITY reject TYPE Service-Areas-List
                                                                   PRESENCE optional }
{ ID id-Criticality-Diagnostics
CRITICALITY ignore TYPE Criticality-Diagnostics PRESENCE optional } ,
Reset-Failure-Extensions SABP-PROTOCOL-EXTENSION ::= {
  ****************
-- Restart
__ ********************************
```

```
Restart ::= SEQUENCE {
   protocolIEs
                      ProtocolIE-Container
                                             {{Restart-IEs}},
   protocolExtensions
                      ProtocolExtensionContainer {{Restart-Extensions}} OPTIONAL,
Restart-IEs SABP-PROTOCOL-IES ::= {
                                                                 PRESENCE mandatory } |
    ID id-Service-Areas-List CRITICALITY ignore TYPE Service-Areas-List
   { ID id-Recovery-Indication
                            CRITICALITY ignore TYPE Recovery-Indication
                                                                    PRESENCE optional } ,
   . . .
Restart-Extensions SABP-PROTOCOL-EXTENSION ::= {
-- Failure
  Failure ::= SEQUENCE {
   protocolIEs
                      ProtocolIE-Container
                                             {{Failure-IEs}},
                      ProtocolExtensionContainer {{Failure-Extensions}} OPTIONAL,
   protocolExtensions
Failure-IEs SABP-PROTOCOL-IES ::= {
                                                                 PRESENCE mandatory } ,
   { ID id-Service-Areas-List CRITICALITY ignore TYPE Service-Areas-List
   . . .
Failure-Extensions SABP-PROTOCOL-EXTENSION ::= {
    *****************
-- Error-Indication
  ******************
Error-Indication ::= SEQUENCE {
                                             {{Error-Indication-IEs}},
   protocolIEs
                      ProtocolIE-Container
                      ProtocolExtensionContainer {{Error-Indication-Extensions}} OPTIONAL,
   protocolExtensions
Error-Indication-IEs SABP-PROTOCOL-IES ::= {
    ID id-Message-Identifier CRITICALITY ignore TYPE Message-Identifier PRESENCE optional }
    { ID id-Cause
                 CRITICALITY ignore TYPE Cause
                                                           PRESENCE optional }
{ ID id-Criticality-Diagnostics
```

```
CRITICALITY ignore TYPE Criticality-Diagnostics PRESENCE optional },
    ...
}

Error-Indication-Extensions SABP-PROTOCOL-EXTENSION ::= {
    ...
}
END
```

## 9.3.4 Information Element Definitions

```
__ **********************
-- Information Element Definitions
SABP-IEs {
itu-t (0) identified-organization (4) etsi (0) mobileDomain (0)
umts-Access (20) modules (3) sabp (3) version1 (1) sabp-IEs (2) }
DEFINITIONS AUTOMATIC TAGS ::=
BEGIN
IMPORTS
   maxNrOfErrors,
   maxnoofSAI,
   maxNrOfLevels,
   id-MessageStructure,
   id-TypeOfError
FROM SABP-Constants
   Criticality,
   ProcedureCode,
   TriggeringMessage,
   ProtocolIE-ID
FROM SABP-CommonDataTypes
   ProtocolExtensionContainer{},
   SABP-PROTOCOL-EXTENSION
FROM SABP-Containers;
-- A
```

```
Available-Bandwidth
                            ::= INTEGER (0..20480)
-- bits/sec
-- B
Broadcast-Message-Content ::= BIT STRING (SIZE (1..9968))
-- This IE is sent from the CN to the RNC containing user information i.e.
-- the message.
-- C
Category ::= ENUMERATED {
    high-priority,
    background-priority,
    normal-priority,
    default-priority,
    . . .
                        ::= INTEGER {
Cause
    parameter-not-recognised
                                                         (0),
    parameter-value-invalid
                                                         (1),
    valid-CN-message-not-identified
                                                         (2),
    service-area-identity-not-valid
                                                         (3),
    unrecognised-message
                                                         (4),
    missing-mandatory-element
                                                         (5).
    rNC-capacity-exceeded
                                                         (6),
    rNC-memory-exceeded
                                                         (7),
    service-area-broadcast-not-supported
                                                         (8),
    service-area-broadcast-not-operational
                                                         (9),
    message-reference-already-used
                                                         (10),
    unspecifed-error
                                                         (11),
    transfer-syntax-error
                                                         (12),
    semantic-error
                                                         (13),
    message-not-compatible-with-receiver-state
                                                         (14),
    abstract-syntax-error-reject
                                                         (15),
    abstract-syntax-error-ignore-and-notify
                                                         (16),
    abstract-syntax-error-falsely-constructed-message
                                                         (17)
} (0..255)
Criticality-Diagnostics
                                 ::= SEOUENCE {
                            ProcedureCode
    procedureCode
                                                     OPTIONAL,
    triggeringMessage
                            TriggeringMessage
                                                     OPTIONAL,
    procedureCriticality
                                 Criticality
                                                     OPTIONAL,
    iEsCriticalityDiagnostics
                                     CriticalityDiagnostics-IE-List OPTIONAL,
                            ProtocolExtensionContainer { {CriticalityDiagnostics-ExtIEs} } OPTIONAL,
    iE-Extensions
    . . .
CriticalityDiagnostics-ExtIEs SABP-PROTOCOL-EXTENSION ::= {
CriticalityDiagnostics-IE-List ::= SEQUENCE (SIZE (1..maxNrOfErrors)) OF
```

```
SEQUENCE {
       iECriticality
                           Criticality,
        iE-ID
                            ProtocolIE-ID.
       repetitionNumber
                                RepetitionNumber0
                                                        OPTIONAL,
        iE-Extensions
                                ProtocolExtensionContainer { {CriticalityDiagnostics-IE-List-ExtIEs} } OPTIONAL,
CriticalityDiagnostics-IE-List-ExtIEs SABP-PROTOCOL-EXTENSION ::= {
       ID id-MessageStructure
                                   CRITICALITY ignore
                                                            EXTENSION MessageStructure
                                                                                            PRESENCE optional } |
       ID id-TypeOfError
                                    CRITICALITY ignore
                                                            EXTENSION TypeOfError
                                                                                            PRESENCE mandatory },
    . . .
MessageStructure ::= SEOUENCE (SIZE (1..maxNrOfLevels)) OF
    SEQUENCE {
       iE-ID
                                ProtocolIE-ID,
        repetitionNumber
                                RepetitionNumber1
                                                        OPTIONAL,
                                ProtocolExtensionContainer { {MessageStructure-ExtIEs} } OPTIONAL,
       iE-Extensions
        . . .
MessageStructure-ExtIEs SABP-PROTOCOL-EXTENSION ::= {
-- D
Data-Coding-Scheme
                           ::= BIT STRING (SIZE (8))
-- E
-- F
Failure-List ::= SEOUENCE (SIZE (1..maxnoofSAI)) OF Failure-List-Item
Failure-List-Item ::= SEOUENCE {
    service-area-identifier
                                Service-Area-Identifier,
                            Cause,
        iE-Extensions
                            ProtocolExtensionContainer { {FailureListItemIE-ExtIEs} } OPTIONAL,
FailureListItemIE-ExtIEs SABP-PROTOCOL-EXTENSION ::= {
-- G
-- H
```

```
-- I
-- J
-- K
-- L
-- M
Message-Identifier ::= BIT STRING (SIZE (16))
-- N
New-Serial-Number
                               ::= Serial-Number
Number-of-Broadcasts-Completed-List ::= SEOUENCE (SIZE (1..maxnoofSAI)) OF
    Number-of-Broadcasts-Completed-List-Item
Number-of-Broadcasts-Completed-List-Item ::= SEQUENCE {
    service-area-identifier
                             Service-Area-Identifier,
    number-of-broadcasts-compl
                                    INTEGER (0..65535),
    number-of-broadcasts-compl-info Number-Of-Broadcasts-Completed-Info
                                                                                OPTIONAL,
                       ProtocolExtensionContainer { {NoOfBroadcastsCompletedListItemIE-ExtIEs} } OPTIONAL,
    iE-Extensions
        . . .
NoOfBroadcastsCompletedListItemIE-ExtIEs SABP-PROTOCOL-EXTENSION ::= {
Number-Of-Broadcasts-Completed-Info
                                        ::= ENUMERATED {
    overflow,
    unknown,
    . . .
Number-of-Broadcasts-Requested
                                    ::= INTEGER {
   broadcast-indefinitely (0)
} (0..65535)
-- O
Old-Serial-Number
                                ::= Serial-Number
-- P
-- Q
-- R
Radio-Resource-Loading-List ::= SEQUENCE (SIZE (1..maxnoofSAI)) OF
    Radio-Resource-Loading-List-Item
```

54

```
Radio-Resource-Loading-List-Item ::= SEQUENCE {
    service-area-identifier
                               Service-Area-Identifier.
    available-bandwidth Available-Bandwidth.
                       ProtocolExtensionContainer { {RadioResourceLoadingListItemIE-ExtIEs} } OPTIONAL,
    iE-Extensions
        . . .
RadioResourceLoadingListItemIE-ExtIEs SABP-PROTOCOL-EXTENSION ::= {
Recovery-Indication ::= ENUMERATED {
    data-lost,
    data-available
RepetitionNumber0
                         ::= INTEGER(0..255)
RepetitionNumber1
                           ::= INTEGER(1..256)
Repetition-Period
                         ::= INTEGER (1..4096)
-- Each unit represents a repetition of one second to a maximum of
-- once per 4096 seconds (~1 hour).
-- S
Serial-Number
                           ::= BIT STRING (SIZE (16))
Service-Area-Identifier ::= SEQUENCE {
                               OCTET STRING (SIZE (3))
    pLMNidentity
                    -- Digits 0 to 9, two digits per octet.
                    -- Each octet encoded 0000 to 1001.
                    -- 1111 used as filler
                    -- Bit 4 to 1 of octet n encoding digit 2n-1.
                    -- Bit 8 to 5 of octet n encoding digit 2n.
                    -- The PLMNidentity consists of 3 digits from MCC
                    -- followed by either a filler plus 2 digits
                    -- from MNC (in case of 2 digit MNC) or 3 digits --
                    -- from MNC (in case of 3 digit MNC).
                    OCTET STRING (SIZE (2))
    lac
                    -- 0000 and FFFE not allowed
                   OCTET STRING (SIZE (2))
    sac
-- **TODO** The IE type for these parameters is not known as yet
Service-Areas-List ::= SEQUENCE (SIZE (1..maxnoofSAI)) OF Service-Area-Identifier
-- T
TypeOfError ::= ENUMERATED {
    not-understood,
```

```
missing,
...
}
-- U
-- V
-- W
-- X
-- Y
END
```

## 9.3.5 Common Definitions

```
******************
-- Common definitions
  ****************
SABP-CommonDataTypes {
itu-t (0) identified-organization (4) etsi (0) mobileDomain (0)
umts-Access (20) modules (3) sabp (3) version1 (1) sabp-CommonDataTypes (3) }
DEFINITIONS AUTOMATIC TAGS ::=
BEGIN
             ::= ENUMERATED { reject, ignore, notify }
Criticality
             ::= ENUMERATED { optional, conditional, mandatory }
Presence
ProcedureCode
                 ::= INTEGER (0..255)
ProtocolExtensionID ::= INTEGER (0..65535)
ProtocolIE-ID
               ::= INTEGER (0..65535)
TriggeringMessage
                    ::= ENUMERATED {initiating-message, successful-outcome, unsuccessful-outcome, outcome}
END
```

### 9.3.6 Constant Definitions

```
-- Constant definitions
SABP-Constants {
itu-t (0) identified-organization (4) etsi (0) mobileDomain (0)
umts-Access (20) modules (3) sabp (3) version1 (1) sabp-Constants (4) }
DEFINITIONS AUTOMATIC TAGS ::=
BEGIN
     -- Elementary Procedures
__ *********************
id-Write-Replace
                       INTEGER ::= 0
id-Kill
                    INTEGER ::= 1
id-Load-Status-Enquiry
                          INTEGER ::= 2
id-Message-Status-Query
                          INTEGER ::= 3
id-Restart-Indication
                          INTEGER ::= 4
id-Reset
                    INTEGER ::= 5
id-Failure-Indication
                          INTEGER ::= 6
id-Error-Indication
                       INTEGER ::= 7
-- IEs
__ ********************
id-Broadcast-Message-Content
                              INTEGER ::= 0
id-Category
                       INTEGER ::= 1
id-Cause
                    INTEGER ::= 2
id-Criticality-Diagnostics INTEGER ::=3
id-Data-Coding-Scheme
                          INTEGER ::= 4
id-Failure-List
                       INTEGER ::= 5
id-Message-Identifier
                       INTEGER ::= 6
id-New-Serial-Number
                          INTEGER ::= 7
id-Number-of-Broadcasts-Completed-List INTEGER ::= 8
id-Number-of-Broadcasts-Requested
                                 INTEGER ::= 9
id-Old-Serial-Number
                              INTEGER ::= 10
id-Radio-Resource-Loading-List INTEGER ::= 11
id-Recovery-Indication INTEGER ::= 12
id-Repetition-Period
                       INTEGER ::= 13
id-Serial-Number
                       INTEGER ::= 14
id-Service-Areas-List
                          INTEGER ::= 15
id-MessageStructure
                          INTEGER ::= 16
id-TypeOfError
                          INTEGER ::= 17
__ **********************
```

## 9.3.7 Container Definitions

END

```
__ ***********************************
-- Container definitions
__ *********************
SABP-Containers {
itu-t (0) identified-organization (4) etsi (0) mobileDomain (0)
umts-Access (20) modules (3) sabp (3) version1 (1) sabp-Containers (5) }
DEFINITIONS AUTOMATIC TAGS ::=
BEGIN
__ *********************************
-- IE parameter types from other modules.
__ ***********************************
IMPORTS
   Criticality,
   Presence,
   ProtocolExtensionID,
   ProtocolIE-ID
FROM SABP-CommonDataTypes
   maxProtocolExtensions,
   maxProtocolIEs
FROM SABP-Constants;
```

58

```
__ ********************
-- Class Definition for Protocol IEs
  *****************
SABP-PROTOCOL-IES ::= CLASS {
   &id
                ProtocolIE-ID
   &criticality
                      Criticality
                                   DEFAULT ignore,
   &Value,
   &presence
                   Presence
WITH SYNTAX {
                &id
   CRITICALITY
                &criticality
   TYPE
                   &Value
   PRESENCE
                   &presence
-- Class Definition for Protocol Extensions
SABP-PROTOCOL-EXTENSION ::= CLASS {
   &id
                ProtocolExtensionID
   &criticality
                      Criticality
                                   DEFAULT ignore,
   &Extension,
   &presence
                Presence
WITH SYNTAX {
                &id
   CRITICALITY
                   &criticality
   EXTENSION
                   &Extension
   PRESENCE
                   &presence
     -- Container for Protocol IEs
  ProtocolIE-Container {SABP-PROTOCOL-IES : IEsSetParam} ::=
   SEQUENCE (SIZE (0..maxProtocolIEs)) OF
   ProtocolIE-Field {{IEsSetParam}}
ProtocolIE-Field {SABP-PROTOCOL-IES : IESSetParam} ::= SEQUENCE {
                SABP-PROTOCOL-IES.&id
                                             ({IEsSetParam}),
   criticality
                 SABP-PROTOCOL-IES.&criticality
                                                   ({IEsSetParam}{@id}),
   value
                   SABP-PROTOCOL-IES.&Value
                                                   ({IEsSetParam}{@id})
```

END

```
__ *******************
-- Container Lists for Protocol IE Containers
__ **********************
ProtocolIE-ContainerList {INTEGER : lowerBound, INTEGER : upperBound, SABP-PROTOCOL-IES : IESSetParam} ::=
   SEQUENCE (SIZE (lowerBound..upperBound)) OF
   ProtocolIE-Container {{IEsSetParam}}
__ ********************************
-- Container for Protocol Extensions
__ *********************
ProtocolExtensionContainer {SABP-PROTOCOL-EXTENSION : ExtensionSetParam} ::=
   SEQUENCE (SIZE (1..maxProtocolExtensions)) OF
   ProtocolExtensionField {{ExtensionSetParam}}
ProtocolExtensionField {SABP-PROTOCOL-EXTENSION : ExtensionSetParam} ::= SEQUENCE {
                SABP-PROTOCOL-EXTENSION.&id
                                               ({ExtensionSetParam}),
   criticality
                 SABP-PROTOCOL-EXTENSION.&criticality
                                                         ({ExtensionSetParam}{@id}),
   extensionValue
                                                         ({ExtensionSetParam}{@id})
                   SABP-PROTOCOL-EXTENSION. & Extension
```

# 9.4 Message Transfer Syntax

SABP shall use the ASN.1 Basic Packed Encoding Rules (BASIC-PER) Aligned Variant as transfer syntax as specified in ref. [9].

The following encoding rules apply in addition to what has been specified in X.691 [9]:

When a bitstring value is placed in a bit-field as specified in 15.6 to 15.11 in [9], the leading bit of the bitstring value shall be placed in the leading bit of the bit-field, and the trailing bit of the bitstring value shall be placed in the trailing bit of the bit-field.

NOTE - When using the "bstring" notation, the leading bit of the bitstring value is on the left, and the trailing bit of the bitstring value is on the right. The term 'leading bit' is to be interpreted as equal to the term 'first bit' defined in [7].

# Handling of Unknown, Unforeseen or Erroneous Protocol Data

### 10.1 General

Protocol Error cases can be divided into three classes:

- Transfer Syntax Error;
- Abstract Syntax Error;
- Logical Error.

Protocol errors can occur in the following functions within a receiving node:

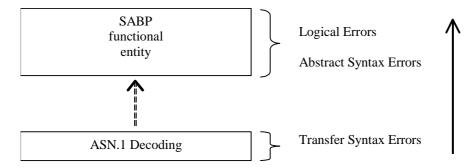


Figure 14: Protocol Errors in SABP

The information stated in subclauses 10.2, 10.3 and 10.4, to be included in the message used when reporting an error, is what at minimum shall be included. Other optional information elements within the message may also be included, if available. This is also valid for the case when the reporting is done with a response message. The latter is an exception to what is stated in subclause 4.1.

# 10.2 Transfer Syntax Error

A Transfer Syntax Error occurs when the receiver is not able to decode the received physical message Transfer syntax errors are always detected in the process of ASN.1 decoding. If a Transfer Syntax Error occurs, the receiver should initiate Error Indication procedure with appropriate cause value for the Transfer Syntax protocol error.

# 10.3 Abstract Syntax Error

#### 10.3.1 General

An Abstract Syntax Error occurs when the receiving functional SABP entity:

- 1. receives IEs or IE groups that cannot be understood (unknown IE id);
- 2. receives IEs for which the logical range is violated (e.g.: ASN.1 definition: 0 to 15, the logical range is 0 to 10 (values 11 to 15 are undefined), and 12 will be received; this case will be handled as an abstract syntax error using criticality information sent by the originator of the message);
- 3. does not receive IEs or IE groups but according to the specified presence of the concerning object, the IEs or IE groups should have been present in the received message.
- 4. receives IEs or IE groups that are defined to be part of that message in wrong order or with too many occurrences of the same IE or IE group
- 5. receives IEs or IE groups but according to the conditional presence of the concerning object and the specified condition, the IEs or IE groups should not have been present in the received message.

Cases 1 and 2 (not comprehended IE/IE group) are handled based on received Criticality information. Case 3 (missing IE/IE group) is handled based on Criticality information and Presence information for the missing IE/IE group specified in the version of the specification used by the receiver. Case 4 (IEs or IE groups in wrong order or with too many occurrences) and Case 5 (erroneously present conditional IEs or IE groups) result in rejecting the procedure.

If an Abstract Syntax Error occurs, the receiver shall read the remaining message and shall then for each detected Abstract Syntax Error act according to the Criticality Information and Presence Information for the IE/IE group due to which Abstract Syntax Error occurred in accordance with subclauses 10.3.4 and 10.3.5. The handling of cases 4 and 5 is specified in subclause 10.3.6.

# 10.3.2 Criticality Information

In the SABP messages there is criticality information set for individual IEs and/or IE groups. This criticality information instructs the receiver how to act when receiving an IE or an IE group that is not comprehended i.e. the entire item (IE or IE group) which is not (fully or partially) comprehended shall be treated in accordance with its own criticality information as specified in subclause 10.3.4.

In addition, the criticality information is used in case of the missing IE/IE group abstract syntax error (see subclause 10.3.5).

The receiving node shall take different actions depending on the value of the Criticality Information. The three possible values of the Criticality Information for an IE/IE group are:

- Reject IE;
- Ignore IE and Notify Sender;
- Ignore IE.

The following rules restrict when a receiving entity may consider an IE, an IE group or an EP not comprehended (not implemented), and when action based on criticality information is applicable:

- 1. IE or IE group: When one new or modified IE or IE group is implemented for one EP from a standard version, then other new or modified IEs or IE groups specified for that EP in that standard version shall be considered comprehended by the receiving entity (some may still remain unsupported).
  - Note that this restriction is applicable to a sending entity for constructing messages.
- 2. EP: The comprehension of different EPs within a standard version or between different standard versions is not mandated. Any EP that is not supported may be considered not comprehended, even if another EP from that standard version is comprehended, and action based on criticality shall be applied.

When the criticality information cannot even be decoded in a not comprehended IE or IE group, the Error Indication procedure shall be initiated with an appropriate cause value.

#### 10.3.3 Presence Information

For many IEs/IE groups which are optional according to the ASN.1 transfer syntax, SABP specifies separately if the presence of these IEs/IE groups is optional or mandatory with respect to RNS application by means of the presence field of the concerning object of class SABP-PROTOCOL-IES, SABP-PROTOCOL-IES-PAIR, SABP-PROTOCOL-EXTENSION or SABP-PRIVATE-IES.

The presence field of the indicated classes supports three values:

- 1. Optional;
- 2. Conditional;
- 3. Mandatory.

If an IE/IE group is not included in a received message and the presence of the IE/IE group is mandatory or the presence is conditional and the condition is true according to the version of the specification used by the receiver, an abstract syntax error occurs due to a missing IE/IE group.

## 10.3.4 Not comprehended IE/IE group

#### 10.3.4.1 Procedure Code

The receiving node shall treat the different types of received criticality information of the *Procedure Code* according to the following:

#### Reject IE:

If a message is received with a *Procedure Code* marked with "*Reject IE*" which the receiving node does not comprehend, the receiving node shall reject the procedure using the Error Indication procedure.

Ignore IE and Notify Sender:

- If a message is received with a *Procedure Code* marked with "*Ignore IE and Notify Sender*" which the receiving node does not comprehend, the receiving node shall ignore the procedure and initiate the Error Indication procedure.

#### Ignore IE:

- If a message is received with a *Procedure Code* marked with "*Ignore IE*" which the receiving node does not comprehend, the receiving node shall ignore the procedure.

When using the Error Indication procedure to reject a procedure or to report an ignored procedure it shall include the *Procedure Code* IE, the *Triggering Message* IE, and the *Procedure Criticality* IE in the *Criticality Diagnostics* IE.

#### 10.3.4.1A Type of Message

When the receiving node cannot decode the *Type of Message* IE, the Error Indication procedure shall be initiated with an appropriate cause value.

#### 10.3.4.2 IEs other than the Procedure Code and Type of Message

The receiving node shall treat the different types of received criticality information of an IE/IE group other than the *Procedure Code* according to the following:

#### **Reject IE:**

- If a message *initiating* a procedure is received containing one or more IEs/IE groups marked with "*Reject IE*" which the receiving node does not comprehend; none of the functional requests of the message shall be executed. The receiving node shall reject the procedure and report the rejection of one or more IEs/IE groups using the

message normally used to report unsuccessful outcome of the procedure. In case the information received in the initiating message was insufficient to determine a value for all IEs that are required to be present in the message used to report the unsuccessful outcome of the procedure, the receiving node shall instead terminate the procedure and initiate the Error Indication procedure.

- If a message *initiating* a procedure that does not have a message to report unsuccessful outcome is received containing one or more IEs/IE groups marked with "*Reject IE*" which the receiving node does not comprehend, the receiving node shall terminate the procedure and initiate the Error Indication procedure.
- If a *response* message is received containing one or more IEs marked with "*Reject IE*" which the receiving node does no comprehend, the receiving node shall consider the procedure as unsuccessfully terminated and initiate local error handling.

#### Ignore IE and Notify Sender:

- If a message *initiating* a procedure is received containing one or more Ies/IE groups marked with "*Ignore IE and Notify Sender*" which the receiving node does not comprehend, the receiving node shall ignore the content of the not comprehended IEs/IE groups, continue with the procedure as if the not comprehended IEs/IE groups were not received (except for the reporting) using the understood IEs/IE groups, and report in the response message of the procedure that one or more IEs/IE groups have been ignored. In case the information received in the initiating message was insufficient to determine a value for all IEs that are required to be present in the response message, the receiving node shall instead terminate the procedure and initiate the Error Indication procedure.
- if a message initiating a procedure that does not have a message to report the outcome of the procedure is received containing one or more IEs/IE groups marked with "Ignore IE and Notify Sender" which the receiving node does not comprehend, the receiving node shall ignore the content of the not comprehended IEs/IE groups, continue with the procedure as if the not comprehended IEs/IE groups were not received (except for the reporting) using the understood IEs/IE groups, and initiate the Error Indication procedure to report that one or more IEs/IE groups have been ignored.
- If a response message is received containing one or more IEs/IE groups marked with "Ignore IE and Notify
  Sender" which the receiving node does not comprehend, the receiving node shall ignore the content of the not
  comprehended IE/IE groups, continue with the procedure as if the not comprehended IEs/IE groups were not
  received (except for the reporting) using the understood IEs/IE groups and initiate the Error Indication
  procedure.

#### **Ignore IE:**

- If a message *initiating* a procedure is received containing one or more IEs/IE groups marked with "*Ignore IE*" which the receiving node does not comprehend, the receiving node shall ignore the content of the not comprehended IEs/IE groups and continue with the procedure as if the not comprehended IEs/IE groups were not received using only the understood IEs/IE groups.
- If a *response* message is received containing one or more IEs/IE groups marked with "*Ignore IE*" which the receiving node does not comprehend, the receiving node shall ignore the content of the not comprehended IEs/IE groups and continue with the procedure as if the not comprehended IEs/IE groups were not received using the understood IEs/IE groups.

When reporting not comprehended IEs/IE groups marked with "Reject IE" or "Ignore IE and Notify Sender" using a response message defined for the procedure, the Information Element Criticality Diagnostics IE shall be included in the Criticality Diagnostics IE for each reported IE/IE group. In the Information Element Criticality Diagnostics IE the Repetition Number IE shall be included and in addition, if the not comprehended IE/IE group is not at message hierarchy level 1 (top level; see annex A) also the Message Structure IE shall be included.

When reporting not comprehended IEs/IE groups marked with "Reject IE" or "Ignore IE and Notify Sender" using the Error Indication procedure, the Procedure Code IE, the Triggering Message IE, Procedure Criticality IE, and the Information Element Criticality Diagnostics IE shall be included in the Criticality Diagnostics IE for each reported IE/IE group. In the Information Element Criticality Diagnostics IE the Repetition Number IE shall be included and in addition, if the not comprehended IE/IE group is not at message hierarchy level 1 (top level; see annex A) also the Message Structure IE shall be included.

# 10.3.5 Missing IE or IE group

The receiving node shall treat the missing IE/IE group according to the criticality information for the missing IE/IE group in the received message specified in the version of the present document used by the receiver:

#### **Reject IE:**

- if a received message *initiating* a procedure is missing one or more IEs/IE groups with specified criticality "Reject IE"; none of the functional requests of the message shall be executed. The receiving node shall reject the procedure and report the missing IEs/IE groups using the message normally used to report unsuccessful outcome of the procedure. In case the information received in the initiating message was insufficient to determine a value for all IEs that are required to be present in the message used to report the unsuccessful outcome of the procedure, the receiving node shall instead terminate the procedure and initiate the Error Indication procedure.
- if a received message *initiating* a procedure that does not have a message to report unsuccessful outcome is missing one or more IEs/IE groups with specified criticality "*Reject IE*", the receiving node shall terminate the procedure and initiate the Error Indication procedure.
- if a received *response* message is missing one or more IEs/IE groups with specified criticality "*Reject IE*, the receiving node shall consider the procedure as unsuccessfully terminated and initiate local error handling.

#### Ignore IE and Notify Sender:

- if a received message *initiating* a procedure is missing one or more IEs/IE groups with specified criticality "*Ignore IE and Notify Sender*", the receiving node shall ignore that those IEs are missing and continue with the procedure based on the other IEs/IE groups present in the message and report in the response message of the procedure that one or more IEs/IE groups were missing. In case the information received in the initiating message was insufficient to determine a value for all IEs that are required to be present in the response message, the receiving node shall instead terminate the procedure and initiate the Error Indication procedure.
- if a received message *initiating* a procedure that does not have a message to report the outcome of the procedure is missing one or more IEs/IE groups with specified criticality "*Ignore IE and Notify Sender*", the receiving node shall ignore that those IEs are missing and continue with the procedure based on the other IEs/IE groups present in the message and initiate the Error Indication procedure to report that one or more IEs/IE groups were missing.
- if a received *response* message is missing one or more IEs/IE groups with specified criticality "*Ignore IE and Notify Sender*", the receiving node shall ignore that those IEs are missing and continue with the procedure based on the other IEs/IE groups present in the message and initiate the Error Indication procedure to report that one or more IEs/IE groups were missing.

#### **Ignore IE:**

- if a received message *initiating* a procedure is missing one or more IEs/IE groups with specified criticality "*Ignore IE*", the receiving node shall ignore that those IEs are missing and continue with the procedure based on the other IEs/IE groups present in the message.
- if a received *response* message is missing one or more IEs/IE groups with specified criticality "*Ignore IE*", the receiving node shall ignore that those IEs/IE groups are missing and continue with the procedure based on the other IEs/IE groups present in the message.

When reporting missing IEs/IE groups with specified criticality "Reject IE" or "Ignore IE and Notify Sender" using a response message defined for the procedure, the Information Element Criticality Diagnostics IE shall be included in the Criticality Diagnostics IE for each reported IE/IE group In the Information Element Criticality Diagnostics IE the Repetition Number IE shall be included and in addition, if the missing IE/IE group is not at message hierarchy level 1 (top level; see annex A) also the Message Structure IE shall be included..

When reporting missing IEs/IE groups with specified criticality "Reject IE" or "Ignore IE and Notify Sender" using the Error Indication procedure, the Procedure Code IE, the Triggering Message IE, Procedure Criticality IE, and the Information Element Criticality Diagnostics IE shall be included in the Criticality Diagnostics IE for each reported IE/IE group. In the Information Element Criticality Diagnostics IE the Repetition Number IE shall be included and in addition, if the missing IE/IE group is not at message hierarchy level 1 (top level; see annex A) also the Message Structure IE shall be included.

# 10.3.6 IEs or IE groups received in wrong order or with too many occurrences or erroneously present

If a message with IEs or IE groups in wrong order or with too many occurrences is received or if IEs or IE groups with a conditional presence are present when the condition is not met (i.e. erroneously present), the receiving node shall behave according to the following:

- If a message *initiating* a procedure is received containing IEs or IE groups in wrong order or with too many occurrences or erroneously present, none of the functional requests of the message shall be executed. The receiving node shall reject the procedure and report the cause value "Abstract Syntax Error (Falsely Constructed Message)" using the message normally used to report unsuccessful outcome of the procedure. In case the information received in the initiating message was insufficient to determine a value for all IEs that are required to be present in the message used to report the unsuccessful outcome of the procedure, the receiving node shall instead terminate the procedure and initiate the Error Indication procedure.
- If a message *initiating* a procedure that does not have a message to report unsuccessful outcome is received containing IEs or IE groups in wrong order or with too many occurrences or erroneously present, the receiving node shall terminate the procedure and initiate the Error Indication procedure, and use cause value "Abstract Syntax Error (Falsely Constructed Message)".
- If a *response* message is received containing IEs or IE groups in wrong order or with too many occurrences or erroneously present, the receiving node shall consider the procedure as unsuccessfully terminated and initiate local error handling.

When determining the correct order only the IEs specified in the specification version used by the receiver shall be considered.

# 10.4 Logical Error

Logical error situations occur when a message is comprehended correctly, but the information contained within the message is not valid (i.e. semantic error), or describes a procedure which is not compatible with the state of the receiver. In these conditions, the following behaviour shall be performed (unless otherwise specified) as defined by the class of the elementary procedure, irrespective of the criticality information of the IE's/IE groups containing the erroneous values.

#### Class 1:

Where the logical error occurs in a request message of a class 1 procedure, and the procedure has a failure message, the failure message shall be sent with an appropriate cause value. Typical cause values are:

- Semantic Error;
- Message not compatible with receiver state.

Where the logical error is contained in a request message of a class 1 procedure, and the procedure does not have a failure message, the procedure shall be terminated and the Error Indication procedure shall be initiated with an appropriate cause value. The *Procedure Code* IE and the *Triggering Message* IE within the *Criticality Diagnostics* IE shall then be included in order to identify the message containing the logical error.

Where the logical error exists in a response message of a class 1 procedure, the procedure shall be considered as unsuccessfully terminated and local error handling shall be initiated.

#### Class 2:

Where the logical error occurs in a message of a class 2 procedure, the procedure shall be terminated and the Error Indication procedure shall be initiated with an appropriate cause value. The *Procedure Code* IE and the *Triggering Message* IE within the *Criticality Diagnostics* IE shall then be included in order to identify the message containing the logical error.

# 10.5 Exceptions

The error handling for all the cases described hereafter shall take precedence over any other error handling described in the other subclauses of clause 10.

- If any type of error (Transfer Syntax Error, Abstract Syntax Error or Logical Error) is detected in the ERROR INDICATION message, it shall not trigger the Error Indication procedure in the receiving Node but local error handling.
- In case a response message, failure message or Error Indication message needs to be returned, but the information necessary to determine the receiver of that message is missing, the procedure shall be considered as unsuccessfully terminated and local error handling shall be initiated.

# Annex A (informative): Guidelines for Usage of the Criticality Diagnostics IE

# A.1 EXAMPLE MESSAGE Layout

Assume the following message format:

IE/Group Name	Presence	Range	IE type and reference	Semantics description	Criticality	Assigned Criticality
Message Type	M				YES	reject
Α	M				YES	reject
В	M				YES	reject
>E		1 <maxe></maxe>			EACH	ignore
>>F		1 <maxf></maxf>			-	
>>>G		03,			EACH	ignore
>>H		1 <maxh></maxh>			EACH	ignore
>>>G		03,			EACH	ignore and notify
>>G	M				YES	reject
>>J		1 <maxj></maxj>			-	
>>>G		03,			EACH	reject
С	M				YES	reject
>K		1 <maxk></maxk>			EACH	ignore and notify
>>L		1 <maxl></maxl>			-	
>>>M	0				-	
D	M				YES	reject

Note 1. The IEs F, J, and L do not have assigned criticality. The IEs F, J, and L are consequently realised as the ASN.1 type SEQUENCE OF of "ordinary" ASN.1 type, e.g. INTEGER. On the other hand, the repeatable IEs with assigned criticality are realised as the ASN.1 type SEQUENCE OF of an IE object, e.g. ProtocolIE-Container.

For the corresponding ASN.1 layout, see subclause A.4.

# A.2 Example on a Received EXAMPLE MESSAGE

Assume further more that a received message based on the above tabular format is according to figure A.1.

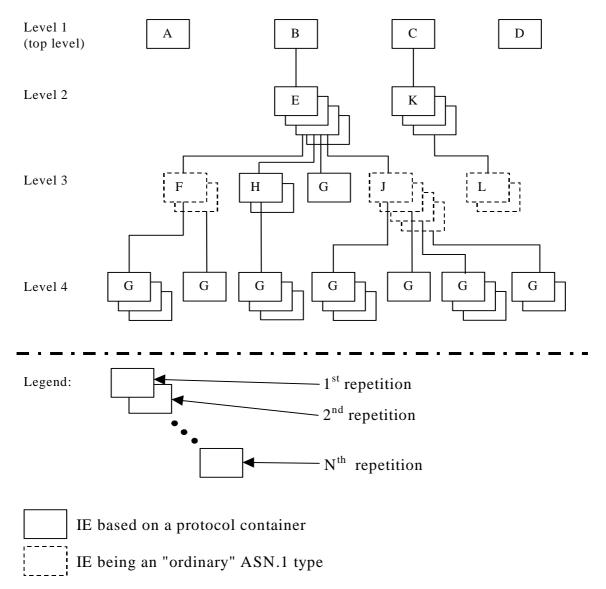
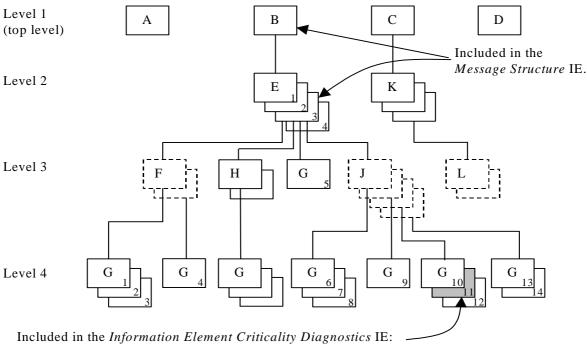


Figure A.1: Example of content of a received SABP message based on the EXAMPLE MESSAGE

# A.3 Content of Criticality Diagnostics

# A.3.1 Example 1



- a) IE ID IE
- b) Repetition Number IE

Figure A.2: Example of a received SABP message containing a not comprehended IE

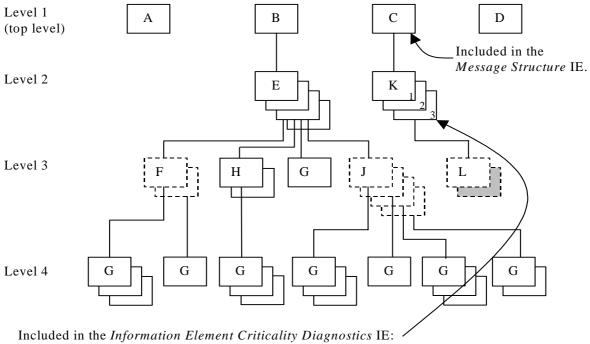
If there is an error within the instance marked as grey in the IE G in the IE J shown in the figure A.2, this will be reported within the *Information Element Criticality Diagnostics* IE within the *Criticality Diagnostics* IE as follows:

IE name	Value	Comment	
IE Criticality	reject	Criticality for IE on the reported level, i.e. level 4.	
IE ID	id-G	IE ID from the reported level, i.e. level 4.	
Repetition Number	11	Repetition number on the reported level, i.e. level 4. (Since the IE E (level 2) is the lowest level included in the <i>Message Structure</i> IE this is the eleventh occurrence of IE G within the IE E (level 2).	
Type of Error	not underst ood		
Message Structure, first repetition			
>IE ID	id-B	IE ID from level 1.	
Message Structure, second repetition			
>IE ID	id-E	IE ID from the lowest level above the reported level, i.e. level 2.	
>Repetition Number	3	Repetition number from the lowest level above the reported level, i.e. level 2.	

Note 2. The IE J on level 3 cannot be included in the *Message Structure* IE since they have no criticality of their own

Note 3. The repetition number of the reported IE indicates the number of repetitions of IE G received up to the detected erroneous repetition, counting all occurrences of the IE G below the same instance of the previous level with assigned criticality (instance 3 of IE E on level 2).

# A.3.2 Example 2



- a) IE ID IE
- b) Repetition Number IE

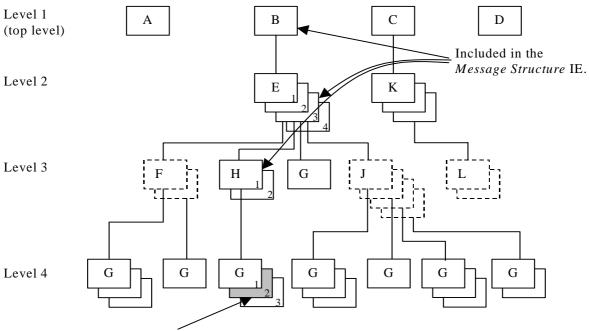
Figure A.3: Example of a received SABP message containing a not comprehended IE

If there is an error within the second instance (marked as grey) in the sequence (IE L in the tabular format) on level 3 below IE K in the structure shown in the figure A.3, this will be reported within the *Information Element Criticality Diagnostics* IE within the *Criticality Diagnostics* IE as follows:

IE name	Value	Comment
IE Criticality	ignore	Criticality for IE on the reported level, i.e. level 2.
	and	
	notify	
IE ID	id-K	IE ID from the reported level, i.e. level 2.
Repetition	3	Repetition number on the reported level, i.e. level 2.
Number		
Type of Error	not	
	underst	
	ood	
Message Structure, first repetition		
>IE ID	id-C	IE ID from the lowest level above the reported level, i.e. level 1.

Note 4. The IE L on level 3 cannot be reported individually included in the *Message Structure* IE since it has no criticality of its own.

# A.3.3 Example 3



Included in the Information Element Criticality Diagnostics IE:

- a) IE ID IE
- b) Repetition Number IE

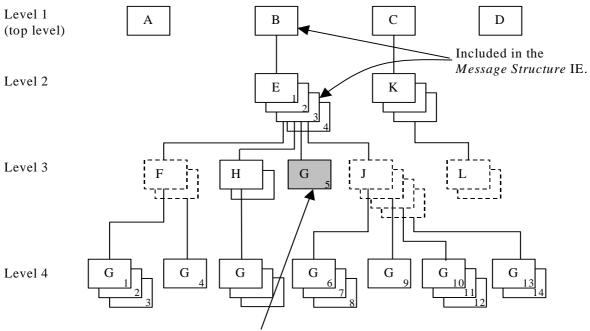
Figure A.4: Example of a received SABP message containing a not comprehended IE

If there is an error within the instance marked as grey in the IE G in the IE H shown in the figure A.4, this will be reported within the *Information Element Criticality Diagnostics* IE within the *Criticality Diagnostics* IE as follows:

IE name	Value	Comment	
IE Criticality	reject	Criticality for IE on the reported level, i.e. level 4.	
IE ID	id-G	IE ID from the reported level, i.e. level 4.	
Repetition Number	2	Repetition number on the reported level, i.e. level 4.	
Type of Error	not		
	underst		
	ood		
Message Structur	Message Structure, first repetition		
>IE ID	id-B	IE ID from level 1.	
Message Structur	Message Structure, second repetition		
>IE ID	id-E	IE ID from level 2.	
>Repetition	3	Repetition number from level 2.	
Number			
Message Structure, third repetition			
>IE ID	id-H	IE ID from the lowest level above the reported level, i.e. level 3.	
>Repetition Number	1	Repetition number from the lowest level above the reported level, i.e. level 3.	

Note 5. The repetition number of level 4 indicates the number of repetitions of IE G received up to the detected erroneous repetition, counted below the same instance of the previous level with assigned criticality (instance 1 of IE H on level 3).

# A.3.4 Example 4



Included in the Information Element Criticality Diagnostics IE:

- a) IE ID IE
- b) Repetition Number IE

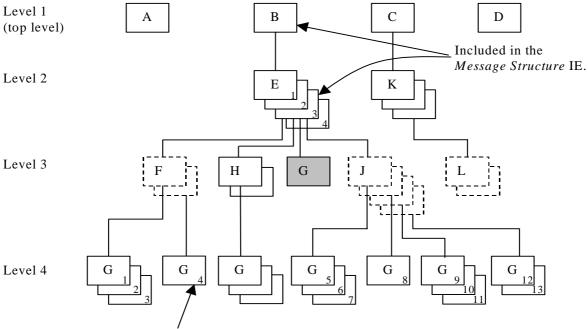
Figure A.5: Example of a received SABP message containing a not comprehended IE

If there is an error within the instance marked as grey in the IE G in the IE E shown in the figure A.5, this will be reported within the *Information Element Criticality Diagnostics* IE within the *Criticality Diagnostics* IE as follows:

IE name	Value	Comment	
IE Criticality	reject	Criticality for IE on the reported level, i.e. level 3.	
IE ID	id-G	IE ID from the reported level, i.e. level 3.	
Repetition Number	5	Repetition number on the reported level, i.e. level 3. (Since the IE E (level 2) is the lowest level included in the <i>Message Structure</i> IE this is the fifth occurrence of IE G within the IE E (level 2).	
Type of Error	not underst ood		
Message Structur	Message Structure, first repetition		
>IE ID	id-B	IE ID from level 1.	
Message Structure, second repetition			
>IE ID	id-E	IE ID from the lowest level above the reported level, i.e. level 2.	
>Repetition Number	3	Repetition number from the lowest level above the reported level, i.e. level 2.	

Note 6. The repetition number of the reported IE indicates the number of repetitions of IE G received up to the detected erroneous repetition, counting all occurrences of the IE G below the same instance of the previous level with assigned criticality (instance 3 of IE E on level 2).

# A.3.5 Example 5



Included in the Information Element Criticality Diagnostics IE:

- a) IE ID IE
- b) Repetition Number IE

Figure A.6: Example of a received SABP message with a missing IE

If the instance marked as grey in the IE G in the IE E shown in the figure A.6, is missing this will be reported within the *Information Element Criticality Diagnostics* IE within the *Criticality Diagnostics* IE as follows:

IE name	Value	Comment		
IE Criticality	reject	Criticality for IE on the reported level, i.e. level 3.		
IE ID	id-G	IE ID from the reported level, i.e. level 3.		
Repetition Number	4	Repetition number up to the missing IE on the reported level, i.e. level 3. (Since the IE E (level 2) is the lowest level included in the <i>Message Structure</i> IE there		
Number		have been four occurrences of IE G within the IE E (level 2) up to the missing		
		occurrence.		
Type of Error	missing			
Message Structur	Message Structure, first repetition			
>IE ID	id-B	IE ID from level 1.		
Message Structure, second repetition				
>IE ID	id-E	IE ID from the lowest level above the reported level, i.e. level 2.		
>Repetition	3	Repetition number from the lowest level above the reported level, i.e. level 2.		
Number				

Note 7. The repetition number of the reported IE indicates the number of repetitions of IE G received up to but not including the missing occurrence, counting all occurrences of the IE G below the same instance of the previous level with assigned criticality (instance 3 of IE E on level 2).

# A.4 ASN.1 of EXAMPLE MESSAGE

```
ExampleMessage ::= SEQUENCE {
           ProtocolIEs ProtocolIE-Container {{ExampleMessage-IEs}},
ProtocolExtensions ProtocolExtensionContainer {{ExampleMessage-Extensions}} OPTIONAL,
}
ExampleMessage-IEs SABP-PROTOCOL-IES ::= {
            { ID id-A CRITICALITY reject TYPE A PRESENCE mandatory} { ID id-B CRITICALITY reject TYPE B PRESENCE mandatory}
            }
B ::= SEQUENCE {
                                                         E-List,
           iE-Extensions ProtocolExtensionContainer { {B-ExtIEs} } OPTIONAL,
B-ExtIEs SABP-PROTOCOL-EXTENSION ::= {
E-List ::= SEQUENCE (SIZE (1..maxE)) OF ProtocolIE-Container { {E-IEs} }
E-IES SABP-PROTOCOL-IES ::= {
           { ID id-E CRITICALITY ignore TYPE E PRESENCE mandatory },
}
E ::= SEQUENCE {
          f
                                                          F-List,
           h
                                                          H-List,
                                                         G-List1,
                                                           J-List,
            \verb|iE-Extensions| & \verb|ProtocolExtensionContainer| & & & & & & & & \\ \hline| & & & & & & & & & \\ \hline| & & & & & & & & \\ \hline| & & & & & & & & \\ \hline| & & & & & & & & \\ \hline| & & & & & & & & \\ \hline| & & & & & & & \\ \hline| & & & & & & & \\ \hline| & & & & & & & \\ \hline| & & & & & & & \\ \hline| & & & & & & & \\ \hline| & & & & & & & \\ \hline| & & & \\ \hline| & & & & \\ \hline| & & & \\ \hline| & &
E-ExtIEs SABP-PROTOCOL-EXTENSION ::= {
F-List ::= SEQUENCE (SIZE (1..maxF)) OF F
F ::= SEQUENCE {
                                                          G-List2 OPTIONAL,
            iE-Extensions ProtocolExtensionContainer { {F-ExtIEs} } OPTIONAL,
F-ExtIEs SABP-PROTOCOL-EXTENSION ::= {
G-List2 ::= SEQUENCE (SIZE (1..3, ...)) OF ProtocolIE-Container { {G2-IEs} }
G2-IES SABP-PROTOCOL-IES ::= {
            H-List ::= SEQUENCE (SIZE (1..maxH)) OF ProtocolIE-Container { {H-IEs} }
H-IES SABP-PROTOCOL-IES ::= {
           }
H ::= SEQUENCE {
                                                          G-List3 OPTIONAL,
                                                                                                           ProtocolExtensionContainer { {H-ExtIEs} } OPTIONAL,
            iE-Extensions
```

```
H-ExtIEs SABP-PROTOCOL-EXTENSION ::= {
G-List3 ::= SEQUENCE (SIZE (1..3, ...)) OF ProtocolIE-Container { {G3-IEs} }
G3-IES SABP-PROTOCOL-IES ::= {
  { ID id-G CRITICALITY notify TYPE G PRESENCE mandatory },
G-List1 ::= ProtocolIE-Container { G1-IEs} }
G1-IES SABP-PROTOCOL-IES ::= {
   J-List ::= SEQUENCE (SIZE (1..maxJ)) OF J
J ::= SEQUENCE {
                  G-List4 OPTIONAL,
   iE-Extensions ProtocolExtensionContainer { {J-ExtIEs} } OPTIONAL,
J-ExtIEs SABP-PROTOCOL-EXTENSION ::= {
G-List4 ::= SEQUENCE (SIZE (1..3, ...)) OF ProtocolIE-Container \{ [G4-IEs\} \}
G4-IES SABP-PROTOCOL-IES ::= {
  { ID id-G CRITICALITY reject TYPE G PRESENCE mandatory },
}
C ::= SEQUENCE {
                 K-List,
   iE-Extensions ProtocolExtensionContainer { {C-ExtIEs} } OPTIONAL,
C-ExtIEsA -PROTOCOL-EXTENSION ::= {
K-List ::= SEQUENCE (SIZE (1..maxK)) OF ProtocolIE-Container { {K-IEs} }
K-IES SABP-PROTOCOL-IES ::= {
   { ID id-K CRITICALITY notify TYPE K PRESENCE mandatory }
}
K ::= SEQUENCE {
                  L-List,
   iE-Extensions ProtocolExtensionContainer { {K-ExtIEs} } OPTIONAL,
K-ExtIEs SABP-PROTOCOL-EXTENSION ::= {
L-List ::= SEQUENCE (SIZE (1..maxL)) OF L
L ::= SEQUENCE {
                  M OPTIONAL,
   \verb|iE-Extensions| & ProtocolExtensionContainer { \{L-ExtIEs\} } & OPTIONAL, \\
}
```

```
L-ExtIEs SABP-PROTOCOL-EXTENSION ::= {
     ...
}

ExampleMessage-Extensions SABP-PROTOCOL-EXTENSION ::= {
     ...
}
```

# Annex B (informative): Change history

	011 RP-000377 012 014 015 016 017 018 019 020 021	New Version 3.0.0 3.1.0 3.2.0	Subject/Comment  Approved at TSG RAN #7 and placed under Change Control Approved at TSG RAN #8  Approved at TSG RAN #9
011 012 014 015 016 017 018 019 020 021 022 023 024 025 026 027	011 RP-000377 012 014 015 016 017 018 019 020 021	3.1.0	Approved at TSG RAN #8
011 012 014 015 016 017 018 019 020 021 022 023 024 025 026 027	011 RP-000377 012 014 015 016 017 018 019 020 021		
012 014 015 016 017 018 019 020 021 022 023 024 025 026 027	012 014 015 016 017 018 019 020 021	3.2.0	Approved at TSG RAN #9
025 026 027	022 023		
	024   RP-000616 025 026 027 028 029	3.3.0	Approved at TSG RAN #10
	030 RP-010114	3.4.0	Approved at TSG RAN #11
031 032 033	031 032 033 034		
037 039 041 045 046 047	035, 037, 039, 041, 045, 046 047, 049	3.5.0	Approved at TSG RAN #12
053	053 RP-010582	3.6.0	SABP criticality
054	054 RP-010582	3.6.0	Correction to the Error handling of the ERROR INDICATION message
	055 RP-010582	3.6.0	Error handling of the Erroneously Present Conditional les
057	057 RP-010582	3.6.0	Clarification of chapter 10
059	059 RP-010582	3.6.0	SABP General Corrections
061		3.6.0	Clarification of the usage of the Number of Broadcasts Requested IE
	063 RP-010582 065 RP-010582	3.6.0	Clarification of the usage of the SABP Reset Procedure Clarification of the usage of the Service Areas List IE within the Reset Procedure
067	067 RP-010852	3.7.0	SAI Clarification
069		3.7.0	Bitstrings ordering
071		3.7.0	Procedure Code Criticality in Error Indication
	073 RP-010852	3.7.0	Addition of amendment to clarify the PER encoding of bitstrings
075	075 RP-010852	3.7.0	Section 9.2.0 missing
077	077 RP-010852	3.7.0	CR on 25.419 (R99) Usage of "Number of Broadcasts Completed List' IE
	079 RP-010852	3.7.0	Correction the Clause 10 Error Handling
081		3.8.0	Correction of the value Default in Category IE
	083 RP-020167	3.8.0	Correction of the wording of maximum value
085	085 RP-020167	3.8.0	Service expected from the transport layer
087	087 RP-020167	3.8.0	ASN.1 take precedence if contradiction between ASN.1 and tabular
1	089 RP-020167	3.8.0	Mismatch the type of some IE between 24.419 and 25.324
089	091 RP-020167	3.8.0	Correction of the usage of Write-Replace Failure message
	093 RP-020167	3.8.0	Error Indication correction
		073 RP-010852 075 RP-010852 077 RP-010852 079 RP-010852 081 RP-020167 083 RP-020167 085 RP-020167 087 RP-020167 089 RP-020167 091 RP-020167	073         RP-010852         3.7.0           075         RP-010852         3.7.0           077         RP-010852         3.7.0           079         RP-010852         3.7.0           081         RP-020167         3.8.0           083         RP-020167         3.8.0           085         RP-020167         3.8.0           087         RP-020167         3.8.0           089         RP-020167         3.8.0           091         RP-020167         3.8.0

# History

Document history			
V3.0.0	March 2000	Publication	
V3.1.0	June 2000	Publication	
V3.2.0	September 2000	Publication	
V3.3.0	December 2000	Publication	
V3.4.0	March 2001	Publication	
V3.5.0	June 2001	Publication	
V3.6.0	September 2001	Publication	
V3.7.0	December 2001	Publication	
V3.8.0	March 2002	Publication	