# ETSI TS 124 529 V8.2.0 (2013-01)



Digital cellular telecommunications system (Phase 2+); Universal Mobile Telecommunications System (UMTS);

LTE;

TISPAN;

PSTN/ISDN simulation services: Explicit Communication Transfer (ECT); Protocol specification (3GPP TS 24.529 version 8.2.0 Release 8)



# Reference RTS/TSGC-0124529v820 Keywords

GSM,LTE,UMTS

#### **ETSI**

650 Route des Lucioles F-06921 Sophia Antipolis Cedex - FRANCE

Tel.: +33 4 92 94 42 00 Fax: +33 4 93 65 47 16

Siret N° 348 623 562 00017 - NAF 742 C Association à but non lucratif enregistrée à la Sous-Préfecture de Grasse (06) N° 7803/88

#### Important notice

Individual copies of the present document can be downloaded from: <u>http://www.etsi.org</u>

The present document may be made available in more than one electronic version or in print. In any case of existing or perceived difference in contents between such versions, the reference version is the Portable Document Format (PDF). In case of dispute, the reference shall be the printing on ETSI printers of the PDF version kept on a specific network drive within ETSI Secretariat.

Users of the present document should be aware that the document may be subject to revision or change of status.

Information on the current status of this and other ETSI documents is available at

<a href="http://portal.etsi.org/tb/status/status.asp">http://portal.etsi.org/tb/status/status.asp</a></a>

#### Copyright Notification

No part may be reproduced except as authorized by written permission. The copyright and the foregoing restriction extend to reproduction in all media.

© European Telecommunications Standards Institute 2013.
All rights reserved.

**DECT**<sup>TM</sup>, **PLUGTESTS**<sup>TM</sup>, **UMTS**<sup>TM</sup> and the ETSI logo are Trade Marks of ETSI registered for the benefit of its Members. **3GPP**<sup>TM</sup> and **LTE**<sup>TM</sup> are Trade Marks of ETSI registered for the benefit of its Members and of the 3GPP Organizational Partners.

**GSM**® and the GSM logo are Trade Marks registered and owned by the GSM Association.

# Intellectual Property Rights

IPRs essential or potentially essential to the present document may have been declared to ETSI. The information pertaining to these essential IPRs, if any, is publicly available for **ETSI members and non-members**, and can be found in ETSI SR 000 314: "Intellectual Property Rights (IPRs); Essential, or potentially Essential, IPRs notified to ETSI in respect of ETSI standards", which is available from the ETSI Secretariat. Latest updates are available on the ETSI Web server (http://ipr.etsi.org).

Pursuant to the ETSI IPR Policy, no investigation, including IPR searches, has been carried out by ETSI. No guarantee can be given as to the existence of other IPRs not referenced in ETSI SR 000 314 (or the updates on the ETSI Web server) which are, or may be, or may become, essential to the present document.

#### **Foreword**

This Technical Specification (TS) has been produced by ETSI 3rd Generation Partnership Project (3GPP).

The present document may refer to technical specifications or reports using their 3GPP identities, UMTS identities or GSM identities. These should be interpreted as being references to the corresponding ETSI deliverables.

The cross reference between GSM, UMTS, 3GPP and ETSI identities can be found under <a href="http://webapp.etsi.org/key/queryform.asp">http://webapp.etsi.org/key/queryform.asp</a>.

# Contents

Intelle	ectual Property Rights	2
Forew	vord	2
Forew	vord	5
1	Scope	6
	References	
2.1	Normative references	
2.2	Informative references	7
3	Definitions and abbreviations.	7
3.1	Definitions	
3.2	Abbreviations	
1	Feedlink Communication Transfer (FCT)	0
	Explicit Communication Transfer (ECT)	
4.1 4.2	Introduction	
4.2 4.2.1	Description	
4.2.1 4.3	General description	
4.3 4.3.1	Provision/withdrawal	
4.3.1 4.3.2	Requirements on the transferor network side	
4.3.2 4.3.3	Requirements on the transferee network side	
4.3.4 4.3.4	Requirements on the transfer target network side	
4.3.4 4.4	Coding requirements	
4.5	Signalling requirements	
4.5.1	Activation/deactivation	
4.5.1A		
4.5.1B	· ·	
4.5.1 <b>D</b>	Invocation and operation	
4.5.2.1	<u>*</u>	
4.5.2.1		
4.5.2.3		
4.5.2.4		
4.5.2.4		
4.5.2.4		
4.5.2.5	1 1	
4.5.2.6		
4.5.2.7		
4.5.2.7		
4.5.2.7	1	
4.5.2.7	**	
4.5.2.7		
4.5.2.8		
4.5.2.9		13
4.5.2.1		
4.5.2.1		
4.5.2.1		
4.5.2.1	Actions at the MGCF	13
4.5.2.1	Actions at the transfer target's S-CSCF	13
4.5.2.1		
4.5.2.1		
4.5.2.1		
4.6	Interaction with other services	
4.6.1	Communication HOLD (HOLD)	14
4.6.2	Terminating Identification Presentation (TIP)	
4.6.3	Terminating Identification Restriction (TIR)	
4.6.4	Originating Identification Presentation (OIP)	14

4.6.6 CONFerence Calling (CONF) 4.6.7 Communication DIVersion Services (CDIV) 4.6.8 Malicious Communication IDentification (MCID) 4.6.9 Anonymous Communication Rejection and Communication Barring (ACR/CB) 4.6.10 Explicit Communication Transfer (ECT) 4.6.10.1 Determine whether a previously transferred communication is transferred again 4.6.10.2 Handling of transfer requests 4.6.10.3 Actions when this ECT instance is invoked again by the transferred communication 4.7 Interworking with the Trivilla of the Interworking with PSTN/ISDN 4.7.1 Interworking with PSTN/ISDN Emulation 4.7.2 Interaction with PSTN/ISDN Emulation 4.7.3 Interworking with external IP Network 4.8 Parameter values (timers) 4.9 Service configuration 4.1 Blind transfer 4.1 Blind transfer 4.2 Consultative transfer. 4.3 Interworking with external IP Network 4.4 Blind transfer 4.5 Intervorking with external IP Network 4.6 Informative): Signalling flows 4.7 Intervorking with external IP Network 4.9 Service configuration 4.1 Blind transfer 4.2 Consultative transfer 4.3 Intervorking with external flows 4.4 Informative): Signalling flows 4.5 Intervorking with external flows 4.6 Informative): Example of filter criteria 4.7 Intervorking with external flows 4.8 Parameter values (timers) 4.9 Service configuration 4.0 Intervorking with external IP Network 4.0 Intervorking with external IP Network 4.1 Intervorking with external IP Network 4.2 Consultative transfer 4.3 Intervorking with external IP Network 4.4 Intervorking with external IP Network 4.5 Parameter values (timers) 4.6 Intervorking with external IP Network 4.7 Intervorking with external IP Network 4.8 Parameter values (timers) 4.9 Service configuration 4.0 Intervorking with external IP Network 4.9 Parameter values (timers) 4.9 Service configuration 4.0 Intervorking with external IP Network 4.1 Intervorking with external IP Network 4.2	4.6.5		tification Restriction (OIR)	
4.6.8 Malicious Communication IDentification (MCID) 4.6.9 Anonymous Communication Rejection and Communication Barring (ACR/CB) 1.4.6.10 Explicit Communication Transfer (ECT) 1.4.6.10.1 Determine whether a previously transferred communication is transferred again 1.4.6.10.2 Handling of transfer requests 1.4.6.10.3 Actions when this ECT instance is invoked again by the transferred communication 1.4.7 Interworking with other networks 1.4.7.1 Interworking with PSTN/ISDN 1.4.7.2 Interaction with PSTN/ISDN Emulation 1.4.7.3 Interworking with external IP Network 1.4.9 Parameter values (timers) 1.4.9 Service configuration 1.4.1 Blind transfer 1.4.1 Blind transfer 1.5 Annex A (informative): Signalling flows 1.6 Annex B (informative): Example of filter criteria 1.7 Consultative transfer 1.8 Annex B (informative): Example charging model 1.9 C.1 Example of B REFER's A to C 1.0 Example of A REFER's B to C 1.1 Example of A REFER's B to C 1.2 Annex D (informative): Bibliography 1.3 Bibliography 1.4 Annex E (informative): Change history 1.5 Annex E (informative): Change history 1.6 Canded Communication Barring (ACR/CB) 1.7 Annex E (informative): Change history 1.8 Annex E (informative): Change history 1.9 Annex E (informative): Change history 1.0 Annex E (informative): Change history 1.0 Annex D (informative): Change history 1	4.6.6			
4.6.9 Anonymous Communication Rejection and Communication Barring (ACR/CB)				
4.6.10 Explicit Communication Transfer (ECT)				
4.6.10.1 Determine whether a previously transferred communication is transferred again				
4.6.10.2 Handling of transfer requests				
4.6.10.3 Actions when this ECT instance is invoked again by the transferred communication				
4.7 Interworking with other networks				
4.7.1 Interworking with PSTN/ISDN				
4.7.2 Interaction with PSTN/ISDN Emulation				
4.7.3 Interworking with external IP Network				
4.8 Parameter values (timers)				
4.9 Service configuration				
Annex A (informative): Signalling flows				
A.1 Blind transfer	4.9	Service configuration	η	16
A.2 Consultative transfer	Anno	ex A (informative):	Signalling flows	17
Annex B (informative): Example of filter criteria	A.1	Blind transfer		17
B.1 Example of filter criteria for ECT	A.2	Consultative transfer		19
Annex C (informative): Example charging model	Anno	ex B (informative):	Example of filter criteria	21
C.1 Example of B REFER's A to C	B.1	Example of filter crite	ria for ECT	21
C.2 Example of A REFER's B to C	Anno	ex C (informative):	Example charging model	22
Annex D (informative): Bibliography	C.1	Example of B REFER	L's A to C	22
Annex E (informative): Change history	C.2	Example of A REFER	t's B to C	23
	Anno	ex D (informative):	Bibliography	24
	Anno	ex E (informative):	Change history	25
	Histo	ory		

### **Foreword**

This Technical Specification (TS) was been produced by ETSI Technical Committee Telecommunications and Internet converged Services and Protocols for Advanced Networking (TISPAN) and originally published as ETSI TS 183 029 [11]. It was transferred to the 3rd Generation Partnership Project (3GPP) in January 2008.

The contents of the present document are subject to continuing work within the TSG and may change following formal TSG approval. Should the TSG modify the contents of the present document, it will be re-released by the TSG with an identifying change of release date and an increase in version number as follows:

Version x.y.z

where:

- x the first digit:
  - 1 presented to TSG for information;
  - 2 presented to TSG for approval;
  - 3 or greater indicates TSG approved document under change control.
- y the second digit is incremented for all changes of substance, i.e. technical enhancements, corrections, updates, etc.
- z the third digit is incremented when editorial only changes have been incorporated in the document.

# 1 Scope

The present document specifies the stage three (protocol description) of the Explicit Communication transfer (ECT) simulation service, based on stage one and two of the ISDN ECT supplementary service. Within the Next Generation Network (NGN) the stage 3 description is specified using the IP-Multimedia Call Control Protocol based on Session Initiation Protocol (SIP) and Session Description Protocol (SDP).

### 2 References

The following documents contain provisions which, through reference in this text, constitute provisions of the present document.

- References are either specific (identified by date of publication, edition number, version number, etc.) or non-specific.
- For a specific reference, subsequent revisions do not apply.
- For a non-specific reference, the latest version applies. In the case of a reference to a 3GPP document (including a GSM document), a non-specific reference implicitly refers to the latest version of that document *in the same Release as the present document*.

Referenced documents which are not found to be publicly available in the expected location might be found at <a href="http://docbox.etsi.org/Reference">http://docbox.etsi.org/Reference</a>.

For online referenced documents, information sufficient to identify and locate the source shall be provided. Preferably, the primary source of the referenced document should be cited, in order to ensure traceability. Furthermore, the reference should, as far as possible, remain valid for the expected life of the document. The reference shall include the method of access to the referenced document and the full network address, with the same punctuation and use of upper case and lower case letters.

NOTE: While any hyperlinks included in this clause were valid at the time of publication ETSI cannot guarantee their long term validity.

#### 2.1 Normative references

The following referenced documents are indispensable for the application of the present document. For dated references, only the edition cited applies. For non-specific references, the latest edition of the referenced document (including any amendments) applies.

[1]	ETSI ES 283 003: "Telecommunications and Internet converged Services and Protocols for Advanced Networking (TISPAN); IP Multimedia Call Control Protocol based on Session Initiation Protocol (SIP) and Session Description Protocol (SDP) Stage 3 [3GPP TS 24.229 [Release 7], modified]".
[2]	IETF RFC 3515: "The Session Initiation Protocol (SIP) Refer Method".
[3]	IETF RFC 3892: "The Session Initiation Protocol (SIP) Referred-By Mechanism".
[4]	IETF RFC 3891: "The Session Initiation Protocol (SIP) "Replaces" Header".
[5]	ETSI ES 283 027: "Telecommunications and Internet converged Services and Protocols for Advanced Networking (TISPAN); Endorsement of the SIP-ISUP Interworking between the IP Multimedia (IM) Core Network (CN) subsystem and Circuit Switched (CS) networks".
[6]	IETF RFC 3261: "SIP: Session Initiation Protocol".

[7] ETSI TS 183 033: "Telecommunications and Internet converged Services and Protocols for Advanced Networking (TISPAN); IP Multimedia; Diameter based protocol for the interfaces between the Call Session Control Function and the User Profile Server Function/Subscription Locator Function; Signalling flows and protocol details [3GPP TS 29.228 V6.8.0 and 3GPP TS 29.229 V6.6.0, modified]".

[8] ETSI TS 183 010: "Telecommunications and Internet converged Services and Protocols for Advanced Networking (TISPAN); NGN Signalling Control Protocol; Communication HOLD (HOLD) PSTN/ISDN simulation services; Protocol specification".

[9] ETSI TS 183 005: "Telecommunications and Internet converged Services and Protocols for Advanced Networking (TISPAN); PSTN/ISDN simulation services: Conference (CONF); Protocol specification".

[10] ETSI TS 183 028: "Telecommunications and Internet converged Services and Protocols for Advanced Networking (TISPAN); Common Basic Communication procedures; Protocol specification".

#### 2.2 Informative references

[11] ETSI TS 183 029 V2.5.0: "Telecommunications and Internet converged Services and Protocols for Advanced Networking (TISPAN); PSTN/ISDN simulation services: Explicit Communication Transfer (ECT); Protocol specification".

## 3 Definitions and abbreviations

#### 3.1 Definitions

For the purposes of the present document, the following terms and definitions apply:

ECT Session Identifier URI: PSI created and inserted by a ECT AS that resolves to the AS itself

NOTE: If this URI contains correlation information it has to be constructed in such a way that it does not reveal identity information about any party involved in the transfer.

transferee: party being transferred to the transfer target

transferor: party initiating the transfer

transfer target: party that the existing communication is transferred to

NOTE: After transfer the transferee and the transfer target are in communication with each other.

#### 3.2 Abbreviations

For the purposes of the present document, the following abbreviations apply:

3GPP 3<sup>rd</sup> Generation Partnership Project (www.3gpp.org)

ACR Anonymous Communication Rejection

AS SIP Application Server

BGCF Border Gateway Control Function
CDIV Communication DIVersion

CONF CONFerence

CSCF Call Session Control Function ECT Explicit Communication Transfer GRUU Globally Routable User agent URI

HOLD communication HOLD

IBCF Interconnect Border Control Function

I-CSCF Interrogating-CSCF

IETF Internet Engineering Task Force

IFC Initial Filter Criteria

ISDN Integrated Services Digital Network
MCID Malicious Call IDentification
MGCF Media Gateway Control Function
OCB Outgoing Communication Barring
OIP Originating Identification Presentation

OIR Originating Identification presentation Restriction

P-CSCF Proxy-CSCF

PSTN Public Switch Telephone Network

S-CSCF Serving-CSCF

SIP Session Initiation Protocol

TIP Terminating Identification Presentation

TIR Terminating Identification presentation Restriction

UE User Equipment

# 4 Explicit Communication Transfer (ECT)

#### 4.1 Introduction

The service provides a party involved in a communication to transfer that communication to a third party.

# 4.2 Description

#### 4.2.1 General description

The Explicit Communication transfer (ECT) service provides a party involved in a communication to transfer that communication to a third party.

There are three actors active in a transfer, they are acting in the following roles:

**transferor:** the party that initiates the transfer of the active communication that it has with the transferee;

**transferee:** the party which stays in the communication which is transferred;

transfer target: the party which the communication is transferred to and which replaces the transferor in the

communication.

There are two initial situations possible in which transfer shall be possible:

- The transferor has no ongoing consultation communication with the transfer Target (Blind/Assured transfer).
- The transferor has a consultation communication with the transfer Target (Consultative transfer).

The transferor AS takes care that it remains in the signalling path even after the communication is transferred, this allows:

- Classical charging models.
- Anonymization of the transfer Target.

# 4.3 Operational requirements

#### 4.3.1 Provision/withdrawal

The ECT service may be provided after prior arrangement with the service provider or be generally available.

#### 4.3.2 Requirements on the transferor network side

No specific requirements are needed in the network.

#### 4.3.3 Requirements on the transferee network side

No specific requirements are needed in the network.

### 4.3.4 Requirements on the transfer target network side

No specific requirements are needed in the network.

# 4.4 Coding requirements

A user agent that wishes to use the ECT service (to act as a transferor):

- Shall support the REFER method as a client as specified in RFC 3515 [2].
- Shall support the Referred-By header as specified in RFC 3892 [3].

A user agent that is the transferred party in a communication transfer (acts as the transferee):

- Shall support the REFER method as a server as specified in RFC 3515 [2].
- Shall support the Referred-By header as specified in RFC 3892 [3].
- Shall support Replaces header field as a client as specified in RFC 3891 [4].

A user agent that is the transfer target in a communication transfer:

- May support the Referred-By header as a server as specified in RFC 3892 [3].
- May support the Replaces header as a server as specified in RFC 3891 [4].

# 4.5 Signalling requirements

#### 4.5.1 Activation/deactivation

The ECT service is activated at provisioning and deactivated at withdrawal.

# 4.5.1A Registration/erasure

The ECT service requires no registration. Erasure is not applicable.

### 4.5.1B Interrogation

Interrogation of ECT is not applicable.

# 4.5.2 Invocation and operation

#### 4.5.2.1 Actions at the transferor UE

A UE that has initiated an emergency call, shall not perform any transfer operation involving the dialog associated with the emergency call.

A UE that initiates a transfer operation shall:

• Issue a REFER request in the original communications dialog, where:

- The request URI shall contain the SIP URI of the transferee as received in the Contact header field.
- The Refer-To header field shall indicate the public address of the transfer Target.
- If the transferor UE has a consultation communication with the transfer Target, a Replaces header field parameter shall be added to the Refer-To URI together with a Require=replaces header field parameter.
- The Referred-By header field may indicate the identity of the transferor.

After the REFER request is accepted by the other end with a 202 (Accepted) response, the transferor UE should get notifications of how the transferee's communication setup towards the transfer Target is progressing.

When a NOTIFY request is received on the REFER dialog that indicates that the transferee and the transfer Target have successfully setup a communication, the transferor UE may terminate the original communication with the transferee UE, by sending a BYE message on the original dialog.

#### 4.5.2.2 Actions at the transferor P-CSCF

Basic communication procedures according to ES 283 003 [1] shall apply.

#### 4.5.2.3 Actions at the transferor S-CSCF

Basic communication procedures according to ES 283 003 [1] shall apply.

#### 4.5.2.4 Actions at the transferor AS

#### 4.5.2.4.1 Invocation of ECT service

#### 4.5.2.4.1.1 Prerequisite for invocation of the ECT service

For ECT to be provided to end users acting as transferor, the end user's AS providing ECT shall be in the signalling path for all communications.

#### 4.5.2.4.1.2 Determine whether the ECT applies

The transferor AS is the one executing the ECT service logic, which is invoked by the transferor sending a special REFER request.

#### 4.5.2.4.1.2.1 REFER request received on a separate dialog

ECT does not apply in this case.

#### 4.5.2.4.1.2.2 REFER request received in the to be transferred dialog

In order to know whether ECT service applies on a REFER request send by the served user, the following criteria shall apply before the ECT logic is executed:

- The REFER request's request-URI (transferee) is targeted at the same UE instance that is involved in the dialog.
- The REFER request's Refer-To header contains a URI so that the method constructed from the URI according to RFC 3261 [6] is equal to INVITE.

Any REFER request that does not comply with these criteria shall not invoke the ECT service and is depending on operator policy:

- Rejected.
- Handled by another service.
- Proxied on.

#### 4.5.2.4.1.2.3 Actions of ECT when invoked with a transfer request

When a REFER request is received that invokes the ECT service (see clause 4.5.2.4.1), ECT service shall perform the following actions:

- Create a new ECT Session Identifier URI addressed to this AS. The URI shall be created in such a way that a
  new dialog set up towards this URI can be easily correlated with the current REFER dialog.
- 2) The AS stores the value of the Refer-To header field (transfer Target URI) from the REFER request and links it to the ECT Session Identifier URI.
- 3) The AS replaces the Refer-To header field with the ECT Session Identifier URI (this ensures that the transferor AS remains in the loop when the transferee sets up the communication with the transfer Target).
- NOTE: If a Replaces header field parameter and/or a Require=replaces header field parameter are available in the URI contained in the Refer-To header field, the above step implies that they are not forwarded to the transferee.
- 4) If a Referred-By header is available in the request, the AS verifies if the provided Referred-By header contains a valid identity of the served user. If not it will replace the Referred-By header with a valid value matching the REFER request's P-Asserted-Identity. The AS then stores the Referred-by header.
- 5) If no Referred-By header is available in the request a Referred-By header is added that matches the REFER request's P-Asserted-Identity.
- 6) The AS sends the REFER request on to the transferee using basic communication procedures ES 283 003 [1].

If the AS receives a 403 Forbidden or 501 Not implemented in response to a REFER request, the AS of the initiator of the REFER request may initiate the special REFER handling procedures, according to TS 183 028 [10].

As a network option, the AS of the initiator of the REFER request that has prior knowledge that the remote party is not allowed to receive or does not support the REFER method, may initiate the special REFER handling procedures directly, according to TS 183 028 [10].

#### 4.5.2.4.2 Subsequent procedures

#### 4.5.2.4.2.1 Actions of ECT when invoked again by the transferred communication

When an INVITE is received targeted at the ECT Session Identifier URI created earlier when the served user requested transfer of an ongoing communication, ECT shall perform the following actions:

- 0) If the stored transfer target URI linked to the ECT Session Identifier contains a Replaces header field parameter, then the AS inserts the Replaces header field in the INVITE request and:
  - a) If the INVITE request does not contain a Requires header field, then the AS inserts a Requires header field in the INVITE request including a "replaces" token.
  - b) If the INVITE request does contain a Requires header field without a "replaces" token, then the AS inserts a Requires header field in the INVITE request including a "replaces" token.
- Strip all header field parameters and method parameter from the stored transfer Target URI and replace the request URI with the stripped version of the stored transfer Target URI linked to the specific ECT Session Identifier URI.
- 2) If a Referred-By header is available in the request, the AS verifies if the provided Referred-By header contains a valid identity of the served user. If not it will replace the Referred-By header with a valid value matching the REFER request's P-Asserted-Identity.
- 3) If no Referred-By header is available in the request a Referred-By header is added that matches the REFER request's P-Asserted-Identity.

NOTE: If needed the AS may generate charging events to charge for the extra leg.

4) The INVITE request is forwarded towards the transfer Target using basic communication procedures ES 283 003 [1].

#### 4.5.2.4.2.2 Actions of ECT on failed REFER request

#### 4.5.2.5 Actions at the transferee UE

When a REFER request is received in the context of a call transfer scenario (see clause 4.5.2.4.1), the transferee UE shall perform the following steps:

- 1) apply the procedure for holding the active communication with the transferor as described in TS 183 010 [8] clause 4.5.2.1; and
- 2) apply normal REFER handling procedures according to ES 283 003 [1].

#### 4.5.2.6 Actions at the transferee S-CSCF

Basic communication procedures according to ES 283 003 [1] shall apply.

#### 4.5.2.7 Actions at the transferee AS

#### 4.5.2.7.0 Prerequisite for invocation of the ECT service

For ECT to be provided to end users acting as transferee, the end user's AS providing ECT shall be in the signalling path for all communications of the served user.

#### 4.5.2.7.1 Determine whether the ECT applies

See clause 4.5.2.4.1 on the criteria that determine that a REFER request is to be treated as a request for transfer of an existing communication.

#### 4.5.2.7.2 Actions of ECT when invoked with a transfer request

When a REFER request is received in the context of a call transfer scenario (see clause 4.5.2.4.1), it shall perform the following steps:

- 5) Store the value of the Refer-To header field (used later to correlate the new communication with this REFER dialog).
- 5a) Optionally it may store the value of the Referred-By header field, if it wants to ensure that the Referred-By is correct on the resulting INVITE request.
- 6) Forward the request to the transferee according to basic communication procedures ES 283 003 [1].

#### 4.5.2.7.3 Actions of ECT when invoked again by the transferred communication

When an INVITE is received targeted at the SIP URI stored earlier when a transfer request was received targeted at the served user (transferee), ECT shall perform the following actions:

- 0) Optionally the AS may check the following header fields in the received INVITE request:
  - a) If a Referred-By header field is present in the INVITE, the AS may check if it matches the Referred-By header of the REFER stored earlier. If it does not match, depending on the policy of the service provider, the AS shall reject the INVITE request or replace the Referred-By header in the INVITE request with the value stored earlier.
    - If a Referred-By header is absent in the INVITE, the AS shall insert a Referred-By header with the value stored earlier.

- 1) Optionally the AS may generate charging events:
  - a) To charge for the original communication between the transferee and the transferor, in case the transferee was the originating party in the original communication.
  - b) To switch of charging in case the transferee was the terminating party in the original communication.
- 2) The INVITE is forwarded towards the transfer Target using basic communication procedures ES 283 003 [1].

#### 4.5.2.8 Void

#### 4.5.2.9 Actions at the incoming I-CSCF

Basic communication procedures according to ES 283 003 [1] shall apply.

#### 4.5.2.10 Actions at the outgoing IBCF

Basic communication procedures according to ES 283 003 [1] shall apply.

#### 4.5.2.11 Actions at the incoming IBCF

Basic communication procedures according to ES 283 003 [1] shall apply.

#### 4.5.2.12 Actions at the BGCF

Basic communication procedures according to ES 283 003 [1] shall apply.

#### 4.5.2.13 Actions at the MGCF

Basic communication procedures according to ES 283 003 [1] and ES 283 027 [5] shall apply.

Upon reception of a REFER request the MGCF generates a 403 Forbidden response. See ES 283 027 [5].

#### 4.5.2.14 Actions at the transfer target's S-CSCF

Basic communication procedures according to ES 283 003 [1] shall apply.

#### 4.5.2.15 Actions at the transfer target's AS

Basic communication procedures according to ES 283 003 [1] shall apply.

#### 4.5.2.16 Actions at the transfer target's P-CSCF

Basic communication procedures according to ES 283 003 [1] shall apply.

#### 4.5.2.17 Actions at the transfer target's UE

Basic communication procedures according to ES 283 003 [1] shall apply.

#### 4.6 Interaction with other services

#### 4.6.1 Communication HOLD (HOLD)

No impact.

#### 4.6.2 Terminating Identification Presentation (TIP)

No impact.

#### 4.6.3 Terminating Identification Restriction (TIR)

No impact.

#### 4.6.4 Originating Identification Presentation (OIP)

No impact.

### 4.6.5 Originating Identification Restriction (OIR)

For the transferor AS the following applies:

- If a Referred-By header field is available in the INVITE request, and transferor request "user" privacy in the REFER request, the transferor AS shall remove the Referred-By header field.
- If a Referred-By header field is absent in the INVITE request and transferor request "id" privacy in the REFER request, the transferor AS shall not insert the Referred-By header field that matches the REFER request's P-Asserted-Identity.
- For the other transferee AS and the transfer Target AS there is no impact.

## 4.6.6 CONFerence Calling (CONF)

ECT shall not apply when the following criteria apply:

- REFER request is received in an INVITE dialog with a conference focus, or a REFER request is received in an INVITE dialog and the Refer-to header field of the REFER request indicates the public address of active dialog to conference focus which is known by the AS providing ECT; and
- The REFER is originated by the conference controller, the conference controller is the user that created and
  owns the conference.

An AS can determine that an established INVITE dialog is terminated at a conference focus because according to TS 183 005 [9] it either:

- has received a 1xx or 2xx response to the INVITE request with an "isfocus" feature parameter in the Contact header field; or
- has received an INVITE with an "isfocus" feature parameter in the Contact header field.

# 4.6.7 Communication DIVersion Services (CDIV)

No impact.

# 4.6.8 Malicious Communication IDentification (MCID)

No impact.

# 4.6.9 Anonymous Communication Rejection and Communication Barring (ACR/CB)

For the transferor AS the following applies:

- Shall not accept transfer requests with a transfer Target that is barred by the served users Outgoing Communication Barring (OCB) rules.
- For the transferee AS and the transfer Target AS there is no impact.

#### 4.6.10 Explicit Communication Transfer (ECT)

# 4.6.10.1 Determine whether a previously transferred communication is transferred again

See clause 4.5.2.4.1 on the criteria that determine that a REFER request is to be treated as a request for transfer of an existing communication.

Additionally the following criteria should apply for this interaction case to apply:

• The INVITE dialog on which the REFER is received is a previously transferred communication, for which the current ECT instance had the Transferor role.

#### 4.6.10.2 Handling of transfer requests

When a REFER request is received and the criteria of clause 4.6.10.1 apply, then the AS shall perform the following steps:

- 1) Create a new ECT Session Identifier URI addressed to this AS. The URI shall be created in such a way that a new dialog set up towards this URI can be easily correlated with the current REFER dialog.
- 2) The AS stores the value of the Refer-To header field (transfer target) from the REFER request and links it to the ECT Session Identifier URI.
- 3) The AS replaces the Refer-To header field with the ECT Session Identifier URI from step 1). (This ensures that this AS remains in the loop when the transferee sets up the communication with the transfer target.).
- 4) The AS forwards the REFER request to the transferee using basic communication procedures ES 283 003 [1].

# 4.6.10.3 Actions when this ECT instance is invoked again by the transferred communication

When an INVITE is received targeted at the ECT Session Identifier URI created earlier in clause 4.6.10.2, the AS shall perform the following actions:

 The AS replaces the request URI with the stored Refer-To header field value linked to the specific ECT Session Identifier URI.

NOTE: If needed the AS may generate charging events to charge for the extra leg.

2) The AS forwards the INVITE request towards the transfer target using basic communication procedures ES 283 003 [1].

# 4.7 Interworking with other networks

# 4.7.1 Interworking with PSTN/ISDN

Interworking with PSTN/ISDN is defined in ES 283 027 [5].

## 4.7.2 Interaction with PSTN/ISDN Emulation

No impact.

## 4.7.3 Interworking with external IP Network

For SIP based networks the-procedures used shall be compliant with ES 283 003 [1]. The interworking with non SIP networks is for further study.

# 4.8 Parameter values (timers)

No specific timers are required.

# 4.9 Service configuration

Not applicable.

# Annex A (informative): Signalling flows

### A.1 Blind transfer

Figure A.1 signalling flow shows a blind transfer scenario, whereby the REFER request is sent on the existing INVITE dialog between A and B.

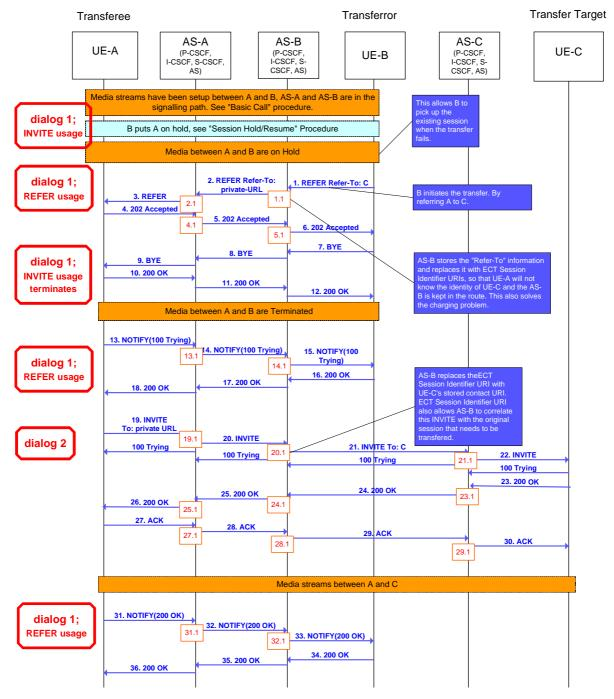


Figure A.1: Blind transfer

- 1. A multimedia session exists between A-B. B initiates transfer A to C, by sending REFER request To: UE-A with Referred-To: UE-C, Referred-By: UE-B. The REFER request is send in the existing dialog that between A and B.
- 1.1 Upon reception of the REFER request, AS-B must check whether there is no outgoing call barring active from B to C. Because B is charged for the call from B-C when A is referred to C, when outgoing call barring is active from B-C the REFER request is rejected.

AS-B checks whether B is allowed to transfer calls, if it is allowed to transfer the call then AS-B generates an ECT Session Identifier URI, addressed to itself, with the new destination information and billing information that will be needed for the new session. It replaces the Refer-To value with the ECT Session Identifier URI. This ensures that:

AS-B will remain in the loop.

- 2. The REFER request is sent on to AS-A.
- 2.1 AS-A checks whether it is allowed to transfer A.
- 3. The REFER request is sent on to A by AS-A.
- 4. The REFER request is accepted by A's UE.
- 4.1, 13.1, 31.1 AS-A can use result messages and notifications caused by the REFER request to track success of refer and take appropriate actions. The AS-A can ensure that header fields that where replaced with other content are recreated with the original content on the way back.
- 5.1, 8.1, 32.1 AS-B can use this to track success of the REFER request and take appropriate actions. The AS-B can ensure that header fields that where replaced with other content are recreated with the original content on the way back.
- 7. Since the REFER request was accepted in 6. UE-B terminates the existing INVITE dialog by sending a BYE to UE-A.
- 19. The UE-A initiates a new session by sending an INVITE request to AS-B's ECT Session Identifier URI (which represents UE-C).
- 19.1 AS-A routes the INVITE request to AS-B using the AS-B's ECT Session Identifier URI using normal SIP routing procedures. Normal charging from A to B applies.
- 20.1 Upon receiving the INVITE request to the ECT Session Identifier URI that was inserted by the AS-B, the AS-B replaces it with the Request URI of C and creates an INVITE targeted towards UE-C.

In this scenario it can be assumed that there is no active outgoing call barring towards UE-C, because the REFER was accepted by AS-B. The ECT Session Identifier URI has a limited validity time to ensure that no future barring is violated. For now it is assumed that this is enough.

Also the Referred-By: header field is verified or filled in with the original uncodified values. Then the INVITE request is forwarded to UE-C using normal routing procedures.

- 21.1, 23.1 Normal terminating services apply for UE-C. The call will be treated as a call from A-C regarding call policies.
- 25.1 AS-A. Normal response handling applies.
- 27.1 AS-A. Normal ACK handling applies.
- 28.1 AS-B replaces all codified values and ECT Session Identifier URI 's with stored values.

# A.2 Consultative transfer

Figure A.2 signalling flow shows a consultative transfer scenario.

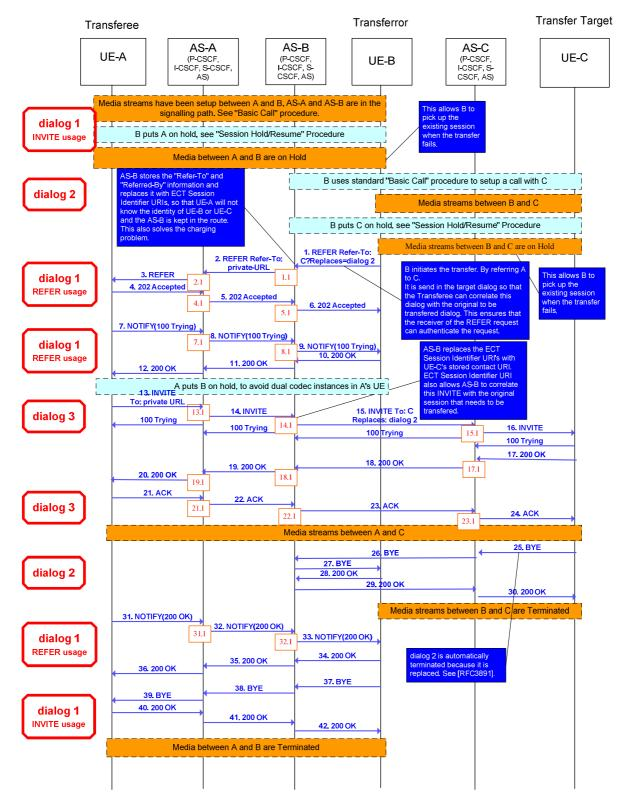


Figure A.2: Consultative transfer

- 1. A multimedia session exists between A-B and between B-C. B initiates transfer A to C, by sending REFER method To: UE-A GRUU with the Refer-To: UE-C?Replaces=dialog2&Require=replaces, Referred-By: UE-B. The REFER reuses the dialog that exists from A-B.
- 1.1 Upon reception of the REFER operation AS-B must check whether there is no outgoing call barring active from B to C. Because B is charged for the call from B-C when A is referred to C, when outgoing call barring is active from B-C the REFER is rejected.

AS-B checks whether B is allowed to transfer calls, if it is allowed to transfer the call then AS-B generates an ECT Session Identifier URI, addressed to itself, with the new destination information and billing information that will be needed for the new session. It replaces the Refer-To value with the ECT Session Identifier URI. This ensures that AS-B will remain in the loop.

- 2. The REFER to method is sent on to AS-A.
- 2.1 AS-A checks whether it is allowed to transfer A.
- 3. Refer is sent on to A by AS-A.
- 4.1, 7.1, 31.1 AS-A can use result messages and notifications caused by REFER to track success of REFER and take appropriate actions. The AS-A can ensure that header fields that where replaced with other content are recreated with the original content on the way back.
- 5.1, 8.1, 32.1 AS-B can use this to track success of REFER and take appropriate actions. The AS-B can ensure that header fields that where replaced with other content are recreated with the original content on the way back.
- 13. UE-A initiates a new session by sending an INVITE to AS-B's ECT Session Identifier URI (which represents UE-C).
- AS-A checks whether A is allowed to use the Replace extension and routes the INVITE to AS-B using the AS-B's ECT Session Identifier URI using normal SIP routing procedures. Normal charging from A to B applies.
- 14.1 Upon receiving the INVITE to the ECT Session Identifier URI that was inserted by the AS-B, the AS-B replaces the Request URI and creates an INVITE targeted towards UE-C. Further AS-B inserts a Replaces header field with the value of the Replaces parameter of the stored transfer Target URI if it is available, which will allow the new session to take the place of the existing session between B and C.

In this scenario it can be assumed that there is no active outgoing call barring towards UE-C, because UE-B was able to setup a call to UE-C in the first place. However when there was no consultation call to UE-C, there is an issue but this is solved at the initial reception of the REFER from UE-C and not at this stage.

The INVITE is forwarded to UE-C using normal routing procedures.

- 15.1, 17.1 Normal terminating services apply for UE-C. The call will be treated as a call from A-C regarding call policies. AS-C checks whether the Replace mechanism is used.
- 19.1 AS-A. Normal response handling applies.
- 21.1 AS-A. Normal ACK handling applies.
- 22.1 AS-B replaces all codified values and the ECT Session Identifier URI with stored values.
- 25. UE-C terminates dialog 2 as consequence of normal Replace procedures according to RFC 3891 [4].

# Annex B (informative): Example of filter criteria

# B.1 Example of filter criteria for ECT

This annex provides an example of a filter criterion that triggers SIP requests that are subject to initial filter criteria evaluation.

When the initial request matches the conditions of the next unexecuted IFC rule for the served user which points to the ECT service, the communication is forwarded to the AS.

An example of an Initial Filter Criteria (IFC) Trigger Point configurations under the assumption that the ECT service is a standalone service that can be invoked by a very specific trigger point active at the destination S-CSCF:

• Method="INVITE".

NOTE 1: The coding of the Initial Filter Criteria is described in TS 183 033 [7].

NOTE 2: When the REFER is sent on an existing dialog, no IFC processing will be performed, because this is a subsequent request on an existing dialog. It follows that when this scenario has to be supported, that then all signalling has to traverse through the AS.

# Annex C (informative): Example charging model

# C.1 Example of B REFER's A to C

This scenario is added to show that the solution presented in the present document is able to support classical charging models. Assumption in this scenario is that A originated the original call and is thus charged for the initial A-B communication.

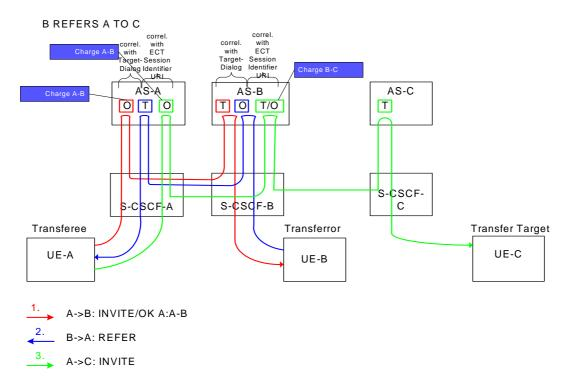


Figure C.1: Example of B REFER's A to C

#### Table C.1

Initial Session Initiated By	Initial Session A-B	Transferred Session Transfer Target C
A=Transferee	Transferee (A): A-B	Transferee (A): A-B Transferor (B): B-C
A=Transferor	Transferor (A): A-B	Transferor (A): A-B Transferor (A): A-C

# C.2 Example of A REFER's B to C

This scenario is added to show that the solution presented in the present document is able to support classical charging models. Assumption in this scenario is that A originated the original call and is thus charged for initial A-B communication.

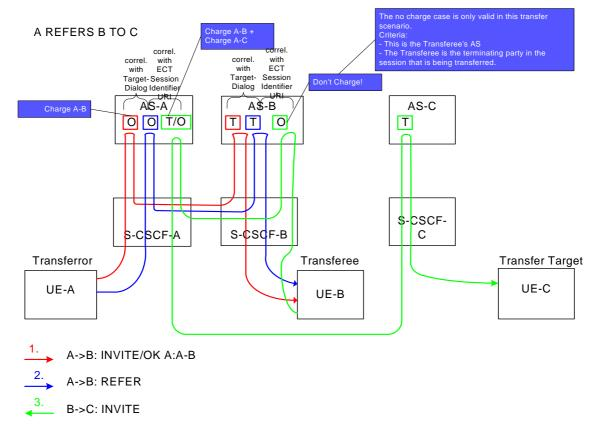


Figure C.2: Example of a REFER's B to C

Table C.2

Initial Session Initiated By	Initial Session A-B	Transferred Session Transfer Target C
A=Transferee	Transferee (A): A-B	Transferee (A): A-B Transferor (B): B-C
A=Transferor	Transferor (A): A-B	Transferor (A): A-B Transferor (A): A-C

# Annex D (informative): Bibliography

ETSI ETS 300 367: "Integrated Services Digital Network (ISDN); Explicit Call transfer (ECT) supplementary service; Service description".

ETSI TS 181 002: "Telecommunications and Internet converged Services and Protocols for Advanced Networking (TISPAN); Multimedia Telephony with PSTN/ISDN simulation services".

ETSI TS 181 006: "Service and Capabilities Requirements for TISPAN NGN; Release 1".

# Annex E (informative): Change history

TISPAN#	TISPAN Doc.	CR	Subject/Comment
13bis	13bTD183r2	001	
13bis	13bTD185r2	002	
13ter	13tTD058r1	003	
13ter	13tTD059r1	004	
14bis	14bTD157r1	005	
14ter	14tTD376r1	006	Amendments on ECT
14ter	14tTD377r1	007	Clarifications on Transferor AS
14ter	14tTD378r1	800	
14ter	14tTD379r1	009	
14ter	14tTD380r1	010	
15bis	15bTD109r4	011	
15bis	15bTD274r2	012	
15bis	15bT275r4	013	
WG3	WG3TD075r5	014	
WG3	WG3TD120r1	015	

Change history							
Date	TSG #	TSG Doc.	CR	Rev	Subject/Comment	Old	New
2008-01					Publication as ETSI TS 183 029		2.5.0
2008-01					Conversion to 3GPP TS 24.529		2.5.1
2008-03	CT#39	CP-080098			Based on the decision in CT#39 version 8.0.0 created by MCC.	2.5.1	8.0.0
2009-06	CT#44	CP-090407	0001		Clarification of ECT interaction with CONF	8.0.0	8.1.0
2012-12	CT#58	CP-120778	0002	2	Emergency call ECT suppression	8.1.0	8.2.0

# History

Document history				
V8.0.0 April 2008		Publication		
V8.1.0	June 2009	Publication		
V8.2.0	January 2013	Publication		