ETSI TS 122 519 V15.0.0 (2018-07)



Universal Mobile Telecommunications System (UMTS); LTE;

Business communication requirements (3GPP TS 22.519 version 15.0.0 Release 15)



Reference RTS/TSGS-0122519vf00 Keywords LTE,UMTS

ETSI

650 Route des Lucioles F-06921 Sophia Antipolis Cedex - FRANCE

Tel.: +33 4 92 94 42 00 Fax: +33 4 93 65 47 16

Siret N° 348 623 562 00017 - NAF 742 C Association à but non lucratif enregistrée à la Sous-Préfecture de Grasse (06) N° 7803/88

Important notice

The present document can be downloaded from: <u>http://www.etsi.org/standards-search</u>

The present document may be made available in electronic versions and/or in print. The content of any electronic and/or print versions of the present document shall not be modified without the prior written authorization of ETSI. In case of any existing or perceived difference in contents between such versions and/or in print, the only prevailing document is the print of the Portable Document Format (PDF) version kept on a specific network drive within ETSI Secretariat.

Users of the present document should be aware that the document may be subject to revision or change of status.

Information on the current status of this and other ETSI documents is available at https://portal.etsi.org/TB/ETSIDeliverableStatus.aspx

If you find errors in the present document, please send your comment to one of the following services: https://portal.etsi.org/People/CommitteeSupportStaff.aspx

Copyright Notification

No part may be reproduced or utilized in any form or by any means, electronic or mechanical, including photocopying and microfilm except as authorized by written permission of ETSI.

The content of the PDF version shall not be modified without the written authorization of ETSI.

The copyright and the foregoing restriction extend to reproduction in all media.

© ETSI 2018. All rights reserved.

DECT[™], PLUGTESTS[™], UMTS[™] and the ETSI logo are trademarks of ETSI registered for the benefit of its Members.

3GPP[™] and LTE[™] are trademarks of ETSI registered for the benefit of its Members and of the 3GPP Organizational Partners.

oneM2M logo is protected for the benefit of its Members.

GSM[®] and the GSM logo are trademarks registered and owned by the GSM Association.

Intellectual Property Rights

Essential patents

IPRs essential or potentially essential to normative deliverables may have been declared to ETSI. The information pertaining to these essential IPRs, if any, is publicly available for **ETSI members and non-members**, and can be found in ETSI SR 000 314: "Intellectual Property Rights (IPRs); Essential, or potentially Essential, IPRs notified to ETSI in respect of ETSI standards", which is available from the ETSI Secretariat. Latest updates are available on the ETSI Web server (https://ipr.etsi.org/).

Pursuant to the ETSI IPR Policy, no investigation, including IPR searches, has been carried out by ETSI. No guarantee can be given as to the existence of other IPRs not referenced in ETSI SR 000 314 (or the updates on the ETSI Web server) which are, or may be, or may become, essential to the present document.

Trademarks

The present document may include trademarks and/or tradenames which are asserted and/or registered by their owners. ETSI claims no ownership of these except for any which are indicated as being the property of ETSI, and conveys no right to use or reproduce any trademark and/or tradename. Mention of those trademarks in the present document does not constitute an endorsement by ETSI of products, services or organizations associated with those trademarks.

Foreword

This Technical Specification (TS) has been produced by ETSI 3rd Generation Partnership Project (3GPP).

The present document may refer to technical specifications or reports using their 3GPP identities, UMTS identities or GSM identities. These should be interpreted as being references to the corresponding ETSI deliverables.

The cross reference between GSM, UMTS, 3GPP and ETSI identities can be found under http://webapp.etsi.org/key/queryform.asp.

Modal verbs terminology

In the present document "shall", "shall not", "should", "should not", "may", "need not", "will", "will not", "can" and "cannot" are to be interpreted as described in clause 3.2 of the <u>ETSI Drafting Rules</u> (Verbal forms for the expression of provisions).

"must" and "must not" are NOT allowed in ETSI deliverables except when used in direct citation.

Contents

Intelle	ectual Property Rights	2
Forew	vord	2
Moda	ıl verbs terminology	2
Forew	vord	5
Introd	luction	5
1	Scope	6
2	References	6
3	Definitions and abbreviations.	7
3.1	Definitions	
3.2	Abbreviations	8
4	Capabilities for the support of IP multimedia services	8
4.1	General	
4.1.1	Types of traffic	
4.1.2	Business communication capabilities	
4.1.3	Business models	
4.1.4	Number, naming and addressing	
4.1.5	Identification of session originator and terminator	
4.1.6 4.1.7	Regulatory requirements	
4.1.7 4.1.7.1		
4.1.7.1 4.1.7.2	•	
4.1.7.3	· · · · · · · · · · · · · · · · · · ·	
4.1.7.4		
4.1.8	Mobility	
4.1.8.1	·	
4.1.9	Routing requirements	
4.1.9.1		
4.1.9.2		
4.1.10	· · · · · · · · · · · · · · · · · · ·	
4.1.11	Geographical location	13
4.2	NGN/NGCN interconnection requirements	13
4.2.1	NGCN site identifier	
4.2.2	Corporate network user identifier	
4.2.3	Authentication and security requirements	
4.3	Specific requirements for hosted enterprise services	
4.3.1	Security requirements for hosted enterprise services	
4.3.2	Capabilities provided to a HES user	
4.3.3	Capabilities provided to the enterprise	
4.3.3.1		
4.3.3.2		
4.4 4.4.1	Specific requirements for business trunking application	
4.4.1.1	· · · · · · · · · · · · · · · · · · ·	
4.4.1.1		
4.4.1.3		
4.4.1.4		
4.4.2	Communication barring	
5	PSTN/ISDN emulation service	16
6	Codecs services	16
7	Network attachment requirements	16
7 7.1	General	
7.1	Specific requirements for virtual leased line	
	1 1	-

7.2.1	Security requirements for virtual leased line	16
8	CPE configuration	16
9	Control of processing overload	16
10	IP addressing	
11	NGN interconnection	
12	Transport stratum	17
12.1	NGN/NGCN interconnection requirements	17
12.1.1	Redundancy support	17
12.2	Redundancy support	17
Anne	x A (informative): Change history	18
	ry	

Foreword

This Technical Specification has been produced by the 3rd Generation Partnership Project (3GPP).

The contents of the present document are subject to continuing work within the TSG and may change following formal TSG approval. Should the TSG modify the contents of the present document, it will be re-released by the TSG with an identifying change of release date and an increase in version number as follows:

Version x.y.z

where:

- x the first digit:
 - 1 presented to TSG for information;
 - 2 presented to TSG for approval;
 - 3 or greater indicates TSG approved document under change control.
- y the second digit is incremented for all changes of substance, i.e. technical enhancements, corrections, updates, etc.
- z the third digit is incremented when editorial only changes have been incorporated in the document.

Introduction

The present document is structured in a similar manner to ETSI TS 181 005 [2] and the main clause numbering from this point in the document onwards therefore follows that document, with the scope of those clauses also following that of ETSI TS 181 005 [2].

As well as the interconnection of NGCN equipment to the NGN, the NGN can be used to host various business communication capabilities on behalf of an enterprise. These are:

- a) virtual leased line, where NGCN sites are interconnected through the NGN;
- b) business trunking application, where the NGN hosts transit capabilities between NGCNs, break-in capabilities from NGN to NGCN and break-out capabilities from NGCN to NGN; and
- c) hosted enterprise services, where an NGN hosts originating and/or terminating business communication capabilities for business communication users that are directly attached to an NGN.

These hosted capabilities may be hosted using the different capabilities described in different clauses in ETSI TS 181 005 [2] and therefore where appropriate the various clauses of the present document are broken up to further describe interconnection requirements, and these various hosted capabilities, as follows:

- x.1 General;
- x.2 NGN/NGCN interconnection requirements;
- x.3 Specific requirements for hosted enterprise services;
- x.4 Specific requirements for business trunking application; and
- x.5 Specific requirements for virtual leased line.

This structure has been followed in 3GPP TS 22.519, even though 3GPP TS 22.228 [6] (the equivalent specification) is structured in a different manner.

1 Scope

The present document specifies network requirements:

- to support connection and interoperation of business communication capabilities (either hosted in NGCN or NGN) to the NGN; and
- to support connection and interoperation of business communication capabilities to other business communication capabilities (either hosted in NGCN or NGN); and
- to support connection and interoperation of business communication capabilities to other business communication capabilities located in or connected to the ISDN and PSTN; and
- to support PABX functionality (hosted enterprise services) in an NGN.
- NOTE 1: Network requirements to support connection of NGCN directly connected to an NGN are specified.
- NOTE 2: Attachment of legacy PBX functionality to the NGN is not specified in the present document. It is assumed that existing legacy service requirements apply in this case.

The present document also specifies network requirements for communication between NGCN capabilities (including user equipment) to other NGCN capabilities of the same enterprise through the NGN (e.g. geographically separated).

The present document does not specify NGCN services, nor does it specify network based application services provided to a user of an NGCN.

2 References

The following documents contain provisions which, through reference in this text, constitute provisions of the present document.

- References are either specific (identified by date of publication, edition number, version number, etc.) or non-specific.
- For a specific reference, subsequent revisions do not apply.
- For a non-specific reference, the latest version applies. In the case of a reference to a 3GPP document (including a GSM document), a non-specific reference implicitly refers to the latest version of that document *in the same Release as the present document*.

[1]	Recommendation ITU-T E.164: "The international public telecommunication numbering plan".
[2]	ETSI TS 181 005 (V1.1.1): "Telecommunications and Internet converged Services and Protocols for Advanced Networking (TISPAN); Services and Capabilities Requirements".
[3]	3GPP TS 33.203: "3G security; Access security for IP-based services".
[4]	3GPP TS 33.210: "3G security; Network Domain Security (NDS); IP network layer security".
[5]	ISO/IEC 11571: "Information technology - Telecommunications and information exchange between systems - Private Integrated Services Networks - Addressing".
[6]	3GPP TS 22.228: "Service requirements for the Internet Protocol (IP) multimedia core network

- subsystem (IMS); Stage 1".

 [7] ETSI TR 102 478 (V1.1.1): "Corporate telecommunication Networks (CN); Enterprise
- [7] ETSI TR 102 478 (V1.1.1): "Corporate telecommunication Networks (CN); Enterprise communication involving Next Generation carrier Networks (NGN)".
- [8] 3GPP TS 22.115: "Service aspects; Charging and billing".
- [9] 3GPP TS 33.106: "3G security; Lawful interception requirements".
- [10] 3GPP TR 21.905: "Vocabulary for 3GPP Specifications".

3 Definitions and abbreviations

3.1 Definitions

For the purposes of the present document, the terms and definitions given in TR 21.905 [10] and the following apply. A term defined in the present document takes precedence over the definition of the same term, if any, in TR 21.905 [10].

business communication: any communication that is either:

- originated in an NGCN; or
- terminated in an NGCN; or
- originated in the NGN on behalf of an enterprise; or
- terminated in the NGN on behalf of an enterprise;

and which is subject to special arrangements between the NGN operator and the enterprise

business communication capabilities: any capability whether hosted in an NGCN or an NGN that enables and/or enriches Business Communication

NOTE: Business Trunking, Hosted Enterprise Services and Virtual Leased Line are examples of business communication capabilities hosted in NGN.

Business Trunking (BT): connection of an NGCN to an NGN

business trunking application: NGN application that either provides transit capabilities between NGCNs, or, break-in capabilities from NGN to NGCN and/or break-out capabilities from NGCN to NGN

NOTE: A business trunking application may also provide additional services beyond basic breakin, breakout and transit capabilities to the NGCN.

corporate network user identifier: identifies a corporate network user on communications entering, leaving or transiting the NGN, either representing an originating corporate network user or as a globally routable target identity

Corporate telecommunication Network (CN): sets of enterprise premises equipment, owned by or managed on behalf of an enterprise that are located at geographically dispersed locations and are interconnected to provide telecommunication services to a defined group of users belonging to that enterprise

enterprise: unit of economic organization or activity, especially a business organization

Hosted Enterprise Services (HES): NGN application whereby the NGN hosts all originating and/or terminating business communication capabilities for enterprise users that are directly attached to NGN and have an IMS service subscription for this application in the NGN

Next Generation CN (NGCN): self-contained corporate network designed to take advantage of emerging IP-based communications solutions and that can have its own applications and service provisioning

NOTE 1: For the purpose of the present document it is a corporate network that provides an IP-based interface to an NGN.

NOTE 2: TR 102 478 [7] uses NGCN to collectively refer to IP-PBXs.

NGCN site: separate part of an NGCN

NOTE: An NGCN site might represent a part of an NGCN bound to a specific geographic location. When an NGCN site serves more than one geographic location then all locations served by that NGCN site would have access to an NGN concerned via the NGCN site's connectivity arrangement with that NGN. Communication between different NGCN sites belonging to the same NGCN can but need not pass through their respective NGN(s). For example, such communications might be routed by the NGN(s) only during periods of high traffic or equipment outage within the NGCN. An NGCN site can have access to its NGN either directly or via some other NGN that provides a transit capability. An NGCN can have NGCN Sites in different countries.

NGCN identifier: identifier by which an NGCN is known to an NGN with which it has a connectivity arrangement

public network traffic: traffic sent to or received from an NGN for processing according to the normal NGN rules

private network traffic: traffic sent to or received from an NGN for processing according to an agreed set of rules specific to an enterprise or a community of closely related enterprises

Private Numbering Plan (PNP): numbering plan explicitly relating to a particular private numbering domain, defined by the PISN Administrator of that domain

NOTE 1: See ISO/IEC 11571 [5].

NOTE 2: Terminology used in this definition and in relation to this term used in the text is as defined in ISO/IEC 11571 [5]. For the purposes of the present document a PISN and a NGCN can be regarded as equivalent.

PNP number: number belonging to a PNP

NOTE: See ISO/IEC 11571 [5].

3.2 Abbreviations

For the purposes of the present document, the following abbreviations apply:

Business Trunking CAC Communication Admission Control CN Corporate telecommunication Network HES **Hosted Enterprise Services IMS** IP Multimedia core network Subsystem Internet Protocol **NGCN** Next Generation Corporate Network **NGN** Next Generation Network **PBX** Private Branch Exchange **PNP** Private Numbering Plan

PRX Private Branch Exchange
PNP Private Numbering Plan
PSAP Public Safety Answering Point
SLA Service-Level Agreement
TIP Termination Identity Interface

UE User Equipment

UNI User to Network Interface

4 Capabilities for the support of IP multimedia services

4.1 General

4.1.1 Types of traffic

The traffic generated or received on behalf of an NGCN can be either:

- 1) traffic sent to the NGN for processing according to normal rules of the NGN. This type of traffic is known as public network traffic;
- 2) traffic sent to the NGN for processing according to an agreed set of rules specific to an enterprise. This type of traffic is known as private network traffic. Private network traffic is normally within a single enterprise, but private network traffic can also exist between two different enterprises if not precluded for regulatory reasons.

NOTE: An enterprise network may separately distinguish private network calls that originate in the NGN from private network calls that originate in the enterprise; this does not form part of the present document.

The NGN shall distinguish public network traffic from private network traffic. The NGN shall distinguish private network traffic belonging to one enterprise from that belonging to another enterprise.

Private network traffic may require different handling in the NGN compared to public network traffic, see for example clause 4.1.7 on regulatory requirements.

Except between closely-related enterprises where regulations permit, the NGN shall treat traffic between enterprises as public network traffic. In such cases, as part of the capabilities provided to the enterprise, the NGN can provide breakout and/or break-in capabilities on behalf of each enterprise.

For private network traffic the NGN shall be transparent to any extensions of the chosen signalling protocol, except where there is a specific need for NGN intervention required to deliver the service requested by the enterprise customer.

4.1.2 Business communication capabilities

The NGN can provide the following capabilities to an enterprise:

- a) virtual leased line, where NGCN sites are interconnected through the NGN. No additional capabilities are provided by the NGN;
- b) business trunking application, where the NGN hosts transit capabilities between NGCNs, break-in capabilities from NGN to NGCN and break-out capabilities from NGCN to NGN. A business trunking application may also host additional capabilities beyond basic break-in, break-out and transit capabilities to the NGCN. Typically there is no corporate network terminal equipment connected directly to an NGN. The capabilities provided are defined in clause 4.4;
- c) hosted enterprise services, where an NGN hosts originating and/or terminating business communication capabilities for business communication users that are directly attached to an NGN and have an IMS service subscription for this application in this NGN. This is known commonly as IP-Centrex. The capabilities provided are defined in clause 4.3.

NOTE: NGCNs will not necessarily use IMS in their support of session-based capabilities.

4.1.3 Business models

Additionally to the business domain relationships as specified in 3GPP TS 22.228 [6] the NGN shall support the following business domain relationships:

a) NGCN to IMS relationship: NGCN is attached to an Access network that is connected to the NGN IMS with which the NGCN has a service agreement as shown in figure 4.1, the relationship is with the home IMS.

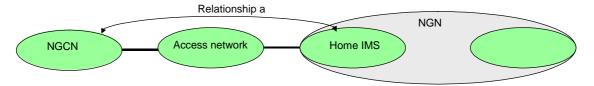


Figure 4.1

b) NGCN to Access network relationship: NGCN is connected to an Access Network as shown in figure 4.2. The relationships given in 3GPP TS 22.228 [6] would normally be sufficient to enable connectivity with the NGN, providing there is a relationship between the NGCN and the IMS. Relationship b may be required in some cases.

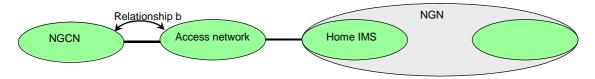


Figure 4.2

NOTE: The Access Networks to which the various NGCN sites are connected may belong to different operators.

The following business model relationship is shown as it plays a role in some scenarios. The present document assumes the business relationships described in item a) and b) and those as assumed from 3GPP TS 22.228 [6] in order to create communications in support of this relationship:

c) NGCN to NGCN relationship: The relationship between two NGCNs is shown in figure 4.3.

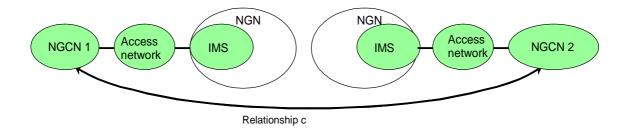


Figure 4.3

NOTE: Both NGCN 1 and NGCN 2 have their own relationship with an NGN. NGCN 1 and NGCN 2 may also represent parts of the same NGCN. Additionally NGCN 1 and NGCN 2 may have relationships with different NGNs, which may belong to the same or different operators.

Where the figures and text identify "IMS" forming the business relationship; this can apply also to the usage of other subsystems in the NGN architecture.

Additionally to the interconnect models as specified in 3GPP TS 22.228 [6], the NGN shall support:

- an interconnect model where bi-lateral Service Level Agreements are established between an NGCN and an NGN.

Business trunking applications are normally provided by the home IMS and relationship a) is used to establish these capabilities, which in turn uses relationships given in 3GPP TS 22.228 [6] for the access network related relationship. Hosted enterprise services are normally provided by the home IMS, the existing business relationships as specified in 3GPP TS 22.228 [6] being sufficient to establish such capabilities.

Virtual leased line services can be supported directly using relationship b, or it can be supported using relationship a) with the IMS which in turn uses relationships given in 3GPP TS 22.228 [6] for the access network related relationship.

Roaming of NGCN users is supported by either:

- a combination of business model relationship a) with relationships in 3GPP TS 22.228 [6] relationship with the visited IMS. No relationship is required between the home NGCN and the visited NGN or access network.

Roaming of NGN users to NGCN is supported by:

- a combination of business model relationship a) with relationships in 3GPP TS 22.228 [6] relationship with the home IMS. No relationship is required between the home IMS and the visited NGCN.

The service offering to an NGCN may be restricted by the capabilities of the access network, the business agreement between the access network operator and the NGN operator and the business agreement between the NGCN and NGN operators.

4.1.4 Number, naming and addressing

3GPP TS 22.228 [6] provides requirements for the support of numbering to end users of the NGN which apply equally for public network traffic generated by, or received by a business communication capability.

For private network traffic generated by, or received by, a business communication capability, the requirements of 3GPP TS 22.228 [6] apply along with the following additional requirements:

1) the NGN shall support tel-URIs that encode a PNP number, the PNP used by the enterprise shall be uniquely identified in this tel URI.

NOTE: Ensuring the uniqueness of the PNP identifier can be achieved by using a domain name associated with the enterprise, that the PNP belongs to.

For public and private network traffic generated by, or received by, a business communication capability, the requirements of 3GPP TS 22.228 [6] apply along with the following additional requirements:

- 1) the NGN shall support usage of SIP URIs with a domain belonging to an enterprise, and any usage of SIP URIs with a domain hosted by the enterprise; and
- 2) the NGN shall support usage of SIP URIs where more than one domain belong to the same enterprise, and any usage of SIP URIs where more than one domain is hosted by the same enterprise;
- 3) the NGN shall support usage of SIP URIs where a domain belonging to an enterprise, is partly hosted in NGCN and partly hosted in NGN.

URIs prefixed with "IM" and "Pres" are supported as specified in 3GPP TS 22.228 [6].

4.1.5 Identification of session originator and terminator

As defined in 3GPP TS 33.203 [3] a trust domain is used for the management of identities within enterprise network interconnection.

For identification, the requirements described in 3GPP TS 22.228 [6] are supported to NGN users and users of business communications capabilities as follows:

- 1) when the business communication capability is outside the trust domain, the NGN asserts an identity that the NGN associates (by means of subscription data) with the enterprise, in addition to delivering the identity of the enterprise user as provided by the NGCN and which is not asserted by the NGN;
- 2) when the business communication capability is inside the trust domain, the NGN presents the identity of the enterprise user as the asserted identity. The NGN shall accept the asserted identity received from the NGCN; and
- 3) in order to support interworking with the PSTN/ISDN, and for other purposes, an alias identity of the enterprise user can be needed. An alias set for an enterprise user consists of:
 - a) a SIP URI not in the form of a public telecommunication number; and
 - b) one of either:
 - a public telecommunications number that reaches the same enterprise user; or
 - a private network number that reaches the same enterprise user.

For enterprise users, it is the responsibility of the enterprise to provide the alias set. The NGN shall be able to receive alias sets from the NGCN.

NGNs shall be able to deliver alias sets (of any user) to the NGCN.

The above requirements apply to the identities of both session originator and session terminator.

4.1.6 Charging and accounting requirements

An enterprise can account for traffic in its business communication capabilities whether hosted in an NGCN or NGN.

For public network traffic, the requirements of 3GPP TS 22.115 [8] apply.

For public network traffic, the enterprise and the NGN operator shall be able to identify each other across any interconnection interface, including intra-NGN interfaces to hosted business communication capabilities. For private network traffic, any involved enterprise shall be able to identify each other across any interconnection interface between its business communication capabilities.

Any business communication capability hosted in an NGN shall be able to account for private network traffic to the enterprise in the same manner as exists for an NGN operator to account for their own traffic.

Additionally, for private network traffic, the enterprise and the NGN operator shall be able to identify each other across any interconnection interface.

4.1.7 Regulatory requirements

4.1.7.1 Lawful intercept

Lawful Intercept should be handled according to TS 33.106 [9].

4.1.7.2 Emergency service

Both public network traffic and private network traffic may carry emergency calls.

An emergency call identified as public network traffic shall be handled in accordance with the emergency call requirements of the NGN, i.e. in accordance with the requirements of 3GPP TS 22.228 [6].

In case of a public network traffic emergency call, an NGN shall forward geographical location information received from an NGCN and possibly use it for routing to an appropriate PSAP. This can be subject to both privacy and regulatory requirements.

Routeing of calls identified as emergency calls in private network traffic is outside the scope of NGN documents. The NGN shall not handle such calls as specified in 3GPP TS 22.228 [6]. This also applies to a hosted NGCN capability.

- NOTE 1: Many enterprises will require the call to be routed to a private PSAP.
- NOTE 2: Private numbering plans or dialling plans used within an enterprise can reuse national emergency numbers (e.g. 112 in Europe) for other purposes and can use a different number to denote an emergency call.
- NOTE 3: Where an enterprise operates a private PSAP, it can require that calls be routed to the private PSAP (or to one of several private PSAPs) or to a public PSAP depending on circumstances. For example, for a caller physically located within a particular enterprise site, routing to the private PSAP for that site can be required, whereas for callers physically located elsewhere routing to the public PSAP could be required.

4.1.7.3 Identifying malicious communications

A call identified as public network traffic shall be handled in accordance with the malicious call identification requirements of the NGN, i.e. in accordance with the requirements of 3GPP TS 22.228 [6].

Identification of malicious calls in private network traffic is outside the scope of NGN documents. The NGN shall not handle such calls as specified in TS 181 005 [2]. This also applies to a hosted NGCN capability.

NOTE: Separate regulatory requirements can apply for private network traffic, or there is the possibility of no regulatory requirements at all.

4.1.7.4 Anonymous communications rejection

A call identified as public network traffic shall be handled in accordance with the anonymous call rejection requirements of the NGN, i.e. in accordance with the requirements of 3GPP TS 22.228 [6].

Requirements for handling of anonymous calls in private network traffic are outside the scope of NGN documents. The NGN shall not handle such calls as specified in 3GPP TS 22.228 [6]. This also applies to a hosted NGCN capability.

NOTE: Separate regulatory requirements can apply for private network traffic, or there is the possibility of no regulatory requirements at all.

4.1.8 Mobility

4.1.8.1 Roaming

The business models as expressed in 3GPP TS 22.228 [6] and clause 4.1.3 of the present document allow several roaming scenarios. Important roaming scenarios in the context of business communication are highlighted in this clause. These scenarios apply whether the NGCN functionality is external to the NGN, or hosted in the NGN.

For all scenarios both terminal mobility and personal mobility should be supported as defined in 3GPP TS 22.228 [6].

An NGCN user should be able to register and receive service from their NGCN while roaming to:

- a) another NGCN site of the same NGCN and interconnected by the NGN; or
- b) the NGN to which the NGCN is directly connected; or
- c) the NGN to which the NGCN is indirectly connected via another NGN.

Over and above the roaming capabilities provided in 3GPP TS 22.228 [6], an NGN user should be able to register and receive service from their NGN while roaming to:

- a) an NGCN connected to the NGN; or
- b) an NGCN indirectly connected to the NGN;

subject to agreement with the NGCN.

4.1.9 Routing requirements

4.1.9.1 Routing to a NGCN user

The NGN shall support routing to NGCN users that do not have an IMS service subscription in the NGN, but can be reached through an NGCN site that has a business trunking arrangement with an NGN.

NOTE: In this case an NGCN site has an IMS subscription, the corporate network users in a NGCN do not need their own IMS service subscription, since they are owned and managed by the NGCN. What this requirement achieves is that these corporate network users can be reached from the public part of the NGN by addressing them directly using a public address.

4.1.9.2 number range based routing

The NGN shall support routing based on Recommendation ITU-T E.164 [1] number ranges.

NOTE: To be able to route to corporate network users in an NGCN, it should be possible to route only on a specific number range that is assigned to such an NGCN.

4.1.10 Communication admission control

The NGN shall support Communication Admission Control on a per NGCN site basis. The NGN operator defines the set of rules or policies under which this should occur, and the NGCN operator should be able to configure the capability within those rules and policies. It shall be possible to set the following thresholds on a per direction basis (i.e. incoming and outgoing communications):

- maximum number of simultaneous session-oriented communications;
- maximum number of simultaneous streams per communication;
- maximum number of immediate messages.

Communications coming in excess to the allowed threshold may be accepted or rejected.

NOTE: The enterprise may select values for communication admission control that correspond to the Service Level Agreement (SLA) between the enterprise and the operator. If this occurs, then communications coming in excess of the allowed threshold which are accepted may be subject to specific charging rules.

4.1.11 Geographical location

An NGN shall be able to provide to an NGCN the geographical location information of an NGCN user. This can be subject to privacy requirements.

NOTE 1: An NGCN can use the geographical location information for example to provide location based services to the NGCN user.

NOTE 2: The source of geographical location information may be an NGN or an NGCN UE.

4.2 NGN/NGCN interconnection requirements

4.2.1 NGCN site identifier

NGN shall support identification of an NGCN site, for authentication and authorization purposes.

- NOTE 1: The NGCN site identification is needed to be able to let the NGN determine which NGCN site a communication is originating from.
- NOTE 2 An NGCN may have more than one NGCN site and hence more than one NGCN site identifier associated.

4.2.2 Corporate network user identifier

In addition to the Naming, Numbering and Addressing requirements expressed in 3GPP TS 22.228 [6]and in clause 4.1.4 of the present document the NGN shall provide the capability to uniquely identify NGCN users. NGCN user identities are assigned by an NGCN operator.

- NOTE 1: This does not exclude scenarios where one organization acting as an NGN operator also in another role administers the NGCN of an enterprise on behalf of that enterprise.
- NOTE 2: The above requirement ensures that for communications from an NGCN user to an NGN user the NGN user's OIP service can present the correct identity of the calling NGCN user.
- NOTE 3: The above requirement ensures that for communications from an NGN user to an NGCN user the NGN user's TIP service can present the correct identity of the called NGCN user.
- NOTE 4: The above requirement ensures that NGN users can call NGCN users that have identities within the set of identities that are available to that NGCN under the business trunking arrangement for that NGCN.

4.2.3 Authentication and security requirements

Authentication and Security with regard to connection of an NGCN to the NGN shall comply with security requirements specified in 3GPP TS 33.203 [3] and 3GPP TS 33.210 [4].

4.3 Specific requirements for hosted enterprise services

4.3.1 Security requirements for hosted enterprise services

When HES are being provided, a UE which is directly attached to or roams into an IMS network (via UNI) shall comply to the IMS access security requirements as specified in 3GPP TS 33.203 [3].

4.3.2 Capabilities provided to a HES user

The capabilities provided by such hosting towards HES users are not specified further by the present document, except that such hosting can form an integral part of any business communication support.

4.3.3 Capabilities provided to the enterprise

4.3.3.1 Break-in

HES can provide break-in. Break-in is where public network traffic is accepted from the public network and delivered to the HES user.

4.3.3.2 Break-out

HES can provide break-out. Break-out is where private network traffic is routed in the NGCN, or other business communication capability, to a point where it can enter an NGN on terms advantageous to the NGCN operator. An HES providing break-out therefore converts private network traffic to become public network traffic. The purpose of this capability is to allow a call from within the NGCN, or other business communication capability, to reach a user outside the enterprise (e.g. in the NGN). The NGN operator defines the set of rules or policies under which this should occur, and the NGCN operator should be able to configure the capability within those rules and policies. As an example, these rules and policies may be selected for tariff reasons, and the point where the capability is applied may be dependent on both geographic location and the NGN operator involved.

When break-out is provided, the HES shall convert any identities provided as private network numbers to valid public telecommunication numbers.

4.4 Specific requirements for business trunking application

4.4.1 Routeing capabilities

4.4.1.1 Overview

The business trunking application can provide a number of special routeing capabilities. Examples of these are as follows:

- Break-in.
- Break-out.
- Bulk rerouting.

4.4.1.2 Break-in

A business trunking application can provide break-in. Break-in is where public network traffic is routed in the NGN to a point where it can enter an NGCN, or other business communication capability, on terms advantageous to the NGCN operator. A business trunking application providing break-in therefore converts public network traffic to become private network traffic. The purpose of this capability is to allow a call from outside the NGCN to reach a user within the enterprise. The NGN operator defines the set of rules or policies under which this should occur, and the NGCN operator should be able to configure the capability within those rules and policies. As an example, these rules and policies may be selected for tariff reasons (for example such that the NGCN operator can reduce the tariff to the calling user), and the point where the capability is applied may be dependent on both geographic location and the NGN operator involved.

4.4.1.3 Break-out

A business trunking application can provide break-out. Break-out is where private network traffic is routed in the NGCN, or other business communication capability, to a point where it can enter an NGN on terms advantageous to the NGCN operator. A business trunking application providing break-out therefore converts private network traffic to become public network traffic. The purpose of this capability is to allow a call from within the NGCN, or other business communication capability, to reach a user outside the enterprise (e.g. in the NGN). The NGN operator defines the set of rules or policies under which this should occur, and the NGCN operator should be able to configure the capability within those rules and policies. As an example, these rules and policies may be selected for tariff reasons, and the point where the capability is applied may be dependent on both geographic location and the NGN operator involved.

When break-out is provided, the business trunking application shall convert any identities provided as private network numbers to valid public telecommunication numbers.

4.4.1.4 Bulk rerouting

A business trunking application can provide bulk rerouting. Bulk rerouting is where private network traffic (possibly after break-in) destined for a terminating NGCN site is routed to an alternative NGCN site or answer point. This allows the NGCN site to be removed from service, e.g. overnight when it is not attended, or under fault conditions. The NGN operator defines the set of rules or policies under which this should occur, and the NGCN operator should be able to configure the capability within those rules and policies. These can include:

- a) not reachable (e.g. all calls to a particular NGCN site are diverted to a configured destination in case IP connectivity is lost between the network and this NGCN site);
- b) congestion; and
- c) time and date (e.g. all calls to a particular NGCN site are rerouted to a configured destination during closed hours).

4.4.2 Communication barring

Communication barring enables network rejection of incoming communications that fulfil certain globally provisioned or configured conditions for a particular NGCN site. The NGN operator defines the set of rules or policies under which this should occur, and the NGCN operator should be able to configure the capability within those rules and policies. The decision to reject a communication shall be independent of the actual communication target (i.e. which line behind the NGCN site is being targeted by the session).

5 PSTN/ISDN emulation service

Not in the scope of the present document.

6 Codecs services

Requirements on codec support in the network from TS 181 005 [2] clause 6 apply.

7 Network attachment requirements

7.1 General

Network attachment requirements from 3GPP TS 22.228 [6] apply.

7.2 Specific requirements for virtual leased line

7.2.1 Security requirements for virtual leased line

When Virtual Leased Line is being provided, the NGN shall comply to the Communications and Data Security Requirements for Network Domain Security as specified in 3GPP TS 33.210 [4].

8 CPE configuration

CPE in the context of the present document is NGCN site equipment that connects to an NGN. Requirements on CPE configuration support in the network from 3GPP TS 22.228 [8] clause 5 apply. No specific requirements for CPE configuration support have been identified for business communication in this release.

9 Control of processing overload

In addition to the control of processing overload requirements in TS 181 005 [2] clause 10, an NGN shall have mechanisms available to control overload at the interconnect between that NGN and an NGCN. Where NGCN sites from multiple enterprises are served by the same processing resource an NGN shall ensure that overload affects traffic from and to NGCN sites of multiple enterprises, and other traffic, fairly.

An NGN shall be able to provide to an NGCN site processing overload control information, the NGCN site shall use this to regulate the load presented to the NGN. How an NGCN site regulates the load presented to an NGN is outside the scope of the present document.

An NGCN site shall be able to provide to an NGN processing overload control information, an NGN shall use this to regulate the load presented to an NGCN site.

NOTE: HES users will be treated in the same manner as ordinary NGN users.

10 IP addressing

Requirements on IP addressing support in the network from 3GPP TS 22.228 [6] apply. For business communication capabilities hosted in an NGN, the IP addressing support of that NGN applies.

11 NGN interconnection

Requirements on NGN interconnection support in the network from 3GPP TS 22.228 [6] apply. No specific requirements for NGN interconnection support have been identified for business communication in this release.

12 Transport stratum

12.1 NGN/NGCN interconnection requirements

12.1.1 Redundancy support

An NGN may support the connection of multiple NGCN sites belonging to the same enterprise, where an NGCN site B may serve as a redundant site for another NGCN site A. Redundancy is needed to ensure reachability of the NGCN users located in site A via the redundant site B.

When an NGN detects that an NGCN site cannot accept (totally or partially) communications or detects a failure at the interconnect with the NGCN site, then an NGN shall support failover mechanisms to the NGCN site serving as redundant NGCN site.

12.2 Specific requirements for virtual leased line

NGN may provide the following capabilities:

- A virtual leased line, where NGCN sites are interconnected transparently on IP level through the NGN. (IP level VPN) No additional capabilities are provided by the NGN.
- A virtual leased line, where an NGCN UE (not directly connected to an NGCN site, but connected at the transport stratum to the NGN) and an NGCN site are interconnected transparently on IP level through the NGN. (IP level VPN) No additional capabilities are provided by the NGN.

Annex A (informative): Change history

Change history											
TSG SA#	SA Doc.	SA1 Doc	Spec	CR	Rev	Rel	Cat	Subject/Comment	Old	New	Work Item
SP-65	SP-140500	-				Rel-12		Raised to v.12.0.0 following SA's approval	2.0.0	12.0.0	
2015-12	-	-	-	-	-	Rel-13	-	Updated to Rel-13 by MCC	12.0.0	13.0.0	
2017-03	-	-	-	-	-	-	-	Updated to Rel-14 by MCC	13.0.0	14.0.0	
2018-06	-	-	-	-	-	-	-	Updated to Rel-15 by MCC	14.0.0	15.0.0	

History

Document history						
V15.0.0	July 2018 Publication					