# ETSI TS 102 657 V1.23.1 (2019-08)



Lawful Interception (LI); Retained data handling; Handover interface for the request and delivery of retained data Reference

RTS/LI-00175

Keywords

handover, retention

#### ETSI

#### 650 Route des Lucioles F-06921 Sophia Antipolis Cedex - FRANCE

Tel.: +33 4 92 94 42 00 Fax: +33 4 93 65 47 16

Siret N° 348 623 562 00017 - NAF 742 C Association à but non lucratif enregistrée à la Sous-Préfecture de Grasse (06) N° 7803/88

#### Important notice

The present document can be downloaded from: <u>http://www.etsi.org/standards-search</u>

The present document may be made available in electronic versions and/or in print. The content of any electronic and/or print versions of the present document shall not be modified without the prior written authorization of ETSI. In case of any existing or perceived difference in contents between such versions and/or in print, the prevailing version of an ETSI deliverable is the one made publicly available in PDF format at <a href="http://www.etsi.org/deliver">www.etsi.org/deliver</a>.

Users of the present document should be aware that the document may be subject to revision or change of status. Information on the current status of this and other ETSI documents is available at <u>https://portal.etsi.org/TB/ETSIDeliverableStatus.aspx</u>

If you find errors in the present document, please send your comment to one of the following services: https://portal.etsi.org/People/CommiteeSupportStaff.aspx

#### **Copyright Notification**

No part may be reproduced or utilized in any form or by any means, electronic or mechanical, including photocopying and microfilm except as authorized by written permission of ETSI. The content of the PDF version shall not be modified without the written authorization of ETSI.

The copyright and the foregoing restriction extend to reproduction in all media.

© ETSI 2019. All rights reserved.

DECT<sup>™</sup>, PLUGTESTS<sup>™</sup>, UMTS<sup>™</sup> and the ETSI logo are trademarks of ETSI registered for the benefit of its Members. 3GPP<sup>™</sup> and LTE<sup>™</sup> are trademarks of ETSI registered for the benefit of its Members and of the 3GPP Organizational Partners. oneM2M<sup>™</sup> logo is a trademark of ETSI registered for the benefit of its Members and of the oneM2M Partners.

GSM® and the GSM logo are trademarks registered and owned by the GSM Association.

# Contents

Intelle	ectual Property Rights	8
Forew	vord	8
Moda	l verbs terminology	8
1	Scope	9
2	References	9
2.1	Normative references	
2.2	Informative references	
2	Definition of terms, sumbals and abbreviations	10
3 3.1	Definition of terms, symbols and abbreviations	
3.1 3.2	Terms Symbols	
3.2 3.3	Abbreviations	
4	Overview of handover interface	
4.1	Reference model	
4.2	Structure of document and applicable communication domains	
4.3	Categories of retained data	
4.4	Handover Interface port 1 (HI-A) and Handover Interface port 2 (HI-B)	
4.5	Model used for the RDHI	
5	Handover interface message flows	
5.1	Introduction	
5.1.1	Summary of this clause	
5.1.2	Message flow modes	
5.1.3	Delivery cases	
5.1.4	"Active" requests and "closed" requests	
5.1.5	Errors and failure situations	
5.1.5.1		
5.1.5.2		
5.1.5.3		
5.1.5.4		
5.1.6	Cancelling a request	
5.1.7 5.1.8	Delivery of results State diagram	
5.1.8	State diagram	
5.2	Message flows for general situation	
5.2.1	Delivery of a response	
5.2.2	Cancellation of request	
5.2.3	Multi-part delivery	
5.3	Message flows for Authorized-Organization-initiated scenario	
5.3.1	Delivery of results or a failure response	
5.3.2	Cancellation of request	
5.3.3	Multi-part delivery	
5.4	Message types for HI-A and HI-B	
5.5	HI-A and HI-B addressing	
6	Definition of the elements for retained data messages	
6.1	Header information	
6.1.1	Use of header information	
6.1.2	RequestID field specification	
6.1.3	CSP Identifiers	
6.1.3.1		
6.1.3.2	2 Third Party CSP Identifier (thirdPartyCSPID)	
6.1.4	Timestamp (timeStamp)	
6.1.5	RequestType (requestType)	
6.1.6	RequestFlag (requestFlag)	

6.2	Retained Data response	
6.2.1	General	
6.2.2	Additional information in response messages	
6.2.2.1	Record number (recordNumber)	
6.2.2.2	Response status (ResponseStatus)	
6.2.3	Volatile information	
6.2.4	Unavailable parameters	
6.3	Retained Data requests	
6.3.1	Information contained within a request	
6.3.2	Format of a request	
6.3.3	Additional information in requests	
6.3.3.1	Priority of a request	
6.3.3.2	Maximum hits	
6.3.3.3	Maximum records per batch	
6.3.3.4	Number of records limit	
6.4	Error messages	
7	Data exchange techniques	35
7.1	General	
7.1	HTTP data exchange	
7.2.1	Basic configuration	
7.2.2	Single client/server	
7.2.3	Mutual client/server	
7.2.4	Details common to both single and mutual cases	
7.3	Direct TCP data exchange	
7.3.0	General	
7.3.1	Application layer	
7.3.2	Transport layer	
7.3.2.1	Introduction	
7.3.2.2	TCP settings	
7.3.3	Network layer	
7.3.4	Delivery networks	
	Security Measures	
8.1	General	
8.2	Connection Level Security	
8.3	Application Level Security	
8.4	Technical Security Measures	
8.4.1	General	
8.4.2	Connection Level	
8.4.3	Application Level	
8.4.3.1	Hashes	
8.4.3.2	Digital Signatures	
8.4.3.3	HI-B Non-Repudiation	
8.4.3.4	Digital Signatures and Message Structure	40
Annex	A (normative): Data fields	41
	Summary	
A.1.1	Introduction to data fields	
A.1.2	Choice of data modelling language	
A.1.3	Overview	41
A.2	Parameter definition for common fields	
A.2.1	RetainedDataHeader	
A.2.1.1		
A.2.1.2		
A.2.2	RetainedDataPayload	
A.2.2.1	RequestMessage parameters	
A.2.2.2		
A.2.2.3		
A.2.2.4		
A.2.2.5	0 1	

A.2.2.		
A.2.3	GenericSubscriberInfo	
A.2.3.		
A.2.3.2		
A.2.3.3	3 IndividualInfo parameters	45
A.2.4	PaymentDetails	45
A.3	ASN.1 definitions	16
A.3.1 A.3.1.	General	
A.3.1.2		
A.3.2	ASN.1 Definitions for message headers	
A.3.2.	0 11	
A.3.2.2		
A.3.3	ASN.1 definitions for common fields	
A.3.4	Schematic representation of top level ASN.1	
Anne	x B (normative): Service-specific details for telephony services	58
Anne		
B.1	Scope	58
DO	- 7011 C 11	50
B.2	Telephony fields	
B.2.1	General	
B.2.2	Telephony Subscriber	
B.2.2.0		
B.2.2.1		
B.2.2.2	6	
B.2.2.3		
B.2.2.4		
B.2.2.4	I	
B.2.3	Telephony Billing Details	
B.2.3.0		
B.2.3.1	0	
B.2.4	TelephonyServiceUsage	
B.2.4.1		
B.2.4.2	,	
B.2.4.3		
B.2.4.4		
B.2.5	TelephonyDevice	
B.2.5.1		
B.2.6	TelephonyNetworkElement	
B.2.6.1		
B.2.6.2	1	
B.2.6.2		
B.2.6.3	- · · · · · · · · · · · · · · · · · · ·	
B.2.6.3	3.1 General	66
B.3	ASN.1 definitions for telephony	
B.4	Schematic view of ASN.1 definitions	80
Anne	x C (normative): Service-specific details for asynchronous message services	82
C.1	Scope	87
C.1		
C.2	Descriptions	82
C.2.1	General	
C.2.2	MsgSubscriber	
C.2.2.0	6	
C.2.2.1		
C.2.2.2	6	
C.2.2.3		

C.2.2.		
C.2.2.	5 MsgProviderID	84
C.2.2.	6 MsgForwardingAddresses	84
C.2.2.	7 MsgStoreSubscriberRelatedIDs	84
C.2.3	MsgServiceUsage	84
C.2.3.	0 General	84
C.2.3.	1 MsgTransmission	84
C.2.3.		
C.2.4	MsgBillingDetails parameters	85
C.2.4.		
C.2.4.	1 MsgBillingRecords	86
C.3	ASN.1 definitions for asynchronous message services	86
C.4	Schematic view of ASN.1 definitions	89
Anne	ex D (normative): Service-specific details for synchronous multi-media services	90
D.1	Scope	90
D.2	Multimedia fields	00
D.2.1	General Multimedia Subscriber	
D.2.2 D.2.2		
D.2.2. D.2.2.		
D.2.2. D.2.2.		
D.2.2.		
D.2.2		
D.2.3 D.2.3	MultimediaBillingDetails	
D.2.3.	8	
D.2.3.		
D.2.3. D.2.4	8	
D.2.4. D.2.4		
D.2.4. D.2.4	•	
D.2.4. D.2.4.		
D.2.4. D.2.5	MultimediaDevice	
D.2.5		
D.3	ASN.1 definitions for Multimedia	
D.3		
D.4	Schematic view of ASN.1 definitions	103
Anne	ex E (normative): Service-specific details for network access services	105
E.1	Scope	105
E.2	Descriptions	105
E.2.1	General	
E.2.2	NASubscriber	
E.2.3	NAServiceSubscription	
E.2.4	NAServiceUsage	
E.2.5	NADevice	111
E.2.6	NANwElement	112
E.2.7	NABillingDetails	112
E.3	ASN.1 definitions for network access services	112
E.4	Schematic view of ASN.1 definitions	122
Anne	ex F (informative): Basic set of search routines for Retained Data	124
Е 1	Example set of search routines	104
F.1 F.1.1	•	
г.1.1	Introduction	124

6

F.1.2 F.1.3	Summary of search case Subscriber records	
F.2 F.2.1 F.2.2 F.2.3 F.2.4	Telephony data Telephony subscriber Telephony billing details Telephony service usage Telephony network element	
F.3 F.3.1 F.3.2	Messaging data Message subscriber Message service usage	
F.4 F.4.1 F.4.2	Network Access data NA subscriber NA service usage	
Anne	x G (informative): Examples of search routines	
G.1	Introduction	
G.2	Example for telephony subscriber query in clause F.2.1	
G.3	Example for telephony service usage query in clause F.2.3	
Anne	x H (informative): Further information on data categories	
H.1	General	
H.2	Further information on subscriber data	
H.2.1	Subscriber data requests	
H.2.2 H.2.3	Generic subscriber data records Service Specific Subscriber Reply Data	
H.3	Further information on usage data	
H.3.1	Usage requests	
H.3.2	Usage data categories	
H.3.3	Usage: Traffic Data (Reply)	
H.3.4 H.3.5	Usage: Traffic Data related information (Reply) Usage: communication independent user activities (Reply)	
н.з.5 Н.3.6	Usage: network Activity Data (Reply)	
H.4	Further information on network element data	
H.4.1	Network element requests	
H.4.2	Network Configuration Data Reply Data	
Anne	x I (informative): Manual techniques	
Anne	x J (informative): Single versus multi-part deliveries	
J.1	General	
J.2	Criteria for multi-part delivery	
J.3	Subscriptions into the future	
Anne	x K (informative): Change Request History	
Histor	y	141

# Intellectual Property Rights

#### Essential patents

IPRs essential or potentially essential to normative deliverables may have been declared to ETSI. The information pertaining to these essential IPRs, if any, is publicly available for **ETSI members and non-members**, and can be found in ETSI SR 000 314: "Intellectual Property Rights (IPRs); Essential, or potentially Essential, IPRs notified to ETSI in respect of ETSI standards", which is available from the ETSI Secretariat. Latest updates are available on the ETSI Web server (https://ipr.etsi.org/).

Pursuant to the ETSI IPR Policy, no investigation, including IPR searches, has been carried out by ETSI. No guarantee can be given as to the existence of other IPRs not referenced in ETSI SR 000 314 (or the updates on the ETSI Web server) which are, or may be, or may become, essential to the present document.

#### Trademarks

The present document may include trademarks and/or tradenames which are asserted and/or registered by their owners. ETSI claims no ownership of these except for any which are indicated as being the property of ETSI, and conveys no right to use or reproduce any trademark and/or tradename. Mention of those trademarks in the present document does not constitute an endorsement by ETSI of products, services or organizations associated with those trademarks.

# Foreword

This Technical Specification (TS) has been produced by ETSI Technical Committee Lawful Interception (LI).

The ASN.1 module and XML schema are also available as an electronic attachment to the original document from the ETSI site (see details in clause A.3.1.2).

# Modal verbs terminology

In the present document "shall", "shall not", "should", "should not", "may", "need not", "will", "will not", "can" and "cannot" are to be interpreted as described in clause 3.2 of the ETSI Drafting Rules (Verbal forms for the expression of provisions).

"must" and "must not" are NOT allowed in ETSI deliverables except when used in direct citation.

# 1 Scope

The present document is based on requirements from ETSI TS 102 656 [2].

The present document contains handover requirements and a handover specification for the data that is identified in national legislations on Retained Data.

The present document considers both the requesting of retained data and the delivery of the results.

The present document defines an electronic interface. An informative annex describes how this interface may be adapted for manual techniques. Apart from in annex I, the present document does not consider manual techniques.

# 2 References

# 2.1 Normative references

References are either specific (identified by date of publication and/or edition number or version number) or non-specific. For specific references, only the cited version applies. For non-specific references, the latest version of the referenced document (including any amendments) applies.

Referenced documents which are not found to be publicly available in the expected location might be found at <a href="https://docbox.etsi.org/Reference">https://docbox.etsi.org/Reference</a>.

The following referenced documents are necessary for the application of the present document.

[1]	Void.
[2]	ETSI TS 102 656: "Lawful Interception (LI); Retained Data; Requirements of Law Enforcement Agencies for handling Retained Data".
[3]	ETSI TS 102 232-1: "Lawful Interception (LI); Handover Interface and Service-Specific Details (SSD) for IP delivery; Part 1: Handover specification for IP delivery".
[4]	ISO 3166-1: "Codes for the representation of names of countries and their subdivisions Part 1: Country codes".
[5]	ISO 4217: "Codes for the representation of currencies".
[6]	ETSI TS 101 671: "Lawful Interception (LI); Handover interface for the lawful interception of telecommunications traffic".
NOTE: ETSI	TS 101 671 is in status "historical" and is not maintained.
[7]	ETSI EN 300 356 (all parts): "Integrated Services Digital Network (ISDN); Signalling System No.7 (SS7); ISDN User Part (ISUP) version 4 for the international interface".
[8]	ETSI TS 100 974: "Digital cellular telecommunications system (Phase 2+); Mobile Application Part (MAP) specification (3GPP TS 09.02)".
[9]	ETSI TS 124 008: "Digital cellular telecommunications system (Phase 2+) (GSM); Universal Mobile Telecommunications System (UMTS); LTE; Mobile radio interface Layer 3 specification; Core network protocols; Stage 3 (3GPP TS 24.008)".
[10]	Void.
[11]	ETSI TS 133 108: "Universal Mobile Telecommunications System (UMTS); LTE; 3G security;

[11] ETSI TS 133 108: "Universal Mobile Telecommunications System (UMTS); LTE; 3G security; Handover interface for Lawful Interception (LI) (3GPP TS 33.108)".

NOTE: While any hyperlinks included in this clause were valid at the time of publication, ETSI cannot guarantee their long term validity.

- [12] ETSI TS 101 109 (V7.2.0): "Digital cellular telecommunications system (Phase 2+); Universal Geographical Area Description (GAD) (3GPP TS 03.32 version 7.2.0 Release 1998)".
- [13] FIPS PUB 186-4: "Digital Signature Standard (DSS)".
- [14] IETF RFC 7230: "Hypertext Transfer Protocol (HTTP/1.1): Message Syntax and Routing".
- [15] IETF RFC 2818: "HTTP Over TLS".
- [16] ETSI TS 123 040: "Digital cellular telecommunications system (Phase 2+) (GSM); Universal Mobile Telecommunications System (UMTS); Technical realization of the Short Message Service (SMS) (3GPP TS 23.040)".
- [17] IETF RFC 793: "Transmission Control Protocol".
- [18] IETF RFC 5681: "TCP Congestion Control".
- NOTE: IETF RFC 5681 obsoletes IETF RFC 2581: "TCP Congestion Control".
- [19] IETF RFC 6298: "Computing TCP's Retransmission Timer".
- NOTE: IETF RFC 6298 obsoletes IETF RFC 2988: "Computing TCP's Retransmission Timer".
- [20] IETF RFC 1122: "Requirements for Internet Hosts Communication Layers".
- [21] IETF RFC 791: "Internet Protocol".
- [22] ETSI ES 282 002: "Telecommunications and Internet converged Services and Protocols for Advanced Networking (TISPAN); PSTN/ISDN Emulation Sub-system (PES); Functional architecture".
- [23] Void.
- [24] IETF RFC 5322: "Internet Message Format".
- NOTE: IETF RFC 5322 obsoletes IETF RFC 2822: "Internet Message Format".
- [25] ETSI TS 123 228: "Digital cellular telecommunications system (Phase 2+) (GSM); Universal Mobile Telecommunications System (UMTS); LTE; IP Multimedia Subsystem (IMS); Stage 2 (3GPP TS 23.228)".
- [26] IETF RFC 3261: "SIP: Session Initiation Protocol".
- [27] IETF RFC 4506: "XDR: External Data Representation Standard".
- [28] ISO 13616-1:2007: "Financial services -- International bank account number (IBAN) -- Part 1: Structure of the IBAN".
- [29] ISO 9362:2014: "Banking -- Banking telecommunication messages Business identifier code (BIC)".
- [30] Void.
- [31] ETSI TS 125 413: "Universal Mobile Telecommunications System (UMTS); UTRAN Iu interface Radio Access Network Application Part (RANAP) signalling (3GPP TS 25.413)".
- [32] ETSI TS 129 274: "Universal Mobile Telecommunications System (UMTS); LTE; 3GPP Evolved Packet System (EPS); Evolved General Packet Radio Service (GPRS) Tunnelling Protocol for Control plane (GTPv2-C); Stage 3 (3GPP TS 29.274)".
- [33] ETSI TS 129 061: "Digital cellular telecommunications system (Phase 2+) (GSM); Universal Mobile Telecommunications System (UMTS); LTE; Interworking between the Public Land Mobile Network (PLMN) supporting packet based services and Packet Data Networks (PDN) (3GPP TS 29.061)".

- [34] ETSI TS 129 118: "Universal Mobile Telecommunications System (UMTS); LTE; Mobility Management Entity (MME) - Visitor Location Register (VLR) SGs interface specification (3GPP TS 29.118)".
- [35] ETSI TS 123 272: "Digital cellular telecommunications system (Phase 2+) (GSM); Universal Mobile Telecommunications System (UMTS); LTE; Circuit Switched (CS) fallback in Evolved Packet System (EPS); Stage 2 (3GPP TS 23.272)".
- [36] ETSI TS 133 234: "Universal Mobile Telecommunications System (UMTS); LTE; 3G security; Wireless Local Area Network (WLAN) interworking security (3GPP TS 33.234)".
- [37] W3C Recommendation 16 November 1999: "XML Path Language (XPath) Version 1.0".
- [38] ETSI TS 123 008: "Digital cellular telecommunications system (Phase 2+) (GSM); Universal Mobile Telecommunications System (UMTS); LTE; Organization of subscriber data (3GPP TS 23.008)".
- [39] ETSI TS 124 229: "Digital cellular telecommunications system (Phase 2+) (GSM); Universal Mobile Telecommunications System (UMTS); LTE; IP multimedia call control protocol based on Session Initiation Protocol (SIP) and Session Description Protocol (SDP); Stage 3 (3GPP TS 24.229)".
- [40] ISO 639-1:2002: "Codes for the representation of names of languages -- Part 1: Alpha 2 code".
- [41] ETSI TS 123 003: "Digital cellular telecommunications system (Phase 2+) (GSM); Universal Mobile Telecommunications System (UMTS); Numbering, addressing and identification (3GPP TS 23.003)".
- [42] ETSI TS 138 413: "5G; NG-RAN; NG Application Protocol (NGAP) (3GPP TS 38.413)".
- [43] ETSI TS 129 571: "5G; 5G system; Common Data Types for Service Based Interfaces; Stage 3(3GPP TS 29.571)".
- [44] ETSI TS 136 413: "LTE; Evolved Universal Terrestrial Radio Access Network (E-UTRAN); S1 Application Protocol (S1AP) (3GPP TS 36.413)".
- [45] ETSI TS 123 501: "5G; System Architecture for the 5G System (5GS) (3GPP TS 23.501)".
- [46] ETSI TS 132 291:"5G; Telecommunication management; Charging management; 5G system, Charging service; Stage 3 (3GPP TS 32.291)".
- [47] ETSI TS 132 255: "5G; Telecommunication management; Charging management; 5G Data connectivity domain charging; Stage 2 (3GPP TS 32.255)".
- [48] ETSI TS 129 520: "5G; 5G System; Network Data Analytics Services; Stage 3 (3GPP TS 29.520)".
- [49] ETSI TS 132 251: "Digital cellular telecommunications system (Phase 2+) (GSM); Universal Mobile Telecommunications System (UMTS); LTE; Telecommunication management; Charging management; Packet Switched (PS) domain charging (3GPP TS 32.251)".
- [50] ETSI TS 137 340: "Universal Mobile Telecommunications System (UMTS); LTE; 5G; NR; Multiconnectivity; Overall description; Stage-2 (3GPP TS 37.340)".

# 2.2 Informative references

References are either specific (identified by date of publication and/or edition number or version number) or non-specific. For specific references, only the cited version applies. For non-specific references, the latest version of the referenced document (including any amendments) applies.

NOTE: While any hyperlinks included in this clause were valid at the time of publication, ETSI cannot guarantee their long term validity.

The following referenced documents are not necessary for the application of the present document but they assist the user with regard to a particular subject area.

Not applicable.

# 3 Definition of terms, symbols and abbreviations

# 3.1 Terms

For the purposes of the present document, the following terms apply:

authorized organization: any authority legally authorized to request or receive retained data e.g. a Law Enforcement Agency

Handover Interface A (HI-A): administrative handover interface comprising requests for information and their responses

Handover Interface B (HI-B): data handover interface comprising the retained data transmission of information

**issuing authority:** any entity possessing the necessary jurisdiction and authority pursuant to law to compel a service provider to deliver retained subscriber information or traffic data specified in a query

**lawful authorization:** permission granted to an Authorized Organization under certain conditions to request specified telecommunications retained data and requiring co-operation from a network operator/service provider/access provider

NOTE: Typically, this refers to a warrant or order issued by a lawfully authorized body.

**location information:** information relating to the geographic, physical or logical location of an identity relating to an interception subject

**number:** any address (E.164, IP, email, URI) used for routing in a network or in a service on a user level or network/service level

**receiving authority:** any entity possessing the necessary authority pursuant to law and the technical means to receive retained subscriber information or traffic data delivered by a service provider

**request:** legal requirement for a Communications Service Provider (CSP) to disclose retained data in accordance with relevant national law

**response to request of information:** response from the CSP to the authorized organization acknowledging or rejecting a request for information

retained data record: set of data elements for a specific subscriber/user related to a specific service transaction

service transaction: instance of a service given by a CSP to a subscriber/user

service transaction record: set of data elements describing a service transaction (details to be determined)

transmission of information: transmission of retained data from the CSP to the receiving authority

# 3.2 Symbols

Void.

# 3.3 Abbreviations

For the purposes of the present document, the following abbreviations apply:

ACK	ACKnowledge
ADSL	Asymmetric Digital Subscriber Line
AO	Authorized Organization
APN	Access Point Name
ASCII	American Standard Code for Information Interchange

ACNI	Abstract Semtar Netation
ASN	Abstract Syntax Notation
BER	Basic Encoding Rules
BIC	Business Identifier Code
CGI	Cell Global Identity
CPE	Customer Premises Equipment
CS	Circuit Switched
CSP	Communications Service Provider
CSPID	CSP Identifier
DR	Data Retention
DSA	Digital Signature Algorithm
DSL	Digital Subscriber Line
DSS	Digital Signature Standard
DVD	Digital Versatile Disc or Digital Video Disc
ECGI	E-UTRAN Cell Global ID
EMS	Enhanced Messaging Service
EPC	Enhanced Packet Core
EPS	Evolved Packet System
GGSN	Gateway GPRS Support Node
GPRS	General Packet Radio Service
GSM	Global System for Mobile communications
GW	GateWay
HI	Handover Interface
HI-A	Handover Interface A
HI-B	Handover Interface B
HTTP	HyperText Transfer Protocol
HTTPS	HyperText Transfer Protocol over Secure Socket Layer
IANA	Internet Assigned Numbers Authority
IBAN	International Banking Account Number
ICCID	Integrated Circuit Card ID
ID	IDentifier
IEI	Information Element Identifier
IMAP	Internet Message Access Protocol
IMEI	International Mobile Equipment Identity
IMEISV	IMEI Software Version
IMS	IP Multimedia Subsystem
IMSI	International Mobile Subscriber Identity
IP	Internet Protocol
IPSec	Internet Protocol Security
IRI	Intercept Related Information
ISDN	Integrated Services Digital Network
ISUP	ISDN User Part
LAN	Local Area Network
LEA	Law Enforcement Agency
LI	Lawful Interception
MAC	Media Access Control
MCC	Mobile Country Code
ME	Mobile Equipment
MF-B	Mediation Function B
MME	Mobility Management Entity
MMS	Multimedia Messaging Service
MNC	Mobile Network Code
MS	Mobile Station
MSC	Mobile Switching Centre
MSISDN	Mobile Subscriber ISDN number
MSN	Multiple Subscriber Number
NA	Network Access
NAS	Network Access Server
NAT	Network Address Translation
PAT	Port Address Translation
PDN	Public Data Network
PDP	Packet Data Protocol
PDU	Protocol Data Unit

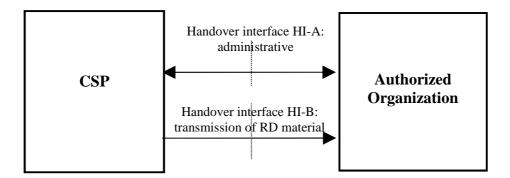
PLMN	Public Land Mobile Network
PPP	Point-to-Point Protocol
PS	Packet Switched
PSTN	Public Switched Telephone Network
PUK	Personal Unblocking Key
RAI	Routing Area Identifier
RAT	Radio Access Technology
RD	Retained Data
RDHI	Retained Data Handover Interface
SAI	Service Area Identifier
SC	SMS Centre
SDP	Session Description Protocol
SGSN	Serving GPRS Support Node
SHA	Secure Hash Algorithm
SIM	Subscriber Identity Module
SIP	Session Initiation Protocol
SMS	Short Message Service
SMTP	Simple Mail Transfer Protocol
TAI	Tracking Area Identity
TCP	Transmission Control Protocol
TL	Latency Time
TLS	Transport Layer Security
TR	Time of the Request
TV	TeleVision
UE	User Equipment
UMTS	Universal Mobile Telecommunication System
URI	Uniform Resource Identifier
UTF	Unicode Transformation Format
UTM	Universal Transverse Mercator
UTRAN	UMTS Terrestrial Radio Access Network
VAT	Value Added Tax
WGS	World Geodetic System
XML	eXtensible Markup Language
XPATH	XML Path Language
XSD	eXtensible markup language Schema Definition language

# 4 Overview of handover interface

# 4.1 Reference model

The generic Handover Interface adopts a two-port structure such that administrative request/response information (HI-A) and Retained Data Information (HI-B) are logically separated.

Figure 1 is the reference model for the request and transmission of retained telecommunications data.



- NOTE 1: The term Authorized Organization covers any agency legally authorized to make RDHI requests (see clause 3.1).
- NOTE 2: HI-B delivers data from CSP to the Authorized Organization. There may be related supporting lower level messages from the Authorized Organization to CSP on HI-B.

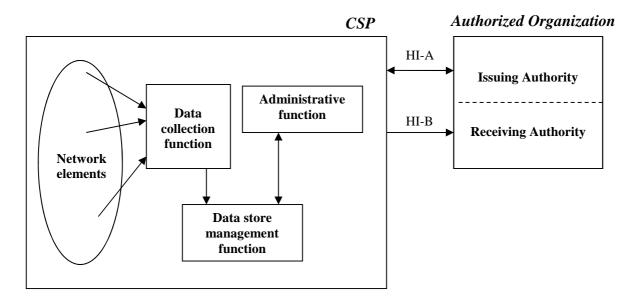
#### Figure 1: Functional diagram showing handover interface HI

Each of these two parties can be expanded to show some of their internal functions. This is not to proscribe how implementations of the present document should be organized and is purely informational.

Within the CSP block, three internal CSP functions can be identified: an administrative function to manage the RD requests and responses; a data collection function to collect data from the various internal network elements and prepare the data for retention; a data store management function to index and store the data, execute queries and manage the maximum retention period for RD.

Within the Authorized Organization block, two functions can be identified: an issuing authority responsible for initiating new RDHI requests; a receiving authority to accept the RDHI responses. In many situations, the authority issuing a request will also be the authority to receive the responses. However, the issuing authority may indicate a different delivery point for HI-B responses, in which case the issuing authority and receiving authority will be different.

These internal functions, and the interfaces between them, do not form a normative part of the present document.



#### Figure 2: Functional model (informative)

A CSP or Authorized Organization may outsource some of its internal functions to a third party. It is a national option whether or not outsourcing is allowed, or whether conditions apply.

# 4.2 Structure of document and applicable communication domains

The present document defines a framework that applies to all Retained Data. The present document defines a range of services (as shown in figure 3). The present document contains one annex for each service (annex B onwards).

Frar	mework for Retai	ned Data Hanc	lover Interfa	ace
Telephony services	Asynchronous message services	Synchronous Multi-media services	Network access	Other services - for further study

Figure 3: Framework structure

The framework defines the message procedures, the identifying and header information for each message, data exchange techniques, and security measures. Each service-specific annex defines the information that is available within that particular service.

The present document does not mandate or require CSPs to create data by inspecting or analysing communication content.

The scope of each service is as follows:

• Telephony services covers those services offering the facilities listed in clause B.1. It covers services that provides PSTN/ISDN functionality (either offered over PSTN/ISDN or emulated PSTN/ISDN (as defined in ETSI ES 282 002 [22]) over IP) including GSM/UMTS-CS, SMS and MMS.

NOTE 1: EMS (ETSI TS 123 040 [16]) is handled as SMS.

- Asynchronous messaging services covers asynchronous communications involving the intermediate storage of messages, as defined in clause C.1. This includes e-mail, webmail but excludes chat, which is synchronous and excludes SMS and MMS.
- Synchronous multimedia services are covered by the present document. Specifically, the present document contains details for interactive or synchronous communication sessions beyond the telephony services.
- Network access services covers the services offering a capability to access public data networks (typically the internet), including GPRS/UMTS-PS, as defined in clause E.1.
- NOTE 2: Data about subscriber are common to all services, as shown in the type declaration *GenericSubscriberInfo*. Even if the interface specification includes a copy of subscriber records embedded within each type of service, these records may be stored in just one copy in the Retained Data repository on the operator side and with references to/from the subscribed-to services in order to reduce storage size.

The present document is extensible: additional services may be added in future.

# 4.3 Categories of retained data

Retained data is broken down into the following categories:

- Subscriber data: information relating to a subscription to a particular service (e.g. Name, Address).
- Usage data: information relating to usage of a particular service (e.g. Call Records).
- Equipment data: information relating to an end-user device or handset.
- Network element data: information relating to a component in the underlying network infrastructure (e.g. location and identifier of a GSM base station) (for example, if this is not available from the usage data).

17

• Billing data: information relating to a subscriber's billing details and history.

A more detailed breakdown for some of these categories is given in annex H.

Each service shall break down its information into the categories listed above. There shall be no information outside of the above categories. For certain services, particular categories may not apply.

Future categories may be added a later date.

# 4.4 Handover Interface port 1 (HI-A) and Handover Interface port 2 (HI-B)

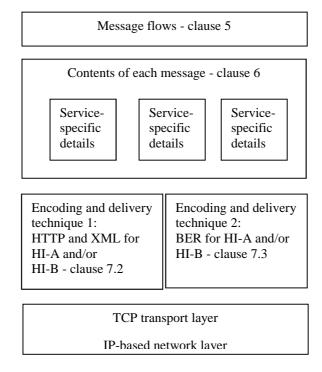
The Handover Interface port 1 (HI-A) shall transport request, cancel and error information from/to the Authorized Organization and the organization at the CSP, which is responsible for Retained Data matters.

The Handover Interface port 2 (HI-B) shall be used for all communication (retained data information, response, status and error messages) between the CSP to the Authorized Organization.

For a complete assignment of communication types to the handover Interface ports see clause 5.4.

The HI-A and HI-B interfaces may be crossing borders between countries. This possibility is subject to corresponding national law and/or international agreements.

# 4.5 Model used for the RDHI



18

Figure 4: RDHI model

# 5 Handover interface message flows

# 5.1 Introduction

# 5.1.1 Summary of this clause

Clause 5 identifies the messages that shall be sent over the RDHI.

The following situations are covered (see clause 5.1.3): successful deliveries, cancelled deliveries, basic error situations and the delivery of results in stages.

The RDHI can operate in one of two modes (see clause 5.1.2). Clause 5.1 applies to both modes. Clause 5.2 covers the *General* mode, and clause 5.3 covers the *Authorized-Organization-initiated* mode.

Clause 5.4 defines the HI-A and HI-B message types.

Clause 5.5 covers addressing over HI-A and HI-B.

# 5.1.2 Message flow modes

RDHI message flows are defined for the following two situations:

- The *General* situation, where there is a transport mechanism that supports a full two-way transport of messages between Authorized Organizations and CSPs (see clause 5.2).
- The *Authorized-Organization-initiated* situation, where there is a transport mechanism in which the Authorized Organization initiates a communication and then the CSP responds i.e. the CSP is only able to send messages in response to an Authorized Organization message (see clause 5.3).

The remainder of clause 5.1 contains information that applies to both situations.

Message flows for the following cases are covered:

- A successful complete delivery.
- A basic error at the CSP, signalling that no further results will be delivered for that request (see clause 5.1.5).
- The Authorized Organization cancels a request, signalling that no further results shall be delivered for that request (see clause 5.1.6).
- The delivery of some of the results before all results are ready (see clause 5.1.7).

# 5.1.4 "Active" requests and "closed" requests

It is essential that both parties are clear about when a request is active (i.e. the CSP is researching the answer) and when it is closed (i.e. the CSP is no longer expected to be working on the request). In order to do this, each message flow contains the following underlying steps:

- Authorized Organization submits a request to the CSP.
- CSP acknowledges it has received the request:
  - The request is now said to be "active".
- Either Authorized Organization or CSP signals to the other party that the request is ended (e.g. all results have been sent, an error has occurred).
- An acknowledgement is sent to confirm receipt of the message that ends the request:
  - The request is now said to be "closed".
- NOTE: The acknowledgements are required to be generated at an application level i.e. the CSP or Authorized Organization application is confirming receipt of the message. A transport level acknowledgement (e.g. TCP ACK) is not sufficient.

# 5.1.5 Errors and failure situations

### 5.1.5.1 Error and failure types

The present document covers two varieties of mistake or failure:

- 1) ResponseFailed: If an Authorized Organization sends a request which the CSP cannot process, then the CSP sends a ResponseFailed message (see clause 5.1.5.2).
- 2) Errors: If one party makes a syntactical or protocol-level error (e.g. badly-formatted XML or invalid authorization), the other party can return an error. The message with the mistake is then ignored (see clause 5.1.5.3).

It is possible that more detail is needed (beyond what is covered by the present document), e.g. it might be the case that the Authorized Organization does not consider the "complete" answer from the CSP to be complete. In order to resolve these situations, it will be necessary for the Authorized Organization and CSP to discuss the matter person-to-person and this is not covered by the present document. Once any problems have been resolved, if the original request is still relevant, the request should be re-sent by the Authorized Organization (using a new request number i.e. completely independent of the previous request).

### 5.1.5.2 Request process failure feedback

If the CSP is unable to process an active request for technical reasons (e.g. authorization not verified, unable internal CSP error), then they shall send a response message marked as "FailureResponse" via the HI-B interface. This terminates the request and shall be acknowledged. The CSP is required to co-operate in resolving the error and it is likely that the request is re-issued (perhaps with some changes); however, from the point of view of the present document, all further messages will be handled manually or as a brand new request.

### 5.1.5.3 Other errors

If the CSP receives a message that is incorrectly formatted or out of order in the State diagram then they shall reply with an error message. The error message shall indicate, where possible, the request ID that was specified in the "bad" message. If the request ID is present in the error message, the Authorized Organization shall consider its previous message on that request ID to have been ignored.

Error messages should, if appropriate, include a short description of the error. There is no concept of an error acknowledgement for this sort of error.

Error messages shall always be sent via the interface where the original message causing the error initiated. So for example an error message responding to a broken request shall be sent via HI-A whereas an error message responding to a bad getResult message shall be sent via the HI-B interface.

### 5.1.5.4 Missing messages

Both the CSP and the Authorized Organization may at times be waiting for a message from the other party. It is an error for that message never to arrive, and the CSP and Authorized Organization shall take appropriate action to resolve the error situation.

This error differs from transmission errors at the transport level. Transport layer protocols (see clause 7) take care of transmission errors, and present a reliable end to end channel to their parties. However, even assuming a perfect transmission channel, messages may be lost due to issues in higher protocol levels. The CSP and Authorized Organization shall gracefully handle these situations.

There are two strategies that can be used to resolve missing messages: wait or raise a timeout indication to local operators. The timeout periods for waiting are a national issue. These periods may depend on the priority of the request (see clause 6.3.3.1) or the suggested completion time (see clause A.2.2.2).

The CSP could use the following strategies:

- Waiting for a Request message: the CSP should wait indefinitely.
- Waiting for a GetResults message (Authorized-Organization-initiated scenario only): the CSP should wait for at most *tpMedium* for a message to arrive, then raise a timeout indication.
- Waiting for a GetStatus or Cancel message (Authorized-Organization-initiated scenario only): the CSP should wait for at most *tpLong* for either message to arrive, then raise a timeout indication.
- Waiting for a Response Acknowledgment message: the CSP should wait for *tpMedium*, then raise a timeout indication.

The Authorized Organization could use the following strategies:

- Waiting for a Request Acknowledgement message: the AO should wait for at most *tpMedium*, then raise a timeout indication.
- Waiting for a Response message (general scenario only): the AO should wait for at most *tpLong*, then raise a timeout indication.
- Waiting for a Response message (Authorized-Organization-initiated scenario only): the AO should wait for at most *tpMedium*, then raise a timeout indication.
- Waiting for Status or Cancel Acknowledgement message: the AO should wait for at most *tpShort*, then raise a timeout indication.

- NOTE 1: When no manual interventions are required after the initial request (when handling of DR requests is fully automated), the following approximate timeout periods are suggested. *tpShort*: a few minutes to an hour; *tpMedium*: tens of minutes to a few hours; *tpLong*: a few days.
- NOTE 2: When manual interventions are necessary during the handling of a request, the timeout behaviour should be agreed upon by the Authorized Organization and the CSP on a national basis. One option may be to always wait indefinitely, and raise fatal timeout indications manually when necessary.

## 5.1.6 Cancelling a request

The Authorized Organization may cancel any of its own *active* requests (as described in clauses 5.2.2 or 5.3.2), to signal that no further processing or delivery shall take place against that request.

Failure to comply with an otherwise syntactically correct cancellation (e.g. cancelling somebody else's request) shall also be indicated by an error message.

Only "active" requests may be cancelled, see clause 5.1.4.

# 5.1.7 Delivery of results

Unless agreed in advance by the LEA and CSP, by default, a *single shot* delivery approach shall be used. This means that the CSP gathers all the results meeting the request, and then they are delivered together with an indication that the results are "complete". This is acknowledged by the Authorized Organization and the request is closed.

Subject to national agreement, a *multi-part* delivery approach may be used. This means that results are delivered in a number of batches. The present document defines the criteria which cause a batch of records to be sent "once a certain number of records have been gathered" as indicated by the presence of the "maxRecordsPerBatch" parameter. The agreement outside of the message flows in the present document to allow use of that parameter does not preclude omitting it and using single shot delivery.

The present document does not define other criteria which cause a batch of records to be sent such as "after a certain time has elapsed", "once a certain volume of records have been gathered", or other criteria; such criteria are agreed in advance outside of the message flows in the present document. Unless the CSP is certain that all results have been sent, it shall indicate that a batch of results is "incomplete"; such deliveries shall be acknowledged by the Authorized Organization as described in clauses 5.2.3 and 5.3.3, and the request remains active. Once the CSP is certain that there are no more results, it shall indicate that the results are "complete"; the Authorized Organization shall acknowledge this and the request is closed.

- NOTE 1: The use of multi-part delivery is not to take place without permission in advance from the Authorized Organization concerned. In some situations, multi-part delivery creates additional complications at the CSP; the use of multi-part delivery is to take into account its technical feasibility at the CSP side.
- NOTE 2: A CSP is considered to be certain that the result is complete if the data available in its own domain for the requested period has been sent. It is a national issue to deal with data received by the CSP from outside its domain after a "complete" message has been sent.

# 5.1.8 State diagram

The messages described in clauses 5.2 and 5.3 follow this state diagram in figure 5.

Error messages are not shown in figure 5. The error message (and the message that contains the error) cause no change in state.

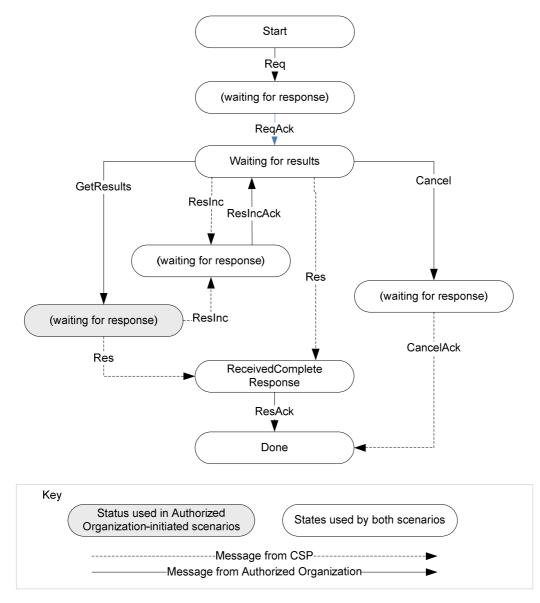


Figure 5: State diagram

The GetStatus message in clause 5.3 follows this state diagram in figure 6, independent of the state of each request.

23

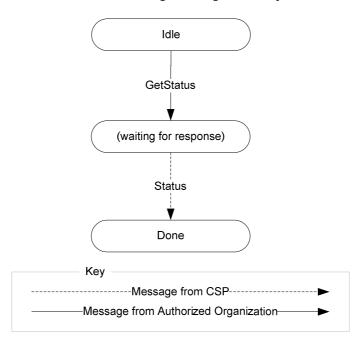


Figure 6: State diagram for GetStatus

### 5.1.9 Supplementary Messages

Two extra messages are provided to allow national jurisdictions to re-use the RDHI transport and session mechanisms for auxiliary RDHI-related functions. The two messages are:

- SupplementaryRequest.
- SupplementaryResponse.

These two messages define a simple request-response pair. The present document does not define any specific auxiliary functions or behaviours that may be mediated by these messages. Such definitions are left to national jurisdictions.

The SupplementaryRequest message is issued by an RDHI Client wishing to exercise a nationally defined auxiliary RDHI function.

If the RDHI Server receiving the SupplementaryRequest message can understand and accept the request, it responds with a SupplementaryResponse message. If the Server does not understand the message, it shall respond with an RDHI Error message.

The exchange of Supplementary Messages does not affect the existing RDHI state machine in any way. Existing RDHI behaviours and semantics are unaffected.

# 5.2 Message flows for general situation

### 5.2.1 Delivery of a response

The following stages constitute the delivery of a response:

- Request message (Req): The Authorized Organization sends a request for RD information.
- Request acknowledgement (ReqAck): Without undue delay, the CSP acknowledges it has received a message from the Authorized Organization. The CSP is now under obligation to work on the given request and the request is active.

- The CSP assembles a set of information that it believes to be a complete response (i.e. fully meets its obligation), and it is delivered over HI-B as a Res message:
  - If there are no records meeting the request criteria, a response shall still be sent, containing zero records. The Res message will have the "responseComplete" flag set.
  - If the request cannot be fulfilled for technical or procedural reasons (e.g. request exceeds authentication, or an internal CSP error), the Res message has the "responseFailed" flag set. This should contain details of why the request is unserviceable.
- Response acknowledgement (ResAck): Without undue delay, the Authorized Organization acknowledges it has received a Res message from the CSP. The CSP is now no longer under obligation to do further work on the given request and the request is closed (i.e. no longer active).

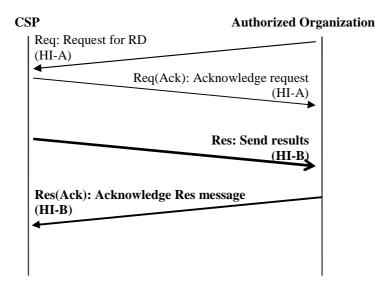


Figure 7: Message flow Successful delivery

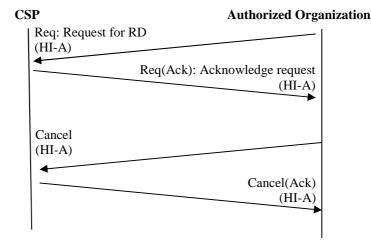
### 5.2.2 Cancellation of request

Cancellation is an optional function and works as follows:

- Cancel: For any active request, the Authorized Organization may issue a Cancel message.
- Cancel acknowledgement (CancelAck): Without undue delay, the CSP acknowledges it has received the Cancel message. The CSP is now no longer under an obligation to do further work on the given request and the request is no longer "active".
- Cancel rejection:

The cancel messages after an already fully answered request will cause an error message to be returned (see clause 5.1.5.3). Similarly, authorization failures (when one Authorized Organization attempts to cancel a request that was submitted by a different Authorized Organization) shall cause an error message. The CSP may choose to create an alarm in this situation (the alarm is not part of the handover interface).

If the optional function multi-part delivery is used, it is acceptable to send a Cancel message after some of the results have been received. After a Cancel message, no further results shall be sent, and a Cancel Acknowledgement shall be used.



#### Figure 8: Message flow Cancellation by Authorized Organization

### 5.2.3 Multi-part delivery

As stated in clause 5.1.7, multi-part deliveries (including the sequential/parallel delivery option) are a national option, only to be used by agreement at a national level.

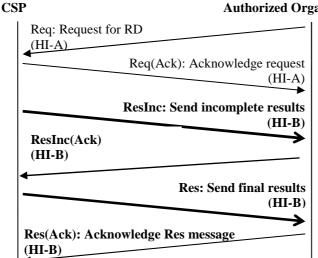
Multi-part deliveries are made as follows:

- Request is made and acknowledged as usual over HI-A.
- Incomplete sets of results are sent over HI-B according to agreed criteria (see clause 5.1.7). Each is flagged as "responseIncomplete".
- The Authorized Organization acknowledges each incomplete results message with a ResInc(Ack) message (this is a Res(Ack) message with type set to "AcknowledgeIncompleteResults").
- NOTE: Partial results should also be acknowledged. It is important to the CSP, for legal reasons, that the Authorized Organization confirms that results were received. Such an acknowledgement does not imply that the CSP has fulfilled all of its obligations.
- The last set of results is flagged as "responseComplete" to indicate there will not be any further results to come. "Complete" means all data that was available for transmitting has been transmitted.

For multi-part delivery of the result over HI-B there are two possible options:

- Sequential delivery requires that there shall be no next partial delivery until the ACK has been received.
- Parallel delivery allows the CSP to transmit multiple results messages where each results message is separately acknowledged without needing to wait for an ACK for other related results message(s). For parallel delivery, each results message shall have a response number starting at 1 and being incremented for each response message. The ACK message for a given results message has to include the response number of the message which it acknowledges.
- The Authorized Organization acknowledges the final results message with a Res(Ack) message.

25



#### **Authorized Organization**



#### Message flows for Authorized-Organization-initiated 5.3 scenario

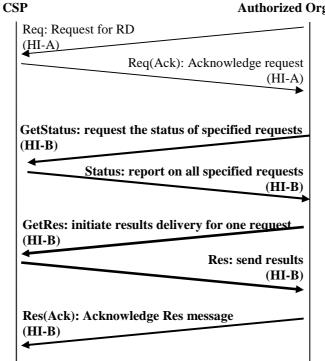
#### 5.3.1 Delivery of results or a failure response

The following messages are sent:

#### **Request and acknowledge:**

- Request message (Req): The Authorized Organization sends a request for RD information.
- Request acknowledgement (ReqAck): Without undue delay, the CSP acknowledges it has received a message from the Authorized Organization. The CSP is now under obligation to work on the given request and the request is said to be "active".
- Status messages (the use of Status Messages is optional, for discussion on a national basis):
  - The Authorized Organization sends a GetStatusMessage request to the CSP. This message contains a list of RequestIDs for which the Authorized Organization requires status information. An Authorized Organization shall only make status requests about its own requests, not those from other Authorized Organizations.
  - Upon receiving the GetStatusMessage, the CSP sends a StatusMessage containing a collection of StatusResponses, one for each of the relevant RequestIDs. The StatusResponse for each RequestID contains a status flag which may be one of the values listed below. The GetStatus and Status messages do not change the status of any request, they only report on it:
    - ready the records are ready to be collected by the Authorized Organization;
    - incompleteResultsReady see clause 5.3.3;
    - notReady the records are not yet ready for collection;
    - failureResponseReady the request has failed. The Authorized Organization should issue a GetResults to find further details;
    - inDelivery the records are currently being sent to the Authorized Organization;

- invalidRequestID no such request is outstanding.
- **Results messages:** 
  - GetResults message:
    - If there are results ready to be collected, the Authorized Organization sends a GetResults message to a CSP on HI-B, to initiate the delivery of results for a specific request ID.
- NOTE 1: The Authorized Organization is expected to collect results reasonably promptly as soon as it is indicated they are ready.
  - The CSP shall respond with a Res message on HI-B, giving the results for the request ID in question. If the response has failed (as described in clause 5.1.5.2) then the response will have the responseFailed flag set, and further details are included. If the results are not yet available, then the response will have the responseUnavailable flag set.
- NOTE 2: An Authorized Organization should not make another GetResults request against a request ID until it has received reply to a previous one, or a predetermined time has passed.
  - If a Res message has been sent by the CSP, the Authorized Organization shall send a Res(Ack) without undue delay, and the request will no longer be active.



### **Authorized Organization**

Figure 10: Delivery of results as initiated by the Authorized Organization

#### 5.3.2 Cancellation of request

Exactly the same as clause 5.2.2.

### 5.3.3 Multi-part delivery

As stated in clause 5.1.7, multi-part deliveries are a national option, only to be used by agreement at a national level.

28

Multi-part messages work as follows:

- Request is made and acknowledged as usual.
- If a batch of responses is ready to send, then the CSP responds to a GetStatus message with the value "Incomplete results ready". As described in clause 5.1.7, the criteria for when such a batch is ready are outside the scope of the present document.
- The Authorized Organization may issue a getResults against a request that has been marked as "Incomplete results ready".
- The CSP shall return a response message containing the batch of responses. It is flagged as "ResultsIncomplete".
- The Authorized Organization shall acknowledge each incomplete results message with a ResInc(Ack) message (this is a Res(Ack) message with type set to "AcknowledgeIncompleteResults").
- While the CSP is waiting to collate the next batch of responses, it answers a GetStatus messages with a value of "notReady".
- When the next batch is ready, the status becomes "Ready" (for the final batch) or "IncompleteResultsReady" (for an incomplete set).
- The final batch of responses is flagged as "ResultsComplete". The Authorized Organization acknowledges the final results with a Res(Ack) message.

	Authorized
	lest for RD
(HI-A)	
	Req(Ack): Acknowledge reques
	(HI-A
GetStatus	
(HI-B)	5
(III D)	
	Status: intermediate results ready
	(HI-B)
GetRes	
(HI-B)	
	<b>ResInc: send incomplete results</b>
	(HI-B)
ResInc(A	Ск)
(HI-B)	
<b></b>	
GetStatus	8
GetStatus (HI-B)	5
	Status: indicating final results ready
	Status: indicating final results ready
	S Status: indicating final results ready (HI-B)
(HI-B)	Status: indicating final results ready
(HI-B) GetRes	Status: indicating final results ready (HI-B
(HI-B) GetRes	Status: indicating final results ready (HI-B) Res: send results
(HI-B) GetRes	Status: indicating final results ready (HI-B) Res: send results
(HI-B) GetRes	Status: indicating final results ready (HI-B) Res: send results
(HI-B) GetRes (HI-B)	Status: indicating final results ready (HI-B) Res: send results
(HI-B) GetRes (HI-B)	Status: indicating final results ready (HI-B) Res: send results (HI-B)

anization

Figure 11: Delivery of results as initiated by the authorized organization in case of multi-part delivery

#### Message types for HI-A and HI-B 5.4

In the functional model (figure 2) the CSP communicates with the Issuing Authority using handover interface port A only, and the MF-B communicates with the Receiving Authority using handover interface port B only. The Issuing Authority and the Receiving Authority are functional entities. National regulations may choose to combine Issuing and Receiving Authorities.

Table 1 shows whether each message shall be sent as HI-A or HI-B.

Message	HI-A	HI-B	Remarks
requestMessage	х		
requestAcknowledgement	х		
getResultsMessage		х	
responseMessage (Complete)		х	
responseMessage (Incomplete)		х	
responseMessage (Unavailable)		х	
responseMessage (Failed)		х	
responseAcknowledgement		х	
cancelMessage	х		
cancelAcknowledgement	х		
getstatusMessage		х	
statusMessage		х	
errorMessage	х	х	Always sent via the same port as the request being responded to.

# 5.5 HI-A and HI-B addressing

The Authorized Organization and the CSP can use multiple addresses for messages sent over HI-A and HI-B. The set of addresses used shall be prearranged between the Authorized Organization and the CSP. The messages in clause 6 can contain delivery points. These are used to avoid mentioning specific addresses.

When the Authorized Organization initiates any kind of request, the CSP shall return the corresponding acknowledgement and/or response to the address from which the request originated. However, when submitting an RDHI request, the Authorized Organization can indicate a different delivery point to which HI-B data shall be sent. If no explicit delivery point is specified, the HI-B responses shall be sent to the point from which the RDHI request originated.

# 6 Definition of the elements for retained data messages

# 6.1 Header information

# 6.1.1 Use of header information

All of the information in clause 6.1 is required on all messages unless stated otherwise.

# 6.1.2 RequestID field specification

Each message shall have a RequestID. The RequestID distinguishes that request from any other on an international level. To do this, the RequestID shall contain:

- a country code (to indicate the country of the body making the request);
- an Authorized Organization code (assignable within the given country to distinguish between different Authorized Organizations);
- a unique reference number (assignable by the Authorized Organization). Authorized Organizations will need to ensure they have warrants or other authorization held against each request reference number. For a GetStatusMessage or StatusMessage the reference number shall not be present in the RequestID (instead there is a list of reference numbers in the body of the message).

Optionally, an external identifier (assignable by the Authorized Organization). The Authorized Organization may use this external identifier to correlate one or more requests.

## 6.1.3 CSP Identifiers

### 6.1.3.1 Use of CSP identifiers (CSPID)

A CSP ID shall be agreed on a national basis. CSP IDs shall not be repeated within the same country (i.e. shall not be repeated within the same country code, as given in the request ID). The Authorized Organization and CSP shall agree a CSPID before any RDHI requests are made. Each request shall contain the CSP ID. If a CSP receives a request which does not have their own CSPID, they shall signal an error (see clause 5.1.5). The CSP ID shall be included in all further HI-A and HI-B messages.

- NOTE 1: It is not a NetworkElement ID and does not refer to exactly where in any network the info came from.
- NOTE 2: If there is already a scheme of identifiers defined that is unique for CSPs in a given country, it is recommended that this is re-used.

### 6.1.3.2 Third Party CSP Identifier (thirdPartyCSPID)

Where a CSP is holding data on behalf of another CSP, the thirdPartyCSPID shall be used to indicate that an Authorized Organization is making a Retained Data Request over the HI-A interface, relating to a third party CSPs for which the CSP specified in the CSPID field is retaining data. Similarly a CSP disclosing data over the HI-B interface shall use the thirdPartyCSPID field to indicate that the data being disclosed does not relate to a subscriber owned by the CSP specified in the CSPID field.

The thirdPartyCSPID shall be agreed on a national basis and shall follow the same rules and format as for the CSPID field.

The thirdPartyCSPID is an OPTIONAL parameter. However the thirdPartyCSPID shall be included in all HI-A and HI-B messages where the initial Authorized Organization Retained Data request message specified a thirdPartyCSPID.

If a thirdPartyCSPID is included in the Retained Data Request, the CSP specified in the CSPID field shall only disclose data relating to that thirdPartyCSPID and not any other data it holds (e.g. Data specifically belonging to the CSP specified in the CSPID field) or any other thirdPartyCSPID.

### 6.1.4 Timestamp (timeStamp)

The time the message was created shall be included in the message.

All timestamps shall contain the time and date, and an indication of the time zone.

# 6.1.5 RequestType (requestType)

An Authorized Organization may indicate a request type. The allowed types shall be defined by national agreement. It is by national agreement if the CSP should include the request type in the response.

### 6.1.6 RequestFlag (requestFlag)

An Authorized Organization may indicate a request flag. This request flag contains additional information associated with the request, e.g. the purpose of the request. The allowed values shall be defined by national agreement.

# 6.2 Retained Data response

### 6.2.1 General

The response is a set of records that meet the request criteria.

The response will be a "flat" sequence with no additional structure to them (e.g. not a "tree" of information in which certain records refer back to other records within the same response).

The records in a response will all be from the same "service" (see clause 4.2) and from the same "category" (see clause 4.3).

32

# 6.2.2 Additional information in response messages

### 6.2.2.1 Record number (recordNumber)

Each retained data record delivered against a particular Req shall be given a record number. The record number shall start at 0 and shall increment for each record delivered against the original Req. The record number counts independently even if the results are sent in a number of responses (see clause 5.1.7).

NOTE: The combination of Request ID and record number gives a particular record a globally unique number.

### 6.2.2.2 Response status (ResponseStatus)

Every response shall have a ResponseStatus. The response status will define whether it is complete or incomplete (see clause 5.1.7). In addition, for Authorized-Organization-initiated situations, it is possible to indicate a status of Unavailable (see clause 5.3.1).

In case of a request that cannot be fulfilled by CSP for technical or procedural reasons (see clause 5.2.1), it is possible to indicate a status of failed response. This is always indicated via the HI-B interface.

## 6.2.3 Volatile information

Certain information changes over time and is called volatile (e.g. Cell IDs are volatile whereas latitude/longitude is not). Volatile information shall have a time associated with it, indicating the time of the observation:

- 1) The present document supports the transmission of "translated" data i.e. the volatile information converted into a permanent form.
- 2) The present document supports the querying of historical data, asking what the value of the volatile data was at a given time.

It is a national issue to agree which method(s) to use. It is mandatory that the value of volatile data can be ascertained by the Authorized Organization.

If a request is made for volatile information over a range of times (rather than just a specific time) then the response may contain multiple records that match the request. All record falling within the time period shall be sent.

# 6.2.4 Unavailable parameters

If parameters are not able to be filled in by the CSP, the parameter shall be left out.

There may be scenarios where an Authorized Organization requires parameters that are not available at the CSP (e.g. local loop unbundling, where the information is owned by another CSP and is therefore outside the control of the CSP to which the request was sent). In these scenarios, the CSP is not obliged to communicate with any other CSP to fetch information that they do not own. However, where the CSP has additional information that would assist the Authorized Organization, this should be communicated in the additionalInformation parameter.

A CSP may omit fields in the response for which data is held by another CSP. The format of the additionalInformation field is left to national implementation. CSPs and Authorized Organizations should agree beforehand on the format and wording of the information returned in these circumstances.

# 6.3 Retained Data requests

# 6.3.1 Information contained within a request

A request for retained data, along with the headers defined in clause 6.1, shall consist of a set of query records containing request criteria. A request may only ask for data from one service (see clause 4.2) and one category (see clause 4.3). For enquiries across multiple services or categories, a request shall be sent for each service and category. Furthermore there is an option to request specific ASN.1 parameters or XML elements instead of requesting all available query data. For this a LEA may use the parameter requestedData (see clause A.2.2.1) in order to transport the path of the selected parameter in XPATH notation [37]. In this case the CSP shall send a response message which includes only the selectively requested parameter. If the selected element has child nodes the whole subtree spanned from the selected element counts as selected. If this option is not used by the LEA (requestedData is absent in the query) the CSP shall answer to the request in the usual way, i.e. response of all available data. The usage of the requestedData field shall be subject to national agreement.

33

NOTE 1: When discussing whether to use the requestedData field, implementers should be aware that using XPATH queries on ASN.1 may be difficult.

The request shall list one or more request criteria. Each request criteria shall be one of the following types:

- EqualTo: A specified value for a given field.
- NotEqualTo: A specified value which for a given field shall not be equal to.

NOTE 2: The NotEqualTo criterion is likely to be used as an additional criterion.

- Range: A range for a given field (e.g. lower and upper bounds, using the lessThan or greaterThan operators).
- Member of: A list of values for a given field.

The CSP shall return all records from the stated service and category that match all of the listed criteria.

EXAMPLE: A query record of type **telephonyServiceUsage** with the parameter **partyNumber** filled in with a specific phone number and **communicationTime** between T1 and T2 will return all telephonyServiceUsage records which contain that phone number and communicationTime in the interval T1 to T2.

Annex G gives examples of how common use-cases can be expressed using this formalism.

# 6.3.2 Format of a request

A request message shall contain a full set of valid header information, as defined in clause 6.1.

A request message shall contain a sequence of criteria, as described in clause 6.3.1. Each criterion shall be expressed as a RequestConstraint parameter. The RequestConstraint parameter contains a RetainedDataRecord (or a sequence of RetainedDataRecords in the case of IsAMemberOf), specifying a field and a value. The choice of RequestConstraint parameter defines the type of criteria, and will be one of the following:

- Equals: The value of the specified field of returned records shall equal the value given.
- NotEqualTo: The value of the specified field of returned records shall not equal the value given.

NOTE 1: The NotEqualTo criterion is likely to be used as an additional criterion.

- LessThan: The value of the specified field of returned records shall be less than the value given. Only valid for numeric types such as GeneralizedTime or Integer.
- LessThanOrEqualTo: The value of the specified field of returned records shall be less than or equal to the value given. Only valid for numeric types such as GeneralizedTime or Integer.
- GreaterThan: The value of the specified field of returned records shall be greater than the value given. Only valid for numeric types such as GeneralizedTime or Integer.

- GreaterThanOrEqualTo: The value of the specified field of returned records shall be greater than or equal to the value given. Only valid for numeric types such as GeneralizedTime or Integer.
- StartsWith: The value of the specified field of returned records shall start with the value given. Only valid for string types such as UTF8String.
- EndsWith: The value of the specified field of returned records shall end with the value given. Only valid for string types such as UTF8String.
- IsAMemberOf: The value of the specified field of returned records shall be equal to one of the values given. The different permissible values are given as a sequence of RetainedDataRecords, each with a different permissible value set in the field of interest.

Multiple RequestConstraints of the same type shall be put in the same RetainedDataRecord to indicate multiple criteria. Values for all of the criteria shall be from the same service and category (see clause 6.3.1). All records from this service and category which satisfy all criteria shall be returned.

NOTE 2: When using the IsAMemberOf constraint one needs to specify a RetainedDataRecord for each set of fields to be used. For example: in order to query about all records of calls which happened to be in either of the cells in the group: {cell1, cell2}, and be made by either of the phone numbers in the group: {phone1, phone2, phone3}, then it will need six instances of RetainedDataRecord in the SEQUENCE of the IsAMemberOf constraint. These six instances will be as follows: {cell1 and phone1}, {cell1 and phone3}, {cell2 and phone1}, {cell2 and phone2}, {cell1 and phone3}. In effect these instances are a decomposition of the outer product of the two sets.

### 6.3.3 Additional information in requests

### 6.3.3.1 Priority of a request

In some situations it may be useful to signal a priority with a request. This is for use at a national level. The present document makes no statement about how to treat requests of a different priority, how to manage queues of requests or how to manage the use of priority considerations.

### 6.3.3.2 Maximum hits

A request may specify an upper bound on the number of results, by populating the MaxHits parameter in the request.

It is a national issue to discuss details of how MaxHits are used, and what further action to take when MaxHits is exceeded. It is a national issue to discuss how to handle MaxHits with partial deliveries.

If the MaxHits parameter is present, and if the CSP identifies more results meeting the request than the MaxHits value, then the CSP shall treat this as a ResponseFailed (i.e. send a ResponseMessage with ResponseStatus set to responseFailed) with the string "Maximum hits exceeded" in the information field of the FurtherInformation structure.

The parameter MaxHits shall not be used simultaneously in a request with the numberOfRecordsLimit parameter specified in clause 6.3.3.4.

### 6.3.3.3 Maximum records per batch

A request may indicate that *multi-part* delivery is requested and specify an upper bound on the number of records to be returned in each batch of the result, by populating the MaxRecordsPerBatch parameter in the request.

It is a national issue to discuss whether MaxRecordsPerBatch is used and how it is used.

If the MaxRecordsPerBatch parameter is present, and if the CSP identifies more records meeting the request than the MaxRecordsPerBatch value, then *multi-part* delivery shall be used. When Status is requested, the CSP then shall provide a Status message with RequestStatus set to "incompleteResultsReady". When a Response is requested, the ResponseMessage then shall set ResponseStatus to "responseIncomplete" in each response until the final response, which shall then indicate "responseComplete".

### 6.3.3.4 Number of records limit

The parameter numberOfRecordsLimit shall not be used simultaneously in a request with the MaxHits parameter specified in clause 6.3.3.2. A request may specify an upper limit on the number of records to be provided by the CSP by populating the parameter numberOfRecordsLimit.

When the numberOfRecordsLimit value is reached, the CSP is required to continue searching for all matching records and indicate to the requestor the total number of records found in the database(s) with the parameter numberOfRecordsFound in the ResponseMessage. The responseStatus shall be set as responseComplete.

When the number of records found by the CSP is lower than the numberOfRecordsLimit value, the parameter numberOfRecordsFound may be omitted in the ResponseMessage.

The use of the numberOfRecordsLimit and numberOfRecordsFound feature is up to national agreement.

The parameters numberOfRecordsLimit and numberOfRecordsFound may typically be used in an automated request and response cycle. In automated cycles, the request has to be precisely formed in order to avoid multiple search passages, which could lead an overload of the queried database(s).

# 6.4 Error messages

The error message shall contain a textual message giving as many details as possible of the error, and contact details (if appropriate) for a person who will be able to assist in resolving the error (see clause 5.1.5.3).

Subject to mutual agreement at a national level, error details may also be categorized according to a list of common errors. Common error types are assigned an integer value or code and have a standard description (in the same manner as HTTP Status Codes such as "404 Not Found"). If this option is used, an error "value" and "description" shall be populated in the "CategorisedErrorDescription" structure. The values and descriptions shall be taken from a list which has been agreed nationally.

# 7 Data exchange techniques

# 7.1 General

Two data exchange techniques are presented: "HTTP" and "direct TCP". The choice of technique is a national option.

The data exchange techniques for HI-A and HI-B may be different. For instance XML encoding may be used for HI-A, while ASN.1 BER encoding may be used for HI-B. This is a matter for agreement between CSP and Authorized Organization on case-by-case basis.

# 7.2 HTTP data exchange

### 7.2.1 Basic configuration

The HTTP data exchange technique uses XML encoding. It uses HTTP [14] (on top of the standard TCP/IP stack).

The HTTP data exchange can be configured as a:

- single client/server configuration;
- mutual client/server configuration.

In a single client/server configuration the initial initiative for data exchange shall be taken by the party with the client. In the mutual client/server configuration both parties can take the initiative to exchange data.

# 7.2.2 Single client/server

In the single client/server configuration the CSP runs a HTTP server, and the Authorized Organization acts a HTTP client. The HTTP technique is intended to be used with the Authorized-Organization-initiated message flows in clause 5.3. The details in clause 7.2.4 also apply to the single client/server model.

The Authorized Organization and CSP shall agree on a common URI format. A single URI shall be used for all HTTP requests.

# 7.2.3 Mutual client/server

In the mutual client/server configuration both CSP and Authorized Organization run a HTTP server and both CSP and Authorized Organization act as a HTTP client. The HTTP technique is intended to be used with the general message flows in clause 5.2. The details in clause 7.2.4 also apply to the mutual client/server model.

The Authorized Organization and CSP shall agree on a common URI format. The URIs used for the data exchange shall be agreed.

## 7.2.4 Details common to both single and mutual cases

The HTTP specification mentions several mandatory and optional features. Some features can be useful, while others raise security concerns. Therefore, the following points should be noted.

The POST method shall be used for all requests.

Some HTTP header fields are less useful within the RDHI, or will complicate the handover protocol without adding clear benefits. In particular, headers to do with negotiation of content or language, range-limiting of requests, cache control, and conditional retrieval should be avoided. The CSP and Authorized Organization shall not send header fields unless there is a clear need for those headers.

Proxies can be useful and may be used. However, caching of whatever form shall not be used. The header "Cache-control: no store" may be used to ensure this behaviour. Special care should be taken with the logs kept by proxy servers.

Most requests and responses contain an XML message as their entity-body. Such entity bodies shall specify a content type of text/xml.

It is not acceptable to rely on HTTP status codes as a substitute for RDHI messages. For example, an Authorized Organization may not consider a blank HTTP 200 (OK) as a Req (Ack) message; it shall also carry a full and well-formed RDHI Req (Ack) message as its payload.

The use of gzip is recommended.

# 7.3 Direct TCP data exchange

### 7.3.0 General

The direct TCP mechanism uses XML, or BER encoding derived from the ASN.1 in annex A. The direct TCP option uses data exchange details on top of the standard TCP/IP stack.

The direct TCP technique may be used for both the General message flows (clause 5.2) and the Authorized-Organization initiated message flows (clause 5.3).

## 7.3.1 Application layer

When using ASN.1 the messages are BER encoded.

When using XML over TCP the XML messages are transported in a simple packet format, defined as follows:

The definition of the above mentioned fields are defined in table 1A.

Field name	Field size (see IETF RFC 4506 [27])	Description
Туре	32 bits	Type field as defined in table 2
Length	64 bits	Length of the XML data
XML	Variable	"Length" bytes of opaque XML data

Possible options for the "Type" field are defined in table 2.

### Table 2: Definition of Type values

Type value	Meaning
0	Invalid / Empty Message
1	Plain XML; XML field contains uncompressed XML
2	Compressed XML; XML field contains ZLIB <sup>®</sup> compressed XML
3 - (2^32 - 1)	Reserved for future use

### 7.3.2 Transport layer

### 7.3.2.1 Introduction

Clause 6.4 of ETSI TS 102 232-1 [3] describes a transport layer that is based on the Transport Control Protocol. TCP is implemented according to IETF RFC 793 [17], IETF RFC 5681 [18], IETF RFC 6298 [19] and clause 4.2 of IETF RFC 1122 [20]. According to the interface described in clause 4.1 the CSP is the TCP sender and the Authorized Organization is the TCP receiver or contrariwise.

### 7.3.2.2 TCP settings

The source and destination port numbers shall be within the dynamic port range for TCP. The value of the source port number is chosen by the TCP sender. The allocation of the destination port number is outside the scope of the present document.

TCP "keep-alive" (IETF RFC 1122 [20]) should not be used.

### 7.3.3 Network layer

The Network layer implements the Internet Protocol according to IETF RFC 791 [21].

### 7.3.4 Delivery networks

The choice of the network will be made on a national basis for legal and pragmatic reasons.

# 8 Security Measures

# 8.1 General

The use of security measures for RDHI is recommended. The following security measures are optional and may be adopted (in full or in part) on a national basis.

38

The present document makes a distinction between connection level security and application level security.

NOTE: Connection level security measures are not independent of application level security measures. The XML/HTTP ecosystem has certain techniques, measures, and toolkits (for example for digital signatures) that have been proven to work together well.

# 8.2 Connection Level Security

The present document considers the electronic interfaces for HI-A and HI-B between the Authorized Organization and CSP as connections. Most practical implementations of such secure connections are at the hardware level, and sometimes at the software level. For securing these connections the following security measures need to be enforced:

- Mutual authentication.
- Confidentiality.
- Integrity.

Mutual authentication means that the communicating parties have verified and confirmed each other's identities.

Confidentiality means that it is impossible to interpret the data by eavesdropping on the communication link.

Integrity means that any alteration or mutilation of the transported data can be detected.

ASN.1 and XML are used as HI-A and HI-B interface definition languages. For ASN.1 the recommended security methods are either IPSec or TLS. For XML the recommended security methods are either IPSec or HTTPS (IETF RFC 2818 [15]). Whatever method is used, authentication, confidentiality and integrity are to be enforced on these connections - for both HI-A and HI-B.

# 8.3 Application Level Security

Connection level security enables a secure means of connection between Authorized Organization and CSP. Such measures validate and ensure that on the other side of the link there is a trusted equipment or application belonging to the correct entity (Authorized Organization or CSP). However, due to the sensitive nature of retained data, additional security measures are recommended at the application level (for both the ASN.1 and XML methods), similar in some respect to the security measures in ETSI TS 102 232-1 [3].

The recommended application level security measures are:

• Digital signature on RDHI requests for HI-A, by an Authorized Organization entity:

Such an entity might be a person authorizing RDHI requests on HI-A (e.g. an Authorized Organization officer or some other person authorized by law or regulation to authorize RDHI requests), or some other entity defined by national law or regulation.

The process involves the Authorized Organization computing a hash over the entire set of fields in the request (including the time stamp). Then the hash is digitally signed with the entity's private key. The signed hash and the entity's certificate (validating its public key) are sent in the request to the CSP. In effect, the request may be viewed as comprising two parts - one part is composed of the request fields without the signature and certificate, and the other is the signature (of the hash of the first part) and the certificate.

The CSP may choose to validate the request by computing the request's hash and verifying that it matches the one signed by the Authorized Organization. The CSP may choose to validate the certificate as well. The generation of certificates and the nature of the assigning authority are out of scope of the present document. The CSP may choose just to keep the requests with their associated signatures and certificates for audit trail and any other validation or official procedure.

### • Digital signatures on RDHI messages for HI-A, by the CSP:

The CSP signs the HI-A responses in exactly the same manner as the Authorized Organization signs the requests, i.e. signing the hash of the entire set of fields (including the time stamp) and sending the signed hash and its certificate (validating its public key) with the set of fields. Such digital signatures may serve the Authorized Organization in judicial procedures to show that responses coming from the CSP are certified by the CSP. This is especially recommended in case the CSP works in such a manner where each request (although electronically sent) is approved by a person.

### • Hashing and digital signatures on HI-B:

For the purpose of the Authorized Organization providing court evidence that the retained data is truly CSP originated, the HI-B information is hashed, and these hashes are digitally signed. The HI-B information sent with the hashes and the CSP certificate (validating its public key). The Authorized Organization should keep the digitally signed hashes and certificates together with the data.

For a technical description of these security measures see clause 8.4.

# 8.4 Technical Security Measures

## 8.4.1 General

NOTE: Connection level security measures are not independent of application level security measures. The XML/HTTP ecosystem has certain techniques, measures, and toolkits (for example for digital signatures) that have been proven to work together well.

## 8.4.2 Connection Level

The level and implementation of for example the TLS, IPSec and HTTPS security mechanisms are a matter of national regulations.

## 8.4.3 Application Level

### 8.4.3.1 Hashes

This is an area for national implementations.

### 8.4.3.2 Digital Signatures

All digital signatures in the present document are DSS/DSA signatures according to FIPS PUB 186-4 [13].

### 8.4.3.3 HI-B Non-Repudiation

In order to allow the authorities to verify the authenticity of the received data, hashes over the HI-B data may be sent. This verification may be used when the collected data is planned for evidential purposes.

SHA-1 hash are computed and signed by DSS/DSA Signature. The digitally signed hashes are created for:

- the entire HI-B data when sent in one bulk/message/transaction as a consequence of one HI-A request; or
- a part of HI-B data when sent in *one* bulk/message/transaction as a consequence of one HI-A request.

The digitally signed hash is always sent with its data, and not in subsequent transfers, for simplicity. This way there is an association of one digitally signed hash to one data transfer, and no hash coverage lapses occur. It is assumed that one HI-B bulk/message/transaction pertains to only one HI-A request.

In the case of multi-part HI-B transmissions, the RecordNumber (which starts from zero for each HI-B set of responses) will be used in a sequential consecutive manner to number the records sent. Each subsequent HI-B transmission will start with the next sequential RecordNumber. This is to ensure that the Authorized Organization is able to make sure that the entire information has been received. The "Res" response (as opposed to the "ResInc") will indicate the last HI-B transmission for a specific request. The "Res" response will include RecordNumber as well conforming to this scheme.

### 8.4.3.4 Digital Signatures and Message Structure

The RetainedDataMessage defined in clause A.3.2.1 contains the RetainedDataDigest. Although the use of digest is optional (yet recommended), the RetainedDataMessage shall always be used for all messages. When the digest is not used, the retainedDataDigest will not be populated.

When the digest is used, the RetainedDataHeader and RetainedDataPayload will be each separately BER encoded. The BER encoded fields will be used to populate their appropriate place in the message. A hash will be computed over the combined BER encoded fields (RetainedDataHeader and RetainedDataPayload, in this order). The hash will be digitally signed and be used to populate the retainedDataDigest field.

For this purpose, two separate ASN.1 definition modules have been provided in annex A.

# Annex A (normative): Data fields

# A.1 Summary

# A.1.1 Introduction to data fields

Regardless of what data exchange technique is adopted for the request and delivery of retained data, a common data dictionary is necessary. This list of parameters shall be consistent, extensible and maintainable.

41

The CSP and Authorized Organization shall use the present document data dictionary.

The present document does not supersede national legislation.

The present document defines the format of data to be transferred across the RDHI. In annexes B to E, a number of data elements are identified; they fall into two areas:

- Those elements that are required to meet technical delivery requirements are marked MANDATORY (M).
- It is for national agreement to determine the situations in which the elements marked **OPTIONAL** (**0**) are stored or delivered. The present document does not address the circumstances in which it is required to deliver such elements. The present document states that if such an element is present on the handover interface, then it shall be delivered in the format specified in annex A.

Tables B.1 to B.15 and tables C.1 to C.6, assign each element M or O according to these definitions. Some of the lowest-level parameters are not listed in the tables B.1 to B.15 and tables C.1 to C.6. They are defined only in the ASN.1 in clauses B.3, C.3, etc. Such elements have the same status (M or O) as their parent.

- NOTE 1: It is up to national legislation to decide whether and under what conditions the elements marked as Optional are required.
- NOTE 2: In the formal ASN.1 listing, the word OPTIONAL is used as defined in the ASN.1 language, and is therefore not directly linked to the definition above.

# A.1.2 Choice of data modelling language

The structure of the data is defined in ASN.1. An XML schema (derived from the ASN.1) is also given and is attached to the present document. If data exchange takes place using XML, then the XML schema shall be used.

# A.1.3 Overview

The data structure is broken down in the following way:

- Message headers e.g. identifying information that is present on all messages (definitions in clause 6 and ASN.1 in clause A.3.2).
- Common fields i.e. parameters that might be used in more than one type of service (definitions in clause A.2 and ASN.1 in clause A.3.3).
- Service-specific fields i.e. parameters that are only used in relation to one particular service (There is one annex for each service. Parameter definitions are in clauses B.2, C.2, etc. and ASN.1 in clauses B.3, C.3, etc.).

# A.2 Parameter definition for common fields

# A.2.1 RetainedDataHeader

## A.2.1.1 Parameters

The RetainedDataHeader structure is populated as per clauses 5 and 6. The parameters are as follows.

Field name	Value	M/O (see clause A.1.1)
requestID	See clause 6.1.2.	М
cSPID	See clause 6.1.3.	М
timeStamp	See clause 6.1.4.	М
thirdPartyCSPID	See clause 6.1.3.2.	0
requestType	See clause 6.1.5.	0
requestFlag	See clause 6.1.6	0

### Table A.1: RetainedDataHeader parameters

## A.2.1.2 RequestID parameters

The RequestID structure uniquely identifies a request. See clause 6.1.2.

### Table A.2: RequestID parameters

Field name	Value	M/O (see clause A.1.1)
countryCode	See clause 6.1.2.	М
authorisedOrganisationID	See clause 6.1.2.	М
requestNumber	See clause 6.1.2.	0
externalIdentifier	See clause 6.1.2.	0

# A.2.2 RetainedDataPayload

## A.2.2.1 RequestMessage parameters

The use of the RequestMessage structure is described in clauses 5 and 6.3.2. The parameters are as follows.

### Table A.3: RequestMessage parameters

Field name	Value	M/O (see clause A.1.1)
requestPriority	See clause 6.3.3.1.	0
requestParameters	See clause 6.3.2.	0
deliveryPointHIB	See clause 5.5.	0
maxHits	See clause 6.3.3.2.	0
nationalRequestParameters	Defined on a national basis.	0
maxRecordsPerBatch	See clause 6.3.3.3.	0
requestedData	See clause 6.3.1.	0

## A.2.2.2 RequestAcknowledgement parameters

The use of the RequestAcknowledgement structure is described in clause 5. The parameters are as follows.

### Table A.4: RequestAcknowledgement parameters

Field name	Value	M/O (see clause A.1.1)
suggestedCompletionTime	Indicative time for expected completion of query.	0

### A.2.2.3 ResponseMessage parameters

The use of the ResponseMessage structure is described in clauses 5 and 6.2. The parameters are as follows.

Field name	Value	M/O (see clause A.1.1)
responseStatus	See clause 6.2.2.2.	М
responsePayload	Required if responseStatus is responseComplete or responseIncomplete (see table A.6).	0
nationalResponsePayload	Defined on a national basis.	0
responseNumber	Number to identify partial results within parallel multi-part delivery.	0

### Table A.6: ResponseRecord parameters

Field name	Value	M/O (see clause A.1.1)
recordNumber	See clause 6.2.2.1.	М
recordPayload	See clause 6.2.	М
additionalInformation	See clauses 6.2.2.2 and 6.2.4.	0
nationalRecordPayload	Defined on a national basis.	0

## A.2.2.4 GetStatusMessage parameters

The use of the GetStatusMessage structure is described in clause 5. The parameters are as follows.

### Table A.7: GetStatusMessage parameters

Field name	Value	M/O (see clause A.1.1)
requestNumbers	See clause 5.3.1.	0

## A.2.2.5 StatusMessage parameters

The use of the StatusMessage structure is described in clause 5. The parameters are as follows.

### Table A.8: StatusMessage parameters

Field name	Value	M/O (see clause A.1.1)
statusResponse	See clause 5.3.1.	0

Field name	Value	M/O (see clause A.1.1)
requestNumber	See clause 5.3.1.	0
requestStatus	See clause 5.3.1.	0

## A.2.2.6 ErrorMessage parameters

The use of the ErrorMessage structure is described in clauses 5 and 6.4. The parameters are as follows.

### Table A.10: ErrorMessage parameters

Field name	Value	M/O (see clause A.1.1)
additionalInformation	See clause 6.4.	0

# A.2.3 GenericSubscriberInfo

### A.2.3.1 Parameters

The GenericSubscriberInfo structure encapsulates common subscriber information in a generic way. This structure is used in multiple service-specific annexes.

If the subscriber is an organization or business, then information can be stored in OrganizationInfo. If the subscriber is an individual, then information can be stored in IndividualInfo. It is a matter for national implementations to decide which structure is appropriate for each service and subscriber.

## A.2.3.2 OrganizationInfo parameters

The OrganizationInfo field contains the following parameters.

Table A.11:	OrganizationInfo	parameters
-------------	------------------	------------

Field name	Value	M/O (see clause A.1.1)
name	Name of the organization.	0
contactDetails	Address and contact details for point of contact.	0
nationalRegistrationID	Provides a unique reference for this organization (e.g. a tax registration number). The format of this field is for national agreement.	0
registeredAddress	The address to which the organization or business is registered, if known/applicable.	0
tradingAddress	The operating address of the organization or business, if known/applicable.	0
otherAddresses	Used if there are addresses for the organization which do not fit into the other categories.	0
groupID	Identity of group in organization for that generic subscriber.	0
groupAdministrator	Administrator of the group.	0
companyType	Type of company.	0
vatEnabled	Value Added Tax enabled.	0
vatNumber	VAT number of organization for that generic subscriber.	0
createIP	External IP/Port used to create account if available.	0
createTime	Creation time for the subscriber.	0
modifiedDate	Modification time for the subscriber.	0

## A.2.3.3 IndividualInfo parameters

The IndividualInfo field contains the following parameters.

Table A.12: IndividualInfo parameters
---------------------------------------

Field name	Value	M/O (see clause A.1.1)
name	Name of the individual.	0
contactAddress	Address and contact details for individual.	0
dateOfBirth	Date of birth.	0
gender	Gender.	0
identificationNumber	Provides a nationally-unique reference number. The format of this field is for national agreement.	0
authenticationInfo	Records how the individual authenticated themselves with the service provider (e.g. passport, utility bill, etc.). The format of this field is for national agreement. See table A.12A.	0
profession	Profession of the individual.	0
otherAddresses	Used if there are addresses for the individual which do not fit into the other categories.	0
createTime	Creation time for the subscriber.	0

### Table A.12A: AuthenticationInfo parameters

Field name	Value	M/O (see clause A.1.1)
authenticationType	The type of document used to authenticate, e.g. passport, driver's license.	0
authenticationNumber	The number of the document used to authenticate.	0
issuingCountry	The country that issued the document used to authenticate, as specified in ISO 3166-1 [4].	0
issuingOrganization	The organization that issued the document used to authenticate, e.g. United Nations.	0
nationality	The nationality of the subscriber, if indicated on the document used to authenticate.	0
authenticationDocument	The electronic copy of the document used to authenticate.	0

# A.2.4 PaymentDetails

The PaymentDetails structure encapsulates common payment information in multiple service-specific annexes for subscriber data. The parameters are as follows.

### Table A.13: PaymentDetails parameters

Field name	Value	M/O (see clause A.1.1)
billingMethod	Method of billing (e.g. debit, transfer, prepaid, etc.).	0
	Sequence of specific data identifying the subscriber account within his bank.	0
billingAddress	Contact details of the billing address.	0
	An identifier for billing purposes. The format of this field is for CSPs to determine.	0

# A.3 ASN.1 definitions

## A.3.1 General

## A.3.1.1 ASN.1 syntax tree

Figure A.1 shows the object identifier tree from the point of view of retained data handling.

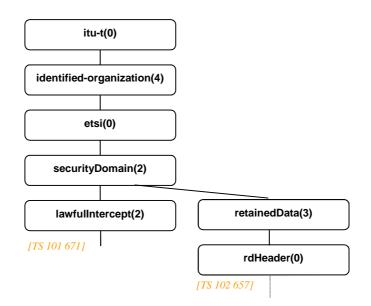


Figure A.1: Object identifier tree

## A.3.1.2 General remarks on ASN.1

Clause A.3.2 contains the top levels of the ASN.1 module. The ASN.1 details for each service are listed in annex B onwards.

It is recommended to copy IRI parameters from LI standards wherever appropriate. Where a parameter is copied, it is essential that it has the same meaning and same format in both LI and RD standards. It is not recommended to IMPORT parameters from LI standards.

The ASN.1 definitions are contained in a .txt file ("RDMessagever21txt") contained in archive ts\_102657v012301p0.zip which accompanies the present document.

The XSD definitions are contained in a .xsd file ("RDMessagever21.xsd") contained in archive ts\_102657v012301p0.zip which accompanies the present document.

## A.3.2 ASN.1 Definitions for message headers

### A.3.2.1 Message wrappers

**RDMessage** {itu-t(0) identified-organization(4) etsi(0) securityDomain(2) retainedData(3) rdHeader(0) version21(21)}

DEFINITIONS IMPLICIT TAGS ::=

BEGIN

```
-- end to the time of time of the time of the time of the time of time of the time of time
```

-- RetainedData DomainId **retainedDataDomainId** OBJECT IDENTIFIER ::= {itu-t(0) identified-organization(4) etsi(0) securityDomain(2) retainedData(3)}

-- rdHeader

```
rdHeaderId OBJECT IDENTIFIER ::= {retainedDataDomainId rdHeader(0) version21(21)}
```

```
-- Top level definitions for RDHI wrapper
```

RetainedDataMessage ::= SEQUENCE

### A.3.2.2 Message headers

```
-- Definitions for Retained Data header information, present in every message
RetainedDataHeader ::= SEQUENCE
{
  requestID
              [1] RequestID,
           [2] CSPID,
[3] GeneralizedTime,
   CSPID
   timeStamp
   thirdPartyCSPID [4] CSPID OPTIONAL,
   . . . ,
             [5] RequestType OPTIONAL,
   requestType
   requestFlag
              [6] RequestFlag OPTIONAL
      -- Optional parameter specifying additional information associated with the request.
CSPID ::= UTF8String
```

```
-- Unique identifier for the CSP that issued the request
```

```
RequestType ::= UTF8String
-- Description or reference of the type of Retained Data request
```

**RequestFlag** ::= UTF8String -- Configuration information associated with the request

```
RequestID ::= SEQUENCE
{
    countryCode [1] CountryCode,
    authorisedOrganisationID [2] AuthorisedOrganisationID,
    requestNumber [3] RequestNumber OPTIONAL,
         -- all messages except GetStatusMessage and StatusMessage have a request number
         -- (see clause 6.1.2)
    ...,
```

```
externalIdentifier
                            [4] ExternalIdentifier OPTIONAL
        -- Optional identifier for the request, for correlation with warrant management systems.
CountryCode ::= UTF8String (SIZE(2))
   -- A country code as per ISO 3166-1 [4]
AuthorisedOrganisationID::= UTF8String
   -- A unique identifier for an Authorized Organization issuing a Retained Data request
RequestNumber ::= UTF8String
   -- Unique within a given country and Authorized Organization
ExternalIdentifier ::= UTF8String
  _____
-- Definitions for Retained Data payload information
RetainedDataPayload ::= CHOICE
   -- Payload can be a request, response, error or acknowledgement
{
   requestMessage
                            [1] RequestMessage,
   requestAcknowledgement
                           [2] RequestAcknowledgement,
                            [3] ResponseMessage,
   responseMessage
   responseAcknowledgement [4] ResponseAcknowledgement,
   errorMessage
                            [5] FurtherInformation,
   cancelMessage
                           [6] CancelMessage,
                           [7] CancelAcknowledgement,
   cancelAcknowledgement
   getstatusMessage
                           [8] GetStatusMessage
   statusMessage
                           [9] StatusMessage,
   getResultsMessage
                            [10] GetResultsMessage,
    . . . ,
   supplementaryRequest
                           [11] SupplementaryRequest,
   supplementaryResponse
                            [12] SupplementaryResponse
-- Definitions of Request message and acknowledgement
RequestMessage ::= SEQUENCE
   requestPriority
                            [1] RequestPriority OPTIONAL,
                     [2] RequestConstraints OPTIONAL,
   requestParameters
       -- Optional only in case a warrant is transmitted independently of a request
                           [3] DeliveryPointHIB OPTIONAL,
   deliveryPointHIB
```

```
-- pre-arranged set of delivery address(es) of that specific Authorized Organization
maxHits
                            [4] INTEGER OPTIONAL,
```

```
-- Maximum number of records to be returned.
```

```
-- On a national basis maximum numbers could be considered
```

- -- In case of maxHit a responseFailed message is sent and no data is sent
- -- This parameter shall not be used simultaneously with the numberOfRecordsLimit parameter. -- (see clause 6.3.3.2)

nationalRequestParameters [5] NationalRequestParameters OPTIONAL,

```
-- To be defined on a national basis
```

```
-- Only to be used in case the present document cannot fulfil the national requirements
-- or to transmit a warrant.
```

. . . . maxRecordsPerBatch [6] INTEGER OPTIONAL, -- Indicates that multi-part delivery shall be used and each ResponseMessage shall not -- contain more records than specified. (see clause 6.3.3.3) [7] SEQUENCE OF UTF8String OPTIONAL, requestedData -- only to use in case of selective requests, it contains -- the path to the selected parameter in XPATH notation numberOfRecordsLimit [8] INTEGER OPTIONAL -- Indicates the upper limit on the number of records to be provided by the CSP. -- This parameter shall not be used simultaneously with the maxHits parameter. -- (see clause 6.3.3.4)

DeliveryPointHIB ::= UTF8String

48

equals	[1]	RetainedDataRecord OPTIONAL,
notEqualTo	[2]	RetainedDataRecord OPTIONAL,
lessThan	[3]	RetainedDataRecord OPTIONAL,
For numerical	values	
lessThanOrEqualTo	[4]	RetainedDataRecord OPTIONAL,
For numerical	values	
greaterThan	[5]	RetainedDataRecord OPTIONAL,
For numerical	values	
greaterThanOrEqualTo	[6]	RetainedDataRecord OPTIONAL,
For numerical	values	
startsWith	[7]	RetainedDataRecord OPTIONAL,
For strings		
endsWith	[8]	RetainedDataRecord OPTIONAL,
For strings		
isAMemberOf	[9]	SEQUENCE OF RetainedDataRecord OPTIONAL,

-- The present document makes no statement regarding how such priorities are represented or used

RequestAcknowledgement ::= SEQUENCE

{

{

-- Definitions of Response message and acknowledgement

```
ResponseMessage ::= SEQUENCE
{
   responseStatus
                               [1] ResponseStatus,
                               [2] SEQUENCE OF ResponseRecord OPTIONAL,
   responsePayload
        -- Clause 6 explains use of this field
        -- A responseUnavailable message shall not have a responsePayload (see clause 5.3.1)
        -- The responseComplete and responseIncomplete message shall have a responsePayload
        -- If there are no responses, the responsePayload is present but has zero entries
   nationalResponsePayload [3] NationalResponsePayload OPTIONAL,
        -- to be defined on a national basis
        -- only to be used in case the present document cannot fulfil the national requirements
                               [4] INTEGER OPTIONAL,
   responseNumber
        -- number to identify partial results within parallel multi-part delivery
    numberOfRecordsFound
                               [5] INTEGER OPTIONAL
       -- Indicates the total number of records found by the CSP when the value set in the
        -- numberOfRecordsLimit has been reached or exceeded.
        -- (see clause 6.3.3.4)
```

#### ResponseStatus ::= CHOICE

```
responseComplete [1] NULL,
    -- No further results to come
responseIncomplete [2] NULL,
    -- There will be at least one further response message to come
responseUnavailable [3] NULL,
    -- See clause 5.3.1
responseFailed [4] FurtherInformation,
    -- See clauses 6.2.2.2 and 6.3.3.2
...
```

```
ResponseRecord ::= SEQUENCE
{
    recordNumber [1] INTEGER,
    recordPayload [2] RetainedDataRecord,
    additionalInformation [3] AdditionalInformation OPTIONAL,
    -- see clause 6.2.4
    nationalRecordPayload [4] NationalRecordPayload OPTIONAL,
    -- To be defined on a national basis
    -- Only to be used in case the present document cannot fulfil the national requirements
    ...
```

AdditionalInformation ::= SEQUENCE

ł

ł

```
contactInformation [1] UTF8String OPTIONAL,
-- Name or address of operator or person who may have further information
otherInformation [2] UTF8String OPTIONAL,
...
```

RetainedDataRecord ::= CHOICE
{
 telephonyRecord [1] TelephonyRecord,
 -- Details are defined in Annex B
 messageRecord [2] MessageRecord,
 -- Details are defined in Annex C
 networkAccess [3] NetworkAccessRecord,
 -- Details are defined in Annex E
 ...,
 multimediaRecord [4] MultimediaRecord
 -- Details are defined in Annex D
 -- Other services will be included (as they are implemented)

ResponseAcknowledgement ::= CHOICE
{
 -- Acknowledges a response has been sent
 acknowledgeCompleteResults [1] NULL,
 acknowledgePartialResults [2] NULL,
 ...,
 acknowledgePartialResultsNumber [3] INTEGER
 -- number to acknowledge a specific resultMessage within parallel multi-part delivery
}

-- Definitions of an error message and acknowledgment

FurtherInformation ::= SEQUENCE
{

```
information [1] UTF8String,
contactInformation [2] UTF8String OPTIONAL,
...,
categorisedErrorDescription [3] CategorisedErrorDescription OPTIONAL
-- see 6.4
```

CategorisedErrorDescription ::= SEQUENCE

value [1] INTEGER, description [2] UTF8String OPTIONAL, ...

```
-- Definitions of a cancel message and acknowledgement
CancelMessage ::= NULL
   -- Cancels an active request
CancelAcknowledgement ::= NULL
   -- Acknowledges the receipt of a cancel message (no other information required)
-- Definitions of status request and response messages
GetStatusMessage ::= SEQUENCE
{
   requestNumbers [1] SEQUENCE OF RequestNumber,
   . . .
}
StatusMessage ::= SEQUENCE
{
   statusResponse [1] SEQUENCE OF StatusResponse,
   . . .
}
StatusResponse ::= SEQUENCE
{
   requestNumber
                  [1] RequestNumber,
  requestStatus [1] RequestStatus,
   . . .
3
RequestStatus ::= CHOICE
{
                        [1] NULL,
   ready
   incompleteResultsReady
                       [2] NULL,
  failureResponseReady
                        [3] NULL,
  notReady
                        [4] NULL,
                        [5] FurtherInformation,
   error
   inDelivery
                        [6] NULL,
   invalidRequestID
                       [7] NULL,
   . . .
```

```
-- Definitions of status get results messages
GetResultsMessage ::= NULL
   -- No further information required (the RequestID is given in the header)
-- National parameters
NationalRequestParameters ::= SEQUENCE
   countryCode
                [1] UTF8String (SIZE (2)),
       -- Country Code according to ISO 3166-1 [4],
      -- the country to which the parameters inserted after the extension marker apply.
   . . .
      -- In case a given country wants to use additional national parameters according to its law,
      -- these national parameters should be defined using the ASN.1 syntax and added after the
      -- extension marker (...).
       -- It is recommended that an version indicator is included in the national parameters
       -- definition.
NationalResponsePayload ::= SEQUENCE
```

52

{ countryCode [1] UTF8String (SIZE (2)), -- see comment in NationalRequestParameters

NationalRecordPayload ::= SEQUENCE

}

ł

```
{
   countryCode
                  [1] UTF8String (SIZE (2)),
        -- see comment in NationalRequestParameters
}
```

```
SupplementaryRequest ::= CHOICE
{
  nationalSupplementaryRequest [1] NationalSupplementaryRequest,
   . . .
```

SupplementaryResponse ::= CHOICE { nationalSupplementaryResponse [1] NationalSupplementaryResponse, . . .

NationalSupplementaryRequest ::= SEQUENCE

```
countryCode [1] UTF8String (SIZE (2)),
  -- Country Code according to ISO 3166-1 [4],
  -- the country to which the parameters inserted after the extension marker apply.
  -- In case a given country wants to use additional national parameters according to its law,
  -- these national parameters should be defined using the ASN.1 syntax and added after the
   -- extension marker (...).
   -- It is recommended that a version indicator is included.
```

NationalSupplementaryResponse ::= SEQUENCE

```
countryCode [1] UTF8String (SIZE (2)),
   -- Country Code according to ISO 3166-1 [4],
   -- the country to which the parameters inserted after the extension marker apply.
. . .
   -- In case a given country wants to use additional national parameters according to its law,
  -- these national parameters should be defined using the ASN.1 syntax and added after the
   -- extension marker (...).
   -- It is recommended that a version indicator is included.
```

# A.3.3 ASN.1 definitions for common fields

```
TimeSpan ::= SEQUENCE
{
    startTime [1] GeneralizedTime OPTIONAL,
    endTime [2] GeneralizedTime OPTIONAL,
    ...,
    durationTime [3] INTEGER OPTIONAL
    -- duration in seconds
```

```
File ::= SEQUENCE
{
```

-- Definitions for Generic Subscriber Information

GenericSubscriberInfo ::= SEQUENCE

```
{
    organizationInfo [1] OrganizationInfo OPTIONAL,
    individualInfo [2] IndividualInfo OPTIONAL,
    ...
```

OrganizationInfo ::= SEQUENCE

ł

```
[1] UTF8String OPTIONAL,
name
    -- name of the organization
contactDetails
                       [2] ContactDetails OPTIONAL,
   -- address, and name/phone number of a point of contact
nationalRegistrationID [3] UTF8String OPTIONAL,
   -- e.g. social security number
registeredAddress
                       [4] AddressInformation OPTIONAL,
tradingAddress
                       [5] AddressInformation OPTIONAL
otherAddresses
                       [6] SEQUENCE OF OtherAddress OPTIONAL,
groupID
                        [7] UTF8String OPTIONAL,
   -- identity of organization group
groupAdministrator
                      [8] UTF8String OPTIONAL
    -- identity of organization administrator
                       [9] UTF8String OPTIONAL,
companyType
    -- type of company
                       [10] BOOLEAN OPTIONAL,
vatEnabled
    -- VAT enabled or not
vatNumber
                        [11] UTF8String OPTIONAL,
   -- VAT number
createIP
                       [12] IPAddress OPTIONAL,
    -- IP used to create the subscriber account
createTime
                       [13] GeneralizedTime OPTIONAL,
    -- time that subscriber account was created
modifiedDate
                       [14] GeneralizedTime OPTIONAL
    -- date that subscriber account was modified
```

```
IndividualInfo ::= SEQUENCE
                            [1] PersonName OPTIONAL,
   name
   contactAddress
                           [2] ContactDetails OPTIONAL,
   dateOfBirth
                            [3] GeneralizedTime OPTIONAL,
   gender
                            [4] ENUMERATED
       male(0),
       female(1),
        . . .
   } OPTIONAL.
   identificationNumber
                           [5] UTF8String OPTIONAL,
   authenticationInfo
                           [6] AuthenticationInfo OPTIONAL,
   profession
                            [7] UTF8String OPTIONAL,
                            [8] SEQUENCE OF OtherAddress OPTIONAL,
   otherAddresses
   createTime
                            [9] GeneralizedTime OPTIONAL
        -- time that subscriber account was created
```

```
PersonName ::= SEQUENCE
```

ł

```
[1] UTF8String OPTIONAL,
salutation
                       [2] UTF8String OPTIONAL,
surname
    -- the non-chosen or inherited name of an individual, e.g. "Arend"
surnamePrefix
               [3] UTF8String OPTIONAL,
   -- any prefix before the surname, e.g. "von", "van der"
                       [4] UTF8String OPTIONAL,
surnameSuffix
    -- any suffix after the surname, e.g. "Jr", "III"
middleNames
                       [5] UTF8String OPTIONAL,
   -- that part of the name excluding forename, separable and preceding the surname
                       [6] UTF8String OPTIONAL,
firstname
   -- the first name or initials, e.g. "Peter"
                       [7] UTF8String OPTIONAL,
secondsurname
    -- a second surname is used in several countries
secondsurnamePrefix [8] UTF8String OPTIONAL,
secondsurnameSuffix [9] UTF8String OPTIONAL
```

```
ContactDetails ::= SEQUENCE
{
    address [1] AddressInformation OPTIONAL,
    emailAddress [2] UTF8String OPTIONAL,
    contactNumber [3] SEQUENCE OF PartyNumber OPTIONAL,
        -- several numbers (work, home, mobile) may be given for a single subscriber
    ...,
    additionalEmailAddresses [4] SEQUENCE OF UTF8String OPTIONAL
        -- several email addresses may be given for a single subscriber
}
```

AddressInformation ::= SEQUENCE

```
flatNumber
                            [1] UTF8String OPTIONAL,
buildingName
                           [2] UTF8String OPTIONAL,
buildingNumber
                            [3] UTF8String OPTIONAL,
                            [4] UTF8String OPTIONAL,
streetName
                            [5] UTF8String OPTIONAL,
poBox
    -- PO box or Response number
                           [6] UTF8String OPTIONAL,
postalCode
    -- Postal code. Example: 2289AC
                            [7] UTF8String OPTIONAL,
region
province
                            [8] UTF8String OPTIONAL,
                            [9] UTF8String OPTIONAL,
language
                            [10] UTF8String OPTIONAL,
city
                            [11] CountryCode OPTIONAL,
country
   -- Country code as defined in ISO 3166-1 [4]
validity
                            [12] TimeSpan OPTIONAL,
   -- time from which the address was registered
relatedOrganizationInfo [13] OrganizationInfo OPTIONAL,
relatedPersonName
                            [14] PersonName OPTIONAL,
otherInformation
                            [15] UTF8String OPTIONAL
    -- additional information in cases of divergent addresses
```

```
OtherAddress ::= SEQUENCE
    address
                        [1] AddressInformation OPTIONAL,
    addressType
                       [2] UTF8String OPTIONAL,
       -- Description of the type of address that has been given in the address field
    addressComments [3] UTF8String OPTIONAL,
       -- Any extra information to aid the understanding of the address given
AuthenticationInfo ::= SEQUENCE
{
    authenticationType

    UTF8String OPTIONAL,

    authenticationNumber [2] UTF8String OPTIONAL,
     . . . ,
    issuingCountry
                            [3] UTF8String (SIZE (2)) OPTIONAL,
    issuingOrganization [4] UTF8String OPTIONAL,
    nationality
                            [5] UTF8String OPTIONAL,
    authenticationDocument [6] SEQUENCE OF File OPTIONAL
PaymentDetails ::= SEQUENCE
{
    billingMethod
                            [1] BillingMethod OPTIONAL,
    bankAccount
                            [2] BankAccount OPTIONAL,
    billingAddress
                            [3] ContactDetails OPTIONAL,
    billingIdentifier
                            [4] BillingIdentifier OPTIONAL
BankAccount ::= SEQUENCE
{
                                         [1] IBAN OPTIONAL,
    iban
                                         [2] BIC OPTIONAL,
   btC
    accountHolder
                                         [3] UTF8String OPTIONAL,
   nationalAccountNumber
                                        [4] UTF8String OPTIONAL,
        \ensuremath{\operatorname{--}} To be used in case that the account holding bank has no IBAN
   nationalBankNumber
                                        [5] UTF8String OPTIONAL,
        -- To be used in case that the account holding bank has neither IBAN nor BIC
    bankName
                                        [6] UTF8String OPTIONAL,
    . . . ,
                                        [7] UTF8String OPTIONAL
    sepaRefNumber
        -- To be used for referenceNumber of a SEPA direct debit mandate
IBAN ::= UTF8String
    -- International Banking Account Number
    -- format as per ISO 13616-1 [28]
BIC ::= UTF8String
    -- Business Identifier Code
    -- format as per ISO 9362 [29]
BillingMethod ::= ENUMERATED
{
    debit(0),
    transfer(1),
   prepaid(2),
    . . .
```

# A.3.4 Schematic representation of top level ASN.1

RetainedDataMessage

```
rdHeaderID
retainedDataHeader
   requestID
     countryCode
      authorisedOrganisationID
      requestNumber
    externalIdentifier
   CSPID
   timestamp
   thirdPartyCSPID
   requestType
  requestFlag
retainedDataPayload
   requestMessage
     - requestPriority
      requestParameters
       - equals
          L RetainedDataRecord - See figure A.3
        notEquals
          L RetainedDataRecord - See figure A.3
        lessThan
          L RetainedDataRecord - See figure A.3
         lessThanOrEqualTo
          L RetainedDataRecord - See figure A.3
        greaterThan
          L RetainedDataRecord - See figure A.3
         greaterThanOrEqualTo
          L RetainedDataRecord - See figure A.3
         startsWith
          L RetainedDataRecord - See figure A.3
         endsWith
          L RetainedDataRecord - See figure A.3
         isaMember0f
          L Sequence of RetainedDataRecord - See figure A.3
      deliveryPointHIB
      maxHits
      nationalRequestParameters
      maxRecordsPerBatch
      numberOfRecordsLimit
   requestAcknowledgement
   responseMessage
   responseAcknowledgement
   errorMessage
   cancelMessage
   cancelAcknowledgement
   getStatusMessage
   statusMessage
   getResultsMessage
   supplementaryMessage
   supplementaryResponse
retainedDataDigest
```

NOTE: This figure should be regarded only as an aid to understanding. In the event of a discrepancy between this figure and the text of the ASN.1 specification the ASN.1 specification is the leading one.

#### Figure A.2: Schematic representations of the major top-level ASN.1 structures

```
RetainedDataRecord

+ telephonyRecord - see Annex B

- messageRecord - see Annex C

- multimediaRecord - see Annex D

networkAccess - see Annex E
```

NOTE: This figure should be regarded only as an aid to understanding. In the event of a discrepancy between this figure and the text of the ASN.1 specification the ASN.1 specification is the leading one.

### Figure A.3: Schematic representations of the RetainedDataRecord structure

### GenericSubscriberInfo

- organizationInfo - name contactDetails contactDetails nationalRegistration individualInfo name contactAddress
  - dateOfBirth

  - gender
  - identificationNumber
  - authenticationInfo profession

  - NOTE: This figure should be regarded only as an aid to understanding. In the event of a discrepancy between this figure and the text of the ASN.1 specification the ASN.1 specification is the leading one.

### Figure A.4: Schematic representations of the GenericSubscriberInfo structure

57

PaymentDetails billingMethod bankAccount L billingAddress

> This figure should be regarded only as an aid to understanding. In the event of a discrepancy between this NOTE: figure and the text of the ASN.1 specification the ASN.1 specification is the leading one.

### Figure A.5: Schematic representations of the PaymentDetails structure

# Annex B (normative): Service-specific details for telephony services

# B.1 Scope

Telephony services cover those services offering the facilities listed below. It covers services that provide PSTN/ISDN functionality (either offered over PSTN/ISDN or emulated PSTN/ISDN over IP) including GSM/UMTS-CS, SMS and MMS.

58

A user may expect a service that offers the capability e.g. to:

- Dial telephone numbers.
- Get a dial tone and outgoing/incoming ringing tones.
- Conduct conversation with one or more other parties.
- Hang up.
- Answer when the phone rings.
- Use a basic set of value-added services.

# B.2 Telephony fields

# B.2.1 General

This clause describes the fields and parameters of the Telephony ASN.1 definitions given in clause B.3. This clause is to be read in conjunction with the notes in the ASN.1 definitions themselves and the definitions in clause A.1.1.

# B.2.2 Telephony Subscriber

## B.2.2.0 General

This clause contains information on subscriber, and the subscribed services, independent of actual usage.

Field name	Value	M/O (see clause A.1.1)
subscriberID	A unique identifier for a particular subscriber within a CSP.	0
genericSubscriberInfo	A unique identifier for this particular subscriber within the CSP.	0
telephonySubscriberInfo	Service specific information about the subscriber.	0
subscribedTelephonyServices	List of services details that a subscriber (or account) may have.	0

### Table B.1: TelephonySubscriber parameters

## B.2.2.1 subscriber ID

subscriberID is a unique identifier for a particular subscriber within a CSP, for example an account number. The format and content of this field is for CSPs to determine. The only requirement is that the subscriber ID is unique for each subscriber within the CSP.

## B.2.2.2 genericSubscriberInfo

Common information such as name and address is stored in the GenericSubscriberInfo structure. This is defined in the service-independent annex A.

## B.2.2.3 telephonySubscriberInfo

Information about the subscriber which is specific to telephony services is contained in the TelephonySubscriberInfo structure. This is for further study.

# B.2.2.4 subscribedTelephonyServices

### B.2.2.4.1 Description

There shall be a SubscribedTelephonyService structure for each subscription the subscriber holds. The parameters are as follows.

Field name	Value	M/O (see clause A.1.1)
serviceID	A unique identifier within the operator for the service or tariff subscribed to.	0
providerID	A unique identifier for the service provider. The format of this field is to be determined by national agreement.	0
timeSpan	Time over which the subscription was held. If the subscription is active, the endTime shall not be populated.	0
registeredNumbers	The telephone number(s) assigned to the subscriber as part of this subscription, if applicable (multiple e.g. in GSM for voice/fax/data, ISDN MSNs).	0
registeredICCID	Integrated Circuit Card ID in cases of single SIM card contracts.	0
serviceType	The type of service subscribed to.	0
installationAddress	The installation address for the subscriber's equipment, if applicable.	0
connectionDate	Date when the subscriber was actually connected that may differ from the start of subscription.	0
iMSI	IMSI of the subscriber.	0
carrierPreselect	Indication of the carrier preselection.	0
lineStatus	CSP specific description of the current line status.	0
allocatedDeviceIDs	List of all known devices allocated to this user for this subscription. The user may use other devices in addition (or instead of) these devices.	0
pUKCode	PUK code for the SIM card associated with this subscription, if applicable.	0
pUK2Code	PUK2 code for the SIM card associated with this subscription, if applicable.	0
iMEI	IMEI of the subscriber.	0
nationalTelephonySubscriptionInfo	Defined on a national basis.	0
paymentDetails	Details for payment (e.g. associated bank account, billing method or billing address).	0
deliveryAddress	The delivery address for equipment, if applicable.	0
resellerAddress	The address of the reseller or dealer, if applicable.	0
otherAddresses	Used if there are addresses for the subscription which do not fit into the other categories.	0
registeredNumbersInfo	Information about timespan of the active number and disable reasons.	0
registeredICCIDs	Integrated Circuit Card IDs in cases of MultiSIM card contracts.	0
loginInfos	Information on login details, e.g. in case of a VMS/UMS account.	0
paymentTransactions	A sequence of billing records, one for each payment by the subscriber on this subscription - see clause B.2.3.1.	0

### Table B.2: SubscribedTelephonyServices parameters

60

# B.2.3 Telephony Billing Details

## B.2.3.0 General

The TelephonyBillingDetails structure gives information about the subscribers billing history for a particular subscription. The parameters are as follows.

Field name	Value	M/O (see clause A.1.1)
subscriberID	A unique identifier for a particular subscriber within a CSP.	0
serviceID	A unique identifier within the operator for the service or tariff subscribed to.	0
billingAddress	The billing address for this subscription.	0
billingIdentifier	A unique identifier for billing purposes. The format of this field is for CSPs to determine.	0
billingRecords	A sequence of billing records, one for each payment by the subscriber on this subscription - see clause B.2.3.1.	0

Table B.3:	Telephon	yBillingDetails	parameters
------------	----------	-----------------	------------

# B.2.3.1 BillingRecords

Each billing record contains information for a particular payment. The parameters are as follows.

### Table B.4: BillingRecords parameters

Field name	Value	M/O (see clause A.1.1)
time	Time of the payment.	0
place	Location of the payment.	0
amount	The amount of the payment, in currency specified.	0
currency	Currency of payment, in ISO 4217 [5] format.	0
method	Type of payment (e.g. credit card, top-up voucher). The format of this field is for agreement with the CSP.	0
nationalTelephonyBillingRecords	Defined on a national bases.	0
transactionID	Unique reference.	0
transactionStatus	Status of the transaction (i.e. "declined", "succeeded", etc.).	0
copyOfBill	The electronic copy of the bill.	0

# B.2.4 TelephonyServiceUsage

## B.2.4.1 Parameters

The TelephonyServiceUsage structure is used for service usage information, such as call data records. The parameters are as follows.

Field name	Value	M/O (see clause A.1.1)
partyInformation	A list of partyInformation structures (see clause B.2.4.2).	0
communicationTime	Total time for this service usage. Not that the time of involvement of individual parties may be shorter (see clause B.2.4.2).	0
eventInformation	A list of telephony events that occurred during this call. Telephony events may relate to Call Forwarding, Conference Calls, Messaging, etc. (listed in the ASN.1 in clause B.3).	0
endReason	The Q.850 cause code for the termination of the call.	0
communicationType	The type of call.	0
bearerService	The bearer service for the call.	0
smsInformation	SMS information for the service usage, if applicable.	0
ringDuration	Ring duration, given in seconds.	0
mmsInformation	MMS information for service usage, if applicable.	0
nationalTelephonyServiceUsage	Defined on a national basis.	0
operatorSpecificCallDetails	Identifier or a combination of identifiers as used by the CSP to classify the call for billing procedures.	0

## B.2.4.2 PartyInformation

A PartyInformation structure is filled in for each party involved in the communication. The parameters for Telephony services are as follows.

Field name	Value	M/O (see clause A.1.1)
partyRole	Role for this party (e.g. called, calling).	0
partyNumber	Number for this party in E.164 format.	0
subscriberID	Subscriber identifier, unique identifier for subscriber (see clause B.2.2.1).	0
deviceID	Device identifier.	0
locations	Location(s) encountered during a call.	0
communicationTime	Time that this party was involved in the call, if this was a multiparty call. Shall be omitted if it is the same as the time of the whole service usage (see clause B.2.4.1).	0
iMSI	IMSI of the party.	0
natureOfAddress	Nature of the address - may be "International number", "national number" or "subscriber number".	0
forwardedTransferredNumber	Forwarded number if call was transferred.	0
terminatingTransferredNumber	Terminating number if call was transferred.	0
emailAddress	e mail address of the party for MMS.	0
iMEI	IMEI of the party.	0
detailedLocation	Detailed location information per call and party, e.g. geoCoordinates for this partyNumber.	0
nationalTelephonyPartyInformation	Defined on a national basis.	0
partyType	Type of party (e.g. operator provided voicemail, etc.).	0
dialledDigits	Digits dialled by the party (e.g. subscriber controlled input).	0

### **Table B.6: PartyInformation parameters**

## B.2.4.3 SMSInformation

A SMsInformation structure if filled in when a SMS is involved in the communication. The parameters are as follows.

Field name	Value	M/O (see clause A.1.1)
smsEvent	Type of message event - may be single short message, a part of a composite message, a composite message, a notification message.	0
smsType	Type of sms transferred on SC - MS interface.	0
smsStatus	Status reached by the sms, i.e. submitted, delivered (listed in the ASN.1 in clause B.3).	0
smsCmRefNr	Concatenated short message reference number, in ETSI TS 123 040 [16].	0
smsNumOfSM	Number of short messages transferred in case of composite messages.	0
smsNotifyInd	Delivery notification message generated by messaging centre.	0
smsProtocolId	Transfer Layer Protocol - Protocol Identifier (TP-PID), in ETSI TS 123 040 [16].	0

### Table B.7: SmsInformation parameters

## B.2.4.4 MmsInformation

A MmsInformation structure is filled in when a MMS is involved in the communication. The parameters are as follows.

### Table B.8: MmsInformation parameters

Field name	Value	M/O (see clause A.1.1)
mmsEvent	Type of message event - may be a multimedia message, a multimedia notification message, a multimedia delivery report message, a multimedia read reply message.	0
mmsStatus	Status reached by the mms, i.e. submitted, delivered (listed in the ASN.1 in clause B.3). The status "delivered-application" indicates that the MMS was retrieved by something other than a mobile handset; for example, a web browser.	0
mmsNotifInd	Delivery notification message generated.	0
	Modifications performed on the message - may be none, modified, stripped (if some parts of the message has been removed).	0

# B.2.5 TelephonyDevice

## B.2.5.1 General

The TelephonyDevice structure is used to describe devices such as mobile handsets.

### Table B.9: TelephonyDevice parameters

Field name	Value	M/O (see clause A.1.1)
deviceIDType	Indicates the type of identifier used in TelephonyDeviceID, e.g. IMEI. (See ASN.1 for permissible types.)	О
telephonyDeviceID	Unique identifier for the telephony device. If this identifier happens to have a particular format (e.g. IMEI), then this may be indicated using deviceIDType.	0
subscriberID	Identity of a known user of this equipment. This identity may be registered in cases where the provider has supplied the user with a device. It may also be recorded ad-hoc based on service usage data, depending on national legislation.	0

# B.2.6 TelephonyNetworkElement

## B.2.6.1 General

The TelephonyNetworkElement structure is used to describe network elements such as mobile cells.

Field name	Value	M/O (see clause A.1.1)
telephonyNetworkID	Unique identifier for the network element (e.g. MSC ID).	0
cellInformation	Location information for this network element. See location parameters below (clause B.2.6.2).	0
	Time period during which the information given in this structure is or was valid.	0
nationalTelephonyNetworkElement	Defined on a national basis.	0
transmitterDetails	Characteristics of the transmitter, e.g. beam-width, radiated power, antenna height, frequency, technology.	0

### Table B.10: TelephonyNetworkElement parameters

## B.2.6.2 Location parameters

### B.2.6.2.1 General

The Location structure contains location information for the network element.

Table B.1 <sup>4</sup>	1: Location	parameters
------------------------	-------------	------------

Field name	Value	M/O (see clause A.1.1)
e164-Number	E.164 number in ISUP format (see ETSI EN 300 356 [7]).	0
globalCellID	Global cell ID in ETSI TS 100 974 [8] format.	0
rAI	Routing Area Identifier in current SGSN, in ETSI TS 124 008 [9] format, without Routing Area Identification IEI (only last 6 octets are used).	0
gsmLocation	GSM location, details as defined in clause B.3.	0
umtsLocation	UMTS location, details as defined in clause B.3.	0
SAI	Service Area Identifier, in ETSI TS 125 413 [31] format.	0
oldrai	Routing Area Identifier in old SGSN, in ETSI TS 124 008 [9] format, without Routing Area Identification IEI (only last 6 octets are used).	0
postalLocation	Postal address of the location.	0
extendedLocation	Extended location information (see clause B.2.6.2.4).	0
userLocationInformation	This field contains the User Location Information of the MS as defined in ETSI TS 129 274 [32] for EPC case, if available. (Non-EPC case user location information is covered by the above parameters in this table i.e. globalCelIID, rAI, sAI).	0
tAI	The "Tracking Area Identity" (TAI) is coded in accordance with ETSI TS 129 118 [34] without the TAI IEI. The tAI parameter is applicable only to the CS traffic cases (e.g. SMS over SGs) where the available location information is the one received from the Mobility Management Entity (MME) according to ETSI TS 123 272 [35].	0
trackingAreaIdentifier	The "Tracking Area Identity" (TAI) is coded in accordance with ETSI TS 129 274 clause 8.21.4 [32] without the TAI IEI and the 5G TAI see ETSI TS 123 003 [41] clause 28.6.	0
eCGI	The "E-UTRAN Cell Global Identity" (E-CGI) is coded in accordance with ETSI TS 129 118 [34] without the E-CGI IEI. The eCGI parameter is applicable only to the CS traffic cases (e.g. SMS over SGs) where the available location information is the one received from the Mobility Management Entity (MME) according to ETSI TS 123 272 [35].	ο

Field name	Value	M/O (see clause A.1.1)
maritimeTransport	Provides information about the mobile cells embarked on ships using satellite transponder backhaul.	0
nCGI	The NR Cell Global Identity (NCGI), composed of the concatenation of the PLMN Identifier (PLMN-Id) and the NR Cell Identity (NCI) as shown in ETSI TS 123 003 [41] given in ASN.1 BER encoding a 5 octet string with the 4 most significant bits set to zero as padding. (See note 2).	о
n3gaLocation	<ul> <li>Non-3GPP access user location, see ETSI TS 129 571 [43] clause 5.4.4.10.</li> <li>(See note 2).</li> <li>It is : <ul> <li>Unique non 3GPP TAI used in the PLMN. This IE shall contain the N3IWF identifier received over NGAP and shall be encoded as a string of hexadecimal characters. Pattern: '^[A-Fa-f0-9]+\$'</li> <li>UE local IPv4 address (used to reach the N3IWF).</li> <li>UE local IPv6 address (used to reach the N3IWF).</li> <li>UDP or TCP source port number. It shall be present if NAT is detected.</li> </ul> </li> </ul>	Ο
airTransport	Provides information about the mobile cells embarked on aircraft using satellite transponder backhaul.	0
bSSID	The Basic Service Set Identification of the WLAN Access Point. Equivalent to the MAC address of the Access Point.	0
present document.	maritimeTransport and airTransport fields is a national issue and ou and n3gaLocation shall be present. Several of them may be presen	·

## B.2.6.2.2 GSM Location Information

Table	B.12:	<b>GSMLocatio</b>	n parameters
-------	-------	-------------------	--------------

Field name	Value	M/O (see clause A.1.1)
geoCoordinates	Geographical latitude-longitude location. Formats as described in ASN.1.	0
utmCoordinates	Universal Transverse Mercator location. Formats of individual fields described in ASN.1 comments.	О
utmRefCoordinates	Universal Transverse Mercator reference co-ordinates.	0
wGS84Coordinates	WGS84 co-ordinates, format as defined in ETSI TS 101 109 [12].	0
	Geographical decimal latitude-longitude location. Formats as described in ASN.1.	0

## B.2.6.2.3 UMTS Location Information

Field name	Value	M/O (see clause A.1.1)
point	Geographical latitude-longitude location. Latitudes and longitudes specified as integers, with additional latitude sign.	О
pointWithUncertainty	Geographical latitude-longitude location with additional uncertainty code to indicate radius of uncertainty.	0
polygon	Sequence of latitude-longitude locations that define a polygon.	0

#### B.2.6.2.4 **Extended Location**

### **Table B.14: Extended location parameters**

Field name	Value	M/O (see clause A.1.1)
spot	Geographical coordinate or postal address of the location, details as defined in clause B.3.	0
circle	Geographical coordinate or postal address of the location, each with radius, details as defined in clause B.3.	0
region	Corner marks of an area, consisting of geographical coordinates or postal addresses of locations, details as defined in clause B.3.	0
route	Stretch of way, consisting of geographical coordinates or postal addresses of locations, details as defined in clause B.3.	0

## B.2.6.3 TransmitterDetails parameters

#### B.2.6.3.1 General

The TransmitterDetails structure contains transmitter information for the network element.

### Table B.15: TransmitterDetails parameters

Field name	Value	M/O (see clause A.1.1)
alternativeID	Alternative naming scheme for cells.	0
beamWidth	Beam width in degrees.	0
radiatedPower	Radiated power in watts.	0
antennaHeight	Height of antenna from ground in metres.	0
range	Indication of range or radius of cell or sector coverage in meters.	0
requency Transmitter frequency in kHz.		0
Transmitter technology, e.g. gen2G, gen3G, eUTRAN, wLAN.		0
nationalTransmitterDetails	Defined on a national basis.	0

#### **B.3** ASN.1 definitions for telephony

#### TelephonyRecord ::= CHOICE

- celephonySubscriber[1] TelephonySubscriber,telephonyBillingDetails[2] TelephonyBillingDetails,telephonyServiceUsage[3] TelephonyServiceUsagetelephonyDevice[4] TelephonyServiceUsage telephonyNetworkElement . .

  - - [3] TelephonyServiceUsage,
  - [5] TelephonyNetworkElement,

```
-- Definitions of Subscriber Data
```

```
TelephonySubscriber ::= SEQUENCE
{
    subscriberID [1] TelephonySubscriberId OPTIONAL,
    -- unique identifier for this subscriber, e.g. account number
    genericSubscriberInfo [2] GenericSubscriberInfo OPTIONAL,
    -- generic personal information about this subscriber
    telephonySubscriberInfo [3] TelephonySubscriberInfo OPTIONAL,
    -- service-specific information about this subscriber
    subscribedTelephonyServices [4] SEQUENCE OF SubscribedTelephonyServices OPTIONAL,
        -- a subscriber (or account) may have more than one service listed against them
    ...,
    nationalTelephonySubscriberInfo [5] NationalTelephonySubscriberInfo OPTIONAL
        -- To be defined on a national basis
        -- Only to be used in case the present document cannot fulfil the national requirements
```

NationalTelephonySubscriberInfo ::= SEQUENCE

```
TelephonySubscriberId ::= UTF8String
-- unique identifier for this subscriber, e.g. account number
```

```
TelephonySubscriberInfo ::= NULL
-- Reserved
```

PartyNumberInfo ::= SEQUENCE
{
 partyNumber [1] PartyNumber OPTIONAL,
 -- referenced partyNumber for the additional information in this type
 timeSpan [2] TimeSpan OPTIONAL,
 -- start and end date if applicable in which the number was active
 disableReason [3] UTF8String OPTIONAL,
 -- reason of temporarily disable procedure - if applicable
 ...

**ICCIDInfo** ::= SEQUENCE

{

```
iCCID
                                     [1] UTF8String OPTIONAL,
                                     [2] TimeSpan OPTIONAL,
timeSpan
    -- activation- and deactivation-date if applicable in which the ICCID was active
. . . ,
                                     [3] UTF8String OPTIONAL,
pUK
     -- PUK code associated with the ICCID
pUK2
                                     [4] UTF8String OPTIONAL,
     -- PUK2 code associated with the ICCID
iMSI
                                     [5] IMSI OPTIONAL,
SUPI
                                     [6] SUPI OPTIONAL,
aPSI
                                     [7] GPSI OPTIONAL
```

LoginInfo ::= SEQUENCE

```
login [1] UTF8String OPTIONAL,
    -- login used for authentication, usually a username or email address
password [2] UTF8String OPTIONAL,
serviceName [3] UTF8String OPTIONAL,
    -- short description of the kind of service the login / password is used for
needsAdditionalAuthentication [4] BOOLEAN OPTIONAL,
    -- true if additional authentication methods are required, like security questions or
    -- e-tokens
timeSpan [5] TimeSpan OPTIONAL,
    -- timespan when the login / password was valid
...
}
```

```
SubscribedTelephonyServices ::= SEQUENCE
                                        [1] UTF8String OPTIONAL,
    serviceID
         - Unique identifier for this service within the operator
   providerID
                                        [2] UTF8String OPTIONAL,
        -- Unique identifier for the service provider
                                        [3] TimeSpan OPTIONAL,
   timeSpan
        -- Start and end data, if applicable, of the subscription
   registeredNumbers
                                       [4] SEQUENCE OF PartyNumber OPTIONAL,
        -- The set of telephone numbers registered for this service
   registeredICCID
                                        [5] UTF8String OPTIONAL,
                                        [6] TelephonyServiceType OPTIONAL,
   serviceType
   installationAddress
                                    [7] AddressInformation OPTIONAL,
       -- installation address, if different from the registered address
   connectionDate
                                        [8] GeneralizedTime OPTIONAL,
        -- Date the subscriber was actually connected
        -- (May differ from the start of subscription)
                                        [9] IMSI OPTIONAL,
   iMSI
                                        [10] BOOLEAN OPTIONAL,
   carrierPreselect
                                        [11] UTF8String OPTIONAL,
   lineStatus
       -- CSP-specific description of current line status, e.g. "Active", "Ceased", etc.
                                        [12] SEQUENCE OF TelephonyDeviceID OPTIONAL,
   allocatedDeviceIDs
   pUKCode
                                        [13] UTF8String OPTIONAL,
   pUK2Code
                                        [14] UTF8String OPTIONAL,
   iMEI
                                        [15] SEQUENCE OF IMEI OPTIONAL,
                                        [16] NationalTelephonySubscriptionInfo OPTIONAL,
   nationalTelephonySubscriptionInfo
        -- To be defined on a national basis
        -- Only to be used in case the present document cannot fulfil the national requirements
   paymentDetails
                                        [17] PaymentDetails OPTIONAL,
   subscriptionType
                                        [18] SubscriptionType OPTIONAL,
        -- Describes the nature of the subscription
   deliveryAddress
                                        [19] AddressInformation OPTIONAL,
                                        [20] AddressInformation OPTIONAL,
   resellerAddress
   otherAddresses
                                        [21] SEQUENCE OF OtherAddress OPTIONAL,
   registeredNumbersInfo
                                        [22] SEQUENCE OF PartyNumberInfo OPTIONAL,
        -- information about timespan of the active number and deactivation events
                                        [23] SEQUENCE OF ICCIDINTO OPTIONAL,
   registeredICCIDs
        -- in cases of MultiSIM card contracts
   loginInfos
                                        [24] SEQUENCE OF LoginInfo OPTIONAL,
        -- e.g. login information according a VMS/UMS account
   paymentTransactions
                                        [25] SEQUENCE OF BillingRecords OPTIONAL
```

```
SubscriptionType ::= ENUMERATED
{
    unknown(0),
    postpay(1),
    prepay(2),
    other(3),
    ...
}
    -- Describes the nature of the subscription
```

```
NationalTelephonySubscriptionInfo ::= SEQUENCE
{
    countryCode [1] UTF8String (SIZE (2)),
        -- see comment in NationalRequestParameters
    ...
```

TelephonyBillingDetails ::= SEQUENCE

```
{
subscriberID [1] TelephonySubscriberId OPTIONAL,
serviceID [2] UTF8String OPTIONAL,
billingAddress [3] ContactDetails OPTIONAL,
billingIdentifier [4] BillingIdentifier OPTIONAL,
billingRecords [5] SEQUENCE OF BillingRecords OPTIONAL,
...,
nationalTelephonyBillingDetails [6] NationalTelephonyBillingDetails OPTIONAL
-- To be defined on a national basis
-- Only to be used in case the present document cannot fulfil the national requirements
}
```

```
NationalTelephonyBillingDetails ::= SEQUENCE
{
    countryCode [1] UTF8String (SIZE (2)),
        -- see comment in NationalRequestParameters
    ...
}
BillingIdentifier ::= OCTET STRING
    -- Used to correlate billing information
    -- useful if the bill-payer is not the subscriber, e.g. company mobiles
BillingRecords ::= SEQUENCE
```

```
{
   time
                                        [1] GeneralizedTime OPTIONAL,
   place
                                        [2] UTF8String OPTIONAL,
   amount
                                        [3] REAL OPTIONAL,
   currency
                                        [4] UTF8String (SIZE(3)) OPTIONAL,
       -- as per ISO 4217 [5]
   method
                                       [5] UTF8String OPTIONAL,
       -- i.e. credit card, etc.
    . . .
   nationalTelephonyBillingRecords [6] NationalTelephonyBillingRecords OPTIONAL,
        -- To be defined on a national basis
       -- Only to be used in case the present document cannot fulfil the national requirements
   transactionID
                                       [7] UTF8String OPTIONAL,
        -- Unique reference for this transaction/billing record
        -- Details to be defined on a national basis
   transactionStatus
                                       [8] UTF8String OPTIONAL,
       -- Status of the transaction (i.e. "declined", "succeeded", etc.)
        -- Details to be defined on a national bases
                                        [9] SEQUENCE OF File OPTIONAL
   copyOfBill
```

```
NationalTelephonyBillingRecords ::= SEQUENCE
{
    countryCode [1] UTF8String (SIZE (2)),
        -- see comment in NationalRequestParameters
    ...
```

```
TelephonyServiceType ::= ENUMERATED
{
    private(0),
    privatePABX(1),
    publicPayphone(2),
    ...
```

69

70

-- Definitions of Service Usage Data TelephonyServiceUsage ::= SEQUENCE partyInformation [1] SEQUENCE OF TelephonyPartyInformation OPTIONAL, -- This parameter provides the concerned party (Originating, Terminating or -- forwarded party), the identity(ies) of the party and all the information -- provided by the party communicationTime [2] TimeSpan OPTIONAL, -- Time and duration of the communication eventInformation [3] SEQUENCE OF TelephonyEventInformation OPTIONAL, -- A list of events that occurred during this service usage [4] INTEGER OPTIONAL, endReason -- Q.850 cause code for call termination communicationType [5] TelephonyCommunicationType OPTIONAL, bearerService [6] TelephonyBearerService OPTIONAL, [7] SmsInformation OPTIONAL. smsInformation ringDuration [8] INTEGER OPTIONAL, mmsInformation [9] MmsInformation OPTIONAL, nationalTelephonyServiceUsage [10] NationalTelephonyServiceUsage OPTIONAL, -- To be defined on a national basis -- Only to be used in case the present document cannot fulfil the national requirements operatorSpecificCallDetails [11] UTF8String OPTIONAL

-- CSP specific value which indicates the nature of a call -- (e.g. "CallIndicator: GPR, CallActionCode: 2")

NationalTelephonyServiceUsage ::= SEQUENCE
{
 countryCode [1] UTF8String (SIZE (2)),
 -- see comment in NationalRequestParameters
 ...
}

**TelephonyPartyInformation** ::= SEQUENCE partyRole [1] TelephonyPartyRole OPTIONAL, partyNumber [2] PartyNumber OPTIONAL, subscriberID [3] TelephonySubscriberId OPTIONAL, deviceID [4] TelephonyDeviceID OPTIONAL, [5] SEQUENCE OF TelephonyLocation OPTIONAL, locations -- List of cell locations used by this party during the service usage communicationTime [6] TimeSpan OPTIONAL, - Time and duration of the communication iMSI [8] IMSI OPTIONAL, [9] UTF8String OPTIONAL, natureOfAddress -- Nature of address indicator, e.g. "National", "International" forwardedTransferredNumber [10] PartyNumber OPTIONAL, terminatingTransferredNumber [11] PartyNumber OPTIONAL, . . . [12] UTF8String OPTIONAL, emailAddress -- used for MMS that supports also the use of E-Mail addresses (IETF RFC 5322 [24]) [13] IMEI OPTIONAL, iMEI [14] TelephonyNetworkElement OPTIONAL, detailedLocation -- In the case detailed location information per call and party is available -- (e.g. the geoCoordinates for this partyNumber) [15] NationalTelephonyPartyInformation OPTIONAL, nationalTelephonyPartyInformation -- To be defined on a national basis -- Only to be used in case the present document cannot fulfil the national requirements partyType [16] TelephonyPartyType OPTIONAL, dialledDigits [17] UTF8String OPTIONAL

NationalTelephonyPartyInformation ::= SEQUENCE
{
 countryCode [1] UTF8String (SIZE (2)),
 -- see comment in NationalRequestParameters
 ...
}

TelephonyPartyType ::= CHOICE
{
 voicemail [1] NULL,
 smsServer [2] NULL,
 other [3] UTF8String,
 ...
}

```
TelephonyCommunicationType ::= ENUMERATED
{
    telephonyFixedCS(0),
    telephonyWirelessCS(1),
    sMS(2),
```

**mMS**(3)

{

TelephonyBearerService ::= ENUMERATED

**speech**(0), **data**(1), **fax**(2), ...

```
SmsInformation ::= SEQUENCE
```

```
{
   smsEvent
                   [1] ENUMERATED
   {
       shortMessage(1),
       shortPartMessage(2),
       compositeMessage(3),
       notificationMessage(4),
   } OPTIONAL,
                   [2] ENUMERATED
   smsType
   {
       deliverSCtoMS(1),
       deliverReportMStoSC(2),
       statusReportSCtoMS(3),
       commandMStoSC(4),
       submitMStoSC(5),
       submitReportSCtoMS(6),
       reservedMTIValue(7),
   } OPTIONAL,
   smsStatus
                   [3] ENUMERATED
   {
       delivered(0),
       expired(1),
       deleted(2),
       replaced(3),
       submitted(4),
       incomplete-submission(5),
       incomplete-delivery(6),
       undeliverable(7),
       passed-on(8),
   } OPTIONAL,
   smsCmRefNr
                   [4] OCTET STRING (SIZE(1..2)) OPTIONAL,
       -- format as per ETSI TS 123 040 [16]
   smsNumOfSM [5] INTEGER (0..65535) OPTIONAL,
   smsNotifyInd
                   [6] BOOLEAN OPTIONAL,
   smsProtocolId
                  [7] OCTET STRING (SIZE(1)) OPTIONAL,
       -- format as per ETSI TS 123 040 [16]
    . . .
```

71

```
MmsInformation ::= SEQUENCE
    mmsEvent
                   [1] ENUMERATED
    {
       message(1),
       notificationMessage(2),
        deliveryReportMessage(3),
       readReplyMessage(4),
        . . .
    } OPTIONAL,
       -- type of message exchanged
    mmsStatus
                   [2] ENUMERATED
    {
        delivered(0),
        expired(1),
        deleted(2),
        replaced(3),
        submitted(4),
       undeliverable(5),
        passed-on(6),
        delivery-rejection(7),
        delivery-forward(8),
        delivery-copy(9),
        submission-rejection(10),
        submission-failure(11),
        delivered-application(12)
            -- optional flag indicating MMS was retrieved using
            -- something other than mobile deivce e.g. web browser
    } OPTIONAL,
   mmsNotifInd
                   [3] BOOLEAN OPTIONAL,
       -- indication that a delivery notification has been generated
                  [4] ENUMERATED
   mmsMsgMod
    {
       none(1),
       modified(2),
       stripped(3),
    } OPTIONAL,
       -- message modification indication for MMS
```

**TelephonyEventInformation** ::= SEQUENCE

```
time [1] GeneralizedTime OPTIONAL,
    -- time when the event occurred
type [2] TelephonyEventType OPTIONAL,
    -- type of event
party [3] TelephonyPartyRole OPTIONAL,
    -- party to which the event is related
location [4] TelephonyLocation OPTIONAL,
...
```

```
TelephonyEventType ::= CHOICE
{
    basicEventType [1] BasicEventType,
    callConferenceEventType [2] CallConferenceEventType,
    callForwardingEventType [3] CallForwardingEventType,
    messagingEventType [4] MessagingEventType,
    prepayServiceEventType [5] PrepayServiceEventType,
    ...,
    nationalTelephonyEventType [6] NationalTelephonyEventType
        -- To be defined on a national basis
        -- Only to be used in case the present document cannot fulfil the national requirements
}
```

```
NationalTelephonyEventType ::= SEQUENCE
{
    countryCode [1] UTF8String (SIZE (2)),
        -- see comment in NationalRequestParameters
    ...
```

```
BasicEventType ::= ENUMERATED
{
    handover(1),
```

```
hold(2),
retrieve(3),
suspend(4),
resume(5),
ect(6),
mpty(7),
mptyHold(8),
mptyRetrieve(9),
mptySplit(10),
uus1(11),
uus2(12),
uus3(13),
serviceSpeech(14),
serviceFax(15),
tpyInvoke(16),
tpyPrivateComm(17),
serviceActivation(18),
transit(19),
mSOriginating(20),
callForwarding(21),
mSTerminating(22),
. . .
callAttempt(23),
callStart(24),
callEnd(25),
cliWithheld(26)
```

```
CallForwardingEventType ::= ENUMERATED
    cfuActivation(1),
    cfuModification(2),
    cfuDe-activation(3),
    cfcNoReplyActivation(4),
    cfcNoReplyModification(5)
    cfcNoReplyDe-activation(6),
    cfcBusyActivation(7),
    cfcBusyModification(8),
    cfcBusyDe-activation(9),
    cfcOutOfRangeActivation(10),
    cfcOutOfRangeModification(11),
    cfcOutOfRangeDe-activation(12),
    cfcUnavailableActivation(13),
    cfcUnavailableModification(14)
    cfcUnavailableDe-activation(15),
    cfuFaxActivation(16),
    cfuFaxModification(17),
    cfuFaxDe-activation(18),
    . . .
```

```
CallConferenceEventType ::= ENUMERATED
{
    confBeginSeizure(1),
    confAdd(2),
    confSplit(3),
    confIsolate(4),
    confReattach(5),
    confDrop(6),
    confBeginActive(7),
    ...
```

```
74
```

```
MessagingEventType ::= ENUMERATED
{
    mSOriginatingSMSinMSC(1),
    mSTerminatingSMSinMSC(2),
    shortMessageDelivery(3),
    mMMessage(4),
    mMNotification(5),
    mMDeliveryReport(6),
    mMReadReply(7),
    ...
```

**PrepayServiceEventType** ::= ENUMERATED

```
serviceActivation(1),
...
```

ł

ł

ł

**TelephonyLocation ::=** SEQUENCE

```
      telephonyNetworkID
      [1] TelephonyNetworkID OPTIONAL,

      -- ID of the network element location (e.g. Cell ID)

      timeSpan
      [2] TimeSpan OPTIONAL,

      -- Time span that this location was valid for

      ...,

      nationalTelephonyLocation
      [3] NationalTelephonyLocation OPTIONAL,

      -- To be defined on a national basis

      -- Only to be used in case the present document cannot fulfil the national requirements

      detailedLocation
      [4] TelephonyNetworkElement OPTIONAL

      -- The extended information for this network element as it was at the time of the

      -- communication
```

NationalTelephonyLocation ::= SEQUENCE

```
countryCode [1] UTF8String (SIZE (2)),
                -- see comment in NationalRequestParameters
...
```

```
TelephonyPartyRole ::= ENUMERATED
```

```
originating-Party(0),
terminating-Party(1),
forwarded-to-Party(2),
originalCalled(3),
redirecting(4),
connected(5).
userProvidedCalling(6),
roaming(7),
translated(8),
singlePersonalNumber(9),
smsOriginator(10),
smsRecipient(11),
smsOriginatorTrn(12),
smsRecipientTrn(13),
. . . ,
mmsOriginator(14),
mmsRecipient(15),
mmsOriginatorTrn(16),
mmsRecipientTrn(17)
```

75

**TelephonyDevice** ::= SEQUENCE deviceIDType [1] ENUMERATED -- Type of identifier for telephony device { unknown(0), imei(1), macAddress(2), } OPTIONAL, telephonyDeviceID [2] TelephonyDeviceID OPTIONAL, -- Unique identifier for this telephony device according to type of identifier [3] TelephonySubscriberId OPTIONAL, subscriberID -- Identifier for a known user of this equipment. -- Usage of this parameter is subject to national legislation. nationalTelephonyDevice [4] NationalTelephonyDevice OPTIONAL -- To be defined on a national basis -- Only to be used in case the present document cannot fulfil the national requirements

```
NationalTelephonyDevice ::= SEQUENCE {
```

```
countryCode [1] UTF8String (SIZE (2)),
        -- see comment in NationalRequestParameters
...
```

```
TelephonyDeviceID ::= OCTET STRING
```

```
-- A unique identifier for the telephony device. For example, the IMEI number -- of a mobile handset
```

```
-- Network Data definitions
```

```
TelephonyNetworkElement ::= SEQUENCE
{
    telephonyNetworkID [1] TelephonyNetworkID OPTIONAL,
    cellInformation [2] Location OPTIONAL,
    -- The Location information id
    validity [3] TimeSpan OPTIONAL,
    ...,
    nationalTelephonyNetworkElement [4] NationalTelephonyNetworkElement OPTIONAL,
    -- To be defined on a national basis
    -- Only to be used in case the present document cannot fulfil the national requirements
    transmitterDetails [5] TransmitterDetails OPTIONAL
}
```

```
NationalTelephonyNetworkElement ::= SEQUENCE
{
    countryCode [1] UTF8String (SIZE (2)),
        -- see comment in NationalRequestParameters
    ...
```

**TelephonyNetworkID** ::= OCTET STRING -- Unique identifier for this network element: e.g. a Cell ID

```
76
```

TransmitterDetails ::= SEQUENCE alternativeID [1] UTF8String OPTIONAL, -- For use by CSPs with an alternative naming scheme for cells beamWidth [2] INTEGER OPTIONAL, -- beam width in degrees -- note that the beam bearing is given in the gsmLocation Azimuth field [3] INTEGER OPTIONAL, radiatedPower -- Effective radiated power in watts. antennaHeight [4] INTEGER OPTIONAL, -- Height of antenna from ground in metres [5] INTEGER OPTIONAL, range -- Indication of range or radius of cell or sector coverage, in metres -- Precise definition is to be decided on a national basis (e.g. distance -- at which some fixed percentage of calls are connected) frequency [6] INTEGER OPTIONAL, -- transmitter frequency in kHz technology [7] TransmitterTechnology OPTIONAL, nationalTransmitterDetails [8] NationalTransmitterDetails OPTIONAL,

TransmitterTechnology ::= ENUMERATED
{
 gen2G(0), -- This corresponds to GERAN in ETSI TS 129 274 [32]
 gen3G(1), -- This corresponds to UTRAN in ETSI TS 129 274 [32]
 ...,
 eUTRAN(2),
 wLAN(3),
 hSPAEvolution(4),
 gAN(5),
 vIRTUAL(6)
 -- Note that the labels are taken from ETSI TS 129 274 [32] v12.3.0 clause 8.17, though the
 -- enumeration values (0 to 6) are not.
}

```
NationalTransmitterDetails ::= SEQUENCE {
```

```
Location ::= SEQUENCE
{
    e164-Number
                               [1] OCTET STRING (SIZE (1..25)) OPTIONAL,
        -- Coded in the same format as the ISUP location number (parameter field)
         - of the ISUP (see ETSI EN 300 356 [7])
                                [2] OCTET STRING (SIZE (5..7)) OPTIONAL,
    qlobalCellID
        -- See MAP format (see ETSI TS 100 974 [8])
                                [3] OCTET STRING (SIZE (6)) OPTIONAL,
    rAI
        -- The Routeing Area Identifier (RAI) in the current SGSN is coded in accordance with
        -- ETSI TS 124 008 [9] without the Routing Area Identification IEI (only the
        -- last 6 octets are used)
                                 [4] GSMLocation OPTIONAL,
    gsmLocation
                                 [5] UMTSLocation OPTIONAL,
    umtsLocation
    sAI
                                [6] OCTET STRING (SIZE (7)) OPTIONAL,
        -- format: PLMN-ID 3 octets (no. 1-3)
                   LAC 2 octets (no. 4-5)
SAC 2 octets (no. 6-7)
        ___
        _ _
                    (according to ETSI TS 125 413 [31])
                                [7] OCTET STRING (SIZE (6)) OPTIONAL,
    oldRAI
        -- the "Routeing Area Identifier" in the old SGSN is coded in accordance with
        -- ETSI TS 124 008 [9] without the Routing Area Identification IEI
        -- (only the last 6 octets are used)
```

-- This parameter is duplicated from ETSI TS 133 108 [11] . . . , postalLocation [8] AddressInformation OPTIONAL, extendedLocation [9] ExtendedLocation OPTIONAL, userLocationInformation [10] OCTET STRING (SIZE(1..35)) OPTIONAL, - coded according to ETSI TS 129 274 [32]; the type IE is not included [11] OCTET STRING (SIZE (6)) OPTIONAL, tAT [12] OCTET STRING (SIZE (8)) OPTIONAL, eCGI maritimeTransport [13] MaritimeTransport OPTIONAL, -- Information about the mobile cells embarked on ships using -- satellite transponder backhaul airTransport [14] AirTransport OPTIONAL, -- Information about the mobile cells embarked on aircraft using -- satellite transponder backhaul bSSID [15] OCTET STRING (SIZE (6)) OPTIONAL, -- 48-bit (6 octet) MAC address of the WLAN access point derived from the BSSID nCGT [16] NCGI OPTIONAL, -- format as specified in ETSI TS 138 413 [42]. [17] OCTET STRING (SIZE (4)) OPTIONAL, n3gaLocation -- format as specified in ETSI TS 129 571 [43] trackingAreaIdentifier [18] OCTET STRING (SIZE (5..6)) OPTIONAL -- where: MCC+MNC = 3 octets, TAC (4G) = 2 octets or -- TAC (5G) = 3 octets and without length indicator

NCGI ::= SEQUENCE {
 pLMNID
 nRCellID

}

[1] PLMNID,
[2] NRCellID

NRCellID ::= BIT STRING (SIZE(36)) -- TS 38.413 [23], clause 9.3.1.7

```
GSMLocation ::= CHOICE
{
    geoCoordinates [1] SEQUENCE

    UTF8String (SIZE(7..10)) OPTIONAL,

         latitude
              -- format: XDDMMSS.SS
         longitude [2] UTF8String (SIZE(8..11)) OPTIONAL,
            -- format: XDDDMMSS.SS
        mapDatum [3] MapDatum OPTIONAL,
azimuth [4] INTEGER (0..359) OPTIONAL,
           -- The azimuth is the bearing, relative to true north
    },
         -- format: XDDMMSS.SS (on latitudes) or XDDDMMSS.SS (on longitudes)
         -- X : N(orth), S(outh), E(ast), W(est)
                 DD or DDD : degrees (numeric characters)
MM : minutes (numeric characters)
SS.SS : seconds, the second part (.SS) is optional
         ___
         ___
                 MM
         ___
                 SS . SS
         -- Example:

    latitude (short form) N502312
    longitude (long form) E112231

                 longitude (long form)
                                                E1122312.18
    utmCoordinates
                          [2] SEQUENCE
                   [1] UTF8String (SIZE(3)) OPTIONAL,
[2] UTF8String (SIZE(6)) OPTIONAL,
        utm-Zone
        utm-East
         utm-North [3] UTF8String (SIZE(7)) OPTIONAL,
             -- Universal Transverse Mercator
             -- example utm-Zone 32U
             ___
                                        439955
                          utm-East
                          utm-North 5540736
             _ _
        mapDatum [4] MapDatum OPTIONAL,
azimuth [5] INTEGER (0..359) OPTIONAL,
            -- The azimuth is the bearing, relative to true north
    utmRefCoordinates [3] SEQUENCE
    ł
         utm-GridZone
                                        [1] UTF8String (SIZE(2)) OPTIONAL,
            -- numerals from 1 to 60
         utm-GridBand
                                        [2] UTF8String (SIZE(1)) OPTIONAL,
            -- character between C and X
         squareID
                                       [3] UTF8String (SIZE(2)) OPTIONAL,
             -- characters from A to Z
```

```
numericalLocationEasting [4] UTF8String (SIZE(5)) OPTIONAL,
numericalLocationNorthing [5] UTF8String (SIZE(5)) OPTIONAL,
        -- Universal Transverse Mercator Reference = Military Grid Reference System (MGRS)
        -- example utm-GridZone
                                                  32
                     utm-GridBand
                                                   TT
        _ _
        --
                    squareID
                                                  PU
        ___
                    numericalLocationEasting
                                                  9129
                    mumericalLocationNorthing
                                                 4045
        _ _
        -- In both panels, utm-GridBand and squareID the 'I' and 'O' characters are not used
        -- because of their similarity to the digits one and zero.
   mapDatum
                                 [6] MapDatum OPTIONAL,
                                 [7] INTEGER (0..359) OPTIONAL,
    azimuth
       -- The azimuth is the bearing, relative to true north
},
wGS84Coordinates [4] OCTET STRING,
    -- format is as defined in ETSI TS 101 109 [12]
geoCoordinatesDec [5] SEQUENCE
ł
                    [1] UTF8String (SIZE(3..12)) OPTIONAL,
    latitudeDec
        -- format: XDD.nnnnnnn
    longitudeDec
                    [2] UTF8String (SIZE(4..13)) OPTIONAL,
         -- format: XDDD.nnnnnnn
   mapDatum[3] MapDatum OPTIONAL,azimuth[4] INTEGER (0..359) OPTIONAL,
        -- The azimuth is the bearing, relative to true north
    . . .
}
    -- format: XDD.nnnnnnnn (on latitudes) or XDDD.nnnnnnnn (on longitudes)
    ___
           х
                        : N(orth), S(outh), E(ast), W(est)
    ___
            DD or DDD : degrees (numeric characters)
    ___
           nnnnnnn : post decimal positions (numeric characters)
    -- Example:
                             N50.38666667
    ___
            latitude
    ___
            longitude
                             E112.38671670
```

```
MapDatum ::= ENUMERATED
```

```
{
   wGS84(1),
       -- World Geodetic System 1984
    wGS72(2),
    eD50(3),
        -- European Datum 50
   rD(4),
        -- Rijks Driehoek (Netherlands)
    potsdamDatum(5),
    datumAustria(6),
    eTRS89(7),
       -- European Terrestrial Reference System 1989
    nAD27(8),
        -- North American Datum 1927
    oSGB36(9),
        -- Ordnance Survey of Great Britain
    oSNI52(10),
        -- Ordnance Survey of Northern Ireland
    tM65(11),
    iTM(12),
        -- Irish Transverse Mercator
    cH1903(13),
        -- Swiss reference system
    cH1903Plus(14)
        -- New Swiss reference system
```

```
UMTSLocation ::= CHOICE
{
    point [1] GA-Point,
    pointWithUnCertainty [2] GA-PointWithUnCertainty,
    polygon [3] GA-Polygon,
    ...
```

```
GeographicalCoordinates ::= SEQUENCE
    latitudeSign
                 [1] ENUMERATED
    {
       north(0),
       south(1)
    } OPTIONAL,
    latitude
                   [2] INTEGER (0..8388607) OPTIONAL,
                  [3] INTEGER (-8388608..8388607) OPTIONAL,
   longitude
    . . . ,
   mapDatum
                   [4] MapDatum OPTIONAL,
                   [5] INTEGER (0..359) OPTIONAL
   azimuth
        -- The azimuth is the bearing, relative to true north
```

```
GA-Point ::= SEQUENCE
{
    geographicalCoordinates [1] GeographicalCoordinates,
    ...
```

GA-PointWithUnCertainty ::=SEQUENCE
{
 geographicalCoordinates [1] GeographicalCoordinates,

```
uncertaintyCode [2] INTEGER (0..127)
```

maxNrOfPoints

INTEGER ::= 15

**GA-Polygon** ::= SEQUENCE (SIZE (1..maxNrOfPoints)) OF GA-Polygon-Elements

```
GA-Polygon-Elements ::= SEQUENCE
{
    geographicalCoordinates [1] GeographicalCoordinates,
    ...
}
```

ExtendedLocation ::= CHOICE

spot[1] Spot,circle[2] Circle,region[3] Region,route[4] Route,...

Spot ::= CHOICE

. . .

{

```
{
  gsmLocation [1] GSMLocation,
  postalLocation [2] AddressInformation,
  ...
}
```

Circle ::= SEQUENCE {
 centre
 radius

```
[1] Spot,
[2] HorizontalExtent,
```

```
Region ::= SEQUENCE
{
    cornerMarks [1] SEQUENCE OF Spot,
    ...
}
```

```
Route ::= SEQUENCE
{
    routeMarks [1] SEQUENCE OF Spot,
    width [2] HorizontalExtent OPTIONAL,
    ...
}
```

80

```
HorizontalExtent ::= INTEGER
-- metres
```

```
MaritimeTransport ::= SEQUENCE
{
    shipName
                       [1] UTF8String OPTIONAL,
        -- Registered ship name
                      [2] IA5String (SIZE(10)) OPTIONAL,
    imoNumber
        -- International Maritime Organization (IMO) ship number:
        -- IMO prefix with 7-digit number, e.g. IMO7812345
}
AirTransport ::= SEQUENCE
    iATAAirlineCode
                           [1] IA5String (SIZE(2)) OPTIONAL,
        -- Two-character designation code assigned to the airline
        -- by the International Air Transport Association (IATA)
    iCA00peratorCode
                           [2] IA5String (SIZE(3)) OPTIONAL,
        -- Three-letter designation code assigned to the aircraft operator agency
        -- by the International Civil Aviation Organization (ICAO).
        -- The iCAOOperatorCode should be used only when the aircraft operator does not have
        -- an assigned IATA airline code.
    aircraftRegistration
                           [3] UTF8String OPTIONAL,
         -- Aircraft identification as in the aircraft's certificate of registration
        -- e.g. G-IABC, N99999, F-OAAA
    flightNumber
                           [4] IA5String OPTIONAL,
        -- Flight number assigned by the airline operating the aircraft
 -- General definitions
```

```
-- General definitions
```

# B.4 Schematic view of ASN.1 definitions

#### telephonyRecord

```
telephonySubscriber
   subscriberID
   genericSubscriberInfo
   telephonySubscriberInfo
   subscribedTelephonyServices
    L SubscribedTelephonyServices
        - serviceID
         providerID
         timeSpan
         registeredNumbers
         registeredICCID
         serviceType
         installationAddress
         connectionDate
         iMSI
         carrierPreselect
         lineStatus
         allocatedDeviceIDs
         pUKCode
         pUK2Code
         iMEI
         nationalTelephonySubscriptionInfo
        L paymentDetails
  L nationalTelephonySubscriberInfo
telephonyBillingDetails
   subscriberID
   serviceID
   billingAddress
   billingIdentifier
   billingRecords
      L BillingRecords
        - time
```

place amount currency method nationalTelephonyBillingRecords transactionID transactionStatus L nationalTelephonyBillingDetails telephonyServiceUsage partyInformation L TelephonyPartyInformation partyRole partyNumber subscriberID deviceID locations communicationTime iMST natureOfAddress forwardedTransferredNumber terminatingTransferredNumber emailAddress iMEI detailedLocation nationalTelephonyPartyInformation partyType dialledDigits communicationTime eventInformation L TelephonyEventInformation - time type party location endReason communicationType bearerService smsInformation ringDuration mmsInformation nationalTelephonyServiceUsage telephonyDevice deviceIDType telephonyDeviceID subscriberID nationalTelephonyDevice telephonyNetworkElement telephonyNetworkID cellInformation validity nationalTelephonyNetworkElement

L transmitterDetails

NOTE: This figure should be regarded only as an aid to understanding. In the event of a discrepancy between this figure and the text of the ASN.1 specification the ASN.1 specification is the leading one.

#### Figure B.1: Schematic representations of the major ASN.1 structures for telephony

# Annex C (normative): Service-specific details for asynchronous message services

# C.1 Scope

Asynchronous messaging services cover asynchronous communications involving the intermediate storage of messages. This includes e-mail, webmail but excludes chat, which is synchronous and excludes SMS.

The facilities a user may expect to find are e.g.:

- Post a message to recipient's server.
- Receive messages on own server.
- Retrieve messages from own server.
- Store messages in server (IMAP).

SMS is handled under "telephony services", and is excluded from this annex.

Figure C.1 illustrates the relations between subscribers and message service providers. It also illustrates the operations on message stores, and message transmissions (dotted lines).

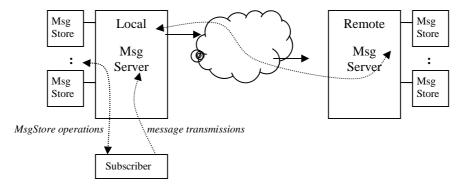


Figure C.1: Schematic overview of message handling

When messages are delivered to a message server, the server will temporarily store that message in a store. At a later time, an authorized subscriber can access the message store, and retrieve the message. Subscribers can perform other operations on message stores, such as deleting or adding messages.

# C.2 Descriptions

# C.2.1 General

This clause describes the fields and parameters of the Asynchronous Message ASN.1 definitions given in clause C.3. This clause should be read in conjunction with the notes in the ASN.1 definitions themselves.

# C.2.2 MsgSubscriber

### C.2.2.0 General

This structure contains the information on the subscriber, and the subscribed services, independent on actual usage.

Field name	Value	M/O (see clause A.1.1)
validity	Time period during which the information given in this structure is or was valid.	О
subscriberID	A unique identifier for this particular subscriber within the CSP.	0
msgStores	Descriptions of the private message stores associated with this subscriber. See clause C.2.4.	О
subscriber	Common information such as name and address is stored the GenericSubscriberInfo structure. This is defined in the service-independent annex A.	0
paymentDetails	Details for payment (e.g. associated bank account, billing method or billing address).	0

Table C.	: MsgSubscribe	r parameters
----------	----------------	--------------

# C.2.2.1 MsgSubscriberID

A unique identifier for subscribers within a CSP. This could be an account name, subscriber number, or any other identification assigned by the CSP.

# C.2.2.2 MsgStore

This structure contains the information on a particular message store, including the addresses associated with this message store.

Field name	Value	M/O (see clause A.1.1)
validity	Time period during which the information given in this structure is or was valid.	0
msgStoreID	A unique identifier for this particular message store within the CSP.	0
aliases	The complete list of all addresses that get delivered into this message store. This may (as a national option) include wildcard addresses (e.g. "@example.com"), meaning that all email to that domain is delivered into the message store.	ο
providerID	A unique identifier of the provider hosting this message store.	0
msgForwardingAddresses	The list of all messaging addresses of the subscriber to which a message delivered to this message store is forwarded.	0
msgStoreSubscriberRelatedIDs	The list of service specific identifiers associated with the message store.	0

#### Table C.2: MsgStore parameters

### C.2.2.3 MsgStoreID

A unique identifier for message stores. This could be a mailbox name, or any other identification used by the CSP's message server.

### C.2.2.4 MsgAddress

A messaging address, i.e. an address to which messages can be sent. In the case of Internet e-mail this will be an IETF RFC 5322-style address [24]. Other messaging systems (e.g. X.400) use their own messaging addresses.

### C.2.2.5 MsgProviderID

A unique identifier for messaging service providers. This could, for example, be the company name, or company registration number.

### C.2.2.6 MsgForwardingAddresses

The list of all messaging addresses of the subscriber to which a message delivered to this message store is forwarded.

### C.2.2.7 MsgStoreSubscriberRelatedIDs

The list of all related identifiers of the subscriber associated with the message store, e.g. a secondary email account or a phone number. These identifiers are typically used to reset the password of the message store.

# C.2.3 MsgServiceUsage

### C.2.3.0 General

This structure contains the information on the activities performed by a subscriber. There are two types of actions: those that manipulate message stores, and the sending of a new message.

### C.2.3.1 MsgTransmission

This structure contains all information on the sending of a message by a subscriber. For some services delivery failures result in a separate error message being returned to the sender. Bounced messages then result into two separate transmissions: the message sent by the subscriber and the error message sent by the remote message server.

Field name	Value	M/O (see clause A.1.1)
dateTime	Date and time when the subscriber submitted the message to the CSP's message server.	0
subscriberID	Unique identifier of the subscriber sending the message.	0
senderAddress	The available address of the sender (see note).	0
recipients	The list of all available recipients of the message (see note).	0
msgStores	List of all local message stores that received a copy of the message. This is both relevant for incoming messages, and for outgoing messages that have a local recipient.	0
deliveryStatus	Result of the transmission from the CSP's message server towards the final destination. Final delivery may pass through a number of intermediate message servers. This field does not indicate the end-to-end delivery status. It indicates the status of the "next hop".	O [24]
protocol	Message transmission protocol used.	0
clientID	IP address of the source of the message transmission.	0
serverID	IP address of the destination of the message transmission.	0
messageID	Unique identifier for the message - for example IETF RFC 5322 [24] message-id header.	0
sourceServerName	Name for the server sending the message (if appropriate).	0
destinationServerName	Name for the server receiving the message (if appropriate).	0
NOTE: Depending on implementation and national discussion, some addresses may not be available, or may not be checked or reliable.		

#### Table C.3: MsgTransmission parameters

# C.2.3.2 MsgStoreOperation

This structure contains all information on the manipulation of a message store by a subscriber.

Field name	Value	M/O (see clause A.1.1)	
dateTime	Date and time when the subscriber performed the indicated operation.	0	
subscriberID	Unique identifier of the subscriber performing the operation.	0	
msgStore	Unique identifier of the message store being manipulated.	0	
operation	Type of manipulation performed by the subscriber.	0	
senderAddress	The available address of the sender (see note).	0	
recipients	List of all the available recipients of the message (see note).	0	
protocol	Message store manipulation protocol.	0	
clientID	IP address of the subscriber who performed the indicated operation.	0	
serverID	IP address of the message server hosting the message store being manipulated.	0	
messageID	Unique identifier for the message - for example IETF RFC 5322 [24] message-id header.	0	
NOTE: Depending checked of	on implementation and national discussion, some addresses may not be av reliable.	ailable, or may not be	

#### Table C.4: MsgStoreOperation parameters

# C.2.4 MsgBillingDetails parameters

### C.2.4.0 General

The MsgBillingDetails structure contains billing information for the message service.

Table C.5: MsgBillin	gDetails parameters
----------------------	---------------------

Field name	Value	M/O (see clause A.1.1)
subscriberID	A unique identifier for a particular subscriber within a CSP.	0
serviceID	A unique identifier within the operator for the service or tariff subscribed to.	0
billingAddress	The billing address for this subscription.	0
billingIdentifier	A unique identifier for billing purposes. The format of this field is for CSPs to determine.	0
billingRecords	A sequence of billing records, one for each payment by the subscriber on this subscription - see clause C.2.4.1.	0
nationalMsgBillingDetails	Defined on a national basis.	0

### C.2.4.1 MsgBillingRecords

Each billing record contains information for a particular payment. The parameters are as follows.

Table C.6	: MsgBillingRecords	parameters
-----------	---------------------	------------

Field name	Value	M/O (see clause A.1.1)
time	Time of the payment.	0
place	Location of the payment.	0
amount	The amount of the payment, in currency specified.	0
currency	Currency of payment, in ISO 4217 [5] format.	0
method	Type of payment (e.g. credit card, top-up voucher). The format of this field is for agreement with the CSP.	0
nationalMsgBillingRecords	Defined on a national basis.	0
msgTransactionID	Unique reference for this transaction/billing record.	0
msgTransactionStatus	Status of the transaction (i.e. "declined", "succeeded", etc.).	0
copyOfBill	The electronic copy of the bill.	0

# C.3 ASN.1 definitions for asynchronous message services

Me	MessageRecord ::= CHOICE		
{	msgSubscriber msgServiceUsage	<pre>[1] MsgSubscriber, [2] MsgServiceUsage,</pre>	
}	, msgBillingDetails	[3] MsgBillingDetails	
		Subscriber Data	
Ms {	g <b>Subscriber</b> ::= SEQUENC Generic informatic asynchronous messa	on on a service subscriber, supplemented with information specific to	

1		
	validity	[1] TimeSpan OPTIONAL,
	subscriberID	[2] MsgSubscriberID OPTIONAL,
	msgStores	[3] SEQUENCE OF MsgStore OPTIONAL,
	message	stores allocated to this subscriber
	subscriber	[4] GenericSubscriberInfo OPTIONAL,
ı	, paymentDetails	[5] PaymentDetails OPTIONAL

MsgSubscriberID ::= OCTET STRING
 -- Unique identifier for this subscriber, e.g. account number

re ::= SEQUENCE	
Location into which messages are temporarily stored. All asynchronous message services by definition require some message store. E.g. in the case of e-mail this will be a mailbox	
lidity	[1] TimeSpan OPTIONAL,
-	[2] MsqStoreID OPTIONAL,
iases	[3] SEQUENCE OF MsgAddress OPTIONAL,
The complete list of all add	resses that get delivered into this message store.
oviderID	[4] MsgProviderID OPTIONAL,
., gForwardingAddresses	[5] SEQUENCE OF MsgAddress OPTIONAL,
gStoreSubscriberRelatedIDs	[6] SEQUENCE OF ContactDetails OPTIONAL
	Location into which messages are definition require some message lidity gStoreID Lases The complete list of all add oviderID gForwardingAddresses

MsgStoreID ::= OCTET STRING

```
-- Unique identifier of the message store. Since not all IDs will necessarily be human
-- readable, a generic byte string is used
```

```
MsgAddress ::= UTF8String
    -- Messaging address, an address to which messages can be sent. In the case of Internet e-mail
    -- this will be an IETF RFC 5322 [24]-style address
    -- NOTE - as of v1.2.1 of ETSI TS 102 657 this field has changed from OCTET STRING to UTF8String
MsgProviderID ::= UTF8String
    -- Unique identifier for a service provider, e.g. company name
    -- NOTE - as of v1.2.1 of ETSI TS 102 657 this field has changed from OCTET STRING to UTF8String
-- Definitions of Message Service Usage
MsgServiceUsage ::= CHOICE
     -- Choice of different types of activities
    -- Manipulation of stored address books is outside the scope
{
   msgTransmission
                       [1] MsgTransmission,
   msgStoreOperation [2] MsgStoreOperation,
MsgTransmission ::= SEQUENCE
    -- Sending of an outgoing message, or reception of an incoming message
{
    dateTime
                           [1] GeneralizedTime OPTIONAL,
    subscriberID
                           [2] MsgSubscriberID OPTIONAL,
    senderAddress
                           [3] MsgAddress OPTIONAL,
                           [4] SEQUENCE OF MsgAddress OPTIONAL,
   recipients
   msgStores
                           [5] SEQUENCE OF MsgStoreID OPTIONAL,
        -- List of all local msgStores that received a copy of the message
        -- For transit messages this field is not used
    deliveryStatus
                          [6] ENUMERATED
       unknown(0),
        succeeded(1),
           -- Delivery might still fail at a subsequent mail server
       failed(2),
           -- E.g. when mailbox quota exceeded (mailbox full)
        retried(3),
            - Deferred and retried at a later time
    } OPTIONAL,
    protocol
                           [7] ENUMERATED
       smtp(0),
       x400(1),
    } OPTIONAL,
    clientID
                           [8] IPAddress OPTIONAL,
    serverID
                           [9] IPAddress OPTIONAL,
    . . . ,
    messageID
                          [10] MessageID OPTIONAL,
    sourceServerName
                           [11] UTF8String OPTIONAL,
    destinationServerName [12] UTF8String OPTIONAL
MsgStoreOperation ::= SEQUENCE
    -- Manipulation of a message store.
{
    dateTime
                   [1] GeneralizedTime OPTIONAL,
                 [2] MsgSubscriberID OPTIONAL,
    subscriberID
   msgStore
                   [3] MsgStoreID OPTIONAL,
```

87

dateTime [1] GeneralizedTime OPTIONAL, subscriberID [2] MsgSubscriberID OPTIONAL, msgStore [3] MsgStoreID OPTIONAL, operation [4] ENUMERATED { connect(0), -- Successful authorization for access to msgStore disconnect(1), retrieveMsg(2), -- Viewing msg using a webmail client is also considered retrieval partialretrieveMsg(3), -- E.g. the TOP command in POP3 deleteMsg(4), addMsg(5), -- E.g. the APPEND command in IMAP ...,

```
editMsg(6)
} OPTIONAL,
senderAddress [5] MsgAddress OPTIONAL,
   -- For Internet email, use the From address in the mail headers
              [6] SEQUENCE OF MsgAddress OPTIONAL,
recipients
   -- For Internet email, use the To, CC, and BCC addresses in the mail headers
            [7] ENUMERATED
protocol
{
    pop(0),
    imap(1),
   webmail(2)
} OPTIONAL,
clientID
               [8] IPAddress OPTIONAL,
serverID
               [9] IPAddress OPTIONAL,
. . . .
               [10] MessageID OPTIONAL
messageID
```

```
MessageID ::= UTF8String
-- Unique identifier for this message, e.g IETF RFC 5322 [24] header
```

-- Definitions of Billing Data

```
MsgBillingDetails ::= SEQUENCE
{
    subscriberID
                               [1] MsgSubscriberID OPTIONAL,
    serviceID
                               [2] UTF8String OPTIONAL,
                               [3] ContactDetails OPTIONAL,
   billingAddress
   billingIdentifier
                              [4] MsgBillingIdentifier OPTIONAL,
   billingRecords
                               [5] SEQUENCE OF MsgBillingRecords OPTIONAL,
   nationalMsgBillingDetails [6] NationalMsgBillingDetails OPTIONAL,
        -- To be defined on a national basis
       -- Only to be used in case the present document cannot fulfil the national requirements
    copyOfBill
                               [7] SEQUENCE OF File OPTIONAL
```

NationalMsgBillingDetails ::= SEQUENCE {

}

```
countryCode [1] UTF8String (SIZE (2)),
        -- see comment in NationalRequestParameters
...
```

```
MsgBillingIdentifier ::= OCTET STRING
    -- Used to correlate billing information
    -- useful if the bill-payer is not the subscriber, e.g. company mobiles
MsgBillingRecords ::= SEQUENCE
{
    time
                                [1] GeneralizedTime OPTIONAL,
                                [2] UTF8String OPTIONAL,
   place
                                [3] REAL OPTIONAL,
    amount
    currency
                                [4] UTF8String (SIZE(3)) OPTIONAL,
        -- as per ISO 4217 [5]
    method
                                [5] UTF8String OPTIONAL,
       -- i.e. credit card etc.
    nationalMsgBillingRecords [6] NationalMsgBillingRecords OPTIONAL,
        -- To be defined on a national basis
        -- Only to be used in case the present document cannot fulfil the national requirements
   msgTransactionID
                                [7] UTF8String OPTIONAL,
        -- Unique reference for this transaction/billing record
```

```
-- Details to be defined on a national basis
mgsTransactionStatus [8] UTF8String OPTIONAL
```

```
-- Status of the transaction (i.e. "declined", "succeeded" etc.)
```

```
-- Details to be defined on a national bases
```

```
NationalMsgBillingRecords ::= SEQUENCE
{
    countryCode [1] UTF8String (SIZE (2)),
        -- see comment in NationalRequestParameters
    ...
```

C.4 Schematic view of ASN.1 definitions

#### MessageRecord

msgSubscriber validity subscriberID msgStores L MsgStore validity msgStoreID aliases providerID msgForwardingAddresses msgStoreSubscriberRelatedIDs subscriber paymentDetails msgServiceUsage msgTransmission dateTime susbcriberID senderAddress recipients msqStores deliveryStatus protocol clientID serverID messageID sourceServerName destinationServerName msgStoreOperation dateTtime subscriberID msgStore operation senderAddress recipients protocol clientID serverID messageID msgBillingDetails subscriberID serviceID billingAddress billingIdentifier billingRecords L MsgBillingRecords - time place amount currency method nationalMsgBillingRecords msgTransactionStatus msgTransactionID L nationalMsgBillingDetails

NOTE: This figure should be regarded only as an aid to understanding. In the event of a discrepancy between this figure and the text of the ASN.1 specification the ASN.1 specification is the leading one.

Figure C.2: Schematic representations of the major ASN.1 structures for asynchronous messaging

# Annex D (normative): Service-specific details for synchronous multi-media services

# D.1 Scope

Synchronous multimedia services covers those services offering the facilities listed below. It covers services that provides VoIP and MoIP functionality. Carrier class VoIP could also be covered by annex B if no IP layer information is needed.

A user may expect a service that offers the capability e.g. to:

- Initiate communication set up.
- Accept communication set up.
- Conduct communication with one or more other parties.
- Cancel communication.
- Use a basic set of value-added services.

NOTE: Multimedia services cover services provided via IMS ETSI TS 123 228 [25].

# D.2 Multimedia fields

# D.2.1 General

This clause describes the fields and parameters of the Multimedia ASN.1 definitions given in clause D.3. This clause should be read in conjunction with the notes in the ASN.1 definitions themselves and the definitions in clauses A.1.1 and B.3.

# D.2.2 Multimedia Subscriber

### D.2.2.0 General

This structure contains the information on the subscriber, and the subscribed services, independent of actual usage.

Field name	Value	M/O (see clause A.1.1)
subscriberID	A unique identifier for this particular subscriber within the CSP.	0
genericSubscriberInfo	General personal information defined in annex A.	0
multimediaSubscriberInfo	Service specific information about the subscriber.	0
subscribedMultimediaServices	List of services details that a subscriber (or account) may have.	0
multimediaServiceRegistrationInfo	Information on registration activity.	0

#### Table D.1: MultimediaSubscriber parameters

### D.2.2.1 subscriberID

subscriberID is a unique identifier for a particular subscriber within a CSP, for example an account number. The format and content of this field is for CSPs to determine. The only requirement is that the subscriber ID is unique for each subscriber within the CSP.

### D.2.2.2 genericSubscriberInfo

Common information such as name and address is stored in the genericSubscriberInfo structure. This is defined in the service-independent annex A.

### D.2.2.3 multimediaSubscriberInfo

Information about the subscriber which is specific to multimedia services is contained in the multimediaSubscriberInfo structure. This is for further study.

#### D.2.2.4 subscribedMultimediaServices

#### D.2.2.4.1 Description

There shall be a subscribedMultimediaServices structure for each subscription the subscriber holds. The parameters are as follows.

Field name	Value	M/O (see clause A.1.1)
serviceID	A unique identifier within the operator for the service or tariff subscribed to.	О
providerID	A unique identifier for the service provider. The format of this field is to be determined by national agreement.	0
timeSpan	Time over which the subscription was held. If the subscription is active, the endTime shall not be populated.	0
registeredIdentifiers	The multimedia identifiers(s) assigned to the subscriber as part of this subscription, if applicable.	0
registeredICCID	Integrated Circuit Card ID (ICCID) number of the subscriber, in ASCII format. When a subscription has several ICCID and IMSI the parameter registeredICCIDs shall be used.	0
serviceType	The type of service subscribed to.	0
installationAddress	The installation address for the subscriber's equipment, if applicable.	0
connectionDate	Date that the subscription was actually connected (may be different to the start of the subscription).	0
iMSI	IMSI associated with the subscriber.	0
carrierPreselect	Flag to indicate that the subscriber has carrier preselect active.	0
lineStatus	CSP-specific description of current line or subscription status e.g. "Active", "Suspended", etc.	0
nationalMultimediaServices	Defined on a national basis.	0
paymentDetails	Details for payment (e.g. associated bank account, billing method or billing address).	0
deliveryAddress	The delivery address for equipment, if applicable.	0
resellerAddress	The address of the reseller or dealer, if applicable.	0
otherAddresses	Used if there are addresses for the subscription which do not fit into the other categories.	0
orderTime	Time when the subscribed service was ordered by user.	0
iMEIs	IMEIs associated with the user's subscription.	0
registeredICCIDs	Integrated Circuit Card IDs numbers in case of Multi-SIM subscription.	0
privateUserIdentities	One or several Private User Identities (IMPI) of the IP Multimedia Subsystem subscription.	0
allocatedDeviceIDs	List of all known devices allocated to this user for this subscription. The user may use other devices in addition (or instead of) these devices.	0
paymentTransactions	A sequence of billing records, one for each payment by the subscriber on this subscription - see clause D.2.3.3.	0

#### Table D.2: SubscribedMultimediaServices parameters

### D.2.2.5 multimediaServiceRegistrationInfo

multimediaServiceRegistrationInfo contains data concerning context of the registration. The format and content of the subordinate fields is for CSPs to determine. This structure contains the registration information.

Table D.2A: MultimediaServiceReg	gistrationInfo parameters
----------------------------------	---------------------------

Field name	Value	M/O (see clause A.1.1)
emailAddress	Email address associated with account	0
languageAtRegistration	Language selected for account	0
accountCreationTime	Time of creation	0
accountCreationIP	IP associated with account	0
accountCreationCountry	Country associated with account	0
clientPlatformType	Platform associated with account	0
clientVersion	Version of platform	0

# D.2.3 MultimediaBillingDetails

### D.2.3.1 MultimediaBillingDetails

The MultimediaBillingDetails structure gives information about the subscribers billing history for a particular subscription. The parameters are as follows.

Field name	Value	M/O (see clause A.1.1)
subscriberID	A unique identifier for a particular subscriber within a CSP.	О
serviceID	A unique identifier within the operator for the service or tariff subscribed to.	0
billingAddress	The billing address for this subscription.	0
multimediaBillingAddress	The billing address for a multimedia subscription. See clause D.2.3.2.	О
billingIdentifier	A unique identifier for billing purposes. The format of this field is for CSPs to determine.	0
billingRecords	A sequence of billing records, one for each payment by the subscriber on this subscription - see clause D.2.3.3.	0
nationalMultimediaBillingDetails	Defined on a national basis.	0

#### Table D.3: MultimediaBillingDetails parameters

# D.2.3.2 MultimediaBillingAddress

The billing address contains postal information for a particular payment. The parameters are as follows.

#### Table D.3A: MultimedaBillingAddress parameters

Field name	Value	M/O (see clause A.1.1)
addressSuppliedTime	Address submission time	0
Name	Name of account holder	0
Address	Address of account holder	0

### D.2.3.3 MultimediaBillingRecords

Each billing record contains information for a particular payment. The parameters are as follows.

#### Table D.4: MultimedaBillingRecords parameters

Field name	Value	M/O (see clause A.1.1)
Time	Time of the payment.	0
Place	Location of the payment.	0
Amount	The amount of the payment, in currency specified.	0
Currency	Currency of payment, in ISO 4217 [5] format.	0
Method	Type of payment (e.g. credit card, top-up voucher). The format of this field is for agreement with the CSP.	0
nationalMultimediaBillingRecords	Defined on a national basis.	0
multimediaTransactionID	Unique identifier for the billing transaction.	0
multimediaTransactionStatus	Status of the billing transaction.	0
copyOfBill	The electronic copy of the bill.	0

# D.2.4 Multimedia ServiceUsage

### D.2.4.1 Parameters

The MultimediaServiceUsage structure is used for service usage information, such as call data records. The parameters are as follows.

Field name	Value	M/O (see clause A.1.1)
partyInformation	A list of partyInformation structures (see clause D.2.4.2).	0
communicationTime	Total time for this service usage. Not that the time of involvement of individual parties may be shorter (see clause D.2.4.2).	0
reasonCause	Cause code for end of call, e.g. encoded SIP Reason Cause codes.	0
communicationType	Type of bearer service used in the session.	0
bearerService	The bearer service for the communication.	0
qualityOfService	The quality of service parameter for the communication.	0
ringDuration	Ring duration, given in seconds for VoIP.	0
callID	Identifier of the retained call data, e.g. SIP calIID, for correlating data from different DR sources in CSP.	0
originalCallID	Identifier of the retained call data before any modification made by the node and usable to correlate data by different DR sources in CSP.	0
callState	State reached by the session with reference to the called subscriber connection, e.g. b not reached, b alerted, b answered.	0
answerTime	Date and time when the communication has been answered by the called party in case of sessions.	0
contentType	List of the media type of the message body, e.g. application/sdp, text/html.	О
mediaComponents	List of media component changes during the session.	0
imsInformation	IMS-specific information.	0
nationalMultimediaServiceUsage	Defined on a national basis.	0
serviceID	A unique identifier within the operator for the service or tariff.	0
providerID	A unique identifier for the service provider. The format of this field is to be determined by national agreement.	0
cdrNumber	Identifier for record - Format of value defined by CSP.	0
clientIP	IP of client at time of service usage.	0
relayIP	IP of relay - Multimedia service provider infrastructure seen as originating or terminating the call.	0
vmLength	Voice mail length given as an integer in seconds.	0
reason	Reason description: text description to explain reasonCause (see above).	0
smsInformation	SMS information for the service usage, if applicable.	0
mmsInformation	MMS information for service usage, if applicable.	0

#### Table D.5: MultimediaServiceUsage parameters

# D.2.4.2 PartyInformation

A PartyInformation structure is filled in for each party involved in the communication. The parameters are as follows.

Field name	Value	M/O (see clause A.1.1)
partyRole	Role for this party (e.g. called, calling).	0
partyIdentity	Identifier for this party. URI is used in case of IMS service.	0
subscriberID	Subscriber identifier, unique identifier for subscriber (see clause D.2.2.1).	0
communicationTime	Time that this party was involved in the communication, if this was a multiparty communication. Shall be omitted if it is the same as the time of the whole service usage (see clause D.2.4.1).	0
iMSI	IMSI associated with the party, if available.	0
natureOfAddress	Nature of the address - may be "International number", "national number" or "subscriber number".	0
uRI	URI of the party.	0
partyNumber	E.164 number associated to party.	0
naAssignedAddress	Address used by the subscriber's client for the connection.	0
forwardedTransferredIdentifier	Forwarded Identifier if communication was transferred.	0
terminatingTransferredIdentifier	Terminating identifier if communication was transferred.	0
nationalMultimediaPartyInformation	Defined on a national basis.	0
userAgent	User agent field, e.g. SIP user agent, see IETF RFC 3261 [26].	0
octetsUploaded	Number of uploaded octets.	0
octetsDownloaded	Number of downloaded octets.	0
accessNetworkInformation	The network-provided and user equipment (UE) provided access-type, access-class and cell information of the party from the content of the P-Access-Network-Info field as specified in ETSI TS 124 229 [39], these fields shall only be populated when they can be extracted. In addition the location and time of the access may also be provided. In any case the complete content of the P-Access- Network-Info header field shall be provided in the paniHeaderContent parameter.	O
privateUserIdentity	Private User Identity (IMPI) associated with the party, if available.	0
iMEI	IMEI associated with the party, if available.	0

#### Table D.6: PartyInformation parameters

### D.2.4.3 IMSInformation

This ImsInformation structure is used for service usage information in case of IMS service; the parameters are as follows.

Field name	Value	M/O (see clause A.1.1)
service	Type of IMS service used by subscriber, e.g. session, message, refer.	0
	Specification on the role of the Data Retention Source in the reported communication, e.g. originating, terminating, proxy, b2bus.	0
serviceInfo	List of service-specific data.	0

#### Table D.7: IMSInformation parameters

### D.2.4.4 MediaComponents

This structure contains the information on media components.

Field name	Value	M/O (see clause A.1.1)
time	Time when this media component has been processed.	О
mediaName	Media component name (from "m=" line in SDP data).	0
mediaDescription	Media component description (from "attribute-line" content in SDP data).	0
mediaInitiator	Media component initiator, i.e. called Party, calling Party.	0
accessCorrelationID	Correlation identifier for the access used for SIP usage.	0
nationalMultimediaMediaComponent	Defined on a national bases.	0

### D.2.5 MultimediaDevice

### D.2.5.1 General

The MultimediaDevice structure is used to describe devices such as mobile handsets.

Table D.9:	MultimediaDevice	parameters
------------	------------------	------------

Field name	Value	M/O (see clause A.1.1)
deviceIDType	Indicates the type of identifier used in MultimediaDeviceID, e.g. IMEI. (See ASN.1 for permissible types).	О
multimediaDeviceID	Unique identifier for the multimedia device. If this identifier happens to have a particular format (e.g. IMEI), then this may be indicated using deviceIDType.	0
subscriberID	Identity of a known user of this equipment. This identity may be registered in cases where the provider has supplied the user with a device. It may also be recorded ad-hoc based on service usage data, depending on national legislation.	0

# D.3 ASN.1 definitions for Multimedia

Mu: {	<pre>ltimediaRecord ::= CHOICE</pre>	
,	multimediaSubscriber multimediaBillingDetails multimediaServiceUsage	<ul><li>[1] MultimediaSubscriber,</li><li>[2] MultimediaBillingDetails,</li><li>[3] MultimediaServiceUsage,</li></ul>
}	, multimediaDevice	[4] MultimediaDevice

-- Definitions of Subscriber Data

MultimediaSubscriber ::= SEQUENCE

```
{
    subscriberID [1] MultimediaSubscriberID OPTIONAL,
    -- unique identifier for this subscriber, e.g. account number
    genericSubscriberInfo [2] GenericSubscriberInfo OPTIONAL,
        -- generic personal information about this subscriber
    multimediaSubscriberInfo [3] MultimediaSubscriberInfo OPTIONAL,
        -- service-specific information about this subscriber
```

```
subscribedMultimediaServices
                                  [4] SEQUENCE OF SubscribedMultimediaServices OPTIONAL,
      - a subscriber (or account) may have more than one service listed against them
multimediaServiceRegistrationInfo [5] MultimediaServiceRegistrationInfo OPTIONAL
```

```
MultimediaSubscriberInfo ::= SEQUENCE
```

```
nationalMultimediaSubscriberInfo
                                   [1] NationalMultimediaSubscriberInfo OPTIONAL,
. . .
```

MultimediaSubscriberID ::= UTF8String -- unique identifier for this subscriber, e.g. account number

```
MultimediaServiceRegistrationInfo ::= SEQUENCE
{
                               [1] UTF8String OPTIONAL,
    emailAddress
       -- subscriber email address in IETF RFC 5322 [24] format
    languageAtRegistration [2] UTF8String OPTIONAL,
        -- subscriber language as in ISO 639-1 [40]
    accountCreationTime [3] GeneralizedTime OPTIONAL, -- start time of account
                               [4] IPAddress OPTIONAL, -- subscriber IP at creation
    accountCreationIP
                              [5] UTF8String (SIZE (2)) OPTIONAL,
    accountCreationCountry
        -- subscriber country as specified in ISO 3166-1 [4]
    clientPlatformType
                              [6] UTF8String OPTIONAL, -- subscriber platform
                               [7] UTF8String OPTIONAL, -- subscriber platform version
    clientVersion
```

ł

```
SubscribedMultimediaServices ::= SEQUENCE
   serviceID
                                [1] UTF8String OPTIONAL,
       -- Unique identifier for this service within the operator
                               [2] UTF8String OPTIONAL,
   providerID
        -- Unique identifier for the service provider
                                [3] TimeSpan OPTIONAL,
   timeSpan
       -- Start and end data, if applicable, of the subscription
   registeredIdentifiers
                               [4] SEQUENCE OF PartyIdentity OPTIONAL,
        -- The set of identifiers registered for this service
                               [5] UTF8String OPTIONAL,
   registeredICCID
                               [6] MultimediaServiceType OPTIONAL,
   serviceType
   installationAddress
                              [7] AddressInformation OPTIONAL,
        -- installation address, if different from the registered address
                             [8] GeneralizedTime OPTIONAL,
   connectionDate
        -- Date the subscriber was actually connected
        -- (May differ from the start of subscription)
   iMSI
                                [9] IMSI OPTIONAL,
   carrierPreselect
                                [10] BOOLEAN OPTIONAL,
                                [11] UTF8String OPTIONAL,
   lineStatus
        -- CSP-specific description of current line status,
        -- e.g. "Active", "Ceased", etc.
   nationalMultimediaServices [12] NationalMultimediaServices OPTIONAL,
        -- national extension
   paymentDetails
                               [13] PaymentDetails OPTIONAL,
   subscriptionType
                               [14] SubscriptionType OPTIONAL,
        -- Describes the nature of the subscription
   delivervAddress
                                [15] AddressInformation OPTIONAL,
   resellerAddress
                                [16] AddressInformation OPTIONAL
   otherAddresses
                                [17] SEQUENCE OF OtherAddress OPTIONAL,
   multimediaServiceType
                                [18] UTF8String OPTIONAL,
       -- Service name used by the service provider which may be proprietary
   orderTime
                                [19] GeneralizedTime OPTIONAL,
        -- Time when the subscribed service was ordered by the user
                                [20] SEQUENCE OF IMEI OPTIONAL,
   iMEIs
   registeredICCIDs
                                [21] SEQUENCE OF ICCIDINTO OPTIONAL,
                                [22] SEQUENCE OF IMPI OPTIONAL,
   privateUserIdentities
   allocatedDeviceIDs
                               [23] SEQUENCE OF MultimediaDeviceID OPTIONAL,
                               [24] SEQUENCE OF MultimediaBillingRecords OPTIONAL
   paymentTransactions
```

```
MultimediaServiceType ::= ENUMERATED
{
    private(0),
    privatePABX(1),
    publicPayphone(2),
    geographicalfixed(3),
    geographicalindependent(4),
    ...
```

IMPI ::= UTF8String

-- Private User Identity of the IP Multimedia Subsystem subscription

-- Definitions of Service Usage Data

# MultimediaServiceUsage ::= SEQUENCE {

```
partyInformation
                                [1] SEQUENCE OF MultimediaPartyInformation OPTIONAL,
    -- This parameter provides the concerned party (Originating, Terminating or
    -- forwarded party), the identity(ies) of the party and all the information
    -- provided by the party
communicationTime
                                [2] TimeSpan OPTIONAL,
    -- Time and duration of the communication
                                [3] INTEGER OPTIONAL,
reasonCause
    -- cause code for call termination e.g. SIP Reason code
communicationType
                                [4] MultimediaCommunicationType OPTIONAL,
bearerService
                                [5] MultimediaBearerService OPTIONAL,
qualityOfService
                                [6] QualityOfService OPTIONAL,
                                [7] INTEGER OPTIONAL,
ringDuration
                                [8] MultimediaCallID OPTIONAL,
callID
originalCallID
                                [9] MultimediaCallID OPTIONAL,
callState
                                [10] ENUMERATED
    bNotReached(1),
    bAlert(2)
    bAnswered(3),
} OPTIONAL,
answerTime
                                [11] GeneralizedTime OPTIONAL,
contentType
                                [12] SEQUENCE OF UTF8String OPTIONAL,
mediaComponents
                                [13] SEQUENCE OF MediaComponent OPTIONAL,
                                [14] ImsInformation OPTIONAL,
imsInformation
nationalMultimediaServiceUsage
                                [15] NationalMultimediaServiceUsage OPTIONAL,
serviceID
                                [16] UTF8String OPTIONAL,
                                [17] UTF8String OPTIONAL,
providerID
cdrNumber
                                [18] UTF8String OPTIONAL, -- as per CSP defined format
clientIP
                                [19] IPAddress OPTIONAL,
relayIP
                                [20] IPAddress OPTIONAL,
vmLength
                                [21] INTEGER OPTIONAL, -- number of seconds
                                [22] UTF8String OPTIONAL,
reason
smsInformation
                                [23] SmsInformation OPTIONAL,
mmsInformation
                                [24] MmsInformation OPTIONAL
```

MultimediaPartyInformation ::= SEQUENCE	
{	
partyRole	<ol> <li>MultimediaPartyRole OPTIONAL,</li> </ol>
partyIdentity	[2] PartyIdentity OPTIONAL,
subscriberID	[3] MultimediaSubscriberID OPTIONAL,
communicationTime	[4] TimeSpan OPTIONAL,
Time and duration of the com	munication
imsi	[6] IMSI OPTIONAL,
natureOfAddress	[7] UTF8String OPTIONAL,
<ul> <li>Nature of address indicator,</li> </ul>	e.g. "National", "International"
uRI	[8] UTF8String OPTIONAL,
partyNumber	[9] PartyNumber OPTIONAL,
naAssignedAddress	<pre>[10] NAAssignedAddress OPTIONAL,</pre>
forwardedTransferredIdentifier	[11] PartyIdentity OPTIONAL,
terminating Transferred Identifier	<pre>[12] PartyIdentity OPTIONAL,</pre>
nationalMultimediaPartyInformation	[13] NationalMultimediaPartyInformation OPTIONAL,
· · · · /	
userAgent	[14] UTF8String OPTIONAL,
e.g. SIP User-Agent field (s	ee IETF RFC 3261 [26])
octetsUploaded	[15] INTEGER OPTIONAL,
octetsDownloaded	[16] INTEGER OPTIONAL,
accessNetworkInformation	[17] SEQUENCE OF AccessNetworkInfo OPTIONAL,
privateUserIdentity	[18] IMPI OPTIONAL,
iMEI	[19] IMEI OPTIONAL

MultimediaCallID ::= UTF8String

```
MultimediaCommunicationType ::= ENUMERATED {
    multimediaFixed(0),
    multimediaWireless(1),
    multimediaNetworkIndependent(2),
    ...,
    telephonyFixed(3),
    telephonyWireless(4),
    sMS(5),
    mMS(6)
}
```

```
MultimediaPartyRole ::= ENUMERATED
{
    calling(0),
    called(1),
    calledAssertedIdentity(2),
    calledApplicationServer(3),
    originalCalled(4),
    redirecting(5),
    multimediaNetworkIndependent(6),
    directory(7),
    broadcastReceiver(8),
    broadcastSender(9),
    originalCalling(10),
    forwarded-to-Party(11),
    connected(12),
    userProvidedCalling(13),
    roaming(14),
    translated(15),
    singlePersonalNumber(16),
    smsOriginator(17),
    smsRecipient(18),
    smsOriginatorTrn(19),
    smsRecipientTrn(20),
    mmsOriginator(21),
    mmsRecipient(22),
mmsOriginatorTrn(23),
    mmsRecipientTrn(24)
```

```
MultimediaBearerService ::= ENUMERATED
{
    speech(0),
    data(1),
    fax(2),
    video(3),
    emergencyCall(4),
    ...
```

```
ImsInformation ::= SEQUENCE
```

```
{
                      [1] ENUMERATED
   service
   {
       session(1),
       message(2),
       refer(3),
   } OPTIONAL,
   roleOfNode
                      [2] ENUMERATED
   {
       originating(1),
       terminating(2),
       proxy(3),
       b2bua(4),
   } OPTIONAL,
   serviceInfo
                      [4] SEQUENCE OF ImsServiceInfo OPTIONAL,
    . . .
```

ImsServiceInfo ::= SEQUENCE

ł

```
serviceData [1] OCTET STRING OPTIONAL,
    -- service data
serviceType [2] INTEGER OPTIONAL,
    -- service type
...
```

MediaComponent ::= SEQUENCE
{
 time

```
time[1] GeneralizedTime OPTIONAL,mediaName[2] UTF8String OPTIONAL,mediaDescription[3] UTF8String OPTIONAL,mediaInitiator[4] PartyIdentity OPTIONAL,accessCorrelationID[5] OCTET STRING OPTIONAL,nationalMultimediaMediaComponent[6] NationalMultimediaMediaComponent OPTIONAL,
```

AccessNetworkInfo ::= CHOICE {
 paniHeaderInfo [1] PaniHeaderInfo,
 ...

```
PaniHeaderInfo ::= SEQUENCE
{
                       [1] OCTET STRING OPTIONAL,
    accessType
        -- ASCII string '3GPP-E-UTRAN-TDD', 'IEEE-802.11'... : see ETSI TS 124 229 [39]
       -- clause 7.2A.4
    accessClass
                      [2] OCTET STRING OPTIONAL,
        -- ASCII string '3GPP-UTRAN', '3GPP-E-UTRAN',... : see ETSI TS 124 229 [39] clause 7.2A.4
                      [3] NULL OPTIONAL,
   networkProvided
        -- present if provided by the network
   paniLocation
                       [4] Location OPTIONAL,
        -- Cell-ID and location information if available
   paniTime
                       [5] GeneralizedTime OPTIONAL,
       -- indicates the time when the location was reported at the start of the session,
        -- or during or at the end of the session if the location is retained for the event
    paniHeaderContent [6] OCTET STRING OPTIONAL
        -- Complete content of the P-Access-Network-Info header field
```

```
-- Definitions of Billing Data
MultimediaBillingDetails ::= SEQUENCE
   subscriberID
                                       [1] MultimediaSubscriberID OPTIONAL,
   serviceID
                                      [2] UTF8String OPTIONAL,
   billingAddress
                                       [3] ContactDetails OPTIONAL,
   billingIdentifier
                                       [4] MultimediaBillingIdentifier OPTIONAL,
                                      [5] SEQUENCE OF MultimediaBillingRecords OPTIONAL,
   billingRecords
   nationalMultimediaBillingDetails
                                      [6] NationalMultimediaBillingDetails OPTIONAL,
        -- To be defined on a national basis
       -- Only to be used in case the present document cannot fulfil the national requirements
   multimediaBillingAddress
                                       [7] MultimediaBillingAddress OPTIONAL,
   copyOfBill
                                      [8] SEQUENCE OF File OPTIONAL
MultimediaBillingAddress ::= SEQUENCE
ł
   addressSuppliedTime
                         [1] GeneralizedTime OPTIONAL,
   name
                               [2] PersonName OPTIONAL,
   address
                               [3] AddressInformation OPTIONAL,
    . . .
NationalMultimediaBillingDetails ::= SEQUENCE
                  [1] UTF8String (SIZE (2)),
   countryCode
       -- see comment in NationalRequestParameters
MultimediaBillingIdentifier ::= OCTET STRING
    -- Used to correlate billing information
   -- useful if the bill-payer is not the subscriber, e.g. company mobiles
MultimediaBillingRecords ::= SEQUENCE
{
   time
                                       [1] GeneralizedTime OPTIONAL,
   place
                                       [2] UTF8String OPTIONAL,
                                       [3] REAL OPTIONAL,
   amount
                                       [4] UTF8String (SIZE(3)) OPTIONAL,
   currency
       -- as per ISO 4217 [5]
   method
                                      [5] UTF8String OPTIONAL,
       -- i.e. credit card etc.
   nationalMultimediaBillingRecords
                                     [6] NationalMultimediaBillingRecords OPTIONAL,
       -- To be defined on a national basis
       -- Only to be used in case the present document cannot fulfil the national requirements
                                      [7] UTF8String OPTIONAL,
   multimediaTransactionID
        -- Unique reference for this transaction/billing record
        -- Details to be defined on a national basis
   multimediaTransactionStatus
                                     [8] UTF8String OPTIONAL
        -- Status of the transaction (i.e. "declined", "succeeded", etc.)
       -- Details to be defined on a national bases
NationalMultimediaBillingRecords ::= SEQUENCE
{
                  [1] UTF8String (SIZE (2)),
   countryCode
      -- see comment in NationalRequestParameters
```

101

```
PartyIdentity ::= UTF8String
    -- E.164 address of the party in international format, or
    -- SIP URI or TEL URI representing E.164
```

QualityOfService ::= UTF8String -- Free text description of the invoked quality of service

102

```
NationalMultimediaSubscriberInfo ::= SEQUENCE
```

```
countryCode [1] UTF8String (SIZE (2)),
        -- see comment in NationalRequestParameters
...
```

```
NationalMultimediaServices ::= SEQUENCE
```

{

}

{

{

{

{

```
NationalMultimediaServiceUsage ::= SEQUENCE
```

```
countryCode [1] UTF8String (SIZE (2)),
     -- see comment in NationalRequestParameters
...
```

```
NationalMultimediaPartyInformation ::= SEQUENCE
```

```
countryCode [1] UTF8String (SIZE (2)),
          -- see comment in NationalRequestParameters
...
```

```
NationalMultimediaMediaComponent ::= SEQUENCE
```

```
MultimediaDevice ::= SEQUENCE
{
    deviceIDType
                                    [1] ENUMERATED
       -- Type of identifier for telephony device
    {
       unknown(0),
        imei(1),
       macAddress(2),
    } OPTIONAL.
   multimediaDeviceID
                                   [2] MultimediaDeviceID OPTIONAL,
        -- Unique identifier for this device according to type of identifier
    subscriberID
                                   [3] MultimediaSubscriberID OPTIONAL,
       -- Identifier for a known user of this equipment.
        -- Usage of this parameter is subject to national legislation.
   nationalMultimediaDevice
                                   [4] NationalMultimediaDevice OPTIONAL,
       -- To be defined on a national basis
        -- Only to be used in case the present document cannot fulfil the national requirements
    . . .
```

NationalMultimediaDevice ::= SEQUENCE

```
{
    countryCode [1] UTF8String (SIZE (2)),
        -- see comment in NationalRequestParameters
    ...
}
```

```
MultimediaDeviceID ::= OCTET STRING
    -- A unique identifier for the multimedia device. For example, the IMEI number
    -- of a mobile handset
```

# Schematic view of ASN.1 definitions

D.4 multimediaRecord multimediaSubscriber subscriberID genericSubscriberInfo multimediaSubscriberInfo subscribedMultimediaServices L SubscribedMultimediaServices serviceID providerID timeSpan registeredIdentifiers registeredICCID serviceType installationAddress connectionDate iMSI carrierPreselect lineStatus nationalMultimediaServices paymentDetails orderTime iMEIs registeredICCIDs privateUserIdentity multimediaServiceRegistrationInfo emailAddress languageAtRegistration accountCreationTime accountCreationIP accountCreationCountry clientPlatformType clientVersion multimediaBillingDetails subscriberID serviceID billingAddress billingIdentifier billingRecords L MultimediaBillingRecords - time place amount. currency method - nationalMultimediaBillingRecords • multimediaTransactionID L multimediaTransactionStatus nationalMultimediaBillingDetails MultimediaBillingAddress - addressSuppliedTime name address multimediaServiceUsage partyInformation L MultimediaPartyInformation - partyRole partyIdentity subscriberID communicationTime iMSI natureOfAddress uRI partyNumber naAssignedAddress  ${\it forwarded } Transferred {\tt Identifier}$ terminatingTransferredIdentifier nationalMultimediaPartyInformation userAgents octetsUploaded octetsDownloaded accessNetworkInformation privateUserIdentity
iMEI

reasonCause

communicationTime

communicationType bearerService qualityOfService ringDuration callID originalCallID callState answerTime contentType mediaComponents - time mediaName mediaDescription mediaInitiator accessCorrelationID l nationalMultimediaMediaComponent imsInformation nationalMultimediaServiceUsage serviceID providerID cdrNumber clientIP relayIP vmLength reason smsInformation mmsInformation L multimediaDevice - deviceIDType multimediaDeviceID subscriberID nationalMultimediaDevice

NOTE: This figure should be regarded only as an aid to understanding. In the event of a discrepancy between this figure and the text of the ASN.1 specification the ASN.1 specification is the leading one.

Figure D.1: Schematic representations of the major ASN.1 structures for multimedia services

# Annex E (normative): Service-specific details for network access services

# E.1 Scope

Network access services cover the services offering a capability to access public data networks (typically the internet), including GPRS/UMTS-PS/EPS/5GS.

Network access is typically provided by ISPs, possibly through an intermediate access provider, such as Cable-TV or ADSL. This may be taken as a generic capability to access public networks with a variety of protocols, but in current practice only Internet access would be of interest for data retention.

User facilities are:

• Access to the Internet, after some sort of authentication.

# E.2 Descriptions

# E.2.1 General

This clause describes the fields and parameters of the Network Access ASN.1 definitions given in clause E.3. This clause should be read in conjunction with the notes in the ASN.1 definitions themselves.

# E.2.2 NASubscriber

This structure contains the information on the subscriber, and the subscribed services, independent of actual usage.

Field name	Value	M/O (see clause A.1.1)
validity	Time period during which the information given in this structure is or was valid.	0
subscriberID	A unique identifier for this particular subscriber within the CSP.	0
naSubscriptions	List of all known services subscribed to by this user with this CSP.	0
allocatedDeviceIDs	List of all known devices allocated to this user. The user may use other devices in addition (or instead of) these devices.	0
subscriber	Common information such as name and address is stored the GenericSubscriberInfo structure. This is defined in the service-independent annex A.	0

#### Table E.1: NASubscriber parameters

# E.2.3 NAServiceSubscription

This structure contains the information on a particular subscription by a subscriber.

Field name	Value	M/O (see clause A.1.1)
validity	Time period during which the information given in this structure is or was valid.	0
naServiceID	A unique identifier for the type of service, e.g. account plan name.	0
naProviderID	A unique identifier for the network access provider, e.g. company name or company registration number.	0
naAuthID	A unique identifier for this particular subscription, e.g. logon name.	0
options	An optional human readable text with restrictions or options to the subscription, e.g. "fixed IP address; max 50 hr/month".	0
installationAddress	The installation address of the subscriber's equipment, if applicable.	0
fixIpAddress	If the CSP assigns a fixed IP address to the subscriber (i.e. not allocated each time the service is used), then this IP address may be populated here.	0
imsi	If the CSP assigns an IMSI to the subscriber, this may be populated here.	0
SUPI	If the CSP assigns an SUPI to the subscriber, this may be populated here.	0
gPSI	If the CSP assigns a GPSI to the subscriber as specified in ETSI TS 129 571 [43] table 5.3.2-1, this may be populated here.	0
allocatedDeviceIDs	List of all known devices allocated to this user for this subscription. The user may use other devices in addition (or instead of) these devices.	0
naServiceStatus	CSP-specific description of current service status, e.g. "Active", "Ceased", etc.	0
registeredICCID	Integrated Circuit Card ID of subscriber. When a subscription has several ICCID and IMSI the parameter registeredICCIDs shall be used.	0
nationalNASubscription	Description of the subscription to a Network Access service.	0
paymentDetails	Details for payment (e.g. associated bank account, billing method or billing address).	0
additionalIPAddresses	Additional IP addresses when CSP provides several IP addresses to one subscriber.	0
deliveryAddress	The delivery address for equipment, if applicable.	0
resellerAddress	The address of the reseller or dealer, if applicable.	0
otherAddresses	Used if there are addresses for the subscription which do not fit into the other categories.	0
mSISDNs	Mobile Station International ISDN Numbers (MSISDNs) allocated to this subscription. In case the multinumbering option is used, there may be several MSISDNs provided as permanent subscriber data for the PS Network Access Mode GPRS (see ETSI TS 123 008 [38]).	0
registeredICCIDs	Several Integrated Circuit Card IDs numbers in case of Multi-SIM subscription.	0
paymentTransactions	A sequence of billing records, one for each payment by the subscriber on this subscription - see clause B.2.3.1.	0

# E.2.4 NAServiceUsage

This structure contains the information on network access and attempted access by a subscriber.

		M/O (see clause A.1.1)	
naAccessTime	Date and time of the (attempted) network access.	0	
naAuthID	Logon name (username) used to obtain network access.	0	
nwAccessType	Type of network access attempted. If not undefined(0), this should be one of the types supported by the NAS.	0	
naStatus	Results of the access attempt.	0	
interval	Start time and end time of network access. Used only if naStatus indicates a success. This is also the period during which the IP address is assigned to this subscriber.	0	
naDeviceId	Information on the device used to access the service.	0	
naNwElementID	Network element (NAS) onto which the subscriber's device is connected to the service.	0	
SNSSAI	Single Network Slice Selection Assistance Information (S-SNSSAI), specific to 5G System (see ETSI TS 129 571 [43], ETSI TS 129 520 [48], ETSI TS 132 255 [47] and ETSI TS 123 003 [41]).	0	
notifyUri	Identifies the recipient of Notifications sent by the Charging Function (CHF). See ETSI TS 132 291 [46] clause 6.1.5.2.2.	0	
naAssignedAddress	IP address assigned by the network access service. Depending on the service and type of subscription this may be a fixed address (unique to this subscriber) or dynamic (shared among multiple subscribers), or accompanied by a port number where Port Address Translation is used.	O (see note)	
location	Location of the network access, if applicable.	0	
dialUpInformation	Information specific to dial-up access (see table E.4).	0	
gprsInformation	Information specific to gprs access (see table E.5).	0	
octetsDownloaded	Number of octets downloaded by the subscriber during the network access session.	0	
octetsUploaded	Number of octets uploaded by the subscriber during the network access session.	0	
endReason	Indication of why the network access session ended.	0	
subscriberID	Identifier for a known user of this network access.	0	
ePSInformation	Information specific to Evolved Packet System (see table E.5A).	0	
fiveGSInformation	Information specific to 5G System (see table E.5C).	0	
wiFiInformation	Information specific to WiFi <sup>™</sup> (see table E.5B).	0	
addressTranslationInformation	Details of the NAT and PAT operations carried out on the connection by the provider, if applicable.	0	
additionalLocations	List of additional locations during the network access O		
NOTE: This is required if the naStatus	indicates a successful network access attempt.		

#### Table E.4: DialUpInformation parameters

Field name	Value	M/O (see clause A.1.1)
diallingNumber	Telephone number used at the subscriber side for dial-up access. Used only if nwAccessType indicates a dial-up service.	0
dialledNumber	Telephone number used at the network element side for dial-up access.	0
callback	Call back number used for dial-up access. Call back causes the call to be charged by the dial-up network operator to the CSP, not to the subscriber.	0

Field name	Value	M/O (see clause A.1.1)
iMSI	IMSI associated with the network access.	0
mSISDN	MSISDN associated with the network access.	0
sgsnAddress	IP address of the SGSN.	0
ggsnAddress	IP address of the GGSN.	0
pdp-address-allocated	PDP address allocated for the network access.	0
apn	APN of the network access.	0
pdp-type	PDP type, format as per ETSI TS 101 671 [6].	0
gPRSEvent	GPRS event, as per ETSI TS 133 108 [11].	0

#### Table E.5A: EPSInformation parameters

Field name	Value	M/O (see clause A.1.1)
iMSI	IMSI associated with the network access.	C
iMSIUnauthenticatedFla	This field indicates the provided served IMSI is not authenticated (emergency bearer service situation).	0
mSISDN	Primary MSISDN associated with the network access.	0
imeisv	IMEISV of the ME, if available. It is used for identifying the user	
	in case Served IMSI is not present during emergency bearer service.	0
s-GWAddress	The control plane IP address of the S-GW used.	0
p-GWAddress	The control plane IP address of the P-GW used.	0
p-GWPLMN-ID	PLMN identifier (MCC and MNC) of the P-GW.	0
aPNNetworkID	The logical name of the connected access point to the external packet data network (network identifier part of APN).	0
pDP-PDNType	PDP/PDN type, i.e. IPv4, IPv6, IPv4v6, coded as in ETSI TS 129 274 [32], clause 8.34 (octet 5).	0
pDP-PDNAddress	IP address allocated for the PDP context/PDN connection, i.e. IPv4 address when PDP/PDN Type is IPv4 or IPv6 prefix when PDP/PDN Type is IPv6 or IPv4v6. This parameter shall be present except when both the PDP type is PPP and dynamic IP CAN bearer address assignment is used.	0
pDP-PDNAddressExtensio	This field holds IPv4 address of the served IMSI, if available, when PDP/PDN type is IPv4v6.	0
dynamicAddressFlag	Indicates whether served PDP/PDN address is dynamic, which is allocated during IP CAN bearer activation, initial attach (E-UTRAN or over S2x) and UE requested PDN connectivity. This field is missing if IPv4 address is static when PDN Type is IPv4, or if IPv6 address is static when PDN Type is IPv6 or IPv4v6.	ο
dynamicAddressFlagExt	Indicates whether served IPv4 PDP/PDN address is dynamic, which is allocated during IP CAN bearer activation, initial attach (E-UTRAN or over S2x) and UE requested PDN connectivity with PDP/PDN type IPv4v6. This field is missing if IPv4 address is static.	0
rATType	This field indicates the Radio Access Technology (RAT) type currently used by the Mobile Station as defined in ETSI TS 129 061 [33], when available.	0
ePSEvent	EPS event, as per ETSI TS 133 108 [11].	0
connectivity to com to have an data vol	UTRAN New Radio – Dual Connectivity (EN-DC of ETSI TS 137 340 bine LTE and 5G NR radio access, clause 5.2.1.11 of ETSI TS 132 23 umes for the Secondary RAT (5G NR), reported on a per EPS bearer indicate such secondary access based for release 15 and above on 33].	51 [49] recommend

Field name	Value	M/O (see clause A.1.1)
bSSID	The Basic Service Set Identification for the connection. This is also the MAC address of the access point (the present document assumes that records are for infrastructure mode, not ad-hoc mode). The MAC address of the user is given in the naDeviceID in the structure.	0
sSID	The human-readable Service Set Identifier.	0
username	Username as seen by the CSP. For WiFi <sup>™</sup> it is not necessarily the case that this will have been verified in any way.	0
locationOfAccessPoint	Location of the Access Point. It should be populated as lat/long, grid reference or postal address.	0
authenticationType	How the user authenticated themselves.	0
additionalAuthenticationInformation	Additional information known about the user on the basis of the authentication process.	0
accessPointIPAddress	IP address of the Access Point.	0
accessPointAdditionalDescriptions	Informal description of location, category or type of access point, or a name of the network to which the access point belongs.	0
accessPointAdditionalProviders	For WiFi <sup>™</sup> , there may be other parties involved in hosting or owning the Access Points, e.g. access point provider or partner providers.	0

#### Table E.5B: WiFiInformation parameters

### Table E.5C: 5GSInformation parameters

Field name	Value	M/O (see clause A.1.1)
SUPI	Served SUPI associated with the network access.	0
dnn	String representing a Data Network Name as defined in clause 9A of ETSI TS 123 003 [41] and ETSI TS 132 255 [47] table 6.2.1.2.1.	ο
PEI	Served PEI of the ME as specified in ETSI TS 123 003 [41] clause 6.4, if available.	0
gPSI	Generic Public Subscription Identifier (GPSI) associated with the session.	0
pDUSessionID	See ETSI TS 129 571 [43].	0
SNSSAI	Single Network Slice Selection Assistance Information (S-SNSSAI), specific to 5G System onto which the subscriber's device is connected to the service. It is made of sst (the Slice/Service Type) and of SD (the Slice differentiator). This last parameter is optional (see ETSI TS 132 291 [46], ETSI TS 129 571 [43] and ETSI TS 123 003 [41]).	Ο
pDUIPv4Address	the IPv4 address of the served SUPI allocated for the PDP context / PDN connection. See ETSI TS 132 291 [46] clause 6.1.6.2.2.11.	0
pDUIPv6Address	the IPv6 address of the served SUPI allocated for the PDP context / PDN connection See ETSI TS 132 291 [46] clause 6.1.6.2.2.11.	0
pDUAddressPrefixLength	PDU Address prefix length of an IPv6 typed Served PDP Address. Not required for prefix length of 64 bits. See ETSI TS 132 291 [46] clause 6.1.6.2.2.11.	Ο
rFSPIndex	Unsigned integer represents the "Subscriber Profile ID for RAT/Frequency Priority" as specified in ETSI TS 136 413 [44]. Minimum = 1. Maximum = 256.	Ο

Field name	Value	M/O (see clause A.1.1)
applicationId	ApplicationId string String providing an application identifier and formatted FFS. (See ETSI TS 129 571 [43]).	0
applicationServiceProviderIdentity	String an identifier of the application service provider See ETSI TS 132 291 [46] table 6.1.6.2.2.9-1.	0
serviceId	identity of the used service See ETSI TS 132 291 [46] table 6.1.6.3.2-1.	0
chargingId	Correlates different records of a single PDU session. See ETSI TS 132 291 [46] table 6.1.6.3.2-1.	0
pDUType	PDU type is defined in ETSI TS 129 571 [43], it may be dual IPV4V6, IPV4, IPV6, Unstructured; Ethernet See ETSI TS 132 291 [46] clause 6.1.6.2.2.8.	0
sSCMode	SscMode (enumeration) ETSI TS 132 291 [46] indicates the different mode: - SSC_MODE_1 - SSC_MODE_2 - SSC_MODE_3_MULTIPDUSESSION - SSC_MODE_3_MULTIHOME See ETSI TS 132 291 [46] clause 6.1.6.2.2.8.	0
vPLMNId	PLMN identifier of the visited network, based on SMF PLMN ID. Refer ETSI TS 129 571 [43]. See ETSI TS 132 291 [46].	0
hplmnid	PLMN identifier of the home network, based on SUPI PLMN ID. Refer ETSI TS 129 571 [43]. See ETSI TS 132 291 [46].	0
chargingCharacteristics	Charging Characteristics. See ETSI TS 132 291 [46].	0
chargingCharacteristicsSelectionMode	Charging Characteristics Selection Mode. See ETSI TS 132 291 [46].	0
pDUSessionStartTime	The time in UTC format which represents the start of a PDU session at the SMF. dateTime, see ETSI TS 132 255 [47] clause 6.2.1.2.	0
pDUSessionStopTime	the time in UTC format which represents the stop of a PDU session at the SMF dateTime, see ETSI TS 132 255 [47] clause 6.2.1.2.	0
lowPriorityIndicator	Boolean, indicates if the PDU session has a low priority See ETSI TS 132 291 [46].	0
dataOffStatus	Boolean, indicated the change in 3GPP PS Data off status of UE. See ETSI TS 132 291 [46] clause 6.1.6.2.2.8.	0
diagnostics	It provides a more detailed cause value from SMF. See ETSI TS 132 291 [46] clause 6.1.6.2.2.8.	0
uETimeZone	The UE Time Zone the UE is currently located refer ETSI TS 129 571 [43].	0
uPFAddress	The user plane IP address of the UPF used (mentioned in ETSI TS 132 255 [47]).	0
aMFAddress	The control plane IP address of the aMF used (mentioned in ETSI TS 132 255 [47]).	0
uDMAddress	The IP address of the UDM used, mentioned in ETSI TS 132 255 [47].	0
sMFAddress	The IP address of the SMF and in ETSI TS 132 255 [47]. IPv4Address refer ETSI TS 129 571 [43].	0

Field name	Value	M/O (see clause A.1.1)
uPFId	The UPF identifier, function defined in ETSI TS 123 501 [45], mentioned in ETSI TS 132 255 [47],and associated to some 5GS events. See ETSI TS 132 291 [46]. Given as an NFInstanceID (UUID).	0
aMFIdentifier	The AMF identifier, function defined in ETSI TS 123 501 [45], mentioned in ETSI TS 132 255 [47] and associated to some 5GS events.	Ο
uDMIdentifier	The UDM identifier, function defined in ETSI TS 123 501 [45], mentioned in ETSI TS 132 255 [47], and associated to some 5GS events. As it is not defined in ETSI TS 123 003 [41], CSPs have to defined them and transmit their choice to LEAs.	0
sMFIdentifier	The SMF identifier, function defined in ETSI TS 123 501 [45] and in ETSI TS 132 255 [47] associated to some 5GS events. Given as an NFInstanceID (UUID).	0
uPFPDNAddress	IP address allocated for the UPF context/UPF connection, i.e. IPv4 address when PDN Type is IPv4 or IPv6 prefix when PDN Type is IPv6 or IPv4v6. This parameter shall be present. (mentioned in ETSI TS 132 255 [47]).	ο
uPFPDNAddressExtension	This field holds IPv4 address of the served SUPI, if available, when PDN type is IPv4v6. (mentioned in ETSI TS 132 255 [47]).	0
dynamicAddressFlag	Indicates whether served PDN address is dynamic, which is allocated during slice/bearer activation, initial attach (mentioned in ETSI TS 132 255 [47]).	0
dynamicAddressFlagExt	Indicates whether served IP/PDN address is dynamic, which is allocated during slice/bearer activation, initial attach This field is missing if IP address is static (mentioned in ETSI TS 132 255 [47] clause 6.2.1.2).	0
rAT5Type	This field indicates the Radio Access Technology (RAT) type of PDU session currently, used by the Mobile Station as defined in ETSI TS 129 571 [43], such as New Radio, Evolved Universal Terrestrial Radio Access, Wireless LAN, Virtual (Virtual shall be used if the N3IWF does not know the access technology used for an untrusted non-3GPP access), when available. Formatted as per ETSI TS 132 291 [46] clause 6.1.6.2.2.8.	0
flowQosInfo	Authorized QoS applicable for service data flow See ETSI TS 129 571 [43] and ETSI TS 132 291 [46].	0
serviceID	Identity of the used service, given as an integer. See ETSI TS 132 291 [46] clause 6.1.6.3.2-1.	0

111

### E.2.5 NADevice

This structure contains information on the device used by the subscriber to access the service. It is allowed to use the MAC address, DSL ID, or other ID as the device ID (naDeviceId). MAC addresses can often be changed. If the MAC address is used as the primary device ID, then naDeviceId cannot be guaranteed to be unique (two devices could have the same MAC address).

Field name	Value	M/O (see clause A.1.1)
naDeviceId	Identifier of this device, e.g. the MAC address, PEI.	0
description	Human readable description of the device.	0
location	Installation address of the device, if known.	0
macAddress	MAC or ethernet address as presented to the network.	0
dslID	DSL identifier of the DSL connection to the CSP.	0
subscriberID	Identifier for a known user of this device or equipment.	0

#### Table E.6: NADevice parameters

### E.2.6 NANwElement

This structure contains information on a network access server (NAS).

#### **Table E.7: NANwElement parameters**

Field name	Value	M/O (see clause A.1.1)
validity	Time period during which the information given in this structure is or was valid.	О
naNwElementID	A unique identifier of this network access server.	0
naProviderID	A unique identifier of the CSP, e.g. company name or company registration number.	0
supportedAccessTypes	The list of access types supported by this network access server.	0
location	Installation address of this network access server, if known and meaningful.	0

### E.2.7 NABillingDetails

The NABillingDetails structure gives information about the network access subscriber's billing history for a particular subscription. The parameters are as follows.

#### Table E.8: NABillingDetails parameters

Field name	Value (	
subscriberID	Unique identifier for this subscriber.	0
serviceID	Identifier for the service e.g. account plan name.	0
billingAddress	The billing address for this subscription.	0
billingIdentifier	A unique identifier for billing purposes. The format of this field is for CSPs to determine.	О
billingRecords	A sequence of billing records, one for each payment by the subscriber on this subscription - see clause B.2.3.1.	0
naTransactionID	Unique reference for this transaction/billing record, to be defined on a national basis.	О
	Status of the transaction (i.e. "declined", "succeeded", etc.), to be defined on a national basis.	0

# E.3 ASN.1 definitions for network access services

NetworkAccessRecord::= CHOICE

{			
-	naSubscriber	[1]	NASubscriber,
	naServiceUsage	[2]	NAServiceUsage,
	naDevice	[3]	NADevice,
	naNetworkElement	[4]	NANwElement,
	naBillingDetails	[5]	NABillingDetails,

-- Definitions of Network Access Subscriber Data

NAProviderID ::= UTF8String

NAAuthID ::= UTF8String

NaSubscriberID ::= UTF8String

```
NASubscriber ::= SEQUENCE
    -- Generic information on a service subscriber, supplemented with information specific to
    -- network access services.
{
                       [1] TimeSpan OPTIONAL,
   validity
                       [2] NaSubscriberID OPTIONAL,
   subscriberID
       -- Unique identifier for this subscriber, e.g. account number
    naSubscriptions
                      [3] SEQUENCE OF NAServiceSubscription OPTIONAL,
        -- List of all known services subscribed to by this user
    allocatedDeviceIDs [4] SEQUENCE OF NADeviceId OPTIONAL,
        -- List of all known devices allocated to this user.
    subscriber
                      [5] GenericSubscriberInfo OPTIONAL,
       -- Name, address and other generic subscriber information
                       [6] SEQUENCE OF NADevice OPTIONAL
    allocatedDevices
        -- If present, contains device details for all elements from allocatedDeviceIDs
```

```
NAServiceSubscription ::= SEQUENCE
    -- Description of the subscription to a Network Access service
{
   validity
                            [1] TimeSpan OPTIONAL,
   naServiceID
                            [2] UTF8String OPTIONAL,
       -- Identifier for the service, e.g. account plan name.
    naProviderID
                           [3] NAProviderID OPTIONAL,
        -- Unique identifier for the provider of the service, e.g. company name
                           [4] NAAuthID OPTIONAL,
    naAuthID
       -- Unique identifier for this subscription, e.g. logon name
    options
                            [5] UTF8String OPTIONAL,
         -- Human readable text with restrictions or options to the subscription
    installationAddress [6] AddressInformation OPTIONAL,
                            [7] IPAddress OPTIONAL,
    fixIpAddress
        -- fix assigned IP address
    imsi
                           [8] IMSI OPTIONAL,
    allocatedDeviceIDs
                            [9] SEQUENCE OF NADeviceId OPTIONAL,
                           [10] UTF8String OPTIONAL,
   naServiceStatus
        -- CSP-specific description of current service status, e.g. "Active", "Ceased", etc.
    registeredICCID
                            [11] UTF8String OPTIONAL,
   nationalNASubscription [12] NationalNASubscription OPTIONAL,
    paymentDetails
                           [13] PaymentDetails OPTIONAL,
    additionalIPAddresses
                           [14] SEQUENCE OF IPAddressSetOrRangeOrMask OPTIONAL,
    subscriptionType
                           [15] SubscriptionType OPTIONAL,
         - Describes the nature of the subscription
    deliveryAddress [16] AddressInformation OPTIONAL,
                           [17] AddressInformation OPTIONAL,
    resellerAddress
    otherAddresses
                           [18] SEQUENCE OF OtherAddress OPTIONAL,
                       [18] SEQUENCE OF NADEVICE OPTIONAL,
    allocatedDevices
         - If present, contains device details for all elements from allocatedDeviceIDs
                           [20] SEQUENCE OF PartyNumber OPTIONAL,
   mSTSDNs
    registeredICCIDs
                            [21] SEQUENCE OF ICCIDINTO OPTIONAL,
    paymentTransactions
                            [22] SEQUENCE OF BillingRecords OPTIONAL,
    SUPI
                           [23] SUPI OPTIONAL,
                            [24] GPSI OPTIONAL
    qPSI
```

```
NationalNASubscription ::= SEQUENCE
    -- Description of the subscription to a Network Access service
{
    countryCode [1] UTF8String (SIZE(2)),
        -- see comment in NationalRequestParameters
    ...
```

114

-- Definitions of Network Access Service Usage NAServiceUsage ::= SEQUENCE naAccessTime [1] GeneralizedTime OPTIONAL, -- Time of connection to the NAS naAuthID [2] NAAuthID OPTIONAL, -- Username used to obtain network access nwAccessType [3] NwAccessType OPTIONAL, -- Type of network access attempted. If not undefined(0), this should be one of the types -- supported by the NAS (identified below by naNwElementID) [4] ENUMERATED naStatus { unknown(0), succeeded(1), -- Authentication OK and access granted failed(2), -- Authentication failure (wrong credentials or time out) rejected(3), -- Rejected by the CSP (e.g. usage limits exceeded) } OPTIONAL. [5] TimeSpan OPTIONAL, interval -- Start time and end time (duration) of network access. [6] NADeviceId OPTIONAL, naDeviceId -- Device used to access the service naNwElementID [7] NANWElementID OPTIONAL, -- Network element (NAS) onto which the naDevice is connected naAssignedAddress [8] SEQUENCE OF NAAssignedAddress OPTIONAL, -- IP address assigned by the network access service. May be fixed or dynamic location [9] Location OPTIONAL, -- Location of the access (for e.g. GPRS handsets) dialUpInformation [10] DialUpInformation OPTIONAL, gprsInformation [11] GprsInformation OPTIONAL, octetsDownloaded [12] INTEGER OPTIONAL, octetsUploaded [13] INTEGER OPTIONAL, endReason [14] NAEndReason OPTIONAL, subscriberID [15] NaSubscriberID OPTIONAL, -- Identifier for a known user of this network access [16] EPSInformation OPTIONAL, ePSInformation wifiInformation [17] WifiInformation OPTIONAL, addressTranslationRecords [18] SEQUENCE OF AddressTranslationRecord OPTIONAL, -- contains extended information about the NAT or PAT operations carried out within this -- service usage session naDevice [19] NADevice OPTIONAL, -- If present, contains the device details for the device referenced in naDeviceID [20] SEQUENCE OF TimedLocation OPTIONAL, additionalLocations -- List of additional locations and optional access time during the network access service -- usage SNSSAI [21] OCTET STRING (SIZE(4)) OPTIONAL, notifvUri [22] OCTET STRING (SIZE(3..8)) OPTIONAL, fiveGSInformation [23] FIVEGSInformation OPTIONAL

**TimedLocation** ::= SEQUENCE

location [1] Location, naAccessTime [2] GeneralizedTime OPTIONAL, ...

3

{

WifiInformation ::= SEQUENCE	
{	
bSSID	[1] OCTET STRING (SIZE (6)) OPTIONAL,
The Basic Service Se	t Identification for the connection.
This is also the MAC	address of the access point (the present document assumes
that records are for	infrastructure mode, not ad-hoc mode).
	he user is given in the naDeviceID in the structure (one level up)
sSID	[2] UTF8String OPTIONAL,
The human-readable S	
	hat this is typically only available on the air interface and so
is not likely to be	logged by CSPs (though may be recorded at a more local level).
Therefore requesting	organizations should not expect this to be populated typically.
It is not guaranteed	to be unique.
username	[3] UTF8String OPTIONAL,
locationOfAccessPoint	[4] Location OPTIONAL,
Location of the Acce	ss Point as lat/long, grid reference or postal address.
	ions should be aware that Access Points can be moved, sometimes
without the knowledg	
authenticationType	[5] AuthenticationType OPTIONAL,
	ormation [6] AdditionalAuthenticationInformation OPTIONAL,
,	
accessPointIPAddress	[7] IPAddress OPTIONAL,
accessPointAdditionalDescri	
	of location, category or type of access point,
	work to which the access point belongs.
accessPointAdditionalProvid	ers [9] SEQUENCE OF UTF8String OPTIONAL
For WiFi, there may	be other parties involved in hosting or owning the
Access Points, e.g.	access point provider or partner providers
}	
<u>·</u>	
AuthenticationType ::= ENUMERAT	ED
{	
authenticationBySMS(1),	
	on arranged through a code sent to mobile
	tionInformation shall contain the phone number
authenticationByCookie(2),	crontinior matrix contain the phone number
	- mented on the basis of a secled left from a mentions wight to a
	s granted on the basis of a cookie left from a previous visit to a
site.	
-	ddtionalAuthenticationInformation
authenticationByMACAddress(	
If authentication wa	s granted because the MAC address of the UE was recognised due

- -- to a previous visit. -- additionalAuthenticationInformation shall contain the MAC Address unless it is already
- -- populated as NADeviceID in this record.
- authenticationByEAPSIM(4),
  - -- If authenticated by EAP SIM see ETSI TS 133 234 [36]
  - -- additionalAuthenticationInformation shall contain the IMSI
  - -- Other varieties of EAP could be added here later, together with any extra information
  - -- they could provide.

authenticationByUsernameAndPassword(5), -- additionalAuthenticationInformation should contain username and password if appropriate authenticationByPaymentOrVoucher(6), -- additionalAuthenticationInformation should contain Voucher or Payment details -- if appropriate.

```
. . .
```

{

```
AdditionalAuthenticationInformation ::= SEQUENCE
```

```
phoneNumber
                   [1] PartyNumber OPTIONAL,
   -- e.g. number to which an SMS was sent
mACAddress
                   [2] OCTET STRING (SIZE (6)) OPTIONAL,
iMST
                   [3] IMSI OPTIONAL,
username
                   [4] UTF8String OPTIONAL,
   -- Names supplied are unlikely to be verified
                 [5] UTF8String OPTIONAL,
password
   -- Only to be populated if it is both appropriate and available
paymentReference [6] UTF8String OPTIONAL,
   -- For example, the number of a voucher that was used in authentication
```

```
AddressTranslationRecord ::= SEQUENCE
    validity
                                        [1] TimeSpan OPTIONAL,
        -- time at which the address translation started and/or ended
                                        [2] IPAddress OPTIONAL,
    privateIPAddress
        -- the private IP of the host
    privatePort
                                        [3] INTEGER OPTIONAL,
        -- the private port of the host
    publicIPAddress
                                        [4] IPAddress OPTIONAL,
        -- the translated IP of the host, i.e. the address known by the remote host
    publicPort
                                        [5] AddressTranslationPortAssignment OPTIONAL,
         -- the translated port(s) of the host, i.e. the port(s) known by the remote host, if
        -- applicable
    destinationIPAddress
                                        [6] IPAddress OPTIONAL,
        -- the IP address of the remote host
    destinationPort
                                        [7] INTEGER OPTIONAL,
        -- the port of the remote host
    connectionType
                                        [8] ENUMERATED
    {
        udp(0),
        tcp(1),
        sctp(2),
        other(3),
    } OPTIONAL,
    . . .
```

```
AddressTranslationPortAssignment ::= CHOICE
{
    singlePort [1] INTEGER,
    -- only one port is assigned to the host, that port number is specified here
    portRange [2] SEQUENCE OF PortRange,
        -- if a range of translated ports is assigned to the host, specify it here
    ...
}
```

```
PortRange ::= SEQUENCE
{
    -- The range given is inclusive of both ends
    lowerBound [1] INTEGER OPTIONAL,
    upperBound [2] INTEGER OPTIONAL,
    ...
}
```

```
NAEndReason ::= ENUMERATED
{
    unknownReason(0),
    timeout(1),
    userDisconnect(2),
        -- e.g. user logs off
    networkDisconnect(3),
        -- e.g. user's time/credits have been used up
    networkError(4),
    ...
}
```

```
NwAccessType ::= ENUMERATED
ł
    undefined(0),
    dialUp(1),
        -- DialUp access
    \mathbf{xDSL}(2),
        -- DSL access
    cableModem(3),
        -- Cable access
    lan(4),
        -- LAN access
    wirelessLAN(5),
        -- Wireless LAN access (e.g. hotspot)
    wimax(6),
    mobilePacketData(7),
         - Network access over GSM/3GPP GPRS, UMTS, etc.
```

```
DialUpInformation ::= SEQUENCE
{
    diallingNumber [1] PartyNumber OPTIONAL,
        -- Telephone number used for dial-up access
    dialledNumber [2] PartyNumber OPTIONAL,
        callback [3] PartyNumber OPTIONAL,
        -- Call back number used for dial-up access
    ...
}
```

```
GprsInformation ::= SEQUENCE
```

{

ł

```
iMSI
                          [1] IMSI OPTIONAL,
                          [2] PartyNumber OPTIONAL,
[3] SEQUENCE OF IPAddress OPTIONAL,
mSISDN
sgsnAddress
ggsnAddress
                          [4] IPAddress OPTIONAL,
pDP-address-allocated
                         [5] IPAddress OPTIONAL,
                         [6] UTF8String OPTIONAL,
aPN
pDP-type
                          [7] OCTET STRING (SIZE(2)) OPTIONAL,
    -- format as per ETSI TS 101 671 [6]
gPRSEvent
                          [8] GPRSEvent OPTIONAL
   -- format as per ETSI TS 133 108 [11]
-- Tag [9] was used in the past and shall not be reused.
```

**GPRSEvent** ::= ENUMERATED

**EPSInformation** ::= SEQUENCE

\_ \_

```
ł
                               [1] IMSI OPTIONAL,
   iMST
   iMSIUnauthenticatedFlag [2] IMSIUnauthenticatedFlag OPTIONAL,
   mSISDN
                                [3] PartyNumber OPTIONAL,
   IMETSV
                                [4] IMEI OPTIONAL,
   s-GWAddress
                                [5] IPAddress OPTIONAL,
   p-GWAddress
                               [6] IPAddress OPTIONAL,
   p-GWPLMNIdentifier
                               [7] P-GWPLMN-ID OPTIONAL.
   aPNNetworkID
                               [8] AccessPointNameNI OPTIONAL,
   pDP-PDNType
                               [9] OCTET STRING (SIZE (1))OPTIONAL,
       -- PDN/PDP Type number as defined in ETSI TS 129 274 [32] clause 8.34
                               [10] IPAddress OPTIONAL,
   pDP-PDNAddress
       -- IP address allocated to the PDP context / PDN connection
       -- i.e. IPv4 address when PDP/PDN Type is IPv4 or IPv6 prefix
       -- when PDP/PDN Type is IPv6 or IPv4v6.
   pDP-PDNAddressExtension [11] IPAddress OPTIONAL,
       -- IPv4 address of the served IMSI when PDP/PDN type is IPv4v6
   dynamicAddressFlag
                                [12] DynamicAddressFlag OPTIONAL,
   dynamicAddressFlagExt
                                [13] DynamicAddressFlagExt OPTIONAL,
                                [14] INTEGER (0..255) OPTIONAL,
   rATType
       -- RAT Type coding according to ETSI TS 129 274 [32] clause 8.17
       -- NOTE - as of v1.23.1 of the present document, this field has changed to optional
   ePSEvent
                                [15] EPSEvent OPTIONAL,
   . . .
```

IMSIUnauthenticatedFlag ::= BOOLEAN -- TRUE if unauthenticated IMSI vs. FALSE for authenticated IMSI

3rd OCTET MNC digit 2

```
P-GWPLMN-ID ::= OCTET STRING (SIZE (3))
-- This is a copy from the Tracking Area Identity (TAI) IE
-- specified in ETSI TS 129 274 [32] clause 8.21.4:
-- Bits 8 7 6 5 4 3 2 1
-- 1st OCTET MCC digit 2 MCC digit 1
-- 2nd OCTET MNC digit 3 MCC digit 3
```

MNC digit 1

```
AccessPointNameNI ::= IA5String (SIZE(1..63))
    -- Network Identifier part of APN in dot representation.
    -- For example, if the complete APN is "apnla.apnlb.apnlc.mnc022.mcclll.gprs"
    -- NI is "apnla.apnlb.apnlc"
DynamicAddressFlag ::= BOOLEAN
    -- TRUE if the PDP/PDN address is dynamic.
    -- FALSE if IPv4 address is static when PDN type is IPv6 or IPv4v6
DynamicAddressFlagExt ::= BOOLEAN
    -- TRUE if IPv4 PDP/PDN address is dynamic, which is allocated during IP CAN bearer activation,
    -- initial attach and UE requested PDN connectivity with PDP/PDN type IPv4v6.
    -- FALSE if IPv4 address is static.
EPSEvent ::= ENUMERATED
    -- The list of "EPSEvent" below is partly taken from ETSI TS 133 108 [11] EpsHI2Operations
    -- from the "EPSEvent ::=ENUMERATED" module
{
    e-UTRANAttach(16),
    e-UTRANDetach(17),
   bearerActivation(18).
   bearerModification(20),
    bearerDeactivation(21),
    trackingAreaUpdate(25),
    servingEvolvedPacketSystem(26),
    . . .
FIVEGSInformation ::= SEQUENCE
ł
    SUPT
                                             [1] SUPI OPTIONAL,
    dNN
                                             [2] UTF8String OPTIONAL,
    gPSI
                                             [3] GPSI OPTIONAL,
    pEI
                                             [4] PEI OPTIONAL,
    pDUSessionID
                                             [6] INTEGER (0..255) OPTIONAL,
    SNSSAI
                                             [7] OCTET STRING (SIZE(4)) OPTIONAL,
    pDUIpv4Address
                                             [8] IPAddress OPTIONAL,
    pDUIpv6Address
                                             [9] IPAddress OPTIONAL,
                                             [10] INTEGER (0..128) OPTIONAL,
    pDUAddressPrefixLength
    rFSPIndex
                                             [11] INTEGER (1..255) OPTIONAL,
    applicationId
                                             [12] UTF8String OPTIONAL,
    applicationServiceProviderIdentity
                                             [13] UTF8String OPTIONAL,
                                             [14] INTEGER OPTIONAL,
    serviceId
                                             [15] UTF8String OPTIONAL,
    chargingId
    pDUType
                                             [16] PDUSessionType OPTIONAL,
    sSCMode
                                             [17] SSCMode OPTIONAL,
    vPLMNId
                                             [18] PLMNID OPTIONAL.
    hpt.MNTd
                                             [19] PLMNID OPTIONAL
    chargingCharacteristics
                                             [20] UTF8String OPTIONAL,
    {\tt charging Characteristics Selection Mode}
                                             [21] UTF8String OPTIONAL,
    pDUSessionStartTime
                                             [22] GeneralizedTime OPTIONAL,
    pDUSessionStopTime
                                             [23] GeneralizedTime OPTIONAL.
    lowPriorityIndicator
                                             [24] BOOLEAN OPTIONAL,
    dataOffStatus
                                             [25] BOOLEAN OPTIONAL,
    diagnostics
                                             [26] INTEGER OPTIONAL,
    uETimeZone
                                             [27] UTF8String OPTIONAL,
    uPFAddress
                                             [28] IPAddress OPTIONAL,
    aMFAddress
                                             [29] IPAddress OPTIONAL,
    uDMAddress
                                             [30] IPAddress OPTIONAL,
    sMFAddress
                                             [31] IPAddress OPTIONAL,
    uPFId
                                             [32] UUID OPTIONAL,
    aMFIdentifier
                                             [33] AMFID OPTIONAL,
    uDMIdentifier
                                             [34] UUID OPTIONAL,
    sMFIdentifier
                                             [35] UUID OPTIONAL,
    uPFPDNAddress
                                             [36] TPAddress OPTIONAL.
    uPFPDNAddressExtension
                                             [37] IPAddress OPTIONAL,
    dynamicAddressFlag
                                             [38] BOOLEAN OPTIONAL,
    dynamicAddressFlagExt
                                             [39] BOOLEAN OPTIONAL,
    rAT5Type
                                             [40] RAT5Type OPTIONAL,
    flowQosInfo
                                             [41] OCTET STRING OPTIONAL,
    serviceID
                                             [42] INTEGER OPTIONAL
```

```
PDUSessionType ::= ENUMERATED
```

iPv4(1), iPv6(2), iPv4v6(3), unstructured(4), ethernet(5)

-- Definitions of Network Access Device

NADeviceId ::= UTF8String

```
NADevice ::= SEQUENCE
{
   naDeviceId
                   [1] NADeviceId OPTIONAL,
       -- Identifier of this device.
    description [2] UTF8String OPTIONAL,
       -- Human readable description of device
               [3] Location OPTIONAL,
[4] OCTET STRING (SIZE (6)) OPTIONAL,
    location
   macAddress
       -- MAC or ethernet address
               [5] UTF8String OPTIONAL,
    dslID
                   [6] IMEI OPTIONAL,
   imei
    . . . ,
    subscriberID [7] NaSubscriberID OPTIONAL
```

SUPI ::= CHOICE
{
 iMSI [1] IMSI,
 nAI [2] NAI,
 ...

**GPSI** ::= CHOICE

{

mSISDN [1] PartyNumber, nAI [2] NAI, ...

PEI ::= CHOICE
{
 iMEI [1] IMEI,
 iMEISV [2] IMEISV

```
IMEI ::= OCTET STRING (SIZE(8))
-- format as per ETSI TS 100 974 [8]
-- NOTE: When comparing IMEIs, an IMEI can be considered "equal to" the requested IMEI even
-- if the checksum or software version digits are different or not present.
```

**IMEISV** ::= NumericString (SIZE(16))

NAI ::= UTF8String

```
-- Definitions of Message Network element
```

NANwElementID ::= UTF8String

```
NANwElement ::= SEQUENCE
    -- In this context, the network element is more commonly referred to as NAS
{
   validity
                           [1] TimeSpan OPTIONAL,
        -- Period for which this interval is valid
   naNwElementID
                           [2] NANWElementID OPTIONAL,
        -- Unique ID of this NAS (Network Access Server)
    naProviderID
                           [3] NAProviderID OPTIONAL,
       -- Unique identifier of the provider managing this NAS.
    supportedAccessTypes [4] SEQUENCE OF NwAccessType OPTIONAL,
    location
                            [5] Location OPTIONAL,
    . . .
```

```
IPAddress ::= CHOICE
```

```
iPv4BinaryAddress [1] OCTET STRING (SIZE(4)),
iPv6BinaryAddress [2] OCTET STRING (SIZE(16)),
iPTextAddress [3] IA5String (SIZE(7..45)),
...
```

```
NAAssignedAddress ::= SEQUENCE
```

```
ł
   addressSetOrRangeOrMask [1] IPAddressSetOrRangeOrMask OPTIONAL,
   portNumber
                                [2] INTEGER OPTIONAL,
       -- populated with the outbound port number
   addressType
                               [3] ENUMERATED
   {
       unknown(0),
       internal(1),
       external(2),
        . . .
   } OPTIONAL,
   assignedTime
                               [4] TimeSpan OPTIONAL,
   destinationAddress
                               [5] IPAddress OPTIONAL,
       -- used in cases where a single external IP/port pair is translated to multiple internal
        -- IP/port pairs, with the destination IP/port used to multiplex them
                               [6] INTEGER OPTIONAL
   destinationPort
        -- used in cases where a single external IP/port pair is translated to multiple internal
        -- IP/port pairs, with the destination IP/port used to multiplex them
```

```
IPAddressSetOrRangeOrMask ::= CHOICE
{
    set [0] SEQUENCE OF IPAddress,
    range [1] IPRange,
    mask [2] IPMask
```

```
IPRange ::= SEQUENCE
    -- Things like 172.16.10.0/26
{
    prefix [0] IPAddress,
    subnetlength [1] INTEGER (1..128)
```

IPMask ::= SEQUENCE
 -- Things like 172.16.10.0/255.255.250.240
{
 base [0] IPAddress,
 mask [1] IPAddress

121

```
NABillingDetails ::= SEQUENCE
    subscriberID
                            [1] NaSubscriberID OPTIONAL,
    serviceID
                           [2] UTF8String OPTIONAL,
                          [3] ContactDetails OPTIONAL,
   billingAdaress
billingIdentifier
   billingAddress
                            [4] BillingIdentifier OPTIONAL,
                          [5] SEQUENCE OF BillingRecords OPTIONAL,
   billingRecords
   naTransactionID
                            [6] UTF8String OPTIONAL,
        -- Unique reference for this transaction/billing record
        -- Details to be defined on a national basis
   naTransactionStatus [7] UTF8String OPTIONAL
        -- Status of the transaction (i.e. "declined", "succeeded", etc.)
        -- Details to be defined on a national basis
```

```
SSCMode ::= ENUMERATED
{
    sSCMode1(1),
    sSCMode2(2),
    sSCMode3MultiPDUSession(3),
    sSCMode3Multihome(4),
```

```
} ...
```

PLMNID ::= OCTET STRING (SIZE(3))

UUID ::= OCTET STRING (SIZE(16))

RAT5Type ::= ENUMERATED
{
 nr(1),
 eutra(2),
 wlan(3),
 virtual(4),
 ...
}

```
AMFID ::= SEQUENCE
{
    aMFRegionID [1] AMFRegionID,
    aMFSetID [2] AMFSetID,
    aMFPointer [3] AMFPointer
```

AMFRegionID ::= INTEGER (0..255)

AMFSetID ::= INTEGER (0..63)

AMFPointer ::= INTEGER (0..1023)

END -- end of RDMessage

# E.4 Schematic view of ASN.1 definitions

networkAccess naSubscriber • validitv subscriberID naSubscriptions L NAServiceSubscription validity naServiceID naProviderID naAuthID options installationAddress fixIpAddress imsi allocatedDeviceIDs naServiceStatus registeredICCID nationalNASubscription paymentDetails additionalIPAddresses allocatedDevices mSISDNs registeredICCIDs sUPI gPSI allocatedDeviceIDs allocatedDevices subscriber naServiceUsage - naAccessTime naAuthID nwAccessType naStatus interval naDeviceId naDevice naNwElementID naAssignedAddress location dialUpInformation gprsInformation octetsDownloaded octetsUploaded subscriberID ePSInformation wifiInformation addressTranslationRecords naDevice additionalLocations sNSSAI notifyUri L fiveGSInformation naDevice - naDeviceId description location macAddress dslId imei umei subscriberID naNetworkElement - validity naNwElementID naProviderID supportedAccessTypes location naBillingDetails - subscriberID serviceID billingAddress billingIdentifier billingRecords naTransactionID ł naTransactionStatus

NOTE: This figure should be regarded only as an aid to understanding. In the event of a discrepancy between this figure and the text of the ASN.1 specification the ASN.1 specification is the leading one.

123

#### Figure E.1: Schematic representations of the major ASN.1 structures for network access services

# Annex F (informative): Basic set of search routines for Retained Data

# F.1 Example set of search routines

### F.1.1 Introduction

The purpose of this informative annex is to give some guidance for implementation of specific search routines.

The following set of search routines are given as guidelines. It is a national option to which extent this set is used and possibly extended with additional search cases.

This annex specifies search cases for retrieval of top level record types according to the table in clause F.1.2.

### F.1.2 Summary of search case

Record type	Clause(s)	Comments, search parameters
Any records		
timeSpan T1-T2		For any search, a time span relating to time of retention is to be provided.
Telephony Record		
telephonySubscriber	F.2.1	Subscriber ID, name, address, phone number (originating/terminating), national registration identifier.
telephonyBillingDetails	F.2.2	Subscriber ID.
telephonyServiceUsage	F.2.3	Phone number (originating/terminating), device ID (IMEI), location (originating).
telephonyDevice	-	Implicit through service usage. Since this is CPE, the identity of which will not be known except in conjunction with usage, it is not relevant to guery about it independently.
telephonyNetworkElement	F.2.4	Network element ID, location.
Message Record		
msgSubscriber	F.3.1	Subscriber ID, name, address, message store ID, national registration identifier.
msgServiceUsage	F.3.2	Subscriber ID, sender address, recipient address.
Network Access Record		
naSubscriber	F.4.1	Subscriber ID, name, address, NA device id, national registration identifier, location (of access point), MAC address, DSL ID.
nsServiceUsage	F.4.2	Device ID, location (of access point), MAC address, DSL ID.
naDevice	-	Implicit through service usage or subscriber data. Since this is CPE, the identity of which will not be known except in conjunction with usage, it is not relevant to query about it independently.
naNetworkElement	-	Implicit through service usage. Since this is equipment in the network, which is not specific to any individual user, it is not relevant to query about it independently.

### F.1.3 Subscriber records

The subscriber records are retrieved per service by providing the appropriate service-specific subscriber record type, filled in with applicable search parameters.

# F.2 Telephony data

### F.2.1 Telephony subscriber

Search parameter	Result
subscriberId	Telephony subscriber record with matching subscriber id is returned.
registeredNumber	Subscriber record for telephony service with matching phone number is returned.
Name, address	Subscriber record(s) with matching subscriber name and/or address are returned.
	Subscriber record with matching national registration id are
(any service)	returned.

### F.2.2 Telephony billing details

The billing details for a specific telephony subscriber will be returned.

Search parameter	Result
subscriberId (telephony)	Billing records for the supplied subscriber id will be returned.

### F.2.3 Telephony service usage

Records of telephony service usage will be returned through search on one or more of the following parameters in **partyInformation**.

Search parameter	Result
partyNumber	All telephony service usage records containing the provided party
pareynamber	number (originating/terminating) will be returned.
deviceID	All telephony service usage records containing the provided device
deviceid	id (originating/terminating) will be returned (see note).
Location	All telephony service usage records made from the provided location
LOCALION	(originating) will be returned.
NOTE: In practical use the type of device id will be an IMEI.	

### F.2.4 Telephony network element

Searches on telephony network elements are relevant for finding where a certain cell-id is located or which cell-ids are located in a certain area at some given time. Search parameters are one of:

Search parameter		Result	
		Entry of a network element ID will return the record containing cell information for this ID (see note 1).	
		Entry of location data will return network element IDs within the specified area (see note 2).	
	NOTE 1: It ought to be possible to use wildcarding for network ID, which would return a set of matching records, which subsequently may be analysed to select those which are located within an area of interest.		
NOTE 2:	NOTE 2: This assumes that the input parameters can be given according to a format specifying an area and that network elements are searchable based on a delimited area.		

# F.3 Messaging data

# F.3.1 Message subscriber

Search parameter	Result
subscriberId	Messaging subscriber record with matching subscriber id is returned.
msgStoreId	Subscriber record for messaging service involving the supplied storage id (mailbox id) is returned.
Name, address	Subscriber record(s) with matching subscriber name and/or address are returned.
nationalRegistration/identificationNumber	Subscriber record with matching national registration id is returned.

### F.3.2 Message service usage

Usage records for message services may be found through the following parameters of msgTransmission.

Search parameter	Result
subscriberID (for messaging)	Service usage records for the given subscriber ID will be returned.
	Usage records, which contain a sender address matching the entry, will be returned.
	Usage records, which contain a recipient address matching the entry, will be returned.

# F.4 Network Access data

### F.4.1 NA subscriber

Search parameter	Result
subscriberId	Subscriber record with matching subscriber id is returned.
IName address	Subscriber record(s) with matching subscriber name and/or address are returned.
nationalRegistration/identificationNumber	Subscriber record with matching national registration id is returned.

In addition to this, the following parameters in **allocatedDeviceIDs** may be used to retrieve network access subscriber data.

Search parameter	Result	
naDeviceId	Subscriber record containing the given device ID will be returned (see note).	
Location	Subscriber record containing the given location will be returned.	
macAddress	Subscriber record containing the given MAC address will be returned.	
dslID	Subscriber record containing the given DSL ID will be returned.	
naAssignedAddress	Usage records containing the given IP address will be returned.	
NOTE: It is assumed that a network access device (typically a DSL or cable modem) relates to a specific subscribed access service.		

# F.4.2 NA service usage

Searches for NA service usage can be made based on the user device, as recorded in **naDevice**.

Search parameter	Result
naDeviceId	Usage records containing the given device ID will be returned.
Location	Usage records containing the given location will be returned.
macAddress	Usage records containing the given MAC address will be returned.
dslID	Usage records containing the given DSL ID will be returned.

### Annex G (informative): Examples of search routines

## G.1 Introduction

This annex gives extra details for how to implement a number of search routines described in annex F.

Each clause takes an example request from annex F, and shows how it would be constructed using this handover standard. The example shows the inputs (listed in annex F), and a diagram representing the PDU for the request message.

# G.2 Example for telephony subscriber query in clause F.2.1

This clause describes how to construct the following telephony subscriber request, described in clause F.2.1.

The specific question is: Please provide data for subscriptions with telephone number 0123456789, which were started in the time span between 1 August 2008 and 15 September 2008.

Request Parameter	Value
realstereanumber	Subscriber record for telephony service with matching phone number is returned.
timeSpan	A range of times for the start of the subscription. In cases where endTimes are provided as part of a constraint, a non-populated value in a record can be considered to be greater than the specified endTime in the constraint.

#### RetainedDataMessage

```
retainedDataHeader
 L (header information, as described in clause 6.1)
retainedDataPayload
 L requestMessage
     requestPriority = NORMAL (per national implementation)
requestParameters
         equals
           L telephonyRecord
              L telephonySubscriber
                 L subscribedTelephonyServices
                     L registeredNumber = 0123456789
         greaterThanOrEqualTo
           L telephonyRecord
              L telephonySubscriber
                 L subscribedTelephonyServices
                    L timeSpan
                       L startTime = 20080801000002
         lessThanOrEqualTo
           L telephonyRecord
              L telephonySubscriber
                 L subscribedTelephonyServices
                     L timeSpan
                        L startTime = 20080915235959Z
```

Figure G.1: Example for telephony subscriber query

# G.3 Example for telephony service usage query in clause F.2.3

This clause describes how to construct the following telephony subscriber request, described in clause F.2.3.

The specific question being asked is: Please provide service usage records for phone number 0123456789 for calls, which were initiated from that number between 5 September 2008 and 15 September 2008.

Request Parameter	Value
partyNumber	Telephone number of interest in the call.
partyRole	Role (originating or terminating) of the telephone number specified. To request all calls involving the given number, regardless of its role, this parameter can be omitted.
timeSpan	A range of times for the start of the call.

#### RetainedDataMessage

```
retainedDataHeader
  L (header information, as described in clause 6.1)
retainedDataPayload
   L requestMessage
        requestPriority = NORMAL (per national implementation)
requestParameters
           requestParameters
                  equals
                     L
L
L
L
L
L
L
L
L
L
L
L
L
L
L
L
L
L
L
L
L
L
L
L
L
L
L
L
L
L
L
L
L
L
L
L
L
L
L
L
L
L
L
L
L
L
L
L
L
L
L
L
L
L
L
L
L
L
L
L
L
L
L
L
L
L
L
L
L
L
L
L
L
L
L
L
L
L
L
L
L
L
L
L
L
L
L
L
L
L
L
L
L
L
L
L
L
L
L
L
L
L
L
L
L
L
L
L
L
L
L
L
L
L
L
L
L
L
L
L
L
L
L
L
L
L
L
L
L
L
L
L
L
L
L
L
L
L
L
L
L
L
L
L
L
L
L
L
L
L
L
L
L
L
L
L
L
L
L
L
L
L
L
L
L
L
L
L
L
L
L
L
L
L
L
L
L
L
L
L
L
L
L
L
L
L
L
L
L
L
L
L
L
L
L
L
L
L
L
L
L
L
L
L
L
L
L
L
L
L
L
L
L
L
L
L
L
L
L
L
L
L
L
L
L
L
L

                          L telephonyServiceUsage
                                L partyInformation
                                      partyNumber = 0123456789
partyRole = 0 (=originating-Party)
                 greaterThanOrEqualTo
                     L telephonyRecord
                          L telephonyServiceUsage
                                L communicationTime
                                      L timeSpan
                                           L startTime = 20080905000000Z
                  lessThanOrEqualTo
                     L telephonyRecord
                          L telephonyServiceUsage
                                L communicationTime
                                      L timeSpan
                                            L startTime = 20080915235959Z
```

#### Figure G.2: Example for telephony usage query

NOTE: Regarding the response records returned in this example: provided a record meets the criteria in the request, then both the begin- and end-time can be included in the response (if they are part of the communication record).

### Annex H (informative): Further information on data categories

# H.1 General

There is a distinction between data categories that are based on user activity (such as Usage data) and those that are independent of user or network activity - information not generated or processed by network elements (such as Subscriber or Network Element information).

130

The distinction in type of request is made to allow national adaptation of the present document. The distinctions can be necessary for different levels of authorizations and/or providers. The distinction for different levels of authorizations and/or providers can also be met by national adaptation of the field delivered in the reply. A single request can contain a combination of types (e.g. a, b and c for a generic activity request).

### H.2 Further information on subscriber data

### H.2.1 Subscriber data requests

The following records could be used to make a subscriber data request:

- a) Name.
- b) Address.
- c) Postcode (with street number).
- d) National ID no.
- e) Birth date.
- f) Service identifier (e.g. phone/network number, email address, IP-addresses, device-ID, log on names, etc.).
- g) Location.

Ad g): Discussion on prepaid identification.

In order to be selective a combination of entries can be made. The allowed single and combined entries are a national issue.

### H.2.2 Generic subscriber data records

This clause contains the Subscriber Data Reply information. As this information is not derived from network information it can be structured more open and might not be addressed in the network based clauses.

The reply to a subscriber data request will depend on the structure and the fields available in the CSP's subscriber database and the national juridical framework.

In general the reply contains:

- a) Names.
- b) Addresses.
- c) Birth dates.

EXAMPLE: A Subscriber Data Request even within one nation can have different levels of authorizations: billing information and/or a PUK-code will not be part of a "standard" request.

- d) Service identifier.
- e) Authentication.
- f) Applicable services.
- g) Applicable supplementary services.
- h) Service association.
- i) Timestamp.
- Ad a): Multiple names, addresses and birth dates can be available for the subscriber, billing and phonebook information.
- Ad d): The service identification can be the phone numbers, email addresses, permanent IP-addresses, log on names, conference call identifier, etc.
- Ad e): Depending on national regulations, no authentication information will be given, type will be given (credit card, passport, etc.) or details will be given (credit card number, passport number, etc.).
- Ad f): The applicable services can be given as type of subscriptions and as a list of applicable network services. (For example a mobile subscription can be called "Budget II" and can give access to all GSM services excluding GPRS and UMTS, also a limitative list GSM, GPRS, UMTS-PS, and UMTS-CS could be given.)
- Ad g): The entry can be associated with CSP activated services like call bearing, ex- number, carrier pre-select, 0800/0900 number, multiple SIM, PUK-code, etc.
- Ad h): A service identifier is associated with a specific service or tele service (for example a MS-ISDN can be associated with a service like GSM and/or UMTS and within GSM it can also associate to the tele service voice, fax or data).

### H.2.3 Service Specific Subscriber Reply Data

- a) Service identifier.
- b) Applicable services.
- c) Applicable supplementary services.
- d) Service association.
- e) Timestamp.

### H.3 Further information on usage data

#### H.3.1 Usage requests

Usage requests would typically be based on:

- a) Network addresses (for example IMSI, email, IP-address).
- b) User addresses (for example (MS-) ISDN, email, URI).
- c) Hardware address (device-ID for example IMEI, MAC).
- d) Location (for example CellID).

Usage data can be broken down into the following sub-categories:

- a) Usage: Traffic data.
- b) Usage: Traffic data related information.
- c) Usage: Communication independent user activities.
- d) Usage: Network activity data.

### H.3.3 Usage: Traffic Data (Reply)

In general the reply contains:

- a) Network addresses.
- b) User addresses.
- c) Communication entity.
- d) Tele-/bearer service used.
- e) Supplementary service.
- f) Timestamp.
- Ad c): The association of the network/user address with the role in the communication (A, B, C-address, FROM/TO/CC/BCC, etc.).

### H.3.4 Usage: Traffic Data related information (Reply)

In general the reply contains:

- a) Hardware address.
- b) Location.
- c) Timestamp.

### H.3.5 Usage: communication independent user activities (Reply)

In general the reply contains:

- a) User associated log on/off.
- b) (de)activation of supplementary services.
- c) Pre paid updates.
- d) Timestamp.

### H.3.6 Usage: network Activity Data (Reply)

In general the reply contains:

- a) Equipment/Network associated log on/off.
- b) Roaming information.
- c) Timestamp.

# H.4 Further information on network element data

### H.4.1 Network element requests

Network element requests would typically be based on:

- a) Location.
- b) Network element.
- Ad a): The association between a location in WGS84 or Postcode to the likely CellIDs can be requested.
- Ad b): The association of for example between a CellID and its location and direction can be requested.

### H.4.2 Network Configuration Data Reply Data

In general the reply contains:

- a) Location association with network elements.
- b) Network element association with location.
- c) Timestamp.

# Annex I (informative): Manual techniques

Manual techniques can include:

- Use of phone, fax or email for HI-A or HI-B.
- Use of physical storage media (e.g. DVD) for HI-B.

For all manual uses, the following principles are recommended:

• The message flows (clause 5) should be broadly followed although acknowledgements may be unnecessary or not practical.

134

- It is strongly recommended that the content of the messages should follow the messages defined in clause 6.
- Lower layers (encoding, transport, etc.) (clause 7) in general would not be followed. Where appropriate, consistent encoding schemes are recommended.

### Annex J (informative): Single versus multi-part deliveries

# J.1 General

Subject to national agreement, the multi-part delivery of results may be used replacing the default single shot delivery (clause 5.1.7). In clause 5.2.3 the option of delivering results of an RD query in multiple parts is described. When multi-part is set as possible national delivery option, a CSP may promptly send data that are at hand and follow up with data that takes longer to collect, if and when available. There is however no rule for when to apply multi-part deliveries. In absence of such guidance it is likely that all deliveries will be made in multiple parts, since additional data might always be available. It is also undefined when to send the final message, so the transfer will tend to be open-ended.

In this annex there is an elaboration of criteria for when to apply multi-part deliveries.

# J.2 Criteria for multi-part delivery

The maximum time allowed for transfer of retained data from a network element to a storage from which it can be retrieved is called "latency time" (TL). This time may vary, depending on type of network element and operating conditions. An upper limit for TL under different conditions may be set in national requirements. When a request for retained data is made, the related time span is specified as T1-T2. This means that retained data for all events that have occurred during the time span between T1 and T2 and meet the search criteria are to be sent to the receiving authority. T2 will be less than or equal to the time of the request, TR (see however clause J.3). If TL is larger than the difference between TR and T2, some retained data from before T2 can be expected to be collected later than TR, such that multi-part delivery will be necessary, if available data are sent promptly. At a time T2+TL, it can be assumed that all events have been collected.

Figures J.1 and J.2 illustrate the conditions for single- vs multi-part deliveries.

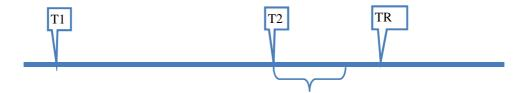


Figure J.1: TR occurs later than T2+TL and thus a single part delivery can be applied

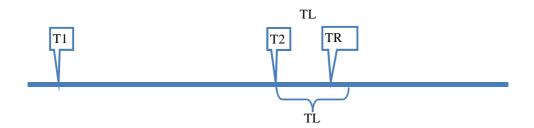


Figure J.2: TR occurs earlier than T2+TL, so a multi-part delivery should be applied

In figure J.2, the last delivery should be sent at time T2+TL, indicating that transmission is complete.

- NOTE 1: A CSP may choose to make multi-part deliveries in a sequence in order to break up large transmission volumes into more manageable parts.
- NOTE 2: It may be agreed to have a single delivery when all data are available, rather than applying multiple deliveries.

### J.3 Subscriptions into the future

It is conceivable to make T2 larger than TR, i.e. subscribe to delivery of retained data into the future. This is a subject for national preferences. A LEA may also choose to repeat the request at certain intervals until an investigation has been closed.

# Annex K (informative): Change Request History

Status of the present document: ETSI TS 102 657 Handover interface for the request and delivery of retained data		
TC LI approval date	Version	Remarks
October 2008	V1.1.1	First publication of the TS after approval by ETSI/TC LI#19 (30 September - 2 October 2008; Prague) (Withdrawn!!) Rapporteur is Mark Shepherd (NTAC)
December 2008	V1.1.2	Re-publication of First publication of the ETSI TS 102 657 -> v1.1.1 + attachments is to be withdrawn. Correction needed because of modifications made in draft v1.1.1 by editHelp during publication process without informing ETSI/TC LI. ASN.1 and XML attachments are brought in line with ASN.1 definition in the specification. PvdA
February 2009	V1.2.1	Included Change Requests: TS102657CR001r1 (Cat F) Error message information clarifications TS102657CR002r1 (Cat F) Revised error message information TS102657CR003r1 (Cat C) Inclusion of RDHI UMTS fields TS102657CR005r2 (Cat B) Inclusion of subscriberID in telephonyDevice TS102657CR006r1 (Cat C) Adding postal location information to Location TS102657CR007 (Cat C) Additional fields for NAT/PAT support TS102657CR008r1 (Cat C) Changes to email specification TS102657CR008r1 (Cat C) Adding decimal geoCoordinates to GSMLocation TS102657CR010r1 (Cat F) Cleanup Corrections TS102657CR012 (Cat B) Additional fields for second surname in ASN.1 "PersonName" definition These CRs were approved by TC LI#20 (3 - 5 February; Levi) Version 1.2.1 prepared by Mark Canterbury (NTAC)
July 2009	V1.3.1	Included Change Requests: TS102657CR009r1 (Cat B) Error Data Retention for MMS TS102657CR013 (Cat B) Addition of per-subscription device allocation TS102657CR014 (Cat B) Addition of traffic volumes to NAServiceUsage TS102657CR015r1 (Cat B) Addition PUK code to TelephonySubscription TS102657CR016r1 (Cat B) Addition of extra TelephonyEventTypes TS102657CR017r1 (Cat F) Cleanup of RDHI TS TS102657CR018r1 (Cat B) Addition of new ASN.1 parameters TS102657CR020r1 (Cat B) Enabling the transmission of warrants independently of a certain request TS102657CR021 (Cat B) Data Retention for EMS TS102657CR022 (Cat B) National parameters These CRs were approved by TC LI#21 (29 June - 1 July 2009; Sophia Antipolis) Version 1.3.1 prepared by Mark Canterbury (NTAC)
September 2009	V1.4.1	Included Change Requests: TS102657CR023 (Cat D) Description of the SMS and MMS TS102657CR024r1 (Cat D) Addition of per-subscription device Cleanup of RDHI TS TS102657CR025 (Cat B) Additional MMS delivery flag These CRs were approved by TC LI#22 (22-24 September 2009; Trouville) Version 1.4.1 prepared by Mark Canterbury (NTAC)
February 2010	V1.5.1	Included Change Requests: TS102657CR004r2 (Cat B) Additional fields for the RDHI on Multimedia Services TS102657CR028r1 (Cat B) Additional cell information TS102657CR030 (Cat B) Extra explanatory MMS status text These CRs were approved by TC LI#23 (9-11 February 2010, Rome) Version 1.5.1 prepared by Mark Canterbury (NTAC)

137

ETSI

Status of the present document: ETSI TS 102 657 Handover interface for the request and delivery of retained data		
TC LI approval date	Version	Remarks
July 2010	V1.6.1	Included Change Requests: TS102657CR031 (Cat D) Corrections on cross-references and on responseStatus "responseUnavailable" TS102657CR032 (Cat C) Acknowledgements via handover interface ports A and B TS102657CR035 (Cat B) Extra email addresses TS102657CR034 (Cat B) Billing details for email services TS102657CR038 (Cat D) Corrections to Multimedia services section TS102657CR039r1 (Cat B) Additions to Multimedia services section TS102657CR032r1 (Cat B) Addition of a status field to network access subscription TS102657CR033 (Cat B) Addition of ICCID field in network access structure TS102657CR036r1 (Cat B) Single versus Multi-part deliveries These CRs were approved by TC LI#24 (15-17 June 2010, Aachen) Version 1.6.1 prepared by Mark Canterbury (NTAC)
September 2010	V1.7.1	Included Change Requests: TS102657CR040 (Cat B) National parameters in NASubscription TS102657CR041r1 (Cat B) Extra information in billing records TS102657CR042 (Cat B) Extended location information TS102657CR043 (Cat B) Optional parameters "profession" in the IndividualInfo sequence TS102657CR044 (Cat B) Swiss Map Datum CH1903 in Location information These CRs were approved by TC LI#25 (21-23 September 2010, St. Petersburg) Version 1.7.1 prepared by Mark Canterbury (NTAC)
February 2011	V1.8.1	Included Change Requests: TS102657CR046 (Cat D) Clarification of example G.2 TS102657CR047 (Cat B) Addition of endReason field to NAServiceUsage TS102657CR048 (Cat F) Correction to Single versus Multi-part deliveries TS102657CR049 (Cat B,C) Addition of direct TCP delivery of XML messages These CRs were approved by TC LI#26 (15-17 February 2011, Sophia Antipolis) Version 1.8.1 prepared by Mark Canterbury (NTAC)
September 2011	V1.9.1	Included Change Requests: TS102657CR045r2 (Cat B) Transport level timeouts TS102657CR051 (Cat F) Correction of error in ASN.1 part TS102657CR053r2 (Cat F) Modification of requirement for handling unavailable parameters TS102657CR054r2 (Cat F) Clarification/extension of definitions TS102657CR055 (Cat F) Inconsistency concerning IP Multimedia Subsystem handling TS102657CR055 (Cat F) Inconsistency concerning IP Multimedia Subsystem handling TS102657CR0567 (Cat D) Supplementary note to IMEI TS102657CR059r1 (Cat F) Editorial corrections TS102657CR069r1 (Cat B) Subscription payment details TS102657CR061 (Cat B) Adding TransactionID and TransactionStatus parameters for NABilling records TS102657CR063 (Cat B) Adding the parameter "subscriberID" to the "NAServiceUsage" and "NADevice" sequences TS102657CR064 (Cat F) Corrections of definitions in ETSI TS 102 657 clause D.2.4.1 These CRs were approved by TC LI#27 (28-30 June 2011, Mariehamn TS102657CR065 (Cat D) Correction of wrong reference to ETSI TS 125 413 TS102657CR068r2 (Cat D) Correction of wrong reference to ETSI TS 125 413 TS102657CR068r2 (Cat D) Clarification: using responseIncomplete and responseComplete on multi-part-delivery TS102657CR069 (Cat B) Addition of partyType and dialled digits to telephony party information TS102657CR069 (Cat B) Addition of partyType and dialled digits to telephony party information TS102657CR071 (Cat F) Party information definition for DR TS102657CR071 (Cat B) ResponseNumber for parallel usage of the method multi-part delivery These CRs were approved by TC LI#28 (13-15 September 2011, Mariehamn Version 1.9.1 prepared by Mark Canterbury (NTAC)

Status of the present document: ETSI TS 102 657 Handover interface for the request and delivery of retained data		
TC LI approval date	Version	Remarks
March 2012	V1.10.1	Included Change Requests: TS102657 CR066r1 (Cat F) Integrated Circuit Card ID (ICCID) in "Service Usage" data TS102657 CR073r1 (Cat F,D) Alignment of parameter definitions with ASN.1 definitions TS102657 CR074r1 (Cat F) Correction of various errors in the document TS102657 CR075r1 (Cat F) Text improvements and clarifications TS102657 CR076r1 (Cat B) Addition of supplementary messages TS102657 CR077 (Cat D) Referencing SAI (Service Area Identifier) These CRs were approved by TC LI#29 (24-26 January 2012, Dublin) Version 1.10.1 prepared by Mark Canterbury (NTAC)
October 2012	V1.11.1	Included Change Requests: TS102657 CR079r1 (Cat B) Retained Data EPS Informations This CR was approved by TC LI#31 (25-27 September 2012, Split)
		Version 1.11.1 prepared by Mark Canterbury (NTAC)
June 2013	V1.12.1	Included Change Requests: TS102657 CR081r1 (Cat B) Updates for RDHI This CR was approved by TC LI#33 (11-13 June 2013 Joensuu)
		Version 1.12.1 prepared by Rapporteur
September 2013	V1.13.1	Included Change Requests: TS102657 CR082r1 (Cat B) Addition of pre-pay flag beyond Telephony This CR was approved by TC LI#34 (24-26 September 2013 Edinburgh)
		Version 1.13.1 prepared by Rapporteur
January 2014	V1.14.1	Included Change Requests: TD009 - CR083 (Cat C) Additional address types TD010r1 - CR084 (Cat B) Update for Network Address Translation TD012 - CR086 (Cat C) Changes for WiFi <sup>™</sup> TD014 CR087 (Cat F) Missing reference for telephony location TD017r2 CR088 (Cat C) Transmitter Details Technology TD018r1 CR089 (Cat C) EPS location TD029r2 CR090 (Cat B) Max Records Per Batch TD030r1 CR091 (Cat C) Updates to multimedia TD031r1 CR092 (Cat C) Updates to Network Access CR approved by TC LI#35 (Milan) Version 1.14.1 prepared by Rapporteur
June 2014	V1.15.1	TD027 CR093 (Cat F) Update to references TD028r1 CR094r1 (Cat C) Device details TD032r1 CR095r1 (Cat F) XSD correction (change to XSD file only)
September 2014	V1.16.1	TD029r2 CR097r2 (Cat C) Minor issues (Para 5.2.2 and 6.4)
September 2015	V1.17.1	TD028r1 CR098r1 (Cat B) Selective requests by using XPATH notation TD029r2 CR099r2 (Cat B) Additional ASN.1 parameters TD009r1 CR100r1 (Cat B) Additional locations information for mobile Network Access
February 2017	V1.18.1	LI(16)P43020r2 CR101r2 (Cat B) Location for maritime and air mobile comm. LI(17)P44008 CR102 (Cat F) Error in RDMessagever17.xsd, NAServiceUsage Tree LI(17)P44017r3_CR103r3 (Cat B) Adding parameter RequestType LI(17)P44018r4 CR104r4 (Cat B) Adding parameters numberOfRecordsLimit and numberOfRecordsFound LI(17)P44019r1 CR105r1 (Cat B) MSISDN in NAServiceSubscription LI(17)P44020r4 CR106r4 (Cat B) Access Network Information in MultimediaPartyInformation
June 2017	V1.19.1	LI(17)45034r2 CR107r2 (Cat B) PaniHeaderContent parameter
October 2017	V1.20.1	LI(17)46015r1 CR108r1 (Cat F) Upgrade of reference FIPS 186 LI(18)47038r1 CR 109r1: MultimediaServiceRegistrationInfo references country
February 2018	V1.21.1	subdivision instead of country

139

Status of the present document: ETSI TS 102 657 Handover interface for the request and delivery of retained data			
TC LI approval date	Version	Remarks	
June 2018	V1.22.1	LI(18)P48021r2 CR110r2 (Cat B) Addition of an External Identifier and of a Request Flag to the Retained Data Header LI(18)P48022r2 CR111r2 (Cat B) Addition of parameters to common fields LI(18)P48023r2 CR112r2 (Cat B) Addition of parameter bSSID to location LI(18)P48024r2 CR113r2 (Cat B) Addition of Telephony and Multi-SIM Support to Multimedia Subscription and Usage LI(18)P48025r2 CR114r2 (Cat B) Addition of multi-ICCID in Network Access LI(18)P48026r3 CR115r3 (Cat B) Addition of parameter MsgForwardingAddresses and MsgStoreSubscriberRelatedIDs to MsgStore	
July 2019	V1.23.1	LI(19)P51036r1 CR117r1 (Cat B) New MapDatum for Switzerland LI(19)P51037r1 CR118r1 (Cat B) Linking subscriptions with payment transactions LI(19)P51038r2 CR119r2 (Cat B) Providing passport or ID copy LI(19)P51039r3 CR120r3 (Cat B) Providing copy of bill LI(19)P51040r2 CR121r2 (Cat F) Change ratType of epsInformation to OPTIONAL in ASN.1 definition LI(19)P51047r5 CR122r5 (Cat B) New parameters for retained data	

# History

Document history			
V1.1.1	November 2008	Publication (Withdrawn)	
V1.1.2	December 2008	Publication	
V1.2.1	June 2009	Publication	
V1.3.1	September 2009	Publication	
V1.4.1	December 2009	Publication	
V1.5.1	June 2010	Publication	
V1.6.1	September 2010	Publication	
V1.7.1	October 2010	Publication	
V1.8.1	June 2011	Publication	
V1.9.1	December 2011	Publication	
V1.10.1	September 2012	Publication	
V1.11.1	November 2012	Publication	
V1.12.1	August 2013	Publication	
V1.13.1	November 2013	Publication	
V1.14.1	March 2014	Publication	
V1.15.1	August 2014	Publication	
V1.16.1	October 2014	Publication	
V1.17.1	December 2015	Publication	
V1.18.1	April 2017	Publication	
V1.19.1	August 2017	Publication	
V1.20.1	November 2017	Publication	
V1.21.1	April 2018	Publication	
V1.22.1	September 2018	Publication	
V1.23.1	August 2019	Publication	

141