
ETSI TS 100 614 V7.0.1 (1999-07)

Technical Specification

Digital cellular telecommunications system (Phase 2+); Security management (GSM 12.03 version 7.0.1 Release 1998)



Reference

DTS/SMG-061203Q7 (50003i0r.PDF)

Keywords

Digital cellular telecommunications system, Global System for Mobile communications (GSM)

ETSI

Postal address

F-06921 Sophia Antipolis Cedex - FRANCE

Office address

650 Route des Lucioles - Sophia Antipolis Valbonne - FRANCE

Tel.: +33 4 92 94 42 00 Fax: +33 4 93 65 47 16 Siret N° 348 623 562 00017 - NAF 742 C Association à but non lucratif enregistrée à la Sous-Préfecture de Grasse (06) N° 7803/88

Internet

secretariat@etsi.fr
Individual copies of this ETSI deliverable
can be downloaded from
http://www.etsi.org
If you find errors in the present document, send your
comment to: editor@etsi.fr

Copyright Notification

No part may be reproduced except as authorized by written permission. The copyright and the foregoing restriction extend to reproduction in all media.

© European Telecommunications Standards Institute 1999. All rights reserved.

Contents

Intelle	ectual Property Rights	6
Forew	vord	6
Introd	luction	6
1	Scope	8
2	References	8
3	Abbreviations	9
4 4.1	Management of security features	
4.2	Subscriber Identity (IMSI) authentication management	10
4.3	Data confidentiality over the air interface	
4.3.1	Encryption and algorithm management	
4.3.2 4.4	Key management	
5 5.1	Security management mechanisms	
5.2	Information gathering mechanisms	
5.2.1	Use of scanners	
5.2.2	Audit trail mechanisms	
5.3	Alarm reporting mechanisms	13
6	Security procedures	13
6.1	Subscriber Identity confidentiality management procedures (TMSI)	
6.1.1	Timer for Periodic Location Update	
6.1.2	Selector when TMSI reallocation shall be done	
6.2	Subscriber Identity authentication management procedures	
6.2.1	Selector when authentication shall be performed	
6.2.2	Open Identification of MS (authentication retried)	
6.2.3	Parameters for generation and use of authentication vector	
6.3	Encryption and algorithm management procedures	
6.3.1	Encryption Management Procedures	
6.3.2 6.4	Algorithm management procedures	
6.4.1	Selector when IMEI check shall be performed.	
6.5	Use of counters for security purposes	
6.5.1	Open transfer of IMSI	
6.5.2	IMEI related counters	
6.5.3	Authentication failure	17
6.5.4	Additional security counters	
6.5.5	Security-related scan reporting	
6.6	Security reporting	
6.6.1	Security alarm reports	
6.6.1.1 6.6.1.2		
6.6.1.2		
6.6.1.4	•	
6.6.1.5	1	
6.6.1.6		
6.6.1.7		
6.6.1.8	IMSI confidentiality failure In MSC	20
6.6.2	Security audit trail reports	20
7	Security management object model	20
7.1	Security object classes	

7.1.1	vlr1203AuthenticationFunction	21
7.1.2	vlr1203SubscriberIdFunction	21
7.1.3	vlr1203EquipmentIdFunction	22
7.1.4	msc1203EncryptionFunction	22
7.1.5	msc1203IMSIConfidentialityFunction	22
7.1.6	hlr1203SubscriberIdFunction	23
7.1.7	bts1203EncryptionFunction	23
7.2	Security attributes definitions	23
7.2.1	authenticationNecessaryWhen	23
7.2.2	authenticationRetriedAllowed	23
7.2.3	numberOfAuthenticationVectorsKept	
7.2.4	authenticationVectorReuseAllowed	
7.2.5	allocateNewTMSIWhen	
7.2.6	checkIMEIWhen	24
7.2.7	encryptionControl	
7.2.8	algorithmListMSC	
7.2.9	algorithmListBTS	
7.2.10	· ·	
7.2.11		
7.2.12		
7.2.13		
7.2.14	1 1	
7.2.15		
7.2.16	•	
7.2.17		
7.3	Notifications	
7.4	Name bindings	
7.4.1	vlr1203AuthenticationFunction	
7.4.2	vlr1203SubscriberIdFunction	
7.4.3	vlr1203EquipmentIdFunction.	
7.4.4	msc1203EncryptionFunction	
7.4.5	msc1203LMSIConfidentialityFunction	
7.4.6	hlr1203SubscriberIdFunction	
7.4.7	bts1203EncryptionFunction	
7.5	Parameters	
7.5.1	authenticationFailureInVLRParameter.	
7.5.2	imsiRequestFailureInVLRParameter	
7.5.2	imsiRequestFailureInVLRParameter	
7.5.4	imeiCheckViolationInVLRParameter	
7.5.4	imeiRequestFailureInVLRParameter	
7.5.6	imsiConfidentialityFailureInMSCParameter	
7.5.7	imsiConfidentialityFailureInHLRParameter	
7.5.7 7.6	Abstract syntax definitions	
7.0 7.7	Application contexts	
1.1	Application contexts	33
Anne	ex A (normative): Relation between the authentication and encryption attributes	35
<i>1</i> 11111C	(normative). Relation between the authentication and energy priori attributes	
Anne	ex B (normative): Additional security counters	38
	· · · · · · · · · · · · · · · · · · ·	
B.1	MSC security measurement function.	
B.1.1	Encrypted connection used	
B.1.2	Unencrypted connection used	
B.1.3	Connection to be Cleared Due to Incompatible Encryption	39
B.2	VLR Security Function	20
Б.2 В.2.1	Authentication Vectors Unavailable	
B.2.2	Subscriber unknown in HLR(VLR)	39
B.3	HLR Security Function	40
B.3.1	Subscriber Unknown in HLR	
B.3.2	Subscriber Unknown in AuC(HLR)	

Anne	ex C (normative):	Security measurement Object Model	41
C.1	Model structure and	content	41
C.2	Security measuremen	nt managed object classes	41
C.2.1		rementFunction	
C.2.2		mentFunction	
C.2.3	•	mentFunction	
	•		
C.3		nt package definitions	
C.3.1	•	easurement Function Packages	
		easurementFunctionPackage	
C.3.2 C.3.2	•	surement Function Packages	
	• •	ectionPackage	
C.3.2.		cryptionPackage	
C.3.3		surement Function Packages	
C.3.3.		ectorsUnavailablePackage	
		iberInHlrFromVlrPackage	
C.3.4		surement Function Packages	
C.3.4		iberInHlrPackage	
C.3.4		iberInAucPackage	
C.4		nt attribute definitions	
C.4.1	•	easurement Function Related Attributes	
C.4.1.		ementFunctionId	
C.4.2	•	surement Function Related Attributes	
C.4.2.		ectionUsed	
C.4.2.	• •	nnectionUsed	
C.4.2.		mpatibleEncryption	
C.4.3	VLR Security Meas	surement Function Related Attributes	44
C.4.3.		vailable	
C.4.3		ıHlrFromVlr	
C.4.4		surement Function Related Attributes	
C.4.4		iHlr	
C.4.4.	2 subsUnknownIr	1Auc	44
C.5	Security measuremen	nt name bindings	45
C.5.1	MSC Name Bindin	g	45
C.5.1.	1 mscSecurityMea	asurementFunction-"gsm1200:1993":mscFunction	45
C.5.2		J	
C.5.2.	1 vlrSecurityMeas	surementFunction-"gsm1200:1993":vlrFunction	45
C.5.3	HLR Name Binding	g	45
C.5.3	1 hlrSecurityMeas	surementFunction-"gsm1200:1993":hlrFunction	45
C.6	Security measuremen	nt behaviour definitions	45
C.6.1	•	asurement function behaviour	
C.6.2		asurement package behaviour	
C.6.3		asurement attribute behaviour	
C.7	•	nt abstract syntax definitions	
Anne	ex D (informative):	Index	47
	ex E (informative):	Change history	
	· · ·		
Histo	ry		51

Intellectual Property Rights

IPRs essential or potentially essential to the present document may have been declared to ETSI. The information pertaining to these essential IPRs, if any, is publicly available for **ETSI members and non-members**, and can be found in SR 000 314: "Intellectual Property Rights (IPRs); Essential, or potentially Essential, IPRs notified to ETSI in respect of ETSI standards", which is available **free of charge** from the ETSI Secretariat. Latest updates are available on the ETSI Web server (http://www.etsi.org/ipr).

Pursuant to the ETSI IPR Policy, no investigation, including IPR searches, has been carried out by ETSI. No guarantee can be given as to the existence of other IPRs not referenced in SR 000 314 (or the updates on the ETSI Web server) which are, or may be, or may become, essential to the present document.

Foreword

This Technical Specification (TS) has been produced by the Special Mobile Group (SMG).

The present document is concerned with the administration of subscriber related event and call data within the digital cellular telecommunications system.

The contents of the present document is subject to continuing work within SMG and may change following formal SMG approval. Should SMG modify the contents of the present document, it will be re-released by SMG with an identifying change of release date and an increase in version number as follows:

Version 7.x.y

where:

- 7 indicates GSM Phase 2+ Release 1998;
- x the second digit is incremented for all other types of changes, i.e. technical enhancements, corrections, updates, etc.;
- y the third digit is incremented when editorial only changes have been incorporated in the specification.

Introduction

The radio communications aspect of the GSM system makes it particularly sensitive to unauthorized use. For this reason, security mechanisms are defined for the GSM system:

- Subscriber identity (IMSI) confidentiality.
- Subscriber identity (IMSI) authentication.
- Data confidentiality over the air interface.
 - Mobile equipment security.

The use of these security features, is at the discretion of operators for non-roaming subscribers. For roaming subscribers however, the use of these security features is mandatory, unless otherwise agreed by all the affected PLMN operators (GSM 02.09 [1]).

A number of security parameters have been defined in the core specifications to support these security features. The IMSI is used to uniquely identify subscribers and the TMSI to provide subscriber identity confidentiality. The authentication vectors (Kc,RAND,SRES) are used in the authentication process and the ciphering key (Kc) is used to encrypt signaling and user data over the air interface. Finally the IMEI can be used to establish whether a piece of mobile equipment is suitable to be used on the network, i.e., approved and neither stolen nor faulty.

Formal definitions of these security mechanisms and their technical realization can be found in recommendations GSM 02.09 [2] and GSM 03.20 [3] respectively. The relevant messaging and procedures can be found in recommendations GSM 04.08 [4], GSM 08.08 [22], GSM 08.58 [23], and GSM 09.02 [5].

It is the objective of the present document to provide a standard mechanism for the management of the aforementioned security features and parameters.

1 Scope

The present document describes the management of the security related aspects in the GSM/DCS PLMN. The management of the relevant security services is addressed with respect to the following aspects:

- Overview of the security features;
- Description of the relevant management procedures;
- Modeling using the object oriented paradigm.

The definitions and descriptions of the security features and mechanisms are contained in the specifications of the underlying procedures and are not defined in the present document. References to appropriate GSM/DCS specifications have been made throughout the present document where necessary. Issues relating to the security of management (e.g. file transfer security, database security, inter-operator security, etc.) are not covered in the present document.

2 References

The following documents contain provisions which, through reference in this text, constitute provisions of the present document.

- References are either specific (identified by date of publication, edition number, version number, etc.) or non-specific.
- For a specific reference, subsequent revisions do not apply.
- For a non-specific reference, the latest version applies.
- A non-specific reference to an ETS shall also be taken to refer to later versions published as an EN with the same number.
- For this Release 1998 document, references to GSM documents are for Release 1998 versions (version 7.x.y).
- [1] GSM 02.09 (ETS 300 506): "Digital cellular telecommunication system (Phase 2); Security aspects".
- [2] GSM 03.03 (ETS 300 523): "Digital cellular telecommunication system (Phase 2); Numbering, addressing and identification".
- [3] GSM 03.20 (ETS 300 534): "Digital cellular telecommunication system (Phase 2); Security related network functions".
- [4] GSM 04.08 (ETS 300 557): "Digital cellular telecommunication system (Phase 2); Mobile radio interface layer 3 specification".
- [5] GSM 09.02 (ETS 300 599): "Digital cellular telecommunication system (Phase 2); Mobile Application Part (MAP) specification".
- [6] GSM 12.00 (ETS 300 612-1): "Digital cellular telecommunication system (Phase 2); Objectives and structure of Network Management (NM)".
- [7] GSM 12.02 (ETS 300 613): "Digital cellular telecommunication system (Phase 2); Subscriber, Mobile Equipment (ME) and services data administration".
- [8] CCITT M.3010: "Principles for a Telecommunication Management Network"
- [9] GSM 02.16 (ETS 300 508): "Digital cellular telecommunication system (Phase 2); International Mobile station Equipment Identities (IMEI)".
- [10] GSM 12.04 (ETS 300 615): "Digital cellular telecommunication system (Phase 2); Performance data measurements".

[11]	CCITT Recommendation X.720 (1992) (ISO/IEC 10165-1 (1992)): "Information technology - Open Systems Interconnection - Structure of management information : Management information model".
[12]	CCITT Recommendation X.721 (1992) (ISO/IEC10165-2 (1992)): "Information technology - Open Systems Interconnection - Structure of Management Information : Definition of Management Information".
[13]	CCITT Recommendation X.722 (1992) (ISO/IEC10165-2 (1992)): "Information technology - Open Systems Interconnection - Structure of Management Information: Guidelines for the Definition of Managed Objects".
[14]	CCITT Recommendation X.731 (1992) (ISO/IEC10164-2 (1992)): "Information technology - Open Systems Interconnection - Systems Management :Part 2: State management function".
[15]	CCITT Recommendation X.733 (1992) (ISO/IEC10164-4 (1992): "Information technology - Open Systems Interconnection - Systems Management :Part 2: Alarm Reporting Function".
[16]	CCITT Recommendation X.734 (1993) (ISO/IEC10164-5 (1993): "Information technology - Open Systems Interconnection - Systems Management :Event Report Management Function".
[17]	CCITT Recommendation X.735 (1992) (ISO/IEC10164-6 (1992): Information technology - Open Systems Interconnection - Systems Management: Log Control Function".
[18]	CCITT Recommendation X.736 (1992) (ISO/IEC10164-7 (1992): "Information technology - Open Systems Interconnection - Systems Management :Part 2: Security Alarm Reporting Function".
[19]	CCITT Recommendation X.740 (1992) (ISO/IEC10164-8 (1992): "Information technology - Open Systems Interconnection - Systems Management :Security Audit Trail Function".
[20]	GSM 12.20 (ETS 300 622): "Digital cellular telecommunication system (Phase 2); Base Station System (BSS) Management Information".
[21]	GSM 12.08 (ETS 300 627): "Digital cellular telecommunication system (Phase 2); "Subscriber and Equipment Trace".
[22]	GSM 08.08 (ETS 300 590): "Digital cellular telecommunication system (Phase 2); Mobile Switching Centre - Base Station System (MSC - BSS) interface Layer 3 specification".
[23]	GSM 08.58 (ETS 300 596): "Digital cellular telecommunication system (Phase 2); Base Station Controller - Base Transceiver Station (BSC - BTS) interface Layer 3 specification".
[24]	CCITT M.3100: "Generic Network Information Model"
[25]	GSM 12.30 (ETR 128): "ETSI object identifier tree; Common domain Mobile domain; O&M managed Object registration definition"

3 Abbreviations

For the purposes of the present document, the following abbreviations apply:

A3	Authentication Algorithm
A5	Ciphering Algorithm
A8	Ciphering Key Computation Algorithm
AuC	Authentication Centre
BCCH	Broadcast Control Channel
BSC	Base Station Controller
BSS	Base Station Sub-system
BTS	Base Transceiver Station
CKSN	Ciphering Key Sequence Number
CM	Call Management
EIR	Equipment Identity Register

GDMO Guidelines for the Definition of Managed Objects

HLR Home Location Register

IMEI International Mobile Equipment Identity
IMSI International Mobile Subscriber Identity

Kc Ciphering Key

Ki Individual Subscriber Authentication Key

LU Location Update
MAP Mobile Application Part
ME Mobile Equipment
MM Mobility Management

MO Mobile Originating, Managed Object

MOC Managed Object Class

MS Mobile Station

MSC Mobile Switching Centre
MT Mobile Terminating
NE Network Element
OS Operations System

PLMN Public Land Mobile Network

RAND Random Number Rec. Recommendation

SIM Subscriber Identity Module
SMS Short message service
SRES Signed Response to RAND
SS Supplementary Service

TMN Telecommunications Management Network
TMSI Temporary Mobile Subscriber Identity

TS Technical Specification VLR Visitor Location Register

4 Management of security features

Clause 4 identifies the manageable aspects of the security features in the previous clause. The security management mechanisms which can be used are listed in clause 5. Clause 6 defines the procedures introduced in clause 4, and clause 7 provides the object model for the management these parameters.

4.1 Subscriber Identity (IMSI) confidentiality management

Subscriber confidentiality in the GSM PLMN is provided by the use of the Temporary Mobile Subscriber Identity (TMSI) on the air interface. Avoiding the use of the International Mobile Subscriber Identity (IMSI) over the air interface by substituting the TMSI, provides both a high level of confidentiality for user data and signaling, and protection against the tracing of a user's location. This mechanism is described in GSM 03.20 [3] and the structure of the TMSI is described in GSM 03.03 [2].

As the frequency of reallocation of the TMSI has an effect on the subscriber confidentiality, a parameter is defined to provide control over it.

If the (old) TMSI is unknown to the Visitor Location Register (VLR) or wrong, the mobile subscriber can only be identified by using the IMSI. As encryption is not possible during that stage, the IMSI has to be sent unencrypted over the air interface. The occurrence of such an event (or similar) affects the quality of the subscriber confidentiality service. Counters are defined to provide information about this service.

4.2 Subscriber Identity (IMSI) authentication management

The GSM PLMN offers a mechanism for the authentication of subscriber identity. The purpose of this feature, is to protect the network against unauthorized use. It also enables the protection of the GSM PLMN subscribers, by making it practically impossible for intruders to impersonate authorized users.

Subscriber authentication may be included in the Mobile Application Part (MAP) procedures for access request and location update. The use of authentication should be under the control of the operator and a parameter is defined for this purpose.

Authentication may be retried to recover from failure due to incorrect TMSI by requesting open transfer of the IMSI over the air interface. This should be under the control of the operator and a parameter to this effect is defined.

To support authentication, vectors are generated in the AuC. The VLR requests these authentication vectors for use in the authentication procedures. Under exceptional conditions, these vectors may need to be reused. This may have an effect on the security of the network, and should be under the control of the operator.

4.3 Data confidentiality over the air interface

4.3.1 Encryption and algorithm management

In a GSM PLMN, encryption may be used to protect the confidentiality of data and signaling on the air interface .Two algorithms are essentially involved in the encryption process; the ciphering algorithm (A5) and the cipher key generation algorithm (A8). In general, the authentication algorithm (A3) and the A8 algorithm, are implemented as one in the AuC and the SIM, and may be operator-specific. The A5 algorithm is implemented in the ME and at the BTS.

The negotiation (between the MS and the MSC) of up to seven versions of the ciphering algorithm (A5/1, A5/2...,A5/7), is catered for in signaling. The MSC will then identify which of these versions are allowed by the network for this call (perhaps based on the user identity) and will pass the list of acceptable versions to the BSS. The BSS must then select a version from this list. If any versions in this list are supported by the BTS, then encryption must be used. For the case where multiple choices are available, the order of preference for this BSS selection should be set by the operator. A BTS related attribute specifying a priority ordered list of version choices is defined in the present document. If no version match is available, the MSC must decide whether or not to complete the call in unencrypted mode. An MSC related attribute to allow/prohibit unencrypted communications is defined in the present document.

4.3.2 Key management

Two types of keys are defined in GSM; the authentication key (Ki) and the cipher key (Kc).

The Ki is unique to the subscriber. It is stored in the SIM during pre-personalization and in the authentication centre

The Kc is normally generated at the same time as the authentication parameters. The same random number (RAND) that is passed through the A3 algorithm with the Ki during authentication, is passed through a different algorithm, the A8, again with the Ki to generate the Kc. The key Kc may be stored and used by the mobile station, until it is updated at the next authentication. Attention is necessary to achieve key consistency during all these operations and after (re)synchronization of nodes. This consistency is provided for by the use of the Ciphering Key Sequence Number (CKSN) and authentication retry.

The administration of the (IMSI,Ki) pair is described in recommendation GSM12.02 [7]. The generation of the Kc is described in recommendation GSM 03.20 [3].

4.4 Management of Mobile Equipment security

For equipment security, the international mobile equipment identity (IMEI) has been defined. The IMEI is physically secure in the ME, as defined in GSM 02.09 [1].

Equipment identification is achieved by requesting the IMEI from the ME. To control this identification, a parameter is defined in subclause 6.4.1 of the present document. It is used to select which MAP procedures shall include the request of the IMEI.

The Equipment Identity Register (EIR) is used to store IMEIs in the network. An IMEI is classified as white, gray or black.

The IMEI management functions related to the EIR are described in GSM 12.02 [7].

IMEI tracing can be used for the detection and elimination of security breaches. This process is also described in GSM 12.08 [21].

5 Security management mechanisms

In line with the requirements for GSM management (as defined in GSM 12.00 [6]), management of security features will be modeled according to the TMN principles defined in CCITT M.3010 [8] and X.722 [13]. Various standardized mechanisms, described in CCITT Recommandations [11] up to [19], are employed to derive the PLMN security management model.

Security management functions are modeled using:

- Security dedicated managed object classes, characterized by various attributes whose behavior is completely
 described.
- General objects defined in GSM 12-series and CCITT.

This approach enables the control of security features and allows for the use of various standardized managed objects.

The object model developed in the present document is based on the principle that the use of modeled objects should be minimized, in order to avoid unnecessary overheads. Security features are modeled through the definition of attributes and notifications, collected in related packages.

This clause of the present document identifies the specific mechanisms to be used for managing the features identified in clause 4.

The mechanisms are grouped into:

- mechanisms used for the control of security features
- mechanisms for obtaining information such as possible attempts at breaching security
- mechanisms which allow the analysis of security problems.

5.1 System control mechanisms

Control of security features is provided by the object classes and the attributes defined therein. Instantiation of a security managed object class within a managed element, provides access to the attributes that control the features within that element. Attributes are provided to represent various aspects of the security features. Values for these attributes can be set to change the behavior of the system. Where necessary, specific values or ranges of values are specified to determine permissible settings of these attributes.

5.2 Information gathering mechanisms

It is desirable to record the occurrence of various security events. Depending on the type of information, frequency of occurrence and the importance of the event, one of several mechanisms may be employed to record the occurrence:

- The use of scanners to collect and periodically report measurement information on high frequency or low importance events.
- The use of a counter associated with a metric object, allowing for the definition of threshold crossing and notification severity. Metric objects are not used however in the present document.
- The use of security alarms for high importance and/or infrequent events.

5.2.1 Use of scanners

Scanners are managed object classes which collect and report the values of the counters which are defined as attributes in other object classes. Some of the counters defined in GSM 12.04 [10] are used to count security-related events. Their complete definition and the definition of their collection process can be found in GSM 12.04 [10]. The list of the relevant counters is provided in subclause 6.5 of the present document.

5.2.2 Audit trail mechanisms

Some security events that occur during the life of a system may need to be reviewed immediately and immediate actions may need to be taken. For other events it may be useful to review the history in order to identify patterns of failures or abuse. It is recommended that this data is maintained in a log instance which holds security audit records. This log conforms to the general format of logs (defined in GSM 12.00 [6]), and may be kept either at the agent or at the manager side. The general usage conditions of this log is the same as that defined in GSM 12.00 [6]. The security audit trail mechanism, notification and record are defined in X.740 [19].

5.3 Alarm reporting mechanisms

The manager needs to be alerted whenever an event indicating a potential breach in the security of the PLMN is detected. This detection may be reported by an alarm notification.

The format of these alarm notifications is defined in CCITT X.736 [18]. The security alarm record is defined in X.721 [12].

The security alarm report shall identify the cause of the security alarm, its perceived severity and the event that caused it.

6 Security procedures

This clause describes the procedures and covers the technical details of the concepts discussed in clause 4.

Some security procedures (e.g. authentication, TMSI reallocation, IMEI checking) are activated conditionally. The activation of these procedures is controlled by administrable security triggers. Security triggers are defined for the various type of subscribers (home, visiting, ...). Each subscriber is assigned one of these subscriber types.

For each security procedure, security triggers can be assigned per subscriber type. For each subscriber type, the security triggers describe the condition on which the applicable security procedure is to be performed. The condition is defined in terms of predefined triggering events, e.g. the establishment of a mobile originating call, a periodic location update, ... The predefined triggering events may be assigned to groups based on how often the operator wants the security procedure to be activated: never, always or after a frequency N that can be administered by the operator.

One or more events can be grouped so that the security procedure can be triggered when a certain threshold has been exceeded. The grouping of the events is left to the operator.

For each of these groups, a counter is to be maintained per subscriber. This initial value of this counter is 0, and it is increased by one each time a triggering event from this set occurs. On the Nth occurrence, the counter is reset and the appropriate security procedure is executed for this subscriber.

NOTE: It is administered on a per VLR basis when a security function is invoked. The execution of the security procedure will be applicable to the VLR area where the security function is administered. The associated counter when to invoke a procedure is defined in the VLR per subscriber and per event group.

6.1 Subscriber Identity confidentiality management procedures (TMSI)

As discussed in clause 4, the frequency of TMSI reallocation has an effect on subscriber confidentiality. The following management capabilities are necessary to control the reallocation frequency:

- The specification of the frequency of TMSI reallocation via the frequency of periodic location update.
- The selection of MAP procedures that should include TMSI reallocation.

6.1.1 Timer for Periodic Location Update

A parameter (Timer T3212) is conveyed to the MS via the BCCH (ref GSM 04.08 [4]). It is used in the MS for performing periodic LUs. This is security-relevant because during each LU, TMSI reallocation is performed, i.e. the frequency of LU determines the frequency of TMSI reallocation.

The attribute timerPeriodicUpdateMS is defined in GSM 12.20 [20] to contain the time values in tenths of an hour.

Reducing the value of this timerPeriodicUpdateMS will therefore improve the degree of IMSI confidentiality, but has the net effect of increasing the signaling load on the network, in particular when LU is used with Authentication.

6.1.2 Selector when TMSI reallocation shall be done

The frequency of TMSI reallocation depends also on how many MAP procedures require TMSI reallocation.

TMSI reallocation in the MAP process access request procedure can be enabled/disabled, based on the following CM service type values:

- MO call
- Emergency call establishment
- SMS
- SS activation
- MO call re-establishment
- MT call

TMSI reallocation in the MAP location update procedure can be enabled/disabled, based on the following types of LU:

- Normal Location Update
- Periodic Location Update
- IMSI attach

The distinction between the various types of location updates is lost in the MAP-procedures. Additional information needs to be supplied to allow the management of TMSI reallocation. This TS assumes that the MSC-VLR interface is manufacturer-dependent, and therefore the addition of such information is left open.

The attribute allocateNewTMSIWhen of object class vlr1203SubscriberIdFunction is available to select one or several of the cases listed above to include TMSI reallocation.

6.2 Subscriber Identity authentication management procedures

As discussed in clause 4, authentication security can be managed based on when authentication is done, when authentication is retried and when authentication vectors are reused. The following management capabilities are necessary to control these aspects:

- The selection of which MAP procedures shall include subscriber identity authentication
- The selection of which conditions subscriber authentication shall be retried by the network
- The control of the reuse of authentication vectors.

6.2.1 Selector when authentication shall be performed

Subscriber authentication may be initiated by the MAP (vlr1203AuthenticationFunction) procedure for the access request and by the MAP location update procedure. The same selection criteria used in TMSI reallocation are applicable.

Including subscriber authentication in more than one procedure will improve the overall protection of the PLMN against unauthorized use.

If encryption is not used, authentication should be included in every service access procedure, otherwise there will be no protection against unauthorized use of services. If encryption is to be used, it is not necessary to perform authentication for every call, as it is possible to refer to a previously used encryption key, by using the ciphering key sequence number. This number is sent to the MS by the network during authentication procedure (reference GSM 04.08 [4], subclause 4.3.2).

In subsequent calls, this number is sent to the network by the MS (PAGING RESPONSE and in several MM messages, reference GSM 04.08 [4]). The network may check this number against the CKSN sent during some previous authentication procedure and skip the authentication procedure for the current call if the two numbers are equal and use that previously-used key again for encryption.

The attribute authenticationNecessaryWhen of object class vlr1203AuthenticationFunction contains the selection when the authentication procedure shall be mandatory.

If the abovementioned ciphering key sequence number check (which is done at the beginning of a call) does not allow to perform encryption, but encryption itself is not disabled (reference subclause 6.3.1), then authentication shall be included in the call, irrespective of the setting of the attribute.

6.2.2 Open Identification of MS (authentication retried)

Authentication could fail due to the following reasons:

- The TMSI of an MS is not known in the VLR
- The TMSI is allocated with a different IMSI (due to TMSI reallocation with TMSI reuse).

In order to obtain the identity of an MS in these cases, the network has to retry authentication with open transfer of the IMSI (reference to GSM 09.02 [5], macro Process_Access_Request_VLR). The attribute authenticationRetriedAllowed of object class vlr1203AuthenticationFunction will allow/disallow this.

Open identification of IMSI will make the subscriber traceable for one call or until the next handover. Additionally, if encryption is not used, the IMSI will be traceable until the next IMSI detach.

6.2.3 Parameters for generation and use of authentication vector

The following parameters influence the generation and use of the authentication vector:

number of authentication vectors per subscriber to be kept in VLR. If for a subscriber the number of authentication vectors in the VLR is less than this number, new authentication vectors will be requested from the HLR/AuC for this subscriber (reference GSM 09.02 [5]: MAP-SEND-AUTHENTICATION-INFO service) until a manufacturer-dependent (maximal) number of authentication vectors in VLR is reached.

This parameter only affects the computing and signaling load caused by the subscriber authentication and encryption security service.

Authentication vector reuse allowed.

By reuse of RAND and SRES, the level of data confidentiality and authentication can be degraded as it potentially makes it easier to guess or compute Kc or even Ki. If no encryption is used, SRES should not be reused, as it would make possible a security attack by masquerade. If no unused authentication vectors are available in the VLR and authentication vector reuse is not allowed, then calls shall be cleared.

The attributes numberOfAuthenticationVectorsKept and authenticationVectorReuseAllowed of object class vlr1203AuthenticationFunction control the various authentication vector reuse options.

6.3 Encryption and algorithm management procedures

The use of encryption is a network option subject to the restrictions of GSM 02.09 [1]. The service and procedures to be managed are described in GSM 09.02 [5] (MAP-SET-CIPHERING-MODE service). The various versions of the ciphering algorithm supported by the ME are signaled to the network over the air interface and an appropriate encryption algorithm or not encryption has to be selected by the network (reference GSM 04.08 [4], subclause 3.4.7, ciphering mode setting procedure).

6.3.1 Encryption Management Procedures

For the management of the existing encryption options, an attribute, encryptionControl, with the following values is defined:

- noEncryption;
- encryptionSupported (i.e. to be used where possible);
- encryptionNecessary (i.e. call shall either continue in encrypted mode or shall be cleared if encryption is not possible).

The value of this attribute shall be tested at the beginning of the call (the exact implementation is left to the manufacturer).

If the attribute value is no Encryption, no encryption will be used for the call. If it is one of the other two values, the network will negotiate a feasible algorithm with the BSC. The result of this negotiation will be either an encryption algorithm which is supported by both the network and the MS or no encryption.

If the attribute value is encryptionNecessary, and no encryption has been negotiated, the call shall be cleared by the network. Otherwise the call shall proceed as negotiated.

6.3.2 Algorithm management procedures

For the management of the ciphering algorithm two, possibly single element lists, must be defined. The MSC must select from the list of ciphering algorithms indicated by the ME. This selection would be based on a managed list of algorithms permitted in the network. The intersection between this list and the list from the ME is passed in signaling to the BSS. The BSC must then select from this list based on an administered priority and based on the capabilities of the relevant BTS to support the various ciphering algorithms.

For the MSC, the attribute algorithmListMSC will be provided to allow the OS to set the list of ciphering algorithms allowed in the network.

For the BSS, the attribute algorithmListBTS will be provided, per BTS, to allow the OS to set the list of ciphering algorithms supported by the BTS and to indicate the priority order of their use.

6.4 IMEI management procedures

Equipment identification is done by requesting the IMEI from the ME (reference GSM 04.08, [4] CIPHERING MODE COMMAND MESSAGE and GSM 09.02 [5] MAP_PROCESS_ACCESS_REQUEST).

To control this identification, the attribute checkIMEIWhen has been defined in the present document. It is used to select which MAP procedures shall include the request of the IMEI .

6.4.1 Selector when IMEI check shall be performed

The attribute checkIMEIWhen is provided to select whether the network will issue an identity request and perform the IMEI check. IMEI check may be initiated by the MAP (VLR-) procedures for access requests and location updates. The same selection criteria used in TMSI reallocation are applicable.

The identity of a ME is required for identifying (white-, grey- or black-listed-) equipment and tracing black- or grey-listed equipment.

The security of this mechanism against attacks (e.g. masquerade) is not influenced by the network; it depends entirely on the implementation of the IMEI and related reporting functions in the ME.

The attribute checkIMEIWhen of object class vlr203EquipmentIdFunction contains the selection when IMEI check shall be performed.

6.5 Use of counters for security purposes

6.5.1 Open transfer of IMSI

Counters on the occurrence of the open transfer of the IMSI, provide information about the quality of the subscriber confidentiality service. The following such counters have been defined in GSM 12.04 [10]:

- "Successful transactions on the MM-Layer where subscriber was identified with TMSI"; and
- "Successful transactions on the MM-Layer where subscriber was identified with IMSI".

6.5.2 IMEI related counters

Several counters provide information on the number of IMEI-related transactions. These counters, (listed below) have been defined in GSM 12.04 [10]:

- "Number of transmitted IMEI check request" in MSC;
- "Number of white answers" in MSC;
- "Number of grey answers" in MSC;
- "Number of black answers" in MSC;
- "Number of unknown IMEI answers" in MSC;
- "Number of received IMEI check request" in EIR;
- "Number of white answers" in EIR:
- "Number of grey answers" in EIR;
- "Number of black answers in EIR;
- "Number of unknown IMEI answers" in EIR.

6.5.3 Authentication failure

Authentication failure may occur in the following situations:

- different SRES values, reference GSM 04.08 [4], AUTHENTICATION REJECT message;
- timeout (SRES not received in time), reference GSM 04.08 [4], timer T3260;
- The TMSI of an MS is not known in the VLR;
- The TMSI is allocated with a different IMSI (due to TMSI reallocation with TMSI reuse).

Counters to measure these events are specified in GSM 12.04 [10]:

- "attempted authentication procedures in the VLR";
- "successful authentication procedures in the VLR".

6.5.4 Additional security counters

The following counters for security purposes are currently defined in this recommendation (Annex B), but they will eventually need to be integrated in GSM 12.04 [10], along with other counter objects in the future.

Three counters are defined in the MSC to provide information on the use of encryption:

- "Encrypted connection used" in MSC;
- "Unencrypted connection used" in MSC;
- "Connection cleared due to incompatible encryption" in MSC.

The following counter is defined to measure the unsuccessful authentication due to the loss or the unavailability of authentication vectors from the AuC:

- "Authentication vectors unavailable" in VLR.

Counters are defined in several network elements to measure the level of possible unauthorized intrusions in the network:

- "Subscriber unknown in HLR" in VLR;
- "Subscriber unknown in HLR" in HLR;
- "Subscriber unknown in AuC(HLR)" in HLR.

6.5.5 Security-related scan reporting

The following tables list all recommended security related counters, available to scan reports relevant to specific GSM Network Elements.

Operators shall also be able to generate these scan reports on demand or at regular scheduled intervals.

MSC

- Subscriber identified with IMSI on radio path;
- Subscriber identified with TMSI on radio path;
- Encrypted connection used;
- Unencrypted connection used;
- Connection cleared due to incompatible encryption;
- Number of transmitted IMEI check requests;
- Number of white answers;
- Number of grey answers;
- Number of black answers;
- Number of unknown IMEI answers.

VLR

- Attempted authentication procedures in the VLR;
- Successful authentication procedures in the VLR;
- Subscriber unknown in HLR:
- Authentication vectors unavailable.

HLR

- Subscriber unknown in HLR;
- Subscriber unknown in AuC(HLR).

EIR

- Number of received IMEI check requests;
- Number of white answers;
- Number of grey answers;
- Number of black answers;
- Number of unknown IMEI answers.

6.6 Security reporting

6.6.1 Security alarm reports

The following security related alarms shall be generated and presented to operating personnel of a GSM network, immediately after the cause which triggered them is identified.

The generated alarms can be stored in a log in the NE and/or forwarded to an OS. The storage of alarms in the NE is modeled through the managed object class "log" as specified in CCITT X.735 [17]. The forwarding of alarms is modeled via 'Event Forwarding Discriminator (EFD)' objects, defined in CCITT X.734 [16]. Additional information can be found in GSM 12.00 [6].

6.6.1.1 Authentication failure in VLR

An authentication failure (mismatched or missing SRES) is reported by the VLR as a security alarm. The following information should be available (in addition to VLR id and time stamp etc.):

- IMSI:
- IMEI (optional, only if available);
- type of failure (missing or mismatched SRES);
- location information.

The security alarm notification type shall be the "Security service or mechanism violation", as defined in X.736 [18]. authenticationFailureInVLR is defined as a new security alarm cause for this alarm notification with its own object

identifier. The alarm info parameter in the alarm notification has as ASN.1 syntax definition AuthenticationFailureInVLRSecurityAlarmInfo.

6.6.1.2 IMEI check violation in VLR

An alarm shall be reported when the VLR receives a "non-white-listed" response from the EIR. The following information should be reported in this case:

- IMSI;
- IMEI:
- type of failure (black-listed, grey-listed, unknown, no response from EIR);
- location information.

The security alarm notification type shall be the "Security service or mechanism violation", as defined in X.736 [18]. imeiCheckViolationInVLR is defined as a new security alarm cause for this alarm notification with its own object identifier. The alarm info parameter in the alarm notification has as ASN.1 syntax definition ImeiCheckViolationInVLRSecurityAlarmInfo.

6.6.1.3 IMEI request failure in VLR

The MS does not send its IMEI to network when requested. The alarm shall contain:

- IMSI:
- TMSI if available;
- location information.

The security alarm notification type shall be the "Security service or mechanism violation", as defined in X.736 [18]. imeiRequestFailureInVLR is defined as a new security alarm cause for this alarm notification with its own object identifier. The alarm info parameter in the alarm notification has as ASN.1 syntax definition ImeiRequestFailureInVLRSecurityAlarmInfo.

6.6.1.4 IMSI request failure in VLR

The MS does not reveal its identity (IMSI) when requested after the identification with TMSI failed. The alarms contain only the TMSI and location information. The security alarm notification type shall be the "Security service or mechanism violation", as defined in X.736 [18]. imsiRequestFailureInVLR is defined as a new security alarm cause for this alarm notification with its own object identifier. The alarm info parameter in the alarm notification has as ASN.1 syntax definition ImsiRequestFailureInVLRSecurityAlarmInfo.

6.6.1.5 Unknown subscriber in HLR (VLR)

The VLR receives a request from an MS that is not identified in the HLR. The only available information is the IMSI, the identity of the HLR and the location of the attempt. The security alarm notification type shall be the "Integrity violation", as defined in X.736 [18]. unknownSubscriberInVLR is defined as a new security alarm cause for this alarm notification with its own object identifier. The alarm info parameter in the alarm notification has as ASN.1 syntax definition UnknownSubscriberInVLRSecurityAlarmInfo.

6.6.1.6 Unknown subscriber in HLR

The HLR receives a request from a VLR with an IMSI that is unknown in the HLR. The information available is the IMSI and the identity of the VLR. The security alarm notification type shall be the "Integrity violation", as defined in X.736 [18]. unknownSubscriberInHLR is defined as a new security alarm cause for this alarm notification with its own object identifier. The alarm info parameter in the alarm notification has as ASN.1 syntax definition UnknownSubscriberInHLRSecurityAlarmInfo.

NOTE: This reports the same event as in subclause 6.6.1.5, but is kept separate to account for the case of the event occurs in a different network.

6.6.1.7 Unknown subscriber in AuC(HLR)

The Auc(HLR) receives a vector request for an IMSI that is unknown in the AuC(HLR). The only information available is the IMSI. The security alarm notification type shall be the "Integrity violation", as defined in X.736 [18]. unknownSubscriberInAuCHLR is defined as a new security alarm cause for this alarm notification with its own object identifier. The alarm info parameter in the alarm notification has as ASN.1 syntax definition UnknownSubscriberInAuCHLRSecurityAlarmInfo.

6.6.1.8 IMSI confidentiality failure In MSC

If the number of IMSIs used for subscriber identification on a radio path increases over a threshold during the reporting period, this alarm should be generated.

The security alarm notification type shall be the "Security service or mechanism violation", as defined in X.736 [18]. subscriberIdentityConfidentialityFailureInMSC is defined as a new security alarm cause for this alarm notification with its own object identifier. The alarm info parameter in the alarm notification has as ASN.1 syntax definition ImsiConfidentialityFailureInMSCSecurityAlarmInfo.

6.6.2 Security audit trail reports

No security audit trail reports are defined in the present document.

7 Security management object model

This clause of the present document contains the full definition of the management information model. To aid understanding this model, a containment tree is presented below. This containment tree contains a graphical representation of the naming hierarchy of the managed objects defined in this model.

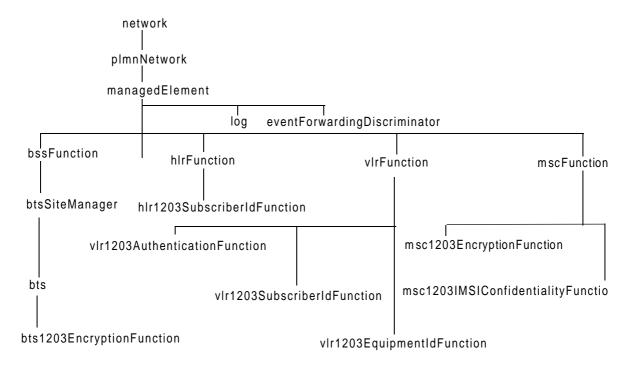


Figure 1

7.1 Security object classes

7.1.1 vlr1203AuthenticationFunction

```
vlr1203AuthenticationFunction MANAGED OBJECT CLASS
    DERIVED FROM
        "Rec.X.721:1992":top;
    CHARACTERIZED BY
        "Rec. M.3100:1992":createDeleteNotificationsPackage,
        vlr1203authenticationPackage PACKAGE
            BEHAVIOUR
                vlr1203authenticationBehaviour
                BEHAVIOUR DEFINED AS "Refer to subclause 6.2. The
securityServiceOrMechanismViolation notification is sent based on an authentication failure in the
VLR; the reported security alarm cause is authenticationFailureInVLR. Refer to subclause 6.6.1.1 for
further details" ;
            ATTRIBUTES
                vlr1203AuthenticationFunctionId
                                                          GET-REPLACE ADD-REMOVE,
                \verb"authenticationNecessaryWhen"
                authenticationRetriedAllowed
                                                          GET-REPLACE,
                numberOfAuthenticationVectorsKept
                                                          GET-REPLACE,
                \verb"authenticationVectorReuseAllowed"
                                                          GET-REPLACE;
            NOTIFICATIONS
                 "Rec.X.721:1992".securityServiceOrMechanismViolation
                    authenticationFailureInVLRParameter ;;;
REGISTERED AS {gsm1203managedObjectClass 1};
```

7.1.2 vlr1203SubscriberIdFunction

```
vlr1203SubscriberIdFunction MANAGED OBJECT CLASS

DERIVED FROM

"Rec.X.721:1992":top;

CHARACTERIZED BY

"Rec. M.3100:1992":createDeleteNotificationsPackage,
vlr1203subscriberIdPackage PACKAGE

BEHAVIOUR

vlr1203subscriberIdBehaviour

BEHAVIOUR DEFINED AS "Refer to subclause 6.1.2. The
securityServiceOrMechanismViolation notification is sent as an imsi request failure in the VLR; the
reported security alarm cause is imsiRequestFailureInVLR. The integrityViolation notification is
```

sent based on the unknownSubscriberInVLRevent and the unknownSubscriberInVLR will be reported as the security alarm cause. Refer to subclauses 6.6.1.4 and 6.6.1.5 for further details";

```
ATTRIBUTES vlr1203
```

vlr1203SubscriberIdFunctionId

allocateNewTMSIWhen GET-REPLACE ADD-REMOVE;

NOTIFICATIONS

"Rec.X.721:1992".securityServiceOrMechanismViolation imsiRequestFailureInVLRParameter , "Rec.X.721:1992".integrityViolation unknownSubscriberInVLRParameter ;;;

REGISTERED AS {gsml203managedObjectClass 2};

7.1.3 vlr1203EquipmentIdFunction

```
vlr1203EquipmentIdFunction MANAGED OBJECT CLASS
    DERIVED FROM
        "Rec.X.721:1992":top;
    CHARACTERIZED BY
        "Rec. M.3100:1992":createDeleteNotificationsPackage,
        vlr1203equipmentIdPackage PACKAGE
            BEHAVIOUR
                vlr1203equipmentIdBehaviour
                BEHAVIOUR DEFINED AS "Refer to subclause 6.4.1. The
securityServiceOrMechanismViolation notification is sent as an imei check violation in VLR or an
imei request failure in VLR . The imeiCheckViolationInVLR and imeiRequestFailureInVLR will be
reported as the security alarm causes respectively. Refer to subclauses 6.6.1.2 and 6.6.1.3 for
further details";
            ATTRIBUTES
                {\tt vlr1203EquipmentIdFunctionId}
                checkIMEIWhen
                                                         GET-REPLACE ADD-REMOVE;
            NOTIFICATIONS
                "Rec.X.721:1992".securityServiceOrMechanismViolation
                    imeiCheckViolationInVLRParameter ,
                "Rec.X.721:1992".securityServiceOrMechanismViolation
                    imeiRequestFailureInVLRParameter ;;;
REGISTERED AS {gsm1203managedObjectClass 3};
```

7.1.4 msc1203EncryptionFunction

```
msc1203EncryptionFunction MANAGED OBJECT CLASS
    DERIVED FROM
    "Rec.X.721:1992":top;
    CHARACTERIZED BY
    "Rec. M.3100:1992":createDeleteNotificationsPackage,
    msc1203EncryptionPackage PACKAGE
        BEHAVIOUR
            msc1203EncryptionBehaviour
            BEHAVIOUR DEFINED AS "Refer to subclause 6.3";
        ATTRIBUTES
            msc1203EncryptionFunctionId
            encryptionControl
                                                         GET-REPLACE,
            algorithmListMSC
                                                         GET-REPLACE;;;
REGISTERED AS {gsm1203managedObjectClass 4};
```

7.1.5 msc1203IMSIConfidentialityFunction

```
msc1203IMSIConfidentialityFunction MANAGED OBJECT CLASS
   DERIVED FROM
        "Rec.X.721:1992":top;
   CHARACTERIZED BY
        "Rec. M.3100:1992":createDeleteNotificationsPackage,
        msc1203IMSIConfidentialityPackage PACKAGE
            BEHAVIOUR
                msc1203IMSIConfidentialityBehaviour
                BEHAVIOUR DEFINED AS "The securityServiceOrMechanismViolation notification is sent
as an imsi confidentiality failure in MSC ; the imsiConfidentialityFailureInMSC will be reported as
the security alarm cause. Refer to subclause 6.6.1.8 for further details";
            ATTRIBUTES
                msc1203IMSIConfidentialityFunctionId
                                                        GET,
                threshold
                                                        GET-REPLACE;
            NOTIFICATIONS
```

```
imsiConfidentialityFailureInMSCParameter ;;;
REGISTERED AS {gsml203managedObjectClass 5};
```

7.1.6 hlr1203SubscriberIdFunction

```
hlr1203SubscriberIdFunction MANAGED OBJECT CLASS
    DERIVED FROM
        "Rec.X.721:1992":top;
    CHARACTERIZED BY
        "Rec. M.3100:1992":createDeleteNotificationsPackage,
        hlr1203subscriberIdPackage PACKAGE
            BEHAVIOUR
                hlr1203subscriberIdBehaviour
                BEHAVIOUR DEFINED AS "The integrity Violation notification is sent as an unkown
subscriber in HLR event and the unkownSubscriberInHLR will be reported as the security alarm cause.
Refer to subclause 6.6.1.6 for further details";
            ATTRIBUTES
               hlr1203SubscriberIdFunctionId
                                                         GET:
            NOTIFICATIONS
                "Rec.X.721:1992".integrityViolation
                    unknownSubscriberInHLRParameter ;;;
REGISTERED AS {gsm1203managedObjectClass 6};
```

7.1.7 bts1203EncryptionFunction

```
bts1203EncryptionFunction MANAGED OBJECT CLASS

DERIVED FROM

"Rec.X.721:1992":top;

CHARACTERIZED BY

"Rec. M.3100:1992":createDeleteNotificationsPackage,
bts1203EncryptionPackage PACKAGE

BEHAVIOUR

bts1203EncryptionBehaviour

BEHAVIOUR DEFINED AS "Refer to subclause 6.3.2";
;

ATTRIBUTES

bts1203EncryptionFunctionId GET,
algorithmListBTS GET-REPLACE;;

REGISTERED AS {gsm1203managedObjectClass 7};
```

7.2 Security attributes definitions

7.2.1 authenticationNecessaryWhen

```
authenticationNecessaryWhen ATTRIBUTE
   WITH ATTRIBUTE SYNTAX GSM1203TypeModule.SecurityTriggers;
   BEHAVIOUR authenticationNecessaryWhenBehaviour
   BEHAVIOUR DEFINED AS
"This attribute defines which MAP procedures shall include authentication. Refer to subclause 6.2.1";;
REGISTERED AS {gsm1203attribute 1};
```

7.2.2 authenticationRetriedAllowed

```
authenticationRetriedAllowed ATTRIBUTE
    WITH ATTRIBUTE SYNTAX GSM1203TypeModule.AuthenticationRetriedAllowed;
    BEHAVIOUR authenticationRetriedAllowedWhenBehaviour
    BEHAVIOUR DEFINED AS
"This attribute defines whether the network can retry authentication in case of a TMSI authentication failure. Refer to subclause 6.2.2";;
REGISTERED AS {gsm1203attribute 2};
```

7.2.3 numberOfAuthenticationVectorsKept

```
numberOfAuthenticationVectorsKept ATTRIBUTE
    WITH ATTRIBUTE SYNTAX GSM1203TypeModule.NumberOfAuthenticationVectorsKept;
    BEHAVIOUR numberOfAuthenticationVectorsKeptBehaviour
    BEHAVIOUR DEFINED AS
"This attribute defines the number of authentication vectors to be kept in the VLR. Refer to subclause 6.2.3";;
```

```
REGISTERED AS {gsm1203attribute 3};
```

7.2.4 authenticationVectorReuseAllowed

```
authenticationVectorReuseAllowed ATTRIBUTE
WITH ATTRIBUTE SYNTAX GSM1203TypeModule.AuthenticationVectorReuseAllowed;
BEHAVIOUR authenticationVectorReuseAllowedBehaviour
BEHAVIOUR DEFINED AS
"This attribute defines whether the VLR can reuse authentication vectors. Refer to subclause 6.2.3";
REGISTERED AS {gsm1203attribute 4};
```

7.2.5 allocateNewTMSIWhen

```
allocateNewTMSIWhen ATTRIBUTE
WITH ATTRIBUTE SYNTAX GSM1203TypeModule.SecurityTriggers;
BEHAVIOUR allocateNewTMSIWhenBehaviour
BEHAVIOUR DEFINED AS
"This attribute defines which MAP procedures should include TMSI reallocation. Refer to subclause 6.1.2";;
REGISTERED AS {gsm1203attribute 5};
```

7.2.6 checkIMEIWhen

```
checkIMEIWhen ATTRIBUTE
    WITH ATTRIBUTE SYNTAX GSM1203TypeModule.SecurityTriggers;
    BEHAVIOUR checkIMEIWhenBehaviour
    BEHAVIOUR DEFINED AS
"This attribute defines which MAP procedures should include the request of the IMEI. Refer to subclause 6.4.1";;
REGISTERED AS {gsm1203attribute 6};
```

7.2.7 encryptionControl

```
encryptionControl ATTRIBUTE
    WITH ATTRIBUTE SYNTAX GSM1203TypeModule.EncryptionControl;
    BEHAVIOUR encryptionControlBehaviour
    BEHAVIOUR DEFINED AS
"This attribute defines whether encryption is not necessary, desirable or mandatory . Refer to subclause 6.3.1";;
REGISTERED AS {gsm1203attribute 7};
```

7.2.8 algorithmListMSC

```
algorithmListMSC ATTRIBUTE

WITH ATTRIBUTE SYNTAX GSM1203TypeModule.CipheringAlgorithmList;
BEHAVIOUR algorithmListMSCBehaviour
BEHAVIOUR DEFINED AS

" This attribute defines the list of ciphering algorithms supported by the MSC. Refer to subclause 6.3.2";
REGISTERED AS {gsm1203attribute 8};
```

7.2.9 algorithmListBTS

```
algorithmListBTS ATTRIBUTE
WITH ATTRIBUTE SYNTAX GSM1203TypeModule.CipheringAlgorithmList;
BEHAVIOUR algorithmListBTSBehaviour
BEHAVIOUR DEFINED AS
"This attribute defines the list of ciphering algorithms supported by the BTS. Refer to subclause 6.3.2 ";
REGISTERED AS {gsm1203attribute 9};
```

7.2.10 threshold

```
threshold ATTRIBUTE
WITH ATTRIBUTE SYNTAX GSM1203TypeModule.Threshold;
BEHAVIOUR thresholdBehaviour
BEHAVIOUR DEFINED AS
"This attribute controls the generation of alarms. Refer to subclause 6.6.1.8";;
```

REGISTERED AS {gsm1203attribute 10};

7.2.11 vlr1203AuthenticationFunctionId

vlr1203AuthenticationFunctionId ATTRIBUTE
 WITH ATTRIBUTE SYNTAX GSM1203TypeModule.Identifier;
 BEHAVIOUR vlr1203AuthenticationFunctionBehaviour
 BEHAVIOUR DEFINED AS
"This ATTRIBUTE is the unique identifier for an instance of the object class vlr1203authenticationFunction";;
REGISTERED AS {gsm1203attribute 11};

7.2.12 vlr1203SubscriberIdFunctionId

vlr1203SubscriberIdFunctionId ATTRIBUTE
 WITH ATTRIBUTE SYNTAX GSM1203TypeModule.Identifier;
 BEHAVIOUR vlr1203SubscriberIdFunctionIdBehaviour
 BEHAVIOUR DEFINED AS
"This ATTRIBUTE is the unique identifier for an instance of the object class vlr1203subscriberIdFunction";;
REGISTERED AS {gsm1203attribute 12};

7.2.13 vlr1203EquipmentIdFunctionId

```
vlr1203EquipmentIdFunctionId ATTRIBUTE
    WITH ATTRIBUTE SYNTAX GSM1203TypeModule.Identifier;
    BEHAVIOUR vlr1203EquipmentFunctionIdBehaviour
    BEHAVIOUR DEFINED AS
"This ATTRIBUTE is the unique identifier for an instance of the object class vlr1203EquipmentIdFunction";;
REGISTERED AS {gsm1203attribute 13};
```

7.2.14 msc1203EncryptionFunctionId

```
msc1203EncryptionFunctionId ATTRIBUTE
    WITH ATTRIBUTE SYNTAX GSM1203TypeModule.Identifier;
    BEHAVIOUR msc1203EncryptionFunctionIdBehaviour
    BEHAVIOUR DEFINED AS
"This ATTRIBUTE is the unique identifier for an instance of the object class msc1203EncryptionFunctionId";;
REGISTERED AS {gsm1203attribute 14};
```

7.2.15 msc1203IMSIConfidentialityFunctionId

```
msc1203IMSIConfidentialityFunctionId ATTRIBUTE
  WITH ATTRIBUTE SYNTAX GSM1203TypeModule.Identifier;
  BEHAVIOUR msc1203IMSIConfidentialityFunctionIdBehaviour
  BEHAVIOUR DEFINED AS
"This ATTRIBUTE is the unique identifier for an instance of the object class msc1203IMSIConfidentialityFunction";;
REGISTERED AS {gsm1203attribute 15};
```

7.2.16 hlr1203SubscriberIdFunctionId

```
hlr1203SubscriberIdFunctionId ATTRIBUTE
WITH ATTRIBUTE SYNTAX GSM1203TypeModule.Identifier;
BEHAVIOUR hlr1203SubscriberFunctionIdBehaviour
BEHAVIOUR DEFINED AS
"This ATTRIBUTE is the unique identifier for an instance of the object class hlr1203subscriberIdFunction";;
REGISTERED AS {gsm1203attribute 16};
```

7.2.17 bts1203EncryptionFunctionId

```
bts1203EncryptionFunctionId ATTRIBUTE
WITH ATTRIBUTE SYNTAX GSM1203TypeModule.Identifier;
BEHAVIOUR bts1203EncryptionFunctionIdBehaviour
BEHAVIOUR DEFINED AS
```

```
"This ATTRIBUTE is the unique identifier for an instance of the object class bts1203EncryptionFunction";;
REGISTERED AS {gsm1203attribute 17};
```

7.3 Notifications

The notifications identified for security management are specified by CCITT. They are listed below:

```
"Recommendation X.721:1992".securityServiceOrMechanismViolation 
"Recommendation X.721:1992".integrityViolation 
"Recommendation X721:1992".objectCreation 
"Recommendation X721:1992".objectDeletion
```

The latter 2 notifications are contained in the createDeleteNotificationsPackage package defined in CCITT recommendation M.3100 [24].

7.4 Name bindings

7.4.1 vlr1203AuthenticationFunction

```
vlr1203AuthenticationFunction-vlrFunction NAME BINDING
   SUBORDINATE OBJECT CLASS vlr1203AuthenticationFunction;
   NAMED BY SUPERIOR OBJECT CLASS "GSM 12.00 : 1994". vlrFunction;
   WITH ATTRIBUTE vlr1203AuthenticationFunctionId;
        CREATE;
   DELETE;
REGISTERED AS {gsm1203nameBinding 1};
```

7.4.2 vlr1203SubscriberIdFunction

```
vlr1203SubscriberIdFunction -vlrFunction NAME BINDING
   SUBORDINATE OBJECT CLASS vlr1203SubscriberIdFunction;
   NAMED BY SUPERIOR OBJECT CLASS "GSM 12.00 : 1994". vlrFunction;
   WITH ATTRIBUTE vlr1203SubscriberIdFunctionId;
        CREATE;
   DELETE;
REGISTERED AS {gsm1203nameBinding 2};
```

7.4.3 vlr1203EquipmentIdFunction

```
vlr1203EquipmentIdFunction -vlrFunction NAME BINDING
   SUBORDINATE OBJECT CLASS vlr1203EquipmentIdFunction;
   NAMED BY SUPERIOR OBJECT CLASS "GSM 12.00 : 1994". vlrFunction;
   WITH ATTRIBUTE vlr1203EquipmentIdFunctionId;
        CREATE;
        DELETE;
REGISTERED AS {gsm1203nameBinding 3};
```

7.4.4 msc1203EncryptionFunction

7.4.5 msc1203IMSIConfidentialityFunction

```
msc1203IMSIConfidentialityFunction -mscFunction NAME BINDING
   SUBORDINATE OBJECT CLASS msc1203IMSIConfidentialityFunction;
   NAMED BY SUPERIOR OBJECT CLASS "GSM 12.00 : 1994". mscFunction;
   WITH ATTRIBUTE msc1203IMSIConfidentialityFunctionId;
```

```
CREATE;
DELETE;
REGISTERED AS {gsm1203nameBinding 5};
```

7.4.6 hlr1203SubscriberIdFunction

```
hlr1203SubscriberIdFunction -hlrFunction NAME BINDING
SUBORDINATE OBJECT CLASS hlr1203SubscriberIdFunction;
NAMED BY SUPERIOR OBJECT CLASS "GSM 12.00 : 1994". hlrFunction;
WITH ATTRIBUTE hlr1203SubscriberIdFunctionId;
CREATE;
DELETE;
REGISTERED AS {gsm1203nameBinding 6};
```

7.4.7 bts1203EncryptionFunction

```
bts1203EncryptionFunction -bts NAME BINDING
SUBORDINATE OBJECT CLASS bts1203EncryptionFunction;
NAMED BY SUPERIOR OBJECT CLASS "GSM 12.20 : 1994".bts;
WITH ATTRIBUTE bts1203EncryptionFunctionId;
CREATE;
DELETE;
REGISTERED AS {gsm1203nameBinding 7};
```

7.5 Parameters

7.5.1 authenticationFailureInVLRParameter

7.5.2 imsiRequestFailureInVLRParameter

7.5.3 imsiRequestFailureInVLRParameter

7.5.4 imeiCheckViolationInVLRParameter

7.5.5 imeiRequestFailureInVLRParameter

7.5.6 imsiConfidentialityFailureInMSCParameter

7.5.7 imsiConfidentialityFailureInHLRParameter

7.6 Abstract syntax definitions

This subclause contains the ASN.1 module defining the attributes syntax referenced by the managed object classes in subclause 7.1.

```
GSM1203TypeModule
            {ccitt (0) identified-organisation (4) etsi (0)
            mobileDomain(0) gsm-Operation-Maintenance(3)
            gsm-12-03(3) informationModel(0) asn1Module(2)
            asn1TypeModule(0) version1(1)}
    DEFINITIONS IMPLICIT TAGS ::=
BEGIN
TMPORTS
IMSI,TMSI,IMEI FROM MAP-CommonDataTypes
            {ccitt (0) identified-organisation (4) etsi (0)
            mobileDomainId(0) gsm-NetworkId(1) moduleId(3)
            map-CommonDataTypes(18) version2(2)}
VlrId FROM GSM1200ATypeModule
            {ccitt (0) identified-organisation (4) etsi (0)
            mobileDomain(0) gsm-Operation-Maintenance(3)
            gsm-12-00(0) annexA(0)informationModel(0) asn1Module(2)
            version1(1)}
gsm-12-03 FROM GSM-DomainDefinitions
            {ccitt(0) identified-organisation (4) etsi(0)
            mobileDomain(0) gsm-Operation-Maintenance(3)
            gsm-12-30(30) informationModel(0) asnlModule(2)
            gsm-OM-DomainDefinitions(0) version1(1)}
SecurityAlarmCause, ManagementExtension, SecurityAlarmInfo FROM Attribute-ASN1Module
            {joint-iso-ccitt ms(9) smi(3) part2(2) asn1Module(2) 1}
-- Object Identifiers
-- Information Model Related Object Identifiers
gsm1203informationModel
                            OBJECT IDENTIFIER ::=
        { gsm-12-03 informationModel(0) }
gsm1203managedObjectClass OBJECT IDENTIFIER ::=
        { gsm1203informationModel managedObjectClass(3) }
gsm1203package
                            OBJECT IDENTIFIER ::=
        { gsm1203informationModel package(4) }
gsm1203nameBinding
                           OBJECT IDENTIFIER ::=
        { gsm1203informationModel nameBinding(6) }
gsm1203attribute
                           OBJECT IDENTIFIER ::=
        { gsm1203informationModel attribute(7) }
gsm1203notification
                            OBJECT IDENTIFIER ::=
        { gsm1203informationModel notification(10) }
-- Application Context Related Object Identifiers
gsm1203applicationContext
                            OBJECT IDENTIFIER ::=
        {gsm-12-03 protocolSupport(1) applicationContext(0) gsm-Management(0)}
-- 1203 Specific Alarm-related object Identifiers
gsm1203standardSpecificExtension
                                   OBJECT IDENTIFIER ::=
        {gsm1203informationModel standardSpecificExtension(0)}
                           OBJECT IDENTIFIER ::=
gsm1203securityAlarmCause
        {gsm1203standardSpecificExtension gsm1203securityAlarmCause(1) }
gsm1203extendedInformation OBJECT IDENTIFIER ::=
        {gsm1203standardSpecificExtension gsm1203extendedInformation(2)}
```

```
{gsm1203extendedInformation 1}
imeiCheckViolationInVLRsecurityAlarmInformation
                                                                                           OBJECT IDENTIFIER::=
              {gsm1203extendedInformation 2}
imeiRequestFailureInVLRSecurityAlarmInformation
                                                                                           OBJECT IDENTIFIER::=
              {gsm1203extendedInformation 3}
imsiRequestFailureInVLRSecurityAlarmInformation
                                                                                           OBJECT IDENTIFIER::=
              {gsm1203extendedInformation 4}
unknownSubscriberInVLRSecurityAlarmInformation
                                                                                           OBJECT IDENTIFIER::=
              {gsm1203extendedInformation 5}
unknownSubscriberInHLRSecurityAlarmInformation
                                                                                        OBJECT IDENTIFIER::=
              {gsm1203extendedInformation 6}
{gsm1203extendedInformation 7}
imsiConfidentialityFailureInMSCSecurityAlarmInformation OBJECT IDENTIFIER::=
              {gsm1203extendedInformation 8}
-- 12.03 Specific alarm cause related object identifiers
                                                                                               gsm1203securityAlarmCause 1
authenticationFailureInVLR SecurityAlarmCause ::=
                                                SecurityAlarmCause ::= { gsml203securityAlarmCause 2} 
SecurityAlarmCause ::= { gsml203securityAlarmCause 2} 
SecurityAlarmCause ::= { gsml203securityAlarmCause 3} 
SecurityAlarmCause ::= { gsml203securityAlarmCause 4} 
SecurityAlarmCause ::= { gsml203securityAlarmCause 5} 
SecurityAlarmCause ::= { gsml203securityAlarmCause 6} 
SecurityAlarmCause ::= { gsml203securityAlarmCause 7} 
SecurityAlarmCause 1} 
                                           SecurityAlarmCause ::=
imeiCheckViolationInVLR
imeiRequestFailureInVLR
imsiRequestFailureInVLR
unknownSubscriberInVLR
unknownSubscriberInHLR
unknownSubscriberInAuCHLR
imsiConfidentialityFailureInMSC SecurityAlarmCause ::= { gsm1203SecurityAlarmCause 8}
-- 1203 Specific Type Definitions
-- Authentication failure in VLR group begin
AuthenticationFailureInVLRAdditionalInformation ::=
              SET OF AuthenticationFailureInVLRManagementExtension
AuthenticationFailureInVLRInformation
                                                                                    ::= SEOUENCE
      iMSI
                                                               IMSI,
      i MET
                                                               IMEI OPTIONAL,
      authenticationFailureType
                                                               AuthenticationFailureType,
      locationInfo
                                                               LocationInfo
AuthenticationFailureInVLRManagementExtension ::= ManagementExtension
      ( WITH COMPONENTS
              \{ \  \  identifier \  \, (authentication Failure In VLR Security Alarm Information) \, ,
                 significance (TRUE),
                 information (INCLUDES AuthenticationFailureInVLRInformation)
AuthenticationFailureInVLRSecurityAlarmInfo ::= SecurityAlarmInfo
       ( WITH COMPONENTS
              { securityAlarmCause (authenticationFailureInVLR),
                 securityAlarmSeverity,
                 securityAlarmDetector,
                 serviceUser,
                 serviceProvider,
                 notificationIdentifier
                                                               ABSENT
                 {\tt correlatedNotifications}
                                                               ABSENT,
                 additionalText
                                                               ABSENT,
                 additionalInformation (INCLUDES AuthenticationFailureInVLRAdditionalInformation)
-- Authentication failure in VLR group end
AuthenticationRetriedAllowed ::= ENUMERATED {
      disallow (0),
allow (1) }
AuthenticationFailureType ::= ENUMERATED \{
      mismatchedSRES (1),
missingSRES (2) }
AuthenticationVectorReuseAllowed ::= ENUMERATED {
      disallow (0),
allow (1) }
CounterTrigger ::= INTEGER
CipheringAlgorithm ::= ENUMERATED {
      a5 1(1),
```

```
a5_2(2),
    a5_3(3),
    a5_4(4),
    a5_{5}(5),
    a5_6(6),
    a5_{7(7)}
CipheringAlgorithmList ::= SEQUENCE OF CipheringAlgorithm
-- The reason for this is that at the BTS, one needs an ordered list of algorithms
EncryptionControl ::= ENUMERATED {
    noEncryption
                                     (2),
    encryptionSupported
    encryptionNecessary
Frequency ::= INTEGER(1..255)
-- 1.. 255 reduced
HlrId ::= GraphicString
Identifier ::= INTEGER
IMEICheckFailureType ::= ENUMERATED
                                      (1),
    black-listed
    grey-listed
                                     (2),
                                     (3),
    unknown
                                     (4) }
    noResponseFromVLR
-- Imei check violation in VLR group begin
ImeiCheckViolationInVLRAdditionalInformation ::=
        SET OF ImeiCheckViolationInVLRManagementExtension
ImeiCheckViolationInVLRInformation ::= SEQUENCE {
    iMSI
                                     IMSI,
                                     IMEI OPTIONAL,
    iMEI
    iMEICheckFailureType
                                     IMEICheckFailureType,
    locationInfo
                                     LocationInfo }
ImeiCheckViolationInVLRManagementExtension ::= ManagementExtension
    (WITH COMPONENTS
        { identifier (imeiCheckViolationInVLRSecurityAlarmInformation),
          significance (TRUE), information (INCLUDES ImeiCheckViolationInVLRInformation)
    )
{\tt ImeiCheckViolationInVLRSecurityAlarmInfo} ::= {\tt SecurityAlarmInfo}
    ( WITH COMPONENTS
        { securityAlarmCause (imeiCheckViolationInVLR),
          securityAlarmSeverity,
          securityAlarmDetector,
          serviceUser,
          serviceProvider,
          notificationIdentifier
                                     ABSENT,
          correlatedNotifications
                                    ABSENT,
          additionalText
                                     ABSENT,
          additionalInformation (INCLUDES ImeiCheckViolationInVLRAdditionalInformation)
-- Imei check violation in VLR group end
--Imei request failure in VLR group begin
ImeiRequestFailureInVLRAdditionalInformation ::=
        SET OF ImeiRequestFailureInVLRManagementExtension
ImeiRequestFailureInVLRInformation ::= SEQUENCE {
    iMSI
                                     IMSI,
                                     TMSI OPTIONAL,
    t.MSI
    locationInfo
                                     LocationInfo }
ImeiRequestFailureInVLRManagementExtension ::= ManagementExtension
    (WITH COMPONENTS
        { identifier (imeiRequestFailureInVLRSecurityAlarmInformation),
          significance (TRUE),
          information (INCLUDES ImeiRequestFailureInVLRInformation)
        }
    )
```

```
ImeiRequestFailureInVLRSecurityAlarmInfo ::= SecurityAlarmInfo
    ( WITH COMPONENTS
        { securityAlarmCause (imeiRequestFailureInVLR),
          securityAlarmSeverity,
          securityAlarmDetector,
          serviceUser,
          serviceProvider,
          notificationIdentifier
          correlatedNotifications
                                     ABSENT.
          additionalText
                                     ABSENT.
          additionalInformation (INCLUDES ImeiRequestFailureInVLRAdditionalInformation)
-- Imei request failure in VLR group end
-- Imsi confidentiality failure in MSC group begin
ImsiConfidentialityFailureInMSCAdditionalInformation ::=
        SET OF ImsiConfidentialityFailureInMSCManagementExtension
ImsiConfidentialityFailureInMSCInformation ::= SEQUENCE { }
 -If no useful information can be supplied, this attribute will be deleted
ImsiConfidentialityFailureInMSCManagementExtension ::= ManagementExtension
    ( WITH COMPONENTS
        { identifier (imsiConfidentialityFailureInMSCSecurityAlarmInformation),
          significance (FALSE),
          information ABSENT
        }
    )
ImsiConfidentialityFailureInMSCSecurityAlarmInfo ::= SecurityAlarmInfo
    ( WITH COMPONENTS
        { securityAlarmCause (ImsiConfidentialityFailureInMSC),
          securityAlarmSeverity,
          securityAlarmDetector,
          serviceUser,
          serviceProvider,
          notificationIdentifier
                                     ABSENT.
          correlatedNotifications
                                    ABSENT.
          additionalText
                                     ABSENT.
          additionalInformation (INCLUDES ImsiConfidentialityFailureInMSCAdditionalInformation)
--Imsi confidentiality failure in MSC group end
-- Imsi request failure in VLR group begin
ImsiRequestFailureInVLRAdditionalInformation ::=
        SET OF ImsiRequestFailureInVLRManagementExtension
{\tt ImsiRequestFailureInVLRInformation} ::= {\tt SEQUENCE} \ \{
    tMSI
                                     TMSI OPTIONAL
    locationInfo
                                     LocationInfo }
{\tt ImsiRequestFailureInVLRManagementExtension} \ ::= \ {\tt ManagementExtension}
    (WITH COMPONENTS
        { identifier (imsiRequestFailureInVLRSecurityAlarmInformation),
          significance (TRUE),
          information (INCLUDES ImsiRequestFailureInVLRInformation)
        }
ImsiRequestFailureInVLRSecurityAlarmInfo ::= SecurityAlarmInfo
    ( WITH COMPONENTS
        { securityAlarmCause (imsiRequestFailureInVLR),
          securityAlarmSeverity,
          securityAlarmDetector,
          serviceUser,
          serviceProvider,
          notificationIdentifier
                                     ABSENT,
          correlatedNotifications
                                     ABSENT,
          additionalText
                                     ABSENT.
          additionalInformation (INCLUDES ImsiRequestFailureInVLRAdditionalInformation)
--Imsi request failure in VLR group end
```

```
LocationInfo
               ::= OCTET STRING (SIZE(2..5))
NumberOfAuthenticationVectorsKept ::= INTEGER(0..65535)
ResetInterval ::= INTEGER(0..65535)
-- time interval in minutes
-- 0 means "infinite"
SecurityTriggers ::= ResetInterval
SubscriberType ::= INTEGER(1..16)
-- homePlmnSubscriber
-- visitingSubscriber
SubscriberTypeSecurityTriggers ::= SEQUENCE {
        subscriberType
                                    SubscriberType,
        triggerCondition
                                    TriggerCondition }
--each TriggerEvent is , per subscriber type, occuring at most once in the triggerCondition
Threshold ::= SEQUENCE {
        thresholdFrequency
                                    Frequency,
        thresholdCounter
                                    CounterTrigger,
        resetInterval
                                    ResetInterval }
       resetInterval
                                    GeneralizedTime }
TriggerCondition ::= SEQUENCE {
                                    TriggerEvents,
        triggerEvents
        frequency
                                    Frequency }
TriggerEvent ::= INTEGER {
        locationUpdateNewVlr
                                                 (1),
        locationUpdateSameVlr
                                                 (2),
                                                 (3),
        periodicLocationUpdate
        mobileOriginatingCall
                                                 (4),
        mobileOriginatingCallReestablishment
                                                 (5),
        mobileTerminatingCall
                                                 (6),
        supplementaryServiceUsage
        shortMessageServiceMobileOriginating
                                                (8),
        shortMessageServiceMobileTerminating
                                                 (9),
        accessViaIMSI
                                                 (10),
        imsiAttach
                                                 (11),
        emergencyCall
                                                 (12)
                                                        }
TriggerEvents ::= SET OF TriggerEvent
--Unknown subscriber in AuC(HLR) group begin
UnknownSubscriberInAuCHLRAdditionalInformation ::=
        SET OF UnknownSubscriberInAuCHLRManagementExtension
UnknownSubscriberInAuCHLRInformation ::= SEQUENCE {
                IMSI }
UnknownSubscriberInAuCHLRManagementExtension ::= ManagementExtension
    (WITH COMPONENTS
       { identifier (unknownSubscriberInAuCHLRSecurityAlarmInformation),
          significance (TRUE),
          information (INCLUDES UnknownSubscriberInAuCHLRInformation)
UnknownSubscriberInAUCSecurityAlarmInfo ::= SecurityAlarmInfo
    ( WITH COMPONENTS
        { securityAlarmCause (unknownSubscriberInAuCHLR),
          securityAlarmSeverity,
          securityAlarmDetector,
          serviceUser,
          serviceProvider.
          notificationIdentifier
                                    ABSENT.
          {\tt correlatedNotifications}
                                   ABSENT
          additionalText
                                    ABSENT.
          additionalInformation (INCLUDES UnknownSubscriberInAuCHLRAdditionalInformation)
    )
--Unknown subscriber in AuC(HLR) group end
```

ETSI

--Unknown subscriber in HLR group begin

```
UnknownSubscriberInHLRAdditionalInformation ::=
        SET OF UnknownSubscriberInHLRManagementExtension
UnknownSubscriberInHLRInformation ::= SEQUENCE {
    vLRIdentity VlrId }
UnknownSubscriberInHLRManagementExtension ::= ManagementExtension
    ( WITH COMPONENTS
        { identifier (unknownSubscriberInHLRSecurityAlarmInformation),
          significance (TRUE),
          information (INCLUDES UnknownSubscriberInHLRInformation)
UnknownSubscriberInHLRSecurityAlarmInfo ::= SecurityAlarmInfo
    ( WITH COMPONENTS
        { securityAlarmCause (unknownSubscriberInHLR),
          securityAlarmSeverity,
          securityAlarmDetector,
          serviceUser,
          serviceProvider,
          notificationIdentifier
                                    ABSENT.
          correlatedNotifications
                                    ABSENT.
          additionalText
                                    ABSENT.
          additionalInformation (INCLUDES UnknownSubscriberInHLRAdditionalInformation)
--Unknown subscriber in HLR group end
--Unknown subscriber in VLR group begin
UnknownSubscriberInVLRAdditionalInformation ::=
        SET OF UnknownSubscriberInVLRManagementExtension
UnknownSubscriberInVLRInformation ::= SEOUENCE {
                    IMSI,
    hLRIdentity HlrId,
    locationInfo
                    LocationInfo }
UnknownSubscriberInVLRManagementExtension ::= ManagementExtension
    (WITH COMPONENTS
        { identifier (unknownSubscriberInVLRSecurityAlarmInformation),
          significance (TRUE),
          information (INCLUDES UnknownSubscriberInVLRInformation)
UnknownSubscriberInVLRSecurityAlarmInfo ::= SecurityAlarmInfo
    ( WITH COMPONENTS
        { securityAlarmCause (unknownSubscriberInVLR),
          securityAlarmSeverity,
          securityAlarmDetector,
          serviceUser
          serviceProvider,
          notificationIdentifier
                                    ABSENT,
          correlatedNotifications
                                    ABSENT,
                                    ABSENT,
          additionalText
          additionalInformation (INCLUDES UnknownSubscriberInVLRAdditionalInformation)
--Unknown subscriber in VLR group end
-- Security measurement related types
GSMSecurityMeasurementFunctionId ::= INTEGER
GSMMeasurementType1 ::= INTEGER
END -- End of GSM1203TypeModule module --
```

7.7 Application contexts

The application context name of the GSM 12.03 application context shall have the following object identifier value:

```
\{gsm-OM-DomainId\ gsm-12-03(3)\ protocolSupport(1)\ applicationContext(0)\ gsm-Management(0)\ \} and the following object descriptor value:
```

"gsm 12.03 management application context"

The object identifier gsm-OM-DomainId is defined in the ETR GSM $12.30\ [25]$

Annex A (normative): Relation between the authentication and encryption attributes

Due to the fact that authentication and encryption are correlated, and that several caching and reuse mechanisms (CKSN, authentication set reuse) exist, care should be taken when setting the attributes used in the management of authentication and encryption.

This annex describes the relation between the attributes encryptionControl and authenticationNecessaryWhen, used in the management of authentication and encryption respectively.

The management of authentication comprises for every CM service type and LU type the following options:

- off (i.e authentication not necessary);
- on (i.e authentication mandatory).

If abstracted from the differentiation according to CM service/LU type and user classes, the following options exist for the management of authentication and encryption:

encryption:

- off (encryptionControl = noEncryption(1))
- on where possible (encryptionControl = encryptionSupported(2))
- necessary (encryptionControl = encryptionNecessary(3))

authentication:

- off (authenticationNecessaryWhen = 0.
 This is a relevant factor since securityTrigger in the attribute authenticationNecessaryWhen is not present).
- on (authenticationNecessaryWhen = 1.

This is the relevant factor since securityTrigger in the attribute authenticationNecessaryWhen is present).

These parameters allow 6 combinations, the effects of which are discussed in table A.1

Table A.1

	authentication on	authentication off
encryption off	authentication set reuse is not recommended (security breach by masquerade)	no protection mechanism is active
encryption on where possible	if possible (note 2) :maximum security level; else: same as encryption off	if possible: same as encryption necessary; else: same as encryption off
encryption necessary		(nearly (note 4)) maximum security level; however the call will fail in case of problems with the CKSN (notes 5, 6, and 7)

NOTE 1: (omitted in the table above) a change in the value of encryptionManagement affects all MAP procedures and has to be checked against all the (possibly different) settings of the authenticationNecessaryWhen attribute for all CM service/LU types procedures. The interaction between the various attributes is illustrated in the flowchart below (Ommitting the distinction between service type, subscriber class and type):

NOTE 2: "Not possible" means:

- incompatible encryption algorithms, or
- HANDOVER FAILURE with error cause "Ciphering Algorithm not supported" from BSS to MSC (in this case, the MSC may decide, depending on other considerations to continue in unencrypted mode or to clear the call, reference GSM 08.08 [22]), or

- CIPHER MODE REJECT with error cause "Ciphering algorithm not supported" from BSS to MSC (reference GSM 08.08 [22]).

In all those cases, the MSC may decide to clear the call or not.

The case where the CKSN is undefined (value "no key available" for CKSN in PAGING RESPONSE and various MM messages, reference GSM 04.08 [4]) or has a value different from that stored in the MSC/VLR is not(!) considered as "not possible", as is would allow an intruder to disable encryption by simply setting this value to "no key available". In this case, authentication shall always be performed if encryption is wanted (reference Subclause 6.3.1).

- NOTE 3: A5/1 only mobile (e.g Phase 1) in A5/2 network.
- NOTE 4: In this case, an intruder may use an SRES obtained by scanning the air interface. However this will to put him in a position to decrypt the data exchanged subsequently over the air interface as he still will not know the Ki or the encryption key. This means that he still is not able to get any reasonable service, nor will he be able to get any protected information.
- NOTE 5: "problems with CKSN" means:
 - The CKSN in the network and in the mobile have the same value but refer to different RAND values respectively so that encryption starts with different keys in the network and the mobile
- NOTE 6: In this case, authentication depends on the availability of a valid CKSN in the mobile. If no valid CKSN is available in the mobile, then authentication shall be performed (reference Subclause 6.2.1).
- NOTE 7: It should be kept in mind that a change in the value of encryptionControl affects all MAP procedures whereas authenticationNecessaryWhen has individual settings for every CM service/LU type procedure.

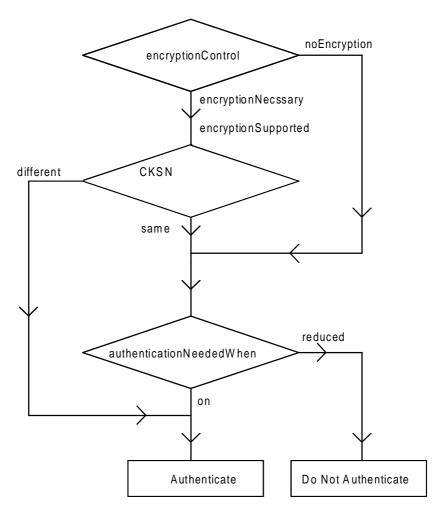


Figure A.1

Annex B (normative): Additional security counters

Following is the template used to describe the security measurements contained in this annex. It is the same template as used in GSM TS 12.04 [10] annex B.

A. Description

A short explanation of the measurement operation.

B. Collection Method

The form in which this measurement data is obtained:

CC (Cumulative Counter)

C. Condition

The GSM condition which causes this measurement to be updated. Where it is not possible to give a precise GSM condition, then the conditional circumstances leading to the update are stated.

D. Measurement Attribute Name

The Measurement Attribute Name which will be referenced by the Object Model

E. Measurement Result

A short description of expected result value (e.g. a single integer value)

F. Measurement Function Name

Measurement Function Name for which this measurement is defined

B.1 MSC security measurement function

B.1.1 Encrypted connection used

A. This measurement counts the number of times that encryption has been used on the air interface.

NOTE: This may be multiple times per connection.

- B. CC
- C. Receipt of "MAP_SET_CIPHERING_MODE" service indication from VLR with parameter "Ciphering mode" set to any other value than "no encryption" (09.02)
- D. encryptedConnectionUsed
- E. A single integer value
- F. MSC Security Measurement Function

B.1.2 Unencrypted connection used

A. This measurement counts the number of times that no encryption has been used on the air interface

NOTE: This may be multiple times per connection.

B. CC

- C. Receipt of "MAP_SET_CIPHERING_MODE" service indication from VLR with parameter "Ciphering mode" set to "no encryption" (09.02)
- D. unencryptedConnectionUsed
- E. A single integer value
- F. MSC Security Measurement Function

B.1.3 Connection to be Cleared Due to Incompatible Encryption

- A. This measurement provides the number of connections released due to incompatible encryption algorithms
- B. CC
- C. Receipt of 'Cipher Mode Reject' message with cause 'ciphering algorithm not supported' from the BSS when encryption is required
- D. callClearedIncompatibleEncryption
- E. A single integer value
- F. MSC Security Measurement Function

B.2 VLR Security Function

B.2.1 Authentication Vectors Unavailable

- A. This counter counts the unsuccessful authentications due to no authentication vectors available at the VLR (neither locally nor from the AuC).
- B. CC
- C. Internal function of the VLR: inability to perform authentication because no authentication vectors are available (neither locally nor from the AuC) and thus authentication is not possible
- D. authVectorsUnavailable
- E. A single integer value
- F. VLR Security Measurement Function

B.2.2 Subscriber unknown in HLR(VLR)

- A. This measurement counts the number of times a request for subscriber data from the HLR is unsuccessful because the subscriber is unknown in the HLR.
- B. CC
- C. Receipt of a MAP_UPDATE_LOCATION service confirmation with a "user error " parameter equal to "Unknown Subscriber"
- D. subsUnknownInHLRFromVlr
- E. A single integer value
- F. VLR Security Measurement FunctionLR Security Measurement Function

B.3 HLR Security Function

B.3.1 Subscriber Unknown in HLR

- A. Request for subscriber data from HLR is unsuccessful because the subscriber is unknown in the HLR.
- B. CC
- C. Transmission of a MAP_UPDATE_LOCATION service response with a "user error " parameter equal to "Unknown Subscriber"
- D. subsUnknownInHlr
- E. A single integer value
- F. HLR Security Measurement Function

B.3.2 Subscriber Unknown in AuC(HLR)

- A. Request for subscriber data from HLR is unsuccessful because the subscriber is unknown in the AuC(HLR).
- B. CC
- C. Transmission of a MAP_SEND_AUTHENTICATION_INFO service confirmation with a "user error" parameter equal to "Unknown Subscriber"
- D. subsUnknownInAuC
- E. A single integer value
- F. HLR Security Measurement Function

Annex C (normative): Security measurement Object Model

This Annex to GSM 12.03 comprises the Object Model for Security Measurements to complement the high level Object Model in GSM 12.00 [6]. The Object Model is similar as the Object Model for Performance Measurement as provided in GSM 12.04 [10].

The whole management approach defined in GSM 12.00 [6]defines all entities of GSM network as manged functions. These are BSS, BSS, MSC, HLR etc. and one or more of these can be contained in a managed element and each of these functions can obtain its own security measurement function.

C.1 Model structure and content

The following security measurement function model takes its basis from the proposed GSM 12.00 [6] high level object model and the performance measurement object model in GSM 12.04 [10].

Figure C.1 shows the containment tree of all the measurement Object Classes. The formal GDMO definitions of the 12.03 specific Managed Object Classes concerning security measurement functions are described in this clause. For the Object Classes log, efd and simpleScanner, see GSM 12.04 [10] annex C.

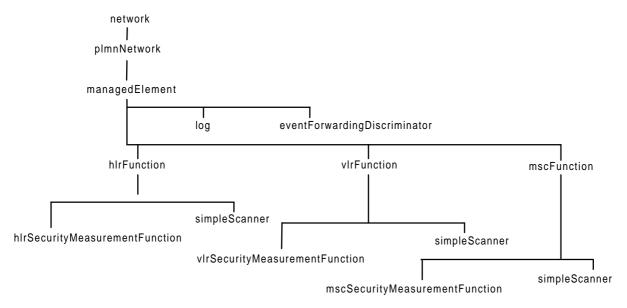


Figure C.1: GSM 12.03 Security Measurement Object Class Containment

C.2 Security measurement managed object classes

C.2.1 mscSecurityMeasurementFunction

```
mscSecurityMeasurementFunction MANAGED OBJECT CLASS

DERIVED FROM

"Recommendation X.721:1992":top;
CHARACTERIZED BY

basicSecurityMeasurementFunctionPackage;

CONDITIONAL PACKAGES

encryptedConnectionPackage
present IF "an instance supports it";

REGISTERED AS {gsm1203managedObjectClass 110};
```

C.2.2 vlrSecurityMeasurementFunction

```
vlrSecurityMeasurementFunction MANAGED OBJECT CLASS
    DERIVED FROM
        "Recommendation X.721:1992":top;
CHARACTERIZED BY
        basicSecurityMeasurementFunctionPackage;
CONDITIONAL PACKAGES
        authenticationVectorsUnavailablePackage PRESENT IF "an instance supports it" ,
        unknownSubscriberInHlrFromVlrPackage PRESENT IF "an instance supports it" ;
REGISTERED AS {gsm1203managedObjectClass 120};
```

C.2.3 hlrSecurityMeasurementFunction

```
hlrSecurityMeasurementFunction MANAGED OBJECT CLASS

DERIVED FROM

"Recommendation X.721:1992":top;
CHARACTERIZED BY

basicSecurityMeasurementFunctionPackage;
CONDITIONAL PACKAGES

unknownSubscriberInHlrPackage
present IF "an instance supports it";
registered As {gsm1203managedObjectClass 130};
```

C.3 Security measurement package definitions

The following describes the individual security measurements defined GSM 12.03, Annex B, as packages of attributes to be referenced by the appropriate managed object class.

C.3.1 General Security Measurement Function Packages

C.3.1.1 basicSecurityMeasurementFunctionPackage

C.3.2 MSC Security Measurement Function Packages

C.3.2.1 encryptedConnectionPackage

```
encryptedConnectionPackage
BEHAVIOUR
    generalSecurityMeasurementPackageBehaviour;
ATTRIBUTES
    encryptedConnectionUsed     GET,
    unencryptedConnectionUsed     GET;
REGISTERED AS {gsml203package 111};
```

C.3.2.2 incompatibleEncryptionPackage

```
incompatibleEncryptionPackage
BEHAVIOUR
    generalSecurityMeasurementPackageBehaviour;
ATTRIBUTES
    callClearedIncompatibleEncryption GET;
REGISTERED AS {gsml203package 112};
```

C.3.3 VLR Security Measurement Function Packages

C.3.3.1 authenticationVectorsUnavailablePackage

```
authenticationVectorsUnavailablePackage PACKAGE
BEHAVIOUR
        generalSecurityMeasurementPackageBehaviour;
ATTRIBUTES
        authVectorsUnavailable GET;
REGISTERED AS {gsml203package 121};
```

C.3.3.2 unknownSubscriberInHlrFromVlrPackage

C.3.4 HLR Security Measurement Function Packages

C.3.4.1 unknownSubscriberInHlrPackage

C.3.4.2 unknownSubscriberInAucPackage

```
unknownSubscriberInAucPackage
BEHAVIOUR
generalSecurityMeasurementPackageBehaviour;
ATTRIBUTES
subsUnknownInAuc GET;
REGISTERED AS {gsml203package 132};
```

C.4 Security measurement attribute definitions

C.4.1 General Security Measurement Function Related Attributes

C.4.1.1 securityMeasurementFunctionId

```
securityMeasurementFunctionId ATTRIBUTE

WITH ATTRIBUTE SYNTAX

GSM1203TypeModule.GSMSecurityMeasurementFunctionId;
BEHAVIOUR

securityMeasurementFunctionIdBehaviour;

REGISTERED AS {gsm1203attribute 101};

securityMeasurementFunctionIdBehaviour BEHAVIOUR

DEFINED AS

"This is the identity of the security measurement function";
```

C.4.2 MSC Security Measurement Function Related Attributes

C.4.2.1 encryptedConnectionUsed

C.4.2.2 unencryptedConnectionUsed

C.4.2.3 callClearedIncompatibleEncryption

C.4.3 VLR Security Measurement Function Related Attributes

C.4.3.1 authVectorsUnavailable

C.4.3.2 subsUnknownInHlrFromVlr

```
subsUnknownInHlrFromVlr
WITH ATTRIBUTE SYNTAX

GSM1203TypeModule.GSMMeasurementType1;
BEHAVIOUR
generalSecurityMeasurementAttributeBehaviour;
REGISTERED AS {gsm1203attribute 122};
```

C.4.4 HLR Security Measurement Function Related Attributes

C.4.4.1 subsUnknownInHlr

C.4.4.2 subsUnknownInAuc

subsUnknownInAuc ATTRIBUTE
WITH ATTRIBUTE SYNTAX

```
GSM1203TypeModule.GSMMeasurementType1;
BEHAVIOUR
generalSecurityMeasurementAttributeBehaviour;
REGISTERED AS {gsm1203attribute 132};
```

C.5 Security measurement name bindings

C.5.1 MSC Name Binding

C.5.1.1 mscSecurityMeasurementFunction-"gsm1200:1993":mscFunction

C.5.2 VLR Name Binding

C.5.2.1 vlrSecurityMeasurementFunction-"gsm1200:1993":vlrFunction

C.5.3 HLR Name Binding

C.5.3.1 hlrSecurityMeasurementFunction-"gsm1200:1993":hlrFunction

```
hlrSecurityMeasurementFunction-"gsm1200:1993":hlrFunction NAME BINDING
SUBORDINATE OBJECT CLASS hlrSecurityMeasurementFunction
NAMED BY SUBORDINATE OBJECT CLASS "gsm1200:1993":hlrFunction;
WITH ATTRIBUTE securityMeasurementFunctionId;
CREATE;
DELETE;
REGISTERED AS {gsm1203nameBinding 131};
```

C.6 Security measurement behaviour definitions

C.6.1 general security measurement function behaviour

generalSecurityMeasurementFunctionBehaviour BEHAVIOUR

DEFINED AS

"This object is defined to contain the various optional security measurement packages, and one or more instances of this class may exist in the scope of the containing object. A scanner may scan the attributes of the object class in various combinations and permutations of packages, and further may scan simultaneously as many times as necessary within the processing limits of the network.";

C.6.2 general security measurement package behaviour

generalSecurityMeasurementPackageBehaviour BEHAVIOUR

DEFINED AS

"This package provides a grouping of related measurement attributes. If it is required to have multiple appearances of these attributes, multiple object instances must be created. The simple scanner has been designed to read the values of the attributes according to a given schedule.";

C.6.3 general security measurement attribute behaviour

generalSecurityMeasurementAttributeBehaviour BEHAVIOUR

DEFINED AS

"The security measurement that corresponds to this attribute, is described in Annex B. The name of this attribute is given in the description part (D) of each security measurement definition contained in Annex B.";

C.7 Security measurement abstract syntax definitions

All abstract syntax definitions for the security measurement object model are provided in subclause 7.5.

The abstract syntax definitions required for the security measurement object model comprise:

- Object Identifier values for the registered objects
- definition of GSMMeasurementType1 as an INTEGER

Annex D (informative): Index

\boldsymbol{A}

A3 · 9; 11 A5 · 9; 11; 35 A8 · 9; 11 algorithmListBTS · 16; 22; 24 algorithmListMSC · 16; 21; 23 allocateNewTMSIWhen · 14; 21; 23 AuC · 9; 11; 15; 17; 18; 19; 31; 32; 38; 39 Authentication Failure in VLR · 18 authenticationNecessaryWhen · 14; 20; 22; 34; 35 authenticationRetriedAllowed · 15; 20; 23 authenticationVectorReuseAllowed · 15; 20; 23 authVectorsUnavailable · 38; 42; 43

\boldsymbol{B}

BCCH · 9; 13 BSC · 9; 16 BSS · 9; 11; 16; 34; 35; 40 BTS · 9; 11; 16; 24; 29 bts1203EncryptionFunction · 22; 25; 26; 27 bts1203EncryptionFunctionId · 22; 25; 26

\boldsymbol{C}

callClearedIncompatibleEncryption \cdot 38; 41; 43 checkIMEIWhen \cdot 16; 21; 23 CKSN \cdot 9; 11; 14; 34; 35; 36 CM \cdot 9; 14; 34; 35

\boldsymbol{E}

EIR · 9; 11; 17; 18 encryptedConnectionUsed · 37; 41; 43 encryptionControl · 15; 21; 23; 34; 35; 36

\boldsymbol{G}

GDMO · 9; 40

\boldsymbol{H}

HLR · 9; 15; 17; 18; 19; 22; 31; 32; 38; 39; 40; 42; 43; 44 hlr1203SubscriberIdFunction · 22; 26 hlr1203SubscriberIdFunctionId · 22; 25; 26 hlrSecurityMeasurementFunction · 41; 44

I

IMEI \cdot 6; 9; 11; 13; 16; 17; 18; 19; 23; 27; 28; 29 IMEI Check Violation in VLR \cdot IMEI Request Failure in VLR \cdot IMSI \cdot 6; 9; 10; 11; 13; 14; 15; 16; 17; 18; 19; 27; 28; 29; 30; 31; 32 IMSI Confidentiality Failure In MSC \cdot IMSI Request Failure in VLR \cdot

K

Kc · 6; 10; 11; 15 Ki · 10; 11; 15; 35

\boldsymbol{L}

LU · 10; 13; 14; 34; 35

M

 $\begin{array}{l} \text{MAP} \cdot 10; \, 11; \, 13; \, 14; \, 15; \, 16; \, 22; \, 23; \, 27; \, 34; \, 35; \, 37; \, 38; \, 39 \\ \text{ME} \cdot 10; \, 11; \, 15; \, 16 \\ \text{MM} \cdot 10; \, 14; \, 16; \, 35 \\ \text{MO} \cdot 10; \, 14 \\ \text{MOC} \cdot 10 \\ \text{MS} \cdot 10; \, 11; \, 13; \, 14; \, 15; \, 16; \, 17; \, 19 \\ \text{MSC} \cdot 10; \, 11; \, 14; \, 16; \, 17; \, 19; \, 22; \, 23; \, 30; \, 34; \, 35; \, 37; \, 38; \, 40; \, 41; \, 43; \, 44 \\ \text{msc} 1203 \text{EncryptionFunction} \cdot 21; \, 26 \\ \text{msc} 1203 \text{EncryptionFunctionId} \cdot 21; \, 24; \, 26 \\ \text{msc} 1203 \text{IMSIConfidentialityFunction} \cdot 22; \, 24; \, 26 \\ \text{msc} 1203 \text{IMSIConfidentialityFunctionId} \cdot 22; \, 24; \, 26 \\ \text{msc} 1203 \text{IMSIConfidentialityFunctionId} \cdot 22; \, 24; \, 26 \\ \text{msc} 1203 \text{IMSIConfidentialityFunction} \cdot 40; \, 44 \\ \text{MT} \cdot 10; \, 14 \end{array}$

N

NE · 10; 18 numberOfAuthenticationVectorsKept · 15; 20; 23

0

OS · 10; 16; 18

P

PLMN · 6; 8; 10; 11; 12; 13; 14

R

RAND · 6; 10; 11; 15; 35

S

securityMeasurementFunctionId · 41; 42; 44 SIM · 10; 11 SMS · 10; 14 SRES · 6; 10; 15; 17; 18; 35 SS · 10; 14 subsUnknownInAuc · 42; 43 subsUnknownInHlr · 39; 42; 43 subsUnknownInHlrFromVlr · 42; 43

\boldsymbol{T}

threshold · 12; 13; 19; 22; 24

TMN · 10; 12

TMSI · 6; 10; 11; 13; 14; 15; 16; 17; 19; 23; 27; 30

$\boldsymbol{\mathit{U}}$

unencryptedConnectionUsed · 38; 41; 43 Unknown Subscriber in AuC(HLR) · 19 Unknown Subscriber in HLR · 19 Unknown Subscriber in HLR(VLR) · 19

\boldsymbol{V}

VLR · 10; 11; 13; 14; 15; 16; 17; 18; 19; 20; 21; 23; 28; 29; 30; 31; 32; 35; 37; 38; 42; 43; 44 vlr1203AuthenticationFunction · 14; 15; 20; 25 vlr1203AuthenticationFunctionId · 20; 24; 25 vlr1203EquipmentIdFunction · 21; 24; 25 vlr1203EquipmentIdFunctionId · 21; 24; 25 vlr1203SubscriberIdFunction · 14; 21; 25 vlr1203SubscriberIdFunctionId · 21; 24; 25 vlrSecurityMeasurementFunction · 41; 44

Annex E (informative): Change history

This annex lists all phase2+ change requests approved for the present document by ETSI SMG.

SMG#	SMG tdoc	SMG6 tdoc	VERS	CR	RV	PH	CAT	SUBJECT	Resulting Version
s28	P-99-255		4.2.1	A003		R98	D	Harmonisation with T1 (addition of reference to PCS 1900)	7.0.0

History

Document history									
V7.0.1 July 1999		Publication							

ISBN 2-7437-3361-6 Dépôt légal : Juillet 1999