ETSI GS MEC 012 V1.1.1 (2017-07)



Mobile Edge Computing (MEC); Radio Network Information API

Disclaimer	

The present document has been produced and approved by the Mobile Edge Computing (MEC) ETSI Industry Specification Group (ISG) and represents the views of those members who participated in this ISG.

It does not necessarily represent the views of the entire ETSI membership.

Reference DGS/MEC-0012RnisApi Keywords API, MEC, RNIS

ETSI

650 Route des Lucioles F-06921 Sophia Antipolis Cedex - FRANCE

Tel.: +33 4 92 94 42 00 Fax: +33 4 93 65 47 16

Siret N° 348 623 562 00017 - NAF 742 C Association à but non lucratif enregistrée à la Sous-Préfecture de Grasse (06) N° 7803/88

Important notice

The present document can be downloaded from: <u>http://www.etsi.org/standards-search</u>

The present document may be made available in electronic versions and/or in print. The content of any electronic and/or print versions of the present document shall not be modified without the prior written authorization of ETSI. In case of any existing or perceived difference in contents between such versions and/or in print, the only prevailing document is the print of the Portable Document Format (PDF) version kept on a specific network drive within ETSI Secretariat.

Users of the present document should be aware that the document may be subject to revision or change of status.

Information on the current status of this and other ETSI documents is available at

https://portal.etsi.org/TB/ETSIDeliverableStatus.aspx

If you find errors in the present document, please send your comment to one of the following services: https://portal.etsi.org/People/CommitteeSupportStaff.aspx

Copyright Notification

No part may be reproduced or utilized in any form or by any means, electronic or mechanical, including photocopying and microfilm except as authorized by written permission of ETSI.

The content of the PDF version shall not be modified without the written authorization of ETSI.

The copyright and the foregoing restriction extend to reproduction in all media.

© ETSI 2017. All rights reserved.

DECT[™], **PLUGTESTS**[™], **UMTS**[™] and the ETSI logo are Trade Marks of ETSI registered for the benefit of its Members. **3GPP**[™] and **LTE**[™] are Trade Marks of ETSI registered for the benefit of its Members and of the 3GPP Organizational Partners.

oneM2M logo is protected for the benefit of its Members

GSM® and the GSM logo are Trade Marks registered and owned by the GSM Association.

Contents

Intelle	ectual Property Rights	6
Forew	word	6
Moda	al verbs terminology	6
1	Scope	7
2	References	
2 2.1	Normative references	
2.1	Informative references	
3	Definitions and abbreviations	
3.1	Definitions	
3.2	Abbreviations	
4	Overview	9
5	Description of the service (informative)	9
5.1	RNIS service introduction	9
5.2	Sequence diagrams	
5.2.1	Introduction	
5.2.2	Sending a request for RAB information	
5.2.3	Sending a request for PLMN information	
5.2.4	Sending a request for S1 bearer information	
5.2.5 5.2.5.1	REST based subscribe-notify model	
5.2.5.1 5.2.5.2	\mathcal{U}	
5.2.5.2 5.2.5.3		
5.2.5.4 5.2.5.4		
5.2.5 5.2.6	Receiving RNI event notifications about cell changes	
5.2.7	Receiving RNI event notifications about Radio Access Bearer establishment	
5.2.8	Receiving RNI event notifications about Radio Access Bearer modification	
5.2.9	Receiving RNI event notifications about Radio Access Bearer release	
5.2.10		18
5.2.11	E E	
5.2.12	6	
5.2.13		
6	Data model	
6.1	Introduction	
6.2	Resource data types	
6.2.1	Introduction	
6.2.2 6.2.3	Type: PlmnInfoType: RabInfo	
6.2.4	Type: S1BearerInfo	
6.3	Subscription data types	
6.3.1	Introduction	
6.3.2	Type: CellChangeSubscription	
6.3.3	Type: RabEstSubscription	
6.3.4	Type: RabModSubscription	25
6.3.5	Type: RabRelSubscription	25
6.3.6	Type: MeasRepUeSubscription	
6.3.7	Type: MeasTaSubscription	
6.3.8	Type: CaReconfSubscription	
6.3.9	Type: S1BearerSubscription	
6.3.10	71 1	
6.4 6.4.1	Notification data types	
6.4.1 6.4.2	Introduction	
6.4.3	Type: RabEstNotification	
0. 1.5	Type: Rad Dat rotation	

6.4.4	Type: RabModNotification	
6.4.5	Type: RabRelNotification	
6.4.6	Type: MeasRepUeNotification	31
6.4.7	Type: MeasTaNotification	33
6.4.8	Type: CaReConfNotification	33
6.4.9	Type: ExpiryNotification	
6.4.10	Type: S1BearerNotification	
6.5	Referenced structured data types	
6.5.1	Introduction	
6.5.2	Type: LinkType	
6.5.3	Type: TimeStamp	
6.5.4	Type: AssociateId	
6.6	Referenced simple data types and enumerations	36
7 <i>A</i>	API definition	36
7.1	Introduction	
7.2	Global definitions and resource structure	
7.3	Resource: rab_info	
7.3.1	Description	
7.3.2	Resource definition	
7.3.3	Resource methods	
7.3.3.1	GET	
7.3.3.2	PUT	
7.3.3.3	PATCH	39
7.3.3.4	POST	39
7.3.3.5	DELETE	39
7.4	Resource: plmn_info	40
7.4.1	Description	40
7.4.2	Resource definition	40
7.4.3	Resource methods	40
7.4.3.1	GET	40
7.4.3.2	PUT	
7.4.3.3	PATCH	
7.4.3.4	POST	
7.4.3.5	DELETE	
7.5	Resource: s1_bearer_info	
7.5.1	Description	
7.5.2	Resource definition	
7.5.3	Resource methods	
7.5.3.1	GET	
7.5.3.2	PUT	
7.5.3.3	PATCH	
7.5.3.4	POST	
7.5.3.5	DELETE	
7.6 7.6.1	Resource: subscriptions Description.	
7.6.1 7.6.2	Resource definition	
7.6.3	Resource methods	
7.6.3.1	GET	
7.6.3.1	PUT	
7.6.3.2	PATCH	
7.6.3.4	POST	
7.6.3.4	DELETE	
7.0.3.3 7.7	Resource: subscriptions/{subscriptionType}	
7.7.1	Description	
7.7.2	Resource definition	
7.7.3	Resource methods	
	GET	
7.7.3 1		4n
7.7.3.1 7.7.3.2		
7.7.3.2	PUT PATCH	47
	PUT	47 47

7.8	Resource: existing subscription	49
7.8.1	Description	
7.8.2	Resource definition	
7.8.3	Resource methods	
7.8.3.1	GET	
7.8.3.2	PUT	50
7.8.3.3	PATCH	
7.8.3.4	POST	52
7.8.3.5	DELETE	52
Annex A	A (informative): Mapping of permissions for RESTful API and topic based alternative transport	
A.1 O	verview	54
A.2 N	Tapping of permissions - RESTful and topic based alternative transport	54
Annex 1	B (informative): Complementary material for API utilisation	56
	B (informative): Complementary material for API utilisation	

Intellectual Property Rights

IPRs essential or potentially essential to the present document may have been declared to ETSI. The information pertaining to these essential IPRs, if any, is publicly available for **ETSI members and non-members**, and can be found in ETSI SR 000 314: "Intellectual Property Rights (IPRs); Essential, or potentially Essential, IPRs notified to ETSI in respect of ETSI standards", which is available from the ETSI Secretariat. Latest updates are available on the ETSI Web server (https://ipr.etsi.org/).

Pursuant to the ETSI IPR Policy, no investigation, including IPR searches, has been carried out by ETSI. No guarantee can be given as to the existence of other IPRs not referenced in ETSI SR 000 314 (or the updates on the ETSI Web server) which are, or may be, or may become, essential to the present document.

Foreword

This Group Specification (GS) has been produced by ETSI Industry Specification Group (ISG) Mobile Edge Computing (MEC).

Modal verbs terminology

In the present document "shall", "shall not", "should", "should not", "may", "need not", "will", "will not", "can" and "cannot" are to be interpreted as described in clause 3.2 of the <u>ETSI Drafting Rules</u> (Verbal forms for the expression of provisions).

"must" and "must not" are NOT allowed in ETSI deliverables except when used in direct citation.

1 Scope

The present document focuses on the Radio Network Information mobile edge service. It describes the message flows and the required information. The present document also specifies the RESTful API with the data model.

2 References

2.1 Normative references

References are either specific (identified by date of publication and/or edition number or version number) or non-specific. For specific references, only the cited version applies. For non-specific references, the latest version of the referenced document (including any amendments) applies.

Referenced documents which are not found to be publicly available in the expected location might be found at https://docbox.etsi.org/Reference.

NOTE: While any hyperlinks included in this clause were valid at the time of publication, ETSI cannot guarantee their long term validity.

The following referenced documents are necessary for the application of the present document.

[1] ETSI GS MEC 001: "Mobile Edge Computing (MEC) Terminology".

[2] IETF RFC 6749: "The OAuth 2.0 Authorization Framework".

NOTE: Available at https://tools.ietf.org/html/rfc6749.

[3] IETF RFC 6750: "The OAuth 2.0 Authorization Framework: Bearer Token Usage".

NOTE: Available at https://tools.ietf.org/html/rfc6750.

[4] IETF RFC 5246: "The Transport Layer Security (TLS) Protocol Version 1.2".

NOTE: Available at https://tools.ietf.org/html/rfc5246.

[5] IETF RFC 2818: "HTTP Over TLS".

NOTE: Available at https://tools.ietf.org/html/rfc2818.

2.2 Informative references

References are either specific (identified by date of publication and/or edition number or version number) or non-specific. For specific references, only the cited version applies. For non-specific references, the latest version of the referenced document (including any amendments) applies.

NOTE: While any hyperlinks included in this clause were valid at the time of publication, ETSI cannot guarantee their long term validity.

The following referenced documents are not necessary for the application of the present document but they assist the user with regard to a particular subject area.

[i.1] ETSI GS MEC 002: "Mobile Edge Computing (MEC); Technical Requirements".

[i.2] ETSI GS MEC 003: "Mobile Edge Computing (MEC) Framework and reference architecture".

[i.3] ETSI TS 136 413:"LTE; Evolved Universal Terrestrial Radio Access Network (E-UTRAN); S1 Application Protocol (S1AP) (3GPP TS 36 413)".

[i.4] ETSI TS 123 401: "LTE; General Packet Radio Service (GPRS) enhancements for Evolved Universal Terrestrial Radio Access Network (E-UTRAN) access (3GPP TS 23.401)".

[i.5] ETSI TS 136 214: "LTE; Evolved Universal Terrestrial Radio Access (E-UTRA); Physical layer;

Measurements (3GPP TS 36 214)".

[i.6] ETSI GS MEC 011: "Mobile Edge Computing (MEC) Mobile Edge Platform Application

Enablement".

[i.7] ETSI TS 136 331:"LTE; Evolved Universal Terrestrial Radio Access (E-UTRA); Radio Resource

Control (RRC); Protocol specification (3GPP TS 36.331)".

[i.8] ETSI GS MEC 009: "Mobile Edge Computing (MEC) General principles for Mobile Edge Service

APIs".

[i.9] OpenAPI Specification.

NOTE 1: Available at https://github.com/OAI/OpenAPI-Specification.

NOTE 2: OpenAPI Specification version 2.0 is recommended as it is the official release at the time of publication.

[i.10] Protocol Buffers Language Specification.

NOTE 1: Available at https://developers.google.com/protocol-buffers/.

NOTE 2: Protocol Buffers Version 3 Language Specification is recommended as it is the official release at the time

of publication.

3 Definitions and abbreviations

3.1 Definitions

For the purposes of the present document, the terms and definitions given in ETSI GS MEC 001 [1] apply.

3.2 Abbreviations

For the purposes of the present document, the abbreviations given in ETSI GS MEC 001 [1] and the following apply:

3GPP 3rd Generation Partnership Project
API Application Programming Interface
ECGI E-UTRAN Cell Global Identifier
E-RAB E-UTRAN Radio Access Bearer

E-UTRAN Evolved Universal Terrestrial Radio Access Network

GTP GPRS Tunnelling Protocol

GTP-U GPRS Tunneling Protocol-User plane

GW Gateway

HTTP Hypertext Transfer Protocol

HTTPS HTTP over TLS
IE Information Element
IP Internet Protocol

JSON Javascript Object Notation MCC Mobile Country Code

MMEC MME Code

MNC Mobile Network Code
OAI Open API Initiative

PLMN Public Land Mobile Network
QCI Quality Class Indicator
QoS Quality of Service
RAB Radio Access Bearer

REST Representational State Transfer RFC Request For Comments RNI Radio Network Information

RNIS Radio Network Information Service

RSRP Reference Signal Received Power RSRQ Reference Signal Received Quality

SGW Serving Gateway

TEID Tunnel End Point Identifier
TLS Transport Layer Security

TMSI Temporary Mobile Subscriber Entity

UE User Equipment

URI Uniform Resource Indicator UTC Coordinated Universal Time

4 Overview

The present document specifies the Radio Network Information API to support the requirements defined for Mobile Edge Computing in ETSI GS MEC 002 [i.1].

Clause 5 introduces how Radio Network Information Service (RNIS) may be used by the mobile edge applications and by the mobile edge platform. It describes the information flows used for RNI.

The information that can be exchanged over the RNI API is described in clause 6 which provides detailed description on all information elements that are used for RNI.

Clause 7 describes the actual RNI API providing detailed information how information elements are mapped into a RESTful API design.

5 Description of the service (informative)

5.1 RNIS service introduction

Mobile Edge Computing allows running the mobile edge applications at the edge of the network where the environment is characterized by low latency, proximity, high bandwidth and exposure to location and up-to-date radio network information. The information on current radio conditions are shared via the mobile edge platform over Radio Network Information Service.

Radio Network Information Service (RNIS) is a service that provides radio network related information to mobile edge applications and to mobile edge platforms. The Radio Network Information Service is available for authorized mobile edge applications and is discovered over the Mp1 reference point [i.2]. The granularity of the radio network information may be adjusted based on parameters such as information per cell, per User Equipment, per QCI class or it may be requested over period of time. Typical information that may be provided is listed as follows:

- up-to-date radio network information regarding radio network conditions;
- measurement information related to the user plane based on 3GPP specifications;
- information about UEs connected to the radio node(s) associated with the mobile edge host, their UE context and the related radio access bearers;
- changes on information related to UEs connected to the radio node(s) associated with the mobile edge host, their UE context and the related radio access bearers.

The Radio Network Information may be used by the mobile edge applications and platform to optimize the existing services and to provide new type of services that are based on up to date information on radio conditions. An example of mobile edge application that uses radio network information to optimize current services is video throughput guidance. In throughput guidance a radio analytics mobile edge application uses services of Mobile Edge Computing to provide the backend video server with a near real-time indication on the throughput estimated to be available at the radio downlink interface in the next time instant. The throughput guidance radio analytics application computes throughput guidance based on the required radio network information it obtains from a mobile edge service running on the mobile edge host ETSI GS MEC 002 [i.1].

Radio Network Information may be also used by the mobile edge platform to optimize the mobility procedures required to support service continuity.

Radio Network Information may cater for a wide range of use cases, where certain mobile edge application requests a single piece of information using a simple request-response model while other mobile edge applications subscribe to multiple different notifications regarding information changes. It is reasonable to assume that for simple queries the RESTful methods are used. However there may be cases where the frequency of updates is so high and the amount of information is so large that RESTful methods do not scale anymore. In addition, there may be aspects of one-to-many communications, which cannot be efficiently addressed by RESTful interfaces. For those cases, the Radio Network Information may be provided over the message broker of the mobile edge platform. The present document does not specify the actual protocol for a message broker but rather addresses the interoperability aspects by defining stage 2 level definitions to different message types of RNI and by defining the message types in JSON and Protobuf format together with the present document. A mobile edge application queries information on a message broker via the transport information query procedure as defined in ETSI GS MEC 011 [i.6]. In addition, the transport information may be pre-provisioned to the mobile edge application via configuration.

The following clauses describe how the service consumers interact with the Radio Network Information Service over RNI API to obtain contextual information from the radio access network. The sequence diagrams that are relevant for Radio Network Information are presented.

5.2 Sequence diagrams

5.2.1 Introduction

The service consumers communicate with the Radio Network Information Service over RNI API to get contextual information from the radio access network. Both the mobile edge application and mobile edge platform may be service consumers. Radio Network Information may be provided by both the mobile edge platform and the mobile edge application.

The Radio Network Information API supports both queries and subscriptions (pub/sub mechanism) that are used over the RESTful API or over the message broker of the mobile edge platform. A message broker is not specified in detail in the present document, but the sequence diagrams and message types that are used over a message broker are defined. For RESTful architectural style, the present document defines the HTTP protocol bindings.

5.2.2 Sending a request for RAB information

Figure 5.2.2-1 shows a scenario where the service consumer (e.g. a mobile edge application or a mobile edge platform) sends a request to receive a cell level Radio Access Bearer information from the cells that are associated with the requested mobile edge application instance. The response contains information on users in the cells such as the identifiers of the cells, the identifiers associated to UEs in the cells and information on their E-RABs, consisting of the QCI and QoS information.

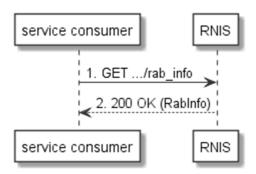


Figure 5.2.2-1: Flow of service consumer requesting Radio Access Bearer information

A service consumer requesting Radio Access Bearer information, as illustrated in figure 5.2.2-1, consists of the following steps:

1) Service consumer sends a GET request to the resource representing the RAB information. The request contains a mobile edge application instance identifier as an input parameter.

2) RNIS responds with "200 OK" with the message body containing the RabInfo.

5.2.3 Sending a request for PLMN information

Figure 5.2.3-1 shows a scenario where the service consumer (e.g. mobile edge application or mobile edge platform) sends a query to receive cell level PLMN information related to specific mobile edge application instance. The response contains information on cells that are associated with the requested instance of a mobile edge application.

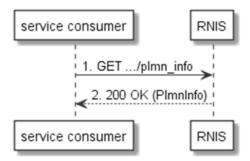


Figure 5.2.3-1: Flow of service consumer requesting PLMN information

A service consumer requesting PLMN information, as illustrated in figure 5.2.3-1, consists of the following steps:

- 1) Service consumer sends a GET request to the resource representing the PLMN information. The request contains a mobile edge application instance identifier as an input parameter.
- 2) RNIS responds with "200 OK" with the message body containing the PlmnInfo associated with the requested mobile edge application instance.

5.2.4 Sending a request for S1 bearer information

With the S1 bearer information acquired from the RNIS, the service consumer (e.g. the mobile edge application or the mobile edge platform) for example optimizes the relocation of mobile edge applications, or uses the acquired information for managing the traffic rules for the related application instances. Figure 5.2.4-1 shows a scenario where the mobile edge application or the mobile edge platform sends a query to receive the S1 bearer information.

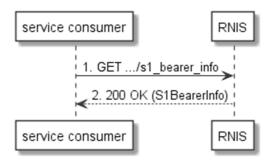


Figure 5.2.4-1: Flow of service consumer requesting S1 bearer information

Requesting S1 bearer information, as illustrated in figure 5.2.4-1, consists of the following steps:

- 1) Service consumer sends a GET request to the resource representing the S1 bearer information.
- 2) RNIS responds with "200 OK" with the message body containing the S1 bearer information.

5.2.5 REST based subscribe-notify model

5.2.5.1 Subscribing to RNI event notifications

To receive notifications on selected RNI events, the service consumer creates a subscription to certain specific RNI event that is available at RNIS. Figure 5.2.5.1-1 shows a scenario where the service consumer uses REST based procedures to create a subscription for RNI event notifications.



Figure 5.2.5.1-1: Flow of subscribing to the RNI event notifications

Subscribing to the RNI event notifications, as illustrated in figure 5.2.5.1-1, consists of the following steps.

When the service consumer wants to receive notifications about the RNI events, it creates a subscription to the RNI event notifications:

- 1) The service consumer sends a POST request with the message body containing the {NotificationSubscription} data structure to the resource representing the RNI subscription type of interest. The variable {subscriptionType} is replaced with the subscription type specified for different RNI event subscriptions as specified in clause 7.7.2. The variable {NotificationSubscription} is replaced with the data type specified for different RNI event subscriptions as specified in clauses 6.3.2 through 6.3.9, and it defines the subscribed event, the filtering criteria and the address where the service consumer wishes to receive the RNI event notifications.
- 2) RNIS sends "201 Created" response with the message body containing the data structure specific to that RNI event subscription. The data structure contains the address of the resource created and the subscribed RNI event type.

5.2.5.2 Receiving notification on expiry of RNI event subscription

RNIS may define an expiry time for the RNI event subscription. In case expiry time is used, the time will be included in the {NotificationSubscription} data structure that is included in the response message to the subscription. Prior the expiry, RNIS will also send a notification to the service consumer that owns the subscription.

Figure 5.2.5.2-1 shows a scenario where the service consumer receives a subscription expiry notification for the existing subscription.

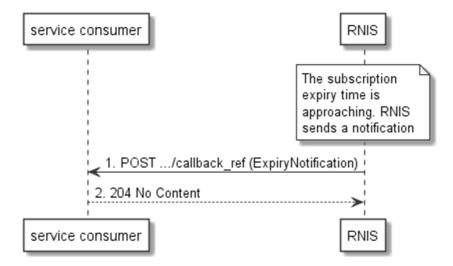


Figure 5.2.5.2-1: Flow of RNIS sending a notification on expiry of the subscription

Sending a notification on expiry of the subscription, as illustrated in figure 5.2.5.2-1 consists of the following steps. If RNIS has defined an expiry time for the subscription, RNIS will send a notification prior the expiry:

- 1) RNIS sends a POST request to the callback reference address included by the service consumer in the subscription request. The POST request contains a data structure ExpiryNotification.
- 2) Service consumer sends a "204 No Content" response.

5.2.5.3 Updating subscription for RNI event notifications

Figure 5.2.5.3-1 shows a scenario where the service consumer needs to update an existing subscription for a RNI event notification. The subscription update is triggered e.g. by the need to change the existing subscription, or due to the expiry of the subscription.



Figure 5.2.5.3-1: Flow of service consumer updating subscription for RNI event notifications

Updating subscription for RNI event notifications, as illustrated in figure 5.2.5.3-1, consists of the following steps.

When the service consumer needs to modify an existing subscription for RNI event notifications, it can update the corresponding subscription as follows:

- 1) Service consumer updates the subscription resource by sending a PUT request to the resource containing all the subscriptions of the specific subscription type with the modified data structure specific to that RNI event subscription.
- 2) RNIS returns "200 OK" with the message body containing the accepted data structure specific to that RNI event subscription.

5.2.5.4 Unsubscribing from RNI event notifications

When the service consumer does not want to receive notifications anymore after subscribing to RNI events, the service consumer unsubscribes from the RNI event notifications. Figure 5.2.5.4-1 shows a scenario where the service consumer uses REST based procedures to delete the subscription for RNI event notifications.

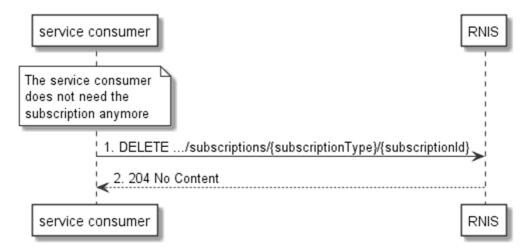


Figure 5.2.5.4-1: Flow of unsubscribing from the RNI event notifications

Unsubscribing from the RNI event notifications, as illustrated in figure 5.2.5.4-1, consists of the following steps:

When the service consumer does not want to receive the notifications anymore, it can unsubscribe from the RNI notification events by deleting the subscription:

- Service consumer sends a DELETE request to the resource representing the RNI event subscription that was created.
- 2) RNIS sends "204 No content" response.

5.2.6 Receiving RNI event notifications about cell changes

Figure 5.2.6-1 presents the scenario where the RNIS sends RNI event notification on cell changes to the service consumer. The notification contains the identifiers related to the UE and both the source and target cells.

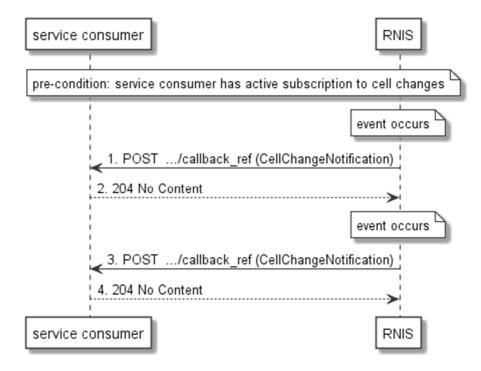


Figure 5.2.6-1: Flow of receiving RNI event notifications on cell changes

Receiving RNI event notifications on cell changes, as illustrated in figure 5.2.6-1, consists of the following steps:

- 1) RNIS sends a POST request with the message body containing the CellChangeNotification data structure to the callback reference address included by the service consumer in the RNI cell change event subscription.
- 2) Service consumer sends a "204 No Content" response to the RNIS.

5.2.7 Receiving RNI event notifications about Radio Access Bearer establishment

Figure 5.2.7-1 presents the scenario where the RNIS sends RNI event notification on RAB establishment to the service consumer.

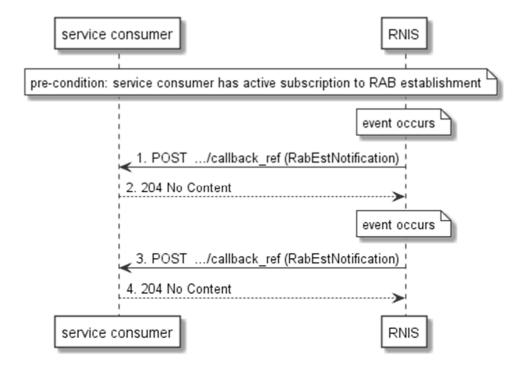


Figure 5.2.7-1: Flow of receiving RNI event notifications on RAB establishment

Receiving RNI event notifications on RAB establishment, as illustrated in figure 5.2.7-1, consists of the following steps:

- 1) RNIS sends a POST request with the message body containing the RabEstNotification data structure to the callback reference address included by the service consumer in the RNI RAB establishment event subscription.
- 2) Service consumer sends a "204 No Content" response to the RNIS.

5.2.8 Receiving RNI event notifications about Radio Access Bearer modification

Figure 5.2.8-1 presents the scenario where the RNIS sends RNI event notification on RAB modification to the service consumer.

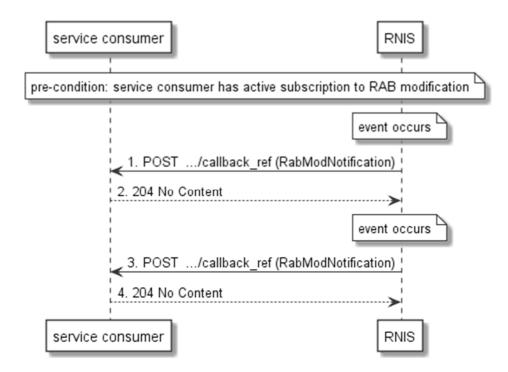


Figure 5.2.8-1: Flow of receiving RNI event notifications on RAB modification

Receiving RNI event notifications on RAB establishment, as illustrated in figure 5.2.8-1, consists of the following steps:

- 1) RNIS sends a POST request with the message body containing the RabModNotification data structure to the callback reference address included by the service consumer in the RNI RAB modification event subscription.
- 2) Service consumer sends a "204 No Content" response to the RNIS.

5.2.9 Receiving RNI event notifications about Radio Access Bearer release

Figure 5.2.9-1 presents the scenario where the RNIS sends RNI event notification on RAB release to the service consumer.

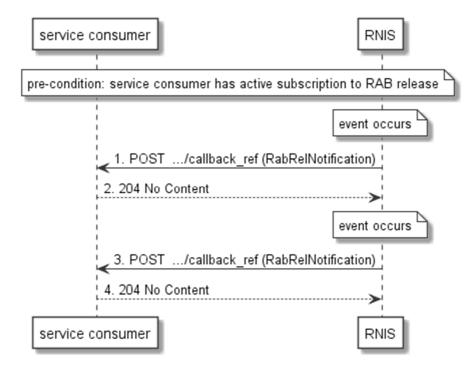


Figure 5.2.9-1: Flow of receiving RNI event notifications on RAB release

Receiving RNI event notifications on RAB release, as illustrated in figure 5.2.9-1, consists of the following steps:

- 1) RNIS sends a POST request with the message body containing the RabRelNotification data structure to the callback reference address included by the service consumer in the RNI RAB release event subscription.
- 2) Service consumer sends a "204 No Content" response to the RNIS.

5.2.10 Receiving RNI event notifications about UE measurement reports

Figure 5.2.10-1 presents the scenario where the RNIS sends RNI event notification on UE measurement report to the service consumer.

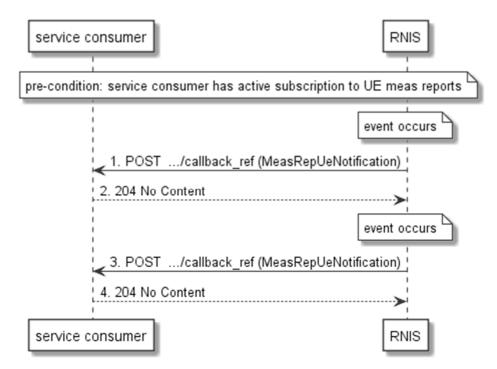


Figure 5.2.10-1: Flow of receiving RNI event notifications on UE measurement reports

Receiving RNI event notifications on UE measurement reports, as illustrated in figure 5.2.10-1, consists of the following steps:

- 1) RNIS sends a POST request with the message body containing the MeasRepUeNotification data structure to the callback reference address included by the service consumer in the RNI UE measurement report event subscription.
- 2) Service consumer sends a "204 No Content" response to the RNIS.

5.2.11 Receiving RNI event notifications about UE timing advance

Figure 5.2.11-1 presents the scenario where the RNIS sends RNI event notification on UE timing advance to the service consumer.

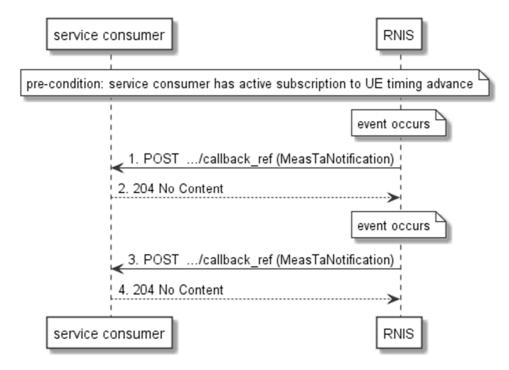


Figure 5.2.11-1: Flow of receiving RNI event notifications on UE timing advance

Receiving RNI event notifications on UE timing advance, as illustrated in figure 5.2.11-1, consists of the following steps:

- 1) RNIS sends a POST request with the message body containing the MeasTaNotification data structure to the callback reference address included by the service consumer in the RNI UE timing advance event subscription.
- 2) Service consumer sends a "204 No Content" response to the RNIS.

5.2.12 Receiving RNI event notifications about carrier aggregation reconfiguration

Figure 5.2.12-1 presents the scenario where the RNIS sends RNI event notification on carrier aggregation reconfiguration to the service consumer.

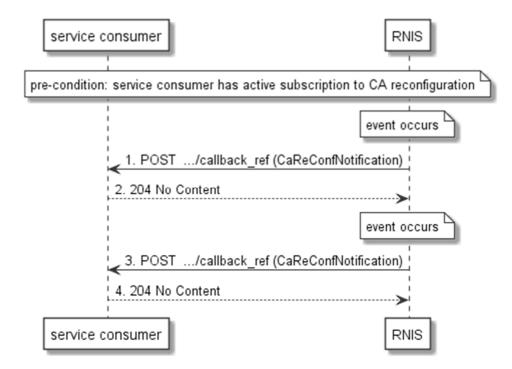


Figure 5.2.12-1: Flow of receiving RNI event notifications on carrier aggregation reconfiguration

Receiving RNI event notifications on carrier aggregation reconfiguration, as illustrated in figure 5.2.12-1, consists of the following steps:

- 1) RNIS sends a POST request with the message body containing the CaReConfNotification data structure to the callback reference address included by the service consumer in the RNI carrier aggregation reconfiguration event subscription.
- 2) Service consumer sends a "204 No Content" response to the RNIS.

5.2.13 Receiving RNI event notifications about S1 bearer

Figure 5.2.13-1 presents the scenario where the RNIS sends RNI event notification on S1 bearer to the service consumer.

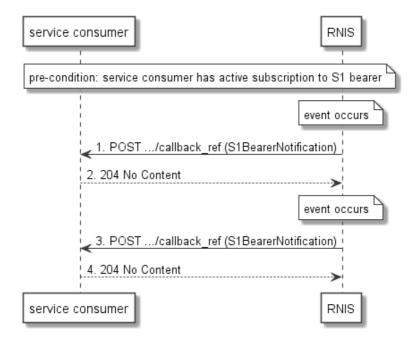


Figure 5.2.13-1: Flow of receiving RNI event notifications on S1 bearer

Receiving RNI event notifications on S1 bearer, as illustrated in figure 5.2.13-1, consists of the following steps:

- 1) RNIS sends a POST request with the message body containing the S1BearerNotification data structure to the callback reference address included by the service consumer in the RNI UE S1 bearer event subscription.
- 2) Service consumer sends a "204 No Content" response to the RNIS.

6 Data model

6.1 Introduction

The following clauses provide the description of the data model.

6.2 Resource data types

6.2.1 Introduction

This clause defines data structures that shall be used in the resource representations.

6.2.2 Type: PlmnInfo

This type represents the information on Mobile Network(s), which a mobile edge application instance is associated to.

The attributes of the PlmnInfo shall follow the notations provided in table 6.2.2-1.

Table 6.2.2-1: Attributes of the PlmnInfo

Attribute name	Data type	Cardinality	Description
timeStamp	TimeStamp	01	Time stamp.
applnsId	String	1	Unique identifier for the mobile edge application
			instance.
ecgi	Structure (inlined)	1N	E-UTRAN Cell Global Identifier as defined in
			ETSI TS 136 413 [i.3].
>mcc	String	1	The Mobile Country Code part of PLMN Identity
			as defined in ETSI TS 136 413 [i.3].
>mnc	String	1	The Mobile Network Code part of PLMN Identity
			as defined in ETSI TS 136 413 [i.3].
>cellId	String	1	The E-UTRAN Cell Identity as a bit string
			(size (28)), as defined in ETSI TS 136 413 [i.3].

6.2.3 Type: RabInfo

This type represents the information on existing E-RABs that are associated with a specific mobile edge application instance.

The attributes of the RabInfo shall follow the notations provided in table 6.2.3-1.

Table 6.2.3-1: Attributes of the RabInfo

Attribute name	Data type	Cardinality	Description
timeStamp	TimeStamp	01	Time stamp.
appinsid	String	1	Unique identifier for the mobile edge application instance.
requestId	String	1	Unique identifier allocated by the mobile edge application for the RAB Information request.
cellUserInfo	Structure (inlined)	0N	The information on users per cell as defined below.

Attribute name	Data type	Cardinality	Description
>ecgi	Structure (inlined)	1	E-UTRAN Cell Global Identifier as defined in ETSI TS 136 413 [i.3].
>>mcc	String	1	The Mobile Country Code part of PLMN Identity as defined in ETSI TS 136 413 [i.3].
>>mnc	String	1	The Mobile Network Code part of PLMN Identity as defined in ETSI TS 136 413 [i.3].
>>cellId	String	1	The E-UTRAN Cell Identity as a bit string (size (28)), as defined in ETSI TS 136 413 [i.3].
>ueInfo	Structure (inlined)	1N	Information on UEs in the specific cell as defined below.
>>associateId	AssociateId	0N	0 to N identifiers to associate the event for a specific UE or flow.
>>erablnfo	Structure (inlined)	1N	Information on E-RAB as defined below.
>>>erabld	Integer	1	The attribute that uniquely identifies a Radio Access bearer for specific UE as defined in ETSI TS 136 413 [i.3].
>>>erabQosParameters	Structure (inlined)	01	QoS parameters for the E-RAB as defined below.
>>>qci	Integer	1	QoS Class Identifier as defined in ETSI TS 123 401 [i.4].
>>>>qosInformation	Structure (inlined)	01	The QoS information for the E-RAB.
>>>>erabMbrDl	Integer	1	This attribute indicates the maximum downlink E-RAB Bit Rate as defined in ETSI TS 123 401 [i.4] for this bearer.
>>>>erabMbrUl	Integer	1	This attribute indicates the maximum uplink E-RAB Bit Rate as defined in ETSI TS 123 401 [i.4] for this bearer.
>>>>erabGbrDl	Integer	1	This attribute indicates the guaranteed downlink E-RAB Bit Rate as defined in ETSI TS 123 401 [i.4] for this bearer.
>>>>erabGbrUl	Integer	1	This attribute indicates the guaranteed uplink E-RAB Bit Rate as defined in ETSI TS 123 401 [i.4] for this bearer.

6.2.4 Type: S1BearerInfo

This type represents the information on S1-U bearer.

The attributes of the S1BearerInfo shall follow the notations provided in table 6.2.4-1.

Table 6.2.4-1 Attributes of the S1BearerInfo

Attribute name	Data type	Cardinality	Description
timeStamp	TimeStamp	01	Time stamp.
s1UeInfo	Structure	1N	Information on a specific UE as defined below.
	(inlined)		
>tempUeId	Structure	01	The temporary identifier allocated for the specific UE
	(inlined)		as defined below.
>>mmec	String	1	MMEC as defined in ETSI TS 136 413 [i.3].
>>mtmsi	String	1	M-TMSI as defined in ETSI TS 136 413 [i.3].
>associateId	AssociateId	1N	1 to N identifiers to associate the information for a
			specific UE or flow.
>ecgi	Structure	1N	E-UTRAN Cell Global Identifier as defined in ETSI
	(inlined)		TS 136 413 [i.3].
>>mcc	String	1	The Mobile Country Code part of PLMN Identity as
			defined in ETSI TS 136 413 [i.3].
>>mnc	String	1	The Mobile Network Code part of PLMN Identity as
			defined in ETSI TS 136 413 [i.3].
>>cellId	String	1	The E-UTRAN Cell Identity as a bit string (size (28)),
			as defined in ETSI TS 136 413 [i.3], contains ID of
			the eNB serving the cell.
>s1BearerInfoDetaile	Structure	1N	S1 bearer information as defined below.
d	(inlined)		
>>erabld	Integer	1	The attribute that uniquely identifies a S1 bearer for a
	0		specific UE, as defined in ETSI TS 136 413 [i.3].
>>enbInfo	Structure	1	S1 bearer information on eNB side as defined below.
	(inlined)	4	ND () () ()
>>>ipAddress	String	1	eNB transport layer address of this S1 bearer.
>>>tunnelld	String	1	eNB GTP-U TEID of this S1 bearer.
>>sGwInfo	Structure	1	S1 bearer information on GW side as defined below.
	(inlined)		
>>>ipAddress	String	1	SGW transport layer address of this S1 bearer.
>>>tunnelld	String	1	SGW GTP-U TEID of this S1 bearer.

6.3 Subscription data types

6.3.1 Introduction

This clause defines data structures for subscriptions.

6.3.2 Type: CellChangeSubscription

This type represents a subscription to cell change notifications from Radio Network Information Service.

Table 6.3.2-1: Attributes of the CellChangeSubscription

Attribute name	Data type	Cardinality	Description
callbackReference	URI	1	URI selected by the mobile edge application to receive notifications on the subscribed RNIS information. This shall be included both in the request and in response.
_links	Structure (inlined)	01	List of hyperlinks related to the resource. This shall be only included in the HTTP responses and in HTTP PUT requests.
>self	LinkType	1	Self referring URI. The URI shall be unique within the RNI API as it acts as an ID for the subscription.
filterCriteriaAssocHo	Structure (inlined)	1	List of filtering criteria for the subscription. Any filtering criteria from below, which is included in the request, shall also be included in the response.
>applnsld	String	01	Unique identifier for the mobile edge application instance.
>associateId	AssociateId	0N	0 to N identifiers to associate the information for a specific UE or flow.
>plmn	Structure (inlined)	01	
>>mcc	String	1	The Mobile Country Code part of PLMN Identity as defined in ETSI TS 136 413 [i.3].
>>mnc	String	1	The Mobile Network Code part of PLMN Identity as defined in ETSI TS 136 413 [i.3].
>cellId	String	0N	The E-UTRAN Cell Identity as a bit string (size (28)), as defined in ETSI TS 136 413 [i.3].
> hoStatus	Enum	0N	In case hoStatus is not included in the subscription request, the default value 3 = COMPLETED shall be used and included in the response. 1 = IN_PREPARATION. 2 = IN_EXECUTION. 3 = COMPLETED. 4 = REJECTED.
			5 = CANCELLED.
expiryDeadline	TimeStamp	01	Time stamp.

6.3.3 Type: RabEstSubscription

This type represents a subscription to RAB establishment notifications from Radio Network Information Service.

Table 6.3.3-1: Attributes of the RabEstSubscription

Attribute name	Data type	Cardinality	Description
callbackReference	URI	1	URI selected by the mobile edge application to receive notifications on the subscribed RNIS information. This shall be included both in the request and in response.
_links	Structure (inlined)	01	List of hyperlinks related to the resource. This shall be only included in the HTTP responses and in HTTP PUT requests
>self	LinkType	1	Self referring URI. The URI shall be unique within the RNI API as it acts as an ID for the subscription.
filterCriteriaQci	Structure (inlined)	1	List of filtering criteria for the subscription. Any filtering criteria from below, which is included in the request, shall also be included in the response.
>applnsld	String	01	Unique identifier for the mobile edge application instance.
>plmn	Structure (inlined)	01	
>>mcc	String	1	The Mobile Country Code part of PLMN Identity as defined in ETSI TS 136 413 [i.3].
>>mnc	String	1	The Mobile Network Code part of PLMN Identity as defined in ETSI TS 136 413 [i.3].
>cellId	String	0N	The E-UTRAN Cell Identity as a bit string (size (28)), as defined in ETSI TS 136 413 [i.3].
>qci	Integer	1	QoS Class Identifier as defined in ETSI TS 123 401 [i.4].
expiryDeadline	TimeStamp	01	Time stamp

6.3.4 Type: RabModSubscription

This type represents a subscription to RAB modification notifications from Radio Network Information Service.

Table 6.3.4-1: Attributes of the RabModSubscription

Attribute name	Data type	Cardinality	Description
callbackReference	URI	1	URI selected by the mobile edge application to receive notifications on the subscribed RNIS information. This shall be included both in the request and in response.
_links	Structure (inlined)	01	List of hyperlinks related to the resource. This shall be only included in the HTTP responses and in HTTP PUT requests.
>self	LinkType	1	Self referring URI. The URI shall be unique within the RNI API as it acts as an ID for the subscription.
filterCriteriaQci	Structure (inlined)	1	List of filtering criteria for the subscription. Any filtering criteria from below, which is included in the request, shall also be included in the response.
>applnsId	String	01	Unique identifier for the mobile edge application instance.
>erabld	Integer	1	The attribute that uniquely identifies a Radio Access bearer for specific UE as defined in ETSI TS 136 413 [i.3].
>plmn	Structure (inlined)	01	
>>mcc	String	1	The Mobile Country Code part of PLMN Identity as defined in ETSI TS 136 413 [i.3].
>>mnc	String	1	The Mobile Network Code part of PLMN Identity as defined in ETSI TS 136 413 [i.3].
>cellId	String	0N	The E-UTRAN Cell Identity as a bit string (size (28)), as defined in ETSI TS 136 413 [i.3].
>qci	Integer	1	QoS Class Identifier as defined in ETSI TS 123 401 [i.4].
expiryDeadline	TimeStamp	01	Time stamp.

6.3.5 Type: RabRelSubscription

This type represents a subscription to RAB release notifications from Radio Network Information Service.

Table 6.3.5-1: Attributes of the RabRelSubscription

Attribute name	Data type	Cardinality	Description
callbackReference	URI	1	URI selected by the mobile edge application to receive notifications on the subscribed RNIS information. This shall be included both in the request and in response.
_links	Structure (inlined)	01	List of hyperlinks related to the resource. This shall be only included in the HTTP responses and in HTTP PUT requests.
>self	LinkType	1	Self referring URI. The URI shall be unique within the RNI API as it acts as an ID for the subscription.
filterCriteriaQci	Structure (inlined)	1	List of filtering criteria for the subscription. Any filtering criteria from below, which is included in the request, shall also be included in the response.
>applnsld	String	01	Unique identifier for the mobile edge application instance.
>erabld	Integer	1	The attribute that uniquely identifies a Radio Access bearer for specific UE as defined in ETSI TS 136 413 [i.3].
>plmn	Structure (inlined)	01	
>>mcc	String	1	The Mobile Country Code part of PLMN Identity as defined in ETSI TS 136 413 [i.3].
>>mnc	String	1	The Mobile Network Code part of PLMN Identity as defined in ETSI TS 136 413 [i.3].
>cellId	String	0N	The E-UTRAN Cell Identity as a bit string (size (28)), as defined in ETSI TS 136 413 [i.3].
>qci	Integer	1	QoS Class Identifier as defined in ETSI TS 123 401 [i.4].
expiryDeadline	TimeStamp	01	Time stamp.

6.3.6 Type: MeasRepUeSubscription

This type represents a subscription to UE measurement report notifications from Radio Network Information Service.

Table 6.3.6-1: Attributes of the MeasRepUeSubscription

URI URI selected by the mobile edge application to receive notifications on the subscribed RNIS information. This shall be included both in the request and in response. Links Structure (inlined) 01 List of hyperlinks related to the resource. This shall be only included in the HTTP responses and in HTTP PUT requests. Self LinkType 1 Self referring URI. The URI shall be unique within the RNI API as it acts as an ID for the subscription. Structure (inlined) 1 List of filtering criteria for the subscription. Any filtering criteria from below, which is included in the request, shall also be included in the response. >applnsId String 01 Unique identifier for the mobile edge application instance. >associateId AssociateId 0N 0 to N identifiers to associate the information for a specific UE or flow. >plmn Structure (inlined) 01 >he Mobile Country Code part of PLMN Identity as defined in ETSI TS 136 413 [i.3]. >he Mobile Network Code part of PLMN Identity as defined in ETSI TS 136 413 [i.3].	Attribute name	Data type	Cardinality	Description
only included in the HTTP responses and in HTTP PUT requests. Self LinkType	callbackReference	URI	1	URI selected by the mobile edge application to receive notifications on the subscribed RNIS information. This shall be included both in the request and in response.
RNI API as it acts as an ID for the subscription.	_	,		only included in the HTTP responses and in HTTP PUT requests.
criteria from below, which is included in the request, shall also be included in the response. >aspolinsid String 01 Unique identifier for the mobile edge application instance. > associateld Associated 0N 0 to N identifiers to associate the information for a specific UE or flow. > plmn Structure (inlined) 01 > mcc String 1 The Mobile Country Code part of PLMN Identity as defined in ETSI TS 136 413 [i.3]. > mnc String 1 The Mobile Network Code part of PLMN Identity as defined in ETSI TS 136 413 [i.3]. > cellId String 0N The E-UTRAN Cell Identity as a bit string (size (28)), as defined in ETSI TS 136 413 [i.3]. > trigger Enum 0N Numeric value (0-255) corresponding to specified triggers for the UE Measurement Report (as detailed in ETSI TS 136 331 [i.7]) as follows: 1 = PERIODICAL_REPORT_STRONGEST_CELLS 2 = PERIODICAL_REPORT_STRONGEST_CELLS [2 = PERIODICAL_REPORT_CGI 10 = EVENT_A1. 11 = EVENT_A2. 12 = EVENT_A3. 13 = EVENT_A4. 14 = EVENT_A6. 20 = EVENT_B1. 21 = EVENT_B2. 30 = EVENT_B1. 21 = EVENT_B2. 30 = EVENT_C1. 31 = EVENT_C1. 31 = EVENT_C2. 40 = EVENT_W1. 41 = EVENT_W2.	>self	LinkType	1	RNI API as it acts as an ID for the subscription.
>associateId AssociateId 0N 0 to N identifiers to associate the information for a specific UE or flow. >plmn Structure (inlined) 01 >mcc String 1 The Mobile Country Code part of PLMN Identity as defined in ETSI TS 136 413 [i.3]. >mnc String 1 The Mobile Network Code part of PLMN Identity as defined in ETSI TS 136 413 [i.3]. >cellId String 0N The E-UTRAN Cell Identity as a bit string (size (28)), as defined in ETSI TS 136 413 [i.3]. >trigger Enum 0N Numeric value (0-255) corresponding to specified triggers for the UE Measurement Report (as detailed in ETSI TS 136 331 [i.7]) as follows: 1 = PERIODICAL_REPORT_STRONGEST_CELLS 2 = PERIODICAL_REPORT_STRONGEST_CELLS [10 = EVENT_A1.] 11 = EVENT_A2. 12 = EVENT_A3. 13 = EVENT_A4. 14 = EVENT_A5. 15 = EVENT_A6. 20 = EVENT_B1. 21 = EVENT_B2. 30 = EVENT_C1. 31 = EVENT_C2. 40 = EVENT_W1. 41 = EVENT_W2.	filterCriteriaAssocTri	Structure (inlined)	1	criteria from below, which is included in the request, shall
specific UE or flow. String	>applnsld	String	01	Unique identifier for the mobile edge application instance.
The Mobile Country Code part of PLMN Identity as defined in ETSI TS 136 413 [i.3]. The Mobile Network Code part of PLMN Identity as defined in ETSI TS 136 413 [i.3]. Cellid String 0N The E-UTRAN Cell Identity as a bit string (size (28)), as defined in ETSI TS 136 413 [i.3]. Tringer Enum 0N Numeric value (0-255) corresponding to specified triggers for the UE Measurement Report (as detailed in ETSI TS 136 331 [i.7]) as follows: 1 = PERIODICAL_REPORT_STRONGEST_CELLS 2 = PERIODICAL_REPORT_STRONGEST_CELLS_FOR_SON 3 = PERIODICAL_REPORT_CGI 10 = EVENT_A1. 11 = EVENT_A2. 12 = EVENT_A3. 13 = EVENT_A4. 14 = EVENT_A6. 20 = EVENT_B1. 21 = EVENT_B2. 30 = EVENT_B1. 21 = EVENT_C1. 31 = EVENT_C2. 40 = EVENT_W1. 41 = EVENT_W2.	>associateId	AssociateId	0N	
defined in ETSI TS 136 413 [i.3]. >>mnc String 1 The Mobile Network Code part of PLMN Identity as defined in ETSI TS 136 413 [i.3]. >cellId String 0N The E-UTRAN Cell Identity as a bit string (size (28)), as defined in ETSI TS 136 413 [i.3]. >trigger Enum 0N Numeric value (0-255) corresponding to specified triggers for the UE Measurement Report (as detailed in ETSI TS 136 331 [i.7]) as follows: 1 = PERIODICAL_REPORT_STRONGEST_CELLS 2 = PERIODICAL_REPORT_STRONGEST_CELLS 2 = PERIODICAL_REPORT_CGI 10 = EVENT_A1. 11 = EVENT_A2. 12 = EVENT_A3. 13 = EVENT_A4. 14 = EVENT_A6. 20 = EVENT_B1. 21 = EVENT_B2. 30 = EVENT_B1. 21 = EVENT_B2. 30 = EVENT_C1. 31 = EVENT_C2. 40 = EVENT_W1. 41 = EVENT_W2.	>plmn	Structure (inlined)	01	
defined in ETSI TS 136 413 [i.3]. >cellId String 0N The E-UTRAN Cell Identity as a bit string (size (28)), as defined in ETSI TS 136 413 [i.3]. >trigger Enum 0N Numeric value (0-255) corresponding to specified triggers for the UE Measurement Report (as detailed in ETSI TS 136 331 [i.7]) as follows: 1 = PERIODICAL_REPORT_STRONGEST_CELLS 2 = PERIODICAL_REPORT_STRONGEST_CELLS_FOR_S ON 3 = PERIODICAL_REPORT_CGI 10 = EVENT_A1. 11 = EVENT_A2. 12 = EVENT_A3. 13 = EVENT_A4. 14 = EVENT_A6. 20 = EVENT_B1. 21 = EVENT_B2. 30 = EVENT_C1. 31 = EVENT_C2. 40 = EVENT_W1. 41 = EVENT_W2.	>>mcc	String	1	
defined in ETSI TS 136 413 [i.3]. >trigger Enum ON Numeric value (0-255) corresponding to specified triggers for the UE Measurement Report (as detailed in ETSI TS 136 331 [i.7]) as follows: 1 = PERIODICAL_REPORT_STRONGEST_CELLS 2 = PERIODICAL_REPORT_STRONGEST_CELLS_FOR_S ON 3 = PERIODICAL_REPORT_CGI 10 = EVENT_A1. 11 = EVENT_A2. 12 = EVENT_A3. 13 = EVENT_A4. 14 = EVENT_A5. 15 = EVENT_A6. 20 = EVENT_B1. 21 = EVENT_B2. 30 = EVENT_B2. 30 = EVENT_C1. 31 = EVENT_C2. 40 = EVENT_W1. 41 = EVENT_W2.	>>mnc	String	1	defined in ETSI TS 136 413 [i.3].
for the UE Measurement Report (as detailed in ETSI TS 136 331 [i.7]) as follows: 1 = PERIODICAL_REPORT_STRONGEST_CELLS 2 = PERIODICAL_REPORT_STRONGEST_CELLS_FOR_S ON 3 = PERIODICAL_REPORT_CGI 10 = EVENT_A1. 11 = EVENT_A2. 12 = EVENT_A3. 13 = EVENT_A4. 14 = EVENT_A5. 15 = EVENT_A6. 20 = EVENT_B1. 21 = EVENT_B2. 30 = EVENT_C1. 31 = EVENT_C2. 40 = EVENT_W1. 41 = EVENT_W2.	>cellId	String	0N	
	>trigger	Enum	ON	for the UE Measurement Report (as detailed in ETSI TS 136 331 [i.7]) as follows: 1 = PERIODICAL_REPORT_STRONGEST_CELLS 2 = PERIODICAL_REPORT_STRONGEST_CELLS_FOR_S ON 3 = PERIODICAL_REPORT_CGI 10 = EVENT_A1. 11 = EVENT_A2. 12 = EVENT_A3. 13 = EVENT_A4. 14 = EVENT_A5. 15 = EVENT_A6. 20 = EVENT_B1. 21 = EVENT_B2. 30 = EVENT_C1. 31 = EVENT_C2. 40 = EVENT_W1. 41 = EVENT_W2.
	expiryDeadline	TimeStamp	01	

6.3.7 Type: MeasTaSubscription

This type represents a subscription to UE timing advance notifications from Radio Network Information Service.

Table 6.3.7-1: Attributes of the MeasTaSubscription

Attribute name	Data type	Cardinality	Description
callbackReference	URI	1	URI selected by the mobile edge application to receive notifications on the subscribed RNIS information. This shall be included both in the request and in response.
_links	Structure (inlined)	01	List of hyperlinks related to the resource. This shall be only included in the HTTP responses and in HTTP PUT requests.
>self	LinkType	1	Self referring URI. The URI shall be unique within the RNI API as it acts as an ID for the subscription.
filterCriteriaAssoc	Structure (inlined)	1	List of filtering criteria for the subscription. Any filtering criteria from below, which is included in the request, shall also be included in the response.
>applnsld	String	01	Unique identifier for the mobile edge application instance.
>associateId	AssociateId	0N	0 to N identifiers to associate the information for a specific UE or flow.
>plmn	Structure (inlined)	01	
>>mcc	String	1	The Mobile Country Code part of PLMN Identity as defined in ETSI TS 136 413 [i.3].
>>mnc	String	1	The Mobile Network Code part of PLMN Identity as defined in ETSI TS 136 413 [i.3].
>cellId	String	0N	The E-UTRAN Cell Identity as a bit string (size (28)), as defined in ETSI TS 136 413 [i.3].
expiryDeadline	TimeStamp	01	Time stamp.

6.3.8 Type: CaReconfSubscription

This type represents a subscription to UE carrier aggregation reconfiguration notifications from Radio Network Information Service.

Table 6.3.8-1: Attributes of the CaReconfSubscription

Attribute name	Data type	Cardinality	Description
callbackReference	URI	1	URI selected by the mobile edge application to receive notifications on the subscribed RNIS information. This shall be included both in the request and in response.
_links	Structure (inlined)	01	List of hyperlinks related to the resource. This shall be only included in the HTTP responses and in HTTP PUT requests.
>self	LinkType	1	Self referring URI. The URI shall be unique within the RNI API as it acts as an ID for the subscription.
filterCriteriaAssoc	Structure (inlined)	1	List of filtering criteria for the subscription. Any filtering criteria from below, which is included in the request, shall also be included in the response.
>applnsId	String	01	Unique identifier for the mobile edge application instance.
>associateId	AssociateId	0N	0 to N identifiers to associate the information for a specific UE or flow.
>plmn	Structure (inlined)	01	
>>mcc	String	1	The Mobile Country Code part of PLMN Identity as defined in ETSI TS 136 413 [i.3].
>>mnc	String	1	The Mobile Network Code part of PLMN Identity as defined in ETSI TS 136 413 [i.3].
>cellId	String	0N	The E-UTRAN Cell Identity as a bit string (size (28)), as defined in ETSI TS 136 413 [i.3].
expiryDeadline	TimeStamp	01	Time stamp.

6.3.9 Type: S1BearerSubscription

This type represents a subscription to S1-U bearer information notification from Radio Network Information Service.

Table 6.3.9-1: Attributes of the S1BearerSubscription

Attribute name	Data type	Cardinality	Description
callbackReference	URI	1	URI selected by the Service Consumer, i.e. mobile edge application, to receive notifications on the subscribed RNIS information. This shall be included in the request and response.
_links	Structure (inlined)	01	List of hyperlinks related to the resource. This shall be only included in the HTTP responses and in HTTP PUT requests.
>self	LinkType	1	Self referring URI. The URI shall be unique within the RNI API as it acts as an ID for the subscription.
eventType	Enum	1N	Description of the subscribed event. The event is included both in the request and in the response. For the eventType, the following values are currently defined: 0 = RESERVED. 1 = S1_BEARER_ESTABLISH. 2 = S1_BEARER_MODIFY. 3 = S1_BEARER_RELEASE.
s1BearerSubscriptio nCriteria	Structure (inlined)	1	As defined below.
>associateId	AssociateId	0N	0 to N identifiers to associate the events for a specific UE or a flow.
>plmn	Structure (inlined)	01	As defined below.
>>mcc	String	1	The Mobile Country Code part of PLMN Identity as defined in ETSI TS 136 413 [i.3].
>>mnc	String	1	The Mobile Network Code part of PLMN Identity as defined in ETSI TS 136 413 [i.3].
>cellId	String	0N	The E-UTRAN Cell Identity as a bit string (size (28)), as defined in ETSI TS 136 413 [i.3], contains ID of the eNB serving the cell.
>erabld	Integer	0N	The attribute that uniquely identifies a S1 bearer for a specific UE, as defined in ETSI TS 136 413 [i.3].
expiryDeadline	TimeStamp	01	Time stamp.

6.3.10 Type: SubscriptionLinkList

This type represents a list of links related to currently existing subscriptions for the service consumer. This information is returned when sending a request to receive current subscriptions.

Table 6.3.10-1: Attributes of the SubscriptionLinkList

Attribute name	Data type	Cardinality	Description
_links	Structure (inlined)	1	List of hyperlinks related to the resource.
>self	LinkType	1	
subscription	Structure (inlined)	0N	A link to a subscription.
>href	URI	1	The URI referring to the subscription.
>subscriptionType	Enum	1	Numeric value (0 - 255) corresponding to specified type of subscription as following: 0 = RESERVED. 1 = CELL_CHANGE. 2 = RAB_ESTABLISHMENT. 3 = RAB_MODIFICATION. 4 = RAB_RELEASE. 5 = MEAS_REPORT_UE. 6 = MEAS_TIMING_ADVANCE. 7 = CA_RECONF. 8 = S1_BEARER.

6.4 Notification data types

6.4.1 Introduction

This clause defines data structures that define notifications.

6.4.2 Type: CellChangeNotification

This type represents a notification from RNIS with regards to cell change procedure. The Notification is sent by the Radio Network Information Service to inform about the Cell Change of a UE.

The attributes of the CellChangeNotification shall follow the indications provided in table 6.4.2-1.

Table 6.4.2-1: Attributes of the CellChangeNotification

Attribute name	Data type	Cardinality	Description
timeStamp	TimeStamp	01	Time stamp.
associateId	AssociateId	0N	0 to N identifiers to associate the event for a specific UE or flow.
srcEcgi	Structure (inlined)	1	The E-UTRAN Cell Global Identifier of the source cell as defined in ETSI TS 136 413 [i.3].
>mcc	String	1	The Mobile Country Code part of PLMN Identity as defined in ETSI TS 136 413 [i.3].
>mnc	String	1	The Mobile Network Code part of PLMN Identity as defined in ETSI TS 136 413 [i.3].
>cellId	String	1	The E-UTRAN Cell Identity as a bit string (size (28)), as defined in ETSI TS 136 413 [i.3].
trgEcgi	Structure (inlined)	1N	The E-UTRAN Cell Global Identifier of the target cell as defined in ETSI TS 136 413 [i.3]. NOTE: Cardinality N is valid only in case of statuses IN PREPARATION, REJECTED and CANCELLED.
>mcc	Integer	1	The Mobile Country Code part of PLMN Identity as defined in ETSI TS 136 413 [i.3].
>mnc	Integer	1	The Mobile Network Code part of PLMN Identity as defined in ETSI TS 136 413 [i.3].
>cellId	String	1	The E-UTRAN Cell Identity as a bit string (size (28)), as defined in ETSI TS 136 413 [i.3].
hoStatus	Enum	1	Indicate the status of the UE handover procedure. Values are defined as following: 1 = IN_PREPARATION. 2 = IN_EXECUTION. 3 = COMPLETED. 4 = REJECTED. 5 = CANCELLED.
tempUeId	Structure (inlined)	01	The temporary identifier allocated for the specific UE as defined below.
>mmec	String	1	MMEC as defined in ETSI TS 136 413 [i.3].
>mtmsi	String	1	M-TMSI as defined in ETSI TS 136 413 [i.3].

6.4.3 Type: RabEstNotification

This type represents a notification from RNIS with regards to RAB establishment procedure. The Notification is sent by the Radio Network Information Service to inform about the Radio Access Bearer establishment.

The attributes of the RabEstNotification shall follow the indications provided in table 6.4.3-1.

Table 6.4.3-1: Attributes of the RabEstNotification

Attribute name	Data type	Cardinality	Description
timeStamp	TimeStamp	01	Time stamp.
ecgi	Structure (inlined)	1	The E-UTRAN Cell Global Identifier as defined in ETSI TS 136 413 [i.3].
>mcc	String	1	The Mobile Country Code part of PLMN Identity as defined in ETSI TS 136 413 [i.3].
>mnc	String	1	The Mobile Network Code part of PLMN Identity as defined in ETSI TS 136 413 [i.3].
>cellId	String	1	The E-UTRAN Cell Identity as a bit string (size (28)), as defined in ETSI TS 136 413 [i.3].
associateId	AssociateId	0N	0 to N identifiers to bind the event for a specific UE or flow.
erabld	Integer	1	The attribute that uniquely identifies a Radio Access bearer for specific UE as defined in ETSI TS 136 413 [i.3].
erabQosParameters	Structure (inlined)	01	QoS parameters for the E-RAB as defined below.
>qci	Integer	1	QoS Class Identifier as defined in ETSI TS 123 401 [i.4].
>qosInformation	Structure (inlined)	01	The QoS information for the E-RAB.
>>erabMbrDI	Integer	1	This attribute indicates the maximum downlink E-RAB Bit Rate as defined in ETSI TS 123 401 [i.4] for this bearer.
>>erabMbrUl	Integer	1	This attribute indicates the maximum uplink E-RAB Bit Rate as defined in ETSI TS 123 401 [i.4] for this bearer.
>>erabGbrDl	Integer	1	This attribute indicates the guaranteed downlink E-RAB Bit Rate as defined in ETSI TS 123 401 [i.4] for this bearer.
>>erabGbrUl	Integer	1	This attribute indicates the guaranteed uplink E-RAB Bit Rate as defined in ETSI TS 123 401 [i.4] for this bearer.
tempUeld	Structure (inlined)	01	The temporary identifier allocated for the specific UE as defined below.
>mmec	String	1	MMEC as defined in ETSI TS 136 413 [i.3].
>mtmsi	String	1	M-TMSI as defined in ETSI TS 136 413 [i.3].

6.4.4 Type: RabModNotification

This type represents a notification from RNIS with regards to RAB modification procedure. The Notification is sent by the Radio Network Information Service to inform about the modification of a Radio Access Bearer.

The attributes of the RabModNotification shall follow the indications provided in table 6.4.4-1.

Table 6.4.4-1: Attributes of the RabModNotification

Attribute name	Data type	Cardinality	Description
timeStamp	TimeStamp	01	Time stamp.
ecgi	Structure (inlined)	1	E-UTRAN Cell Global Identifier as defined in ETSI TS 136 413 [i.3].
>mcc	String	1	The Mobile Country Code part of PLMN Identity as defined in ETSI TS 136 413 [i.3].
>mnc	String	1	The Mobile Network Code part of PLMN Identity as defined in ETSI TS 136 413 [i.3].
>cellId	String	1	The E-UTRAN Cell Identity as a bit string (size (28)), as defined in ETSI TS 136 413 [i.3].
associateId	AssociateId	0N	0 to N identifiers to bind the event for a specific UE or flow.
erabld	Integer	1	The attribute that uniquely identifies a Radio Access bearer for specific UE as defined in ETSI TS 136 413 [i.3].
erabQosParameters	Structure (inlined)	01	The QoS parameters for the E-RAB as defined below.
>qci	Integer	1	QoS Class Identifier as defined in ETSI TS 123 401 [i.4].
>qosInformation	Structure (inlined)	01	The QoS Information for the E-RAB as defined below.
>>erabMbrDl	Integer	1	This attribute indicates the maximum downlink E-RAB Bit Rate as defined in ETSI TS 123 401 [i.4] for this bearer.
>>erabMbrUI	Integer	1	This attribute indicates the maximum uplink E-RAB Bit Rate as defined in ETSI TS 123 401 [i.4] for this bearer.
>>erabGbrDl	Integer	1	This attribute indicates the guaranteed downlink E-RAB Bit Rate as defined in ETSI TS 123 401 [i.4] for this bearer.
>>erabGbrUl	Integer	1	This attribute indicates the guaranteed uplink E-RAB Bit Rate as defined in ETSI TS 123 401 [i.4] for this bearer.

6.4.5 Type: RabRelNotification

This type represents a notification from RNIS with regards to RAB release procedure. The Notification is sent by the Radio Network Information Service to inform about the release of a Radio Access Bearer.

The attributes of the RabRelNotification shall follow the indications provided in table 6.4.5-1.

Table 6.4.5-1: Attributes of the RabRelNotification

Attribute name	Data type	Cardinality	Description
timeStamp	TimeStamp	01	Time stamp.
ecgi	Structure (inlined)	1	E-UTRAN Cell Global Identifier as defined in ETSI TS 136 413 [i.3].
>mcc	String	1	The Mobile Country Code part of PLMN Identity as defined in ETSI TS 136 413 [i.3].
>mnc	String	1	The Mobile Network Code part of PLMN Identity as defined in ETSI TS 136 413 [i.3].
>cellId	String	1	The E-UTRAN Cell Identity as a bit string (size (28)), as defined in ETSI TS 136 413 [i.3].
associateId	AssociateId	0N	0 to N identifiers to bind the event for a specific UE or flow as defined below.
erabReleaseInfo	Structure (inlined)	1	The release information for the E-RAB as defined below.
>erabld	Integer	1	The attribute that uniquely identifies a Radio Access bearer for specific UE as defined in ETSI TS 136 413 [i.3].

6.4.6 Type: MeasRepUeNotification

This type represents a notification from RNIS with regards to UE measurement report.

The Notification is sent by the Radio Network Information Service to send information about the measurement report received from the UE.

The attributes of the MeasRepUeNotification shall follow the indications provided in table 6.4.6-1.

Table 6.4.6-1: Attributes of the MeasRepUeNotification

Attribute name	Data type	Cardinality	Description
timeStamp	TimeStamp	01	Time stamp.
ecgi	Structure (inlined)	1	E-UTRAN Cell Global Identifier as defined in ETSI TS 136 413 [i.3] of the Primary serving Cell (PCell), as defined in ETSI TS 136 331 [i.7].
>mcc	String	1	The Mobile Country Code part of PLMN Identity as defined in ETSI TS 136 413 [i.3].
>mnc	String	1	The Mobile Network Code part of PLMN Identity as defined in ETSI TS 136 413 [i.3].
>cellId	String	1	The E-UTRAN Cell Identity as a bit string (size (28)), as defined in ETSI TS 136 413 [i.3].
associateId	AssociateId	0N	0 to N identifiers to associate the event for a specific UE or flow.
rsrp	Uint8	1	Reference Signal Received Power as defined in ETSI TS 136 214 [i.5].
rsrq	Uint8	1	Reference Signal Received Quality as defined in ETSI TS 136 214 [i.5].
trigger	Enum	1	Numeric value (0-255) corresponding to specified triggers for the UE Measurement Report (as detailed in ETSI TS 136 331 [i.7]) as follows: 0 = NOT_AVAILABLE 1 = PERIODICAL_REPORT_STRONGEST_CELLS 2 = PERIODICAL_REPORT_STRONGEST_CELLS_FOR_S ON 3 = PERIODICAL_REPORT_CGI 10 = EVENT_A1. 11 = EVENT_A2. 12 = EVENT_A3. 13 = EVENT_A4. 14 = EVENT_A5. 15 = EVENT_A6. 20 = EVENT_B1. 21 = EVENT_B1. 21 = EVENT_C1. 31 = EVENT_C2. 40 = EVENT_W1. 41 = EVENT_W2. 42 = EVENT_W3.
eutranNeighbourCell MeasInfo	Structure (inlined)	0N	This parameter can be repeated to contain information of all the neighbouring cells up to N.
>ecgi	Structure (inlined)	1	E-UTRAN Cell Global Identifier as defined in ETSI TS 136 413 [i.3].
>>mcc	String	1	The Mobile Country Code part of PLMN Identity as defined in ETSI TS 136 413 [i.3].
>>mnc	String	1	The Mobile Network Code part of PLMN Identity as defined in ETSI TS 136 413 [i.3].
>>cellId	String	1	The E-UTRAN Cell Identity as a bit string (size (28)), as defined in ETSI TS 136 413 [i.3].
>rsrp	Uint8	01	Reference Signal Received Power as defined in ETSI TS 136 214 [i.5].
>rsrq	Uint8	01	Reference Signal Received Quality as defined in ETSI TS 136 214 [i.5].
carrierAggregationM easInfo	Structure (inlined)	0M	This parameter can be repeated to contain information of all the carriers assign for Carrier Aggregation up to M.
>cellIdSrv	String	1	The E-UTRAN Cell Identity as a bit string (size (28)), as defined in ETSI TS 136 413 [i.3], of a Secondary serving Cell (SCell), as defined in ETSI TS 136 331 [i.7].
>rsrpSrv	Uint8	01	Reference Signal Received Power as defined in ETSI TS 136 214 [i.5].
>rsrqSrv	Uint8	01	Reference Signal Received Quality as defined in ETSI TS 136 214 [i.5].

Attribute name	Data type	Cardinality	Description
>cellIdNei	String	01	The E-UTRAN Cell Identity as a bit string (size (28)), as
			defined in ETSI TS 136 413 [i.3], of the best neighbouring
			cell (NCell) associated with the SCell, as defined in ETSI
			TS 136 331 [i.7].
>rsrpNei	Uint8	01	Reference Signal Received Power as defined in ETSI
			TS 136 214 [i.5].
>rsrqNei	Uint8	01	Reference Signal Received Quality as defined in ETSI
·			TS 136 214 [i.5].

6.4.7 Type: MeasTaNotification

This type represents a notification from RNIS with regards to UE Timing Advance measurements.

The Notification is sent by the Radio Network Information Service to send information about the Timing Advance value received from the UE.

The attributes of the MeasTaNotification shall follow the indications provided in table 6.4.7-1.

Table 6.4.7-1: Attributes of the MeasTaNotification

Attribute name	Data type	Cardinality	Description
timeStamp	TimeStamp	01	Time stamp.
ecgi	Structure (inlined)	1	E-UTRAN Cell Global Identifier as defined in ETSI TS 136 413 [i.3].
>mcc	String	1	The Mobile Country Code part of PLMN Identity as defined in ETSI TS 136 413 [i.3].
>mnc	String	1	The Mobile Network Code part of PLMN Identity as defined in ETSI TS 136 413 [i.3].
>cellId	String	1	The E-UTRAN Cell Identity as a bit string (size (28)), as defined in ETSI TS 136 413 [i.3].
associateId	AssociateId	0N	0 to N identifiers to associate the event for a specific UE or flow.
timingAdvance	Uint32	1	The timing advance as defined in ETSI TS 136 214 [i.5].

6.4.8 Type: CaReConfNotification

This type represents a notification from RNIS with regards to UE carrier aggregation reconfigurations.

The Notification is sent by the Radio Network Information Service to send information about the changes in the carrier aggregation configuration for a UE.

The attributes of the CaReConfNotification shall follow the indications provided in table 6.4.8-1.

Table 6.4.8-1: Attributes of the CaReConfNotification

Attribute name	Data type	Cardinality	Description
timeStamp	TimeStamp	01	Time stamp.
ecgi	Structure (inlined)	1	E-UTRAN Cell Global Identifier as defined in ETSI TS 136 413 [i.3].
>mcc	String	1	The Mobile Country Code part of PLMN Identity as defined in ETSI TS 136 413 [i.3].
>mnc	String	1	The Mobile Network Code part of PLMN Identity as defined in ETSI TS 136 413 [i.3].
>cellId	String	1	The E-UTRAN Cell Identity as a bit string (size (28)), as defined in ETSI TS 136 413 [i.3].
associateId	AssociateId	0N	0 to N identifiers to associate the event for a specific UE or flow.
secondaryCellAdd	Structure (inlined)	0N	
>ecgi	Structure (inlined)	1	E-UTRAN Cell Global Identifier as defined in ETSI TS 136 413 [i.3].

Attribute name	Data type	Cardinality	Description
>>mcc	String	1	The Mobile Country Code part of PLMN Identity as defined in ETSI TS 136 413 [i.3].
>>mnc	String	1	The Mobile Network Code part of PLMN Identity as defined in ETSI TS 136 413 [i.3].
>>cellId	String	1	The E-UTRAN Cell Identity as a bit string (size (28)), as defined in ETSI TS 136 413 [i.3].
secondaryCellRemove	Structure (inlined)	0N	
>ecgi	Structure (inlined)	1	E-UTRAN Cell Global Identifier as defined in ETSI TS 136 413 [i.3].
>>mcc	String	1	The Mobile Country Code part of PLMN Identity as defined in ETSI TS 136 413 [i.3].
>>mnc	String	1	The Mobile Network Code part of PLMN Identity as defined in ETSI TS 136 413 [i.3].
>>cellId	String	1	The E-UTRAN Cell Identity as a bit string (size (28)), as defined in ETSI TS 136 413 [i.3].
carrierAggregationMea sInfo	Structure (inlined)	0M	This parameter can be repeated to contain information of all the carriers assign for Carrier Aggregation up to M.
>cellIdSrv	String	1	The E-UTRAN Cell Identity as a bit string (size (28)), as defined in ETSI TS 136 413 [i.3], of a Carrier Aggregation serving cell.
>rsrpSrv	Uint32	01	Reference Signal Received Power as defined in ETSI TS 136 214 [i.5].
>rsrqSrv	Uint32	01	Reference Signal Received Quality as defined in ETSI TS 136 214 [i.5].
>cellIdNei	String	1	The E-UTRAN Cell Identity as a bit string (size (28)), as defined in ETSI TS 136 413 [i.3], of the best neighbouring cell associated with the Carrier Aggregation serving cell.
>rsrpNei	Uint32	01	Reference Signal Received Power as defined in ETSI TS 136 214 [i.5].
>rsrqNei	Uint32	01	Reference Signal Received Quality as defined in ETSI TS 136 214 [i.5].

6.4.9 Type: ExpiryNotification

This type represents a notification from RNIS with regards to expiry of the existing subscription.

The Notification is sent by the Radio Network Information Service to send information about expiry of a subscription.

Table 6.4.9-1: Attributes of the ExpiryNotification

Attribute name	Data type	Cardinality	Description
timeStamp	TimeStamp	01	Time stamp.
_links	Structure (inlined)	1	List of hyperlinks related to the resource.
>self	URI	1	Self referring URI. This shall be included in the response from the RNIS. The URI shall be unique within the RNI API as it acts as an ID for the subscription.
expiryDeadline	TimeStamp	1	Time stamp.

6.4.10 Type: S1BearerNotification

This type represents a notification from RNIS. The notification is sent by the Radio Network Information Service to inform about the S1 bearer information of specific UEs.

The attributes of the S1BearerNotification shall follow the indications provided in table 6.4.10-1.

Table 6.4.10-1 Attributes of the S1BearerNotification

Attribute name	Data type	Cardinality	Description
timeStamp	TimeStamp	01	Time stamp.
s1Event	Enum	1	The subscribed event that triggered this notification in S1BearerSubscription.
s1UeInfo	Structure (inlined)	1	Information on specific UE that matches the criteria in S1BearerSubscription as defined below.
>tempUeId	Structure (inlined)	01	The temporary identifier allocated for the specific UE as defined below.
>>mmec	String	1	MMEC as defined in ETSI TS 136 413 [i.3].
>>mtmsi	String	1	M-TMSI as defined in ETSI TS 136 413 [i.3].
>associateId	AssociateId	0N	0 to N identifiers to associate the information for a specific UE or flow.
>ecgi	Structure (inlined)	1N	E-UTRAN Cell Global Identifier as defined in ETSI TS 136 413 [i.3].
>>mcc	String	1	The Mobile Country Code part of PLMN Identity as defined in ETSI TS 136 413 [i.3].
>>mnc	String	1	The Mobile Network Code part of PLMN Identity as defined in ETSI TS 136 413 [i.3].
>>cellId	String	1	The E-UTRAN Cell Identity as a bit string (size (28)), as defined in ETSI TS 136 413 [i.3], contains ID of the eNB serving the cell.
>s1BearerInfo	Structure (inlined)	1N	S1 bearer information as defined below.
>>erabld	Integer	1	The attribute that uniquely identifies a S1 bearer for a specific UE, as defined in ETSI TS 136 413 [i.3].
>>enbInfo	Structure (inlined)	1	S1 bearer information on eNB side as defined below.
>>>ipAddress	String	1	eNB transport layer address of this S1 bearer.
>>>tunnelld	String	1	eNB GTP-U TEID of this S1 bearer.
>>sGwInfo	Structure (inlined)	1	S1 bearer information on GW side as defined below.
>>>ipAddress	String	1	SGW transport layer address of this S1 bearer.
>>>tunnelld	String	1	SGW GTP-U TEID of this S1 bearer.

6.5 Referenced structured data types

6.5.1 Introduction

This clause defines data structures that are referenced from data structures defined in the previous clauses, but are neither resource representations nor bound to any pub/sub mechanism.

6.5.2 Type: LinkType

This type represents a type of link.

Table 6.5.2-1: Attributes of the LinkType

Attribute name	Data type	Cardinality	Description
href	URI	1	URI referring to a resource

6.5.3 Type: TimeStamp

This type represents a time stamp.

Table 6.5.3-1: Attributes of the TimeStamp

Attribute name	Data type	Cardinality	Description
seconds	Uint32	1	The seconds part of the time. Time is defined as Unix-time since January 1, 1970, 00:00:00 UTC.
nanoSeconds	Uint32	1	The nanoseconds part of the time. Time is defined as Unix-time since January 1, 1970, 00:00:00 UTC.

6.5.4 Type: AssociateId

This type represents an associated identifier for a UE or flow that can be referenced from the data structures.

Table 6.5.4-1: Attributes of the AssociateId

Attribute	Data type	Cardinality	Description
type	Enum		Numeric value (0-255) corresponding to specified type of identifier as following: 0 = reserved. 1= UE_IPv4_ADDRESS. 2 = UE_IPV6_ADDRESS. 3 = NATED_IP_ADDRESS. 4 = GTP_TEID.
value	String	1	Value for the identifier.

6.6 Referenced simple data types and enumerations

In the present document, neither referenced simple data types nor referenced enumerations are defined.

7 API definition

7.1 Introduction

This clause defines the resources and operations of the Radio Network Information API (RNI API).

7.2 Global definitions and resource structure

All resource URIs of this API shall have the following root:

{apiRoot}/{apiName}/{apiVersion}/

"apiRoot" and "apiName" are discovered using the service registry. It includes the scheme ("http" or "https"), host and optional port, and an optional prefix string. The "apiName" shall be set to "rni" and "apiVersion" shall be set to "v1" for the current version of the specification. The API shall support HTTP over TLS (also known as HTTPS [5]) (see IETF RFC 2818 [5]). TLS version 1.2 as defined by IETF RFC 5246 [4] shall be supported. HTTP without TLS is not recommended. All resource URIs in the clauses below are defined relative to the above root URI.

The content format of JSON shall be supported.

The JSON format is signalled by the content type "application/json".

This API shall require the use of the OAuth 2.0 client credentials grant type according to IETF RFC 6749 [2] with bearer tokens according to IETF RFC 6750 [3]. See clause 7.16 of ETSI GS MEC 009 [i.8] for more information. The token endpoint can be discovered as part of the service availability query procedure defined in ETSI GS MEC 011 [i.6]. How the client credentials are provisioned into the mobile edge application is out of scope of the present document.

This API supports additional application-related error information to be provided in the HTTP response when an error occurs. See clause 7.15 of ETSI GS MEC 009 [i.8] for more information.

Figure 7.2-1 illustrates the resource URI structure of this API. Table 7.2-1 provides an overview of the resources defined by the present document, and the applicable HTTP methods.

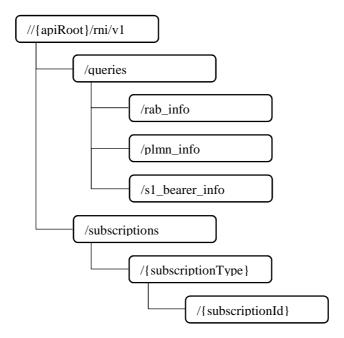


Figure 7.2-1: Resource URI structure of the RNI API

Table 7.2-1: Resources and methods overview

Resource name	Resource URI	HTTP method	Meaning
RAB information	/queries/rab_info	GET	Retrieve current status of Radio Access Bearer information
PLMN information	/queries/plmn_info	GET	Retrieve current status of PLMN information
S1 Bearer information	/queries/rab_info	GET	Retrieve current status of S1 bearer information
All subscriptions for a subscriber	/subscriptions	GET	Retrieve a list of active subscriptions for this subscriber
all subscriptions for a subscriber based on type of subscription	/subscriptions/{subscriptionType}	GET	Retrieve a list of active subscriptions for this subscriber based on subscription type Create a new subscription
existing subscription	/subscriptions/{subscriptionType}/{subscriptionId}	GET PUT DELETE	Retrieve information on current specific subscription Modify existing subscription by sending a new data structure Cancel the existing subscription
Notification callback	Client provided callback reference	POST	Send a notification

7.3 Resource: rab_info

7.3.1 Description

This resource is queried to retrieve information on Radio Access Bearers.

7.3.2 Resource definition

Resource URI: {apiRoot}/rni/v1/queries/rab_info

This resource shall support the resource URI variables defined in table 7.3.2-1.

Table 7.3.2-1: Resource URI variables for resource "rab_info"

Name	Definition
apiRoot	See clause 7.2

7.3.3 Resource methods

7.3.3.1 GET

The GET method is used to query information about the Radio Access Bearers.

This method shall support the URI query parameters, request and response data structures, and response codes, as specified in the tables 7.3.3.1-1 and 7.3.3.1-2.

Table 7.3.3.1-1: URI query parameters supported by the GET method on this resource

Name	Data type	Cardinality	Remarks
app_ins_id	String	01	Comma separated list of application instance identifiers
cell_id	String	0N	Comma separated list of E-UTRAN Cell Identities each defined
			as a bit string (size (28)), as defined in ETSI TS 136 413 [i.3]
ue_ipv4_address	String	0N	Comma separated list of IE IPv4 addresses as defined for the
			type for AssociateId in clause 6.5.4
ue_ipv6_address	String	0N	Comma separated list of IE IPv6 addresses as defined for the
			type for AssociateId in clause 6.5.4
nated_ip_address	String	0N	Comma separated list of NATed IP addresses as defined for
			the type for AssociateId in clause 6.5.4
gtp_teid	String	0N	Comma separated list of GTP TEID addresses as defined for
			the type for AssociateId in clause 6.5.4
erab_id	Integer	01	E-RAB identifier
qci	Integer	01	QoS Class Identifier as defined in ETSI TS 123 401 [i.4]
erab_mbr_dl	Integer	01	Maximum downlink E-RAB Bit Rate as defined in ETSI
			TS 123 401 [i.4]
erab_mbr_ul	Integer	01	Maximum uplink E-RAB Bit Rate as defined in ETSI
			TS 123 401 [i.4]
erab_gbr_dl	Integer	01	Guaranteed downlink E-RAB Bit Rate as defined in ETSI
			TS 123 401 [i.4]
erab_gbr_ul	Integer	01	Guaranteed uplink E-RAB Bit Rate as defined in ETSI
			TS 123 401 [i.4]

Table 7.3.3.1-2: Data structures supported by the GET request/response on this resource

Request	Data type	Cardinality		Remarks
body	n/a			
Response	Data type	Cardinality	Response Codes	Remarks
body	RabInfo	1	200 OK	Upon success, a response body containing the Radio Access Bearer information is returned.
	ProblemDetails	01	400 Bad Request	It is used to indicate that incorrect parameters were passed in the request. This error condition can also occur if the target area for the request is considered too large.
				In the returned ProblemDetails structure, the "detail" attribute should convey more information about the error.
	ProblemDetails	01	401 Unauthorize d	It is used when the client did not submit credentials.
				In the returned ProblemDetails structure, the "detail" attribute should convey more information about the error.
	ProblemDetails	1	403 Forbidden	The operation is not allowed given the current status of the resource.
				More information shall be provided in the "detail" attribute of the "ProblemDetails" structure.
	ProblemDetails	01	404 Not Found	It is used when a client provided a URI that cannot be mapped to a valid resource URI.
				In the returned ProblemDetails structure, the "detail" attribute should convey more information about the error.
	ProblemDetails	01	406 Not Acceptable	It is used to indicate that the server cannot provide the any of the content formats supported by the client.
				In the returned ProblemDetails structure, the "detail" attribute should convey more information about the error.
	ProblemDetails	01	429 Too Many Requests	It is used when a rate limiter has triggered. In the returned ProblemDetails structure, the "detail" attribute should convey more information about the error.

7.3.3.2 PUT

Not applicable.

7.3.3.3 PATCH

Not applicable.

7.3.3.4 POST

Not applicable.

7.3.3.5 DELETE

7.4 Resource: plmn info

7.4.1 Description

This resource is queried to retrieve information on the underlying Mobile Network that the mobile edge application is associated to.

7.4.2 Resource definition

Resource URI: {apiRoot}/rni/v1/queries/plmn_info

This resource shall support the resource URI variables defined in table 7.4.2-1.

Table 7.4.2-1: Resource URI variables for resource "plmn_info"

Name	Definition		
apiRoot	See clause 7.2		

7.4.3 Resource methods

7.4.3.1 GET

The GET method is used to query information about the Mobile Network.

This method shall support the URI query parameters, request and response data structures, and response codes, as specified in tables 7.4.3.1-1 and 7.4.3.1-2.

Table 7.4.3.1-1: URI query parameters supported by the GET method on this resource

Name	Data type	Cardinality	Remarks
app_ins_id	String	1N	Comma separated list of application instance identifiers

Table 7.4.3.1-2: Data structures supported by the GET request/response on this resource

Request	Data type	Cardinality	Remarks	
body	n/a			
Response	Data type	Cardinality	Response Codes	Remarks
body	PlmnInfo	0N	200 OK	Upon success, a response body containing the array of Mobile Network information is returned.
	ProblemDetails	01	400 Bad Request	It is used to indicate that incorrect parameters were passed to the request.
				In the returned ProblemDetails structure, the "detail" attribute should convey more information about the error.
	ProblemDetails	01	401 Unauthorize	It is used when the client did not submit credentials.
			d	In the returned ProblemDetails structure, the "detail" attribute should convey more information about the error.
	ProblemDetails	1	403 Forbidden	The operation is not allowed given the current status of the resource.
				More information shall be provided in the "detail" attribute of the "ProblemDetails" structure.
	ProblemDetails	01	404 Not Found	It is used when a client provided a URI that cannot be mapped to a valid resource URI.
				In the returned ProblemDetails structure, the "detail" attribute should convey more information about the error.
	ProblemDetails	01	406 Not Acceptable	It is used to indicate that the server cannot provide the any of the content formats supported by the client.
				In the returned ProblemDetails structure, the "detail" attribute should convey more information about the error.
	ProblemDetails	01	429 Too Many	It is used when a rate limiter has triggered.
			Requests	In the returned ProblemDetails structure, the "detail" attribute should convey more information about the error.

7.4.3.2 PUT

Not applicable.

7.4.3.3 PATCH

Not applicable.

7.4.3.4 POST

Not applicable.

7.4.3.5 DELETE

7.5 Resource: s1 bearer info

7.5.1 Description

This resource is queried to retrieve S1-U bearer information related to specific UE(s).

7.5.2 Resource definition

Resource URI: {apiRoot}/rni/v1/queries/s1_bearer_info

This resource shall support the resource URI variables defined in table 7.5.2-1.

Table 7.5.2-1: Resource URI variables for resource "s1_bearer_info"

Name	Definition		
apiRoot	See clause 7.2		

7.5.3 Resource methods

7.5.3.1 GET

The GET method is used to query information about the S1 bearer(s).

This method shall support the URI query parameters, request and response data structures, and response codes, as specified in tables 7.5.3.1-1 and 7.5.3.1-2.

Table 7.5.3.1-1: URI query parameters supported by the GET method on this resource

Name	Data type	Cardinality	Remarks
temp_ue_id	String	0N	Comma separated list of temporary identifiers allocated for the specific UEs as defined in ETSI TS 136 413 [i.3].
ue_ipv4_address	String	0N	Comma separated list of IE IPv4 addresses as defined for the type for AssociateId in clause 6.5.4.
ue_ipv6_address	String	0N	Comma separated list of IE IPv6 addresses as defined for the type for AssociateId in clause 6.5.4.
nated_ip_address	String	0N	Comma separated list of NATed IP addresses as defined for the type for AssociateId in clause 6.5.4
gtp_teid	String	0N	Comma separated list of GTP TEID addresses as defined for the type for Associateld in clause 6.5.4.
cell_id	String	0N	Comma separated list of E-UTRAN Cell Identities each defined as a bit string (size (28)), as defined in ETSI TS 136 413 [i.3].
erab_id	Integer	0N	Comma separated list of E-RAB identifiers.

Table 7.5.3.1-2: Data structures supported by the GET request/response on this resource

Request	Data type	Cardinality	Remarks	
body	n/a			
Response	Data type	Cardinality	Response Codes	Remarks
body	S1BearerInfo	1	200 OK	Upon success, a response body containing the UE S1-U bearer information is returned.
	ProblemDetails	01	400 Bad Request	It is used to indicate that incorrect parameters were passed to the request.
				In the returned ProblemDetails structure, the "detail" attribute should convey more information about the error.
	ProblemDetails	01	401 Unauthorize	It is used when the client did not submit credentials.
			d	In the returned ProblemDetails structure, the "detail" attribute should convey more information about the error.
	ProblemDetails	1	403 Forbidden	The operation is not allowed given the current status of the resource.
				More information shall be provided in the "detail" attribute of the "ProblemDetails" structure.
	ProblemDetails	01	404 Not Found	It is used when a client provided a URI that cannot be mapped to a valid resource URI.
				In the returned ProblemDetails structure, the "detail" attribute should convey more information about the error.
	ProblemDetails	01	406 Not Acceptable	It is used to indicate that the server cannot provide the any of the content formats supported by the client.
				In the returned ProblemDetails structure, the "detail" attribute should convey more information about the error.
	ProblemDetails	01	429 Too Many Requests	It is used when a rate limiter has triggered. In the returned ProblemDetails structure, the "detail"
			requests	attribute should convey more information about the error.

7.5.3.2 PUT

Not applicable.

7.5.3.3 PATCH

Not applicable.

7.5.3.4 POST

Not applicable.

7.5.3.5 DELETE

7.6 Resource: subscriptions

7.6.1 Description

This resource contains various resources related to subscriptions for notifications.

7.6.2 Resource definition

Resource URI: {apiRoot}/rni/v1/subscriptions/

This resource shall support the resource URI variables defined in table 7.6.2-1.

Table 7.6.2-1: Resource URI variables for resource "subscriptions"

Name	Definition	
apiRoot	See clause 7.2	

7.6.3 Resource methods

7.6.3.1 GET

The GET method is used to request information about the subscriptions for this requestor. Upon success, the response contains entity body with the list of links to the subscriptions that are present for the requestor.

This method shall support the URI query parameters, request and response data structures, and response codes, as specified in tables 7.6.3.1-1 and 7.6.3.1-2.

Table 7.6.3.1-1: URI query parameters supported by the GET method on this resource

Name	Data type	Cardinality	Remarks
n/a			

Table 7.6.3.1-2: Data structures supported by the GET request/response on this resource

Request	Data type	Cardinality		Remarks
body	n/a			
Response	Data type	Cardinality	Response Codes	Remarks
body	SubscriptionLinkList	1	200 OK	Upon success, a response body containing the list of links to requestor's subscriptions is returned.
	ProblemDetails	01	400 Bad Request	It is used to indicate that incorrect parameters were passed to the request.
				In the returned ProblemDetails structure, the "detail" attribute should convey more information about the error.
	ProblemDetails	01	401 Unauthorized	It is used when the client did not submit credentials.
				In the returned ProblemDetails structure, the "detail" attribute should convey more information about the error.
	ProblemDetails	1	403 Forbidden	The operation is not allowed given the current status of the resource.
				More information shall be provided in the "detail" attribute of the "ProblemDetails" structure.
	ProblemDetails	01	404 Not Found	It is used when a client provided a URI that cannot be mapped to a valid resource URI.
				In the returned ProblemDetails structure, the "detail" attribute should convey more information about the error.
	ProblemDetails	01	406 Not Acceptable	It is used to indicate that the server cannot provide the any of the content formats supported by the client.
				In the returned ProblemDetails structure, the "detail" attribute should convey more information about the error.
	ProblemDetails	01	429 Too Many Requests	It is used when a rate limiter has triggered. In the returned ProblemDetails structure, the "detail" attribute should convey more information about the error.

7.6.3.2 PUT

Not applicable.

7.6.3.3 PATCH

Not applicable.

7.6.3.4 POST

Not applicable.

7.6.3.5 DELETE

7.7 Resource: subscriptions/{subscriptionType}

7.7.1 Description

This resource contains resources related to subscriptions for notifications per subscription type. The types of subscriptions are defined in clauses 6.3.2 through 6.3.9.

7.7.2 Resource definition

Resource URI: {apiRoot}/rni/v1/subscriptions/{subscriptionType}

This resource shall support the resource URI variables defined in table 7.7.2-1.

Table 7.7.2-1: Resource URI variables for resource "subscriptions/{subscriptionType}"

Name	Definition					
apiRoot	See clause 7.2					
subscriptionType	Refers to created subscription					
	cell_change (reference clause 6.3.2)					
	rab_est (reference clause 6.3.3)					
	 rab_mod (reference clause 6.3.4) 					
	rab_rel (reference clause 6.3.5)					
	 meas_rep_ue (reference clause 6.3.6) 					
	ta (reference clause 6.3.7)					
	ca_reconf (reference clause 6.3.8)					
	s1_bearer (reference clause 6.3.9)					

7.7.3 Resource methods

7.7.3.1 GET

The GET method is used to request information about the subscriptions per each subscription type for this requestor. Upon success, the response contains entity body with the list of links to the subscriptions of this subscription type that are present for the requestor.

This method shall support the URI query parameters, request and response data structures, and response codes, as specified in tables 7.7.3.1-1 and 7.7.3.1-2.

Table 7.7.3.1-1: URI query parameters supported by the GET method on this resource

Name	Data type	Cardinality	Remarks
n/a			

Table 7.7.3.1-2: Data structures supported by the GET request/response on this resource

Request	Data type	Cardinality		Remarks
body	n/a			
Response	Data type	Cardinality	Response Codes	Remarks
body	SubscriptionLinkLi st	1	200 OK	Upon success, a response body containing the list of links to requestor's subscriptions of requested subscription type is returned.
	ProblemDetails	01	400 Bad Request	It is used to indicate that incorrect parameters were passed to the request. In the returned ProblemDetails structure, the "detail" attribute should convey more information about the error.
	ProblemDetails	01	401 Unauthorize d	It is used when the client did not submit credentials. In the returned ProblemDetails structure, the "detail" attribute should convey more information about the error.
	ProblemDetails	1	403 Forbidden	The operation is not allowed given the current status of the resource. More information shall be provided in the "detail" attribute of the "ProblemDetails" structure.
	ProblemDetails	01	404 Not Found	It is used when a client provided a URI that cannot be mapped to a valid resource URI. In the returned ProblemDetails structure, the "detail" attribute should convey more information about the error.
	ProblemDetails	01	406 Not Acceptable	It is used to indicate that the server cannot provide the any of the content formats supported by the client. In the returned ProblemDetails structure, the "detail" attribute should convey more information about the error.
	ProblemDetails	01	429 Too Many Requests	It is used when a rate limiter has triggered. In the returned ProblemDetails structure, the "detail" attribute should convey more information about the error.

7.7.3.2 PUT

Not applicable.

7.7.3.3 PATCH

Not applicable.

7.7.3.4 POST

The POST method is used to create a new subscription to Radio Network Information notifications. Upon success, the response contains entity body describing the created subscription.

This method shall support the request and response data structures, and response codes, as specified in table 7.7.3.4-1.

Table 7.7.3.4-1: Data structures supported by the POST request/response on this resource

Request	Data type	Cardinality	Remarks		
body	{NotificationSubscription}		event subscrip	the request contains data type of the specific RNI tion that is to be created.	
Response	Data type	Cardinality	Response Codes	Remarks	
body	{NotificationSubscription}		201 Created	Upon success, a response body describing the created subscription is returned.	
	ProblemDetails	01	400 Bad Request	It is used to indicate that incorrect parameters were passed to the request.	
				In the returned ProblemDetails structure, the "detail" attribute should convey more information about the error.	
	ProblemDetails	01	401 Unauthorized	It is used when the client did not submit credentials. In the returned ProblemDetails structure, the "detail" attribute should convey more information about the error.	
	ProblemDetails	1	403 Forbidden	The operation is not allowed given the current status of the resource.	
				More information shall be provided in the "detail" attribute of the "ProblemDetails" structure.	
	ProblemDetails	01	404 Not Found	It is used when a client provided a URI that cannot be mapped to a valid resource URI.	
				In the returned ProblemDetails structure, the "detail" attribute should convey more information about the error.	
	ProblemDetails	01	406 Not Acceptable	It is used to indicate that the server cannot provide the any of the content formats supported by the client.	
				In the returned ProblemDetails structure, the "detail" attribute should convey more information about the error.	
	ProblemDetails	01	415 Unsupported Media Type	It is used to indicate that the server or the client does not support the content type of the entity body.	
				In the returned ProblemDetails structure, the "detail" attribute should convey more information about the error.	
	ProblemDetails	01	422 Unprocessabl e Entity	It is used to indicate that the server understands the content type of the request entity and that the syntax of the request entity is correct but that the server is unable to process the contained instructions. This error condition can occur if an JSON request body is syntactically correct but semantically incorrect, for example if the target	
				area for the request is considered too large. This error condition can also occur if the capabilities required by the request are not supported.	
				In the returned ProblemDetails structure, the "detail" attribute should convey more information about the error.	
	ProblemDetails	01	429 Too Many	It is used when a rate limiter has triggered.	
			Requests	In the returned ProblemDetails structure, the "detail" attribute should convey more information about the error.	

7.7.3.5 DELETE

Not applicable.

7.8 Resource: existing subscription

7.8.1 Description

This resource represents a subscription that the client has created to receive RNI event notifications.

7.8.2 Resource definition

Resource URI: {apiRoot}/rni/v1/subscriptions/{subscriptionId}

This resource shall support the resource URI variables defined in table 7.8.2-1.

Table 7.8.2-1: Resource URI variables for resource "existing subscription"

Name	Definition						
apiRoot	See clause 8.2.						
subscriptionType	Refers to created subscription:						
	cell_change (reference clause 6.3.2)						
	rab_est (reference clause 6.3.3)						
	 rab_mod (reference clause 6.3.4) 						
	rab_rel (reference clause 6.3.5)						
	meas_rep_ue (reference clause 6.3.6)						
	ta (reference clause 6.3.7)						
	ca_reconf (reference clause 6.3.8)						
	s1_bearer (reference clause 6.3.9)						
subscriptionId	Refers to created subscription, where the RNI API allocates a unique resource name						
	for this subscription. The resource name can be also used to identify the resource						

7.8.3 Resource methods

7.8.3.1 GET

The GET method is used to retrieve information about this subscription. Upon success, the response contains entity body with the data type describing the subscription.

This method shall support the URI query parameters, request and response data structures, and response codes, as specified in tables 7.8.3.1-1 and 7.8.3.1-2.

Table 7.8.3.1-1: URI query parameters supported by the GET method on this resource

Name	Data type	Cardinality	Remarks
n/a			

Table 7.8.3.1-2: Data structures supported by the GET request/response on this resource

Request	Data type	Cardinality		Remarks
body	n/a			
	Data type	Cardinality	Response Codes	Remarks
Response body	{NotificationSubscription}	1	200 OK	Upon success, a response body containing data type describing the specific RNI event subscription is returned. The allowed data types for subscriptions are defined in clauses 6.3.2 through 6.3.9 and are as follows: CellChangeSubscription RabEstSubscription RabModSubscription RabRelSubscription MeasRepUeSubscription MeasTaSubscription CaReconfSubscription S1BearerSubscription
	ProblemDetails	01	400 Bad Request	It is used to indicate that incorrect parameters were passed to the request. In the returned ProblemDetails structure, the "detail" attribute should convey more
	ProblemDetails	01	401 Unauthoriz ed	information about the error. It is used when the client did not submit credentials.
	ProblemDetails	1	403	In the returned ProblemDetails structure, the "detail" attribute should convey more information about the error. The operation is not allowed given the current
			Forbidden	status of the resource. More information shall be provided in the "detail" attribute of the "ProblemDetails" structure.
	ProblemDetails	01	404 Not Found	It is used when a client provided a URI that cannot be mapped to a valid resource URI. In the returned ProblemDetails structure, the "detail" attribute should convey more
	ProblemDetails	01	406 Not Acceptable	information about the error. It is used to indicate that the server cannot provide the any of the content formats supported by the client.
	ProblemDetails	01	429 Too	In the returned ProblemDetails structure, the "detail" attribute should convey more information about the error. It is used when a rate limiter has triggered.
	I TODICTIDE (alls	V 1	Many Requests	In the returned ProblemDetails structure, the "detail" attribute should convey more information about the error.

7.8.3.2 PUT

The PUT method is used to update the existing subscription. PUT method in this case has "replace" semantics. Upon successful operation, the target resource is updated with new Data Type received within the message body of the PUT request.

This method shall support the URI query parameters, request and response data structures, and response codes, as specified in tables 7.8.3.2-1 and 7.8.3.2-2.

Table 7.8.3.2-1: URI query parameters supported by the PUT method on this resource

Name	Data type	Cardinality	Remarks
n/a			

Table 7.8.3.2-2: Data structures supported by the PUT request/response on this resource

	Data type	Cardinality		Remarks
	{NotificationSubscription}	1	New Notificat	ionSubscription is included as entity body of the
				allowed data types for subscriptions are defined
				3.2 through 7.3.9 and are as follows:
				geSubscription
Request				ubscription
body				Subscription
				ubscription
				UeSubscription
				ubscription
				fSubscription
	5.1.1	0 - 11 - 114		Subscription
	Data type	Cardinality	Response Codes	Remarks
	{NotificationSubscription}	1	200 OK	Upon success, a response body containing
	[[NotificationSubscription]	'	200 OK	data type describing the updated subscription
				is returned. The allowed data types for
				subscriptions are defined in clauses 7.3.2
_				through 7.3.9 and are as follows:
Response				CellChangeSubscription
body				RabEstSubscription
				RabModSubscription
				RabRelSubscription
				MeasRepUeSubscription
				MeasTaSubscription
				CaReconfSubscription
				S1BearerSubscription
	ProblemDetails	01	400 Bad	It is used to indicate that incorrect parameters
			Request	were passed to the request.
				In the returned ProblemDetails structure, the
				"detail" attribute should convey more
				information about the error.
	ProblemDetails	01	401	It is used when the client did not submit
			Unauthorize d	credentials.
				In the returned ProblemDetails structure, the
				"detail" attribute should convey more
				information about the error.
	ProblemDetails	1	403	The operation is not allowed given the current
			Forbidden	status of the resource.
				More information shall be provided in the
				"detail" attribute of the "ProblemDetails"
				structure.
	ProblemDetails	01	404 Not	It is used when a client provided a URI that
			Found	cannot be mapped to a valid resource URI.
				In the returned ProblemDetails structure, the
				"detail" attribute should convey more
				information about the error.

Data type	Cardinality	Response Codes	Remarks
ProblemDetails	01	406 Not Acceptable	It is used to indicate that the server cannot provide the any of the content formats supported by the client. In the returned ProblemDetails structure, the "detail" attribute should convey more information about the error.
ProblemDetails	01	412 Precondition Failed	It is used when a condition has failed during conditional requests, e.g. when using ETags to avoid write conflicts when using PUT. In the returned ProblemDetails structure, the "detail" attribute should convey more information about the error.
ProblemDetails	01	422 Unprocessa ble Entity	It is used to indicate that the server understands the content type of the request entity and that the syntax of the request entity is correct but that the server is unable to process the contained instructions. This error condition can occur if an JSON request body is syntactically correct but semantically incorrect, for example if the target area for the request is considered too large. This error condition can also occur if the capabilities required by the request are not supported. In the returned ProblemDetails structure, the "detail" attribute should convey more information about the error.
ProblemDetails	01	429 Too Many Requests	It is used when a rate limiter has triggered. In the returned ProblemDetails structure, the "detail" attribute should convey more information about the error.

7.8.3.3 PATCH

Not applicable.

7.8.3.4 POST

Not applicable.

7.8.3.5 DELETE

The DELETE method is used to cancel the existing subscription. Cancellation can be made by deleting the resource that represents existing subscription.

This method shall support the URI query parameters, request and response data structures, and response codes, as specified in tables 7.8.3.5-1 and 7.8.3.5-2.

Table 7.8.3.5-1: URI query parameters supported by the DELETE method on this resource

Name	Data type	Cardinality	Remarks
n/a			

Table 7.8.3.5-2: Data structures supported by the DELETE request/response on this resource

Request	Data type	Cardinality	Remarks	
body	n/a			
Response	Data type	Cardinality	Response Codes	Remarks
body	n/a		204 No Content	Upon success, a response 204 No Content without any response body is returned.
	ProblemDetails	01	401 Unauthorized	It is used when the client did not submit credentials. In the returned ProblemDetails structure, the "detail" attribute should convey more information about the error.
	ProblemDetails	1	403 Forbidden	The operation is not allowed given the current status of the resource. More information shall be provided in the "detail" attribute of the "ProblemDetails" structure.
	ProblemDetails	01	404 Not Found	It is used when a client provided a URI that cannot be mapped to a valid resource URI. In the returned ProblemDetails structure, the "detail" attribute should convey more information about the error.
	ProblemDetails	01	429 Too Many Requests	It is used when a rate limiter has triggered. In the returned ProblemDetails structure, the "detail" attribute should convey more information about the error.

Annex A (informative): Mapping of permissions for RESTful AF

Mapping of permissions for RESTful API and topic based alternative transport

A.1 Overview

s1 bearer

This annex provides mappings of permissions for topics between RESTful API and topic based alternative transport. ETSI GS MEC 009 [i.8] describes how permissions for topics between RESTful API and alternative transport can be mapped with each other. This annex uses the template for permissions mapping as defined in that group specification.

A.2 Mapping of permissions - RESTful and topic based alternative transport

Table A.2-1 lists the permission categories for each topic currently included in RNIS API specification.

S1 Bearer Notification

Permission identifier Display name Remarks rab info RAB Info Query plmn info PLMN Info Query s1 bearer info S1 Bearer Info Query cell_change Cell Change Subscribe-Notify RAB Establishment Subscribe-Notify rab_est **RAB Modification** Subscribe-Notify rab mod rab rel **RAB Release** Subscribe-Notify Subscribe-Notify meas_rep_ue **UE Measurement Report** timing advance ue **UE Timing Advance** Subscribe-Notify ca reconf Carrier Aggregation Reconfiguration Subscribe-Notify

Table A.2-1: Definition of permissions for RNIS

Table A.2-2 describes how permission identifiers can be mapped to resources in the RNIS RESTful API as defined in the present document.

Permission identifier	Specification		
rab_info	Resource:/rni/v1/queries/rab_info		
plmn_info	Resource:/rni/v1/queries/plmn_info		
s1_bearer_info	Resource:/rni/v1/queries/s1_bearer_info		
cell_change	Resource:/rni/v1/subscriptions/cell_change		
rab_est	Resource:/rni/v1/subscriptions/rab_est		
rab_mod	Resource:/rni/v1/subscriptions/rab_mod		
rab_rel	Resource:/rni/v1/subscriptions/rab_rel		
meas_rep_ue	Resource:/rni/v1/subscriptions/meas_rep_ue		
timing_advance_ue	Resource:/rni/v1/subscriptions/ta		
ca_reconf	Resource:/rni/v1/subscriptions/ca_reconf		
s1 bearer	Resource:/rni/v1/subscriptions/s1 bearer		

Table A.2-2: Permission identifiers mapping for transport "REST"

Subscribe-Notify

Table A.2-3 describes how the permission identifiers can be mapped to topics offered over topic-based message bus.

Table A.2-3: Permission identifiers mapping for transport "Topic-based message bus"

Permission identifier	Specification
rab_info	Topic: /rni/enb/rab_Info
plmn_info	Topic: /rni/enb/plmn_Info
s1_bearer_info	Topic: /rni/enb/s1_bearer_info
cell_change	Topic: /rni/ue/mobility/cell_change
rab_est	Topic: /rni/ue/rab/establish
rab_mod	Topic: /rni/ue/rab/modify
rab_rel	Topic: /rni/ue/rab/release
meas_rep_ue	Topic: /rni/ue/meas/report
timing_advance_ue	Topic: /rni/ue/meas/ta
ca_reconf	Topic: /rni/ue/ ca_reconf
s1 bearer	Topic: /rni/ue/s1 bearer

Annex B (informative): Complementary material for API utilisation

To complement the definitions for each method and resource defined in the interface clauses of the present document, ETSI MEC ISG is providing for the Radio Network Information API a supplementary description file compliant to the OpenAPI Specification [i.9].

In addition, a further supplementary file defining the data types in protocol buffers format, as defined in the Protocol Buffers Language Specification [i.10], is provided.

In case of discrepancies between the supplementary files and the related data structure definitions in the present document, the data structure definitions take precedence.

The supplementary files, relating to the present document, are located at https://forge.etsi.org/rep/gitweb.cgi/MEC.GS 012.git .

History

Document history					
V1.1.1	July 2017	Publication			